

**2021 LOS ANGELES DODGERS GUIDE** 

# Los Angeles Dodgers.















#### Dodger Stadium | 1000 Vin Scully Ave. | Los Angeles, CA 90012

www.Dodgers.com | Twitter.com/Dodgers | Facebook.com/Dodgers | Instagram.com/Dodgers | Snapchat: DodgersMLB

#### **GENERAL CLUB INFORMATION**

Home: Dodger Stadium (56,000) Date Opened: April 10, 1962 Franchise Founded: Brooklyn, 1890

#### **CONTACT INFORMATION**

Fan Services: (323) 224-1507 Media Relations: (323) 224-1301

FAX: (323) 224-1459

Tickets: (866) DODGERS, www.dodgers.com

Administration: (323) 224-1500 Stadium Tours: (323) 224-1507 Merchandise: (323) 224-1334

Major League Baseball PR: (212) 931-7878

#### **MINOR LEAGUE AFFILIATES**

Triple-A Oklahoma City Dodgers (East) Double-A Tulsa Drillers (Central)

Advanced- A Great Lakes Loons (West)

Single -A Rancho Cucamonga Quakes (West)

Rookie-level AZL Dodgers (Arizona)

Rookie-level DSL Dodgers (Dominican Summer)

#### **MEDIA PARTNERS**

Television: Spectrum SportsNet LA Radio: AM 570 LA SPORTS (English) Univision/KTNQ 1020 AM (Spanish)

#### WORLD CHAMPIONS (7)

1955 1963 1965 1981 1988 2020

#### **NATIONAL LEAGUE CHAMPIONS (24)**

1890 1899 1900 1920 1941 1947 1949 1953 1955 1956 1959 1963 1965 1966 1974 1977 1978 1981 1988 2017 2018 2020

#### **NL WEST CHAMPIONS (19)**

1974 1978 1981 1983 1985 1988 2004 2008 2009 1995 2013 2014 2015 2016 2017 2018 2019 2020

#### NL WILD CARD (2)

1996 2006

# Los Angeles Dodgers.

<b>Executives</b> Win/Loss B
Team Totals
xecutive Biographies
Coaches Games Lea
Home Run I aching Staff
edical, Training & Clubhouse Staff
LA Dadgar I
Players Scoreless In
D-Man Roster
on-Roster Invitees
Starts, Best
Opponents Openers, Lo
21 Opponents
dger Record vs. Fach Franchise 233 Postseason
ast Trade With Each Club
Dodger Stadium Longest Ser Single-Seas
story
rsts
ainouts
ellouts/Attendance
ampo Las Palmas
amelback Ranch
/ero Beach
oring Training Sites/Records. 241 Dodger Hall
Player Development Retired Nur International
Hall of Fam.
inor League Coaching Staffs
st Champions
ecord Book, Mino <mark>r League</mark> 245
nor League Player/Pitcher of the Year
In the Comer
Districted Player Didit247
020 First-Year Player Draft247
ayer Listing
couting Assignments
History & Records
ar-by-Year Record+
lividual Single-Season Records. 257-258 Public Relat
okie Records
ub Single-Season Records
ub Consecutive Records
valo Como Dopordo
areer & Single-Season Fielding Records

#### The Dodger Family remembers

Richard Allen Dolores Buonauro Jairo Castillo Pedro Gomez Ben Hines Bump Holman Willard Hunter Jay Johnstone Lon Joyce Tommy Lasorda Robert Lee Ronald Perranoski Richard Scott Sandra Scully

Don Sutton Willard Terwilliger Gus Wellman Stan Williams James Wynn

The 2021 Dodger Guide was published by the Los Angeles Dodgers, Inc., 1000 Vin Scully Ave., Los Angeles, CA 90012.

Copyright © 2021 by the Los Angeles Dodgers, Inc. All rights reserved. Permission to reprint or reproduce any of the enclosed material must be granted in writing by the Los Angeles Dodgers.

Norm Sherry

The 2021 Dodger Guide was written and compiled by the Dodgers' Communciations Department. It is based on information available through Feb. 15, 2021.

Written/Edited/Produced By: Juan Dorado, Joe Jareck, Jon Chapper, Steve Brener, Rowan Kavner and Mark Langill. Special Thanks: Lizzy Pintarich, Mac McLeod, Erin Edwards, Ellen Harrigan, Ross Yoshida, Antonio Gandara Rivera, Tiffany Seal, Ally Salvage, Major League Baseball and Elias Sports Bureau. Editors Emeritus: Josh Rawitch, John Olguin, Derrick Hall, Jay Lucas, Mike Williams, Fred Claire, Red Patterson. Website Sources: statspass.com, mlb.com, baseball-reference.com, retrosheet.org. Photography: Jon SooHoo Photography - Juan Ocampo and Jill Weisleder. Major League Baseball Photos. Design/Layout: Ross Yoshida and Juan Dorado.

.....270 .....271 272-276 ..... 277 .277-281 .....282 .....283 .....283 .....284 .285-286 .....286 .....287 .....288 289-290 291-293 .....294 .....294 .295-296 .....297 .....298 .....299 300-305 306-312 .312-318 319-325 .....326 327-330 331-332 .....333 .....334

.336-338

.....340

.....309 .309-310 ....311-315 .....316 .....316 .....317



Mark R. Walter Owner & Chairman

Mark Walter is the chairman and controlling owner of the Los Angeles Dodgers, and an investor, conservationist and social-justice advocate. He also leads the Los Angeles Dodgers Foundation.

Walter and his wife, Kimbra, invest the vast majority of their wealth in philanthropic causes, primarily those focused on social justice; closing the "opportunity gap" for low-income youth; and saving endangered species and preserving wild places.

Their sponsored education programs include: Chicago Beyond, OneGoal,

and the Academy Group.

The Walters also own White Oak Conservation, a 17,000-acre animal refuge in Florida, and wildlife preserves in Africa, where they are funding global efforts to protect endangered species from poachers and habitat loss.

Walter is a trustee of the Solomon R. Guggenheim Foundation, Northwestern University, and the Field Museum of Natural History.

He leads businesses in areas that include sports, media and entertainment, financial services, insurance, franchises, energy, infrastructure, and real estate.



# Earvin "Magic" Johnson Owner

Earvin "Magic" Johnson is the Chairman and Chief Executive Officer of Magic Johnson Enterprises, an investment conglomerate valued at an estimated \$1 billion dollars. Since retiring from the NBA over 20 years ago, the legendary basketball star has morphed into a business powerhouse who has dedicated his life to leaving a positive impact in underserved urban communities. Having left the basketball court for the boardroom, Johnson parlayed the skills and tenacity he acquired on the court into a winning formula for his successful business ventures.

For the last two decades Johnson has consistently turned heads with his unprecedented partnerships. In his early years as an entrepreneur, he forged an alliance with Sony Pictures to develop Magic Johnson Theatres. In 1998, he teamed with Starbucks to become the only franchisee in the history of the company, acquiring and eventually selling 125 stores in a lucrative move which further solidified his position in the business world. Both ventures served as catalysts for redevelopment in urban communities, and are widely recognized as the corporate blueprint for engagement and success with urban consumers across America.

Still a commanding presence in the sports world, he made history in 2012 when he became co-owner of the Los Angeles Dodgers. He also co-owns the Los Angeles Sparks of the WNBA and Major League Soccer's Los Angeles Football Club.

Johnson continues to expand his influence through a number of other investments. He currently has controlling interests in EquiTrust, a \$17 billion financial services company, ASPIRE, an African-American television network, and SodexoMAGIC, a food service and facilities management company.

The Lansing native is constantly evolving and remaining relevant in a dynamic digital age by broadening his scope into infrastructure and technology. Through a newly formed fund, Johnson is investing millions of dollars on infrastructure improvement in the United States. Operating under the philosophy that true success is making others successful, he is one of the leading investors in a number of minority-owned tech companies that include Uncharted Power, a company that uses their renewable kinetic energy solutions to generate clean, consistent, and cost-efficient power for communities, facilities, and the Internet of Things; ShotTracker, a company that makes wearable technology for basketball players that helps track player and ball movement; Jopwell, a diversity and hiring recruiting platform; Walker & Co Brands, a company that develops health and beauty products for people of color; and MiTú, the Latino-fueled media brand and digital network that connects thousands of Latin content creators with viewers around the world. He is deliberate in his investment strategy to bring positive impact to the community.

Johnson proudly serves as Chairman and Founder of the Magic Johnson Foundation, who has awarded over \$21 million in grants – cash and technology hardware/software – and made a positive impact in the lives of over 500K individuals through various program and social efforts. The Taylor Michaels Scholarship Program has graduated over 435 students, the HIV/AIDS initiatives have tested over 40K individuals, and 15 Community Empowerment Centers have provided technology access to over 260K individuals. Remaining true to his humble Lansing beginnings, he is unwaveringly dedicated to working with major corporations and partners to bring jobs and high quality products and services to underserved communities.



#### **Todd Boehly**

Owner

Todd L. Boehly is Co-Founder, Chairman, and Chief Executive Officer of Eldridge. Mr. Boehly is an owner of the Los Angeles Dodgers, the Los Angeles Sparks, Cloud9, and DraftKings.

He is Chairman of Security Benefit, and MRC, which owns dick clark productions, and has investments in A24, Fulwell 73, and Penske Media, which owns Billboard, Rolling Stone, Variety, and The Hollywood Reporter. Eldridge has made investments in over 70 operating businesses.

Mr. Boehly is also on the boards of Cain International, Kennedy Wilson (NYSE:KW), PayActiv, Truebill, CAIS, Horizon Acquisition Corporation I (NYSE:HZAC), and Horizon Acquisition Corporation II (NYSE:HZON).

Prior to founding Eldridge, Mr. Boehly was President of Guggenheim Partners and founded the credit business at Guggenheim.

He received his B.B.A. from The College of William & Mary, where he later founded The Boehly Center for Excellence in Finance, and studied at the London School of Economics. Mr. Boehly supports epilepsy research, Focused Ultrasound Foundation, Prostate Cancer Foundation, Brunswick School, and The College of William & Mary.



## Robert (Bobby) L. Patton, Jr.

Owner

Bobby Patton is a partner of Guggenheim Baseball Management and became part owner of the Los Angeles Dodgers on April 30, 2012. Patton principally operates oil and gas properties in Texas and Kansas and has additional investments in many other sectors, including ranching and insurance. He serves on the Board of Security Benefit Corporation and the Advisory Council of the University of Texas College of Liberal Arts. He also serves as the tournament chairman of the Charles Schwab Challenge, a PGA

Tour event at Colonial Country Club in Fort Worth, Texas. Patton received a B.B.Ā. from the University of Texas as well as a J.D. from St. Mary's University and LLM from Southern Methodist University. Patton resides in Fort Worth, where he was born and raised.



#### **Peter Guber**

Owner

Peter Guber is a partner of Guggenheim Baseball Management and became co-owner of the Los Angeles Dodgers on April 30, 2012. He is also chairman and CEO of Mandalay Entertainment Group, a multimedia entertainment vehicle in motion pictures, television, sports, sports entertainment, and digital media. Peter produced or executive produced (personally or through his companies) films that garnered five Best Picture Academy Award nominations (winning for Rain Man) and box office hits that include The Color Purple, Midnight Express, Batman, Flashdance, The Kids

Are All Right and Soul Surfer.

Guber is an Owner and Co-Executive Chairman of the NBA Champion Golden State Warriors and an Owner and Executive Chairman of Major League Soccer's Los Angeles Football Club (LAFC). His Mandalay Baseball LLC is a co-owner with the Dodgers of the Triple-A Oklahoma City Dodgers. He is Co-Executive Chairman of the e-sports ownership group, aXiomatic, which purchased the controlling interest in Team Liquid. He is a full professor at UCLA.

Guber is a noted author with works including Shootout: Surviving Fame and (Mis)Fortune in Hollywood, which became a seven-year television series on AMC which he hosted. He wrote the cover article for the Harvard Business Review titled, The Four Truths of the Storyteller. His most recent business book, Tell to Win, became an instant #1 New York Times bestseller.

Guber earned a B.A. degree from Syracuse University, and J.D. and LLM degrees from New York University.



#### Billie Jean King Owner

Named one of the "100 Most Important Americans of the 20th Century" by Life magazine and a 2009 recipient of the Presidential Medal of Freedom, Billie Jean King is the founder of the Billie Jean King Leadership Initiative, founder of the Women's Tennis Association and the Women's Sports Foundation and part of the ownership group of the Los Angeles Dodgers, Los Angeles Sparks and Angel City FC. In September 2020, King became the first woman to have an annual global team sports event named in her

honor when Fed Cup, the women's world cup of tennis, was rebranded as the Billie Jean King Cup. The National Tennis Center, home of the US Open, was renamed the USTA Billie Jean King National Tennis Center in 2006 in honor of her accomplishments on and off the court. In 2017, Fox Searchlight released the critically acclaimed film, Battle of the Sexes, which depicts the cultural and social impact of the groundbreaking match. In 2018 King received a Lifetime Achievement Award as part of the prestigious BBC Sports Personality of the Year Awards, in 2019 King's deep Southern California roots were recognized with the opening of the Billie Jean King Main Library in her hometown of Long Beach, California and in 2020 King was honored with the release of the Billie Jean King Barbie doll, part of Mattel's Inspiring Women Series. King serves on the board of the Women's Sports Foundation, is an adidas Global Ambassador and is a past member of the board of the Elton John AIDS Foundation and a past member of the President's Council on Fitness, Sports and Nutrition. Her forthcoming memoir, ALL IN: An Autobiography, will be published by Knopf in August 2021.

King's Los Angeles and baseball ties date to her childhood in Long Beach, where she grew up playing youth basketball and softball before taking up tennis at age 11. She graduated from Long Beach Polytechnic High School and also attended California State University, Los Angeles from 1961-64. King's younger brother, Randy Moffitt, pitched in 12 Major League seasons with the Giants, Astros and Blue Jays from 1972-83.



# Ilana Kloss

Ilana Kloss joined the Dodger ownership group in 2018 along with her longtime partner Billie Jean King. Kloss is the CEO of Billie Jean King Enterprises and co-founder of the Billie Jean King Leadership Initiative, where she oversees corporate partnerships, strategic programs, and philanthropic efforts that support Billie Jean King's legacy. Ilana is also member of the ownership group of the Los Angeles Sparks and Angel City FC. She is a founding board member and continues to serve on the executive board of the Elton John AIDS Foundation. Ilana is actively involved

in the Women's Sports Foundation as a member of the executive board and past WSF board chair. From 2001-2018, Ilana was the CEO and Commissioner of World TeamTennis, managing both the professional sports league and nationwide grassroots recreational programs. A former world No. 1 doubles player and US Open doubles champion, she is member of both the National and International Jewish Sports Hall of Fame and was named Sports Businesswoman of the Year by the Warsaw Sports Marketing Center in 2007.



## **Robert L. Plummer**

Owner

Robert L. Plummer joined the Dodgers ownership group in 2019, and is Chairman and CEO of R.P. Lumber Co., a retail home center and building materials supplier with locations throughout Illinois, Missouri, Iowa, and Wyoming.

Plummer also is involved in the real estate, hospitality, banking, and agriculture industries. A property he developed in Edwardsville, IL, "Ebbets Field," is notable for having its numerous streets named after Dodgers players and managers.

A former high school teacher and coach, Plummer is a lifelong Dodger fan. He was born and raised in Litchfield, IL and graduated from Southern Illinois University – Edwardsville. He serves on the boards of Busey Bank and BJC Hospital Group, as well as on boards of numerous non-profit organizations.

Plummer and his wife, Donna, reside in Illinois and are the proud parents of three children and seven grandchildren. They are strong supporters of their church, medical charities, youth sports and leadership organizations, and other causes, including Plummer Family Park, a new 83 acre family sports park in Illinois.



#### Alan Smolinisky Owner

Alan Smolinisky joined the Los Angeles Dodgers ownership in 2019 and is a Principal at Conquest Housing, a private investment company that operates in real estate, publicly traded securities and other entrepreneurial ventures. He also is the owner of the Palisadian-Post, the more than 90-year-old newspaper serving Pacific Palisades (Los Angeles).

Smolinisky was born and raised in Pacific Palisades and currently resides there with his wife, Caroline, and children. Smolinisky earned a B.S. degree from the University of Southern California Thornton School of Music. Smolinisky serves on the board of directors of Homeboy Industries, a charity

that is the largest gang intervention, rehab and re-entry program in the world. He also serves on the board of directors for the LA Dodgers Foundation, the official team charity of the LA Dodgers.

Α	HIST	tory	Of D	odg	er O	wne	rship
---	------	------	------	-----	------	-----	-------

1890 1891	Ferdinand Abell and Charles Byrne Abell, Byrne and George Chauncey	1944	Walter O'Malley, Branch Rickey and John Smith buy Ed McKeever's family trust shares
1897	Abell and Byrne buy out Chauncey and Charles Ebbets	1945	O'Malley, Rickey and Smith buy Ebbets' family trust
1898	Abell and Ebbets buy Byrne's shares who passed away in 1897		shares. Each now owns 25 percent with the Mulveys owning the other 25 percent
1899	Harry Von der Horst and Ned Hanlon merge the	1950	O'Malley buys out Rickey
	Baltimore Orioles with the Dodgers, receiving a 49.6	1958	O'Malley buys out Smith's widow
	percent share of the team	1975	O'Malley buys out the Mulveys, giving him sole
1905	Ebbets and Henry Medicus buy Von der Horst's shares		ownership
1907	Ebbets and Medicus buy out Abell and Hanlon	1979	O'Malley dies and leaves team to his son Peter and
1912	Ebbets and Ed and Steve McKeever buy out Medicus		daughter Terry Seidler
1925	Ebbets dies and leaves shares to family trust; Ed	1997	O'Malley and Seidler sell team to News Corp.
	McKeever dies 11 days later, leaving his shares to another	2004	News Corp. sells team to Frank McCourt
	family trust	2012	McCourt sells team to Guggenheim Baseball
1938	Steve McKeever dies, leaving his shares to his daughter		Management with chairman Mark Walter (sale
	Dearie and her husband, James Mulvey		completed on April 30)
	•		



# Stan Kasten President & CEO

For four decades, Stan Kasten has been a highly respected sports figure and developed a reputation for creating winning franchises, relying on three pillars – scouting and player development, enhancing the fan experience and community outreach – to establish franchises built for long-term success on and off the field.

That track record has continued during his tenure with the Dodgers, where the club has had an unprecedented run of success. On the field, Los Angeles has clinched eight consecutive NL West division titles, won three

of the past four National League pennants and was crowned as 2020 World Series champions. Since Kasten became the Dodgers' President and CEO, the team has topped the Majors in attendance each full season under his leadership while continuously making improvements to Dodger Stadium to keep the league's third-oldest stadium among the best facilities in baseball. The Dodgers were also named ESPN's 2020 Sports Humanitarian Team of the Year for the work and community impact of the Los Angeles Dodgers Foundation. These achievements led Major League Baseball to award the Dodgers the 2022 All-Star Game (rescheduled from 2020), bringing the league's jewel event back to Los Angeles for the first time since 1980.

Kasten has been a member of numerous MLB, NBA and NHL ownership committees during his professional career and is also a former trustee of the Naismith Basketball Hall of Fame. In 1999, Kasten became the first sports figure to hold the title of president of three different teams in three different major sports simultaneously, doing so with MLB's Atlanta Braves, the NBA's Atlanta Hawks and the NHL's Atlanta Thrashers.

In 1979, at age 27, Kasten became the youngest general manager in NBA history with the Hawks, a position he held until 1990. Kasten became the Hawks' president in 1986. During his lengthy tenure in the Hawks' front office, Kasten built the Hawks into a perennial contender, including four consecutive 50-win seasons from 1986-89 and a stretch of seven consecutive playoff appearances in the 1990's, and became the first - and only – NBA executive to win back-to-back Executive of the Year awards in 1986-87.

Kasten also became president of the Braves in 1986. From 1987-2003, the Braves won more games than any other team in MLB and won 14 consecutive division titles (1991-2005), five National League pennants and the 1995 World Series.

In 1999, when the NHL awarded Atlanta an expansion team, Kasten added the title of president of the Thrashers, as well as chairman of the newly constructed Philips Arena (now State Farm Arena). Kasten held all three positions until 2003, when he stepped down.

Prior to joining the Dodgers, Kasten was president of the Washington Nationals from 2006-10, where he worked to re-energize a dormant baseball fan base and simultaneously established a crown jewel franchise in Washington, D.C.

Washington, D.C.

Kasten, the Los Angeles Sports Council's 2013 Executive of the Year, is Emeritus Director of the Sports Lawyer Association and serves on the LA84 Foundation Board of Directors as well as the Rose Bowl Institute Advisory Board.

A native of Lakewood, N.J., Kasten is a graduate of New York University and Columbia University Law School. Kasten and his wife, Helen, have four children: Alana, Corey, Sherry and Jay.





**Andrew Friedman**President, Baseball Operations

As the Dodgers' President of Baseball Operations, Andrew Friedman has instilled a winning culture that has resulted in a division title in each of his six seasons, three National League pennants and the 2020 World Championship. Under Friedman's leadership since 2015, the Dodgers lead MLB with a .606 winning percentage (528-343), including a franchise record 106 wins in 2019 and a club-best .717 winning percentage during the shortened 2020 season (43-17).

Entering his seventh season with the club after being named to the post on October 14, 2014, Friedman has overseen the development of one of baseball's top-ranked farm systems, positioning the organization for the long-term success, and also reorganized and built out the team's front office. Friedman was named Major League Baseball's 2020 Executive of the Year and the Dodgers have

twice (2017, '20) been recognized by Baseball America as its Organization of the Year, honoring the team for its success from top to bottom.

Friedman previously served as Executive Vice
President of Baseball Operations of the Tampa Bay
Rays where, despite overseeing one of the league's
lowest payrolls, he led the Rays to four postseason
appearances, including two division titles (2008, 2010),
in nine seasons from 2006-14. During Friedman's time in
Tampa Bay, the Rays posted the franchise's first winning
season and won the American League pennant in 2008,
when he was named Sporting News' Executive of the
Year. After finishing below .500 in each of their first 10
years of existence, the Rays finished above the .500 mark

LUS Aligeles GW/FI	53. OI DD OF 3
GM/Pres. of BB OPS	Years
E.J. "Buzzie" Bavasi	1958-68
Fresco Thompson	1968
Al Campanis	1968-1987
Fred Claire	1987-98
Tommy Lasorda (Interim)	1998
Kevin Malone	1998-2001
Dave Wallace (Interim)	2001
Dan Evans	2001-2004
Paul DePodesta	2004-2005
Ned Colletti	2005-2014
Andrew Friedman	2014-

Los Angeles GM/Dres Of BR ODS

in six consecutive seasons under Friedman from 2008-13. Friedman joined the Rays in 2004 and spent two years serving as director of baseball development.

Prior to his career in baseball, Friedman was an analyst for two years with New York City-based investment firm Bear, Stearns & Co., Inc., and spent three years as an associate for the private equity firm MidMark Capital.

Friedman received a baseball scholarship to Tulane University, where he played outfield for the Green Wave and graduated with a bachelor of science in management with a concentration in finance. Friedman and his wife, Robin, have two sons, Ethan and Zachary, and a daughter, Sadie.



# **Bob Wolfe**Executive Vice President & Chief Operating Officer

Long-time baseball executive Bob Wolfe enters his 10th year with the Dodgers and third season as the club's Chief Operating Officer after joining the club as executive vice president in 2012. In his role, Wolfe is responsible for carrying out the club's day-to-day administrative operations and advising and executing on organization-wide operating strategies. He also serves as the team's liaison to MLB on a variety of matters - including scheduling and planning for 2022 All-Star Week - and is board member of the Los Angeles Dodger Foundation.

In Los Angeles, Wolfe rejoined Dodger President and CEO Stan Kasten with whom he teamed with at the Atlanta Braves and Washington Nationals, where he served as executive vice president from 2006-11. Prior to that, he worked in various capacities with the Braves and NBA's Atlanta Hawks for more than 20 years, including serving as Braves' senior vice president of administration from 1992-2003. After working in the Braves' accounting department from 1980-84, Wolfe accepted a position as Hawks business manager in 1985 and was promoted to the role of vice president in 1988.

Wolfe and his wife, Kelly Koelker, and their daughter, Ellery, live in Pasadena.



**Tucker Kain**President, Dodgers Business Enterprise

Tucker Kain is in his 10th year with the Dodger organization and his third season as President of Business Enterprise. In his role, Kain is responsible for driving the growth of the Dodger organization's business enterprise, including strategic vision and planning, data-driven decision making, new business initiatives, and business extensions. Focusing on innovation, enhancing organizational fan engagement, and youth programs such as the Los Angeles Dodgers Training Academy launched in 2018, Kain continues

to advance the development of the Dodger brand as a global entertainment property. Kain joined the Dodgers in 2012 as the club's Chief Financial Officer.

In addition, in 2014, Kain spearheaded the creation of Elysian Park Ventures, the investment vehicle of the Dodger ownership group, in an effort to leverage the Dodger brand in helping drive innovation. The flagship program of Elysian Park Ventures is the Global Sports Venture Studio, formerly the Dodger Accelerator, that brings together some of the world's biggest sports brands to collaborate around innovation in the sports and entertainment industry. This combination of brand partners and growth-stage start-ups lays the groundwork for continued innovation and business opportunity for the organization.

Previously, Kain was a Vice President at Guggenheim Partners in New York City, working in the corporate credit group overseeing an investment portfolio in excess of \$2.0 billion. Kain, a two-time selection (2014, '19) of the Sports Business Journal's "Forty Under 40 Award", grew up in Cleveland and received his B.A. degree in Economics from Williams College. He and his wife, Ali, reside in Los Angeles with their daughter Palmer.



**Lon Rosen**Executive Vice President & Chief Marketing Officer

Entering his 10th season, Lon Rosen has overseen the revitalization of the Dodger brand through landmark partnerships, global fan development and an aggressive digital growth strategy. One of the foremost executives in the sports and entertainment industry, Rosen has directed the Dodger organization's marketing, sales and broadcasting initiatives as their executive vice president and chief marketing officer since 2012.

Leading a historic brand in a tradition-bound sport, Rosen has constantly driven innovation in the club's marketing and content creation, seeking

to connect with a new generation of fans and further develop a passionate worldwide following for the Dodgers and their players. These efforts have generated league-leading attendance at Dodger Stadium each year since 2013, ratings increases in all forms of media and exponential growth of the team's digital footprint.

With more than 25 years of experience in the field, Rosen was instrumental in assisting Magic Johnson and the club's owners in their acquisition of the Dodgers. Rosen previously served in the same role for the Dodgers for two years starting in 2004 before rejoining Magic Johnson Enterprises. Rosen focused his efforts for Magic Johnson on business development, television productions, sports consulting and new media ventures, in addition to his representations of broadcasters, coaches, hosts and other entertainment personalities.

Upon graduation from college, Rosen headed to the Forum, where he began his sports career with the NBA's Los Angeles Lakers and the NHL's Los Angeles Kings. He worked his way from an internship to the position of director of promotions for the Lakers, Kings and the Los Angeles Forum's Special Events, where he served seven years (1980-87). From there, he started his own sports marketing company, First Team Marketing, with Earvin "Magic" Johnson as his first client.

Rosen, a University of Southern California graduate, resides in Los Angeles with his wife, Laurie. They have two sons.



**Sam Fernandez**Executive Vice President & General Counsel

As Executive Vice President and General Counsel, Sam Fernandez has been responsible for overseeing all of the Dodgers' legal affairs for over 38 years. His duties have included negotiating and drafting contracts with the team's broadcasting partners, concessionaires, sponsors, and players, licensing the team's marks and other intellectual property, leasing the stadium for concerts and films, and supervising all litigation. He has worked on matters ranging from the establishment of the Dodgers' training facility in the Dominican Republic in 1986 to serving on the Board of Directors of Major League Baseball Properties,

Inc.

In 2009, Fernandez was awarded the Sports Counsel of the Year Award by the Association of Media and Entertainment Counsel. In 2012, the Daily Journal included Fernandez in the publication's annual selection of the Top 20 General Counsel in California. In 2013, the Los Angeles County Bar Association's Corporate Law Departments Section named Fernandez Outstanding Corporate Counsel of the Year, and the National Law Journal recognized Fernandez as one of America's 50 Outstanding General Counsel in 2014.

Fernandez graduated magna cum laude from UCLA in 1976 with a Bachelor of Arts degree. He received his Juris Doctor in 1980 from the University of California, Hastings College of Law and was inducted into the Order of the Coif.



Janet Marie Smith

Executive Vice President, Planning and Development

During her nine years in Los Angeles, Janet Marie Smith has overseen the large-scale improvement/expansion projects at Dodger Stadium and Campo Las Palmas (the club's home in the Dominican Republic). From modernizing the stadium to incorporating the club's rich history into the ballpark experience, Smith's fan-friendly touches have helped keep Dodger Stadium - the third-oldest ballpark in baseball - as one of the premier venues in all of sports. Her latest project, which includes a new Centerfield Plaza, renovations to the Right and Left Field Pavilions and new escalators and elevators, was completed in

2020 and will be formally unveiled this year. Smith initially joined the club as a senior vice president in 2012 and was promoted to her current role as executive vice president of planning and development in 2020.

Smith is best known in baseball for her work on Oriole Park at Camden Yards, which set the standard for a new wave of ballparks after its opening in 1992. Smith worked for the Orioles from 1989-94 as vice president of planning and development during the design and construction of the park. She later re-joined the club from 2009-12 to direct renovations and expansion of the Orioles' spring training facility in Sarasota, FL., and upgrades to Camden Yards.

From 2002-2009, Smith served as senior vice president of planning and development for the Boston Red Sox, overseeing the preservation and expansion of Fenway Park. Smith was president of Turner Sports and Entertainment Development and vice president of planning and development for the Atlanta Braves from 1994-2000, when she helped transform the 1996 Olympic Stadium into Turner Field and she oversaw the development of the Philips Arena (now State Farm Arena), home to the NBA's Atlanta Hawks.

Outside of baseball, Smith has worked on development projects including Battery Park City in New York, unfulfilled plans for Pershing Square in LA, redevelopment of former industrial buildings on Baltimore's waterfront as well as renovation plans for the Rose Bowl stadium in Pasadena, CA.

Smith holds a bachelor of architecture degree from Mississippi State University and a masters' in urban planning from City College of New York. A native of Jackson, Miss., Smith resides in Baltimore with her husband, Bart Harvey, and has three children.



**Erik Braverman** 

Senior Vice President, Marketing, Communications & Broadcasting

Erik Braverman is in his 13th year with the Dodgers and has had a major impact on the growth of the Dodger brand as it continues to expand beyond the world of baseball. In his role as Senior Vice President, Marketing, Communications and Broadcasting, Braverman manages the Dodgers' local and national broadcast relationships and directs the club's marketing and communications initiatives, helping drive ticket sales and place the club in a position to lead the Majors in attendance each of the last seven years. He also oversees the club's internal productions, creative efforts and the Dodgers' social media, which has set the standard for fan engagement and grown to become one of the most followed

teams in baseball across all platforms. Braverman, an openly gay executive, oversees the Dodgers' PRIDE Business Resource Group and launched the club's first Pride Night in 2013, which has helped foster the team's strong year-round relationship with the LGBTQ community and grown into the most well-attended annual event of its kind in all of sports.

Prior to joining the Dodgers, Braverman served as Vice President of Programming and Operations for ABC Radio stations, KABC, ESPN Radio and Radio Disney from 1996 – 2008. He was at the programming helm of the Disney-owned Los Angeles flagship when ESPN Radio was introduced to Los Angeles in 2000.

Braverman was the Director of Talk and Sports Programming at Westwood One Radio from 1994-1996 where he oversaw a number of nationally syndicated shows. He moved to Los Angeles in 1989 where he worked as Executive Producer at KFI & KOST Radio.

A native of Houston, Texas, Braverman now resides in West Hollywood.



**Josh Byrnes**Senior Vice President, Baseball Operations

Josh Byrnes enters his seventh season as the Dodgers' Senior Vice President, Baseball Operations, where he supervises the club's scouting and player development. Since his first season in 2015, the Dodgers have posted the best record in baseball, winning six division titles, three National League pennants and the 2020 World Championship.

He previously served as executive vice president/general manager for two of the Dodgers' NL West rivals, the Diamondbacks (Oct. 2005-July 2010) and Padres (Oct. 2011-June 2014). Byrnes began his baseball front office

career in 1994 with the Indians, working as an advance scout in 1995 and 1996 before being promoted to director of scouting in June 1998. In fall 1999, Byrnes became assistant general manager of the Rockies and moved to the Red Sox in the same role for the 2003-05 seasons, helping Boston to the 2004 World Series title.

Originally from Washington, D.C., Byrnes attended Haverford (PA) College, where he established school career records in home runs and RBI. He has two daughters, Avery and Darby.



Joe Crowley
Senior Vice President, Stadium Operations

Joe Crowley enters his fourth season as the Dodgers' Senior Vice President of Stadium Operations after joining the club in 2018.

Previously, Crowley worked at the United States Tennis Association for 10 years as the organization's Senior Director of Stadium Operations, where he oversaw operations at the Billie Jean King National Tennis Center in Flushing, NY before helping with the planning, opening and operations at the USTA's National Campus in Orlando, FL.

Prior to his time at the USTA, Crowley served as Senior Director of Stadium Operations for 10 years at what is now Hard Rock Stadium in Miami, heading operations for the multi-sport facility which hosted the Marlins, Dolphins, University of Miami football and special events. He also worked for 10 years in operations for UPS in his native Massachusetts.

A University of Massachusetts graduate, Crowley and his wife Kelly reside in Los Angeles, and have a son, Anthony.



**Antonio Morici**Senior Vice President, Ticket and Premium Sales & Service

Antonio Morici is in his fourth season as Senior Vice President, Ticket and Premium Sales and Service and his 20th season overall with the Dodgers. After overseeing the club's Premium Sales and Service Department for 10 years, Morici's role was expanded in 2018 to include all ticketing functions, including premium seating, ticket sales, service and distribution.

The California native first joined the Dodgers in 2002 as part of the ticket sales staff, but briefly left the organization from 2005-2006 to work for

Staples Center/AEG. Morici returned to the Dodgers for the 2006 season and assumed a leadership role with the team's premium sales department. He was then elevated in 2009 to oversee all facets of the premium seating business. Under his leadership, the team adopted a tech savvy approach to sales, and helped establish many practices that are now considered industry standards.

Originally from the Bay Area, Morici graduated from the University of Southern California and currently lives in Malibu, CA with his wife Caroline, son Charlie, and daughter Molly.



Ismael Cruz
Vice President, International Scouting

Ismael Cruz enters his sixth season as the Dodgers' Vice President of International Scouting.

Prior to his time with Los Angeles, Cruz was the Blue Jays' special assistant of Latin American operations for four years following a successful stint as the Mets' International Scouting Director from 2006-11. During his time with the Mets and Blue Jays, Cruz was instrumental in helping to sign Vladimir Guerrero Jr., Franklin Barreto, Richard Ureña, Miguel Castro, Jose Fernández, Jeurys Familia, Wilmer Flores and Juan Lagares. He began his front office career in 2002 as the Expos' Director of International Scouting and Development, where he served until 2005.

Cruz, an infielder, was selected by the Phillies in the 20th round of the 1989 draft out of Eckerd College (FL) and played professionally for two seasons before returning to school to complete his Bachelor's degree in International Business. He then scouted in Colombia for the Pirates and Reds before becoming a sports agent in 1998. In 2001, he managed the Dominican Summer League Padres to a 39-29 record.

A native of Santo Domingo in the Dominican Republic, Cruz is married to his wife, Peggy, and they have three sons, Brian, Jonathan and Anthony. His father, Pablo Cruz, was a longtime scout for the Pirates and continues to work in baseball for the Blue Jays in Dominican player development, while his sons Brian and Jonathan work as scouts for the Angels and Red Sox, respectively.



**David Finley**Vice President, Amateur & International Scouting

David Finley is in his seventh season as the Dodgers' Vice President, Amateur & International Scouting. Prior to joining the Dodgers, he spent 13 seasons in the Red Sox organization and rose up the organizational ranks to become Boston's director, player personnel during his final three seasons with the club. Finley was also a special assistant to the general manager with Boston after joining the organization as its West Coast crosschecker prior to the 2002 season and then spending five years as the Red Sox's national crosschecker from 2005-09. He earned Red Sox Scout of the Year

honors in 2007.

He previously worked as an area scout for the Padres (1991-94) and Marlins (1995-2001).

Finley played college baseball at UC Riverside, and was inducted into the school's Hall of Fame in 2018. Drafted by Oakland in 1987, he played two seasons as an infielder in the A's system.

Finley resides in San Diego with his wife, Tricia, and is a proud father to two daughters, Brooke and Brittany, a son-in-law Alex and a son, Drew, who is a pitcher in the Dodgers' organization.



**Billy Gasparino**Vice President, Amateur Scouting

Billy Gasparino is in his seventh season with the Dodgers and second as Vice President of Amateur Scouting. Gasparino joined the Dodgers prior to the 2015 season as director of amateur scouting and has overseen successful drafts that produced the Dodgers' young core, including 2019 All-Star Walker Buehler and 2019 Baseball America Minor League Player of the Year Gavin Lux – his top picks in his first two drafts with the club.

Previously, Gasparino worked for the Padres for four seasons as director of scouting (2012-14) and national crosschecker (2010-12). Prior to joining

the Padres, he worked for the Blue Jays as an area scout covering Southern California from 2004-06 before being promoted to national crosschecker by the Blue Jays in 2007. He got his start working in the front office as an intern with the Cleveland Indians in 2003.

An infielder during his playing career, Gasparino was selected by the Rockies in the 17th round of the 1999 First-Year Player Draft from Oklahoma State University and spent one season in their minor league system with Single-A Portland.

He resides in Los Angeles with his wife, Jenna, and sons, Will and Lucca.



**Brandon Gomes**Vice President & Assistant General Manager

Brandon Gomes enters his fifth season with the Dodger organization and third as Vice President & Assistant General Manager. Gomes, 36, originally joined the Dodgers prior to the 2017 season as the organization's Pitching Performance Coordinator before serving as the club's Director of Player Development in 2018.

Gomes enjoyed a five-year Major League career, all spent with the Tampa Bay Rays (2011-15), going 11-12 while posting one save and a 4.20 ERA in 173 games, all out of the bullpen. He was originally selected by the Padres in

the 17th round of the 2007 First-Year Player draft out of Tulane University, where he double majored in finance and legal studies. A native of Fall River, Massachusetts, Gomes was a two-time All-State selection, the 2002 Massachusetts Gatorade High School Player of the Year and a member of the National Honor Society at Durfee High School.




**Jeff Kingston**Vice President & Assistant General Manage

Jeff Kingston is in his third season as the Dodgers' Assistant General Manager & Vice President of Baseball Operations following nine seasons with the Seattle Mariners. Kingston originally joined the Mariners in September of 2009 as an Assistant GM and was subsequently promoted to be the club's Assistant GM & Vice President of Baseball Operations after the 2015 season. During his time with Seattle, Kingston assisted with player acquisitions and contract negotiations for the Major League club, while overseeing the Player Development and Baseball Analytics departments.

Prior to his time in Seattle, Kingston spent nine seasons (2001-09) with the San Diego Padres. After interning with the club in the corporate development department in the summer of 1999, Kingston rejoined the Padres full-time in 2001 as an Assistant to the Director of Player Development. He was promoted to Director of Baseball Operations in Nov. 2002, a position he held until being hired by the Mariners.

Kingston is a 1999 graduate of Dickinson College in Carlisle, PA, where he earned a degree in economics. He is married and has three children.



# COACHING STAFF



Dodgers Third Base Coach Dino Ebel goes over the signs with World Series MVP Corey Seager



#### DAVE

## Roberts

MANAGER |30

Opening Day Age: 48 (May 31, 1972 In Okinawa, Japan) Resides: Cardiff, Ca

Appointed: November 23, 2015

#### **Managing and Coaching Career**

- · The 2016 NL Manager of the Year enters his sixth season at the helm of the Dodgers, after leading Los Angeles to the World Championship last season and first title since 1988. In five seasons with the club, he has won the division five straight seasons and has captured the NL pennant three times (2017, 2018 and 2020).
- · Became the first manager in baseball history to lead the Dodgers to the Postseason in each of his first five years with the club. Roberts' 436 wins ranks seventh in franchise history and joins Walter Alston (4) and Tommy Lasorda (2) as the only Dodger Managers to win a World Series.
- $\cdot \, \text{Among current managers his 38 Postseason victories ranks second, trailing} \,$ just Terry Francona (40)...he ranks seventh all-time in MLB history in Postseason victories, trailing Joe Torre (84), Tony La Russa (70), Bobby Cox (67), Jim Leyland (44), Bruce Bochy (44) and Francona (40)
- ·His .614 career winning percentage ranks third all-time, behind Joe McCarthy (.615) and Aaron Boone (.615).
- · In 2017, led the club to the best record in the Majors for the first time since 1974 with a 104-58 mark and the National League's best record for the first time since 2009... was the runner-up in the 2017 NL Manager of the Year award, receiving five of 30 first place votes (55 total points)
- · Managed his club to the best 50-game stretch in franchise history, as the Dodgers won 43 of 50 games from June 7, 2017 until August 5, 2017...it was the best stretch in the Majors since the 1912 New York Giants, who went 43-7 from May 6 until July 3 and
- \* Played for franchise
- according to Elias Sports Bureau, only four teams have put up a stretch of winning 43 of 50 games or better in baseball history: the 2017 Dodgers, the 1912 Giants, the 1906 Cubs and the 1884 St. Louis Maroons
- · In his first season as Dodger manager in 2016, he was named NL Manager of the Year on Nov. 15, 2016, receiving 16 of 30 first-place votes, to join Hall of Famer Tommy Lasorda (1983, '88) as the only managers in Dodger history to win the award since its inception in 1983...it was just the sixth time the award went to someone who was in his first full season as a manager...also became the first manager of Asian descent to win the award
- · In his first season as the club's manager, he led the Dodgers to a NL West title, becoming just the second rookie manager ever to lead Los Angeles to a division title, joining Tommy Lasorda (1977)
- · Honored as the Sporting News' 2016 NL Manager of the Year, becoming just the third Dodger manager to receive the award by the publication, joining Hall of Famers Leo Durocher (1939) and Walter Alston (1955, '59,'63)
- · Made his Dodger managerial debut on April 4, 2016 in San Diego with a 15-0 victory over the Padres, the largest margin of victory in a shutout win on
- · Named the 28th manager in Dodger franchise history on Nov. 23, 2015...is the 10th skipper in Los Angeles Dodger history and the fourth to both play and manage for the team (15th overall)
- · Became the first minority manager in Dodger franchise history
- · Following the conclusion of his playing career, spent the 2010 season in San Diego's front office, before becoming the Padres' first base coach from 2011-13...served as San Diego's bench coach for the 2014 and 2015 campaigns...managed the Padres for one game on June 15, 2015, following the departure of Bud Black

#### **Playing Career**

- · Played in the Majors for 10 seasons, debuting with the Cleveland Indians on Aug. 7, 1999...played for the Indians (1999-2001), Dodgers (2002-04), Red Sox (2004), Padres (2005-06) and Giants (2007-08)
- · In 832 career games, batted .266 with 243 stolen bases, including a career high 49 in 2006...also hit a career-best .293 with San Diego in 2006
- · Was the Dodgers' starting center fielder from 2002-04, hitting .262 in 302 games and stealing 118 bases in 143 attempts (82.5%)..is the fourth L.A. Dodger manager to also play for the franchise, joining Tommy Lasorda, Bill Russell and Glenn Hoffman
- $\cdot \text{Was traded by the Dodgers to the Red Sox at the 2004 trade deadline and then famously stole second base off the Yankees' Mariano Rivera in the ninth famously stole second base off the Yankees' Mariano Rivera in the ninth famously stole second base off the Yankees' Mariano Rivera in the ninth famously stole second base off the Yankees' Mariano Rivera in the ninth famously stole second base off the Yankees' Mariano Rivera in the ninth famously stole second base off the Yankees' Mariano Rivera in the ninth famously stole second base off the Yankees' Mariano Rivera in the ninth famously stole second base off the Yankees' Mariano Rivera in the ninth famously stole second base off the Yankees' Mariano Rivera in the ninth famously stole second base of the Yankees' Mariano Rivera in the ninth famously stole second base of the Yankees' Mariano Rivera in the ninth famously stole second base of the Yankees' Mariano Rivera in the ninth famously stole second base of the North Famously stole second$ inning of Game 4 of the 2004 ALCS...the steal put him in position to score the tying run later in the frame as Boston became the first team in MLB history to rally from a 3-0 series deficit in the postseason

#### Personal

David Ray Roberts...he and his wife, Tricia, have a son, Cole and a daughter, Emmerson...was born to an African-American father and a Japanese mother in Okinawa, Japan...attended Rancho Buena High School in Vista, CA...playing quarterback, he led his squad to the San Diego Class 3 A State title in 1990... played baseball at UCLA and is the school's all-time leader in stolen bases (109)...graduated in 1995 with a degree in history...was orginally drafted by the Detroit Tigers in the 28th round of the 1994 amateur draft...along with former Giants' teammate Rich Aurilia and John Micek, owns Red Stitch winery in the Napa Valley...was inducted into the UCLA Sports Hall of Fame on July 15, 2020, along with Keira Goerl, Lauren Holiday, Kevin Love, Mike Powell, Noelle Quinn, Tasha Schwikert, Russell Westbrook and Adam Wright...

Name	W-L	Pct	Years
McGunnigle, Jim	86-43	.667	1890
Ward, John Montgomery*	156-135	.536	1891-92
Foutz, Dave*	264-257	.507	1893-96
Barnie, William	76-91	.455	1897-98
Griffin, Mike*	1-3	.250	1898
Ebbets, Charlie	38-68	.358	1898
Hanlon, Ned	511-488	.512	1899-1905
Donovan, Patsy*	184-270	.405	1906-08
Lumley, Harry*	55-98	.359	1909
Dahlen, Bill*	251-355	.414	1910
Robinson, Wilbert	1373-1341	.506	1914-31
Carey, Max*	146-161	.476	1932-33
Stengel, Casey*	208-251	.453	1934-36
Grimes, Burleigh*	131-171	.434	1937-38
Durocher, Leo*	739-565	.567	1939-48
Sukeforth, Clyde*	2-0	1.000	1947
Shotton, Burt	326-215	.603	1947-1950
Dressen, Charlie	298-166	.642	1951-53
Alston, Walter	2040-1612	.559	1954-76
Lasorda, Tommy*	1599-1439	.526	1976-96
Russell, Bill*	173-149	.537	1996-98
Hoffman, Glenn*	47-41	.534	1998
Johnson, Davey	163-161	.503	1999-2000
Tracy, Jim	427-383	.527	2001-05
Little, Grady	170-154	.525	2006-07
Torre, Joe	259-227	.533	2008-10
Mattingly, Don	446-363	.551	2011-15
Roberts, Dave*	436-273	.614	2016-



# Josh Bard Bullpen Coach

54

Opening Day Age: 43 (March 30, 1978 in Ithaca, NY)

**Resides:** Castle Rock, CO **Appointed:** Dec. 12, 2019

Coaching/Front Office Career: Bard returns to the Dodger organization for his second season after spending two years with the Yankees in 2018 and 2019 as bench coach. This is Bard second stint with the Dodgers, serving as a bullpen coach in 2016 and 2017... prior to being hired as the bullpen coach, Bard spent three years in the Dodgers' front office as a special assistant (2013) and professional scout (2014-15)...Last season, he helped Dodger relievers post a 2.74 ERA, the best mark in the NL and the second best in the Majors... the bullpen held opponents to a .207 average (1st, MLB) and posted a 1.04 WHIP, the best mark in the big leagues while issuing just 2.57 walks per 9.0 innings and allowed only 0.82 HR/9.0 innings, leading the Majors in both categories...he was the bench coach for New Zealand's World Baseball Classic qualifier team in February 2016.

Playing Career: The former backstop played in 10 Major League seasons with the Indians (2002-05), Red Sox (2006), Padres (2006-08), Nationals (2009) and Mariners (2010-11) before finishing his career with the Dodger organization in 2012 as a non-roster invitee to Spring Training and 45 games at Triple-A Albuquerque...he appeared in 586 big league games and batted. 254/320/.385 with 39 home runs...he was originally selected by the Rockies in the third round of the 1999 First-Year Player Draft...Bard was a member of the 1996 18U U.S. National Team, the 1997 and 1998 U.S. National Baseball Teams and the 2001 World Cup Team...Bard was the 1997 Big-12 Conference Freshman of the Year at Texas Tech and was a three time All-American (1997, 1998, 1999).

Personal: Joshua David Bard is married to Lindsey and they have three children — Luke, Hannah and Karis...his hobbies include reading, hunting and watching movies.



# **Aaron Bates**Assistant Hitting Coach

6.5

Opening Day Age: 37 (March 10, 1984 in New York, NY)

**Resides:** Scottsdale, AZ **Appointed:** Nov. 28, 2018

Coaching/Front Office Career: Bates is in his seventh season with the Dodger organization and third as assistant hitting coach with the Major League club...in addition to his responsibilities at the Major League level, Bates is the director of hitting for the Dodger minor league system... Bates began his coaching career in 2015 as the Rookie-level AZL Dodgers hitting coach...he held the same position for Single-A Great Lakes in 2016 and with High-A Rancho Cucamonga in 2017...in 2018 he served as assistant hitting coordinator for the Dodger minor league system.

Playing Career: Bates was selected by the Boston Red Sox in the third round of the 2006 First-Year Player Draft out of North Carolina State University and spent eight seasons (2006-14) in the minor leagues as an outfielder and first baseman in the Red Sox, Twins, Cardinals and Dodger organizations...he posted a .278/.374/.427 line with 77 home runs and 358 RBI in the minors in 735 games...Bates made his Major League debut with the Red Sox on July 6, 2009 and appeared in five big league games with four hits and a walk in 12 plate appearances.

Personal: Aaron Bates is married to Lacey\_they have a son, Hudson, and daughter, Kinsley\_Lacey was Miss Massachusetts USA in 2010. Bates 'father-in-law Doug Wilson is the general manager of the San Jose Sharks and played 16 seasons in the NHL\_his brother-in-law Doug Wilson Jr. is the director of scouting for the Sharks\_Bates played eight years of Winter Ball in Puerto Rico (his mother is Puerto Rican).



## **Brant Brown**

**Hitting Coach** 

73

Opening Day Age: 49 (June 22, 1971 in Porterville, CA)

**Resides:** Peoria, AZ **Appointed:** Dec. 1, 2017

Coaching/Front Office Career: Brown is in his second season as a hitting coach for the Dodgers and his fourth season with the club after serving as the hitting strategist in 2018 and 2019. under Brown in 2020, the Dodgers led the Majors with 118 homers, averaging 1.97 homers per game... the 1.97 homers per game represent the top mark in MLB history, topping the 2019 Minnesota Twins (1.90)...the Dodger offense also led the Majors in runs (349), slugging percentage (.483), while ranking second in the Majors in OPS (.821) and total bases (986)...spent five seasons as a coach in the Seattle Mariners organization, including 2016-17 as the team's offensive coordinator\_from 2013-15, he served as Seattle's minor league outfield coordinator\_prior to joining the Mariners, Brown spent six seasons as a hitting coach in the Texas Rangers organization (2007-12).

Playing Career: The former big league outfielder hit. 247/. 301/. 445 with 45 home runs in 424 Major League games with the Cubs (1996-98, 2000), Pirates (1999) and Marlins (2000)\_was originally selected by the Chicago Cubs in the third round of the 1992 First-Year Player Draft... Brown was a three-year starter at Fresno State University... in 1992, he was first-team All-Big West and a second-team All-American selection after winning the conference Triple Crown.

**Personal:** Brant Michael Brown is married to Marisa...they have a daughter — Hanna...Brown's father, Mike, played two minor league seasons in the Angels and Royals organizations and his uncle Jeff Brown played four seasons in the Dodger organization...is a science-fiction movie aficionado and fitness enthusiast.



# **Dino Ebel**Third Base Coach

Opening Day Age: 55 (March 20, 1966 in Barstow, CA)

Resides: Rancho Cucamonga, CA

**Appointed:** Nov. 28, 2018

Coaching/Front Office Career: Ebel is in his third season as Dodger third base and infield coach...spent the previous 14 seasons in the Angel organization where he served as the team's third base coach from 2006-13 and 2018 and bench coach from 2014-17..spent 2005 managing Angels' Triple-A affiliate Salt Lake, leading Stingers to a 79-65 record..was Angels' outfield coach from 2011-15 and 2018 and infield coach in 2017...in 2014, served as manager for three games, going 3-0, while Mike Scioscia was away attending his daughter's college graduation and attending former teammate Bob Welch's funeral...named to coaching staff of World Team for 2005 Futures Game..coached in the Dodger organization from 1991-2004 where he managed from 1997-2004...served as manager of Double-A Jacksonville for three seasons (2002-04)... in 2001, managed Single-A Wilmington...spent 2000 season managing Single-A San Bernardino, guiding club to the California League title... managed Single-A Yakima in 1999...managed Rookie Great Falls to 1998 Pioneer League North Division first-half championship...began managerial career in 1997, taking over Single-A San Bernardino for final 39 games of season after beginning that season as a coach (club reached California League finals)...served as a coach with Double-A San Antonio in 1996 and San Bernardino in 1995...began coaching career as player/coach with Single-A Bakersfield (1991-94)...managed Estrellas Orientales in the Dominican Winter League in 2003 and 2013 and Cervesa Atlas Tiburones in the 2001 Panamanian Winter League...served as coach for Peoria in Arizona Fall League in 1995...worked as infield instructor for Chinese National Team (2000) and Osaka Buffaloes (2002) and as field coordinator for Sinon Bulls in Taiwan (2002).

Playing Career: The former infielder, primarily a shortstop, played six minor league seasons in the Dodger organization from 1988-1994... batted .255/.331/.327 in 1,146 career plate appearances...was the 1988 Gulf Coast League Player of the Year for the Gulf Coast Dodgers where he ranked second in the league with a .337 batting average and led the league in total bases, slugging percentage and on-base percentage... signed with the Dodgers in 1988 as an amateur free agent out of Florida Southern College, where he was member of 1988 NCAA Division II championship team, earning second team All-American honors.

Personal: Dino Alex Ebel...married to Shannon and has three children — Destiny, Brady, Trey...Brady finished sixth in the inaugural T-Mobile Little League Home Run Derby in 2019 in Williamsport, PA...Ebel has three grandchildren Kairi, Kalina, Rawly..has hosted the Dino Ebel Annual Baseball Clinic in Barstow, CA for 21 years...inducted into the San Bernardino Valley College Athletic Hall of Fame in 2012...is a longtime supporter of the Boys & Girls Club of Barstow...Ebel has a passion for running and has been doing it daily for 26 years.



# **Bob Geren**Bench Coach

88

Opening Day Age: 59 (Sept. 22, 1961 in San Diego, CA)

**Resides:** Scottsdale, AZ **Appointed:** Dec. 17, 2015

Coaching/Front Office Career: Geren is in his sixth season as Dodger bench coach...served as bench coach for the New York Mets from 2012-15...Geren has been the bench coach of four National League championship teams (2017, 2018, 2020 with Dodgers and 2015 Mets) and was a part of his first World Championship team in 2020...managed the Oakland A's from 2007 until June 9, 2011 and had a 334-376 record...Geren spent 13 seasons in the Oakland organization as a coach, including three seasons as bullpen coach (2003-05) and one season (2006) as bench coach...he joined the Oakland organization in 1999 as a manager of the A's High-A Highliat Modesto and spent the next three years (2000-2002) as the manager of Triple-A Sacramento...he was California League Manager of the Year in 1999...Geren managed for three seasons in the Boston Red Sox farm system at Single-A Utica (1995), Rookie Gulf Coast Red Sox (1996) and Single-A Sarasota (1998).

Playing Career: The former catcher played five Major League seasons with the New York Yankees (1988-91) and San Diego Padres (1993) and batted .233/.283/.349 in 307 games...Geren was selected by the Padres in the first round (24th overall) of the 1979 First-Year Player Draft and played 15 professional seasons.

**Personal:** Robert Peter Geren...married to Pam and has two sons — Bobby and Brett...both graduated from Princeton University...Bobby was selected by Oakland in the 36th round of the 2010 First-Year Player Draft but did not sign...Geren is a car enthusiast and has a competition racing license.



#### **Danny Lehmann**

Game Planning & Communications Coach

Opening Day Age: 35 (Sept. 5, 1985 in Denver, CO)

**Resides:** Woodlands, TX **Appointed:** Dec. 12, 2019

Coaching/Front Office Career: Lehmann returns as a game planning/communications coach in 2021 and is in his third season in the position...Lehmann held the position in 2018 and in 2019 served as a special assistant to the club...he was a Dodgers advance video scout for three seasons from 2015-2017.

Playing Career: Lehmann was selected by the Minnesota Twins in the eighth round of the 2007 draft out of Rice University and was a catcher in their organization until 2013... in 365 minor league games, he batted .229/.317/.301 with 47 doubles, four triples, eight homers and 85 RBI.

**Personal:** Daniel Joseph Lehmann is married to Whitney and they have four children — Elle, Dash, Lake, Isla. After retiring as a player, Lehmann worked on a double major at Rice University in sports management and managerial studies until joining the Dodgers prior to the 2015 campaign.



#### **Clayton McCullough**

First Base Coach

86

Opening Day Age: 41 (December 27, 1979)

Resides: Jupiter, FL Appointed: Dec. 12, 2020

Coaching/Front Office Career: McCullough will enter his seventh season with the Dodgers organization and his first as the Major League first base coach...he served as a minor league field coordinator and helped oversee the Dodgers' operation at the alternative site on the USC campus last season...prior to joining the Dodgers organization in 2015, McCullough worked for the Toronto Blue Jays organization from 2006-2014, serving as the manager of the GCL Blue Jays (2006-2007), Class-A Lansing Lugnuts (2008-2009), Advanced-A Dunedin Blue Jays (2010-2011) and Class-A Vancouver Canadians (2012-2013). He posted a combined record of 629-559 during his managerial career in the Blue Jays organization.

Playing Career: The former East Carolina Pirate standout was originally drafted by the Cleveland Indians in the 22nd round of the 2002 First-Year Player Draft, playing four seasons in the Indians system before beginning his coaching career...he played four minor league seasons, batting 197 with one homer and 25 RBI in the Indians system.

**Personal:** Clayton Anythony McCullough and his wife Jill have three children — Carson (7), Kyle (4) daughter Quinn (2)... he has lived in Jupiter, FL for seven years...his father, Howard McCullough, has been in scouting for 35 years (Red Sox, D-Backs, Mariners, and currently Royals)...his mom, Eva McCullough, was an elementary physical education teacher for 30 years.



#### **Connor McGuiness**

Assistant Pitching Coach

87

Opening Day Age: 31 (Oct. 22, 1989 in Washington, D.C.)

Resides: Lewes, DE Appointed: Dec. 12, 2019

Coaching/Front Office Career: McGuiness is in his second season as Dodgers assistant pitching coach...was the pitching coach for the Dodgers' High-A partner the Rancho Cucamonga Quakes from 2018-2019...under his direction, the Quakes led the California League in strikeouts in 2018 and 2019 and the 2019 Quakes broke the 1970 Bakersfield Dodgers' California League strikeout record with 1,479...was the pitching coach for the Low-A Great Lakes Loons in 2017 and pitching coach for the Arizona Fall League's Glendale Desert Dogs...was a graduate assistant pitching coach for NCAA Division III Catholic University in 2016...was pitching coach for NCAA Division III Emory University from Aug. 2013-2015 and was part of two teams that reached the DIII College World Series, including the national runner-up team in 2014.

Playing Career: Played four seasons (2009-2012) at Emory University...appeared in 41 games as a pitcher...made nine appearances in his senior season, including eight as a reliever and posted a 0.87 ERA out of the bullpen.

Personal: Connor Zukel McGuiness…earned a bachelor's degree in economics with a concentration in finance from Emory and a master's degree in management with a concentration in leadership from Catholic…played soccer in high school and enjoys Premier League soccer.



## **Mark Prior**

Pitching Coach

99

Opening Day Age: 40 (Sept. 7, 1980 In San Diego, CA)

**Resides:** San Diego, CA **Appointed:** Jan. 4, 2018

Coaching/Front Office Career: Prior is in his second season as Dodger pitching coach after serving as the team's bullpen coach in 2018 and 2019...succeeds Rick Honeycutt, who retired after 14 seasons in the position with the Dodgers...last season, he helped the Dodgers pitching staff lead the Majors in team ERA (3.02), opponents' batting average (.213) and WHIP (1.06), and allowed just 1.10 home runs per 9.0 innings – the best mark in the National League and second best in the Majors behind the Twins (1.09)...the Dodgers staff led the with a 2.42 walks per 9.0 innings, while ranking first in the NL in strikeout-to-walk ratio (3.96)...spent four years in the San Diego Padres organization, first as a baseball operations assistant in 2014 and then as minor league pitching coordinator from 2015-17.

Playing Career: Prior pitched five big league seasons, all with the Chicago Cubs (2002-06)...in 2003, he was 18-6 with a 2.43 ERA, 245 strikeouts and a National League-leading 2.47 FIP (fielding independent pitching), finishing third in the NL Cy Young Award balloting...was a 2003 NL All-Star...was 42-29 with a 3.51 ERA and 1.23 WHIP in 106 career starts...was the second overall pick in the 2001 First-Year Player Draft by the Cubs...Prior won the 2001 Golden Spikes Award pitching for the University of Southern California.

**Personal:** Mark William Prior is married to Heather...they have three children — Amanda, Caitlin and Matthew...Prior graduated from USC with a degree in business...his off-field interests include movies and standup paddleboarding.

C O A C H I N G S T A F F



#### **Robert Van Scoyoc**

**Hitting Coach** 

Opening Day Age: 34 (Nov. 16, 1986 In Valencia, CA)

**Resides:** Santa Clarita, CA **Appointed:** Nov. 28, 2018

Coaching/Front Office Career: Van Scoyoc is in his third year as Dodger hitting coach...in Van Scoyoc's second season as hitting coach in 2020, the Dodgers led the Majors with 118 homers, averaging 1.97 homers per game... the 1.97 homers per game represent the top mark in MLB history, topping the 2019 Minnesota Twins (1.90)...the Dodger offense also led the Majors in runs (3.49), slugging percentage (.483), while ranking second in the Majors in OPS (.821) and total bases (986)...spent 2018 as hitting strategist in the Arizona Diamondbacks' organization... Served as a hitting consultant for the Dodgers 2016-17. began working as a private hitting instructor with professional baseball players in 2011...in 2010 worked at San Diego Christian College as a hitting coach.

Playing Career: Van Scoyoc was an outfielder at Cuesta College (San Luis Obispo, CA) in 2006 and 2007.

Personal: Robert Van Scoyoc is married to Jessica...he enjoys golf and traveling.



#### **Dr. Neal ElAttrache** Head Team Physician

Dr. Neal ElAttrache is in his 15th season as the Dodgers Head Team Physician and specializes in sports medicine at the Kerlan-Jobe Clinic in Los Angeles. The Chicago native has been recognized as one of the leading surgeons in the country for treatment and research of knee, shoulder and elbow injuries.

In addition to his work with the Dodgers, he is the Director of Sports Medicine at Cedars-Sinai, serves as the head team physician for the Los Angeles Rams and consultant to the Los Angeles Kings, Clippers and Lakers. He is the Chairman of the Kerlan-Jobe Research Foundation and Co-Director of Medical Affairs at the Kerlan-Jobe Institute. Dr. Elattrache received his bachelor's degree from the University of Notre Dame and earned his medical degree cum laude from the University of Pittsburgh. He studied sports medicine under Dr. Frank Jobe. Dr. Elattrache is married to Tricia and has three daughters — Nicole, Natalie and Eva.



**Brandon McDaniel**Director, Player Performance

Brandon McDaniel is in his ninth year at the Major League level with the Dodgers. He previously held the titles of Dodgers' Strength and Conditioning Coach in 2013, Head Strength and Conditioning Coach from 2014-2018 and has been the Director of Player Performance since 2019.

McDaniel joined the Dodger organization in 2012 as the Strength Coach of the Triple-A Albuquerque Isotopes following a two-year stint with the Department of Defense as a contractor with Athletes' Performance. Prior to his time working with the DOD, McDaniel spent three years with the Pirates organization (2007 Gulf Coast Pirates, '08-09 Altoona Curve).

McDaniel earned his bachelor's degree in exercise science from Wayne State College (Wayne, NE) and his master's degree in human movement from A.T. Still University (Mesa, AZ). He is a certified strength and conditioning specialist and a registered strength and conditioning coach (National Strength and Conditioning Association) and performance enhancement and corrective exercise specialist (National Academy of Sports Medicine).

McDaniel resides in Burbank, CA with his wife Andrea and three children — Caleb, Turner and Asher.



Ron Porterfield
Director, Player Health

Ron Porterfield is in his fourth season with the Dodgers and is based out of Glendale, AZ, providing the medical department with assistance and oversight at both the Major and minor league levels.

Porterfield, 56, spent 21 seasons with the Tampa Bay Rays, his last 12 as the Head Major League Athletic Trainer. Prior to his promotion to Head Athletic Trainer in 2006, he served as the Rays' Major League Assistant Athletic Trainer for three years after six seasons as a Minor League Medical and Rehabilitation Coordinator. Porterfield began his

professional baseball career in 1988 as an Athletic Trainer in the Houston Astros organization, where he served for nine years.

In 2013, he worked on the training staff for the American League in the Major League All Star Game in New York. In 2005 and 2009, Porterfield shared honors with his colleagues as Major League Athletic Training Staff of the Year from the Professional Baseball Athletic Trainers Society (PBATS). Porterfield is currently the president of The Professional Baseball Athletic Trainers Society. Porterfield and his wife Barbara live in Peoria, AZ, with their children Alec and Abbey.



# **Neil Rampe**Head Athletic Trainer

Neil Rampe is in his sixth season as the Dodgers Head Athletic Trainer. Prior to joining the Dodgers, he spent eight seasons with the Diamondbacks as the Manual and Performance Therapist, serving in that role from 2008-2015.

The Kalida, Ohio native graduated from the University of Findlay (Ohio), where he was a two-time NAIA All-American soccer player and graduated in 2000 with two bachelor's degrees in athletic training and physical education with an emphasis in strength and conditioning. He went on to receive his master's degree in applied kinesiology with a sport

and exercise science emphasis from the University of Minnesota in 2002, while serving as the Assistant Strength and Conditioning Coach in the Golden Gophers' athletic department. He then served as a Certified Athletic Trainer at the Boulder Center for Sports Medicine in Boulder, CO, from 2002-03 and then spent five years at the University of Arizona from 2003-07 as the Associate Director of Performance Enhancement.

Rampe resides in Atwater Village, CA with his wife Laura and daughters Liv and Gia.



**Thomas Albert**Asst. Athletic Trainer/Physical Therapist
6th season



Yosuke Nakajima Assistant Athletic Director 19th season



**Johnathan Erb**Physical Therapist
6th season



Andrew Otovic

Medical Administrator

9th season



Andrew Hauser
Director of Performance Rehab/Assistant
Athletic Trainer
6th season



**Travis Smith**Major League Strength Coach
10th season

Dodger Pitching and Hitting Coaches											
Pitching Coach	Years	Hitting Coach	Years								
Mark Prior	2020-current	Brant Brown	2020-current								
Rick Honeycutt	2006-2019	Robert Van Scoyoc	2019-current								
Jim Colborn	2001-2005	Turner Ward	2016-2018								
Claude Osteen	1999-2000	Mark McGwire	2013-2015								
Charlie Hough	1998-1999	Dave Hansen	2011-2012								
Goose Gregson	1998	Jeff Pentland	2011								
Dave Wallace	1995-1997	Don Mattingly	2008-2010								
Ron Perranoski	1981-1994	Mike Easler	2008								
Red Adams	1969-1980	Bill Mueller	2007								
Harold (Lefty) Phillips	1965-1968	Eddie Murray	2006-2007								
Joe Becker	1955-1965	Tim Wallach	2004-2005								
		George Hendrick	2003								
Note: Other coaches have filled these ro	les without the official	Jack Clark	2001-2003								
titles.		Rick Down	1999-2000								
		Reggie Smith	1994-98								
		Ben Hines	1985, 1990-93								
		Manny Mota/Ben Hines	1989								
		Manny Mota	1980-88								
		Jim Lefebvre	1979								
		Jim Gilliam	1977-78								



Alex Torres
Director of Clubhouse
Operations
5th season in role;
24th overall season with
Dodgers



Jose Castillo
Dodger Assistant
Clubhouse Manager
5th season in role;
29th with the Dodgers



Mitch Poole
Visiting Clubhouse
Manager
5th season in role;
37th overall season with
Dodgers



Jerry Turner
Umpires' Room
Manager
5th season in role;
43nd overall season
with Dodgers



Steve Cilladi Bullpen Catcher 82 8th season



Jonathan Rhymes MLB Video Coordinator 3rd season



**Chad Chop**MLB Video Coordinator
3rd season

# CHAMPIONS

RETURN ON





# 2021 DODGERS



The Dodgers won their first World Championship since 1988, defeating the Tampa Bay Rays four games to two at Globe Life Field to secure their seventh World Championship in franchise history.



#### Scott

## ALEXANDER

LHP | 75

#### @scottalexander75

Bats: Left Throws: Left
Height: 6-2 Weight: 195
Opening Day Age: 31

Born: July 10, 1989 in Santa Rosa, CA

Resides: Scottsdale, AZ

Acquired: from Kansas City in three-team trade on January 4, 2018

ML Service: 4.039

MLB Debut: September 2, 2015

#### Career Highlights

\* The Santa Rosa, CA native enters his seventh big league season and his fourth with the Dodgers, holding a 12-7 record with seven saves and a 3.18 ERA in 193 games (one start) with Kansas City (2015-17) and Los Angeles (2018-20)

- \* Since making his ML debut in 2015, he ranks second among big league relievers in ground ball percentage (71.0 %) behind only Zach Britton's 77.0%
- \* Has held left-handed hitters to a .237/.309/.321 slashline in his career
- \* Recorded his first Major League win on July 2, 2017 vs. Minnesota with 2.0 scoreless innings of relief…also earned his first career save on Aug. 22, 2017 vs. Colorado
- \* Made his MLB debut on Sept. 2, 2015 against Detroit as a member of the Royals, where he retired all three batters he faced for a perfect inning
- \* Acquired by the Dodgers on January 4, 2018 as part of a six-player, three-team swap with the Royals and White Sox
- \* Over seven minor league seasons with the Royals organization (2010, 2012-17), he went 15-18 with 21 saves and has posted a 3.69 ERA in 185 career games (20 starts)
- 🕇 Selected by the Kansas City Royals in the sixth round of the 2010 First-Year Player Draft

#### **Year-By-Year**

#### 2020

\* In his third season with the Dodgers, appeared in 13 games, going 2-0 with a 2.92 ERA...did not allow an earned run in 10 of 13 outings

Limited opposing hitters to a .214 batting average, including a .056 mark (1-for-18) against lefties... his only hit allowed to a left-handed batter was a home run by the Angels' Brian Goodwin on Aug. 16 in Anaheim...optioned to the Alternate Site on Sept. 1, and did not appear on the Dodgers' Postseason roster

#### <u> 2019</u>

- \* Was limited to only 28 games after landing on the 10-Day IL with left forearm inflammation on June 11 and later transferred to the 60-Day IL on August 2
- \* Had season-ending surgery on September 12 to repair nerve issues in his left hand

Posted a 3-2 record with a 3.63 ERA (7 ER/17.1 IP) and a 1.38 WHIP, limiting hitters to a .250 batting average...started the season strong, going 1-0 with a 0.96 ERA (1 ER/9.1 IP) in his first 13 games, striking out eight batters against two walks and recording a 79.2 groundball percentage...limited right-handed opponents to a .143 batting average, compared to a .364 average against lefties...in 14 games at Dodger Stadium, he went 2-0 with a 2.35 ERA (2 ER/7.2 IP) and a 1.04 WHIP... in 14 road games, he went 1-2 with a 4.66 ERA (5 ER/9.2 IP) and a 1.66 WHIP

#### 2018

- \* In his first season with the Dodgers, went 2-1 with three saves and posted a 3.68 ERA (27 ER/66.0 IP), while limiting hitters to a .239 average in 73 games (one start)...struck out 56 batters against 27 walks... led the team in relief appearances and tied for 11th in the National League
- \* Induced 15 double plays over 64.2 innings of relief, which was the second most in the Majors among relievers, while topping MLB qualifying relievers by forcing 2.09 opponents' grounding into double

#### plays per nine innings

Posted the third best ground ball percentage (71.2%) in the big leagues, trailing just Zach Britton (72.1%) and Brad Ziegler (71.6%)...limited left-handed hitters to a .172 average, compared to a .288 mark against righties...made his first career big league start in his 100th career appearance June 1 at Colorado.. appeared in the Postseason for the first time in his career, making the Dodgers' postseason roster for the NLDS and World Series...allowed two runs in 2.1 innings in four relief Postseason appearances

#### 2017

Spent majority of the season in the big leagues with the Royals, setting career-highs in wins (5), saves (4), games (58), innings (69.0) and strikeouts (59), while posting a career-low 2.48 ERA (19 ER/69.0 IP)

Posted the second highest ground ball percentage among Major League relievers (73.3%), also ranked among American League relievers in opponents grounded into double plays (13, 2nd), grounded into double play percentage (22.4%, 3rd) and ERA (12th)...ranked among Major League rookie relievers in ERA (2nd), saves (3rd) and wins (T-4th)...held hitters to a .246 average, including holding righties to a .244 mark...limited batters to a .215 average with runners in scoring position..inherited 54 runners, which tied for fourth most in the big leagues and the most among Major League rookies, while allowing just 12 to score (22.2%, T-13th, AL)...allowed just three home runs over 69.0 innings, posting 0.39 home runs per nine innings (T-8th, ML)...recorded his first big league win on July 2 vs. Minnesota with 2.0 scoreless innings of relief...also earned his first career save on Aug. 22 vs. Colorado, retiring the final batter of the game on two pitches to leave the bases loaded...placed on the 10-day disabled list from May 8-June 7 with a right hamstring strain...appeared in seven games with Triple-A Omaha, going 1-0 with a 4.70 ERA (4 ER/7.2 IP)

#### 2016

- \* Made two stints with the Royals, posting a 3.32 ERA (7 ER/19.0 IP) in 17 games and striking out 16 batters against seven walks...recalled for his second stint on Aug. 31 and finished the season strong, tossing 6.0 scoreless innings over eight appearances
- \* Matched a career-high with 3.0 scoreless innings on May 15 vs. Atlanta in Kansas City's 4-2 win in 13 innings...pitched the 10th, 11th and 12th innings, retiring nine of 10 batters

Spent majority of the season with Triple-A Omaha, going 2-0 with one save and posted a 3.00 ERA (10 ER/30.0 IP) in 22 relief appearances...struck out 24 batters against 10 walks in 30.0 innings...also appeared in five rehab games (two starts) with Rookie-level AZL Royals, allowing four runs in 7.1 innings and striking out 12 batters against two walks

#### 2015

- \* Spent most of the season with Triple-A Omaha before having his contract selected by the Royals on Sept. 1 for his first big league action
- \* Allowed three runs in 6.0 innings (4.50 ERA) in four Major League games with the Royals...held hitters to a .238 average (5-for-21)

Made his Major League debut on Sept. 2 against Detroit, where he tossed a perfect inning of relief with one strikeout...named Omaha's Pitcher of the Year after going 2-3 with 14 saves and posted a 2.56 ERA (18 ER/63.1 IP) in 41 appearances...tied for seventh in the PCL in saves...held hitters to a .209 average and posted a 1.03 WHIP, while striking out 50 batters against just 17 walks...named MiLB.com's Organizational All-Star

#### 2014

Combined to go 2-4 with three saves and posted a 4.52 ERA (34 ER/67.2 IP) between Double-A Northwest Arkansas and Triple-A Omaha...recorded 49 strikeouts and walked 26 batters...helped Omaha win the 2014 Pacific Coast League and Triple-A Championships, recording a pair of scoreless appearances in the PCL championship series vs. Reno

#### 2013

Went 5-1 with a 3.00 ERA (25 ER/75.0 IP) with three saves in 41 combined games with Single-A Lexington, Single-A Wilmington, and Double-A Northwest Arkansas...set career highs in innings (75.0) and strikeouts (77)

#### 2012

Pitched in a combined 11 games (seven starts ) with Rookie-level Arizona Royals and Single-A Kane County, going 2-4 with a 2.52 ERA (10 ER/35.2 IP)...struck out 31 batters and limited the opposition to a .248 average

#### 2011

Missed the entire 2011 season after surgery on his left shoulder

#### 2010

Began his professional career with Rookie-level Idaho Falls, going 1-6 with a 5.73 ERA (35 ER/55.0 IP) and striking out 41 batters against 22 walks

#### **PERSONAL**

Scott Alain Alexander...played at Pepperdine University where he earned West Coast Conference All-Freshman team honors in 2008...transferred to Sonoma State before the 2009-10 academic year... graduated from Cardinal Newman High School in Santa Rosa, CA in 2007 where he set school records for career strikeouts and single-season strikeouts...older brother Stuart pitched in the Marlins organization from 2004-09 and younger brother Jason currently pitches in the Angels organization... selected by the Cincinnati Reds in the 37th round of the 2007 First-Year Player Draft but did not sign... later selected by the Kansas City Royals in the sixth round of the 2010 First-Year Player Draft

Career Pitching Record																			
Year	Team	W-L	ERA	G	GS	CG	SHO	SV	IP	Н	R	ER							
2010	Idaho Falls	1-6	5.73	12	11	0	0	0	55.0	73	47	35	6	3	22	41	2	1	.320
2012	Kane County	2-3	2.55	10	6	0	0	0	35.1	34	21	10	2	2	16	31	4	0	.252
	AZL Royals	0-1	0.00	1	1	0	0	0	0.1	0	1	0	0	0	0	0	0	0	.000
2013	Lexington	1-1	1.20	5	0	0	0	1	15.0	7	3	2	0	1	6	15	0	0	.143
	Wilmington	2-0	1.33	12	0	0	0	1	27.0	18	5	4	0	1	8	22	2	0	.188
	Northwest Arkansas	3 2-0	5.18	24	0	0	0	1	33.0	38	20	19	0	3	18	40	3	0	.299
2014	Northwest Arkansas	3 1-2	3.88	35	0	0	0	3	48.2	42	26	21	3	3	16	36	5	0	.235
	Omaha	1-2	6.16	11	0	0	0	0	19.0	23	16	13	4	0	10	13	4	0	.311
2015	KANSAS CITY	0-0	4.50	4	0	0	0	0	6.0	5	3	3	0	1	3	3	1	0	.238
	Omaha	2-3	2.56	41	0	0	0	14	63.1	48	21	18	5	1	17	50	10	0	.209
2016	KANSAS CITY	0-0	3.32	17	0	0	0	0	19.0	24	7	7	1	0	7	16	0	0	.316
	Omaha	2-0	3.00	22	0	0	0	1	30.0	32	16	10	2	1	10	24	1	0	.271
	AZL Royals	0-0	4.91	5	2	0	0	0	7.1	8	4	4	0	2	2	12	2	0	.276
2017	KANSAS CITY	5-4	2.48	58	0	0	0	4	69.0	62	23	19	3	0	28	59	3	0	.246
	Omaha	1-0	4.70	7	0	0	0	0	7.2	9	4	4	1	0	3	4	0	0	.290
2018	LOS ANGELES	2-1	3.68	73	1	0	0	3	66.0	57	28	27	4	2	27	56	2	0	.239
	Oklahoma City	1-0	0.00	4	0	0	0	0	4.0	4	0	0	0	0	1	5	0	0	.250
2019	LOS ANGELES	3-2	3.63	28	0	0	0	0	17.1	17	7	7	2	1	7	9	0	0	.250
2020	LOS ANGELES	2-0	2.92	13	0	0	0	0	12.1	9	6	4	2	0	9	9	0	0	.214
Major	League- 6 years	12-7	3.18	193	1	0	0	7	189.2	174	74	67	12	4	81	152	6	0	.250
Dodge	er Totals- 3 years	7-3	3.57	114	1	0	0	3	95.2	83	41	38	8	3	43	74	2	0	.240
Minor	inor League- 8 years 15-18 3.69 185 20 0 0 21 341.2 332 184 140 23 17 128 288 33 1 .256																		
	Career Postseason Pitching Record																		
Year	Team	W-L	ERA	G	GS	CG	i SH	0	SV	IP	Н	R	ER						

J	U	U	U	U	1.1		_	_	U	U	_			U	U
4	0	0	0	0	2.1	1	2	2	0	0	2	2	1	0	0
1	0	0	0	0	1.0	0	0	0	0	0	0	0	0	0	0
3	0	0	0	0	1.1	1	2	2	0	0	2	2	1	0	0

0 0 0 0

^

#### Career Single-Game Bests

0

Low-Hit Complete Game: Most Innings Pitched Starter: Most Innings Pitched Reliever: Most Earned Runs Allowed:

NLDS: LAD vs. ATL

WS: LAD vs. BOS

Postseason Totals

LDS Totals

0-0 000

0-0 13.50

0-0

7.71

13.50

2018

1.1, June 1, 2018 at COL 3.0 (2x), last: May 15, 2016 vs. ATL 3 (6x), last: April 24, 2019 at CHC

0 0

0 0 0

Most Strikeouts: Most Walks: Longest Winning Streak: Longest Losing Streak: 4 (3x), May 19, 2018 at WAS 3 (2x), last: August 1, 2018 vs. MIL

3 games (2x), last: Sept. 27, 2017-July 23, 2018 2 games, April 18-June 25, 2017

0 0

Λ

	Career Fielding Record												
Position	PCT		P0										
Pitcher	.962	113	3	22	1	26	2						

#### **Career Transactions**

- · June 8, 2010: Drafted by the Kansas City Royals in the 6th round of the 2010 amateur draft. Player signed June 11, 2010.
- January 4, 2018: Acquired by Los Angeles from Kansas City in a three team trade. The Dodgers also received INF Jake Peter (from CWS), the Royals received RHP Trevor Oaks (from LA) and INF Erick Mejia (from LA) and the White Sox received LHP Luis Avilan (from LA), RHP Joakim Soria (from KC) and cash considerations (from LA & KC)

#### **Injured List**

· May 8- June 7, 2017 (strained right hamstring) · June 11 - Sept. 28, 2019 (left forearm inflammation)



# BARNES

C/IF| 15

#### @austin.barnes5

Bats: Right Throws: Right
Height: 5-10 Weight: 190
Opening Day Age: 31

Born: December 28, 1989 in Fullerton, CA

Resides: Riverside, CA

Acquired: Trade with Miami Marlins on November 11, 2014

**ML Service:** 4.098 **MLB Debut:** May 24, 2015

#### Career Highlights

\* Versatile catcher/infielder and Riverside native enters his tenth professional season and his sixth with the Dodgers

\* Has appeared in 347 Major League games, posting a .230/.344/.356 slashline with 116 runs, 38 doubles, three triples, 18 home runs and 89 RBI

\* Has spent the majority of his big league career at catcher (228 games), but has also appeared at second base (49 games) and third base (three games)...among active NL catchers (min. 900 INN), his .994 career fielding percentage (12 E/1762.0 INN) ranks 18th

\* Hit a home run in the Dodgers' 6-2 Game 3 win over the Rays in the World Series...it was just his second career postseason home run and his ninth and tenth career postseason RBI

\* Made his MLB debut on May 24, 2015 vs. San Diego and collected his first big league hit that day with a single in the eighth inning off Dale Thayer

\* Belted his first Major League home run on April 15, 2017 against Arizona with a solo shot off Patrick Corbin that hit the left field foul pole in the second inning

Over seven minor league seasons with the Marlins (2011-14) and Dodgers (2015-16, 19) organizations, he has hit .298 with 52 homers and 285 RBI in 610 minor league games...in 2015, was selected to the All-Pacific Coast League team and as a midseason PCL All-Star, while also earning Baseball America Triple-A All-Star honors... from 2012-2014, he was selected as an MiLB.com Marlins Organization All-Star...was a Single-A Florida State League All-Star in 2013 and 2014...in 2012, earned South Atlantic League mid-season and post-season All-Star honors

\* Selected by the Marlins in the ninth round of the 2011 First-Year Player Draft out of Arizona State University

#### **Year-By-Year**

#### <u> 2020</u>

- \* Played in 29 games, starting in 27 all at catcher...appeared in 10 postseason games, including five of six World Series games
- \* Recorded at least two hits in each playoff series, batting a combined .320 (8-for-25) with one homer and three RBI...hit his second postseason homer and first World Series homer in Game 3 against right-hander John Curtiss
- \* Hit .244/.353/.314 in 104 plate appearances, collecting three doubles and one homerun...batted .370 (10-for-27) in seventh innning or later compared to .200 (11-for-55) in innings 1 through 6...finished third among Major League catchers and second in the NL with a trio of stolen bases

#### 2019

- \* Appeared in 75 Major League games, posting a .203/.293/.340 slashline with 12 doubles, a triple, five homers and 25 RBI
- \*Logged 524.2 innings behind the dish with a .990 fielding percentage (6 E/524.2 INN) across 64 games (61 GS)...made one start at second

Matched a single-game career high after collected three hits on Opening Day...later repeated the effort on June 20 vs. San Francisco...collected a season-high three RBI on April 26 against Pittsburgh, went 2-for-4 with a double and home run...finished April with seven RBI to mark his highest RBI total for a calendar month...ranked 11th among NL catchers in the category...collected a hit in four consecutive

games from May 17-24, went 7-for-15 (.467) with a pair of doubles, three RBI and three multi-hit efforts during the span...reached base in 11 of 15 games during May and slashed .273/.385/.432 with four doubles, a homer, five RBI and a stolen base...played 25 games between Triple-A Oklahoma City (23 games) and Advanced-A Rancho Cucamonga (two games)...slashed a combined .272/.382/.533 with six doubles, six homers and 18 RBI...collected all 12 extra-base hits with Oklahoma City...placed on the 10-day injured list on May 27 with a left groin strain...made a rehab appearance with the Rancho Cucamonga Quakes on June 4 before being reinstated on June 6...optioned to Oklahoma City on July 25 and recalled on Aug. 24 for a three-day stint...sent back to Triple-A on Aug. 27 before spending the balance of September on the expanded roster

#### 2018

- \* Completed his second full Major League season where he hit .205 with five doubles, four home runs and 14 RBI in 100 games
- \* Appeared in 61 games at catcher along with 19 at second base and one at third...recorded a .998 fielding percentage (1 E/434.2 INN) in 61 games at catcher...among catchers (min. 60 games), his .998 fielding percentage ranked seventh in the NL
- \* Appeared in 10 postseason games, including all five World Series contests

Finished the month of September with a .240 batting average, three homers and six RBI...his three homers in the month was a career-high for long balls in any given month...hit .246 (28-for-114) with all four of his homers and 11 of his 14 RBI against left-handers

#### 2017

- \* In his first full Major League season, he hit .289 with 15 doubles, two triples, eight home runs, 38 RBI and four stolen bases in 102 games...posted a .408 on-base percentage, as he drew 39 walks against striking out just 43 times
- \* Finished 10th in the Majors (min. 100 AB) with a .321 (35-for-109) average against right-handed pitchers...his .290 average (9-for-31) as a pinch-hitter, was tied for 10th best in the big leagues
- \* Appeared in 55 games (49 starts) at catcher, while also playing 21 games (four starts) at second base and one game at third base...posted a .994 fielding percentage at catcher, recording just three errors in 438.1 innings...his 3.74 catcher ERA ranked eighth best in the Majors (min. 400 INN)

Belted his first big league home run on April 15, a solo shot off Patrick Corbin that hit the left field foul pole in the second inning...hit .320 with runners on-base, while batting .328 with runners in scoring position...recorded his first career multi-homer game on June 30 at SD with his first career grand slam in the first inning and a three-run shot in the sixth...collected a career-high seven RBI and according to Elias Sports Bureau, he became the first Dodger catcher to hit a grand slam and a three-run homer in the same game...appeared in all 15 postseason games (13 starts), hitting .217 with two doubles, one home run and five RBI...had reached base safely in his first four plate appearances to begin the postseason and according to Stats LLC.., he became the first Dodger to reach in four straight plate appearances to begin a postseason since Sandy Amoros in the 1955 World Series (five straight)

#### 2016

• Spent the majority of the season with Triple-A Oklahoma City, but went 5-for-32 with a double and two RBI in 21 games in four stints with the Dodgers...made his first-career Opening Day roster

Made seven starts, five at catcher and two at second base...overall, appeared in nine games at catcher, seven at second base and one at third base...selected to the Dodgers' NLDS roster vs. Washington and appeared in two games off the bench in the series...at Triple-A, hit .295 with 22 doubles, five triples, six homers and 39 RBI in 85 games...posted a .380 on-base percentage, which would have ranked eighth in the Pacific Coast League if he had at-bats to qualify...batted .385 (30-for-78) with runners in scoring position...stole 18 bases, while only being caught three times...with OKC, appeared in 63 games (62 starts) at catcher and 15 games (13 starts) at second base

#### <u>2015</u>

 $\cdot$  Saw his first big league action, going 6-for-29 (.207) with two doubles and an RBI along with a .361 on-base percentage in 20 games with Los Angeles

In the Majors, saw action at catcher (11 games, seven starts), third base (one game) and second base (one start) for Los Angeles...became the first Dodger to play catcher, third base and second base in the same season since Trent Hubbard in 1998-99, and the first to play catcher and second base in the same season since Derrel Thomas in 1980...made his MLB debut on May 24 vs. the Padres, collecting his first big league hit on that day with a single in the bottom of the eighth inning off of Dale Thayer...appeared in 81 games for Triple-A Oklahoma City and batted a team-best .315 with nine home runs and 42 RBI...posted a .389 on-base percentage...honored as a post-season All-Pacific Coast League team and a midseason Pacific Coast League All-Star...also selected by Baseball America as a Triple-A All-Star

#### 2014

\* Posted career-highs in runs (80), home runs (13), walks (69) and stolen bases (11) while splitting time between Single-A Jupiter and Double-A Jacksonville

Was named a Florida State League mid-season All-Star, hitting .317 (57-for-180) with 11 doubles, one home run, and 14 RBI with Jupiter before being promoted to Jacksonville on June 1...acquired by the Dodgers on Dec. 10 along with Kike Hernandez, Chris Hatcher and Andrew Heaney in exchange for infielder Dee Gordon, right-handed pitcher Dan Haren, infielder Miguel Rojas and cash considerations

#### 2013

\* Earned Florida State League mid-season All-Star honors and spent majority of campaign with Single-A Jupiter, batting .260 (91-for-350) with 15 doubles, one triple, four home runs and 38 RBI in 98 games

Promoted to Jacksonville on August 6 and in 19 games with Suns, posting .339 average (21-for-62) with two doubles, two triples, one home run and seven RBI...made 11 appearances as catcher, four at second base and four as designated hitter

#### 2012

Led the Single-A South Atlantic League in hits (152) and Greensboro in total bases (230), earning league midseason and post-season All-Star honors

#### 2011

Started his professional career with short-season Jamestown, appearing in 31 games at catcher, 15 games as the designated hitter and 12 games at second base

#### **PERSONAL**

Austin Scott Barnes...resides in Riverside, CA with his wife Nicole and son Royce...2008 graduate of Riverside Poly High School (CA), where he earned four varsity letters in baseball and was a team captain in his senior season...was a three-time All-County and two-time All-League honoree and named first-team All-CIF (California Interscholastic Federation) and All-State in 2007 as a junior...also named team and league MVP as a junior...attended Arizona State University, where he earned First-Team All-Pac-10 honors following his junior season (2011), as well as garnering Honorable Mention All-Pac-10 honors after sophomore campaign (2010)...uncle is former Major Leaguer, Mike Gallego... selected by the Marlins in the ninth round of the 2011 First-Year Player Draft.



						Car	PAR	Rat	tina	Dec	ord									
Voor	Career Batting Record  Year Team AVG G AB R H 2B 3B HR RBI SH SF HP BB SO SB CS OBP SLG E																			
2011	Jamestown	.288	57	219	33	63	13	0	1	19	1	1	4	25	22	6	1	.369	.361	5
2012	Greensboro	.318	123	478	76	152	36	3	12	65	17	3	9	59	61	9	2	.401	.481	14
2013	Jupiter	.260	98	350	42	91	15	1	4	38	0	5	10	52	59	5	2	.367	.343	6
2010	Jacksonville	.339	19	62	10	21	2	2	1	7	0	0	0	12	10	0	0	.446	.484	0
2014	Jupiter	.317	44	180	24	57	11	2	1	14	0	0	1	19	25	3	3	.385	.417	4
	Jacksonville	.296	78	284	56	84	20	2	12	43	3	5	6	50	36	8	0	.406	.507	13
2015	LOS ANGELES	.207	20	29	4	6	2	0	0	1	1	0	1	6	6	1	0	.361	.276	0
	Oklahoma City	.315	81	292	40	92	17	2	9	42	1	4	3	35	36	12	2	.389	.479	7
2016	LOS ANGELES	.156	21	32	3	5	1	0	0	2	0	0	0	5	9	0	0	.270	.188	0
	Oklahoma City	.295	85	336	59	99	22	5	6	39	1	1	4	43	53	18	3	.380	.443	10
2017	LOS ANGELES	.289	102	218	35	63	15	2	8	38	0	0	5	39	43	4	1	.408	.486	4
2018	LOS ANGELES	.205	100	200	32	41	5	0	4	14	1	0	6	31	67	4	3	.329	.290	2
2019	LOS ANGELES	.203	75	212	28	43	12	1	5	25	0	2	5	23	56	3	0	.293	.340	6
	Oklahoma City	.264	23	87	19	23	6	0	6	17	0	1	2	14	20	1	1	.375	.540	5
	Rancho Cucamonga	.400	12	5	1	2	0	0	0	1	0	0	0	1	1	0	0	.500	.500	0
2020	LOS ANGELES	.244	29	86	14	21	3	0	1	9	2	1	2	13	24	3	0	.353	.314	2
Major	League- 6 years	.230	347	777	116	179	38	3	18	89	4	3	19	117	205	15	4	.344	.356	14
Dodge	er Totals- 6 years	.230	347	777	116	179	38	3	18	89	4	3	19	117	205	15	4	.344	.356	14
Minor	League- 7 years	.298	610	2293	360	684	142	17	52	285	23	20	39	310	323	62	14	.388	.443	64

				Care	eer	Pos	tsea	sor	ı Ba	ttinç	g Re	core	d						
Year	Team	AVG																	
2016	NLDS: LAD vs. WSH	.000	2	1	1	0	0	0	0	0	0	0	0	0	1	0	0	.000	.000
2017	NLDS: LAD vs. ARI	.500	3	8	4	4	1	0	1	3	0	0	0	1	2	1	0	.556	1.000
	NLCS: LAD vs. CHC	.133	5	15	2	2	0	0	0	0	0	0	0	3	3	0	0	.278	.133
	WS: LAD vs. HOU	.174	7	23	2	4	1	0	0	2	0	1	1	0	5	0	0	.200	.217
2018	NLCS: LAD vs. MIL	.111	5	18	0	2	0	0	0	2	0	0	0	2	9	0	0	.200	.111
	WS: LAD vs. BOS	.000	5	11	0	0	0	0	0	0	0	0	0	0	5	0	0	.083	.000
2020	NLWC: LAD vs. MIL	.667	1	3	1	2	0	0	0	1	0	0	0	0	0	0	0	.667	.667
	NLDS: LAD vs. SD	1.000	1	2	1	2	0	0	0	0	0	0	0	1	0	0	0	1.000	1.000
	NLCS: LAD vs. ATL	.286	3	7	0	2	0	0	0	0	0	0	0	0	2	0	0	.286	.286
	WS: LAD vs. TB	.154	5	13	2	2	0	0	1	2	1	0	0	2	3	0	1	.267	.385
Postse	eason Totals	.198	37	101	13	20	2	0	2	10	1	1	1	10	30	1	1	.274	.277
LWC To	otals	.667	1	3	1	2	0	0	0	1	0	0	0	0	0	0	0	.667	.667
LDS To	otals	.545	6	11	6	6	1	0	1	3	0	0	0	2	3	1	0	.615	.909
LCS To	otals	.150	13	40	2	6	0	0	0	2	0	0	0	5	14	0	0	.244	.150
WS To	tals	.128	17	47	4	6	1	0	1	4	1	1	1	3	13	0	1	.192	.213

#### **Career Single-Game Bests**

 Most Hits:
 3, Sept. 27, 2017 vs. SD

 Most RBI:
 7, June 30, 2017 at SD

 Most Home Runs:
 2, June 30 2017 at SD

 Most Runs Scored:
 2 (22x), last: Sept. 18, 2020 at COL

Most Stolen Bases: Most Walks: Longest Hitting Streak: Grand Slams: 2, June 22, 2017 vs. NYM 3 (3x), April 7, 2019 at COL 7 games, Aug. 15-27, 2017 1, June 30, 2017 at SD (Richard)

Career Fielding Record												
Position	PCT		PO									
Catcher	.994	228	1878	55	12	1945	8					
Second Base	.974	49	27	48	2	77	11					
Third Base		3	0	0	0	0	0					

Career Catching Record							
G	INN	ccs		CS%			
228	1762.0	15	85	15.0%	7	1	3.53

#### **Career Transactions**

· June 7, 2011: Drafted by the Florida Marlins in the 9th round of the 2011 amateur draft. Player signed June 22, 2011.

December 11, 2014: Traded by the Miami Marlins with Chris Hatcher, Andrew Heaney and Enrique Hernandez to the Los Angeles Dodgers for Dee Gordon, Dan Haren, Miguel Rojas and cash.

#### **Injured List**

· May 27 - June 6, 2019 (left groin strain)



# BAUER

**RHP** | 27

#### @baueroutage

Bats: Right Throws: Right
Height: 6-1 Weight: 205
Opening Day Age: 30

Born: January 17, 1991 in North Hollywood, CA

Resides: Valencia, CA

Acquired: Signed as a free agent on February 12, 2021

MLB Debut: June 28, 2012





#### Career Summary

\* In 2020 became the first pitcher in Reds history to win the National League's Cy Young Award in voting of the national chapter of the Baseball Writers' Association of America...finished 10th in the MVP voting

- \* Was voted by his peers the 2020 Players Choice Award for Outstanding Pitcher in the National League
- \* Was named to Baseball America's 2020 All-MLB first team and the 2020 All-MLB Team
- \* In 2020 became the first player since RHP Johnny Cueto in 2014 to receive in the same season the Ernie Lombardi Award as the Reds' Most Valuable Player and the Johnny Vander Meer Award as the team's Outstanding Pitcher in voting of the Cincinnati chapter of the BBWAA
- \* While pitching for the Indians in 2018 was an American League All-Star and finished sixth in the BBWAA's Cy Young Award voting
- \* Was the National League's Player of the Month for September 2020
- \* Was the American League's Player of the Week for 6/10-6/16, 2019
- \* Since the beginning of the 2018 season, among all Major League pitchers ranks fifth in strikeouts (574) and sixth in both ERA (3.18) and innings pitched (461.1)
- \* While with the Indians in 2017 (17 wins, 196 strikeouts), teamed with Corey Kluber (18 wins, 265 strikeouts) and Carlos Carrasco (18 wins, 226 strikeouts) to become the first trio in Major League history with at least 17 wins and 190 strikeouts each
- \* Was selected by the Diamondbacks in the first round (3rd overall) of the June 2011 first-year player draft, while UCLA teammate RHP Gerrit Cole was taken first (Pirates)...was the first time a college baseball program had two players selected within the first 3 picks of the same draft since 1978, when Arizona State's Bob Horner (Braves) and Hubie Brooks (Mets) were taken first and third, respectively
- \* Following his junior season at UCLA in 2011, earned the prestigious Golden Spikes Award and was named the National Player of the Year by Baseball America, Collegiate Baseball, College Baseball Foundation and Perfect Game USA...also was named 2011 Pac-10 Pitcher of the Year
- \* He is one of three pitchers in the Major League with a Cy Young and Golden Spikes award, joining David Price and Tim Lincecum

\* In 2012 was the Diamondbacks' Minor League Player of the Year, a Baseball America Minor League All-Star, an MiLB.com Organizational All-Star and an Arizona Fall League All-Star Futures Game selection

#### **Year-By-Year**

#### 2020

- \* Became the first Reds pitcher to win the National League Cy Young Award.
- \* Was voted by his peers the Players Choice Award for Outstanding Pitcher in the National League.
- \* In voting of the Cincinnati chapter of the BBWAA, became the first player since RHP Johnny Cueto in 2014 to receive in the same season the Ernie Lombardi Award as the Reds' Most Valuable Player and the Johnny Vander Meer Award as the team's Outstanding Pitcher.
- \* Was named to Baseball America's All-MLB first team and the All-MLB first team.

- \*Led the National League in ERA (1.73), WHIP (0.79), opponents' batting average (.159), fewest hits per 9 innings (5.06), shutouts (2) and complete games (2, tied) while ranking second in strikeouts (100, Jacob deGrom 104) and strikeouts per 9 innings (12.33, deGrom 13.77).
- \* Is the fifth Reds pitcher to lead the National League in ERA and the first since Ed Heusser in 1944 (2.38).
- \* Is the 11th Reds pitcher to earn at least a share of the NL lead in complete games and the first since Aaron Harang in 2006 (6).
- \* Is the 14th Reds pitcher to earn at least a share of the NL lead in shutouts and the first since Tom Seaver shared the lead in 1979 (5).
- \* Was the National League's Pitcher of the Month for September (5GS, 2-2, 1.29, 35.0 IP, 46K)...led the NL in ERA and finished just 2 strikeouts behind leader Aaron Nola of the Phillies...was his first monthly award...was the first Red to be named Pitcher of the Month since Luis Castillo in March/April 2019 and the first Reds pitcher to win the award in September since Denny Neagle in 1999.
- \* Established modern club records for strikeouts through the first 3 (32), 4 (41), 5 (49), 6 (54), 7 (61), 8 (71), 9 (83), 10 (88) and 11 starts (100) of a season...his 100 strikeouts through 11 starts also is a modern franchise record for strikeouts through the first 12 starts of a season.
- \* In his 5 scheduled 7-inning starts went 2-2, 1.42 (31.2 IP, 5 ER) with 2 shutouts, including a 2-hitter in 4-0 win on 8/2 at Det and a 1-hitter in the 5-0 win on 8/19 at KC...in the 1-hitter at Kauffman Stadium allowed only Adalberto Mondesi's single with 2 outs in the fifth inning.
- \* In his first 4 starts of the season allowed just 8 hits while recording 41 strikeouts...according to @ EliasSports, became only the fourth pitcher since 1900, within a single season, to record at least 40 strikeouts while allowing fewer than 10 hits in any span of 4 starts...he joined LHP Randy Johnson (May/June 1997), LHP Johan Santana (July 2004) and RHP Patrick Corbin (April 2018).
- \* Of his 17 runs allowed during the regular season, 10 scored on home runs (8 solo, Justin Smoak 2-run)...Tim Anderson's fifth-inning homer on 9/9 vs CWS is the only HR Bauer has allowed to a righthanded batter since 9/22/19 (NYM's J.D. Davis).
- \* Didn't pitch for 11 days between his 8-3 win on 8/7 at Mil and his 5-0 shutout on 8/19 at KC...was scheduled to pitch on 8/15 vs Pit, but that game was postponed to allow for additional testing and to complete the contact tracing process following a positive test for COVID-19 by a Reds player.
- \*In a 6-1 win on 9/23 vs MIL made his only start of the season on 3 days' rest (8 IP, 4 H, 1 ER, 1 BB, 12 K)... that victory gave the Reds a 1.0-game lead in the Wild Card race with 3 games remaining...with a 7-2 win at MIN in their next game, 2 days later, they clinched their first Postseason berth since 2013.

#### 2010

- \* At the July 31 deadline was acquired from CLE as part of a 3-team trade in which the Indians received from the Reds OF Yasiel Puig and LHP Scott Moss and from the Padres OF Franmil Reyes, LHP Logan Allen and IF Victor Nova, while SD received from the Reds OF Taylor Trammell.
- \* Ranked among the Major League leaders in batters faced (911, 1st), starts (T-1st), innings pitched (3rd) and strikeouts (5th), all career highs...was 1 of only 7 pitchers to make 34 starts.
- \* Recorded at least 200 strikeouts for the second straight season and at least 30 starts for third time in 5 years
- \* Was named the American League's Player of the Week following his complete game in an 8-0 Indians win on 6/16 at Det (4 H, 0 BB, 8 K)...was his first career shutout.
- \* Became the first pitcher to start for both Ohio teams in the same season since Rick Krivda did it in 1998.
- \* In his 5-2 win on 8/9 vs Cubs, in his second start for the Reds and his Great American Ball Park home debut, recorded 11 strikeouts.
- \* On 8/19 and 8/20 vs SD, Bauer (11) and Sonny Gray (10) became the first Reds pitchers to record at least 10 strikeouts in consecutive starts since Gary Nolan (10) and Jim Maloney (10) did it on 9/20 and 9/21, 1968 at HOU...since 1900, Reds pitchers never have recorded at least 10 strikeouts in 3 consecutive starts.
- \* On 9/4 vs Phi made his third career regular season start on short rest...was the victim of a blown save in the 8-5 win (5 IP, 6 H, 4 ER, 2 BB, 6 K, 2 HR...went 4.0 innings (84 pitches) in his previous start, a 10-6 loss on 8/31/day at StL.

#### 2018

Was an American League All-Star and finished sixth in the BBWAA's Cy Young Award voting...ranked among the American League leaders in ERA (2nd, 2.21), opponents' SLG (.302, 2nd), strikeouts per 9 innings (11.3, 3rd), opponents' BA (.208, 4th), quality starts (20, T4th), opponents' OBP (.280, 5th), 10-strikeout games (10, 5th) and strikeouts (T6th)...his 2.21 ERA was the lowest by an Indians pitcher in 46 years, dating back to Gaylord Perry's 1.92 ERA during his Cy Young season of 1972, was the third-best of any pitcher in the Major Leagues in 2018 (Jacob deGrom 1.70, Blake Snell 1.89) and ranked sixth-best of any AL pitcher since 2000...his 2.21 ERA was the sixth-lowest single-season mark by a qualifying Indians pitcher since 1919 and the second-lowest ERA by a Tribe hurler since the pitching mound was lowered to its current height in 1969...was named to the All-Star team after starting the

season 8-6, 2.24 in 20 starts...in 13 starts from 6/8-8/11 went 8-2, 1.74...in the last start of that streak, on 8/11 at WSox, suffered a stress fracture in his right fibula after he was struck by a Jose Abreu line drive...was disabled for the first time in his career...went 12-6, 2.22 in 25 starts prior to the injury and 0-0, 1.93 in 3 starts after he returned...on the final day of the season, in a 2-1 win on 9/30 at KC, threw 4.0 scoreless innings for his only professional save...recorded his 200th strikeout on 8/6 vs Min in his 156th inning, the second-fastest to that milestone by any pitcher in franchise history (Corey Kluber, 2017, 147ip)...threw at least 100 pitches in each of his first 25 starts, the longest streak of his career and the longest by an Indians pitcher since accurate pitch count data has been tracked beginning in 1988... from 6/8-7/0 went 4-2, 1.40 over 7 consecutive quality starts in which he recorded at least 8 strikeouts without allowing a home run, the second-longest such streak in the live ball ERA (1920-) behind Pedro Martinez' 8 straight starts in 2002...from 5/27-6/13 recorded at least 11 strikeouts over 4 straight starts to become only the third Indians pitcher with 4 consecutive double-digit strikeout games, joining Corey Kluber (2 streaks of 5 starts in 2017) and Bob Feller (4 starts in 1938-1939).

#### 2017

With a career-high 17 wins teamed with Corey Kluber (18) and Carlos Carrasco (18) to become the first Indians trio with at least 17 victories each since 1956, the first Major League trio to do it since the 2003 Yankees and the only trio in Major League history with at least 17 wins and 190 strikeouts each...ranked among the American League leaders in wins (T4th), strikeouts per 9 innings (10.0, 6th) and strikeouts (196, 7th)...in his last 14 apps and 13 starts of the season beginning 7/21 went 10-1, 2.60...his 10 second-half wins tied for second-most in the AL, and his 2.42 ERA beginning 7/27 was third-lowest in the league... Roberto Pérez caught all 31 of his starts.

#### 2016

Finished second on the Tribe's staff in starts, innings pitched and strikeouts...in the Postseason went 0-2, 5.27 in 4 starts and 1 relief appearance...prior to Game 1 of the American League Championship Series vs the Blue Jays suffered a lacerated right pinky finger that 3 days later forced him from his Game 3 start after recording just 2 outs...made 2 starts in the World Series vs the Cubs but appeared in relief in Game 7 and recorded the last 2 outs of the top of the 10th inning of that 8-7 loss to the Cubs... began the season in the bullpen when Cody Anderson and Josh Tomlin were named the club's fourth and fifth starters out of spring training...made his first 6 apps in relief (1-0, 4.76) before he moved into the rotation on 4/30, when Carlos Carrasco was placed on the disabled list with a hamstring injury... made 28 of his last 29 apps in the rotation.

#### 2015

Led the American League in walks (79) but ranked seventh in strikeouts per 9 innings (8.69) and 12th in strikeouts (170)...was the first Indians pitcher to lead the league in walks since Sam McDowell in 1971... threw 6.0 hitless innings in his season debut, on 4/9 at Hou, and recorded 11 strikeouts...in his next start, on 4/16 at WSox, had his hitless streak snapped at 9 innings and his scoreless streak snapped at 11.0 innings...his 9-inning hitless streak was the longest to start a season by an Indians pitcher since Bob Feller in 1940 (9ip) and the longest to start a season by an American League pitcher since Tor's Shaun Marcum began the 2007 season with 10 hitless innings...Bauer faced 34 batters before allowing a hit, the most by any starter since Bos' Hideo Nomo faced 37 without allowing a hit in 2001.

#### 2014

Recorded 8.41 strikeouts per 9 innings, the third-best ratio by any rookie pitcher in Indians history with a minimum of 150 innings (Herb Score, 9.70 in 1955 & CC Sabathia, 8.50 in 2001)...made 26 starts for the Tribe after entering the season with 8 career starts total...finished second on the Indians' staff in innings pitched (153.0)...among American League rookie pitchers ranked fourth in starts and strikeouts (T4th, 143), fifth in innings pitched (153.0) and 11th in ERA (4.18)...won the Indians' last game prior to the All-Star break and their first game of the second half...became the fourth Indians pitcher to start consecutive team victories and the first to do it since Bert Blyleven in 1981.

#### <u> 2013</u>

All 4 of his starts for the Indians were 1-day stints with the club...made his first start in a 6-0 loss at TB on 4/6, when Scott Kazmir was disabled...made 2 other starts during doubleheaders...entered the season as the organization's top prospect according to Baseball America, was rated the 17th-best overall prospect by MLB.com and 25th by ESPN.

#### 2012


Made 4 starts in his Major League debut...was the Diamondbacks' Minor League Player of the Year and was selected to play in the prestigious Arizona Fall League's All-Star Futures Game...with a start on 6/28 at Atl became the first player from the 2011 June first-year player draft to reach the Major Leagues...earned his first career win in his third start, on 7/8 vs LAD (7-1 win)...finished the season rated by MLB.com the Diamondbacks' No. 1 Prospect, the minor leagues' No. 5 overall, and by Baseball America the best pitching prospect in the Pacific Coast League.

#### 2011

Entered his first professional season rated by Baseball America the No. 1 prospect in the Diamondbacks' organization...helped Class AA Mobile to the Southern League championship by winning the clinching game vs Tennessee...average 15.1 strikeouts per 9 innings...in his final start of the regular season for Mobile allowed 10 earned runs in 1.2 innings, raising his season ERA from 2.63 to season-ending 7.56.

#### **PERSONAL**

Graduated from Hart High School in Santa Clarita, CA, the same high school that produced Major Leaguers James Shields, Kevin Millar, Bob Walk and Todd Zeile...as a junior at HHS went 12-0, 0.79 to earn first-team All-CIF Southern Section Division I and All-Southern Selection honors from the California Baseball Coaches Association (CBCA)...also was named to the Los Angeles Times' high school All-Star team...attended UCLA, where in 3 seasons he went 38-4, 2.36 and each year was named to the All-Pac-10 team...was the first pitcher in UCLA history to win at least 10 games in more than one season...finished his career ranked among the school's all-time career leaders in wins (1st), innings pitched (1st), strikeouts (1st), complete games (2nd, 15) and ERA (8th)...as a junior in 2011 went 13-2, 1.25 with 203 strikeouts in 16 starts...that season established single-season team and Pac-10 records for strikeouts while leading all collegiate pitchers in complete games (10) and strikeouts...following that 2011 campaign earned the prestigious Golden Spikes Award and was named the National Player of the Year by Baseball America, Collegiate Baseball, College Baseball Foundation and Perfect Game USA... also was named 2011 Pac-10 Pitcher of the Year and was a finalist for that year's Dick Howser Trophy, awarded to the top NCAA Division I player...as a sophomore in 2010 went 12-3, 3.02 in 18 starts, became the first Bruins pitcher to lead the nation in strikeouts (165 in 131.1ip) and received second-team All-America recognition from Baseball America and Collegiate Baseball...in 2009 was named Freshman Pitcher of the Year by Louisville Slugger and first-team Freshman All-America by Collegiate Baseball and several other publications after finishing 9-3, 2.99 with 2 saves in 10 starts and 10 relief apps...was Pac-10 Freshman of the Year...established a school record for wins by a freshman...in 2009 played for the Team USA national collegiate team...in 2015 was nominated for the Bob Feller Award after teaming with and designing a t-shirt for Athletes Brand to benefit the Lone Survivor Foundation, which spreads awareness and raises money for soldiers returning from active duty...in August 2016 funded and hosted Cleveland Indians Career Day for students from Max Hayes High School who were interested in technology and robotics...in 2017, together with Carlos Carrasco created special t-shirts featuring their unique baseball artwork that benefited hurricane relief efforts in Texas and Puerto Rico...started production company Momentum Films LLC to raise the profile and brand of other small-market MLB players and to promote baseball as a sport for youths, giving the opportunity for current players to humanize themselves while allowing fans unique access points...in 2019 received a PG Sports Social Media Award as baseball's Athlete of the Year...early in his professional career trained at the Texas Baseball Ranch and at a seminar there first met Driveline Baseball's Kyle Boddy, currently the Reds' director of pitching initiatives and pitching coordinator...Bauer became Driveline's first professional client and now spends 2 months in the off-season in the Seattle area.



					1	Car	eer F	Pitc	hing I	Reco	ord								
Year	Team	W-L	ERA		GS	CG	SHO												
2011	Visalia	0-1	3.00	3	3	0	0	0	9.0	7	3	3	1	0	4	17	1	0	.200
	Mobile	1-1	7.56	4	4	0	0	0	16.2	20	14	14	2	2	8	26	5	0	.286
2012	Mobile	7-1	1.68	8	8	0	0	0	48.1	33	12	9	1	2	26	60	8	0	.192
	Reno	5-1	2.85	14	14	1	0	0	82.0	74	28	26	8	0	35	97	12	0	.241
	ARIZONA	1-2	6.06	4	4	0	0	0	16.1	14	13	11	2	1	13	17	2	0	.230
2013	Columbus	6-7	4.15	22	22	1	0	0	121.1	119	64	56	14	13	73	106	5	1	.266
	CLEVELAND	1-2	5.29	4	4	0	0	0	17.0	15	11	10	3	1	16	11	1	0	.238
2014	Columbus	4-1	2.15	7	7	1	0	0	46.0	36	11	11	5	1	14	44	1	0	.216
	CLEVELAND	5-8	4.18	26	26	0	0	0	153.0	151	76	71	16	11	60	143	6	0	.259
2015	CLEVELAND	11-12	4.55	31	30	1	0	0	176.0	152	90	89	23	5	79	170	7	1	.232
2016	CLEVELAND	12-8	4.26	35	28	1	0	0	190.0	179	96	90	20	9	70	168	3	0	.248
2017	CLEVELAND	17-9	4.19	32	31	0	0	0	176.1	181	84	82	25	5	60	196	3	1	.266
2018	CLEVELAND	12-6	2.21	28	27	0	0	1	175.1	134	51	43	9	9	57	221	12	0	.208
2019	CLEVELAND	9-8	3.79	24	24	1	1	0	156.2	127	76	66	22	14	63	185	8	0	.218
	CINCINNATI	2-5	6.39	10	10	0	0	0	56.1	57	42	40	12	5	19	68	2	0	.261
2020	CINCINNATI	5-4	1.73	11	11	2	2	0	73.0	41	17	14	9	3	17	100	3	0	.159
Major	League- 8 years	75-64	3.90	205	195	5	3	1	1190.0	1051	556	516	141	63	454	1279	47	2	.235
Minor	League-4 years	23-12	3.31	58	58	3	0	0	323.1	289	132	119	31	18	160	350	32	1	.241

				Car	eer	Pos	tseas	on F	itchi	ng R	leco							
Year	Team	W-L	ERA	G	GS	CG	SHO	SV										
2016	ALDS: CLE vs. BOS	0-0	5.79	1	1	0	0	0	4.2	6	3	3	2	0	0	6	0	0
	ALCS: CLE vs. TOR	0-0	0.00	1	1	0	0	0	0.2	0	0	0	0	0	2	1	0	0
	WS: CLE vs. CHC	0-2	5.40	3	2	0	0	0	8.1	12	5	5	1	0	2	10	0	0
2017	ALDS: CLE vs. NYY	1-1	0.00	2	2	0	0	0	8.1	6	4	0	0	0	3	11	1	0
2018	ALDS: CLE vs. HOU	0-1	6.75	3	0	0	0	0	4.0	7	4	3	1	0	1	4	0	0
2020	NLWC: CIN vs. ATL	0-0	0.00	1	1	0	0	0	7.2	2	0	0	0	1	0	12	0	0
Posts	eason Totals	1-4	2.94	11	7	0	0	0	33.2	33	16	11	4	1	8	44	1	0
WC To	otals	0-0	0.00	1	1	0	0	0	7.2	2	0	0	0	1	0	12	0	0
LDS To	otals	1-2	3.18	6	3	0	0	0	17.0	19	11	6	3	0	4	21	1	0
LCS To	otals	0-0	0.00	1_	1	0	0	0	0.2	0	0	0	0	0	2	1	0	0
WS To	otals	0-2	5.40	3	2	0	0	0	8.1	12	5	5	1	0	2	10	0	0

#### Career Single-Game Best

Low-Hit Complete Game: 4, June 16, 2019 vs. DET Most Innings Pitched - Starter: 9.0, (3x), last, June 16, 2019 at DET Most Innings Pitched - Reliever: 5.0, July 1, 2016 at TOR Most Earned Runs Allowed: 9, August 14, 2019 at WAS

Most Strikeouts: 14, May 30, 2017 vs. OAK Most Walks: 7, April 6, 2013 at Tampa Bay Longest Winning Streak: 9 games, July 21 - September 10, 2017 5 games, May 6 - June 6, 2019 Longest Losing Streak:

		C	areer Field	ling Record			
Position	PCT		P0				
Pitcher	.971	205	75	95	5	175	13
	Career Trans	sactions			Injure	d List	

## · June 6, 2011: Drafted by the Arizona Diamondbacks in the 1st

- round (3rd pick) of the 2011 amateur draft. Player signed July 25,
- · December 11, 2012: Traded as part of a 3-team trade by the Arizona Diamondbacks with Matt Albers and Bryan Shaw to the Cleveland Indians. The Cincinnati Reds sent Didi Gregorius to the Arizona Diamondbacks. The Cincinnati Reds sent Drew Stubbs to the Cleveland Indians. The Cleveland Indians sent Lars Anderson and Tony Sipp to the Arizona Diamondbacks. The Cleveland Indians sent Shin-Soo Choo, Jason Donald and cash to the Cincinnati Reds.
- · July 31, 2019: Traded as part of a 3-team trade by the Cleveland Indians to the Cincinnati Reds. The San Diego Padres sent Victor Nova (minors), Logan Allen and Franmil Reyes to the Cleveland Indians. The Cincinnati Reds sent Taylor Trammell (minors) to the San Diego Padres. The Cincinnati Reds sent Scott Moss (minors) and Yasiel Puig to the Cleveland Indians.
- · February 12, 2021: Signed a three-year contract with the Los Angeles Dodgers.

· August 14 - September 21, 2018 (right fibula stress fracture)



# BEATY

**OF/IF| 45** 

## @matt\_beatybu

Bats: Left Throws: Right
Height: 6-0 Weight: 215
Opening Day Age: 27

Born: April 28, 1993 in Snellville, GA

Resides: Los Angeles, CA

**Acquired:** Drafted in the 12th round of the 2015 First Year Player Draft from Belmont

University (TN)

ML Service: 1.137

MLB Debut: April 30, 2019

## Career Highlights

\* The 27-year-old infielder enters his third Major League season and seventh in the Dodger organization after being drafted by the club in 2015

\* Appeared in 21 games in his second Major League season, where he scored eight runs, hit a double and two home runs and drove in five at a .220/.278/.360 clip

\* Made his Major League debut on April 30 at San Francisco and collected his first Major League hit on the same day with a pinch-hit single

- \* In his first two Postseasons, slashed .375/.375/.375
- \* Defensively, has played 48 games at first base, 36 in left field, nine at third base and two in right field
- \* In 376 minor league games, he has batted .309/.367/.447 with 199 runs, 88 doubles, four triples, 34 home runs and 218 RBI
- \* Named 2017 Texas League Player of the Year with Double-A Tulsa, after leading the league in batting average (.326, T-1st), OPS (.883) and doubles (31, T-1st),...also ranked among the best in the league in hits (143, 3rd), extrabase hits (47, T-2nd), total bases (221, 3rd), home runs (15, T-12th), RBI (69, T-5th), OBP (.378, 4th) and SLG (.505, 2nd)
- \* Selected as a 2017 Texas League mid-season All-Star and MiLB.com's Organizational All-Star
- \* Honored as a California League post-season All-Star in 2016 with Single-A Rancho Cucamonga
- \* Selected by the Dodgers in the 12th round of the 2015 First-Year Player Draft out of Belmont University (TN)

## **Year-By-Year**

#### <u> 2020</u>

\* Spent 21 games with the Dodgers last season, batting .220 (11-for-50) with two homers and five RBI Hit .385 (5-for-13) with runners in scoring position...matched a career-high three hits on August 16 at LAA...made three plate appearances in the postseason, reaching base in every one (one walk, two HBPs)

#### 2019

- \* Slashed .265/.317/.458 with 19 doubles, a triple, nine homers and 46 RBI across 99 games in his rookie campaign...over the last 11 seasons (2009-2019), his 99 games rank seventh in club history for most games played in a rookie season
- \* Collected his first Major League hit in his debut on April 30, going 1-for-1 in a pinch-hit appearance
- \* Went 8-for-30 (.267) with a double, home run and six RBI over 32 games from the pinch and ranked third in the category among all qualifying rookies

Made his Postseason debut in Game 2 of the NLDS...collected his first Postseason hit with a pinch-hit single to right in the bottom of the sixth and later scored one of two runs in a 4-2 loss...concluded his Postseason campaign slashing .375/.375/.375 and collected a hit in three of his four games with one run scored...recorded his first walk-off home run on June 21 vs. Colorado...accompanied Alex Verdugo (June 22) and Will Smith (June 23) as the only trio of rookies in Major League history to launch walk-off home runs in three consecutive games...swiped five bags to rank 13th among NL rookies and tied for third in the category among Dodger rookies since 2012...hit his first Major League homer on June 14

with a two-run shot in the second inning against Chicago (NL)...registered three consecutive games with a home run from July 16 to 20...hit .379 (25-for-66) with five doubles, a triple and three homers with runners in scoring position...finished 12th among qualifying rookies with 37 RBI in the category ...optioned to Oklahoma City on May 5 and later recalled on May 17...placed on the 10-day injured list with a left hip flexor strain on June 5 (retroactive June 3)...made a rehab assignment with Rancho Cucamonga for a pair of appearances beginning on June 9 and was later optioned to Oklahoma City on June 20...recalled to Los Angeles on June 21 before making his last stop at Triple-A on July 10...spent the balance of the second half with the Dodgers after being recalled on July 15...played 32 games with Triple-A Oklahoma City where he batted .306/.378/.455 with seven doubles, a triple, three homers and 18 RBI

#### 2018

- \* Played in 31 total games for the Triple-A Oklahoma City Dodgers in the Pacific Coast League where he slashed .277/.378/.406 with 13 runs, 10 doubles and 12 RBIs...also spent time on a rehab assignment with the AZL Dodgers where he appeared in three games after undergoing surgery to repair the UCL ligament in his thumb
- \* For Oklahoma City, appeared in 16 games at first base, four games at second base, four games at third base and five games in left field

#### 2017

- \* Spent the entire season with Double-A Tulsa and was named Texas League Player of the Year following a breakout season where he slashed .326/.378/.505 with 61 runs, 31 doubles, one triple, 15 homers and 69 RBI in 116 games
- \*Led the Texas League in batting average (T-1st), OPS (.883) and doubles (T-1st), while also ranking among the best in hits (143, 3rd), extra-base hits (47, T-2nd), total bases (221, 3rd), home runs (T-12th), RBI (T-5th), OBP (4th) and SLG (2nd)
- \* Selected as Texas League mid-season All-Star and MiLB.com's Organizational All-Star...also named Texas League Player of the Week in the period ending Aug. 6

Appeared in 55 games at first base, 49 games at third base, three games in right field, two games in left field and one game at second base for the Drillers...following the season, played in the Arizona Fall League with the Glendale Desert Dogs hitting .242 with two homers and 10 RBI...selected to participate in the AFL Rising Stars Game

#### 2016

- \* Spent 2016 with Advanced-A Rancho Cucamonga where he compiled a .297/.352/.425 line with 66 runs, 30 doubles, 11 home runs and 88 RBI over a team-leading 124 games (T-1st, Erick Mejia)
- \* Ranked in the top 10 in the Cal League in hits (145, 6th), doubles (30, T-6th), RBI (88, 3rd) and average (.297, T-7th)
- \* Earned post-season All-Star honors (CAL) after going 4-for-14 (.286) with four runs, a double, three RBI, three walks and four strikeouts over three games

Slashed .278/.340/.363 with 29 runs, 65 hits, 11 doubles, three homers and 39 RBI over 234 at-bats (62 games) pre All-Star...came back and wrapped up his first full-season of pro ball hitting .314/.364/.482 with 37 runs, 80 hits, 19 doubles, eight home runs and 49 RBI over 255 at-bats (62G)...had a career-high four RBI day on July 8, 2016 at High Desert...split time between the infield corners, playing the majority of the season at first (65G, .991FPCT) and 51 games with 50 starts at third (.930FPCT)

#### 2015

- \* Began the season at Rookie-level Ogden (6 games) before spending the balance of 2015 at Single-A Great Lakes (62)
- \* Started his professional career going 12-for-25 (.480/.519/.520) over six games against Pioneer League pitching
- \* Promoted to Single-A Great Lakes on June 26 where he slashed .297/.353/.390 with 37 runs, seven doubles, two triples, four home runs and 25 RBI over 246 at-bats

Ranked top five among Loons in runs (37, 4th), hits (73, 5th), triples (two, T-3rd), home runs (four, T-3rd) and walks (21, T-4th)...made 38 starts at third and 18 starts at first between the two levels

## **Personal**

Matthew Thomas Beaty...attended Dresden High School in Tennessee, where he earned All-State honors three times and was a two-time District Player of the Year...also played basketball, golf and football...played in the Northwoods League for the Green Bay Bullfrogs where he was named MVP after his junior year in college...named to the OVC Commissioner's Honor Roll in 2013 as a sophomore and was named Atlantic Sun All-Freshman Team in 2012 at Belmont University...drafted by the Kansas City Royals in the 48th round of the 2011 First-Year Player Draft but did not sign...selected by the Dodgers in the 12th round of the 2015 First-Year Player Draft and signed by scout Marty Lamb.

						Ca	reer	Bat	ting	, Red	cord									
Year	Team	AVG	G	AB	R		2B	3B												
2015	Great Lakes	.297	62	246	37	73	7	2	4	25	1	3	2	21	28	2	1	.353	.390	8
	Ogden	.480	6	25	3	12	1	0	0	3	1	0	0	2	3	2	2	.519	.520	1
2016	Rancho Cucamonga	.297	124	489	66	145	30	0	11	88	0	7	6	40	74	6	1	.352	.425	13
2017	Tulsa	.326	116	438	61	143	31	1	15	69	0	4	4	35	54	3	3	.378	.505	11
2018	Oklahoma City	.277	31	101	13	28	10	0	1	12	1	1	5	12	17	0	0	.378	.406	2
	AZL	.375	3	8	0	3	0	0	0	2	0	0	0	0	0	0	0	.375	.375	0
2019	LOS ANGELES	.265	99	249	36	66	19	1	9	46	0	0	2	17	33	5	0	.317	.458	3
	Oklahoma City	.306	32	121	17	37	7	1	3	18	0	0	4	10	12	0	0	.378	.455	0
	Rancho Cucamonga	.286	2	7	2	2	2	0	0	1	0	0	0	0	2	0	0	.286	.571	0
2020	LOS ANGELES	.220	21	50	8	11	1	0	2	5	0	0	2	2	0	0	0	.278	.360	0
Major	League- 2 years	.258	120	299	44	77	20	1	11	51	0	0	4	19	2	5	0	.311	.441	3
Dodge	er Totals- 2 years	.258	120	299	44	77	20	1	11	51	0	0	4	19	2	5	0	.311	.441	3
Minor	League- 5 years	.309	376	1435	199	443	88	4	34	218	3	15	21	120	190	13	7	.367	.447	40

				Care	eer	Pos	tsea	asor	ı Ba	tting	g Re	cor	d						
Year	Team	AVG																	
2019	NLDS: LAD vs. WSH	.375	4	8	1	3	0	0	0	0	0	0	0	0	1	0	0	.375	.375
2020	NLCS: LAD vs. ATL	.000	2	0	0	0	0	0	0	0	0	0	2	1	0	0	0	1.000	.000
Postse	eason Totals	.375	6	8	1	3	0	0	0	0	0	0	0	1	1	0	0	.545	.375
LDS To	otals	.375	4	8	1	3	0	0	0	0	0	0	0	0	1	0	0	.375	.375
LCS To	otals	.000	2	0	0	0	0	0	0	0	0	0	0	1	0	0	0	1.000	.000

#### Career Single-Game Bests

Most Hits: Most RBI: Most Home Runs: Most Runs Scored: 3 (5x), last: August 16, 2020 at LAA 4 (2x), last: August 13, 2019 at MIA 1 (11x) last: August 16, 2020 at LAA 3, July 18, 2019 at PHI Most Stolen Bases: Most Walks:

Longest Hitting Streak: !! Grand Slams:

1 (5x), last: September 13, 2019 at NYM 2 (4x), last: August 29, 2019 at ARI 5 games. June 6-20, 2019

---

		(	Career Field	ling Record			
Position	PCT	G	PO	А	Е		
First Base	.990	48	265	22	3	290	23
Third Base	1.000	9	4	7	0	11	1
Left Field	1.000	36	48	1	0	49	0
Right Field	1.000	2	1	0	0	1	0

#### Career Transactions

· June 10, 2015: Drafted by the Los Angeles Dodgers in the 12th round of the 2015 amateur draft. Player signed June 13, 2015.

#### **Injured List**

· June 6-13, 2019 (left hip flexor strain)



## Cody

## BELLINGER

IF/OF| 35

## @cody\_bellinger

Bats: Left Throws: Left
Height: 6-4 Weight: 203
Opening Day Age: 25

Born: July 13, 1995 in Scottsdale, AZ

Resides: Scottsdale, AZ

Acquired: Drafted in the 4th round of the 2013 First Year Player Draft from

Hamilton HS (AZ)

ML Service: 3.160

MLB Debut: April 25, 2017





Rookie of the Year







## Career Highlights

- \* Two-time All-Star enters his fifth Major League season after posting a .239/.333/.455 slashline with 10 doubles and 12 homers...has recorded double-digit homer efforts in all four professional seasons
- \* Became the 12th Dodger to garner MVP honors in 2019 and joined Jackie Robinson and Don Newcombe as the only Dodgers to earn both Rookie of the Year and MVP honors...is the only Dodger to collect MVP, Gold Glove and Silver Slugger accolades in the same season (2019)
- \* His 47 home runs during the 2019 season rank as the third highest single-season total in franchise history, trailing just Shawn Green (49, 2001) and Adrian Beltre (48, 2004)
- \* Launched his 100th career home run on Aug. 2, 2019...according to Baseball Reference, he is the fastest player in Dodger franchise history to reach 100 career homers, taking just 401 games to surpass Mike Piazza's 422-game mark.... over the past 10 seasons only Joey Gallo (377G) and Giancarlo Stanton (400G) have reached the milestone quicker
- \* His 123 home runs are tied for 24th all-time in franchise history and are third in the National League and sixth in the Major Leagues since 2017
- \* Was named 2018 NLCS MVP after leading the Dodgers to victories with game-winning RBI in Game 4 (walk-off single in 13th) and Game 7 (two-run home run)
- \* Honored with the 2017 Players Choice Award for Outstanding NL Rookie and recognized by the Sporting News as the publications' NL Rookie of the Year...finished ninth place in the NL MVP voting in 2017, when he completed the season ranked among the NL leaders in home runs (2nd), home runs per at-bat (12.31, 2nd), game-winning RBI (17, 4th), slugging percentage (5th), extra-base hits (69, 8th), OPS (10th) and RBI (T-13th)
- \* His 39 home runs in 2017 established a National League rookie home run record, surpassing previous record holders Wally Berger (1930) and Frank Robinson (1956), who each belted 38 homers…also recorded six multi-home run games, which according to Stats, LLC, were the most ever by a rookie in Dodger history and the third most all-time, trailing just Mark McGwire (1987) and AL Rookie of the Year winner Aaron Judge (2017), who each collected seven multi-homer contests
- \* Had his contract selected on April 25, 2017 and made his Major League debut that day as the starting left fielder at San Francisco...picked up his first career hit in his fourth plate appearance of that game with an infield single off of Neil Ramirez
- \* Belted his first two career home runs on April 29, 2017 against the Phillies, slugging a solo shot off of Zach Eflin in the seventh inning for his first big league homer...became the first Dodger since Yasiel Puig (2 HR, June 4, 2013 vs. SD) to hit multiple home runs in the first game in which he ever hit a homer
- \* Entered the 2017 season rated as the Dodgers' No.1 prospect and 32nd best overall prospect by MLB.com, and rated by Baseball America as the seventh-best overall prospect in baseball...selected as 2016 Baseball America's Double-A All-Star and MiLB.com Organizational All-Star...selected as a 2015 mid- and post-season California League All-Star, and was also honored as the MVP of the league championship series for the title-winning Quakes...posted a .271/.352/.503 slashline with 66 homers and 257 RBI in 132 career minor league games from 2013-17
- \* Selected by the Dodgers in the fourth round of the 2013 First-Year Player Draft out of Hamilton High School (AZ)

## Year-By-Year

#### <u>2020</u>

\* Appeared in 56 games, which was tied for second most on team, hitting ten doubles and 12 home runs...his 12 homers ranked 18th in the National League

- \* Finished second on the team in walks (30) and fourth in on base percentage (.333)...was tied for 13th in the NL in walks
- \* Went 14-for-66 (.212) in the postseason with two triples and four home runs...his four playoff homers were second-most on the team
- \* Hit a go-ahead home run in the bottom of the seventh inning of Game 7 of the NLCS against the Braves to propel the Dodgers to their third World Series in his first four seasons

Finished the season with a .996 fielding percentage, making one error in 255 total chances...tied for second on the team in outfield assists, while leading the sqaud with a .971 defensive zone rating...was a finalist for the National Gold Glove in Center Field, finishing behing Trent Grisham for the award

#### 2019

- \* Saw a career-year hallmarked by MVP, Gold Glove, Silver Slugger and All-Star recognition after ranking among NL leaders in batting average (.305, 9th), OBP (.406, 3rd), slugging percentage (.629, 2nd), OPS (1.035, 3rd), total bases (351, 1st), home runs (47, 3rd), runs (121, 2nd), RBI (115, 7th), walks (95, 6th) and extra-base hits (84, 2nd)
- \* His 47 home runs on the season rank as the third highest single-season total in franchise history, trailing just Shawn Green (49, 2001) and Adrian Beltre (48, 2004)
- \* Collected his first Gold Glove (right field) after turning in a National League-leading .990 fielding percentage for right fielders...led the league in defensive runs saved (19) for all right fielders (T-2nd overall, 22) and tied for fourth in the NL with 10 outfield assists, while ranking among the NL outfield leaderboard in fielding percentage (.988, 11th), range runs (6.2, 5th), Ultimate Zone Rating (10.3, 2nd), Ultimate Zone Rating/150 (13.7, 2nd) and innings played (1082.0, 16th)

Participated in his second All-Star game...received the most votes in the Starters Election during the Primary Round and started the game in center field...garnered his first NL Player of the Month honor for April after compiling a .416/.505/.843/1.347 slashline with a league-leading 10 homers, 29 RBI and 25 runs, accompanied with six doubles, a triple and 18 walks against 13 strikeouts... became the 12th Dodger to garner MVP honors and joined Jackie Robinson and Don Newcombe as the only Dodgers to earn both Rookie of the Year and MVP honors...is the only Dodger to collect MVP, Gold Glove and Silver Slugger accolades in the same season...on Aug. 2, launched his 100th career home run...according to Baseball Reference, he is the fastest player in Dodger franchise history to reach 100 career homers, taking just 401 games to surpass Mike Piazza's 422-game mark…over the past 10 seasons only Joey Gallo (377G) and Giancarlo Stanton (400G) have reached the milestone quicker, drove in a trio of runs for the 10th time this season on Aug. 20 to reach a career-high 100 RBI...he is the first Dodger to reach the century mark since Adrian Gonzalez accomplished the feat in 2014 (116 RBI)... surpassed Gil Hodges' and Duke Snider's 25 round trippers to own the most home homers in Dodger history after launching his 26th home run on Sept. 18, finished the season with 27 homers at Dodger Stadium...hit his 28th and 29th home runs of the season on July 3 to surpass Gil Hodges and Duke Snider (28) for most homers prior to the All-Star break...became the 38th player in Major League Baseball history to reach the 30-homer plateau prior to the All-Star break...he is the 19th player in the NL to reach the mark and the only Dodger to reach 30...had a career-night on March 30, going 4-for-6 with two homers and six RBI... it was his eighth career multi-homer game and it matched a career-high with six RBI (last: Sept. 15, 2018 at St. Louis)...wrapped the regular season with seven extra-base hits over the last 10 games at a .314/.385/.686 clip and reached base in 28 of his last 31 games, including a 16-game on-base streak from Aug. 24 to Sept. 10, where slashed .231/.403/.442 with a trio of doubles, a triple, two homers and six RBI...named NL Player of the Week on April 8 after hitting .417 (10-for-24) with 10 runs, two doubles, a triple, three home runs, 10 RBI and two walks over six games

#### <u>2018</u>

- \* Appeared in 162 games in 2018, slashing .260/.343/.470 with 84 runs, 28 doubles, seven home runs, 25 home runs, 76 RBI and 14 stolen bases
- \* Led the team in games played, hits (145) and multi-hit games (41) in 2018 and became the first Dodger since Matt Kemp in 2010 to play in 162 or more games in a season and is tied for the fourth most games played in a season in Dodger history
- \* Showed his defensive versatility, appearing at first base (110 games, 85 starts), center field (78 games, 50 starts), right field (five games) and left field (one game)

Was one of 10 Major Leaguers with at least 25 homers and 14 stolen bases in 2018...his seven triples ranked second on the team and ninth in the National League...hit home runs in four consecutive games from June 5-8 for the first time in his career...recorded his first longball of the season on April 1 vs. Giants, which was the 40th of his career, a milestone he reached in just 136 games. According to STATS, LLC., that is the third fewest number of contests needed to hit 40 all-time, trailing Rudy York (129) and Mark McGwire (110)...blasted two grand slams, June 22 at NYM off of Zack Wheeler and August 2 vs. MIL off of Jhoulys Chacin...appeared in all 12 of the Dodgers' Postseason games and was awarded the 2018 NLCS MVP after driving in the game-winning runs in Games 4 and 7...his 13th inning walk-off single in Game 4 was his first career walk-off hit...also blasted a go-ahead two-run home run in the second inning of Game 7

#### 2017

\* Named National League Rookie of the Year unanimously and selected as an All-Star in his first Major League season...became the Dodgers 18th Rookie of the Year and the 22nd player overall to win the award by unanimous vote

- \* Finished ninth in the NL MVP voting, was also honored with the 2017 Players Choice Award for Outstanding NL Rookie and recognized by the Sporting News as the publications' NL Rookie of the Year
- \*His 39 home runs in 2017 established a National League rookie home run record, surpassing previous record holders Wally Berger (1930) and Frank Robinson (1956), who each belted 38 homers...also recorded six multi-home run games, which according to Stats, LLC, were the most ever by a rookie in Dodger history and the third most all-time, trailing just Mark McGwire (1987) and AL Rookie of the Year winner Aaron Judge (2017), who each collected seven multi-homer contests

Including his record breaking home run season, also set Los Angeles (since 1958) single-season rookie records in slugging percentage (.581) and OPS (.933), while ranking among the all-time club rookie leaders in runs (4th), doubles (T-4th), RBI (2nd), batting average (10th) and on-base percentage (4th)... ranked among Major League rookies in runs (2nd), home runs (2nd), RBI (2nd), extra-base hits (2nd), onbase percentage (2nd), slugging percentage (2nd), OPS (2nd), doubles (T-3rd), walks (64, 4th), triples (T-5th), stolen bases (T-5th) and hits (128, T-7th)... selected to the National League All-Star team and became the first position player in Dodger history to make the team in his first season in the Majors... also became the youngest position player to be honored as an All-Star in franchise history at 21 years, 354 days old and the third-youngest Dodger All-Star overall (at the time of their selection), behind only Fernando Valenzuela (20 years, 281 days in 1981) and Ralph Branca (21 years, 183 days in 1947)... participated in the HR Derby, becoming the eighth Dodger and third LA rookie to partake in the event... after having his contract selected from Triple-A OKC on April 25, he posted a .267/.352/.581 slashline with 87 runs, 26 doubles, four triples, 39 home runs, 97 RBI and 10 stolen bases in 132 games in his first big league season...ranked among the NL leaders in home runs (2nd), home runs per at-bat (12.31, 2nd), game-winning RBI (17, 4th), slugging percentage (5th), extra-base hits (69, 8th), OPS (10th) and RBI (T-13th),, his 12 home runs off of a left-handed pitcher was the most in the Majors by a left-handed hitter and the most by left-handed Los Angeles Dodger hitter since 1974...posted a .271/.335/.568 slashline against southpaws with six doubles, two triples and 42 RBI...hit .297 (43-for-145) with 18 homers and 39 RBI from the seventh inning and later, while hitting .299 (20-for-67) with six homers and 15 RBI in close and late situations...on July 15 at Miami, completed the third cycle in Los Angeles Dodger history (Wes Parker-1970, Orlando Hudson-2009) with a triple in the seventh inning...became just the ninth Dodger in franchise history to accomplish the feat and the first rookie to do so...according to Elias, became the first rookie to hit as many as 20 homers and also have a cycle in one season ...homered on June 20, his 10th in 10 games, becoming just the second Dodger ever to accomplish that feat (Shawn Green, 2002)... became first MLB player to hit 10 in 10 games since Troy Tulowitzki in 2010 ... recorded the most homers as a Dodger in a season at 21 or younger, besting Adrián Beltré, who slugged 20 homers at 21 in 2000... named NL Rookie of the Month for May and June... established a new Dodgers rookie record for RBI in the month of May (27), and tied Dick Cox for the third-most RBI by a rookie in any calendar month, following James Loney (32, September 2007) and Del Bissonette (29, June 1928)...hit an MLB-best 13 homers in 28 June games, which tied for third most all-time by a rookie in a single month with Jimmie Hall, who hit 13 in Aug. 1963 with Minnesota...was also named NL Player of the Week for the week ending in May 7 and June 25... according to Elias Sports Bureau, became the first player in Major League history with back-to-back multi-homer games at 21 years old or younger on June 11-13 and became the only player to have four multi-homer games in his first 45 career regular-season games in the big leagues... had his contract selected on April 25, 2017 and made his Major League debut that day as the starting left fielder at San Francisco...picked up his first career hit in his fourth plate appearance of that game with an infield single off of Neil Ramirez...belted his first two career home runs on April 29, 2017 against the Phillies, slugging a solo shot off of Zach Eflin in the seventh inning for his first big league homer... became the first Dodger since Yasiel Puig (2 HR, June 4, 2013 vs. SD) to hit multiple home runs in the first game in which he ever hit a homer...started all 15 Postseason games and hit .219 (14-for-64) with four doubles, one triple, three home runs and nine RBI... became the all-time Dodger rookie Postseason record holder in hits, extra-base hits (8), home runs, RBI, runs (10) and total bases (29)...posted a .343/.429/.627 slashline with four doubles, five homers and 15 RBI in 18 games with Triple-A Oklahoma City...prior to his promotion, he ranked among the PCL leaders in runs (15, T-4th), home runs (T-4th), RBI (T-8th), total bases (42, T-6th), stolen bases (7, T-2nd), on-base percentage (11th), slugging percentage (9th) and OPS (1.055, 7th)

#### <u>2016</u>

- \* Combined to post a .271/.365/.507 slashline with 17 doubles, 26 home runs and 71 RBI in 117 games with Double-A Tulsa and Triple-A Oklahoma City
- \* Spent majority of the season with the Drillers, hitting .263 with 23 homers and 65 RBI in 114 games and was selected as Double-A All-Star by Baseball America after ranking among the Texas League leaders in home runs (T-3rd), walks (59, T-3rd) slugging percentage (.484, T-3rd), OPS (.843, 3rd), on-base percentage (.359, T-5th), RBI (T-9th), and extra-base hits (41, T-10th)
- \* Promoted to Oklahoma City on Sept. 3 and hit .545 (6-for-11) with three home runs and six RBI in three games and also appeared in nine postseason games for the OKC Dodgers, hitting .250 (9-for-36) with a homer and five RBI
- \* Following the season, played in the Arizona Fall League for the Glendale Desert Dogs, earning a selection to the league's All-Star Prospect Team and starting at first base in the league's Rising Stars Game

#### 2015

\* Spent the entire campaign with Advanced-A Rancho Cucamonga and led the Single-A California League with 103 RBI and 97 runs scored, while placing second with 30 homers and batting .264 in 128 games

\* Was honored as the MVP of the California League championship series, batting .324 with three homers and seven RBI in eight postseason games to lead the Quakes to a league title

Selected as a mid- and post-season California League All-Star...also tied for seventh with 33 doubles and ranked third with 257 total bases

#### 2014

Combined to hit .312 with 14 doubles, six triples, three home runs and 34 RBI along with a .352 on-base percentage and .474 slugging percentage with Rookie-level AZL Dodgers and Rookie-level Ogden

#### 2013

Made his professional debut with Rookie-level AZL Dodgers and batted .210 with a homer and 30 RBI in 47 games

### **Personal**

Cody James Bellinger...graduated from Hamilton High School in Chandler, AZ...played in the 2007 Little League World Series and is one of 14 Major Leaguers to play in both the Little League World Series and the MLB World Series...he is the first Arizona born player to win the MVP (2019)...is the son of former Major Leaguer Clay Bellinger, who was a two-time World Series champion with Yankees (1999, 2000)... signed by scout Dustin Yount

						Cai	eer	Bat	ting	Red	ord									
Year	Team	AVG		AB																
2013	AZL Dodgers	.210	47	162	25	34	9	6	1	30	1	0	1	31	46	3	3	.340	.358	6
2014	Ogden	.328	46	195	49	64	13	6	3	34	0	3	0	14	35	8	0	.368	.503	7
	AZL Dodgers	.150	5	20	2	3	1	0	0	0	0	0	0	1	5	0	0	.190	.200	0
2015	Rancho Cucamo	nga.264	128	478	97	126	33	4	30	103	2	8	4	52	150	10	2	.336	.538	7
2016	Tulsa	.263	114	399	61	105	17	1	23	65	0	4	3	59	94	8	2	.359	.484	2
	Oklahoma City	.545	3	11	5	6	0	0	3	6	0	0	0	1	0	0	0	.583	1.364	0
2017	LOS ANGELES	.267	132	480	87	128	26	4	39	97	0	3	1	64	146	10	3	.352	.581	5
	Oklahoma City	.343	18	67	15	23	4	0	5	15	0	0	1	9	22	7	0	.429	.627	0
	AZL Dodgers	.333	1	3	1	1	0	0	1	4	0	1	0	0	1	0	0	.250	1.333	0
2018	LOS ANGELES	.260	162	557	84	145	28	7	25	76	0	3	3	69	151	14	1	.343	.470	4
2019	LOS ANGELES	.305	156	558	121	179	34	3	47	115	0	4	3	95	108	15	5	.406	.629	4
2020	LOS ANGELES	.239	56	213	33	51	10	0	12	30	0	0	0	30	42	6	1	.333	.455	1
Major	League- 4 years	.273	506	1808	325	494	98	14	123	318	0	10	7	258	447	45	10	.364	.547	14
Dodge	er Totals- 4 years	.273	506	1808	325	494	98	14	123	318	0	10	7	258	447	45	10	.364	.547	14
Minor	League-6 years	.271	362	1335	255	362	77	17	66	257	3	16	9	167	353	36	7	.352	.503	22

				Car	eer	Pos	tse	asoı	n Ba	tting	g Re	cor	d						
Year	Team	AVG																	
2017	NLDS: LAD vs. ARI	.214	3	14	3	3	0	0	1	2	0	0	0	1	6	0	0	.267	.429
	NLCS: LAD vs. CHC	.318	5	22	3	7	2	0	1	2	0	0	0	1	6	1	0	.278	.133
	WS: LAD vs. HOU	.143	7	28	4	4	2	1	1	5	0	0	0	1	17	0	0	.200	.217
2018	NLDS: LAD vs. ATL	.000	4	11	1	0	0	0	0	0	0	0	0	4	4	2	0	.267	.000
	NLCS: LAD vs. MIL	.200	7	25	3	5	1	0	1	4	0	0	0	1	6	2	0	.231	.360
	WS: LAD vs. BOS	.063	5	16	1	1	0	0	0	0	0	0	0	0	6	0	1	.063	.063
2019	NLDS: LAD vs. WAS	.211	5	19	2	4	1	0	0	0	0	0	0	2	7	3	0	.286	.263
2020	NLWC: LAD vs. MIL	.286	2	7	0	2	0	0	0	0	0	0	0	0	2	0	0	.286	.286
	NLDS: LAD vs. SD	.333	3	12	2	4	0	1	1	5	0	0	0	2	3	0	0	.429	.750
	NLCS: LAD vs. ATL	.200	7	25	3	5	0	1	2	5	0	0	0	6	9	1	0	.355	.520
	WS: LAD vs. TB	.136	6	22	2	3	0	0	1	3	0	0	0	2	6	0	0	.208	.273
Postse	eason Totals	.189	54	201	24	38	6	3	8	26	0	0	0	20	72	9	1	.262	.368
LWC To	otals	.286	2	7	0	2	0	0	0	0	0	0	0	0	2	0	0	.286	.286
LDS To	otals	.196	15	56	8	11	1	1	2	7	0	0	0	9	20	5	0	.308	.357
LCS To	otals	.236	19	72	9	17	3	1	4	11	0	0	0	8	21	4	0	.313	.472
WS To	tals	.121	18	66	7	8	2	1	2	8	0	0	0	2	29	0	1	.159	.273

#### **Career Single-Game Bests**

 Most Hits:
 4 (3x), last: March 20, 2019 vs. ARI

 Most RBI:
 6 (2x), last: March 30, 2019 vs. ARI

 Most Home Runs:
 2 (12x), last: August 14, 2020 at LAA

 Most Runs Scored:
 4 (2x), last: July 15, 2019 at PHI

Most Stolen Bases: Most Walks: Longest Hitting Streak: Grand Slams: 2 (3x), July 31, 2020 at ARI 3 (6x), last: September 2, 2019 vs. COL 12 games (2x), last: May 24- June 5, 2019 1 (5x), last: September 22, 2019 vs. COL (Mcgee)

			Career Field	ding Record			
Position	PCT		PO				
First Base	.996	258	1725	71	7	1803	152
Right Field	.991	125	219	10	2	219	1
Left Field	.982	40	54	1	1	56	0
Center Field	.986	146	286	3	4	293	0
	Career Trans	sactions			Iniur	ed List	

<sup>·</sup> June 7, 2013: Drafted by the Los Angeles Dodgers in the 4th round of the 2013 amateur draft. Player signed June 13, 2013.

<sup>·</sup> Aug. 20- Aug. 30, 2018 (mild right ankle sprain)



## Mookie

## **BETTS**

OF | 50

#### @mookiebetts

Bats: Right Throws: Right
Height: 5-9 Weight: 180
Opening Day Age: 28

Born: October 7, 1992 in Nashville, TN

Resides: Nashville, TN

Acquired: Trade along with David Price for Alex Verdugo, Jeter Downs

and Connor Wong

ML Service: 6.070

MLB Debut: June 29, 2014









#### Career Summary

\* Power-hitting outfielder enters his eighth Major League season with a .301/.373/.522 career slash line with 238 doubles, 27 triples, 155 home runs, 509 RBI and 136 stolen bases...owns a .989 fielding percentage over 833 games at the big league level

\* On Aug.13, 2020, he homered three times against the Padres, joining Hall-of-Famer Johnny Mize and Sammy Sosa as the only players in MLB history with six career three-homer games

\* In Game 1 of the World Series against Tampa Bay, Betts went 2-for-4 with a homer, two runs scored and two stolen bases and became the first player in MLB history with two runs, two stolen bases and a homer in a World Series game

\* With the Game 6 homerun, he became the ninth player in MLB history to homer in multiple World Series-clinching games...he is the second player to do it with two different teams (other: Reggie Jackson)

\* Since his MLB debut, he ranks amongst the best in the MLB in runs (660, 3rd), doubles (238, 3rd), and hits (1029, T-9th)

\* Has earned several accolades throughout his big league time – All-Star (2016-19), Silver Slugger (2016, 2018-20), Gold Glove (2016-20), American League MVP (2018), and Wilson Defensive Player of the Year (2016, 2018)...is the only AL player to ever win the World Series and earn MVP, Gold Glove and Silver Slugger awards in a single season

\* Hit for the cycle on August 9 at Toronto, the only MLB player to do so in 2018...singled in the 1st inning, tripled in the 2nd, doubled in the 4th and homered in the 9th to become the 21st player in Red Sox history to accomplish the feat

\* Slugged his first big league home run on July 2, 2014 against Chicago (NL) off RHP Carlos Villanueva...later belted his first career grand slam on August 29, 2014 at Tampa Bay against RHP Chris Archer

\* Only player in MLB history to steal 20+ bases and hit 40+ doubles in four consecutive seasons (2016-19)

\* Made his Major League debut on June 29, 2014 at New York (AL) and recorded his first major league hit that same night with a single off Chase Whitley in the fourth inning

Drafted by the Boston Red Sox in the 5th round of the 2011 MLB June Amateur Draft...signed by Danny Watkins

## Year-By-Year

- \* Had another Gold Glove and Silver Slugger performance in his first season with the Dodgers, while leading the team in runs and home runs (tied with AJ Pollock)...finished second on the team in hits (64) and RBI (39)
- \* On August 23 against Colorado, became the 19th player to have a multi-homer (two), multi-stolen base (two) game...becoming the first Dodger to accomplish the feat
- \* Ranked among the NL leaders in hits (64, T-10th), runs (47, 4th), batting average (.292, 16th), OBP (.366, 17th), SLG (.562, 13th), steals (10, T-5th) and homers (16, T-3rd). Betts went 18-for-41 (.439) with runners in scoring position, the third best mark in the Majors, and was at his best late in games, posting a .343 (24-for-70)/.370/.643 slashline from the seventh inning and later

- \* Singled off San Francisco LHP Andrew Suarez in the 6th inning on August 27 for his 1000th career hit
- \* Batted .296 (21-for-71) in the postseason with eight doubles and two home runs...in the clinching Game 6 of the World Series, went 2-for-4 with a double and a home run
- \* Homered in Game 6, becaming the ninth player in MLB history to homer in multiple World Seriesclinching games...he is the second player to do it with two different teams (other: Reggie Jackson)
- \* His eight doubles tied a Major League record for most doubles in a single postseason (David Freese 2011, Albert Pujols 2011, Ben Zobrist 2015)
- \* On Aug. 13, he homered three times against the Padres, joining Hall-of-Famer Johnny Mize and Sammy Sosa as the only players in MLB history with six career three-homer games

#### 2019

- \* In his sixth big league season, posted a .295/.391/.524 line with 135 runs (career-high), 40 doubles, five triples, 29 home runs, and 80 RBI in 150 games
- \* Led the MLB with 135 runs scored, tied for sixth place in Red Sox history with most runs scored in a season (also Ted Williams, 1941)
- \* Earned his fourth consecutive All-Star Game selection...voted in by the player ballot as an AL reserve
- \* Recorded 40+ doubles for a fifth consecutive season...only other Red Sox players to accomplish the feat were Wade Boggs (8) and David Ortiz (5)
- \* Since his MLB debut on June 29, 2014, he ranks amongst the best in the MLB in runs (613, 1st), doubles (229, 1st), extra-base hits (394, 2nd), and hits (965, 4th)
- \* On July 26 against the Yankees, went 4-for-5 with four runs, one double, three home runs, five RBI and a career-high 14 total bases...his three home run game was the 33rd three home run game in Red Sox history and 5th of Betts' career

Entered July batting .261 with 13 home runs and an .835 OPS through 82 games and finished the season hitting .335 with a 1.010 OPS...led AL right fielders with 10 assists, which was second most in the Majors (1st, Bryce Harper with 13)...has scored 500+ runs in his first 674 games, the only active player to do so besides Albert Pujols who reached the mark in his 629th game...hit three home runs in the 12th inning or later, tied with Charlie Blackmon for most in the Majors...prior to 2016, had never homered in the 12th inning or later...reached 500 career runs scored (4/30 at Oakland) in 674 games...drew a walk-off basesloaded walk on 6/12 vs. Texas

#### 2018

- \* American League MVP posted career-best numbers with a .346/.438/.640 slash line with 47 doubles, 32 homers and 30 stolen bases...appeared in 131 games (128 starts) in the outfield (115 in right field, 12 in center field) posting a .996 fielding percentage
- \* Earned the Gold Glove (third time) and Silver Slugger (second time) awards and named the AL Outstanding Player by the MLBPA
- \* Named the AL starting right fielder in his third straight All-Star Game...led the MLB at the break in average (.359)
- \* Hit for the cycle on August 9 at Toronto, the only MLB player to do so in 2018...singled in the 1st inning, tripled in the 2nd, doubled in the 4th and homered in the 9th to become the 21st player in Red Sox history to accomplish the feat
- \* Started each of the Red Sox' 14 postseason games, going 13-for-61 (.210) with 13 runs scored, four doubles, and one home run en route to winning a World Series
- \*Led the Majors in multiple categories: average (.346), slugging (.640), runs (T-1st, 129) while ranking second in OBP (.438), OPS (1.078) and extra-base hits (84)
- \* Scored 100+ runs for the 3rd consecutive season, joining Ted Williams (1939-42) as the only Red Sox player to ever record three 100-run seasons before turning 26
- \* Homered in three straight games for the first time in his career from May 2-4
- \* Recorded a season-best 24-game on-base streak from June 26 July 24 during which he hit .381 (37-for-97)

Recorded his first career walk-off home run on July 27 against Minnesota in the 10th inning...became the second Red Sox player ever to hit 40+ doubles in four straight years, joining Wade Boggs (7 straight years, 1985-91)...was the only MLB player to steal 20+ bases and 40+ doubles in four consecutive seasons at the time...became the 3rd Red Sox player to hit for the cycle out of the leadoff spot...scored 42 runs in the Sox' first 40 games, the most ever by a Boston player through 40 team games...stands as only the second Major Leaguer to win the World Series, earn MVP, earn Gold Glove, and earn Silver Slugger award in a single season (Mike Schmidt, 1980)...named the overall Heart and Hustle Award winner by the MLB Players Alumni Association which is annually awarded to an active player who demonstrates a passion for baseball and embodies the values, spirit and tradition of the game

#### 2017

\* Second time Gold Glove winner slashed .264/.344/.459 at the plate and started all 153 games in right field...racked up 46 doubles, two triples, 24 home runs, and 26 stolen bases

- \*Led his team in games, runs, hits, doubles, home runs, RBI, walks stolen bases, extra-base hits, slugging and OPS...while ranking in the top 10 in the AL in runs (6th), doubles (3rd), RBI (T-7th), walks (T-10th), and stolen bases (T-8th)
- \* Voted to his second All-Star team via the player ballot…replaced injured Mike Trout in the starting lineup in center field
- \* Recorded three multi-HR games (June 14 at Philadelphia, July 2 at Toronto, September 12 vs. Oakland)... hit two from the leadoff spot
- \* In the Postseason, hit safely in each of the Sox' four ALDS games against Houston, going 5-for-16 with two doubles

Went 129 regular-season plate appearances without a strikeout from September 12, 2016 to April 19, 2017...posted a .987 fielding percentage from right field, committing only five errors all season...in the month of September, posted a .354/.417/.646 slash lines with six home runs, ten RBI, and two stolen bases...joined Ted Williams (1940-42) as the only Red Sox player to ever start multiple All-Star Games before turning 25...named AL Player of the Week twice (May 8 – 14 and June 26 – July...2)...selected as the Thomas A. Yawkey Award winner, awarded to the Red Sox MVP by the Boston Baseball Writers... finished sixth in AL MVP voting

#### 2016

First time Gold Glove, Silver Slugger, and All-Star posted a .318/.363/.534 slash line with 42 doubles, five triples, 31 home runs, and career-high 113 RBI in 158 games...finished second in AL MVP voting

Ranked amongst Major Leaguers in WAR (2nd), hits (2nd), runs (2nd), doubles (T-6th), RBI (5th), average (7th), slugging (16th), and OPS (18th)...also ranked 6th in the AL and 17th in the ML with 26 steal in only 30 attempts

Started in his first All-Star Game in right field...went 1-for-2 in the Midsummer Classic, singling to center off starter Johnny Cueto, going on to score a run

Twice he hit three home runs in the same game, becoming the youngest Major Leaguer to do so in a single season (June 1 at Baltimore, August 14 against Arizona)

Hit leadoff homeruns on July 21 and July 22 against Minnesota, his second time in 2016 accomplishing the feat in consecutive games (also May 31 and June 1 at Baltimore)

Awarded Wilson Defensive Player of the Year in right field...named AL Player of the Month in July where he led the AL in doubles (10), extra-base hits (16), and total bases (62, 1st in ML)...amassed great numbers at home, posting a Major League leading 113 hits at Fenway Park (most since Nomar Garciaparra had 118 in 2003) and also held a .314/.408/.569 slash line at home...posted a .997 fielding percentage over 157 games, all from right field...played in his first postseason, appearing in all three Divisional Series games in right field and posting a .200 average with a double...was the only outfielder in the big leagues with 200+ hits

#### 2015

- \* Appeared in 145 games in his first full Major League season, tabbing 92 runs, 42 doubles, eight triples (career-high), 68 extra-base hits and 18 homers...spent 133 games in center field and 11 in right field
- \* Made his first Opening Day roster in his second season with the Red Sox...went 2-for-4 with a home run on the day and served as the club's youngest Opening Day leadoff hitter since Rico Petrocelli (age 21 in 1965)
- \* Topped the Majors with 69 RBI and 60 extra-base hits from the leadoff spot...also hit the team's only leadoff homer of the year on June 20 at Kansas City against Edison Volquez
- \* Recorded his first career walk-off hit on April 27 against Toronto with a single in the ninth inning

Was the hardest player to double up in the Majors, grounding into just two double plays in 597 AB (298.5 AB/GIDP)...had the team's two longest hit streaks in 2015, a 13-gamer from June 6 – 11 and an 18-gamer from August 24 – September 13...worth 6.0 wins above replacement according to Baseball Reference, tied for 7th-best in the American League...had a career-high 36-game on-base streak from August 24 to October 3, slashing.360/.416/.607 with seven homeruns during that span...named AL Player of the Week for June 15 – 21

#### 2014

- \* Saw his first big league action in his fourth professional season, batting .291 with five homers and 18 RBI in 52 games over three stints with Boston
- \* Made his Major League debut on June 29 at New York (AL) and recorded his first major league hit that same night with a single off Chase Whitley in the fourth inning
- \* Hit his first big league home run on July 2 against Chicago (NL) off Carlos Villanueva...later belted his first career grand slam on August 29 at Tampa Bay against Chris Archer
- \* Appeared in 99 minor league games between Double-A Portland and Triple-A Pawtucket...slashed .346/.431/.529 line with 30 doubles, five triples, 11 home runs, and 65 RBI and reached base in 92 of those 99 games

Started at second base (14 G), center field (28 G) and right field (8 G) in his 52 games with Boston...hit his first career leadoff home run on September 21 at Baltimore and was the youngest Red Sox player with a leadoff shot since Bobby Doerr (1939, 21 years old)...garnered accolades at both the Major and Minor

League levels...named Red Sox Minor League Offensive Player of the Year for the second time, named to Baseball America's Minor League All-Star team, earned a spot on the U.S. roster in the All-Star Futures Game, and awarded a spot on Baseball America's Major League All-Rookie team

#### 2013

Split the season between Single-A Greenville and Advanced-A Salem, slashing .314/.417/.506 over 127 games

In his time with Single-A Greenville, held a .296 batting average with 24 doubles, one triple, eight home runs, and 26 RBI...started all 76 games at second base, posting a career-high 169 assists in 334 chances

With Advanced-A Salem, posted a .341 average (63-for-185) with 39 RBI and 20 stolen bases...started 49 of 50 total games at second base

Named to the South Atlantic League Mid-Season All-Star team with Greenville and was selected as the Red Sox Minor League Offensive Player of the Year after leading all Red Sox minor leaguers in total bases (234), doubles (tied, 36), stolen bases (38), and slugging percentage (.506, min. 250 AB)

#### 2012

Played with Short-A Lowell for 71 games, securing eight doubles, one triple, and 20 stolen bases…led the team with 31 RBI in that time frame...named Red Sox Minor League Base Stealer of the Month for August/September...stole nine bases in nine attempts

#### 2011

Appeared in one game for the Rookie-level Gulf Coast League Red Sox for his professional debut... started at shortstop on August 26, going 2-for-4 with two RBI and a stolen base

## Personal

Markus Lynn Betts...has a daughter, Kynlee...graduated from John Overton High School (TN) in 2011 where he was a member of the baseball and basketball teams...had his number retired by John Overton High School...earned Louisville Slugger High School All-American accolades during his senior season... his uncle, Terry Shumpert, played 14 seasons in the Majors with Kansas City (1990-94), Boston (1995), Chicago Cubs (1996), San Diego (1997), Colorado (1998-2002), and Tampa Bay (2003)...has a passion for bowling...participated in the Professional Bowlers Association's World Series of Bowling in 2015 and 2017 and bowled a perfect 300 at the 2017 World Series...drafted by the Boston Red Sox in the 5th round of the 2011 MLB June Amateur Draft...signed by Danny Watkins



						Ca	reer	Bat	ting	Red	ord									
Year	Team	AVG	G	AB	R	Н	2B	3B	HR	RBI	SH	SF	HP	BB						
2011	GCL Red Sox	.500	1	4	0	2	0	0	0	2	0	0	0	0	0	1	0	.500	1.000	3
2012	Lowell	.267	71	251	34	67	8	1	0	31	2	4	3	32	30	20	4	.352	.307	15
2013	Greenville	.296	76	277	63	82	24	1	8	26	1	3	1	58	40	18	2	.418	.477	12
	Salem	.341	51	185	30	63	12	3	7	39	1	1	1	23	17	20	2	.414	.551	6
2014	BOSTON	.291	52	189	34	55	12	1	5	18	1	0	2	21	31	7	3	.368	.444	4
	Portland	.355	54	214	56	76	18	3	6	34	0	3	1	35	20	22	3	.443	.551	4
	Pawtucket	.335	45	185	31	62	12	2	5	31	0	0	0	26	30	11	4	.417	.503	1
2015	BOSTON	.291	145	597	92	174	42	8	18	77	3	6	2	46	82	21	6	.341	.479	5
	Portland	.500	1	4	1	2	0	0	1	1	0	0	0	0	0	0	0	.500	1.250	0
2016	BOSTON	.318	158	672	122	214	42	5	31	113	0	7	2	49	80	26	4	.363	.534	1
2017	BOSTON	.264	153	628	101	166	46	2	24	102	0	5	2	77	79	26	3	.344	.459	5
2018	BOSTON	.346	136	520	129	180	47	5	32	80	0	5	8	81	91	30	6	.438	.640	1
2019	BOSTON	.295	150	597	135	176	40	5	29	80	0	9	3	97	101	16	3	.391	.524	2
2020	LOS ANGELES	.292	55	219	47	64	9	1	16	39	2	0	1	24	38	10	2	.366	.562	4
Major	League-7 years	.301	849	3422	660	1029	238	27	155	509	4	33	21	395	502	136	27	.373	.522	22
Dodge	er Totals - 1 year	.292	55	219	47	64	9	1	16	39	2	0	1	24	38	10	2	.366	.562	4
Minor	League-5 years	.316	299	1120	215	354	74	10	27	164	6	9	6	174	137	92	15	.408	.472	41

				Car	eer	Pos	tsea	asor	ı Ba	tting									
Year	Team	AVG	G	AB	R	Н	2B	3B	HR	RBI	SH	SF	HBP	BB					
2016	ALDS: BOS vs. CLE	.200	3	10	1	2	1	0	0	0	0	0	0	2	1	0	0	.333	.300
2017	ALDS: BOS vs. HOU	.313	4	16	2	5	2	0	0	0	0	0	0	1	4	1	0	.353	.438
2018	ALDS: BOS vs. NYY	.188	4	16	3	3	1	0	0	2	0	0	0	3	4	0	0	.316	.250
	ALCS: BOS vs. HOU	.217	5	23	5	5	2	0	0	1	0	0	1	1	2	0	0	.280	.304
	WS: BOS vs. LAD	.217	5	23	5	5	1	0	1	1	0	0	0	3	6	1	0	.308	.391
2020	NLWC: LAD vs. MIL	.429	2	7	1	3	3	0	0	3	0	0	0	1	3	0	0	.500	.857
	NLDS: LAD vs. SD	.333	3	12	5	4	2	0	0	1	0	1	0	2	2	1	0	.400	.500
	NLCS: LAD vs. ATL	.269	7	26	4	7	1	0	0	1	0	0	0	5	4	1	0	.387	.308
	WS: LAD vs. TB	.269	6	26	5	7	2	0	2	3	0	0	0	2	7	4	0	.321	.577
Posts	eason Totals	.258	39	159	31	41	15	0	3	12	0	1	1	20	33	8	0	.343	.409
LWC T	otals	.429	2	7	1	3	3	0	0	3	0	0	0	1	3	0	0	.500	.857
LDS To	otals	.259	14	54	11	14	6	0	0	3	0	1	0	8	11	2	0	.349	.370
LCS To	otals	.245	12	49	9	12	3	0	0	2	0	0	1	6	6	1	0	.339	.306
WS To	otals	.245	11	49	10	12	3	0	3	4	0	0	0	5	13	5	0	.315	.490

#### Career Single-Game Bests

Most Hits: Most RBI: Most Home Runs: Most Runs Scored: 5, August 26, 2016 vs. KC 8 (2x), last, July 2, 2017 at TOR 3 (6x), last, August 13, 2020 vs. SD 5, April 10, 2018 vs. NYY

Most Stolen Bases: Most Walks: Longest Hitting Streak: Grand Slams: 3, (2x), last, Sept. 16, 2020 vs. SD 3 (9x), last, August 29, 2020 at TEX 18 games, August 24 - September 13, 2015 4, last: July 12, 2018 (Happ)

			Career Field	ling Record			
Position	PCT		PO				
Second Base	.957	16	25	42	3	70	7
Center Field	.990	192	476	15	5	496	4
Right Field	.990	637	1383	36	14	1433	5

## **Career Transactions**

· June 7, 2011: Drafted by the Boston Red Sox in the 5th round of the 2011 amateur draft. Player signed August 15, 2011.
-February 10, 2020: Traded to the Los Angeles Dodgers along with LHP David Price for OF Alex Verdugo, C Connor Wong and IF Jeter Downs

#### **Injured List**

· July 29 - August 9, 2015 (concussion) · June 1 - June 11, 2018 (left abdominal strain)



## Walker

## BUEHLER

RHP 21

## @buehlersdayoff21

Bats: Right Throws: Right
Height: 6-2 Weight: 185
Opening Day Age: 26

Born: July 28, 1994 in Lexington, KY

Resides: Lexington, KY

Acquired: Drafted in the 1st round (24th overall) of the 2015 First Year

Player Draft from Vanderbilt University

ML Service: 2.168

MLB Debut: September 7, 2017



### Career Highlights

- \* The 2019 All-Star enters his fifth MLB season after posting a 24-9 record with a 3.15 ERA and a 1.03 WHIP in 70 career games (61 starts)
- \* Has held opponents to a .210/.266/.345 career slashline with a 1.03 WHIP...since 2017, ranks fourth among pitchers (min. 350.0 IP) with a .612 opponents' OPS, behind only Jacob deGrom (.591), Chris Sale (.609) and Max Scherzer (.609)
- \* Helped lead the Dodgers to their 2020 World Championship, going 2-0 with a 1.80 ERA (5 ER/25.0 IP) in five Postseason starts...limited opponents to a .196 batting average (18-for-92) with 39 strikeouts in 25.0 innings
- \* Has solidified his reputation as a big game pitcher with a 3-1 record and a 2.35 ERA (16 ER/61.1 IP) in 11 postseason starts, limiting hitters to a .177 batting average, posting a 0.99 WHIP and averaging 12.18 strikeouts per 9.0 innings...has allowed just one run in 13.0 innings in two World Series starts (0.69 ERA)...all time among pitchers with 60.0 or more Postseason innings, ranks 12th in ERA, fourth in opponents' average and 10th in WHIP
- \* Threw his first career complete-game against the Rockies on June 21, 2019, allowing only two earned runs on three hits, while establishing career highs in strikeouts (16) and total pitches (111),... tossed his second complete game on August 3, 2019 against San Diego, allowing one run on five hits while striking out 15 batters without issuing a walk on 110 pitches
- \* Started the first combined no-hitter in Dodger history, walking three and striking out eight in 6.0 innings (93 pitches) in a 4-0 win over the Padres on May 4, 2018 in Monterrey, Mexico...Tony Cingrani, Yimi Garcia and Adam Liberatore fired the final 3.0 innings...it was the 23rd no-hitter in Dodger franchise history and the 13th since moving to Los Angeles
- \* Made his first career big league start on April 23, 2018 against Miami at Dodger Stadium and did not factor into the decision after throwing 5.0 scoreless innings and striking out five batters
- \* Recorded his first Major League win on Sept. 21, 2017 at Philadelphia, tossing a scoreless inning of relief with two strikeouts
- \* Selected as the 2017 Dodgers Branch Rickey Minor League Pitcher of the Year after going 3-3 with one save and posting a 3.35 ERA in 28 combined games (19 starts) with Single-A Rancho Cucamonga, Double-A Tulsa and Triple-A Oklahoma City
- \* Selected by the Dodgers in the first round (24th overall) of the 2015 First-Year Player Draft out of Vanderbilt University

## Year-By-Year

#### 2020

- \* Went 1-0 with a 3.44 ERA in eight starts during the 60-game season, holding opponents to a .178 batting average with a 0.95 WHIP...struck out 42 against 11 walks in 36.2 innings
- \*Limited to just 36.2 innings in the regular season due to two IL stints caused by blisters (Aug. 26-Sept. 2; Sept. 10-24)
- \* Helped lead the Dodgers to their 2020 World Championship, going 2-0 with a 1.80 ERA (5 ER/25.0 IP) in five Postseason starts...limited opponents to a .196 batting average (18-for-92) with 39 strikeouts in 25.0 Postseason innings
- \*Tossed 6.0 innings of one-run ball to pick up the win in World Series Game 3 over the Rays (Dodgers 6-2 win), striking out 10, allowing just three hits and walking one...became the first pitcher in World Series history to strike out 10 while not pitching more than 6.0 innings

#### 2019

- \* Finished the season going 13-4 with a 3.24 ERA (64 ER/177.1 IP) in a career-high 30 starts, limiting opponents to a .223 average while posting a 1.04 WHIP
- \*Led the National League in winning percentage (.778) and complete games (2) and ranked among leaders in wins (T-6th), WHIP (6th, 1.04), strikeout-to-walk ratio (3rd, 5.81), walks per 9.0 innings (6th, 1.83), ERA (9th) and strikeouts per 9.0 innings (7th, 10.51)
- \* Struck out 200 batters for the first time in his career, leading Dodger pitchers with 215 strikeouts and ranking 10th in the NL in that category

Buehler's five games with double-digit strikeouts and no walks were the most in the National League and only second to Justin Verlander (6) and Gerritt Cole (7) in the Major Leagues... according to STATS, his five such games are the most by any MLB pitcher 25 or younger in a season in the live-ball era (since 1920)...joined Pedro Martinez and Doc Gooden as the only MLB pitchers with multiple starts of 15 strikeouts and no walks in the same season (June 21 vs. Colorado and August 3 vs. San Diego)...had success against batters on both sides of the plate, holding left-handed hitters to a .218 average (74-for-339) and righties to a .226 mark (74-for-327)...was selected to his first All-Star Game after going 8-1 with a 3.46 ERA while posting a 0.99 WHIP in 17 first half starts...made two NLDS starts against the Nationals, allowing only one earned run in 12.2 innings of work, striking out 15 batters against six walks while posting a 0.87 WHIP

#### 2018

- \* Finished third in the Rookie of Year voting, going 8-5 with a 2.62 ERA (40 ER/137.1 IP) in 24 games (23 starts)...struck out 151 batters against just 37 walks and limited hitters to a .193 average
- \* Made his first career big league start on April 23 against Miami at Dodger Stadium after being recalled from Triple-A Oklahoma City
- \* Pitched in Game 163 against the Rockies and recorded the win to help the Dodgers secure their sixth straight NL West Title, after allowing just one hit and striking out three over 6.2 scoreless innings
- \* Made four Postseason starts (0-1), posting a 3.80 ERA (10 ER/23.2 IP), while limiting opponents to a .190 average and posting a 0.85 WHIP...struck out 29 batters against only four walks
- \* His eight strikeouts in 7.0 innings of Game 3 of the NLCS against the Brewers were the second-most in an NLCS start by a rookie in Dodger history, trailing just Tim Belcher, who struck out 10 in Game 2 of the 1988 NLCS vs. the Mets...his 7.0 innings pitched tied Belcher (1988 Game 5) and teammate Hyun-Jin Ryu (2013 Game 3) for the third-longest LCS start by a Dodger rookie, behind Fernando Valenzuela (8.2 IP, 1981 Game 5) and Belcher (8.1 IP, 1988 Game 2)
- \* Became just the second rookie in MLB history to start Game 7 of an LCS (Oct. 20 at MIL), joining Boston's Daisuke Matsuzaka (2007 ALCS against Cleveland)
- \* Started Game 3 of the World Series for the Dodgers, logging 7.0 shutout innings while allowing two hits and striking out seven batters without issuing a walk in a no-decision…became the third pitcher in World Series history to log those numbers or better in a Fall Classic contest, joining Roger Clemens (2000) and Don Larsen (1956)…Buehler is the first pitcher younger than 25 years old to accomplish the feat in any Postseason game

As a starter, went 8-4 with a 2.31 ERA (35 ER/136.1 IP), a .185 opponents' batting average and a 0.92 WHIP...ranked among the best starters in the big leagues (min. 125 IP) in ERA (5th), opponents' batting average (3rd), opponents' OBP (.249, 5th), opponents' SLG (.282, 2nd), opponents' OPS (.531, 2nd), WHIP (5th), hits per nine innings (5.94, 3rd) and home runs per nine innings (0.73, 9th)...also ranked among NL starters in strikeout-to-walk ratio (4.08, 8th) and strikeouts per nine innings (9.90, 12th)...finished the season with the lowest WHIP (0.92) among rookie pitchers with 20 or more starts since 1913, and the second lowest opponents' OBP (.249), behind just Dick Hughes' .248 mark in 1967 with the Cardinals... his .185 opponents' batting average also ranked the fourth lowest, while his .531 opponents' OPS was the fifth lowest...was dominant in the second half of the season, going 4-3 with a 2.03 ERA (18 ER/80.0 IP) and holding opposing hitters to a .165/.242/.266 slashline, while striking out 92 batters against just 24 walks in 13 starts...among starters with 10 or more starts since the All-Star break, he finished with the second best opponent's batting average in the big leagues, while ranking among the best in WHIP (0.88, 4th), ERA (5th) and strikeouts (T-10th)...in 13 games (12 starts) at home, he put up a 4-3 record with

a 1.93 ERA (16 ER/74.2 IP) and held hitters to a .174 average...among starters with 10 or more starts at home, his 0.83 WHIP was the best in the Majors, while his ERA (1.93 ERA, 8th) and opponents' batting average (.174, 3rd) ranked among the best in the big leagues...was named to Baseball America's 2018 All-Rookie Team

#### 2017

- \* Saw his first big league action in just his second professional season and made eight relief appearances going 1-0 with a 7.71 ERA (8 ER/9.1 IP)
- \* In the Majors, he struck out 12 against eight walks in 9.1 innings...held left-handed hitters to a .188 average and limited the opposition to a .182 mark with runners in scoring position
- \* Had his contract selected from Triple-A Oklahoma City on Sept. 6 and made his big league debut the next day (Sept. 7), tossing 2.0 scoreless innings of relief with two strikeouts against the Rockies

Recorded his first Major League win on Sept. 21, 2017 at Philadelphia, tossing a scoreless inning of relief with two strikeouts in the Dodgers' 5-4 victory...selected as the Dodgers Branch Rickey Minor League Pitcher of the Year after going 3-3 with one save and posting a 3.35 ERA (33 ER/88.2 IP) in 28 combined games (19 starts) with Advanced-A Rancho Cucamonga, Double-A Tulsa and Triple-A Oklahoma City...rated by MLB.com as the Dodgers' No. 1 prospect and was rated by Baseball America as the 17th best overall prospect in baseball...in the minors, held hitters to a combined .208 average, while striking out 125 batters against just 31 walks in 88.2 innings...named Texas League Pitcher of the Week in the week ending July 2 and was selected as MiLB.com Organizational All-Star

#### 2016

Spent his first professional season with Rookie-Level AZL Dodgers, where he appeared in one game... he threw 2.0 scoreless innings with three punchouts, recording one win....graduated to Single-A Great Lakes on August 28, pitching in two games (one start) over 3.0 innings, striking out three batters against three walks.

#### **PERSONAL**

Walker Anthony Buehler...played college ball at Vanderbilt University and was a member of the 2014 College World Series championship team...pitched against UC Irvine in the College World Series where he tossed 5.1 hitless innings with seven strikeouts to earn the win...as a freshman in 2013 he earned a spot on the SEC First-Year Academic Honor Roll...graduated from Henry Clay (KY) High School...was named a two-time Kentucky All-State and two-time All-City team member and had his jersey retired at the high school...owns the single-season strikeout record at Henry Clay HS with 98 strikeouts over 66.0 innings...hosted a charity golf tournament in Lexington, KY in November 2018 to benefit the Kids Cancer Alliance...drafted by the Pirates in the 14th round of the 2012 First-Year Player Draft out of Henry Clay HS but did not sign...selected by the Dodgers in the first round (24th overall pick) of the 2015 First-Year Player Draft from Vanderbilt University and was signed by scout Marty Lamb

					(	Car	eer P	itcl	ning F	Reco	rd								
Year	Team	W-L	ERA		GS	CG	SHO												
2016	Great Lakes	0-0	0.00	2	1	0	0	0	3.0	0	0	0	0	1	3	3	0	0	.000
	AZL Dodgers	1-0	0.00	1	0	0	0	0	2.0	0	0	0	0	0	0	3	0	0	.000
2017	LOS ANGELES	1-0	7.71	8	0	0	0	0	9.1	11	8	8	2	0	8	12	1	0	.306
	Oklahoma City	1-1	4.63	12	3	0	0	1	23.1	19	12	12	1	0	11	34	3	1	.216
	Tulsa	2-2	3.49	11	11	0	0	0	49.0	40	19	19	5	0	15	64	1	0	.225
	Rancho Cucamor	nga 0-0	1.10	5	5	0	0	0	16.1	8	3	2	0	1	5	27	0	0	.143
2018	LOS ANGELES	8-5	2.62	24	23	0	0	0	137.1	95	43	40	12	6	37	151	4	0	.193
	Oklahoma City	1-0	2.08	3	3	0	0	0	13.0	10	4	3	0	1	4	16	1	0	.204
	Rancho Cucamor	nga 0-0	3.00	1	1	0	0	0	3.0	2	1	1	0	0	1	5	0	0	.182
2019	LOS ANGELES	14-4	3.26	30	30	2	0	0	182.1	153	77	66	20	7	37	215	4	0	.223
2020	LOS ANGELES	1-0	3.44	8	8	0	0	0	36.2	24	18	14	7	1	11	42	4	0	.178
Major	League- 4 years	24-9	3.15	70	61	2	0	0	365.2	283	146	128	41	14	93	420	13	0	.210
Dodge	er Totals- 4 years	24-9	3.15	70	61	2	0	0	365.2	283	146	128	41	14	93	420	13	0	.210
Minor	League- 3 years	5-3	3.04	35	24	0	0	1	109.2	79	39	37	6	3	39	152	5	1	.199

				Car	eer	Post	seas	on P	itchi	ng R	eco	rd						
Year	Team	W-L	ERA		GS	CG	SHO											
2018	NLDS: LAD vs. ATL	0-0	9.00	1	1	0	0	0	5.0	2	5	5	1	0	3	7	0	0
	NLCS: LAD vs. MIL	0-1	3.86	2	2	0	0	0	11.2	12	5	5	2	0	1	15	1	0
	WS: LAD vs. BOS	0-0	0.00	1	1	0	0	0	7.0	2	0	0	0	0	0	7	0	0
2019	NLDS: LAD vs. WAS	1-0	0.71	2	2	0	0	0	12.2	5	1	1	0	1	6	15	0	0
2020	NLWC: LAD vs. MIL	0-0	4.50	1	1	0	0	0	4.0	3	2	2	1	0	2	8	0	0
	NLDS: LAD vs. SD	0-0	2.25	1	1	0	0	0	4.0	2	1	1	0	0	4	8	0	0
	NLCS: LAD vs. ATL	1-0	0.82	2	2	0	0	0	11.0	10	1	1	1	0	5	13	1	0
	WS: LAD vs. TB	1-0	1.50	1	1	0	0	0	6.0	3	1	1	0	0	1	10	0	0
Posts	eason Totals	3-1	2.35	11	11	0	0	0	61.1	39	16	16	5	1	22	83	2	0
WC To	itals	0-0	4.50	1	1	0	0	0	4.0	3	2	2	1	0	2	8	0	0
LDS To	otals	1-0	2.91	4	4	0	0	0	21.2	9	7	7	1	1	13	30	0	0
LCS To	otals	1-1	2.38	4	4	0	0	0	22.2	22	6	6	1	0	6	28	2	0
WS To	itals	1-0	0.69	2	2	0	0	0	13.0	5	1	1	0	0	1	17	0	0

#### **Career Single-Game Bests**

Low-Hit Complete Game: Most Innings Pitched Starter: Most Innings Pitched Reliever: Most Earned Runs Allowed:

3, June 21, 2019 vs. COL 9.0 (2x), last: August 3, 2019 vs. SD 2.0 (2x), last: Sept. 29, 2017 at COL

7, June 27, 2019 at COL

Most Strikeouts:

Most Walks: Longest Winning Streak: Longest Losing Streak:

16, June 21, 2019 vs. COL 4, (2x), last, August 9, 2020 vs. SF 6 games, Sept 14, 2018 - May 11, 2019 3 games, June 28- July 31, 2018

		(	Career Field	ling Record			
Position	PCT	G	PO	А			
Pitcher	.981	70	16	37	1	54	2

· June 8, 2015: Drafted by the Los Angeles Dodgers in the 1st round (24th pick) of the 2015 amateur draft. Player signed July 17, 2015.

- · June 12 July 13, 2018 (right rib microfracture)
- · August 23 Sept. 2, 2020 (right hand blister) · Sept. 9 Sept. 24, 2020 (right hand blister)



# CARRILLO

**RHP**| 93

#### @ gcb998

Bats: Right Throws: Right
Height: 5-10 Weight: 184
Opening Day Age: 22

Born: September 13, 1998 in Guadalajara, Jalisco,

Mexico

Resides: Guadalajara, MX

Acquired: Signed a non-drafted free-agent on July 5, 2016

ML Service: 0.000

## Career Highlights

Twenty-two year old right-handed pitcher enters his fifth season with the Dodgers after spending the 2020 season at the Dodgers alternate site

\* Was added to the 40-man roster on November 20, 2020

\* In 2019, he had a career year, posting career-highs in games (23), starts (21), innings (86.0) and strikeouts (86) in his first season with Single-A Rancho Cucamonga

\* Played in the 2019 Arizona Fall League for the Glendale Desert Dogs...posting a 2.22 ERA (6 ER/24.1 IP) with 25 strikeouts against 13 walks across seven games (five starts)

\* Owns a career 14-12 record with a 3.57 ERA (77 ER/194.1 IP) across 50 games (41 starts)

## Year-By-Year

### 2020

Spent the season at the alternate site on the USC campus...was added to the 40-man for the first time in his career on Nov. 20...ranked as the No.16 prospect in the Dodgers organization by MLB.com

#### 2019

- \* Made 21 starts and tallied a 5-9 record with a 5.44 ERA (52 ER/86.0 IP) and 86 strikeouts in his first season with Single-A Rancho Cucamonga
- \* Paced Rancho arms in starts (21), alongside Michael Grove, and ranked among the top of the staff in wins (5th, 5), games (9th), innings (3rd) and strikeouts (5th)
- \* Played for the Glendale Desert Dogs of the Arizona Fall League...paced the squad with 24.1 innings of work and ranked second on the staff with 25 strikeouts...also sat among Desert Dog arms in ERA (6th, 2.22) and WHIP (7th, 1.192) across seven games and five starts (2nd)

Registered career highs in games (23), starts (21), innings (86.0) and strikeouts (86)...fanned a career high 11 batters in a 6-3 victory after matching a career-high seven frames of work with two earned runs on four hits with a pair of walks on Aug. 24 at Inland Empire...wrapped the season recording a win in three consecutive games...allowed three earned runs over a combined 16.2 innings with 25 strikeouts against four walks during the span

### <u> 2018</u>

- \* Split the season between AZL Dodgers (4 G) and Single-A Great Lakes (9 G) and posted a combined 4-1 record with a 1.50 ERA (10 ER/ 60.0 IP) and 50 strikeouts against 17 walks over 13 games (10 starts)
- \* Began his first season stateside with AZL Dodgers, where he tallied a 2-0 record over four games (1 start)... allowed just one earned run over 11.0 innings of work (0.82 ERA) with 13 strikeouts
- \* Ascended to Single-A Great Lakes for the balance of the season, where he ranked among the top of the staff in ERA (9th, 1.65), starts (5th, 9), innings pitched (8th, 49.0), strikeouts (9th, 37) and WHIP (7th, 1.020)

Over his last four starts of the season, allowed just two earned runs over 24.0 frames, including a pair of scoreless outings on Aug. 12 and Aug. 25, where he tossed a season-high, seven-scoreless frames with as many strikeouts... did not allow an earned run in each of his four outings he went six or more frames...held right-handed hitters to a .209 average over 25.1 innings for a 1.07 ERA (3 ER) with Great Lakes

#### <u> 2017</u>

\* Began his professional career in the Dominican Summer League...turned in a 2.79 ERA (15 ER/ 48.1 IP) and fanned 32 across 14 games and 10 starts

\* Ranked second on the staff in wins (5) and third in starts, while placing fifth in innings pitched, seventh in strikeouts and 10th in WHIP (1.200)

Started off the season posting 8.2 innings of scoreless relief...made his first start on June 28, where he went 4.0 innings of one-hit ball with a trio of strikeouts and one walk...did not allow an earned run over his last three starts (13.0 innings) to conclude his first professional season

### **Personal**

Gerardo Carrillo...born Sept. 13, 1998 in Guadalajara, Mexico...signed a Minor League free agent contract on July 5, 2016

						Car	eer F	Pitch	ning R	eco	rd								
							••••		9										
Year	Team	W-L	ERA		GS	CG	SHO												
2017	DSL Dodgers	5-2	2.79	14	10	0	0	0	48.1	44	18	15	1	8	14	32	3	1	.237
2018	Great Lakes	2-1	1.65	9	9	0	0	0	49.0	35	10	9	3	4	15	37	4	1	.200
	AZL Dodgers	2-0	0.82	4	1	0	0	1	11.0	6	1	1	0	1	2	13	0	0	.154
2019	Rancho Cucamonga	5-9	5.44	23	21	0	0	0	86.0	87	59	52	3	17	51	86	17	0	.263
Minor	League- 3 years	14-12	3.57	50	41	0	0	1	194.1	172	88	77	7	30	82	168	24	2	.235

#### **Career Transactions**

**Injured List** 

· July 5, 2016: Signed as a non-drafted international free agent

· No Injuries at the Major League Level





## Garrett

## **CLEAVINGER**

LHP| 61

#### @cleavinger14

Bats: Right Throws: Left
Height: 6-1 Weight: 220
Opening Day Age: 26

Born: April 23, 1994 in Lawrence, KS

Resides: Lawrence, KS

Acquired: Three-Team Trade with Philadelphia and Tampa Bay

ML Service: 0.014

MLB Debut: September 17, 2020

## Career Highlights

\* Left-handed reliever enters his first season with the Dodger organization after being acquired from the Phillies as part of a three-team trade

\* After being drafted by the Orioles out of the University of Oregon in 2015, has been traded twice, from Baltimore to Philadelphia in 2017 and then to the Dodgers on Dec. 29, 2020 as part of a three-team, four player trade with the Phillies and Rays

\* Saw his first big league action and appeared in one game during three stints with Philadelphia in 2020, making his MLB debut on Sept. 17 vs. the Mets…allowed one run on two hits in 0.2 innings and closed the outing by striking out Andrés Giménez for his first big league strikeout

\* Has combined to post a 19-12 record with nine saves and a 4.08 ERA in 140 relief appearances over five minor league seasons...in the minors, has limited opponents to a .217 batting average with 294 strikeouts in 220.1 innings

- \* Selected as a 2016 South Atlantic League All-Star with Baltimore's Single-A Delmarva
- \* Selected by Baltimore in the third round of the 2015 First-Year Player Draft and signed by Orioles scout Brandon Verley

## **Year-By-Year**

#### 2020

- \* Saw his first big league action and appeared in one game during three stints with Philadelphia...spent the majority of the season at the Phillies' alternate site
- \* Made his Major League debut on Sept. 17 vs. the Mets, allowing one run on two hits in 0.2 innings…closed the outing by striking out Andrés Giménez for his first big league strikeout

Acquired by Los Angeles on Dec. 29 as part of a three-team trade, where the Rays received minor league infielder Dillon Paulson (from the Dodgers) and a player to be named later or cash considerations and the Phillies acquired left-handed pitcher José Alvarado (from the Rays).

#### 2019

\* Spent entire season with Double-A Reading, going 3-2 with a 3.66 ERA and a .172 opponents' batting average in 34 relief appearances

Began season on the IL recovering from right ACL surgery, was reinstated on April 25...no pitcher in the minor leagues had more strikeouts (83) in as few innings (51.2), averaging 14.46 SO/9.0 IP...added to Philadelphia's 40-man roster on Nov. 20, 2019

### 2018

\* Combined to post a 1-1 record with a 7.43 ERA in 12 games with Single-A Clearwater and Double-A Reading Began season with Reading before he was transferred to Clearwater on May 30...placed on the IL from 6/14-end of season with a right ACL injury

- \* Appeared in 38 combined games for Double-A Bowie (Orioles) and Double-A Reading (Phillies) following a midseason trade, posting a 2-5 record with a 6.00 ERA
- \* On July 29, acquired by Philadelphia from Baltimore with OF Hyun Soo Kim and international signing bonus money in exchange for RHP Jeremy Hellickson and cash

- \* Following the season, pitched for Glendale in the Arizona Fall League 2016\_
- \* Made 37 combined relief appearances for Single-A Delmarva and Single-A Advanced Frederick, going 7-3 with a 3.07 ERA
- \* Struck out 102 hitters in 76.1 combined innings, limiting hitters to a, 221 batting average

Named a South Atlantic League midseason All-Star and posted a 5-0 record with four saves and a 1.38 ERA (6 ER/39.0 IP) with Delmarva...was dominant with Delmarva, limiting opponents to a .185 average with a 0.92 WHIP and 53 Ks in 39.0 innings to earn a June 23 promotion to Frederick

#### 2015

\* Made his professional debut with Single-A Aberdeen and went 6-1 with a 2.16 ERA in 19 appearances Opened his career with a 16.0-inning scoreless streak (12 appearances) from July 5-Aug. 13

#### **Personal**

Garrett J. Cleavinger... 2012 graduate of Lawrence High School (KS)... attended University of Oregon, where he was named a Louisville Slugger Freshman All-American in 2013... his uncle, Matt McWilliams, played in the Atlanta Braves farm system...selected by Baltimore in the third round of the 2015 First-Year Player Draft and signed by Orioles scout Brandon Verley.

					- (	Car	eer F	Pitch	ing F	Reco	rd								
Year	Team	W-L	ERA		GS	CG	SHO												
2015	Aberdeen	6-1	2.16	19	0	0	0	1	25.0	14	8	6	2	2	18	32	2	1	.165
2016	Delmarva	5-0	1.38	17	0	0	0	4	39.0	25	8	6	3	1	11	53	3	0	.185
	Frederick	2-3	4.82	20	0	0	0	0	37.1	35	21	20	2	3	23	49	5	0	.255
2017	Bowie	2-4	6.28	27	0	0	0	3	38.2	38	29	27	4	4	23	42	3	0	.245
	Reading	0-1	5.28	11	0	0	0	1	15.1	19	13	9	1	1	9	17	3	0	.317
2018	Reading	0-1	5.40	7	0	0	0	0	8.1	8	8	5	0	3	10	14	2	1	.229
2019	Reading	3-2	3.66	34	0	0	0	0	51.2	32	25	21	2	5	34	83	5	1	.172
2020	PHILADELPHIA	0-0	13.50	1	0	0	0	0	0.2	2	1	1	1	0	0	1	0	0	.500
Major	League - 1 year	0-0	13.50	1	0	0	0	0	0.2	2	1	1	1	0	0	1	0	0	.500
Minor	League- 5 years	19-12	4.08	140	0	0	0	9	220.1	176	119	100	14	21	130	294	23	3	.217

### Career Single-Game Bests

Low-Hit Complete Game: --Most Innings Pitched Starter: ---

Most Innings Pitched Reliever: 0.2, Sept. 17, 2020 vs. NYM
Most Earned Runs Allowed: 1, Sept. 17, 2020 vs. NYM

Most Strikeouts: Most Walks: 1, Sept. 17, 2020 vs. NYM

Longest Winning Streak: ---Longest Losing Streak: ---

		C	areer Field	ling Record			
Position	PCT		P0				
Pitcher	.000	1	0	0	0	0	0

## Career Transactions

- · June 9, 2015: Drafted by the Baltimore Orioles in the 3rd round of the 2015 amateur draft. Player signed June 20, 2015.
- · July 28, 2017: Traded by the Baltimore Orioles with Hyun Soo Kim and international bonus slot money to the Philadelphia Phillies for Jeremy Hellickson.
- December 29, 2020: Traded as part of a 3-team trade by the Philadelphia Phillies to the Los Angeles Dodgers. The Los Angeles Dodgers sent Dillon Paulson (minors) and player to be named later to the Tampa Bay Rays. The Tampa Bay Rays sent Jose Alvarado to the Philadelphia Phillies.

#### **Injured List**

· No Injuries at the Major League Level



## Caleb

## **FERGUSON**

LHP| 64

#### @im\_ferg

Bats: Right Throws: Left Weight: 226

Opening Day Age: 24

Born: July 2, 1996 in Columbus, OH

Resides: Columbus, OH

Acquired: Drafted in the 38th round of the 2014 First Year Player Draft

from West Jefferson HS (OH)

ML Service: 2.093 MLB Debut: June 6, 2018

## Career Highlights

- \* The 24-year-old left-hander enters his fourth season with Los Angeles and seventh professional season following Tommy John surgery in September 2020
- \* Compiled a 10-5 record with two saves and a 3.93 ERA in 96 games over three big league seasons (2018-20)
- Has struck out 140 batters in 112.1 Major League innings, averaging 11.2 strikeouts per 9.0 innings +
- \* Has limited opposing hitters to a .230 batting average during the course of his career, including a .217 mark against lefties
- \* Made his MLB debut on June 6, 2018 at Pittsburgh, allowing four runs on four hits in 1.2 innings while not factoring into the decision
- \* Earned his first career win with 4.0 scoreless innings of relief on June 23, 2018 at New York-NL and collected his first career save on July 2, 2018 against Pittsburgh, allowing three hits in 3.0 scoreless innings of relief
- \* In five minor league seasons, has gone 15-11 with two saves and has posted a 2.73 ERA (81 ER/266.2 IP) in 77 games (51 starts)...has held hitters to a .234 average, while striking out 300 batters against 104 walks (10.1 strikeouts per nine innings)
- \* Named a 2017 MiLB.com Organizational All-Star, a Baseball America High Class-A All-Star and a Post- and Mid-Season All-Star with Single-A Rancho Cucamonga...was also named Pioneer League Pitcher of the Week in the period ending July 17, 2016 with Rookie-advanced Ogden Raptors
- \* Selected in the 38th round by the Los Angeles Dodgers in the 2014 First-Year Player Draft out of West Jefferson High School (OH)

## **Year-By-Year**

#### 2020

- \* Emerged as a dominant late-inning reliever, going 2-1 with a 2.89 ERA, a .222 opponents' batting average and a 1.02 WHIP in 21 appearances prior to season-ending surgery
- \* Struck out 27 against just three walks in 18.2 innings
- \* Opened the season in dominant fashion, tossing scoreless relief in 13 of his first 14 appearances through Aug. 27 and allowing just one run in 13.2 innings in that span (0.66 ERA)...held opponents to a .130 average (6-for-46) with a 0.59 WHIP
- \* Placed on the IL on Sept. 16 and underwent Tommy John surgery on his left elbow on Sept. 22 performed by Dr. Neal ElAttrache

- \* Made his first Opening Day roster as a member of the Dodger bullpen
- \* Went 1-2 with a 4.84 ERA (24 ER/44.2 IP) in 46 games (two starts) over four stints with the Dodgers... was 0-1 with a 4.15 ERA (2 ER/4.1 IP) in two starts and posted a 1-1 record with a 4.91 ERA (22 ER/40.1 IP) in 44 relief appearances
- \* Earned his only win of the season on Sept. 3 against Colorado after firing a scoreless inning of relief Tossed more than 1.0 inning in seven of his relief appearances and 2.0 innings in three of those seven games...went 1-1 with a 2.21 ERA (5 ER/20.1 IP) in 21 games (two starts) at Dodger Stadium and 0-1

with a 7.03 ERA (19 ER/24.1 IP) in 25 games away from home...had success in the second half of the season, limiting opponents to a .164 average while posting a 4.15 ERA and striking out 26 batters in 21.2 innings...held left handers to a .194 batting average, compared to a .263 average against righties ...recorded a career-long 7.2 scoreless inning streak as a reliever from March 29-April 18...in 13 games (one start) with Oklahoma City, posted a 1.76 ERA (3 ER/15.1 IP), striking out 27 batters against only five walks...was placed on the 10-Day IL from April 28-May 16 with a strained oblique

#### 2018

- \*In his first big league season, he went 7-2 with two saves and posted a 3.49 ERA in 29 games (three starts), while limiting the opposition to a .230 average
- \* Transitioned into a bullpen role after three starts and had success as a relief pitcher, putting up a 7-1 record with a 2.35 ERA (10 ER/38.1 IP) and two saves, striking out 47 batters against only six walks

Limited opposing hitters to a .230 batting average, including a .217 mark against lefties (15-for-69)...opponents went just 6-for-33 (182) with runners in scoring position...in six postseason relief appearances in the NLDS and NLCS, he tossed 3.0 scoreless innings while striking out three batters and allowing only one walk...in 10 combined starts with Triple-A Oklahoma City and Double-A Tulsa, went 3-0 with a 1.53 ERA (8 ER/47.0 IP) and held the opposition to a .213 average...struck out 52 batters against just 17 walks over 47.0 innings, while posting a 1.15 WHIP...started the season with the Tulsa Drillers, going 3-0 with a 1.38 ERA (6 ER/39.0 IP) and limiting hitters to a .217 average, while striking out 40 against 10 walks in eight starts...promoted to Oklahoma City on May 26 and made his Triple-A debut that day, allowing just three hits over 5.0 innings and striking out 10 batters against three walks against Nashville...in two starts with the OKC Dodgers, he posted a 2.25 ERA (2 ER/8.0 IP) with 12 strikeouts against seven walks.

#### 2017

- \* Spent the entire season with Advanced-A Rancho Cucamonga, posting a 9-4 record with a 2.87 ERA (39 ER/122.1 IP) and held batters to a .246 average
- \* Struck out 140 batters against 55 walks in 122.1 innings...struck out a career-high 11 batters on August 1 against Modesto against just a pair of walks
- \* Named a MiLB.com Organizational All-Star, a Baseball America High Class-A All-Star and a Post and Mid-Season All-Star in 2017 with the Quakes

#### 2016

- \* In 14 combined games (12 starts) with Rookie-level AZL Dodgers, Rookie-advanced Ogden and Single-A Great Lakes Loons, he went 3-4 with a 2.31 ERA (17 ER/66.1 IP) and held hitters to a .227 average...struck out 63 combined batters against just five walks in 66.1 innings and posted a 0.93 WHIP
- \* Started the season with the AZL Dodgers, going 1-0 with a 1.50 ERA (1 ER/6.0 IP) and struck out 11 without issuing a walk...promoted to Ogden on July 5 and made two starts going 1-0 with a 0.90 ERA (1 ER/10 IP)
- \* Named Pioneer League Pitcher of the Week in the period ending July 17 with Rookie-advanced Ogden Raptors

Promoted to Great Lakes on July 16 and spent the rest of the season with the Loons, going 1-4 with a 2.68 ERA (15 ER/50.1 IP) in 10 starts...totaled 41 strikeouts against three walks over 50.1 innings

#### 2015

In his first full professional season, he appeared in 14 games (four starts) with Rookie-level AZL Dodgers, going 0-3 with a 8.59 ERA (14 ER/14.2 IP) and struck out 16 batters…it was his first season since recovering from Tommy John surgery

#### 2014

Spent entire season rehabbing from surgery while on the disabled list of the AZL Dodgers...underwent Tommy John surgery in May as a high school senior prior to being picked in the 38th round by the Dodgers in the First-Year Player Draft

## **Personal**

Caleb Paul Ferguson... graduated from West Jefferson High School (OH)... as a senior in 2014, he underwent Tommy John Surgery...selected by the Dodgers in the 38th round of the 2014 First-Year Draft ... he signed with the Dodgers, forgoing his commitment to play college baseball at West Virginia University

					- 1	Car	eer F	itcl	hing F	Reco	rd								
Year	Team	W-L				CG	SHO												
2015	AZL Dodgers	0-3	8.59	14	4	0	0	1	14.2	17	19	14	0	1	21	16	8	1	.298
2016	Ogden	1-0	0.90	2	2	0	0	0	10.0	4	3	1	0	1	2	11	0	0	.114
	Great Lakes	1-4	2.68	10	10	0	0	0	50.1	49	17	15	3	2	3	41	1	0	.255
	AZL Dodgers	1-0	1.50	2	0	0	0	0	6.0	4	3	1	0	0	0	11	0	0	.167
2017	Rancho Cucamon	ga 9-4	2.87	25	24	0	0	0	122.1	113	48	39	6	6	55	140	3	1	.246
2018	LOS ANGELES	7-2	3.49	29	3	0	0	2	49.0	43	21	19	8	3	12	59	1	0	.230
	Oklahoma City	0-0	2.25	2	2	0	0	0	8.0	6	3	2	0	0	7	12	0	0	.194
	Tulsa	3-0	1.38	8	8	0	0	0	39.0	31	11	6	2	0	10	40	1	0	.217
2019	LOS ANGELES	1-2	4.84	46	2	0	0	0	44.2	39	26	24	7	6	27	54	1	1	.234
	Oklahoma City	0-0	1.76	13	1	0	0	1	16.1	9	3	3	1	0	6	29	1	0	.164
2020	LOS ANGELES	2-1	2.89	21	1	0	0	0	18.2	16	7	6	4	0	3	27	0	0	.222
Major	League- 3 years	10-5	3.93	96	6	0	0	2	112.1	98	54	49	19	9	42	140	2	1	.230
Dodge	er Totals- 3 years	10-5	3.93	96	6	0	0	2	112.1	98	54	49	19	9	42	140	2	1	.230
Minor	League- 5 years	15-11	.273	77	51	0	0	2	266.2	233	107	81	12	10	104	300	14	2	.234

				Car	eer	Post	tseas	on P	itchi	ng R		rd						
Year	Team	W-L	ERA			CG	SHO											
2018	NLDS: LAD vs. ATL	0-0	0.00	2	0	0	0	0	1.2	0	0	0	0	0	0	2	0	0
	NLCS: LAD vs. MIL	0-0	0.00	4	0	0	0	0	1.1	0	0	0	0	0	1	1	0	0
Posts	eason Totals	0-0	0.00	6	0	0	0	0	3.0	0	0	0	0	0	1	3	0	0
LDS T	otals	0-0	0.00	2	0	0	0	0	1.2	0	0	0	0	0	0	2	0	0
LCS To	otals	0-0	0.00	4	0	0	0	0	1.1	0	0	0	0	0	1	1	0	0

## Career Single-Game Bests

Low-Hit Complete Game:

Most Innings Pitched Starter: Most Innings Pitched Reliever: Most Earned Runs Allowed:

5.0, June 17, 2018 vs. SF 4.0, June 23, 2018 at NYM

4, June 6, 2018 at PIT

Most Strikeouts:

Most Walks: Longest Losing Streak:

6 (2x), last: June 23, 2018 at NYM 3, June 6, 2018 at PIT Longest Winning Streak: 4, August 25-Sept. 19, 2018 1 (5x), last: September 6, 2020 -

		(	areer Field	ling Record			
Position	PCT		P0				
Pitcher	.944	96	2	15	1	18	1

· July 3, 2014: Drafted by the Los Angeles Dodgers in the 38th round of the 2014 amateur draft.

- · September 16 October 28, 2020 (UCL injury)
- · April 28 May 16, 2019 (shoulder soreness)



## Tony

## GONSOLIN

**RHP**| 26

#### @goooose15

Bats: Right Throws: Right
Height: 6-3 Weight: 205
Opening Day Age: 26

Born: May 14, 1994 in Vacaville, CA

Resides: Scottsdale, AZ

**Acquired:** Drafted in the 9th round of the First Year Player Draft from St.

Mary's College (CA)

ML Service: 0.152

MLB Debut: June 26, 2019

## Career Highlights

\* 26-year old right-hander enters his third season with Los Angeles and fifth professional season with a 6-4 record, one save and a 2.60 ERA in 20 games (14 starts)

\* Has a .186/.243/.304/.547 career slashline with a 0.92 WHIP, while striking out 83 and 22 walks in 86.2 big league innings

\* Finished fourth in the 2020 Rookie of the Year voting, named Baseball America's MLB Rookie of the Year and selected to the publication's All-Rookie team after going 2-2 with a 2.31 ERA in nine games (eight starts)

\* Made his Major League debut on June 26, 2019 at Arizona and took the loss (8-2) after allowing six runs (four earned) on six hits in a 4.0-inning start

\* Earned his first big league victory on Aug. 5, 2019 vs. St. Louis, allowing just two hits and striking out seven in 6.0 scoreless innings in the Dodgers' 8-0 win

\* Has a career minor league record of 20-14 with a 3.33 ERA (100 ER/ 270.1 IP) in 100 games (39 starts) across four different levels...has fanned 315 batters against 89 walks in 270.1 career Minor League innings... has limited hitters to a .236 batting average while recording a 1.23 WHIP

\* Was named Dodgers Branch Rickey Minor League Pitcher of the Year in 2018...named a MiLB.com Organizational All-Star in 2018, as well as a California League Mid-Season All-Star

\* Selected by the Dodgers in the 9th round of the 2016 First-Year Player Draft out of Saint Mary's University (CA).

## **Year-By-Year**

#### 2020

- \* Finished fourth in Rookie of the Year voting, named Baseball America's MLB Rookie of the Year and selected to the publication's All-Rookie team after going 2-2 with a 2.31 ERA in nine games (eight starts) over three stints with the Dodgers
- \* Among NL pitchers with 40.0 or more innings, ranked seventh in ERA, fifth in opponents' batting average (.193), second in WHIP (0.84) and sixth in opponents' OPS (.518)...led MLB rookies in ERA and WHIP
- \* Allowed just two homers in 46.2 innings, ranking fourth in homers allowed per 9.0 innings (0.39)
- \* Posted the first double-digit strikeout game of his career on Sept. 20 at Colorado, fanning 10 Rockies hitters in 5.0 frames but taking the loss in the Dodgers' 6-3 defeat
- \* Appeared in four Postseason games (three starts) during the Dodgers' run to a World Championship, going 0-2 with an 8.68 ERA (9 ER/9.1 IP)...started the club's World Series clinching Game 6, allowing one run on three hits in a 1.2-inning no-decision

### <u> 2019</u>

- \* Finished his first big league season with a 4-2 record and a 2.93 ERA (13 ER/40.0 IP) with a save in 11 games (six starts) across four stints with Los Angeles
- \* In six starts, including his Major League debut, he went 2-2 with a 2.89 ERA (9 ER/28.0 IP), striking out 24 batters against 10 walks while posting a 1.07 WHIP

Made five relief appearances, putting up a 2-0 record with a save and a 3.00 ERA (4 ER/12.0 IP), limiting opponents to a .143 average while registering a 0.92 WHIP... four of his five relief appearances were of

2.0 innings or more, including a 4.0 inning save at Colorado on July 30...allowed only four earned runs in 20.0 innings during the month of August, posting a 1.80 ERA while striking out 16 batters...started the season with Oklahoma City, where he went 2-4 with a 4.35 ERA (20 ER/41.1 IP) in 13 starts, punching out 50 against 21 walks

#### 2018

- \* Split the season between Advanced -A Rancho Cucamonga and Double-A Tulsa, going 10-2 with a 2.60 ERA (37 ER/128 IP) in 26 starts...he struck out 155 batters against 42 walks, while holding opponents to a .219 batting average
- \* Set career-highs in wins, ERA, starts, innings pitched, strikeouts, batting average against and WHIP (1.14)

Started the season with Rancho Cucamonga, going 4-2 with 2.69 ERA (25 ER/ 83.2IP) before being promoted to Double-A Tulsa on July 14...finished the season with Tulsa, earning a 6-0 record with a 2.44 ERA in nine starts for the Drillers...won his first four starts with the Drillers and held his opponents to a .203 batting average with 1.08 WHIP...was named MiLB.com Organizational All-Star and California League Mid-Season All-Star

#### 2017

Spent most of the season with Advanced-A Rancho Cucamonga, where he went 7-5 with a 3.92 ERA (27 ER/62.0 IP), striking out 73 batters against 18 walks while posting a 1.27 WHIP...appeared in three games for Single-A Great Lakes, posting a 0-1 record and a 3.38 ERA (3 ER/8.0 IP) with 12 strikeouts

In his first professional season, he went 1-2 with a 3.77 ERA (13 ER/31.0 IP) in 19 games between Single-A Great Lakes and Rookie-level Ogden

#### Personal

Anthony D. Gonsolin...attended St. Mary's University, where he earned All-WCC First Team honors in 2016 as an outfielder/pitcher...he hit .307 with seven homers and 26 RBI while going 3-3 with a 3.86 ERA in 18 games on the mound...Prior to St. Mary's, he starred for Vacaville High School...He was named to the All-Monticello Empire League team and was named an Optimist Sacramento Area All-Star and garnered MVP honors for the South squad in the all-star game...originally selected by the Dodgers in the 9th round of the 2016 First-Year Player Draft out of Saint Mary's University.

					-	Car	eer P	itch	ning F	Reco	rd								
Year	Team	W-L	ERA	G	GS	CG	SHO	SV	ΙP	Н	R	ER	HR						
2016	Ogden	1-0	2.60	10	0	0	0	2	17.1	12	5	5	1	0	5	15	0	0	.200
	Great Lakes	0-2	5.27	9	0	0	0	2	13.2	17	9	8	0	1	3	10	1	0	.309
2017	Great Lakes	0-1	3.38	3	0	0	0	1	8.0	8	3	3	2	0	0	12	0	0	.242
	Rancho Cucamon	ga 7-5	3.92	39	0	0	0	5	62.0	61	29	27	5	0	18	73	5	0	.254
2018	Tulsa	6-0	2.44	9	9	0	0	0	44.1	32	14	12	3	1	16	49	4	0	.203
	Rancho Cucamon	ga 4-2	2.69	17	17	0	0	0	83.2	72	31	25	5	0	26	106	10	0	.227
2019	LOS ANGELES	4-4	2.93	11	6	0	0	1	40.0	26	15	13	4	1	15	37	2	0	.178
	Oklahoma City	2-4	4.35	13	13	0	0	0	41.1	41	25	20	4	3	21	50	3	0	.248
2020	LOS ANGELES	2-2	2.31	9	8	0	0	0	46.2	32	13	12	2	1	7	46	3	0	.193
Major	League - 2 years	6-4	2.60	20	14	0	0	1	86.2	58	28	25	6	2	22	83	5	0	.186
Dodge	ers Totals - 2 years	6-4	2.60	20	14	0	0	1	86.2	58	28	25	6	2	22	83	5	0	.186
Minor	League-4 years	20-14	3.33	100	39	0	0	10	270.1	243	116	100	20	5	89	315	23	0	.236

				Car	eer	Post	tseas	on P	itchi	ng R	eco	rd						
Year	Team	W-L	ERA	G	GS	CG	SHO											
2020	NLCS: LAD vs. ATL	0-1	9.95	2	1	0	0	0	6.1	5	7	7	2	0	6	8	0	0
	WS: LAD vs. TB	0-1	6.00	2	2	0	0	0	3.0	4	2	2	2	0	3	5	0	0
Posts	eason Totals	0-2	8.68	4	3	0	0	0	9.1	9	9	9	4	0	9	13	0	0
LCS To	otals	0-1	9.95	2	1	0	0	0	6.1	5	7	7	2	0	6	8	0	0
WS To	itals	0-1	6.00	2	2	0	0	0	3.0	4	2	2	2	0	3	5	0	0

#### Career Single-Game Best

Low-Hit Complete Game: Most Innings Pitched Starter: Most Innings Pitched Reliever:

Most Earned Runs Allowed:

7.0, September 15, 2020 at SD 5.0, September 10, 2020 at COL 4, (2x), last, September 26, 2020 vs. LAA

Most Walks: Longest Winning Streak: Longest Losing Streak:

Most Strikeouts:

10. September 20, 2020 at COL 4, Sept 7, 2019 vs. SF

2 games, August 5, 2019-August 30, 2019 1 game, September 20, 2020

		(	Career Field	ing Record			
Position	PCT	G	PO				
Pitcher	.933	20	6	8	1	15	0
	Career Trans	actions			Injure	ed List	

<sup>·</sup> June 10, 2016: Drafted by the Los Angeles Dodgers in the 9th round of the 2016 amateur draft. Player signed June 15, 2016.

<sup>·</sup> No injuries at the Major League level



## Victor

## GONZÁLEZ

LHP | 81

#### @aarongonzalez681

Bats: Left Throws: Left
Height: 6-0 Weight: 180
Opening Day Age: 25

Born: November 16, 1995 in Tuxpan, Nayarit, Mexico

Resides: Nayarit, Mexico

Acquired: Signed as a minor league free agent on July 2, 2012

**ML Service:** 0.128 **ML Debut:** July 31, 2020

## Career Highlights

\* Left-hander saw his first big league action in 2020 and proved to be a key cog in the World Champion Dodger bullpen

\* Enters his eighth professional season after being added to the Dodgers' 40-man roster on October 31, 2019

\* Went 3-0 with a 1.33 ERA in 15 games (one start) with the Dodgers in 2020 and has a 17-27 career minor league record with two saves and a 4.34 ERA (182 ER/377.0 IP) in 112 games (76 starts)

\* Made his MLB debut on July 31, 2020 at Arizona, allowing one run on three hits in a 1.0-inning relief appearance... picked up his first win on Aug. 23, 2020 with 2.0 scoreless innings of relief in an 11-3 victory over Colorado

\* Has struck out 364 batters against 138 walks in 377.0 minor league innings, averaging 8.69 strikeouts per 9.0 innings while posting a 2.64 strikeout-to-walk ratio

\* Signed by the Dodgers as a minor league free agent on July 2, 2012 out of Veracruz, Mexico

### Year-By-Year

#### 2020

- \* Saw his first big league action, going 3-0 with a 1.33 ERA, a 0.74 WHIP and a .176 opponents' batting average in 15 games (one start) over two stints with Los Angeles...struck out 23 against two walks in 20.1 innings
- \* Ranked among the NL's best relievers in ERA (4th), WHIP (4th) and opponents' slugging percentage (.203, 7th)
- \* Limited left-handers to a .143 batting average (5-for-35)... allowed only two extra-base hits (both doubles) in 20.1 regular season innings and did not yield a home run in either the regular or Postseason (27.0 combined IP)

Made his MLB debut on July 31, 2020 at Arizona, allowing one run on three hits in a 1.0-inning relief appearance...picked up his first win on Aug. 23, 2020 with 2.0 scoreless innings of relief in an 11-3 victory over Colorado...allowed two runs in 6.2 innings (2.70 ERA) in eight Postseason appearances to help lead the Dodgers to a World Championship...used in leverage situations and inherited runners in six of his eight appearances, allowing just three of the nine runners to score

#### 2019

- \* In 38 games, he posted a combined 5-2 record with a 2.31 ERA (23 ER/89.2 IP) with 93 strikeouts against 32 walks across three different levels
- \* Started the season with Advanced-A Rancho Cucamonga, recording a 2-1 record with a 1.65 ERA (5 ER/27.1 IP) and 36 strikeouts

Was promoted to Double-A Tulsa on May 19, where he went 3-1 with a 2.23 ERA (12 ER/48.1 IP) in 15 games (eight starts)...finished the season with Triple-A Oklahoma City after being promoted on July 26, putting up a 3.86 ERA (6 ER/14.0 IP) and 13 strikeouts against four walks in 15 games with the OKC Dodgers

#### 2018

Split the 2018 season between Single-A Great Lakes and Rookie-level Ogden, going a combined 1-5 with a 7.49 ERA over 33.2 IP with 25 K's against nine walks in 10 combined appearances (eight starts)... saw his first game action on June 11 after missing the entire 2017 season due to injury and starting the 2018 season on the disabled list

#### 2017

Missed the entire season due to UCL Reconstruction (Tommy John) Surgery performed on March 5

### 2016

Posted a 3-6 record with a 3.61 ERA (38 ER/94.2 IP) in 22 games (19 starts) with Great Lakes, striking out 104 batters against 44 walks

#### 2015

Compiled a 1-7 record and a 5.43 ERA (40 ER/66.1 IP) in 19 games (14 starts) between Ogden (RK), Great Lakes (A) and AZL Dodgers

#### <u>2014</u>

Spent the entire season with Rookie-advanced Ogden, putting up a 4-5 record with a 6.09 ERA (37 ER/54.2 IP)

#### 2013

Began his professional career with the AZL Dodgers, appearing in 11 games (10 starts) while posting a 3.79 ERA (16 ER/38.0 IP) and striking out 45 batters

### Personal

Victor Aaron González... resides in Tuxpan, Nayarit, Mexico... uncles, Fernando González, Rodolfo González, Joel Navarro González and Vinicio González, played professional baseball in Mexico...signed as a non-drafted free agent by Los Angeles on July 2, 2012... signed by scout Mike Brito

					- 1	Car	eer F	itcl	hing F	Reco	rd								
Year	Team	W-L	ERA	G	GS	CG	SHO	SV											
2013	AZL Dodgers	3-2	3.79	11	10	0	0	0	38.0	31	24	16	1	2	12	45	3	0	.223
2014	Ogden	4-5	6.09	12	12	0	0	0	54.2	79	45	37	7	1	22	41	5	1	.343
2015	AZL Dodgers	0-0	0.00	1	1	0	0	0	2.0	1	0	0	0	0	1	6	0	0	.143
	Ogden	0-1	6.43	2	2	0	0	0	7.0	10	5	5	1	0	2	5	3	0	.333
	Great Lakes	1-6	5.49	16	11	0	0	0	57.1	75	41	35	4	4	16	45	6	3	.316
2016	Great Lakes	3-6	3.61	22	19	0	0	0	94.2	79	49	38	7	7	44	104	5	2	.224
						D	id Not F	lay - Ir	njury										
2018	Great Lakes	0-3	5.61	6	6	0	0	0	25.2	33	17	16	3	0	5	18	3	0	.314
	Ogden	1-2	13.50	4	2	0	0	0	8.0	18	14	12	1	0	4	7	1	0	.429
2019	Rancho Cucamo	nga 2-1	1.65	8	5	0	0	0	27.1	17	7	5	0	0	14	36	2	0	.173
	Tulsa	3-1	2.23	15	8	0	0	2	48.1	48	15	12	4	2	14	44	1	0	.259
	Oklahoma City	0-0	3.86	15	0	0	0	0	14.0	16	7	6	3	0	4	13	1	0	.286
2020	LOS ANGELES	3-0	1.33	15	1	0	0	0	20.1	13	3	3	0	3	2	23	2	0	.176
Major	League - 1 year	3-0	1.33	15	1	0	0	0	20.1	13	3	3	0	3	2	23	2	0	.176
Dodge	er Totals - 1 year	3-0	1.33	15	1	0	0	0	20.1	13	3	3	0	3	2	23	2	0	.176
Minor	League-7 years	17-27	4.34	112	76	0	0	2	377.0	407	224	182	31	16	138	364	30	6	.275

	Career Postseason Pitching Record																	
Year	Team	W-L	ERA	G	GS	CG	SHO	SV	IP	Н	R	ER	HR	HBP	ВВ	SO	WP	ВК
2020	NLDS: LAD vs. SD	0-0	0.00	1	0	0	0	0	1.0	0	0	0	0	0	0	0	0	0
	NLCS: LAD vs. ATL	0-0	4.50	3	0	0	0	0	2.0	2	1	1	0	0	2	2	0	0
	WS: LAD vs. TB	1-0	2.45	4	0	0	0	0	3.2	2	1	1	0	0	2	3	1	0
Posts	eason Totals	0-2	8.68	4	3	0	0	0	9.1	9	9	9	4	0	9	13	0	0
LDS T	otals	0-0	0.00	1	0	0	0	0	1.0	0	0	0	0	0	0	0	0	0
LCS To	otals	0-0	4.50	3	0	0	0	0	2.0	2	1	1	0	0	2	2	0	0
WS To	otals	1-0	2.45	4	0	0	0	0	3.2	2	1	1	0	0	2	3	1	0

#### Career Single-Game Bests

Low-Hit Complete Game: Most Innings Pitched Starter: Most Innings Pitched Reliever: Most Earned Runs Allowed:

1.0, September 27, 2020 vs. LAA 2.1, August 27, 2020 at SF

1, (3x), last, September 16, 2020 at SD

Most Strikeouts: Most Walks: Longest Winning Streak:

Longest Losing Streak:

3, (3x), last, September 25, 2020 vs. LAA 1, (2x), last, September 2, 2020 vs. ARI 3 games, August 23, 2020 -

----

Career Fielding Record														
Position	PCT		P0											
Pitcher	1.000	15	1	2	0	3	0							
	Career Trans	actions			Injure	dlist								

 $<sup>\</sup>cdot$  July 2, 2012: Signed by the Los Angeles Dodgers as an amateur free agent.

·No Injuries at the Major League Level



## Brusdar

## TEROL

**RHP**| 48

#### @Brusdar14Graterol

Bats: Right Throws: Right Height: 6-1 Weight: 265 Opening Day Age: 22

Born: August 26, 1998 in Calabozo, Venezuela

Resides: Calabozo, Venezuela

**Acquired:** Trade with Minnesota along with Luke Raley for Kenta Maeda

and Jair Camargo ML Service: 1.029

MLB Debut: September 1, 2019

## Career Highlights

\* Hard-throwing right-hander enters his second season with the Dodgers after establishing himself as a late-inning reliever during the club's run to a World Championship

\* Entering his third big league campaign and seventh professional season...acquired by Los Angeles from Minnesota on Feb. 10, 2020 in a four-player deal

\* Has a 2-3 record with a 3.55 ERA and a 1.00 WHIP in 33 career games (two starts) in two MLB seasons with the Twins (2019) and Dodgers (2020)

In 2020, tied with Kansas City's Josh Staumont with the Majors' fastest average sinker at 99.3 MPH 🕇 and threw the second fastest average four-seamer at 98.8 MPH (behind Dustin May, 99.1) among pitchers with a minimum of 250 pitches (Source: Baseball Savant)

\* Made his big league debut on September 1, 2019 at Detroit, tossing a scoreless inning of relief with a strikeout

In 51 minor league games, he has a 19-6 record with a 2.48 ERA (59 ER/214.0 IP) while posting a 1.07 h WHIP...has averaged 9.7 strikeouts per 9.0 innings, punching out 230 batters in 214.0 Minor League

\* Was selected as a Mid-Season All-Star in 2018 with Single-A Cedar Rapids and again in 2019 as a member of the Pensacola Blue Wahoos (AA)

Signed by the Minnesota Twins as an undrafted free agent on August 29, 2014 by scout Jose Leon

## **Year-By-Year**

#### 2020

- \* In his first season with Los Angeles, went 1-2 with a 3.09 ERA and 0.90 WHIP in 23 games (two starts)... tied for ninth among NL relievers in WHIP
- \* Held opponents to a .225/.273/.288 slash line, allowing just three extra-base hits (two doubles, one home run)...limited right-handers to a .164 batting average (9-for-55)
- \* Tied with Kansas City's Josh Staumont with the Majors' fastest average sinker at 99.3 MPH and threw the second fastest average four-seamer at 98.8 MPH (behind Dustin May, 99.1) among pitchers with a minimum of 250 pitches (Source: Baseball Savant)

Used twice as an opener, allowing one run in 2.0 innings in that role in starts vs. Houston (Sept. 13) and at San Diego (Sept. 16)...tossed scoreless relief in eight of his nine Postseason appearances, posting a 3.52 ERA (3 ER/7.2 IP) with one save, a 0.91 WHIP and a .207 opponents' batting average...did not allow a run in his three World Series appearances (2.0 IP) to help lead the Dodgers to the title

- \* Saw his first Major League action, posting a 1-1 record with a 4.66 ERA (5 ER/9.2 IP) in 10 relief appearances with the Twins
- \* Entered the season ranked third among Minnesota prospects according to Baseball America
- \* Had his contract selected on September 1 and made his big league debut the same day at Detroit... recorded first career strikeout, fanning Dawel Lugo, his first batter in the ninth inning... at 21.006-years-old, became 11th youngest Twins pitcher to ever make his debut, youngest since Rich

Garces at 19.123-years-old in 1990

- \* Earned first career win September 14 at Cleveland (Game 2), pitching 2.0 scoreless innings with no hits, no walks and three strikeouts in a Twins 9-5 victory
- \* Combined to go 7-0, 1.92 ERA (13 ER/61.0 IP) with 23 walks, 61 strikeouts, a .179 opponents' batting average and one save in 18 games (11 starts) between Triple-A Rochester, Double-A Pensacola and the GCL Twins on the season.
- \* Named Twins Minor League Pitcher of the Week May 5, posting a 0.52 ERA (1 ER/17.1 IP), with 21 strikeouts and a .121 opponent batting average in two starts.

Appeared solely out of the Blue Wahoos and Red Wings bullpens following his final start on August 1, posting a 2.89 ERA (10.1 IP, 3 ER) with a .152 opponents batting average in seven combined appearances...named a Mid-Season All-Star for Double-A Pensacola after going 5-0, 1.89 ERA (10 ER/47.2 IP), 46 strikeouts to just 19 walks and a .188 opponent batting average...missed nearly 10 weeks with a shoulder impingement from May 25-August 7.

#### 2018

- \* Combined to go 8-4 with a 2.74 ERA (31 ER/102.0 IP) and 107 strikeouts in 19 games with Single-A Cedar Rapids and Advanced-A Fort Myers
- \* Named Midwest League Mid-Season All-Star after going 2-2, 2.48 ERA (36.1 IP/10 ER) with six walks and 42 strikeouts in seven starts before the All-Star break

Spent two stints on the 7-day Injured List from May 8-14 with back spasms and May 30-June 6 with a right hand contusion

#### 2017

\* Ranked the fifth-best prospect in the Twins system by Baseball America

Returned from elbow surgery on August 26 and finished the season with a 4-1 record with a 2.70 ERA (12 ER/40.0 IP) and 45 strikeouts in 10 games (seven starts) with the GCL Twins and Rookie level Elizabethton

#### 2016

Spent the enti<mark>re season rec</mark>overing from "Tommy John" surgery

#### 2015

Made his professional debut on June 3 for the DSL Twins, tossing 3.0 innings while allowing five hits and striking out five batters...went 0-1 with a 2.45 ERA (3 ER/11.0 IP) but had his season cut short after undergoing "Tommy John" surgery on his right elbow on June 20

#### Personal

Brusdar Javier Graterol... married Allison Landa in the offseason in a ceremony in Florida....resides in Phoenix, Arizona... was originally signed as a non-drafted free agent by the Twins on August 29, 2014 by scout Jose Leon

Career Pitching Record																			
Year	Team	W-L				CG	SHO												
2015	DSL Twins	0-1	2.45	4	4	0	0	0	11.0	12	4	3	0	2	1	17	1	0	.273
2016Injured																			
2017	Elizabethton	2-1	3.92	5	5	0	0	0	20.2	16	9	9	1	1	9	24	1	0	.213
	DSL Twins	2-0	1.40	5	2	0	0	0	19.1	10	3	3	1	2	4	21	2	0	.152
2018	Cedar Rapids	3-2	2.18	8	8	0	0	0	41.1	30	12	10	3	4	9	51	4	0	.195
	Fort Myers	5-2	3.12	11	11	0	0	0	60.2	59	22	21	0	5	19	56	4	1	.261
2019	MINNESOTA	1-1	4.66	10	0	0	0	0	9.2	10	5	5	1	1	2	10	2	0	.278
	Pensacola	6-0	1.71	12	9	0	0	1	52.2	32	10	10	2	3	21	50	2	0	.179
	Rochester	1-0	5.06	4	0	0	0	0	5.1	4	3	3	1	1	2	7	0	1	.211
	DSL Twins	0-0	0.00	2	2	0	0	0	3.0	1	0	0	0	0	0	4	0	0	.111
2020	LOS ANGELES	1-2	3.09	23	2	0	0	0	23.1	18	9	8	1	3	3	13	0	0	.225
Major	League- 2 years	2-3	3.55	33	2	0	0	0	33.0	28	14	13	2	4	5	23	2	0	.24
Dodge	er Total - 1 year	1-2	3.09	23	2	0	0	0	23.1	18	9	8	1	3	3	13	0	0	.225
Minor	League - 4 years	19-6	2.48	51	41	0	0	1	214.0	164	63	59	8	18	65	230	14	2	.212

	Career Postseason Pitching Record																	
Year	Team	W-L	ERA			CG	SHO											
2019	ALDS: MIN vs. NYY	0-0	0.00	1	0	0	0	0	1.0	1	0	0	0	0	0	2	0	0
2020	NLWC: LAD vs. MIL	0-0	0.00	1	0	0	0	1	1.0	1	0	0	0	0	0	0	0	0
	NLDS: LAD vs. SD	0-0	0.00	1	0	0	0	0	1.1	0	0	0	0	0	0	0	0	1
	NLCS: LAD vs. ATL	0-0	8.10	4	0	0	0	0	3.1	3	3	3	0	0	1	4	0	0
	WS: LAD vs. TB	0-0	0.00	3	0	0	0	0	2.0	2	0	0	0	0	0	0	0	0
Posts	eason Totals	0-0	0.00	1	0	0	0	0	1.0	1	0	0	0	0	0	2	0	0
WC To	itals	0-0	0.00	1	0	0	0	1	1.0	1	0	0	0	0	0	0	0	0
LDS To	otals	0-0	0.00	1	0	0	0	0	1.0	1	0	0	0	0	0	2	0	0
LCS To	otals	0-0	8.10	4	0	0	0	0	3.1	3	3	3	0	0	1	4	0	0
WS To	otals	0-0	0.00	3	0	0	0	0	2.0	2	0	0	0	0	0	0	0	0

## Career Single-Game Bests

Low-Hit Complete Game: Most Innings Pitched - Starter: Most Innings Pitched - Reliever: 2.0, September 14, 2019 at CLE Most Earned Runs Allowed:

3, September 6, 2019 vs. CLE

Most Strikeouts: Most Walks:

3 (2x), last: September 22, 2019 vs. KC 1 (2x), last: September 6, 2019 vs. CLE Longest Winning Streak: 1 game, September 14, 2019

Longest Losing Streak: 1 games, September 29, 2019 - current

Career Fielding Record														
Position	PCT		P0											
Pitcher	1.000	23	4	7	0	11	0							

## **Career Transaction**

- · August 29, 2014: Signed by the Minnesota Twins as an amateur free agent
- · February 10, 2020: Traded to the Los Angeles Dodgers along with OF Luke Raley and 67th pick in the 2020 draft in exchange for RHP Kenta Maeda and catcher Jair Camargo.

## · No injuries at the Major League level



## **Andre**

## **JACKSON**

**RHP**| 94

#### @ andreterrell13

Bats: Right Throws: Right
Height: 6-3 Weight: 210
Opening Day Age: 24
Born: May 1, 1996 in Vail, AZ



Resides: Vail, AZ

**Acquired:** Drafted in the 12th round of the 2017 First Year Player Draft out

of the University of Utah **ML Service:** 0.000

## Career Highlights

\* Right-hander enters his fourth professional season with the Dodgers organization owning a 10-7 record with a 3.45 ERA (70 ER/182.2 IP) and 217 strikeouts in 43 career Minor League games (42 starts)

\* Was added to the 40-man roster on November 20, 2020

\* In 2019, he went 7-2 with a 3.06 ERA (39 ER/114.2 IP) and a 1.28 WHIP in 25 starts between Class-A Great Lakes and Advanced-A Rancho Cucamonga... struck out 141 batters in 114.2 innings pitched

\* Played 78 career games as a two-way player for the University of Utah (2015-16), posting a 6.53 ERA (15 ER/20.2 IP) in 12 career appearances on the mound... in 2016, he batted .299 (26-for-87) for the Utes with 4 doubles, two triples and a .795 OPS

\* Missed the 2017 college season after undergoing Tommy John surgery in the offseason

\* Was selected in the 12th round of the 2017 MLB First-Year Player Draft out of Utah

## **Year-By-Year**

#### 2020

Spent the 2020 season at the alternate site on the USC campus...was added to the 40-man roster on November 20

#### 2019

Went 7-2 with a 3.06 ERA (39 ER/114.2 IP) and a 1.28 WHIP in 25 starts with Class-A Great Lakes and Advanced-A Rancho Cucamonga...struck out 141 batters against 57 walks in 114.2 innings of work...held opponents to a .217 average

#### 2018

In his first professional season with the Dodgers he recorded a combined 3-5 record with a 4.10 ERA (31 ER/68.0 IP) and 76 strikeouts across 18 games (17 starts) with the AZL Dodgers and Class-A Great Lakes

### Personal

Andre Terrell Jackson... attended Cienega High School in Tucson, Arizona where he hit .444 in 26 games as a senior with eight doubles, three triples, four home runs and 22 RBI... named AzBCA and AzCentral second-team all-state... graduated from the University of Utah with a bachelor's degree in Communication

	Career Pitching Record																		
Year	Team	W-L	ERA			CG	SHO												
2018	AZL Dodgers	2-0	3.44	4	3	0	0	0	18.1	18	7	7	0	0	4	31	0	0	.254
	Great Lakes	1-5	4.35	14	14	0	0	0	49.2	48	29	24	3	3	41	45	7	1	.257
2019	Great Lakes	4-1	2.23	10	10	0	0	0	48.1	29	13	12	1	0	19	50	5	0	.172
	Rancho Cucamon	ga 3-1	3.66	15	15	0	0	0	66.1	61	30	27	5	6	38	91	8	1	.248
Minor League - 2 years 10-7 3.45 43 42 0 0 0 182.2 156 79 70 9 8 102 217 20 2									2	.232									

#### **Career Transaction**

· June 6, 2017: Drafted in the 12th round of the 2017 First-Year Player Draft out of Utah

#### Injured List

· No Injuries at the Major League Level



## Kenley

## **JANSEN**

**RHP**| 74

### @kenleyjansen74

Bats: Right
Height: 6-5
Weight: 265
Opening Day Age: 33

Born: September 30, 1987 in Williamstad, Curacao

Resides: Palos Verdes, CA

Acquired: Signed as a non-drafted free agent November 17, 2004

**ML Service:** 10.073 **MLB Debut:** July 24, 2010



Reliever of the Year

## Career Highlights

- \* The two-time Trevor Hoffman National League Reliever of the Year (2016, '17) and three-time All-Star (2016-18) has gone 33-22 with 312 saves and a 2.39 ERA in 632 games in 11 MLB seasons
- \* Is the Dodgers' all-time saves leader with 312, and holds franchise marks for strikeouts (936) and appearances (632) as a reliever
- \* Ranks 24th on the all-time saves list (next: Robb Nen, 314) and is second among active relievers in saves, trailing only Craig Kimbrel (348)...was the only pitcher in baseball with 30+ saves in of the six seasons between 2014-19, and the only Dodger in history to save 30 games in six straight seasons
- \* Has limited opponents to a .181/.243/.297 slashline with a 0.92 WHIP during the course of his career
- \* Since his debut in 2010, he leads big league relievers (min. 450 IP) in strikeouts, strikeout-to-walk ratio (5.57) and WHIP and ranks among leaders in saves (2nd), ERA (3rd), opponents' batting average (3rd), save percentage (88.6, 3rd), swing and miss rate (33.1, 4th)
- \* Joins Eric Gagné (2002-04) as the only pitchers in Dodger history with three seasons of 40 or more saves (2014, '16-17), which are the most by a Dodger reliever...Jansen and Gagné are the only Dodger relievers to be selected for three consecutive All-Star Games
- \* Is tied for second all-time with 18 Postseason saves (with Brad Lidge), behind only Mariano Rivera...in his 49 career Postseason appearances, has gone 1-2 with 18 saves, a 2.40 ERA, a 0.83 WHIP and a .152 opponents' batting average...has struck out 78 in 56.1 innings
- \* Captured back-to-back Trevor Hoffman NL Reliever of the Year awards in 2016 and 2017, and is the only pitcher to win the Reliever of the Year award consecutively ...in 2016, led the Majors in WHIP (0.67) and opponents' batting average (.150), while ranking among the NL's best in saves (47, T-2nd), ERA (1.83, 2nd) and strikeouts (104, 3rd)... followed it up in 2017 by leading MLB relievers in ERA (1.32) and WHIP (0.75), and tying for the NL lead with 41 saves
- \* Made his Major League debut on July 24, 2010 and tossed a perfect inning...struck out the Mets' Angel Pagan and David Wright for the first two outs of his career...picked up his first career victory on Sept. 11, 2010 at Houston... recorded his first save on July 25, 2010 against the Mets at Dodger Stadium
- \* Converted from a catcher to a pitcher during the 2009 season after posting a .229 career batting average with 15 homers and 97 RBI in five minor league seasons
- \*Originally signed by the Dodgers as a non-drafted free agent on Nov. 17, 2004

## Year-By-Year

- \* Went 3-1 with 11 saves and a 3.33 ERA in 27 games, ranking among the NL's best relievers in strikeouts (34, T-9th), saves (T-3rd), appearances (T-3rd) and wins (T-10th)
- \* Named National League Reliever of the Month for July/August, going 1-0 with nine saves and a 1.23 ERA (2 ER/14.2 IP)...held opponents to a .122 batting average with a 0.82 WHIP, striking out 21 in 14.2 innings
- \* Tossed scoreless relief in five of eight Postseason appearances and picked up two saves during the Dodgers' run to a World Championship

#### 2019

- \* Ranked among National League pitchers in saves (33, 5th) and games finished (51, T-4th)...was one of 11 Major League pitchers with at least 30 saves
- \* Recorded at least 30 saves for the sixth straight year, becoming only one of three active players to reach the 30 save mark in six or more seasons, joining Aroldis Chapman (7) and Craig Kimbrel (8)
- \* Produced four saves of more than 1.0 inning...earned a season-long 1.2 inning save against the Mets on May 27
- \* On April 17 against Cincinnati, he passed Don Sutton (550) for the most all-time games pitched by a Dodger

Went 5-3 with a 3.71 ERA (26 ER/63.0 IP) and a 1.06 WHIP in 62 games...struck out 80 batters against 16 walks, averaging 11.43 strikeouts per 9.0 innings while posting a 5.00 strikeout-to-walk ratio...limited opponents to a .213 average, including a .198 mark against left-handers and a .229 average against righties....the Dodgers went 49-13 in games in which he pitched

#### 2018

- \* Earned a third consecutive All-Star selection after going 1-5 with 38 saves and a 3.01 ERA (24 ER/71.2 IP) in 69 relief appearances
- \* Struck out 82 batters against just 17 walks in 71.2 innings...held opposing hitters to a .201 average, while posting a 0.99 WHIP
- \* Ranked second in the NL with 38 saves, behind only the Rockies' Wade Davis...collected five four-plus out saves... also ranked among NL relievers in strikeout-to-walk ratio (4.82, 8th), strikeouts (9th) and WHIP (12th)
- \* Successfully converted 90.5 percent of his save opportunities, including a run of 21 consecutive save opportunities from April 22-July 4
- \* Picked up the 250th save of his career on June 25 vs. the Cubs, becoming the 36th pitcher in MLB history to reach the milestone
- \* Tossed scoreless relief in seven of nine Postseason appearances, allowing two runs in 10.2 innings (1.69 ERA)... limited opposing hitters to a .114 batting average (4-for-35) with a 0.66 WHIP, while striking out nine
- \* Missed 10 games due to an irregular heartbeat (August 10-20)...underwent a heart ablation procedure on Nov. 26, 2018, performed by Dr. Koonlawee Nademanee in Los Angeles

#### 2017

- \* Honored as the Trevor Hoffman NL Reliever of the Year for the second consecutive season and selected to his second straight All-Star game after going 5-0 with a 1.32 ERA (10 ER/68.1 IP) and 41 saves...recorded his third-career 40-plus save season (also: 2014, '16), joining Eric Gagné (2002-04) as the only pitchers in Dodger history with three seasons of 40 or more saves
- \* Led Major League relievers in ERA (1.32), WHIP (0.75) and strikeout-to-walk ratio (15.57), while tied for the National League lead in saves (41, T-2nd ML)...also ranked among the NL relievers in strikeouts (109, 2nd), wins (5, T-10th) and strikeouts per nine innings (14.36, 2nd)
- \* Limited hitters to a .177 (5th, NL)/.206 (1st, NL)/.270 (4th, NL) slashline, including holding right-handers to a .120 average (15-for-125) and a .236 mark against lefties (29-for-123)...held batters to a .476 OPS, which was the third lowest in the National League

Held batters with runners in scoring position to a .136 average (8-for-59) and a .161 mark with runners on base...named National League Reliever of the Month for the month of June...was perfect in save opportunities throughout the month, as he converted each of his 10 chances over 12 games in 14.0 innings, while striking out 18 against a lone walk...posted a scoreless innings streak of 17.0 innings (May 23-July 5)...recorded the 200th save of his career after tossing a perfect ninth inning with a strikeout against the Reds on June 11...began the season striking out 51 of 115 batters he faced without issuing a walk, which according to Elias Sports Bureau is the most strikeouts to open a season without a walk in big league history...struck out the side on only nine pitches in the ninth inning on May 18 against the Marlins at Dodger Stadium, which was the 79th time in Major League history that an immaculate inning was recorded...became the first Dodger pitcher to throw an immaculate inning since Todd Worrell on Aug. 13, 1995...recorded his first career extra-base hit and RBI on June 25 against the Rockies after stroking an RBI double in the eighth inning off of Greg Holland...tossed scoreless relief in 10 of 13 postseason appearances and converted five of six save opportunities...three of the five saves were four-plus out saves...went 1-1 with a 1.62 ERA (3 ER/16.2 IP) and struck out 20 batters against just three walks, while limiting batters to a .138 average...since saves became an official stat in 1969, he is tied for fourth all-time on the career postseason saves list

- \* Named the Trevor Hoffman NL Reliever of the Year and selected to his first-career All-Star Game, going 3-2 with 47 saves and a 1.83 ERA in 71 games
- \* Tied with Zach Britton and Mark Melancon for second in the Majors with a career-high 47 saves, four behind Jeurys Familia...was 47 of 53 in save opportunities and was the only Dodger to record a save in 2016, marking the first time that's happened since the save became a statistic in 1969
- \* Led the Majors in WHIP (0.67) and opponents' batting average (.150), while ranking among the National League's best relievers in ERA (1.83, 2nd) and strikeouts (104, 3rd)...walked only 11 batters in 68.2 innings and owned the best strikeout-to-walk ratio in the National League (9.45)

\* On June 21 vs. Washington, established new Dodger franchise marks in saves, finishing the year with 189 after surpassing Eric Gagné (161)...also set the franchise record for strikeouts as a reliever (632), eclipsing Jim Brewer's mark of 604

Tossed scoreless relief in six of seven postseason appearances and successfully converted all three save opportunities in the NLDS and NLCS...five of seven outings were more than 1.0 inning, while his 3.0 innings in NLCS Game 6 at Chicago were a career high...also established a career high with 51 pitches thrown in 2.1 innings in NLDS Game 5 at Washington

#### 2015

- \* Was successful on 36 of 38 save opportunities (94.7%), while going 2-1 with a 2.41 ERA in 54 games in his sixth MLB season
- \* In the postseason, picked up two saves in as many opportunities and struck out four in 3.1 scoreless innings in three NLDS games against the Mets
- \* Led MLB relievers with a 0.78 WHIP and ranked among the NL leaders in saves (7th), save percentage (3rd) and opponents' batting average (176, 3rd)...struck out 80 against just eight walks, leading NL relievers with a 10.00 strikeout-to-walk ratio

Made his 2015 debut on May 15 vs. Colorado and struck out four in a scoreless eighth inning (Carlos Gonzalez reached on a passed ball), as he recorded just the sixth four-strikeout inning by a pitcher in Dodger history... missed first 34 games of the season due to Feb. 17 surgery to remove a growth from a bone in his left fifth metatarsal

#### 2014

- \* Posted a 2-3 record with a 2.76 ERA and tied for third in the NL with a career-high 44 saves in his fifth big league season
- \* Converted 16 consecutive save opportunities from April 17-June 17 and 44-of-49 save opportunities overall (89.8%)
- \* Ranked second among NL relievers with 101 strikeouts, as he posted his second consecutive 100-strikeout season
- \* Limited opponents to a .224 batting average, including a .169 mark against right-handed hitters (22-for-130)

Picked up his 100th career save on Aug. 27 at Arizona, becoming the sixth Dodger reliever to reach the milestone... appeared in one postseason game in the Dodgers' NLDS loss to the Cardinals, striking out two in a scoreless inning to pick up the save in Game 2

#### 2013

- \* Recorded 28 saves in 32 opportunities and ranked among the NL relief leaders in saves (T-11th), ERA (1.88, 6th), opponents' batting average (.177, 7th), WHIP (0.86, 2nd) and strikeouts (.111, 2nd) in 75 games (T-4th)
- \* His 111 strikeouts ranked as the seventh-most all-time by a Los Angeles reliever

Allowed just four hits all season with runners in scoring position, limiting opponents to a .068 average (4-for-59) with 23 strikeouts in those situations...retired 27 consecutive batters from July 23-Aug. 8, including 15 strikeouts... made six postseason appearances for the Dodgers, successfully converting both of his save opportunities and allowing two runs on six hits in 4.1 innings (4.15 ERA)

#### 2012

- \* Ranked among the NL relief leaders in wins (5, T-10th), saves (25, T-10th), strikeouts (99, 3rd), ERA (2.35, 8th), opponents' batting average (.146, 3rd) and WHIP (0.85, 3rd)
- \* Successfully converted 25 of 32 save opportunities after taking over as the club's full-time closer in May

Did not appear in a game between Aug. 28-Sept. 19 after suffering an irregular heartbeat during his Aug. 27 appearance at Colorado...had ablation heart surgery on Oct. 23 performed by Dr. Koonwalee Nademanee at White Memorial Hospital

#### 2011

\* Established a then-Major League record by averaging 16.10 strikeouts per nine innings...struck out 96 in 53.2 innings pitched...his 96 Ks were tied for fifth among Major League relievers

Overall, went 2-1 with a 2.85 ERA and five saves in 51 games...limited opponents to a .159 batting average, which ranked third among Major League pitchers (min. 50.0 IP)...made his first Opening Day roster and tied for seventh in the NL Rookie of the Year balloting...only one of 21 inherited runners scored off him (95.2 %)...batters swung and missed at 38.3 % of his pitches, which was the second-best mark in baseball, behind Craig Kimbrel's 38.6 swing-and-miss pct. (min. 30 games)...was hospitalized with an irregular heartbeat after his July 26 outing...was placed on the disabled list on July 29 due to blood thinning medication taken to treat the irregular heartbeat...was activated on Aug. 25

- \* Saw his first big league action and finished the season 1-0 with a 0.67 ERA (2 ER/27.0 IP) and four saves in 25 games in his first full season as a pitcher...limited hitters to a .130 batting average (12-for-92) with just three extra-base hits (all doubles)
- \* Made his big league debut on July 24 and tossed a perfect inning...struck out the Mets' Angel Pagan and David Wright for the first two outs of his career
- \* Despite pitching in just 25 games (27.0 IP), his 41 strikeouts tied for ninth among all rookie relievers

- \* Earned his first save on July 25 vs. NYM, which was his second Major League game
- \* Picked up his first Major League victory on Sept. 11 at Houston, firing a perfect eighth inning

Named to Baseball America's minor league second team as a relief pitcher and combined to go 5-1 with eight saves and a 1.60 ERA in 33 games with Single-A Inland Empire and Double-A Chattanooga...selected as a Double-A Southern League All-Star and earned the save in the All-Star Game

#### 2009

Opened the season as a catcher and combined to hit .198 with a home run and 13 RBI in 34 games with Inland Empire and Triple-A Albuquerque...activated by Inland Empire on July 29 and converted to a pitcher, allowing six runs in 11.2 innings (4.63 ERA) in 12 relief appearances...following the season, pitched for the Peoria Javelinas of the Arizona Fall League...played for Team Netherlands as a catcher in the 2009 World Baseball Classic, going 1-for-13 with a walk in five games

#### 2008

Spent the entire campaign with Single-A Great Lakes and selected as a midseason Midwest League All-Star, ranking fourth on the club with nine homers and fifth on the team with 27 RBI in 79 games

#### 2007

Split the season between Single-A Great Lakes and Rookie-advanced Ogden, appearing in 73 games

Spent the entire season with the Rookie-level Gulf Coast League Dodgers, batting .248 with a home run and 10 RBI in 35 games

#### 2005

Opened the season with Rookie-level Gulf Coast League, batting .304 (31-for-102) with one home run and 18 RBI in 34 games before being promoted to Rookie-advanced Ogden on Aug. 26

#### Personal

Kenley Jansen...married to Gianni...has a daughter, Natalia, and two sons, Kaden and Kyrian...resides in Curacao, Netherlands Antilles...selected as the Dodgers' 2019 nominee for the Roberto Clemente Award...founded the Kenley Jansen Foundation, whose mission is to impact the lives of families who have seriously ill and chronically ill children, by providing them with daily support through life-improving resources and life-changing experiences... wears the No. 74 because that is his house number in Curacao...traveled with the Dodgers to Taiwan in March 2010...played for Team Netherlands in the 2009, 2013 and 2017 World Baseball Classics...signed by the Dodgers as a non-drafted free agent on Nov. 17, 2004...signed by scouts Camillo Pascual and Rolando Chirino.



					ı	Car	eer F	Pitc	hing F	leco	rd								
Year	Team	W-L	ERA			CG	SHO												
2009	Inland Empire	0-0	4.63	12	0	0	0	0	11.2	14	6	6	1	0	11	19	1	1	.298
2010	LOS ANGELES	1-0	0.67	25	0	0	0	4	27.0	12	2	2	0	1	15	41	1	0	.130
	Chattanooga	4-0	1.67	22	0	0	0	8	27.0	14	6	5	0	0	17	50	3	0	.151
	Inland Empire	1-1	1.50	11	0	0	0	0	18.0	15	3	3	0	0	6	28	1	0	.231
2011	LOS ANGELES	2-1	2.85	51	0	0	0	5	53.2	30	17	17	3	2	26	96	0	2	.159
	Chattanooga	0-1	4.50	5	0	0	0	0	6.0	2	3	3	1	0	3	9	0	0	.111
	Rancho Cucamo	nga 0-0	0.00	2	2	0	0	0	2.0	0	0	0	0	0	0	4	0	0	.000
2012	LOS ANGELES	5-3	2.35	65	0	0	0	25	65.0	33	18	17	6	3	22	99	3	0	.146
2013	LOS ANGELES	4-3	1.88	75	0	0	0	28	76.2	48	16	16	6	3	18	111	2	0	.177
2014	LOS ANGELES	2-3	2.76	68	0	0	0	44	65.1	55	20	20	5	0	19	101	2	0	.224
2015	LOS ANGELES	2-1	2.41	54	0	0	0	36	52.1	33	14	14	6	2	8	80	0	0	.176
	Rancho Cucamo	nga 0-1	5.06	6	5	0	0	0	5.1	6	3	3	1	0	1	8	0	0	.300
2016	LOS ANGELES	3-2	1.83	71	0	0	0	47	68.2	35	14	14	4	2	11	104	1	0	.150
2017	LOS ANGELES	5-0	1.32	65	0	0	0	41	68.1	44	11	10	5	2	7	109	2	1	.177
2018	LOS ANGELES	1-5	3.01	69	0	0	0	38	71.2	54	28	24	13	2	17	82	0	2	.201
2019	LOS ANGELES	5-3	3.71	62	0	0	0	33	63.0	51	28	26	9	4	16	80	2	3	.213
2020	LOS ANGELES	3-1	3,33	27	0	0	0	11	24.1	19	11	9	2	3	9	33	0	0	.211
Major	League-11 years	33-22	2.39	632	0	0	0	312	636.0	414	179	169	59	24	168	936	13	8	.181
Dodge	er Totals-11 years	33-22	2.39	632	0	0	0	312	636.0	414	179	169	59	24	168	936	13	8	.181
Minor	League-4 years	5-3	2.57	58	7	0	0	8	70.0	51	21	20	3	0	38	118	5	1	.205

				Car	eer	Post	seas	on P	itchi	ng R	eco	rd						
Year	Team	W-L	ERA		GS	CG	SHO											
2013	NLDS: LA vs. ATL	0-0	0.00	3	0	0	0	1	2.1	1	0	0	0	0	1	7	0	0
	NLCS: LA vs. STL	0-0	9.00	3	0	0	0	1	2.0	5	2	2	0	0	0	3	0	0
2014	NLDS: LA vs. STL	0-0	0.00	1	0	0	0	1	1.0	0	0	0	0	0	0	2	0	0
2015	NLDS: LA vs. NYM	0-0	0.00	3	0	0	0	2	3.1	1	0	0	0	0	3	4	0	0
2016	NLDS: LA vs. WAS	0-0	6.75	4	0	0	0	2	5.1	4	4	4	1	1	5	9	0	0
	NLCS: LA vs. ChC	0-0	0.00	3	0	0	0	1	6.1	1	0	0	0	0	0	10	0	0
2017	NLDS: LAD vs. ARI	0-0	0.00	3	0	0	0	2	3.2	2	1	0	0	0	1	4	0	0
	NLCS: LAD vs. ChC	1-0	0.00	4	0	0	0	1	4.1	0	0	0	0	1	0	8	0	0
	WS: LAD vs. HOU	0-1	3.12	6	0	0	0	2	8.2	6	3	3	2	1	2	8	0	0
2018	NLDS: LAD vs. ATL	0-0	0.00	2	0	0	0	1	2.0	1	0	0	0	0	0	3	0	0
	NLCS: LAD vs. MIL	0-0	0.00	4	0	0	0	2	4.2	1	0	0	0	0	2	7	0	0
	WS: LAD vs. BOS	0-0	4.50	3	0	0	0	0	4.0	2	2	2	2	0	1	3	0	0
2019	NLDS: LAD vs. WAS	0-0	0.00	2	0	0	0	0	1.2	0	0	0	0	0	0	2	0	0
2020	NLWC: LAD vs. MIL	0-0	0.00	1	0	0	0	1	1.0	0	0	0	0	0	1	1	0	0
	NLDS: LAD vs. SD	0-0	13.50	2	0	0	0	0	1.1	3	2	2	0	0	0	2	0	0
	NLCS: LAD vs. ATL	0-0	0.00	3	0	0	0	1	3.0	0	0	0	0	0	0	3	0	0
	WS: LAD vs. TB	0-1	10.80	2	0	0	0	0	1.2	3	3	2	1	1	1	2	0	0
	eason Totals	1-2	2.40	49	0	0	0	18	56.1	30	17	15	6	3	17	78	0	0
LWC T		0-0	0.00	1	0	0	0	1	1.0	0	0	0	0	0	1	1	0	0
LDS T		0-0	2.61	20	0	0	0	9	20.2	12	7	6	1	1	10	33	0	0
LCS To		1-0	0.89	17	0	0	0	6	20.1	7	2	2	0	1	2	31	0	0
WS To	otals	0-2	4.40	11	0	0	0	2	14.1	11	8	7	5	1	4	13	0	0

#### **Career Single-Game Bests**

Low-Hit Complete Game: None Most Innings Pitched - Starter: None

Most Innings Pitched - Reliever: 2.0 (13x), last: May 5, 2018 vs. ARI
Most Earned Runs Allowed: 5, (2x), last, September 12, 2020vs. HOU

Most Strikeouts: Most Walks: Longest Winning Streak: Longest Losing Streak: 4 (11x), last: June 2, 2017 at MIL 2 (26x), last: September 2, 2020 vs. ARI 6 games, June 19, 2016-July 26, 2017 3 games (3x), last: April 9-June 20, 2014

		C	areer Field	ling Record			
Position	PCT		PO				
Pitcher	.911	632	29	22	5	56	3

## **Career Transactions**

- $\cdot$  November 17, 2004: Signed by the Los Angeles Dodgers as an amateur free agent.
- $\cdot$  January 10, 2017: Signed as a Free Agent with the Los Angeles Dodgers.

#### Injured List

- · May 29-June 17, 2011 (right shoulder inflammation)
- · July 29-Aug. 25, 2011 (irregular heartbeat)
- · March 27-May 15, 2015 (fifth metatarsal surgery)
- · Aug. 10 Aug. 20, 2018 (irregular heartbeat)



## Tommy

## KAHNLE

**RHP**| 44

## @Dodgers

Bats: Right Throws: Right
Height: 6-1 Weight: 230

Opening Day Age: 31

Born: August 7, 1989 in Latham, NY

Resides: Albany, NY

Acquired: Signed as a free agent on December 29, 2020

**ML Service:** 5.131 **ML Debut:** April 3, 2014

## Career Highlights

\* Veteran right-handed reliever joins the Dodgers after signing a two-year contract, though he is expected to miss the 2021 season following Aug. 4, 2020 Tommy John surgery

\* Has gone 9-9 with four saves and 3.82 ERA in 285 relief appearances in seven seasons with the Rockies (2014-15), White Sox (2016-17) and Yankees (2017-20)

\* Has averaged 11.15 strikeouts per 9.0 innings during the course of his career, striking out 344 in 277.2 innings

\* Has been at his best in the Postseason throughout his career, posting a 1-0 record with one save and a 2.33 ERA (5 ER/19.1 IP) in 15 career appearances...has a .152 opponents' batting average with a 0.78 WHIP

\* Made his MLB debut on April 3, 2014 with Colorado at Miami, allowing one run in 1.2 innings of relief...picked up his first win in his second career outing on April 5, 2014, with 1.2 scoreless frames vs. Arizona

\* Earned his first save on Aug. 7, 2015 at Washington, closing out the Rockies' 5-4 win with two strikeouts in a scoreless inning

\* Originally selected by the Yankees in the fifth round of the 2010 First-Year Player Draft

## **Year-By-Year**

### 2020

- \* Made just one appearance, July 26 at Washington, striking out three batters in 1.0 scoreless inning (1H, 1 IBB)
- \* Was placed on the 10-day injured list on July 31 (retroactive to July 28) with a right ulnar collateral ligament injury... was transferred to the 60-day injured list on Aug. 6, missing the remainder of the season
- \* Underwent Tommy John surgery on Aug. 4...the procedure was performed by Dr. Christopher Ahmad at New York-Presbyterian Hospital

## 2019

- \* Went 3-2 with a 3.67 ERA and 88 K in a career-high 72 relief appearances with the Yankees...tied for sixth in the AL in relief appearances
- \* Of his 72 relief appearances, 42 were hitless and scoreless...had a stretch of 11 straight appearances without allowing a hit or run from April 14-May 5, the longest in Yankees history...also had an 11-game scoreless streak from 6/30-7/27

Was named AL July "Reliever of the Month" after posting a 0.77 ERA (11.2IP, 5H, 1ER, 2BB, 17K) in 12G... limited opponents to a .128/.171/.154 slash during the month...was his first career monthly award - Made the postseason for the second time in his career and appeared in eight of the Yankees' nine playoff games, posting a 2.25 ERA (8.0IP, 2ER) and retiring 25-of-32 batters faced...retired 16 consecutive batters faced from his final two batters in ALDS Game 3 at Minnesota through his first batter in ALCS Game 5 vs. Houston...earned his first postseason win in ALDS Game 1 vs. Minnesota

- \* Went 2-0 with one save and a 6.56 ERA (23.1IP, 17ER) in 24 relief appearances over three stints with the Yankees
- \* Was placed on the 10-day disabled list from 4/17 (retroactive to 4/16) 5/25 with right shoulder tendonitis (missed 33 team games)...made two rehab appearances (one start) with Single-A Charleston

## (1GS) and Triple-A Scranton/WB (1G)

Tossed 1.0 perfect inning (1K) in 8/21 win at Miami, earning his fourth career save and first since 9/4/16 at Minnesota w/ Chicago-AL...in 25 total relief appearances with the RailRiders (including his rehab assignment), went 2-2 with one save, a 4.01 ERA (24.2IP, 11ER) and 37K.

#### 2017

- \* Combined with the Yankees and White Sox to go 2-4 with a 2.59 ERA (62.2IP, 18ER) in 69 relief appearances...ranked eighth among relievers (third in the AL) with a 13.79 K/9.0IP ratio (96K, 62.2IP)
- \* Acquired by the Yankees with INF Todd Frazier and RHP David Robertson from Chicago-AL on 7/18 in exchange for RHP Tyler Clippard, LHP Ian Clarkin and OFs Blake Rutherford and Tito Polo...became the fourth New York-born pitcher to appear for the Yankees in as many seasons (also RHP Dellin Betances, New York City; RHP Danny Burawa, Riverhead; and RHP Matt Daley, New York City). 4 Earned his first win as a Yankee on 8/16 at the Mets (BS. 0.2IP)

In Aug. 24 loss at Detroit, struck out three batters in 1.0IP before being ejected by HP umpire Carlos Torres with two outs in the sixth for throwing behind Miguel Cabrera...was his first career ejection... made his postseason debut, posting a 2.38 ERA (11.1IP, 3ER) with one save in seven relief appearances... had four multi-inning scoreless playoff outings

#### 2016

- \* Made his White Sox debut, going 0-1 with a 2.63 ERA (27.1IP, 8ER) in 29 relief appearances over five stints with the club
- \* Of his 29 appearances with Chicago-AL, 24 were scoreless...tossed at least 1.0 inning 22 times
- \* Posted a 0.51 ERA (17.2IP, 1ER) and 18K over his final 17 appearances from 8/7-9/30
- \* Began the season with Triple-A Charlotte, combining to go 1-1 with a 3.00 ERA (27.0IP, 9ER) in 23 relief outings

#### 2015

- \* Went 0-1 with a 4.86 ERA (33.1IP, 18ER) in 36 relief appearances with Colorado
- \* Earned his first career save on Aug. 7 at Washington, tossing a scoreless ninth inning (1BB, 2K)

Began the season with Triple-A Albuquerque, going 1-3 with a 4.67 ERA (27.0IP, 14ER) in 21 relief appearances...was traded to Chicago-AL in exchange for RHP Yency Almonte on Nov. 24

#### 2014

- \* Saw his first Major League action, spending the entire season with Colorado and going 2-1 with a 4.19 ERA (68.2IP, 32ER) and 63K in 54 relief appearances
- \* Became the first Rockies Rule 5 draft selection to make the team and remain with the club for the entire season since INF Luis Gonzalez in 2003
- \* Made his Major League debut on April 3 at Miami (1.2IP, 1ER)...recorded his first career strikeout in the sixth inning (Reed Johnson)
- \* Earned his first Major League win on 4/5 vs. Arizona, tossing 1.2 scoreless innings

## 2013

- \* Spent the season with Double-A Trenton, going 1-3 with a 2.85 ERA (60.0IP, 19ER) and 74K in 46 relief appearances...led all Yankees farmhands with 15 saves
- \* Was selected by Colorado in the Major League phase of the Rule 5 draft on 12/12/13

## 2012

\* Appeared in 30 games with Single-A Tampa, going 2-1 with a 2.45 ERA (55.0IP, 15ER), striking out 72 batters

Was promoted to Double-A Trenton on Sept. 2, making one regular season relief appearance (2.0IP, 2H, 2K)...made three postseason appearances out of the bullpen for the Thunder, tossing 3.0 scoreless innings (2H, 3BB, 3K)

## 2011

- \* Spent the entire season with Single-A Charleston, going 3-5 with a 4.22 ERA (81.0IP, 38ER) in 40 relief appearances
- \* Led all Charleston relievers with 112K and posted the fifth-most strikeouts among all Yankees minor league pitchers

- \* Made his professional debut with short-season Single-A Staten Island, posting a 0.56 ERA (16.0IP, 1ER) with just 3H and 25K in 11 relief appearances
- \* Posted a .061 opponents' batting average (3-for-49)

## **Personal**

Thomas Robert Kahnle ("CAIN-lee")...is married to Veronica...graduated from Shaker High School in Latham, N.Y....lettered in baseball, basketball and football...attended Lynn University in Boca Raton, Fla...became the highest drafted player from the Division II University...led the team in ERA, strikeouts and opp. BA as a sophomore in 2010 ... tossed the third no-hitter in the school's history on 3/13/10 ... was part of the school's NCAA Division II Championship team in 2009, tossing 12.2 scoreless innings in the postseason as a freshman...selected by the Yankees in the fifth round of the 2010 First-Year Player Draft

					(	Car	eer P	itcl	ning F	Reco	rd								
Year	Team	W-L	ERA			CG	SHO												
2010	Staten Island	0-0	0.56	11	0	0	0	3	16.0	3	1	1	0	3	5	25	2	0	.061
2011	Charleston	3-5	4.22	40	0	0	0	2	81.0	69	50	38	1	1	49	112	11	1	.223
2012	Tampa	2-1	2.45	30	0	0	0	6	55.0	30	16	15	3	2	24	72	4	1	.158
	Trenton	0-0	0.00	1	0	0	0	0	2.0	2	0	0	0	0	0	2	0	0	.250
2013	Trenton	1-3	2.85	46	0	0	0	15	60.0	38	20	19	4	0	45	74	7	0	.182
2014	Columbus	2-1	4.19	54	0	0	0	0	68.2	51	39	32	7	1	31	63	7	0	.206
2015	Albuquerque	1-3	4.67	21	0	0	0	6	27.0	19	14	14	3	1	12	28	5	0	.196
	COLORADO	0-1	4.86	36	0	0	0	2	33.1	31	22	18	3	0	28	39	3	0	.250
2016	Charlotte	1-1	3.00	23	0	0	0	7	27.0	17	9	9	0	1	12	36	2	0	.177
	CHICAGO-AL	0-1	2.63	39	0	0	0	1	27.1	21	8	8	2	0	20	25	3	0	.212
2017	CHICAGO-AL	1-3	2.50	37	0	0	0	0	36.0	28	12	10	3	0	7	60	2	0	.214
	NEW YORK - AL	1-1	2.70	32	0	0	0	0	26.2	25	8	8	1	2	10	36	3	0	.248
2018	Charleston	0-1	4.50	1	1	0	0	0	2.0	3	1	1	1	0	0	2	0	0	.375
	Scranton-WB	2-2	4.01	25	0	0	0	1	24.2	23	14	11	2	1	11	37	0	0	.245
	NEW YORK - AL	2-0	6.56	24	0	0	0	1	23.1	23	22	17	3	0	15	30	2	0	.256
2019	NEW YORK - AL	3-2	3.67	72	0	0	0	0	61.1	45	27	25	9	2	20	88	8	0	.200
2020	NEW YORK - AL	0-0	0.00	1	0	0	0	0	1.0	1	0	0	0	0	1	3	0	0	.200
Major	League- 7 years	9-9	3.82	285	0	0	0	4	277.2	225	138	118	28	5	132	344	28	0	.220
Minor	League- 9 years	10-16	3.30	198	1	0	0	40	294.2	204	125	108	14	9	158	388	31	2	.192

				Car	eer	Post	seas	on P	itchi	ng R								
Year	Team	W-L	ERA	G	GS	CG	SHO											
2017	ALWC: NYY vs. MIN	0-0	0.00	1	0	0	0	0	2.1	0	0	0	0	0	0	1	0	0
	ALDS: NYY vs. CLE	0-0	0.00	2	0	0	0	1	2.2	0	0	0	0	0	0	5	0	0
	ALCS: NYY vs. HOU	0-0	4.26	4	0	0	0	0	6.1	6	3	3	1	0	2	4	0	0
2019	ALDS: NYY vs. MIN	1-0	3.86	3	0	0	0	0	2.1	2	1	1	1	0	1	3	0	0
	ALCS: NYY vs. HOU	0-0	1.59	5	0	0	0	0	5.2	2	1	1	0	0	2	5	0	0
Posts	eason Totals	1-0	2.33	15	0	0	0	1	19.1	10	5	5	2	0	5	18	0	0
LDS T	otals	1-0	1.80	5	0	0	0	1	5.0	2	1	1	1	0	1	8	0	0
LCS To	otals	0-0	3.00	9	0	0	0	0	12.0	8	4	4	1	0	4	9	0	0

Low-Hit Complete Game: Most Innings Pitched Starter: Most Innings Pitched Reliever: 3.0, June 13, 2014 at SF Most Earned Runs Allowed: 4, (4x), last, June 9, 2019 at CLE

Most Walks: Longest Winning Streak: 5 games, April 3, 2018 - August 3, 2019 Longest Losing Streak:

Most Strikeouts:

5, (2x), last, June 13, 2014 at SF 4, August 7, 2016 vs. BAL

6 games, April 30, 2014 - June 25, 2017

		C	areer Field	ling Record			
Position	PCT		P0				
Pitcher	.938	285	25	20	3	48	2

## **Career Transaction**

- · June 8, 2010: Drafted by the New York Yankees in the 5th round of the 2010 amateur draft. Player signed August 3, 2010.
- · December 12, 2013: Drafted by the Colorado Rockies from the New York Yankees in the 2013 rule 5 draft.
- · November 24, 2015: Traded by the Colorado Rockies to the Chicago White Sox for Yency Almonte.
- · July 19, 2017: Traded by the Chicago White Sox with Todd Frazier and David Robertson to the New York Yankees for Ian Clarkin (minors), Tito Polo (minors), Blake Rutherford (minors) and Tyler Clippard.
- · December 29, 2020: Signed as a Free Agent with the Los Angeles Dodgers.

- · August 16- October 1, 2014 (right shoulder inflammation)
- · April 17 June 4, 2018 (right shoulder tendonitis)
- · July 31 October 31, 2020 (right elbow surgery)



## K E L L Y

RHP| 17

## @Dodgers

Bats: Right
Height: 6-1
Weight: 174
Opening Day Age: 32

Born: June 9, 1988 in Anaheim, California

Resides: Riverside, CA

Acquired: Signed as a free agent on December 21, 2018

**ML Service:** 8.029 **ML Debut:** June 12, 2012



\* Hard-throwing reliever enters his tenth big league season and third with the Dodgers after signing with the club as a free agent previous to the 2019 season

\* Has a 48-29 career record with three saves and a 3.89 ERA in 317 games (80 starts) over nine seasons with the Cardinals (2012-14), Red Sox (2014-18), and Dodgers (2019-20)

\* In 237 relief appearances, has posted a 3.43 ERA (97 ER/254.1 IP) to go along with a .235 opponents' batting average...started one game last season against Oakland on Sept. 23, giving up three runs (two earned) on two hits with one strikeout and one walk while not factoring in the decision

\* Has had success in the Postseason, producing a 3-3 career record with a 3.40 ERA (20 ER/53.0 IP) in 33 games (four starts)...held opponents to a .233 average with a 1.26 WHIP...led Boston to the 2018 title, allowing just two runs (one earned) in 11.1 innings in nine Postseason games and later helped Los Angeles win a World Series title in 2020 by pitching 2.0 innings over Game 1 and 2, allowing just one run on two hits while striking out three

\* Won 15 straight decisions from Aug. 1, 2015-June 16, 2017, spanning 56 appearances (15 starts)...the career-best run was the second longest win streak in Red Sox history behind only Smoky Joe Wood's 16-game streak in 1912

Had a career-best 22.0 scoreless innings streak over 24 appearances from May 1-July 9, 2017 #

\* Made his MLB debut on June 10, 2012 with St. Louis vs. Cleveland, allowing one run on seven hits over 5.0 innings in a no-decision

\* Picked up his first career victory on June 22, 2012 at Kansas City, allowing three runs on nine hits in 6.0 innings in the Cardinals' 11-4 win

\* Earned his first save on April 1, 2018 with Boston at Tampa Bay, firing a scoreless inning to preserve a 2-1 Red Sox win

\* Selected by St. Louis in the third round of the 2009 First-Year Player Draft out of UC Riverside

## **Year-By-Year**

## 2020

- \* Pitched in 12 regular season games, producing a 1.80 ERA (2 ER/10.0 IP) with nine strikeouts, seven walks, and a 1.50 WHIP...did not record a win, loss or save during the campaign
- \* Recorded the first save of his Postseason career on 10/7 (Game 2 NLDS) by getting Eric Hosmer to ground out with the bases loaded to preserve the Dodgers' 6-5 victory over the Padres

Limited opposing batters to a .235 average (8-for-34) and did not give up a home run throughout the season...posted a 8.10 strikeout-per-nine innings mark...has been tremendous in the World Series (2013, '18 and '20), going 1-0 with a 2.03 ERA in eight games (one start) as he has allowed just eight hits, struck out 19 batters, and walked only three, keeping the opposition to a .170 average (8-for-47)... was sidelined for 28 games with right shoulder inflammation, from August 9 to Sept. 10, in which Los Angeles went 21-7 during that span...was suspended for five games by Major League Baseball following his IL stint, which he served from Sept. 10 to Sept. 16

- \* In his first year with Los Angeles, he went 5-4 with a save and eight holds, while posting a 4.56 ERA (26 ER/51.1 IP) in 55 games
- \* Made his Dodger debut on March 29 against Arizona, allowing two earned runs on three hits in 1.1

## innings

- \* Recorded his first win as a member of the Dodgers on April 7 at Colorado, after tossing 1.2 innings of relief while allowing two earned runs on three hits and striking out three batters
- \* Struck out 62 batters against 22 walks, establishing career-highs in strikeouts per 9.0 innings (10.87) and strikeout-to-walk ratio (2.82)

Over the span of 37 appearances from May 28- September 29, posted a 2.38 ERA (9 ER/34.0 IP) and a 1.12 WHIP, while striking out 45 batters...recorded a 10.0 scoreless inning streak from July 31-August 28, the fifth longest streak in his career...appeared in three postseason games for the Dodgers, allowing six earned runs on five hits in 2.1 innings, striking out four batters against five walks

#### 2018

\* Appeared in a new career-high 73 games in relief for the Red Sox totaling 65.2 IP with a 4.39 ERA and holding opposing batters to a .234 average

On April 1, Kelly earned his first career save after closing out the ninth inning of a 2-1 victory over the Tampa Bay Rays...in nine appearances during the postseason, posted a 0.79 ERA (11.1 IP/1 ER) and a 2-1 record to help lead the Red Sox to a World Series title...pitched in all five games of the World Series without surrendering a run over 6.0 IP and holding batters to a .182 average and striking out 10 against zero walks...picked up the win in Game 4

#### 2017

- \* Appeared in a career-high 54 games in his first MLB season working exclusively as a reliever
- \* Did not allow a run in 42 of 54 appearances.
- \* Retired 41 of 54 first batters faced (76%).
- \* Set career lows in opponent AVG (.202), OBP (.294), SLG (.279), and OPS (.573)...among qualified AL relievers, his opponent OPS ranked 14th

Held right-handed hitters to a .191 AVG (26-for-136) and LHH to a .222 AVG (16-for-72)...allowed three home runs in 58.0 IP for a 0.47 HR/9.0 IP ratio, the 11th-lowest mark among AL relievers...posted a career-best 22.0-inning scoreless streak from May 1-July 9, the longest of the season for any AL reliever and any Red Sox pitcher...had the streak snapped in his second inning of work on July 9 at TB (1.2 IP)...his streak of 23 consecutive games without a run allowed was the third longest in Red Sox history behind Daniel Bard (25 in 2011) and Koji Uehara (27 in 2013)...had his career-best 15-game win streak snapped on July 9 at TB...the streak, which began on Aug. 1, 2015, was the second longest in Red Sox history behind Smoky Joe Wood's 16-game streak in 1912...was placed on the 10-day disabled list with a left hamstring strain on July 15 (retro to July 12)...made one rehab appearance with Triple-A Pawtucket on Aug. 2 and was reinstated on Aug. 5...made two relief appearances for the Red Sox in the ALDS vs. HOU, earning his first career postseason win in Game 3

## 2016

- \* Split the season between Boston and Triple-A Pawtucket and had three stints with the big league club, appearing in 20 games (6 starts)...went 2-0, 1.02 ERA (2 ER/17.2 IP) in 14 relief appearances for Boston
- \* Opened the season in the Red Sox starting rotation, but made his last start on June 1...as a reliever with Boston, he posted a .203 opponents' batting average, a 1.02 WHIP and 21 strikeouts in 17.2 innings
- \* Appeared in each of the Red Sox' 3 ALDS games and retired all 11 batters faced
- \* In 20 minor league games (four starts) with Single-A Lowell and Triple-A Pawtucket, went 1-1 with a 1.85 ERA

## <u> 2015</u>

- \* In his first full season with Boston, set career highs in starts (25), innings pitched (134.1), strikeouts (110), and strikeouts per nine innings (7.4)...his 10 wins tied a career best (last: 2013 with STL)
- \* Posted a 3.77 ERA (25 ER/59.2 IP) in 11 starts beginning July 22, following a 4-start stint with Triple-A Pawtucket...had a 2.35 ERA (12 ER/46.0 IP) in his final eight starts, fourth best in the AL (min. 30.0 IP)

Began the year on the 15-day DL with a right biceps strain...placed on the DL on 4/3 (retro to 3/27), but made season debut starting Boston's fifth game on April 11 at NYY...surrendered just one earned run over 7.0 IP, setting a career high with eight strikeouts...surpassed that with 10 strikeouts in 6.0 innings on April 27 vs. Toronto...fanned 28 batters in 23.2 innings over four starts in April...His 10.7 SO/9.0 IP in the month ranked 2nd in the AL (min. 20.0 IP), trailing only Clay Buchholz (11.9)

### 2014

\* Went 6-4 with a 4.20 ERA (45 ER/96.1 IP) in 17 starts between the Cardinals and Red Sox...traded to BOS at the non-waiver trade deadline

Allowed one earned run (3 runs total) over his first three starts...left his third start on April 16 at Milwaukee after 4.0 innings due to a left hamstring injury ...placed on the 15-day disabled list on April 17 and transferred to the 60-day DL on June 25...made 10 starts over the final two months of the year for Boston and led the team with a 4.11 ERA in that time (min. 30.0 IP)...led the team with four September wins, including his first as a Red Sox on September 2 at NYY

- \* Posted a 2.69 ERA (37 ER/124.0 IP) in 37 games (15 GS) for STL in his first full MLB season, and ranked ninth in the Majors in ERA (min. 100.0 IP)
- \* Went 9-3 with a 2.28 ERA (22 ER/87.0 IP) as a starter...posted a 3.65 ERA (15 ER/37.0 IP) in relief...21 of his 22 appearances from the start of the season to June 28 came in relief
- \* Moved to the rotation on July 6 and went 10-2 with a 2.18 ERA (21 ER/86.2 IP) in 15 games (14 starts) from that point to the season's end...STL won 11 of his 15 starts

Had a streak of 19.2 consecutive scoreless innings from July 12-Aug. 6...Stretch included consecutive scoreless starts on July 27 at ATL and August 1 at PIT (12.1 IP)...cardinals went 2-2 in his four postseason starts (0-1, 4.15 ERA, 10 ER/21.2 IP)

#### 2012

\* Began the season at Triple-A Memphis, starting 12 games before a promotion to STL, where he appeared in 24 games (16 starts)

Went 4-6 with a 3.74 ERA (38 ER/91.1 IP) in the Majors as a starter...posted a 2.30 ERA (4 ER/15.2 IP) in eight appearances as a reliever...ranked among NL rookie leaders in IP (T-5th, 107.0) and SO (T-9th, 75)... his 3.53 ERA was the second lowest among NL rookies with at least 100.0 IP...was leading the Pacific Coast League with a 2.86 ERA (23 ER/72.1 IP) at the time of his recall on 6/10...made his MLB debut on June 10 vs. CLE with 5.0 innings of one-run ball in a no-decision...earned first career relief win on August 24 at CIN...posted a 2.35 ERA (2 ER/7.2 IP) in seven postseason appearances between the NLDS and NLCS

## 2011

- \* Posted a 3.68 ERA (54 ER/132.0 IP) between High-A Palm Beach and Double-A Springfield, earning a selection as a Florida State League mid-season All-Star
- \* Received an invite to ML Spring Training camp as a relief pitcher

### 2010

Appeared in 26 games (18 GS) for Single-A Quad Cities, posting a 1.44 ERA (4 ER/25.0 IP) in eight relief appearances, compared to a 5.63 ERA as a starter (18 GS)...after the season, ranked as the No. 10 prospect in the Cardinals organization by Baseball America.

## 2009

Made 16 appearances, including two starts, at Short-A Batavia in his first pro season

## **Personal**

Joseph William Kelly Jr...married to Ashley Parks, and the couple has a son, Knox (born Feb. 2016) and twins, Crue and Blake (born April 2020)...attended Corona High School in Corona, CA...played at the University of California at Riverside, where he set the team's career saves record (24)...named Big West Conference 2007 Freshman of the Year and 1st Team All-Big West...pitched for Yarmouth-Dennis of the Cape Cod League in 2008...played for USA National Team in 2007, winning a silver medal in the Pan-American Games...son of Joseph Kelly, a former wide receiver for Vanderbilt University who signed with the San Diego Chargers...selected by St. Louis in the third round of the 2009 First-Year Player Draft and signed by Jeff Ishii.

						_	_												
						Car	eer F	itci	hing I	чесс	ord								
Year	Team	W-L	ERA			CG	SHO												
2009	Batavia	2-3	4.75	16	2	0	0	1	30.1	33	23	16	0	3	11	30	3	0	.273
2010	Quad Cities	6-8	4.62	26	18	0	0	1	103.1	103	66	53	3	7	45	92	12	2	.265
2011	Palm Beach	5-2	2.60	12	11	0	0	0	72.2	56	26	21	1	8	34	62	5	0	.215
	Springfield	6-4	5.01	11	11	0	0	0	59.1	70	40	33	7	5	25	51	2	1	.306
2012	ST. LOUIS	5-7	3.53	24	16	0	0	0	107.0	112	50	42	10	3	36	75	4	0	.271
	Memphis	2-5	2.86	12	12	0	0	0	72.1	75	29	23	2	4	21	45	2	0	.278
2013	ST. LOUIS	10-5	2.69	37	15	0	0	0	124.0	124	42	37	10	5	44	79	3	0	.259
2014	ST. LOUIS	2-2	4.37	7	7	0	0	0	35.0	41	19	17	3	3	10	25	3	0	.291
	BOSTON	4-2	4.11	10	10	0	0	0	61.1	47	29	28	5	4	32	41	0	0	.215
	Memphis	0-0	2.61	3	3	0	0	0	10.1	8	3	3	1	0	6	4	0	1	.222
2015	BOSTON	10-6	4.82	25	25	0	0	0	134.1	145	76	72	15	6	49	110	9	0	.276
	Pawtucket	1-1	2.84	4	4	0	0	0	19.0	14	7	6	1	1	6	18	1	0	.206
2016	BOSTON	4-0	5.18	20	6	0	0	0	40.0	44	23	23	5	2	24	48	0	0	.278
	Pawtucket	1-1	1.54	17	4	0	0	2	35.0	29	6	6	1	1	6	46	2	0	.230
2017	BOSTON	4-1	2.79	54	0	0	0	0	58.0	42	19	18	3	1	27	52	4	0	.202
	Pawtucket	0-0	0.00	1	0	0	0	0	1.0	0	0	0	0	0	0	1	0	0	.000
2018	BOSTON	4-2	4.39	73	0	0	0	2	65.2	57	34	32	4	5	32	68	4	0	.234
2019	LOS ANGELES	5-4	4.56	55	0	0	0	1	51.1	49	31	26	6	3	22	62	10	0	.244
2020	LOS ANGELES	0-0	1.80	12	1	0	0	0	10.0	8	3	2	0	0	7	9	3	0	.235
Major	League-10 years	48-29	3.89	317	80	0	0	3	686.2	669	326	297	61	32	283	569	40	0	.255
Dodge	er Totals - 2 years	5-4	4.11	67	1	0	0	1	61.1	57	34	28	6	3	29	71	13	0	.243
Minor	League- 9 years	23-24	3.6	105	65	0	0	4	407.1	392	202	163	16	29	155	354	27	4	.258

				Car	eer	Post	seas	on P	itchi	ng R	eco	r d						
Year	Team	W-L	ERA			CG	SHO											
2012	NLDS: STL vs. WAS	0-0	0.00	3	0	0	0	0	3.2	0	0	0	0	0	1	3	0	0
	NLCS: STL vs. SF	0-0	4.50	4	0	0	0	0	4.0	6	2	2	0	0	3	2	0	0
2013	NLDS: STL vs. PIT	0-0	3.38	1	1	0	0	0	5.1	5	3	2	0	0	4	5	0	0
	NLCS: STL vs. LAD	0-1	4.91	2	2	0	0	0	11.0	13	6	6	2	1	2	8	1	0
	WS: STL vs. BOS	0-0	3.38	1	1	0	0	0	5.1	2	2	2	0	0	3	6	0	0
2016	ALDS: BOS vs. CLE	0-0	0.00	3	0	0	0	0	3.2	0	0	0	0	0	0	3	0	0
2017	ALDS: BOS vs. HOU	1-0	0.00	2	0	0	0	0	2.2	4	0	0	0	0	0	1	1	0
2018	ALDS: BOS vs. NYY	0-0	0.00	1	0	0	0	0	2.1	1	0	0	0	0	0	1	0	0
	ALCS: BOS vs. HOU	1-1	3.00	3	0	0	0	0	3.0	3	2	1	0	1	0	2	2	0
	WS: BOS vs. LAD	1-0	0.00	5	0	0	0	0	6.0	4	0	0	0	0	0	10	0	0
2019	NLDS: LAD vs. WAS	0-1	23.14	3	0	0	0	0	2.1	5	6	6	1	0	5	4	1	0
2020	NLDS: LAD vs. SD	0-0	0.00	1	0	0	0	1	0.1	0	0	0	0	0	2	0	0	0
	NLCS: LAD vs. ATL	0-0	0.00	2	0	0	0	0	1.1	2	0	0	0	0	0	0	0	0
	WS: LAD vs. TB	0-0	4.50	2	0	0	0	0	2.0	2	1	1	0	0	0	3	0	0
Posts	eason Totals	3-3	3.40	33	4	0	0	1	53.0	47	22	20	3	2	20	48	5	0
LDS To	otals	1-1	3.54	14	1	0	0	1	20.1	15	9	8	1	0	12	17	2	0
LCS To	otals	1-2	4.19	11	2	0	0	0	19.1	24	10	9	2	2	5	12	3	0
WS To	tals	1-0	2.03	8	1	0	0	0	13.1	8	3	3	0	0	3	19	0	0

#### Career Single-Game Bests

Low-Hit Complete Game: Most Innings Pitched Starter: Most Innings Pitched Reliever: Most Earned Runs Allowed:

7.1 (3x), last: August 29, 2015 at NYM 5.2, August 19, 2012 vs. PIT 7 (4x), last: June 1, 2016 at BAL Most Strikeouts: Most Walks: 10, April 27, 2015 vs. TOR 7, May 9, 2015 at TOR

Longest Winning Streak: 15 games, August 1, 2015-June 16, 2017 Longest Losing Streak: 4 games (3x), last: May 3-25, 2015

		C	areer Field	ling Record			
Position	PCT		P0				
Pitcher	.898	317	61	88	17	166	7

## **Career Transactions**

- · June 9, 2009: Drafted by the St. Louis Cardinals in the 3rd round of the 2009 amateur draft. Player signed June 28, 2009.
- · July 31, 2014: Traded by the St. Louis Cardinals with Allen Craig to the Boston Red Sox for Corey Littrell (minors), John Lackey and cash
- · December 21, 2018: Signed as a Free Agent with the Los Angeles Dodgers.

## **Injured List**

- $\cdot$  April 17-July 10, 2014 (strained left hamstring)
- $\cdot \, \mathsf{March} \, \mathsf{27}\text{-}\mathsf{April} \, \mathsf{10}, \mathsf{2015} \, \mathsf{(right\, biceps\, strain)}$
- $\cdot\, \text{April}\, 20\text{-May}\, 20, 2016\, \text{(right shoulder impingement)}$
- · July 12-August 4, 2017 (left hamstring strain)
- · August 10 Sept. 20, 2020 (right shoulder inflammation)



## <u>Clayton</u>

## KERSHAW

LHP| 22

## @ClaytonKershaw

Bats: Left Throws: Left
Height: 6-4 Weight: 225
Opening Day Age: 33

Born: March 19, 1988 in Dallas, TX

Resides: Dallas, TX

Acquired: Selected in the first round (7th overall) of the 2006 First Year

Player Draft from Highland Park HS (TX)

ML Service: 12.105

MLB Debut: May 25, 2008



All-Star

(8: 2011-17 19)





## Career Highlights

\* The 2014 National League Most Valuable Player, three-time Cy Young Award winner (2011, 2013-14) and seven-time All-Star (2011-17) enters his 14th big league season with a 175-76 record and a 2.43 ERA in 357 career games (354 starts)

\* Since the start of the live-ball era in 1920, has the lowest all-time career ERA (2.43) and WHIP (1.00) among starting pitchers with at least 1,500.0 innings pitched...his .208 opponents' average ranks third among pitchers with that qualifier, behind only Nolan Ryan (.204) and Sandy Koufax (.205) and his strikeout-per-nine mark of 9.74 ranks 5th

\* Became the ninth all-time pitcher to win three or more Cy Youngs after the 2014 season since the award was instituted in 1956. became the 14th NL pitcher to win the award via a unanimous vote in 2014, by winning the award in 2013-14, he became the ninth pitcher in either league to win the award in consecutive seasons...finished second in the 2012 and 2017 Cy Young voting, third in 2015 and fifth in 2016

Became the all-time leader in postseason strikeouts with 207 after striking out six batters in Game 5 of the 2020 World Series...passed Justin Verlander (205) to earn the distinction

\* In 2014, became the 11th Dodger player to win the MVP award and the 11th pitcher to win both the MVP and Cy Young Award in the same season

\* Won the MLB ERA title in four consecutive seasons from 2011-14, becoming the first-ever pitcher to do so…also led the Majors with a career-high 21 wins in both 2011 and 2014

\* Topped the Majors with 301 strikeouts in 2015 and led the NL in Ks in 2011 and 2013...has collected 200-plus strikeouts in seven of his 11 big league seasons, which is the most in franchise history and the fourth most in National League history

Leads the Majors in ERA (2.43), WHIP (1.00), complete games (25) and shutouts (15) since making his debut in 2008, while also ranking among the MLB leaders in strikeouts (2,526, 3rd), wins (175, T-4th), opponents' average (.208), and winning percentage (.697)

\* Passed Dodger-great Don Drysdale on the Dodgers' all-time strikeout list with his 11 strikeouts against Seattle on August 20, moving him into second place behind Don Sutton who leads with 2,696 punchouts...the southpaw's 2,526 career punchouts places him 36th on the all-time strikeouts list (next: Bartolo Colon, 2,535)

Obtained his 2,000th career strikeout in the second inning against Milwaukee on June 2, 2017, reaching the milestone in 1,837.2 innings, the fourth fastest all-time behind only Pedro Martinez (1715.1 IP), Randy Johnson (1734.0 IP) and Max Scherzer (1784.0)

\* Ranks among the all-time Los Angeles leaders in strikeouts (2nd), wins (5th), starts (3rd) and ERA (3rd)

His 13 career postseason victories are the most by a Dodger pitcher in franchise history and is fifth overall in MLB history...also holds the franchise lead in postseason starts (30), innings pitched (189.0), strikeouts (207), and losses (12)

\* Became the third different Dodger pitcher to win the pitching Triple Crown in 2011 (Dazzy Vance – 1924, Sandy Koufax – 1963, (65, ′66), leading the Majors with a 2.28 ERA, tying the NL lead with 21 wins and ranking first in the league with 248 strikeouts

\* Won a Rawlings Gold Glove Award in 2011 and has made just eight errors in his Major League career (.977 fielding percentage)... leads active players with 62 career pickoffs

\* Strung together 41.0 consecutive scoreless innings from June 13-July 10, 2014 which tied with Luis Tiant (1968) for the sixth longest streak in the expansion era

 Made his Major League debut on May 25, 2008, allowing just two runs in 6.0 innings against the Cardinals and fanned the first batter he faced (Skip Schumaker)...earned his first big league win on July 27, 2008 vs. Washington, tossing 6.0 scoreless innings in the Dodgers' 2-0 win

\* Honored with Major League Baseball's 2012 Roberto Clemente Award for his charitable endeavors…has been the Dodgers' nominee for the award in 2011, 2012 and 2014

\* Is a two-time recipient of the Dodgers' Roy Campanella Award, doing so in 2013-14

\* Selected by the Dodgers in the first round (seventh overall) in the 2006 First-Year Player Draft

## Year-By-Year

## 2020

- \* Produced a 6-2 record over 10 starts with a 2.16 ERA (14 ER/58.1 IP), striking out 62 batters and walking just eight as he limited opposing batters to a .194 (41-for-211) average
- \* Led the Dodgers' pitching staff in wins (six), innings (58.1), quality starts (6) and strikeouts (62)... ranked among the NL leaders (min. 55 IP) in wins (6, T-4th), ERA (2.16, 5th), opponents' batting average (.194, 5th) and WHIP (0.84, 2nd)
- \* Recorded four straight wins from Aug. 14 to Sept. 3, compiling a 0.69 ERA (2 ER/26.0 IP) with 29 strikeouts...gave up just ten hits and five walks while limiting hitters to a .115/.172/.218 slashline during that span
- \* With his 11 strikeouts against Seattle on August 20, the southpaw passed Don Drysdale on the Dodgers' all-time strikeout list, moving him into second place behind Don Sutton who leads with 2,696 punchouts...Kershaw's 2,526 career punchouts places him 36th on the all-time strikeouts list (next: Bartolo Colon, 2,535)
- \* Was stellar in the postseason, compiling a 4-1 record over five games (three quality starts)...garnered a 2.93 ERA (10 ER/30.2 IP) with 37 strikeouts and a .211 opponents' average (23-for-109), leading to a 0.91 WHIP and 10.86 strikeout-per-nine mark...won both of his World Series starts
- \* Improved his postseason career strikeout mark to 207, passing Justin Verlander (205 Ks), to become the Major League leader in career postseason punchouts

Five of his six wins came away from Dodger Stadium (8/2 at ARI, 8/14 at LAA, 8/20 at SEA, 8/27 at SF, 9/19 at COL)...in those five wins, the lefty limited the opposition to a .163/.189/.275 slashline and struck out 45 of the 159 batters he faced... is one of three Dodgers to record 13+ strikeouts in a playoff game, alongside Sandy Koufax (15, 10/2/1963 vs. NYY) and Carl Erskine (14, 10/2/1953 vs. NYY)...was slated to make his ninth-career Opening Day start, but started the campaign on the Injured List after coming up with a stiff back after working out two days before Opening Day

## 2019

- \* In his 12th Major League season, went 16-5 with a 3.03 ERA (60 ER/178.1 IP) and a 1.04 WHIP in 29 games (28 starts)... the Dodgers went 22-7 in his starts...recorded 22 quality starts
- \* Ranked among NL leaders in ERA (7th), wins (T-3rd), winning percentage (.762, 3rd), quality starts (T-3rd), opponents' batting average (.222, 8th), opponents' OBP (.269, 6th), WHIP (7th), walks per 9.0 innings (2.07, 10th) and strikeout-to-walk ratio (4.61, 8th)
- \* On Aug. 1, he passed Sandy Koufax with the 2,397th strikeout of his career to become the Dodgers' all-time strikeout leader as a left-handed pitcher. Kershaw finished the season with 2,464 career strikeouts, and sits in third place on the overall franchise list behind Don Sutton (2,696) and Don Drysdale (2,486)
- \* On August 14, he tossed 7.0 scoreless innings with 10 strikeouts and no walks against the Marlins, recording his 8th career start with 10+ strikeouts and zero walks or runs allowed...tied Pedro Martinez and Chris Sale for second most in the live-ball era, training only Randy Johnson (11) (source: STATS)

Posted a 10-2 record and a 2.89 ERA (33 ER/102.2 IP) in 16 starts at Dodger Stadium and a 6-3 record with a 3.21 ERA (27 ER/75.2 IP) in 13 road games (12 starts)...recorded 6.0 IP or more in 26 of his 28 starts, including his first 23 starts of the year which matched the longest run of his career in 2015... finished the season tied for most starts of at least 6.0 innings among National League hurlers (also Stephen Strasburg)...the Dodgers were victorious in each of Clayton Kershaw's first nine starts of the season, extending the win streak to 17 overall dating back to August 19, 2018... became the only pitcher since 1920 with three separate streaks of 13+ in his career, also reaching the feat in 2014 (13) and 2017 (16) (source: STATS)...held the opposition to a .222 batting average, limiting lefties to a .208 average and right handers to a .225 mark...had success at the plate, leading the Major Leagues with 15 sacrifice hits while also recording five hits including a double and an RBI...took the loss in Game 2 of the NLDS against Washington, allowing three earned runs on six hits in 6.0 innings of work... made a relief appearance in Game 5 of the NLDS, allowing two earned runs on two solo home runs while striking out a batter...started the season on the 10-Day IL with left shoulder inflammation and was activated on April 15, prior to his start against Cincinnati

## 2018

- \* Finished the regular season ranking among NL pitchers (min. 25 starts) in ERA (2.73, 4th), strikeout-to-walk ratio (5.34, 3rd), WHIP (1.04, 4th), opponents' on-base percentage (.264, 4th), opponents' OPS (.630, 8th) and opponents' batting average (.227, 11th)
- \* Was the Dodgers' Opening Day starter for the eighth consecutive year, tied with Don Drysdale for the most in franchise history, but took the loss after allowing one run in 6.0 innings on March 29 vs. SF

In 13 second half starts, he went 6-1 with a 2.73 ERA (26 ER/85.2 IP), striking out 77 batters against 12 walks, while posting a 1.00 WHIP and holding batters to a .227/.255/.365 slash line...since the All-Star break he ranked among NL pitchers (min. 75.0 IP) in fewest walks per nine innings (1.26, 2nd), strikeout to walk ratio (6.42, 5th), opponents' OBP (.255, 6th), innings pitched (85.2, 7th), WHIP (1.00, 8th), opponents' OPS (.620, 9th) and ERA (2.73, 10th)...held hitters to a .227 average, including a .223 mark against right-handed hitters... limited hitters to a .220 average with runners in scoring position...reached 2,000 career innings against the San Diego Padres on July 9, becoming just

the 13th Dodger in franchise history to reach that mark and the 11th active pitcher in the league to toss 2000.0 or more innings...went 2-3 with a 4.20 ERA (14 ER/30.0 IP) in six postseason games for the Dodgers, while holding batters to a .229/.280/.367 slash line and posting a 1.07 WHIP...earned the win against the Brewers in Game 5 of the NLCS reaching nine career postseason wins, the most in Dodger history...had two DL stints: May 6-31 (left biceps tendinitis) and June 1-23 (low back strain)

#### 2017

- \* Despite being limited to just 27 starts, he finished the season leading the National League in wins (18, T-1st ML), ERA (2.31, 2nd ML), strikeout-to-walk ratio (6.73, 3rd ML) and opponents' OBP (.246, 2nd ML)...also ranked among the best in the senior circuit in winning percentage (.818, 2nd), WHIP (0.95, 2nd), opponents' OPS (.604, 3rd), opponents' SLG (.357, 5th), strikeouts per nine innings (10.39, 5th) and strikeouts (202, 8th)...finished second in the National League Cy Young voting
- \* Held the opposition to a .212 average, which ranked fourth in the NL, including a .203 mark against right-handed hitters (5th, NL)...limited hitters to a .167 average with runners in scoring position, which ranked second best in the big leagues (min. 100 BFP), trailing just Chicago's Kyle Hendricks (.154)
- \* Selected to his seventh consecutive All-Star team (2011-17), making him the first Dodger to be named to seven straight All-Star Games since Steve Garvey who made eight consecutive appearances in the Midsummer Classic...did not participate in the All-Star game

Recorded a 12-game winning streak from May 6-Sept. 1, which was the longest winning streak in the big leagues... during that span he posted a 1.70 ERA (20 ER/106.0 IP) and limited batters to a .185 average, while punching out 131 batters against just 21 walks...won eight consecutive games from June 7-July 18 during that stretch, which matched his career-high (also: June 2-July 10, 2014)...according to Stats LLC., became just the fourth Dodger pitcher since 1913 to win at least 16 of his first 18 decisions in one season (16-2, 195 ERA), joining Freddie Fitzsimmons (16-2, 1940), Preacher Roe (16-2, 1951), and Don Newcombe (17-1, 1955)...obtained his 2,000th career strikeout in the second inning against Milwaukee on June 2, reaching the milestone in 1,837.2 innings, the fourth fastest all-time behind only Pedro Martinez (1715.1 IP), Randy Johnson (1734.0 IP) and Max Scherzer (1784.0)...was placed on the DL from July 24-Sept. 1 with a lower back strain...prior to his stint on the DL, he went 15-2 with a 2.04 ERA in 21 starts and led the big leagues in wins, ERA and innings pitched (141.1 IP, T-1st)...returned from the DL on Sept. 1 and went 3-2 with a 3.48 ERA (13 ER/33.2 IP) in six starts...was named National League Pitcher of the Week ending in July 9...appeared in six games (five starts) in the postseason victory in Game 1 of the World Series against the Astros, collecting the most all-time postseason wins in Dodger history

## 2016

- \* Among pitchers with 140.0 or more innings, he led the Majors with a 1.69 ERA, a .184 opponents' batting average, a 0.72 WHIP and a 15.64 strikeout-to-walk ratio with 172 strikeouts against just 11 walks in 149.0 innings
- \* His 15.64 strikeout-to-walk ratio was the highest mark ever for any MLB pitcher with 125.0 or more innings pitched in a single season...made six consecutive starts with 10 or more strikeouts and one walk or less (April 21-May 17), a modern MLB record

Limited by a mid-season back injury to just 21 starts, but earned his sixth consecutive All-Star selection, going 12-4 with a 1.69 ERA...was placed on the DL from June 27-Sept. 9 with a mild herniated disc in his lower back...went 11-2 with a 1.79 ERA (24 ER/121.0 IP) in 16 starts prior to the injury, which caused him to miss the All-Star Game...after returning from the disabled list on Sept. 9, he went 1-2 with a 1.29 ERA (4 ER/28.0 IP) in five starts...was named the NL's May Pitcher of the Month...appeared in five games (four starts) in the postseason, going 2-1 with a 4.44 ERA (12 ER/24.1 IP) and picking up the save in the Dodgers' NLDS Game 5 win at Washington

## <u>2015</u>

- \* Went 16-7 with a 2.13 ERA in a career high-tying 33 starts in his fifth consecutive All-Star season
- \* His 301 strikeouts ranking as the fourth highest single-season total in franchise history behind Sandy Koufax's 1965 (382 SO), 1966 (317 SO) and 1963 (306 SO) seasons...marked his first time leading the Majors in Ks...tied his single-game career high with 15 strikeouts in a complete-game victory over the Giants on Sept. 2
- \* Also ranked among the big league leaders in wins (16, 11th), ERA (2.13, 3rd), innings pitched (232.2, 1st), opponents' batting average (.194, 3rd), WHIP (0.88, 3rd), complete games (4, T-1st), pickoffs (10, 1st) and shutouts (3, T-1st)
- \* Strung together 37.0 consecutive scoreless innings from July 3-Aug. 1
- \* Selected as the National League's July Pitcher of the Month
- \* Made his fifth consecutive Opening Day start on April 6 vs. San Diego, allowing three runs in 6.0 innings in a nodecision

Tossed 8.0 innings of one-run ball on Sept. 24, 2014 at San Francisco in the Dodgers' division-clinching win... according to Elias, Kershaw became the second pitcher in MLB history to throw a shutout with one hit or less in a division clincher (other: Mike Scott, Sept. 25, 1986 no-hitter, HOU vs. SF)...went1-1 with a 2.63 ERA (4 ER/13.2 IP) in the NLDS vs. the Mets, losing Game 1 and picking up the win in Game 4

- \* Topped the Majors with 21 wins (21-3) and a 1.77 ERA in 27 starts, as he became the first-ever pitcher to win four consecutive MLB ERA titles, en route to being named National League Most Valuable Player and unanimously winning his second consecutive and third career Cy Young Award
- \* Also honored with the Players Choice Awards for Marvin Miller Man of the Year, MLB Player of the Year and Outstanding National League Pitcher, a selection as both Sporting News' and Baseball America's MLB Player of

the Year and the Warren Spahn Award as the game's top left-hander

- \* Earned 18 of 30 first-place MVP votes to become the 11th pitcher in the Cy Young Era (since 1956) to win the award
- \* Received all 30 first-place Cy Young votes, making him the 14th pitcher to win by a unanimous vote in the NL
- \* Led the Majors with an .875 winning percentage (21-3), the second-highest mark ever by a Dodger (min. 20 starts), behind only Preacher Roe's .880 winning percentage (22-3) in 1951...also topped the Majors with a 0.86 WHIP and six complete games, while ranking among the NL leaders in strikeouts (239, 3rd), opponents' batting average (.196, 2nd), shutouts (2, T-3rd) and strikeout-to-walk ratio (7.71, 1st)
- \* Was selected to his fourth consecutive All-Star Game

Posted a career-best 11-game winning streak from June 2-Aug. 10...selected as the National League's Pitcher of the Month in June (6-0, 0.82 ERA) and July (4-0, 1.07)...strung together 41.0 consecutive scoreless innings from June 13-July 10, the longest run of his career and tied for the fifth-longest streak in the Expansion Era...took a perfect game bid into the seventh inning, retiring the game's first 18 hitters before Corey Dickerson reached on a Hanley Ramirez throwing error, and struck out a career-high 15 batters on 107 pitches in the Dodgers' 8-0 win in his first-career no-hitter on June 18 vs. Colorado...picked up NL Player of the Week honors twice, the week of his no-hitter, June 16-22, and Sept. 8-14...made his fourth consecutive Opening Day start and picked up the win in the Dodgers' 3-1 victory over the D-backs on March 22 at the Sydney Cricket Ground...missed 32 games on the disabled list from March 23-May 5 with a Teres Major strain...took the loss in NLDS Games 1 and 4 against St. Louis

## 2013

- \* Won his second-career Cy Young Award and his third consecutive MLB ERA title (1.83), going 16-9 in 33 starts and earning an All-Star selection
- \* Also led the Majors with a 0.92 WHIP, while ranking among the NL leaders in strikeouts (232, 1st), innings pitched (career-high 236.0, 2nd), wins (16, T-3rd), opponents' batting average (.195, 2nd), complete games (3, T-3rd), shutouts (2, T-1st) and pickoffs (7, 2nd)

Selected as the NL's July Pitcher of the Month and earned NL Player of the Week honors April 1-7...made his third consecutive Opening Day start with a shutout and a tie-breaking, eighth-inning home run against the Giants on April 1...went 1-2 with a 3.13 ERA (8 ER/23.0 IP) in four postseason starts...picked up the first postseason win of his career on Oct. 3 at Atlanta in Game 1 of the NLDS...tossed 17.0 consecutive scoreless innings without allowing an earned run (three unearned runs)

## 2012

- \* Led the Majors in ERA (2.53) for a second consecutive season and ranked second in the NL Cy Young voting, going 14-9 wtih a 2.53 ERA in 33 starts
- \* Ranked among the NL leaders in wins (14, T-16th), strikeouts (229, 2nd), opponents' batting average (.210, 2nd), innings pitched (227.2, 2nd), WHIP (1.02, 1st), pickoffs (11, 1st), quality starts (25, T-2nd) and home runs allowed per 9.0 innings (0.63, 6th)
- \* Finished second in the National League Cy Young voting
- \* Won 12 straight home decisions from May 2, 2011-April 27, 2012, tying Ed Roebuck (6/4/60-8/29/62) and Orel Hershiser (9/20/84-10/2/85) for the longest home winning streak in L.A. Dodger history

Named National League Player of the Week for the period of May 14-20...selected to his second consecutive All-Star Game via a selection by Manager Tony La Russa

#### <u> 2011</u>

- \* Had a breakout season, taking home the National League Cy Young Award, winning the league's pitching Triple Crown, playing in his first All-Star Game (selected via player ballot) and earning a Gold Glove Award
- \* Also picked up the Players' Choice Award for Outstanding NL Pitcher, selected as a Sporting News NL All-Star, won the Warren Spahn Award as the Majors' top left-hander and honored by the Negro Leagues Baseball Museum as the NL Pitcher of the Year with the Bullet Rogan Award
- \* In Cy Young voting, earned 207 overall points and 27 first-place votes (out of 32)...was the second-youngest Dodger to be honored with the award behind Fernando Valenzuela (20, 1981)
- \* Was the third different Dodger pitcher to win the Triple Crown, joining Dazzy Vance (1924) and Sandy Koufax (1963, 1965 and 1966), and led the Majors with a 2.28 ERA, tied with lan Kennedy for the NL lead with 21 wins and ranked first in the league with 248 strikeouts

Ranked among the NL leaders in opponents' batting average (.207, 1st), winning percentage (.808, 21-5, 2nd), innings pitched (233.1, 3rd), complete games (5, 3rd), shutouts (2, T-2nd) and WHIP (0.98, 1st)...made his first Opening Day start, becoming the fifth-youngest Opening Day starter in L.A. history at 23 years, 12 days...won the NL Pitcher of the Month in July and earned the league's Player of the Week, June 20-26

- \* Went 13-10 with a 2.91 ERA and led the team in wins, strikeouts (212), innings (204.1) and starts (32),..ranked fifth in the NL in strikeouts and his ERA ranked ninth among qualifying NL starters
- \* Ranked fifth in the Majors with a .214 opponents' batting average
- \* Tossed his first career complete game and shutout on Sept. 14 at San Francisco, allowing just four hits to beat the Giants 1-0...had started the most contests in franchise history (80) without a complete game

\* Allowed an average of just 0.57 home runs per 9.0 innings, the seventh-lowest mark in the NL…opposing hitters had just a .320 slugging percentage against him, which was the second-lowest mark on the Senior Circuit

### 2009

- \* Went 8-8 with a 2.79 ERA (5th NL), while striking out 185 batters (11th NL) in his first full MLB season
- \* Led all Major League pitchers by limiting hitters to a .200 average and a .282 slugging percentage
- \* Fanned a then career-high 13 batters in his second start of the season on April 15 vs. San Francisco...became the youngest pitcher in Los Angeles Dodger history to strike out 13 or more batters in a game

On Sept. 6, separated his non-throwing shoulder while shagging flies in the outfield during batting practice... missed nearly three weeks of action, before returning to the mound on Sept. 22 at Washington...tabbed as the Game 2 starter in the 2009 Division Series against the Cardinals and allowed just two runs in 6.2 innings...also started Game 1 of the 2009 LCS against Philadelphia

#### 2008

- \* The Majors' youngest player went 5-5 with a 4.26 ERA in 22 games (21 starts) over two stints in his first MLB action
- \* Burst onto the scene as a 19-year-old in Spring Training (turned 20 on March 19), joining big league camp the first week in March, but began the year at Double-A Jacksonville
- \* Made his MLB debut on May 25 vs. St. Louis, firing 6.0 innings of two-run ball in a no-decision (4-3 LA win in 10 innings)...at the time was the fourth-youngest starting pitcher in Los Angeles Dodger history at 20 years, 65 days

Earned his first big league win on July 27 vs. Washington, tossing 6.0 scoreless innings in the 2-0 Dodger win...with Jacksonville, went 2-3 with a 1.91 ERA in 13 games (11 starts)...was on the Dodgers' NLDS roster against the Cubs, but did not appear in a game...made two appearances in the NLCS against Philadelphia, allowing a run in 2.0 innings of work

### 2007

\* Went 8-7 with a 2.95 ERA in a combined 25 starts with Single-A Great Lakes and Double-A Jacksonville as the Dodgers' top rated prospect...limited opponents to a .201 average, the fifth-lowest average in all of minor league baseball

 ${\it Was a Midseason\, Midwest\, League\, All-Star\, and\, participated\, in\, the\, XM\, Radio\, All-Star\, Futures\, game\, 2006}$ 

- \* In his first pro season, went 2-0 with a 1.95 ERA in 10 games (eight starts) with the Gulf Coast League Dodgers
- \* Was selected as the 2006 Topps Minor League Player of the Year for the Gulf Coast League

## **Community Spotlight**

Kershaw was honored with the 2012 Roberto Clemente Award, which recognizes a MLB player who best represents the game of baseball through positive contributions on and off the field, including sportsmanship and community involvement, and with the MLB Players Association's 2014 Marvin Miller Man of the Year Award, given to the player whose excellence on and off the field most inspire others to higher levels of achievement. Along with his wife, Ellen, founded their non-profit, Kershaw's Challenge, in 2011, which works to transform atrisk communities and the lives of children by partnering with organizations both locally and abroad to renew hope, one life at a time. The foundation supports local charities in Los Angeles, partnering with The Dream Center, as well as charities in his hometown of Dallas (Mercy Street), Zambia, Africa (Arise Africa) and the Dominican Republic (Cure International). In addition to financial support, Kershaw has made numerous visits to each organization, where he's assisted with community outreach programs, run baseball clinics/camps and donated/distributed essential daily supplies like food and clothing. The Kershaws have hosted an annual charity fundraising event in Los Angeles for the past five years, with Clayton's Texas BBQ & Hoedown in 2012 and Ping Pong 4 Purpose in 2013-19, with proceeds benefitting Kershaw's Challenge and also hosted a charity event in Dallas the past five years. Kershaw's Challenge Live benefit concert. Kershaw has served as a charter member of the Taylor Hooton Foundation's "Advisory Board" of major-league players (since 2014). As an "Advisory Board" member, he has served as a role model for our nation's youth about the dangers of Appearance- and Performance-Enhancing Supplements

## **Personal**

Clayton Edward Kershaw...resides in Dallas with his wife, Ellen, and their daughter, Cali, and sons, Charley and Cooper...selected in the first round (7th overall) in the 2006 First-Year Player Draft and signed by Dodger scout Calvin Jones...graduated from Highland Park (TX) High School in 2006...is the school's all-time leader with 38 career wins...as a senior, went 12-0 with a 0.77 ERA, and struck out 139 batters in 64.0 innings...was selected by USA Today as the High School Baseball Player of the Year...also was named the Gatorade National Player of the Year for baseball...entering the 2006 draft, was ranked by Baseball America as the No. 6 overall prospect – and the No.1 high school pitching prospect – among draft-eligible players...was a high school football teammate of Los Angeles Rams quarterback Matthew Stafford.

					(	Care	er P	itc	hing	Reco	ord								
Year	Team	W-L	ERA		GS	CG	SHO												
2006	GCL Dodgers	2-0	1.95	10	8	0	0	1	37.0	28	10	8	0	0	5	54	8	0	.201
2007	Jacksonville	1-2	3.65	5	5	0	0	0	24.2	17	13	10	4	0	17	29	1	1	.193
	Great Lakes	7-5	2.77	20	20	0	0	0	97.1	72	39	30	5	2	50	134	8	0	.203
2008	LOS ANGELES	5-5	4.26	22	21	0	0	0	107.2	109	51	51	11	1	52	100	7	0	.265
	Jacksonville	2-3	1.91	13	11	0	0	0	61.1	39	19	13	0	0	19	59	7	2	.179
2009	LOS ANGELES	8-8	2.79	31	30	0	0	0	171.0	119	55	53	7	1	91	185	11	2	.200
2010	LOS ANGELES	13-10	2.91	32	32	1	1	0	204.1	160	73	66	13	7	81	212	5	2	.214
2011	LOS ANGELES	21-5	2.28	33	33	5	2	0	233.1	174	66	59	15	3	54	248	5	1	.207
2012	LOS ANGELES	14-9	2.53	33	33	2	2	0	227.2	170	70	64	16	5	63	229	6	2	.210
2013	LOS ANGELES	16-9	1.83	33	33	3	2	0	236.0	164	55	48	11	3	52	232	12	2	.195
2014	LOS ANGELES	21-3	1.77	27	27	6	2	0	198.1	139	42	39	9	2	31	239	7	2	.196
	Chattanooga	0-0	1.80	1	1	0	0	0	5.0	6	2	1	0	0	2	9	0	0	.286
	Rancho Cucamono		1.80	1	1	0	0	0	5.0	2	1	1	1	0	1	6	0	0	.118
2015	LOS ANGELES	16-7	2.13	33	33	4	3	0	232.2	163	62	55	15	5	42	301	9	3	.194
2016	LOS ANGELES	12-4	1.69	21	21	3	3	0	149.0	97	31	28	8	2	11	172	5	3	.184
	Rancho Cucamono	,	0.00	1	1	0	0	0	3.0	1	0	0	0	0	0	5	0	0	.111
2017	LOS ANGELES	18-4	2.31	27	27	1	0	0	175.0	136	49	45	23	0	30	202	4	2	.212
0010	Oklahoma City	0-1	1.80	1	1	0	0	0	5.0	2	1	1	1	0	0	8	0	0	.125
2018	LOS ANGELES	9-5	2.73	26	26	0	0	0	161.1	139	55	49	17	2	29	155	10	0	.227
2019	LOS ANGELES	16-5	3.03	29	28	0	0	0	178.1	145	63	60	28	2	41	189	7	1	.222
	Tulsa	0-0	3.00	1	1	0	0	0	6.0	5	2	2	2	0	0	6	0	0	.238
0000	Oklahoma City	0-0	4.15	1	1	0	0	0	4.1	4	2	2	1	0	2	6	0	0	.267
	LOS ANGELES	6-2	2.16	10	10	0	0	0	58.1	41	18	14	8	1 74	8	62	0	0	.194
		175-76 175-76	2.43	357 357	354 354	25 25	15 15	0	2333.0 2333.0	1756 1756	690 690	631	181 181	34 34	585 585	2526 2526	88	20	.208
-	League - 7 years	12-11	2.43	54	50	0	0	1	248.2	176	89	68	14	2	96	316	24	3	.196
IVIII IUI	League - 7 years	12-11	2.40		reer				n Pit			cor			90	310	24	J	.190
Year	Team	W-L	ERA	G	GS	CG													
2008	NLCS: LA vs. PHI	0-0	4.50	2	0	0		0		2.0	1	1	1	0	0	2	1	0	0
2008	NLDS: LA vs. STL	0-0	2.70	1	1	0		0		6.2	9	2	2	1	0	1	4	1	0
2009	NLCS: LA vs. PHI	0-0	9.45	2	1			0	-	6.2	5	7	7	2	1		6	3	0
2013	NLDS: LA vs. ATL	1-0	0.69	2	2	U		U				1		_	- 1				
2010	NLCS: LA vs. STL	0-2	6.30			0		Ω	0 1			3	1	Ω	Λ	1		2	
2014	NLDS: LA vs. STL	0-2		2				0		3.0	6	3	1	0	0		18	2	0
		0-2		2	2	0		0	0 1	3.0 0.0	6 12	8	7	0	0	3	18 10	2	0
2015		0-2	7.82	2	2	0		0	0 1	3.0 0.0 2.2	6 12 12	8 11	7 11	0	0	3 2	18 10 19	2	0
	NLDS: LA vs. NYM	1-1	7.82 2.63	2	2 2 2	0		0 0	0 1 0 1 0 1	3.0 0.0 2.2 3.2	6 12 12 7	8 11 4	7 11 4	0 3 2	0 0	3 2 5	18 10 19	2 1 0	0 0
	NLDS: LA vs. NYM NLDS: LA vs. WAS	1-1 1-0	7.82 2.63 5.84	2 2 3	2 2 2 2	0 0 0		0 0 0 0	0 1 0 1 0 1	3.0 0.0 2.2 3.2 12.1	6 12 12 7 15	8 11 4 8	7 11 4 8	0 3 2 0	0 0	3 2 5 3	18 10 19 19	2 1 0 0	0 0 0
2016	NLDS: LA vs. NYM NLDS: LA vs. WAS NLCS: LA vs. ChC	1-1 1-0 1-1	7.82 2.63 5.84 3.00	2 2 3 2	2 2 2 2 2	0 0 0 0		0 0 0 0	0 1 0 1 0 1 1 0 1	3.0 0.0 2.2 3.2 12.1 2.0	6 12 12 7 15 9	8 11 4 8 5	7 11 4 8 4	0 3 2 0 2	0 0 0	3 2 5 3 1	18 10 19 19 19 10	2 1 0 0	0 0 0 0
2016	NLDS: LA vs. NYM NLDS: LA vs. WAS NLCS: LA vs. ChC NLDS: LAD vs. ARI	1-1 1-0 1-1 1-0	7.82 2.63 5.84 3.00 5.68	2 2 3 2	2 2 2 2 2 1	0 0 0 0 0 0		0 0 0 0 0	0 1 0 1 0 1 1 0 1	3.0 0.0 12.2 3.2 12.1 2.0 6.1	6 12 12 7 15 9	8 11 4 8 5 4	7 11 4 8 4 4	0 3 2 0 2 4	0 0 0 0 0	3 2 5 3 1 3	18 10 19 19 19 10 7	2 1 0 0 0	0 0 0 0 0
2016	NLDS: LA vs. NYM NLDS: LA vs. WAS NLCS: LA vs. ChC NLDS: LAD vs. ARI NLCS: LAD vs. ChC	1-1 1-0 1-1 1-0 1-0	7.82 2.63 5.84 3.00 5.68 2.45	2 2 3 2 1 2	2 2 2 2 2 2 1 2	0 0 0 0 0 0 0		0 0 0 0 0	0 1 0 1 0 1 0 1 0 0 0 0 0 0 0 0 0 0 0 0	3.0 0.0 2.2 3.2 12.1 2.0 6.1 11.0	6 12 12 7 15 9 5	8 11 4 8 5 4 3	7 11 4 8 4 4 4 3	0 3 2 0 2 4 2	0 0 0 0 0 0	3 2 5 3 1 3 2	18 10 19 19 19 10 7	2 1 0 0 0 0	0 0 0 0 0
2016 2017	NLDS: LA vs. NYM NLDS: LA vs. WAS NLCS: LA vs. ChC NLDS: LAD vs. ARI NLCS: LAD vs. ChC WS: LAD vs. HOU	1-1 1-0 1-1 1-0 1-0 1-0	7.82 2.63 5.84 3.00 5.68 2.45 4.02	2 3 2 1 2 3	2 2 2 2 2 1 1 2 3	0 0 0 0 0 0		0 0 0 0 0 0	0 1 0 1 0 1 1 0 1 0 0 0 1 0 1 0 1 0 0 1 0	3.0 0.0 2.2 3.2 12.1 2.0 6.1 11.0	6 12 12 7 15 9 5 7	8 11 4 8 5 4 3 7	7 11 4 8 4 4 3 7	0 3 2 0 2 4 2 2	0 0 0 0 0 0 0 0 0	3 2 5 3 1 3 2 5	18 10 19 19 19 10 7 9	2 1 0 0 0 0 0	0 0 0 0 0 0 0 0 0 0
2016 2017	NLDS: LA vs. NYM NLDS: LA vs. WAS NLCS: LA vs. ChC NLDS: LAD vs. ARI NLCS: LAD vs. ChC WS: LAD vs. HOU NLDS: LAD vs. ATL	1-1 1-0 1-1 1-0 1-0 1-0	7.82 2.63 5.84 3.00 5.68 2.45 4.02 0.00	2 2 3 2 1 2 3 1	2 2 2 2 2 1 2 3 1	0 0 0 0 0 0		0 0 0 0 0 0 0	0 1 1 0 1 0 1 0 0 0 1 0 0 0 1 0 0 0 1 0 0 0 1 0 0 0 1 0 0 0 1 0 0 0 1 0 0 0 1 0 0 0 0 1 0	3.0 0.0 2.2 3.2 12.1 2.0 6.1 11.0 5.2 8.0	6 12 12 7 15 9 5 7 9	8 11 4 8 5 4 3 7	7 11 4 8 4 4 3 7	0 3 2 0 2 4 2	0 0 0 0 0 0 0	3 2 5 3 1 3 2 5 0	18 10 19 19 19 10 7 9 17 3	2 1 0 0 0 0 0 0	0 0 0 0 0 0 0 0 0 0 0
2016 2017	NLDS: LA vs. NYM NLDS: LA vs. WAS NLCS: LA vs. ChC NLDS: LAD vs. ARI NLCS: LAD vs. ChC WS: LAD vs. HOU NLDS: LAD vs. ATL NLCS: LAD vs. MIL	1-1 1-0 1-1 1-0 1-0 1-0 1-0	7.82 2.63 5.84 3.00 5.68 2.45 4.02 0.00 4.09	2 2 3 2 1 2 3 1 3	2 2 2 2 2 2 1 2 3 1 2	0 0 0 0 0 0 0		0 0 0 0 0 0 0	0 1 0 1 0 1 1 0 1 0 0 1	3.0 0.0 2.2 3.2 12.1 2.0 6.1 11.0 5.2 8.0	6 12 12 7 15 9 5 7 9	8 11 4 8 5 4 3 7 0 6	7 11 4 8 4 4 3 7 0 5	0 3 2 0 2 4 2 2 0	0 0 0 0 0 0 0 0	3 2 5 3 1 3 2 5 0 4	18 10 19 19 19 10 7 9 17 3 13	2 1 0 0 0 0 0 0	0 0 0 0 0 0 0
2016 2017 2018	NLDS: LA vs. NYM NLDS: LA vs. WAS NLCS: LA vs. ChC NLDS: LAD vs. ARI NLCS: LAD vs. HOU WS: LAD vs. HOU NLDS: LAD vs. ATL NLCS: LAD vs. MIL WS: LAD vs. BOS	1-1 1-0 1-1 1-0 1-0 1-0 1-0 1-1 0-2	7.82 2.63 5.84 3.00 5.68 2.45 4.02 0.00 4.09 7.36	2 2 3 2 1 2 3 1 3 2	2 2 2 2 2 1 2 3 1	0 0 0 0 0 0 0 0		0 0 0 0 0 0 0	0 1 0 1 0 1 1 0 1 0 0 0 0 1	3.0 0.0 2.2 3.2 12.1 2.0 6.1 11.0 5.2 8.0 11.0	6 12 12 7 15 9 5 7 9 2 9	8 11 4 8 5 4 3 7 0 6 9	7 11 4 8 4 4 3 7 0 5	0 3 2 0 2 4 2 2 0 1 3	0 0 0 0 0 0 0 0 0	3 2 5 3 1 3 2 5 0 4 3	18 10 19 19 19 10 7 9 17 3 13	2 1 0 0 0 0 0 0 0	0 0 0 0 0 0 0 0 0 0 0 0 0 0
2016 2017 2018 2019	NLDS: LA vs. NYM NLDS: LA vs. ChC NLDS: LAD vs. ARI NLCS: LAD vs. ChC WS: LAD vs. HOU NLDS: LAD vs. ATL NLCS: LAD vs. ATL NLCS: LAD vs. BOS NLDS: LAD vs. WAS	1-1 1-0 1-1 1-0 1-0 1-0 1-1 0-2 0-1	7.82 2.63 5.84 3.00 5.68 2.45 4.02 0.00 4.09 7.36 7.11	2 2 3 2 1 2 3 1 3 2 2 2 2 2 2 2 2 2 2 2	2 2 2 2 2 1 2 3 1 2 2 1 2	0 0 0 0 0 0 0 0		0 0 0 0 0 0 0 0	0 1 0 1 0 1 1 0 1 0 0 0 0 1 0 0 0	3.0 0.0 2.2 3.2 12.1 2.0 6.1 11.0 5.2 8.0 11.0 6.1	6 12 12 7 15 9 5 7 9 2 9 14 8	8 11 4 8 5 4 3 7 0 6 9 5	7 11 4 8 4 4 3 7 0 5 9 5	0 3 2 0 2 4 2 2 0 1 3 2	0 0 0 0 0 0 0 0 0 0	3 2 5 3 1 3 2 5 0 4 3 1	18 10 19 19 19 10 7 9 17 3 13 10 5	2 1 0 0 0 0 0 0 0 0	0 0 0 0 0 0 0 0
2016 2017 2018 2019	NLDS: LA vs. NYM NLDS: LA vs. ChC NLDS: LAD vs. ARI NLCS: LAD vs. ChC WS: LAD vs. HOU NLDS: LAD vs. HOU NLDS: LAD vs. MIL WS: LAD vs. MIL WS: LAD vs. WAS NLDS: LAD vs. WAS	1-1 1-0 1-1 1-0 1-0 1-0 1-0 1-1 0-2	7.82 2.63 5.84 3.00 5.68 2.45 4.02 0.00 4.09 7.36	2 2 3 2 1 2 3 1 3 2	2 2 2 2 2 2 1 2 3 1 2 2 2	0 0 0 0 0 0 0 0		0 0 0 0 0 0 0	0 1 0 1 0 1 1 0 1 0 0 0 0 0 0	3.0 0.0 2.2 3.2 12.1 2.0 6.1 11.0 5.2 8.0 11.0	6 12 12 7 15 9 5 7 9 2 9	8 11 4 8 5 4 3 7 0 6 9	7 11 4 8 4 4 3 7 0 5	0 3 2 0 2 4 2 2 0 1 3	0 0 0 0 0 0 0 0 0	3 2 5 3 1 3 2 5 0 4 3	18 10 19 19 19 10 7 9 17 3 13	2 1 0 0 0 0 0 0 0	0 0 0 0 0 0 0 0
2016 2017 2018 2019	NLDS: LA vs. NYM NLDS: LA vs. ChC NLDS: LAD vs. ARI NLCS: LAD vs. ChC WS: LAD vs. HOU NLDS: LAD vs. ATL NLCS: LAD vs. ATL NLCS: LAD vs. BOS NLDS: LAD vs. WAS	1-1 1-0 1-1 1-0 1-0 1-0 1-0 1-1 0-2 3 0-1 1-0	7.82 2.63 5.84 3.00 5.68 2.45 4.02 0.00 4.09 7.36 7.11	2 2 3 2 1 2 3 1 3 2 2 1	2 2 2 2 2 2 1 2 3 1 2 2 2 1 1 2 1 1 1 1	0 0 0 0 0 0 0 0 0		0 0 0 0 0 0 0 0 0	0 1 0 1 0 1 1 0 1 0 0 0 0 0 0	3.0 0.0 2.2 3.2 12.1 2.0 6.1 11.0 5.2 8.0 11.0 6.1 8.0	6 12 12 7 15 9 5 7 9 2 9 14 8 3	8 11 4 8 5 4 3 7 0 6 9 5 0	7 11 4 8 4 4 3 7 0 5 9 5	0 3 2 0 2 4 2 2 0 1 3 2	0 0 0 0 0 0 0 0 0 0 1 0 0 2 0	3 2 5 3 1 3 2 5 0 4 3 1	18 10 19 19 10 7 9 17 3 13 10 5	2 1 0 0 0 0 0 0 0 0	0 0 0 0 0 0 0 0
2016 2017 2018 2019	NLDS: LA vs. NYM NLDS: LA vs. WAS NLCS: LA vs. ChC NLDS: LAD vs. ARI NLCS: LAD vs. ChC WS: LAD vs. HOU NLDS: LAD vs. MIL NLCS: LAD vs. MIL WS: LAD vs. BOS NLDS: LAD vs. WAS NLDS: LAD vs. WAS NLWC: LAD vs. MIL NLDS: LAD vs. SD NLCS: LAD vs. SD	1-1 1-0 1-1 1-0 1-0 1-0 1-0 1-1 0-2 3 0-1 1-0	7.82 2.63 5.84 3.00 5.68 2.45 4.02 0.00 4.09 7.36 7.11 0.00 4.50	2 2 3 2 1 2 3 1 3 2 2 2 1 1 3	2 2 2 2 2 2 1 2 3 1 2 2 2 1 1 1 1 1 1 1	0 0 0 0 0 0 0 0 0 0			0 1 1 0 1 1 0 0 0 0 0 0 0 0 0 0 0 0 0 0	3.0 0.0 2.2 3.2 12.1 2.0 6.1 11.0 5.2 8.0 11.0 6.1 8.0 6.0	6 12 12 7 15 9 5 7 9 2 9 14 8 3 6	8 11 4 8 5 4 3 7 0 6 9 5 0 3	7 11 4 8 4 4 3 7 0 5 9 5 0 3	0 3 2 0 2 4 2 2 0 1 3 2 0 2	0 0 0 0 0 0 0 0 1 0 0 2	2 5 3 1 3 2 5 0 4 3 1 1 1 0	18 10 19 19 10 7 9 17 3 13 10 5 13 6	2 1 0 0 0 0 0 0 0 0 0 0	
2016 2017 2018 2019 2020	NLDS: LA vs. NYM NLDS: LA vs. ChC NLDS: LAD vs. ARI NLCS: LAD vs. ChC WS: LAD vs. HOU NLDS: LAD vs. ATL NLCS: LAD vs. MIL NS: LAD vs. BOS NLDS: LAD vs. MIL NLDS: LAD vs. MIL NLDS: LAD vs. MIL NLDS: LAD vs. ATL WS: LAD vs. TH	1-1 1-0 1-1 1-0 1-0 1-0 1-0 1-1 0-2 0-1 1-0 0-1 2-0	7.82 2.63 5.84 3.00 5.68 2.45 4.02 0.00 4.09 7.36 7.11 0.00 4.50 7.20	2 3 2 1 2 3 1 3 2 2 2 1 1 1 2 2	2 2 2 2 1 2 3 1 2 2 1 1 1 1 1 1 1	0 0 0 0 0 0 0 0 0 0			0 1 0 1 0 1 1 0 1 0 0 0 0 0 0 0 0 0 0 0 0	3.0 0.0 0.2 3.2 12.1 2.0 6.1 11.0 5.2 8.0 11.0 6.1 8.0 6.0 5.0 11.2	6 12 12 7 15 9 5 7 9 2 9 14 8 3 6 7	8 11 4 8 5 4 3 7 0 6 9 5 0 3 4 3 4 3	7 11 4 8 4 4 3 7 0 5 9 5 0 3 4 3	0 3 2 0 2 4 2 2 0 1 3 2 0 2 1 3	0 0 0 0 0 0 0 0 0 0 0 0 0 0 0 0 0 0 0	3 2 5 3 1 3 2 5 0 4 3 1 1 0 1 1 3	18 10 19 19 19 10 7 9 17 3 13 10 5 13 6 4	2 1 0 0 0 0 0 0 0 0 0 0 0 0 0 0 0 0 0 0	
2016 2017 2018 2019 2020	NLDS: LA vs. NYM NLDS: LA vs. ChC NLDS: LAD vs. ChC NLDS: LAD vs. ARI NLCS: LAD vs. ChC WS: LAD vs. HOU NLDS: LAD vs. MIL NLCS: LAD vs. MIL NLCS: LAD vs. WAS NLWC: LAD vs. MIL NLDS: LAD vs. SD NLDS: LAD vs. SD NLCS: LAD vs. ST NLCS: LAD vs. ATL WS: LAD vs. ATL WS: LAD vs. TB	1-1 1-0 1-1 1-0 1-0 1-0 1-0 1-1 0-2 3 0-1 1-0 1-0 0-1	7.82 2.63 5.84 3.00 5.68 2.45 4.02 0.00 4.09 7.36 7.11 0.00 4.50 7.20	2 3 2 1 2 3 1 3 2 2 1 1 1 1	2 2 2 2 2 1 2 3 1 2 2 1 1 1 1 1 1 1 1	0 0 0 0 0 0 0 0 0 0 0 0			0 1 1 0 1 1 1 1 1 1 1 1 1 1 1 1 1 1 1 1	3.0 0.0 0.2 3.2 12.1 2.0 6.1 11.0 5.2 8.0 11.0 6.1 8.0 6.0 5.0 11.2	6 12 12 7 15 9 5 7 9 2 9 14 8 3 6 7	8 11 4 8 5 4 3 7 0 6 9 5 0 3 4	7 11 4 8 4 4 4 3 7 0 5 9 5 0 3 4	0 3 2 0 2 4 2 2 0 1 3 2 0 2	0 0 0 0 0 0 0 0 0 0 2 0 0	3 2 5 3 1 3 2 5 0 4 3 1 1 0 1 1 0 1 1 3 5 5	18 10 19 19 10 7 9 17 3 13 10 5 13 6 4	2 1 0 0 0 0 0 0 0 0 0 0 0 0	
2016 2017 2018 2019 2020 Postse WC To	NLDS: LA vs. NYM NLDS: LA vs. WAS NLCS: LAV vs. ChC NLDS: LAD vs. ARI NLCS: LAD vs. ChC WS: LAD vs. HOU NLDS: LAD vs. MIL NLCS: LAD vs. MIL NLCS: LAD vs. MIL NLCS: LAD vs. MIL NLCS: LAD vs. MIL NLDS: LAD vs. MS NLWC: LAD vs. MS NLWC: LAD vs. SD NLCS: LAD vs. SD NLCS: LAD vs. TL WS: LAD vs. TB	1-1 1-0 1-1 1-0 1-0 1-0 1-0 1-1 0-2 0-1 1-0 0-1 2-0 13-12	7.82 2.63 5.84 3.00 5.68 2.45 4.02 0.00 4.09 7.36 7.11 0.00 4.50 7.20 2.31	2 3 2 1 2 3 1 3 2 2 1 1 1 1 1 2 3 7	2 2 2 2 1 2 3 1 2 2 1 1 1 1 1 1 1 2 3 3	0 0 0 0 0 0 0 0 0 0 0 0 0 0 0 0 0 0 0			0 1 0 1 0 1 1 0 0 0 0 0 0 0 0 0 0 0 0 0	3.0 0.0 0.2 3.2 12.1 2.0 6.1 11.0 5.2 8.0 11.0 6.1 8.0 6.0 5.0 11.2	6 12 12 7 15 9 5 7 9 2 9 14 8 3 6 7 7	8 11 4 8 5 4 3 7 0 6 9 5 0 3 4 3 4 3 3 4 3 5 9 9 9 9 9 9 9 9 9 9 9 9 9 9 9 9 9 9	7 11 4 8 4 4 3 7 0 5 9 5 0 3 4 3 4 3	0 3 2 0 2 4 2 2 0 1 3 2 0 2 1 1 3 2 1	0 0 0 0 0 0 0 0 0 0 0 0 0 0 0 0 0 0 0	3 2 5 3 1 3 2 5 0 4 3 1 1 0 1 1 3 5 5	18 10 19 19 10 7 9 17 3 13 10 5 13 6 4 14 207	2 1 0 0 0 0 0 0 0 0 0 0 0 0 0 0 0 0 0 0	0 0 0 0 0 0 0 0 0 0 0 0 0 0 0 0 0 0 0
2015 2016 2017 2018 2019 2020 Postse WC To LDS To LCS To	NLDS: LA vs. NYM NLDS: LA vs. WAS NLCS: LA vs. ChC NLDS: LAD vs. ARI NLCS: LAD vs. ChC WS: LAD vs. HOU NLDS: LAD vs. MIL NLCS: LAD vs. WAS NLW: LAD vs. MIL WS: LAD vs. MIL WS: LAD vs. WAS NLWD: LAD vs. WAS NLWD: LAD vs. SD NLCS: LAD vs. TB eason Totals tals	1-1 1-0 1-1 1-0 1-0 1-0 1-0 1-1 0-2 3 0-1 1-0 0-1 2-0 13-12 1-0	7.82 2.63 5.84 3.00 5.68 2.45 4.02 0.00 4.09 7.36 7.11 0.00 4.50 7.20 2.31 4.19	2 2 3 2 1 2 3 1 3 2 2 1 1 1 1 2 3 7	2 2 2 2 2 1 2 3 1 2 2 1 1 1 1 1 2 2 3 1 1	0 0 0 0 0 0 0 0 0 0 0 0 0 0 0 0 0 0 0			0 1 1 0 1 1 1 1 1 1 1 1 8 0 1 1 8 1 8 1	3.0 0.0 0.0 0.2 2.2 2.3 3.2 12.1 2.2 6.1 11.0 5.2 8.0 11.0	6 12 12 7 15 9 5 7 9 2 9 14 8 3 6 7 7 153 3	8 11 4 8 5 4 3 7 0 6 9 5 0 3 4 3 4 3 4 3 0 0 0 0 0 0 0 0 0 0 0 0	7 11 4 8 4 4 3 7 0 5 9 5 0 3 4 3 8 8	0 3 2 0 2 4 2 2 0 1 3 2 0 2 1 1 2 1 1 2 0 1 2 0 1 1 1 1 2 0 1 1 1 1	0 0 0 0 0 0 0 0 0 0 0 0 0 0 0 0 0 0 0	3 2 5 3 1 3 2 5 0 4 3 1 1 1 0 1 3 5 5 5 7 1 1 1 1 1 1 1 1 1 1 1 1 1 1 1 1	18 10 19 19 19 10 7 9 17 3 13 10 5 13 6 4 14 207 13	2 1 0 0 0 0 0 0 0 0 0 0 0 0 0 0 0 0 0 0	0 0 0 0 0 0 0 0 0 0

#### Career Single-Game Bests

Low-Hit Complete Game: Most Innings Pitched Starter: Most Innings Pitched Reliever: Most Earned Runs Allowed:

WS Totals

0, June 18, 2014 vs. COL 9.0 (25x), last: July 9, 2017 vs. KC 2.0, Sept. 22, 2009 at WAS

9, April 26. 2009 at COL

4.46

Most Walks: Longest Winning Streak: Longest Losing Streak:

Most Strikeouts:

15 (2x), last: Sept. 2, 2015 vs. SF 6 (3x), last: April 25, 2018 vs. MIA 12 games, May 6-Sept. 1, 2017 3 (6x), last: Aug 25- Sept 6, 2019

			Career Field	ing Record			
Position	PCT		PO				
Pitcher	.978	347	65	330	9	404	15
	Career Transa	ctions			Injured	l List	

- · June 6, 2006: Drafted by the Los Angeles Dodgers in the 1st round (7th pick) of the 2006 amateur draft. Player signed June 20, 2006.
- · March 23-May 5, 2014 (teres major strain)
- · June 27-Sept. 9, 2016 (mildly herniated disc, lower back)
- · July 24- Sept. 1, 2017 (lower back strain)
- · May 6 May 31, 2018 (left biceps tendinitis)
- · June 1 June 23, 2018 (lower back strain)
- · March 25 April 15, 2019 (left shoulder inflammation)
- · July 23 Au. 2, 2020 (stiff back)



# Corev

**RHP**| 46

## @coreyknebel

Bats: Right Throws: Right Height: 6-3 Weight: 224 Opening Day Age: 29

Born: November 26, 1991 in Denton, TX

Resides: Denton, TX

**Acquired:** Trade from the Milwaukee Brewers in exchange for LHP Leo

Crawford on December 2, 2020

ML Debut: June 12, 2012



## Career Highlights

- All-Star reliever enters his first season with Los Angeles after being acquired in a December 2020 trade with the Brewers
- ' In six Major League seasons, has gone 6-11 with 57 saves and a 3.31 ERA in 239 games
- \* During the course of his career, has limited opposing hitters to a .216 batting average and has proven to be tough on left-handers, holding them to a .192/.294/.330 slashline
- \* Has been at his best during the Postseason, going 1-0 with one save and a 0.90 ERA (1 ER/10.0) in nine appearances, all in 2018...held opponents to a .069 batting average (2-for-29) with a 0.50 WHIP
- <sup>t</sup> Had a career year and was selected as an All-Star in 2017, tying for the MLB lead among relievers with 126 strikeouts and ranking among the NL relief leaders in ERA (1.78, 6th), opponents' batting average (.180, 6th) and saves (39, T-3rd) in a NL-high 76 appearances
- \* Made his MLB debut on May 24, 2014 with Detroit at Texas with 1.0 inning of relief (1.0 IP, 2 H, 3 R, 2 BB, K)...picked up his first big league win on Sept. 17, 2016 with the Brewers vs. the Cubs with two strikeouts in a scoreless frame in Milwaukee's 2-1 victory…earned the first save of his career on Aug. 23, 2016 vs. Colorado with a 1.0 scoreless inning to close out a 6-4 Brewers win
- Selected by the Tigers in the first round (39th overall) of the 2013 First-Year Player Draft out of the University of Texas

## Year-By-Year

## 2020

- \* Posted a 6.08 ERA in 15 appearances for the Brewers, striking out 15 in 13.1 innings
- \* Placed on the IL with a strained hamstring from Aug. 20-Sept. 8
- \* Acquired by the Dodgers in exchange for LHP Leo Crawford on Dec. 2

- \* Missed the entire 2019 season after suffering a torn ulnar collateral ligament in his right elbow during **Spring Training**
- \* Underwent "Tommy John" surgery on 4/3, performed by Dr. Neal ElAttrache

- \* Went 4-3 with a 3.58 ERA and 16 saves in 57 relief appearances with Milwaukee, holding opponents to a .194 batting average with 88 strikeouts in 55.1 innings...ranked among the NL relief leaders in strikeouts (88, T-6th) and strikeouts per 9.0 innings (14.31, 3rd)
- \* Was 16-for-19 in save opportunities (84.2%)...retired 41 of 57 first batters faced (71.9%) and stranded 10 of 11 inherited runners (90.9%)
- \* Posted a 5.08 ERA over his first 41 appearances (22 ER/39.0 IP) and was optioned on Aug. 24 to Triple-A Colorado Springs, where he appeared in 1 game
- \* Returned to the Brewers on Sept. 2 and named NL Reliver of the Month for September/October after

making 16 consecutive scoreless appearances (16.1 IP) to finish the season...was the winning pitcher in the NL Central tie-breaker game on 10/1 at Chicago

\* Appeared in nine postseason games, going 1-0 a 0.90 ERA and one save

#### 2017

- \* Selected as a National League All-Star after going 1-4 with a 1.78 ERA and 39 saves in 76 relief appearances with Milwaukee...was named Brewers Most Valuable Pitcher as voted on by members of the Milwaukee Chapter of the BBWAA
- \* His 126 strikeouts tied the Red Sox's Craig Kimbrel for the Major League lead among relievers and broke the franchise record for relievers in a season (since broken by Josh Hader in 2018)
- \* Also ranked among Major League relievers in K/9IP (3rd, 14.92 / 1st in NL), saves (T4th, 39), appearances (T5th, 76 / T1st in NL) and ERA (9th, 1.78)...held opponents to a .180 batting average, which was sixth among NL relievers (17th in MLB)
- \* His 45 consecutive appearances with a strikeout from April 3-July 15 broke the single-season Major League record for relievers...the previous mark was held by Hall of Famer Bruce Sutter (39g in 1977) His 45 consecutive appearances with a strikeout broke the Major League record for relievers to begin a season...the previous mark was held by Aroldis Chapman (37g in 2014)...had 46 consecutive appearances with a strikeout dating back to the 2016 season, which ranked second all-time among relievers (Aroldis Chapman, 49g, 2013-14)
- \* Became the closer in May, recording his first save of the season on May 14 vs. New York-NL and went 39-for-45 in save opportunities (86.7%)...converted 21 consecutive saves from July 22-Sept. 19
- \* Was named National League Reliever of the Month for August after posting 15 scoreless appearances (13sv, 15.1ip, 21k)...his 13 saves in August set a franchise record for a calendar month

#### 2016

- \* Went 1-4 with two saves and a 4.68 ERA in 35 relief appearances during his during two stints with Milwaukee
- \* Notched his first Major League save on Aug. 23 vs. Colorado
- \* Began the year on the 15-day disabled list with a left oblique strain...was reinstated on June 9 after rehab at Single-A Brevard County and Triple-A Colorado Springs

#### 2015

\* Went 0-0 wit<mark>h a 3.22 ERA i</mark>n 48 relief appearances during his first seaso<mark>n with the Bre</mark>wers

Had 58 strikeouts in 50.1 innings as opponents batted .232...went 1-2 with a 4.70 ERA and 6 saves in 16 games at Triple-A Colorado Springs...was traded from Texas to Milwaukee, along with INF Luis Sardiñas and RHP Marcos Diplan, in exchange for RHP Yovani Gallardo and cash on Jan. 19

## 2014

- \* Saw his first big league action, making eight appearances in two stints with the Tigers (6.23 ERA), and combining to go 5-1 with a 2.18 ERA in 34 minor league appearances…entered the season rated by Baseball America as the seventh best prospect in the Detroit organization
- \* Was dominant in the minors, holding opponents to a .152 average with a 0.99 WHIP and striking out 63 in 45.1 innings
- \* Made his Major League debut on May 24 vs. Texas (1.0 IP, 2 H, 3 R, 2 BB, K)...his first career strikeout was Chris Gimenez
- \* Was traded to Texas, along with RHP Jake Thompson, in exchange for RHP Joakim Soria on July 23, and assigned to Triple-A Round Rock...was placed on the disabled list on 8/18 (elbow injury) and did not pitch the rest of the year

## 2013

Spent his first pro season at Single-A West Michigan and went 2-1 with a 0.87 ERA and 15 saves in 31 relief appearances...had 41 strikeouts in 31.0 innings while opponents batted .133...following the season, pitched for the Mesa Solar Sox in the Arizona Fall League

## **Personal**

Corey Andrew Knebel...last name is pronounced "kuh-NAY-bull"...married to Danielle.....the couple has two daughters, Ledger and Halstyn...was the Brewers' 2018 nominee for the Roberto Clemente Award... attended Bastrop (TX) High School for three years before graduating from Georgetown (TX) High School...also played basketball in high school...attended the University of Texas, where he was the closer for three seasons and collected 37 saves, the second-most in school history (Huston Street - 41)...was a First Team All-Big 12 Conference selection in 2011 and 2012...selected by the Tigers in the first round (39th overall) of the 2013 First -Year Player Draft.

					(	Car	eer P	itch	ning F	leco	rd								
Year	Team	W-L	ERA	G	GS	CG	SHO	SV	IP	Н	R	ER							
2013	West Michigan	2-1	0.87	31	0	0	0	15	31.0	14	4	3	0	0	10	41	4	0	.133
2014	Erie	3-0	1.20	11	0	0	0	1	15.0	8	4	2	1	0	8	23	1	0	.154
	Round Rock	1-0	3.75	9	0	0	0	0	12.0	9	5	5	2	1	5	20	0	0	.205
	Toledo	1-1	1.96	14	0	0	0	2	18.1	6	4	4	0	2	9	20	1	0	.109
	DETROIT	0-0	6.23	8	0	0	0	0	8.2	11	7	6	0	0	3	11	1	0	.306
2015	Col Springs	1-2	4.70	16	0	0	0	6	15.1	14	8	8	1	0	7	22	1	0	.246
	MILWAUKEE	0-0	3.22	48	0	0	0	0	50.1	44	18	18	8	2	17	58	1	0	.232
2016	Brevard Co.	0-0	0.00	2	1	0	0	0	3.0	2	0	0	0	0	1	6	0	0	.182
	Col. Springs	1-0	1.32	11	2	0	0	2	13.2	5	2	2	0	0	3	14	0	0	.122
	MILWAUKEE	1-4	4.68	35	0	0	0	2	32.2	32	20	17	3	1	16	38	1	0	.252
2017	MILWAUKEE	1-4	1.78	76	0	0	0	39	76.0	48	15	15	6	2	40	126	2	0	.180
2018	Biloxi	0-0	0.00	3	0	0	0	0	2.2	1	0	0	0	0	1	4	0	0	.111
	Col. Springs	0-0	0.00	1	0	0	0	0	1.0	1	0	0	0	0	1	1	0	0	.250
2019	MILWAUKEE	4-3	3.58	57	0	0	0	16	55.1	38	23	22	7	4	22	88	0	0	.194
2020	MILWAUKEE	0-0	6.08	15	0	0	0	0	13.1	15	9	9	4	0	8	15	0	0	.278
Major	League- 6 years	6-11	3.31	239	0	0	0	57	236.1	188	92	87	28	9	106	336	5	0	.216
Minor	League- 5 years	9-4	1.93	98	3	0	0	26	112.0	60	27	24	4	3	45	151	7	0	.159

				Car	eer	Post	seas	on P	itchi	ng R	eco	rd						
Year	Team	W-L	ERA	G	GS	CG	SHO	SV										
2018	NLDS: MIL vs. COL	0-0	0.00	3	0	0	0	0	3.0	0	0	0	0	0	1	4	0	0
	NLCS: MIL vs. LAD	1-0	1.29	6	0	0	0	1	7.0	2	1	1	0	1	2	10	0	0
Posts	eason Totals	1-0	0.90	9	0	0	0	0	10.0	2	1	1	0	1	3	14	0	0
LDS T	otals	0-0	0.00	3	0	0	0	0	3.0	0	0	0	0	0	1	4	0	0
LCS To	otals	1-0	1.29	6	0	0	0	1	7.0	2	1	1	0	1	2	10	0	0

## **Career Single-Game Bests**

Low-Hit Complete Game: --Most Innings Pitched Starter: ---

Most Innings Pitched Reliever: 2.0, (9x), last, Sept. 15, 2020 vs. STL
Most Earned Runs Allowed: 4, (2x), last, August 9, 2018 vs. SD

Most Strikeouts: Most Walks: Longest Winning Streak: Longest Losing Streak:

6, Sept. 15, 2020 vs. STL 3, (4x), last, August 9, 2018 vs. SD 2 games, (2x), last, Sept. 23 - Oct. 1, 2018 4 games, - Sept. 10, 2016 - July 8, 2017

		G	areer Field	ing Record			
Position	PCT	G	PO				
Pitcher	.946	239	14	21	2	37	0

## **Career Transactions**

- · June 6, 2013: Drafted by the Detroit Tigers in the 1st round (39th pick) of the 2013 amateur draft. Player signed June 17, 2013.
- $\cdot$  July 23, 2014: Traded by the Detroit Tigers with Jake Thompson to the Texas Rangers for Joakim Soria.
- · January 19, 2015: Traded by the Texas Rangers with Marcos Diplan (minors) and Luis Sardinas to the Milwaukee Brewers for Yovani Gallardo and cash.
- $\cdot$  December 2, 2020: Traded by the Milwaukee Brewers to the Los Angeles Dodgers for Leo Crawford.

#### Injured List

- · April 2 -June 4, 2016 (strained left oblique)
- · April 6 August 23, 2018 (left hamstring)
- · March 27 November 4, 2019 (right elbow surgery)
- $\cdot \, \text{August 20 September 8, 2020 (left hamstring strain)}$



## Gavin

## LUX

IF| 9

## @therealgavinlux

Bats: Left Throws: Right
Height: 6-2 Weight: 190

Opening Day Age: 23

Born: November 23, 1997 in Kenosha, WI

Resides: Kenosha, WI

Acquired: Drafted in the 1st round (20th overall) of the 2016 First Year

Player Draft out of Indian Trail HS (WI)

ML Service: 0.114

MLB Debut: September 2, 2019

## Career Highlights

\* 23-year-old second baseman enters his third Major League season and sixth season in the Dodger organization...owns a .210/.278/.377 slashline with six doubles, a triple, five home runs and 17 RBI in 42 Major League games

- \* Made his Major League debut on Sept. 2, 2019 vs. Colorado…went 2-for-5 with a double and lined a lead-off single in his first big league at-bat
- \* He is the first Dodger player in franchise history to score three runs in his Major League debut
- \* After launching a pinch-hit home run in his first career Postseason at-bat during the eighth inning of Game 1 of the NLDS, he is the youngest Dodger to homer in a postseason game at 21 years 314 days
- \* Named Baseball America's 2019 Minor League Player of the Year after hitting .347 (159-for-458) with 26 homers and 76 RBI in a combined 113 games between Double-A Tulsa and Triple-A Oklahoma City...became the third Dodger to win the award, joining Mike Marshall (1981) and Paul Konerko (1997)
- \* Awarded the 2019 Branch Rickey Minor League Player of the Year
- \* Named 2019 PCL Player of the Month for July after batting at a .435 clip (40-for-92) with eight doubles, four triples, seven homers and 26 RBI...led the league in average, OBP (.519) and OPS (1.356) while tying for the lead in runs (29) and triples (4)
- \* Selected to the 2019 Texas League All-Star Game and played in the 2019 Sirius XM Futures Game
- \* After a .324/.399/.514 season in 2018 was named a MILB.com Organization All-Star, Baseball America Minor League All-Star, Baseball American High Class-A All-Star and a Post-Season All-Star for the Rancho Cucamonga Quakes
- \* Signed with the team on June 17, 2016 after being drafted in the first round of the MLB Draft

## **Year-By-Year**

## <u> 2020</u>

- \* Split time between the Dodgers and the Alternative Training Site...made all defensive appearances at second base and hitting .175 with three homers and eight RBI
- \* Had a two home run game on September 8 at Arizona, his first multi-homer game of his career...his second home run of the game was in the 10th inning and helped secure the win

Each of his three home runs came against right-handed pitchers, posting a .189/.259/.396 slash line against righties...hit a 453 ft. two-run home run on September 18 at Colorado, the longest Dodger home run of the season (previous: 447 ft., Seager)

- \* After ranking as the No. 2 Minor League prospect by MLB Pipeline, made his Major League debut on Sept. 2 against Colorado...went 2-for-5 with a double and scored three runs...became the first rookie in Dodger history to score three runs in a Major League debut
- \* Slashed .240/.305/.400 with four doubles, a triple, two home runs and nine RBI in 23 Major League games
- \* Reached base in 15 of his 23 regular season games and notched a hit in 12 contests, including 10 in the last 17 games of the season

Collected five multi-hit efforts and ranked among the top NL rookies during September in runs (12, T-10th), hits (18, T-19th), doubles (4, T-11th), home runs (2, T-15th), RBI (9, T-12th), walks (7, T-11th), average (.240, 18th), OBP (.305, T-21st) and slugging (.400, 16th)...clubbed his first home run on Sept. 10 at Baltimore, ended the night going 3-for-4 with a double for his first three-hit game and multi-extra-base effort of his Major League career...became the youngest Dodger to homer in a Postseason game at 21 years and 314 days after launching a pinch-hit homer in his first career Postseason at-bat in the eighth inning of Game 1 of the NLDS...named Baseball America's Minor League Player of the Year after slashing a combined .347/.421/.607 with 25 doubles, eight triples, 26 homers and 76 RBI in 113 games between Double-A Tulsa and Triple-A Oklahoma City...also named Baseball America's Minor League All-Star for the PCL...recipient of the Dodgers' Branch Rickey Minor League Player of the Year award...earned PCL July Player of the Month honors after leading the league in average (.435), OBP (.519) and OPS (1.356) while tying for the lead in runs (29) and triples (4) with eight doubles, seven homers and 26 RBI during the span...selected to the 2019 Texas League All-Star Game and played in the 2019 Sirius XM Futures Game...began the season at Double-A Tulsa and was promoted to Triple-A Oklahoma City on June 27... played 91 games at shortstop between Tulsa and Oklahoma City, registering a .961 fielding percentage (13 E/776.0 INN)...saw action in 19 games at second base with a .988 fielding percentage (1 E/151.2 INN) and translated those numbers into a .970 fielding percentage (2 E/178.0 INN) at the big-league level across 22 games (19 games started) at second base...ranked fourth among all qualifying rookie second basemen during the month of September (minimum 17 games) in fielding percentage, total chances (67), putouts (27), assists (38) and zone rating (.765), while ranking third in innings (178.0) and second in games played (22)

#### 2018

\* Was named a 2018 MiLB.com Organizational All-Star, Baseball America Minor League All-Star and Postseason All-Star for his time in Rancho Cucamonga

Wrapped the season with a combined .234/.399/.514 slashline between Advanced-A Advanced Rancho Cucamonga (88 games) and Double-A Tulsa (28 games)...had a career-high 57 RBIs, 27 doubles, eight triples and 15 homers in 116 games...on April 27, as a member of the Rancho Cucamonga Quakes, drove in a career-best five RBI against the Lancaster JetHawks in a 14-9 win...promoted to Double-A Tulsa on Aug. 1, where he played in 28 games and hit .324/.408/.495 with four doubles, four home runs and nine RBI

### 2017

Spent his first full professional season with Single-A Great Lakes, slashing .244/.331/.362 with 14 doubles, eight triples, seven home runs and 39 RBI with 27 stolen bases...tied for fourth in the Midwest League in triples and tied for seventh with a team-leading 56 walks on the season...paced the team in runs scored (68), hits (106), triples (8) and stolen bases (27), while ranking second in total bases (157), third in RBI (39) and fifth in doubles (14)

#### 2016

Spent 48 games in the AZL and slashed .281/.365/.385 with 10 doubles, five triples and 18 RBI... promoted to Ogden on Aug. 31 and played eight games and three playoff games with the Raptors... batted .387 (12-for-31) with a trio of doubles and RBI, apiece, during the regular season...connected for three hits with one RBI in three playoff games against Orem

## Personal

Gavin Thomas Lux...resides in Kenosha, WI, where he graduated from Indian Trail High School in 2016... tabbed as the 33rd-best prospect in the 2016 June Draft by MLB.com...named the 2016 Wisconsin Gatorade Player of the Year...committed to Arizona State University before signing with the Dodgers after becoming the 20th overall pick in the 2016 First-Year Player Draft

						Cai	reer	Bat	ting	Red	ord									
Year	Team	AVG	G	AB	R	Н	2B	3B	HR	RBI	SH	SF	HP	BB	SO					
2016	Ogden	.387	8	31	7	12	3	0	0	3	0	0	0	3	8	1	0	.441	.484	0
	AZL Dodgers	.281	48	192	34	54	10	5	0	18	0	1	1	25	43	1	0	.365	.385	15
2017	Great Lakes	.244	111	434	68	106	14	8	7	39	3	5	3	56	88	27	10	.331	.362	24
2018	Tulsa	.324	28	105	21	34	4	1	4	9	0	0	1	14	20	2	2	.408	.495	6
	Rancho Cucamonga	.324	88	358	64	116	23	7	11	48	0	2	1	43	68	11	7	.396	.520	25
2019	Tulsa	.313	64	259	45	81	7	4	13	37	0	4	0	28	60	7	3	.375	.521	10
	Oklahoma City	.392	49	199	54	78	18	4	13	39	0	0	0	33	42	3	3	.478	.719	4
	LOS ANGELES	.240	23	75	12	18	4	1	2	9	0	0	0	7	24	2	0	.305	.400	2
2020	LOS ANGELES	.175	19	63	8	11	2	0	3	8	0	0	0	6	19	1	0	.246	.349	3
Major	League - 2 years	.210	42	138	20	29	6	1	5	17	0	0	0	13	43	3	0	.278	.377	5
Dodge	er Totals - 2 years	.210	42	138	20	29	6	1	5	17	0	0	0	13	43	3	0	.278	.377	5
Minor	League-3 years	.305	396	1578	293	481	79	29	48	193	3	12	6	202	329	52	25	.383	.483	84

				Car	eer	Pos	tsea	ose	ı Ba	tting	g Re	cor	d						
Year	Team	AVG																	
2019	NLDS: LAD vs. WAS	.222	4	9	1	2	0	0	1	1	0	0	0	1	6	0	0	.300	.556
2020	NLDS: LAD vs. SD	.000	1	1	0	0	0	0	0	0	0	0	0	0	1	0	0	.000	.000
Posts	eason Totals	.200	5	10	1	2	0	0	1	1	0	0	0	1	7	0	0	.273	.500
LDS T	otals	.200	5	10	1	2	0	0	1	1	0	0	0	1	7	0	0	.273	.500

## **Career Single-Game Bests**

 Most Hits:
 3, Sept 10, 2019 at BAL

 Most RBI:
 3, Sept 13, 2019 at NYM

 Most Home Runs:
 1 (2x), last: Sept 13, 2019

 Most Runs Scored:
 3, Sept 2, 2019 vs. COL

Most Stolen Bases: Most Walks: Longest Hitting Streak: 1 (2x): last, Sept 20, 2019 vs. COL 1 (7x), last: Sept 29, 2019 at SF 3 games, Sept 27, 2019 – Sept 29, 2019

Grand Slams: None

		C	areer Field	ling Record			
Position	PCT		P0				
Second base	.964	40	49	84	5	138	20
C	areer Trans	sactions			Injur	ed List	

June 9, 2016: Drafted by the Los Angeles Dodgers in the 1st round (20th pick) of the 2016 amateur draft

· No injuries at the Major League level



## Dustin A V

**RHP**| 85

## @d\_maydabeast

Bats: Right Throws: Right
Height: 6-6 Weight: 180
Opening Day Age: 23

Born: September 6, 1997 in Justin, TX

Resides: Justin, TX

Acquired: Drafted in the 3rd round of the 2016 First Year Player Draft from

Northwest HS (TX) **ML Service:** 0.059

MLB Debut: August 2, 2019

## Career Highlights

- \* Flame-throwing right-hander enters his third big league season with a 5-4 record and a 2.98 ERA in 26 Major League games (14 starts) with the Dodgers in 2019-20
- \* Has limited opponents to a .231 batting average in the Majors, including a .194 mark against righties
- \* Was the Dodgers' 2020 Opening Day starter vs. San Francisco after an injury sidelined Clayton Kershaw, becoming the first rookie to start LA's season-opener since Fernando Valenzuela in 1981
- \* Made his big league debut on August 2, 2019 against San Diego, allowing four runs (three earned) on nine hits in 5.2 innings, taking the loss in the Dodgers' 5-2 defeat
- \* Earned his first win on August 13, 2019 at Miami after tossing 5.2 innings of one-run ball, striking out five batters while allowing a walk
- \* Has an 24-17 mark with a 3.50 ERA in 78 games (73 starts) in four minor league seasons...has 394 strikeouts in 403.2 minor league innings
- Named 2018 California League Post-Season All-Star, as well as 2017 Midwest League Mid-Season All-Star
- Originally selected by the Dodgers in the third round of the 2016 First-Year Player Draft \*

## **Year-By-Year**

## 2020

- \* Spent the entire season with the Dodgers, going 3-1 in 12 games (10 starts) and ranking among the NL leaders (min. 50.0 IP) in ERA (2.57, 8th), opponents' batting average (.220, T-13th) and WHIP (1.09, T-12th)...ranked second among rookies in ERA (min. 40.0 IP)
- \* Averaged 99.1 MPH on his four-seam fastball, the fastest among MLB pitchers (min. 250 pitches)
- \* Was the Dodgers' Opening Day starter vs. San Francisco after an injury sidelined Clayton Kershaw, becoming the first rookie to start LA's season-opener since Fernando Valenzuela in 1981...allowed one run on seven hits and struck out four in 4.1 innings and did not factor in the decision in the Dodgers' 8-1 win
- \* Appeared in seven games (three starts) during the Dodgers' run to a World Championship, going 1-0 with a 4.22 ERA (5 ER/10.2 IP)...picked up the win in Game 1 of the NLDS vs. San Diego, striking out three in 2.0 hitless, scoreless innings of relief

## 2019

- \* In his first season with Los Angeles, he went 2-3 with a 3.63 ERA (14 ER/34.2 IP) in 14 games (four starts), posting a 1.10 WHIP and striking out 32 batters
- \* As a starter, he posted a 1-2 record with a 2.82 ERA (7 ER/22.1 IP), striking out 17 batters against only three walks while registering a 1.07 WHIP
- \* Made 10 relief appearances, posting a 1-1 record with a 5.11 ERA (7 ER/12.1 IP) and 15 strikeouts

Recorded a 10.0 inning scoreless inning streak from September 7-29, striking out 14 batters during that time...limited right-handed batters to a .188 average, compared to a .346 mark against lefties...made two relief appearances for the Dodgers against the Nationals during the NLDS, allowing one earned run in 3.1 innings while recording a strikeout...in the minors, split the season between Double-A Tulsa and Triple-A Oklahoma City, going a combined 6-5 with a 3.38 ERA (40 ER/106.2 IP) and 110 strike..

iouts...honored as a Mid-Season and Post-Season All-Star with Double-A Tulsa and was also selected to the U.S. team for the 2019 Futures Game...earned Pitcher of the Week honors with Double-A Tulsa for the period ending on June 23 and then again on July 28 with Triple-A Oklahoma City

#### 2018

- \* May compiled his best season as a professional, going 9-5 with a 3.39 ERA with 122 strikeouts in 132.2 innings across Advanced-A Rancho Cucamonga and Double-A Tulsa
- \* Began the season with Advanced-A Rancho Cucamonga, going 7-3 with a 3.29 ERA with 94 strikeouts in 98.1 innings
- \* Set career-highs in ERA, WHIP (1.108) and batting average against (.241)

Named California League Pitcher of the Week on May 27 after going 1-0 without allowing a run in five scoreless frames in the week of May 20th through the 27th...promoted to Double-A Tulsa on July 31 and finished the season with the Drillers...went 2-2 with a 3.67 ERA in six starts with Double-A Tulsa... dominated away from home, going 2-0 with a 1.77 ERA in three starts...limited hitters to a .130 batting average and 0.74 WHIP away from home

#### 2017

Combined to go 9-6 with a 3.63 ERA (54 ER/134.0 IP) in 25 games (24 starts) with Advanced-A Rancho Cucamonga and Single-A Great Lakes..struck out 128 batters against 27 walks...was selected as a Mid-Season All-Star as a member of the Loons

### 2016

In his first professional season, he went 0-1 with a 3.86 ERA (13 ER/30.1 IP) in 10 games (six starts) with Rookie-level AZL Dodgers

## Personal

Dustin Jake May...became engaged to his fiancé Millie during the 2020-21 offseason...starred at Northwest High School (Justin, TX), going 5-1 with a 1.50 ERA with 79 strikeouts in 56 innings his senior year and committed to play baseball at Texas Tech before signing with the Dodgers...drafted by Los Angeles in the 3rd round (101 overall) of the 2016 First-Year Player Draft out of Northwest High School.

						Car	eer F	itcl	ning F	Reco	rd								
Year	Team	W-L	ERA	G	GS	CG	SHO	SV	ΙP	Н	R	ER	HR						
2016	AZL Dodgers	0-1	3.86	10	6	0	0	1	30.1	37	16	13	0	3	4	34	3	0	.291
2017	Great Lakes	9-6	3.88	23	23	0	0	0	123.0	121	60	53	8	9	26	113	10	1	.249
	Rancho Cucamon	ga 0-0	0.82	2	1	0	0	0	11.0	6	3	1	0	0	1	15	0	0	.150
2018	Tulsa	2-2	3.67	6	6	0	0	0	34.1	27	14	14	0	4	12	28	4	0	.209
	Rancho Cucamon	ga 7-3	3.29	17	17	0	0	0	98.1	91	42	36	9	8	17	94	6	1	.241
2019	Tulsa	3-5	3.74	15	15	0	0	0	79.1	71	41	33	5	7	20	86	7	0	.237
	Oklahoma City	3-0	2.30	5	5	0	0	0	27.1	21	8	7	0	5	9	24	1	1	.212
	LOS ANGELES	2-3	3.63	14	4	0	0	0	34.2	33	17	14	2	4	5	32	0	0	.250
2020	LOS ANGELES	3-1	2.57	12	10	0	0	0	56.0	45	18	16	9	1	16	44	2	0	.220
Major	League - 2 years	5-4	2.98	26	14	0	0	0	90.2	78	35	30	11	5	21	76	2	0	.231
Dodge	er Totals - 2 years	5-4	2.98	26	14	0	0	0	90.2	78	35	30	11	5	21	76	2	0	.231
Minor	League- 4 years	24-17	3.50	78	73	0	0	1	403.2	374	184	157	22	36	89	394	31	3	.240

				Car	eer	Post	seas	on P	itchi	ng R	eco	rd						
Year	Team	W-L	ERA	G	GS	CG	SHO	SV	IP	Н	R	ER	HR	HBP	BB			ВК
2019	NLDS: LAD vs. WAS	0-0	2.70	2	0	0	0	0	3.1	3	1	1	0	0	1	1	0	0
2020	NLDS: LAD vs. SD	1-0	0.00	2	1	0	0	0	3.0	0	0	0	0	0	1	4	0	0
	NLCS: LAD vs. ATL	0-0	3.86	3	2	0	0	0	4.2	5	3	2	0	1	5	6	0	0
	WS: LAD vs. TB	0-0	9.00	2	0	0	0	0	3.0	5	3	3	1	0	0	3	0	0
Posts	eason Totals	1-0	3.86	9	3	0	0	0	14.0	13	7	6	1	1	7	14	0	0
LDS T	otals	1-0	1.42	4	1	0	0	0	6.1	3	1	1	0	0	2	5	0	0
LCS To	otals	0-0	3.86	3	2	0	0	0	4.2	5	3	2	0	1	5	6	0	0
WS To	otals	0-0	9.00	2	0	0	0	0	3.0	5	3	3	1	0	0	3	0	0

## Career Single-Game Bests

Low-Hit Complete Game:
Most Innings Pitched Starter:
Most Innings Pitched Reliever:
Most Earned Runs Allowed:

None 6.0, (3x), last, August 28, 2020 at TEX 5.1, Septemver 16, 2020 at SD 4, August 18, 2019 at ATL Most Strikeouts: Most Walks: Longest Winning Streak: Longest Losing Streak: 8, August 4, 2020 at SD 3, September 22, 2020 vs. OAK 2 games, Sept. 22, 2020 - current 2 games, August 18-26, 2019

		C	areer Field	ling Record			
Position	PCT	G	PO	А	Е	TC	DP
Pitcher	.917	26	1	10	1	12	0
	Career Trans	actions			Injure	d List	

June 10, 2016: Drafted by the Los Angeles Dodgers in the 3rd round of the 2016 amateur draft. Player signed June 20, 2016.

<sup>·</sup> No injuries at the Major League level



# MCKINSTRY

IF/OF | 8

## @zach\_mckin8

Bats: Left Throws: Right
Height: 6-0 Weight: 180
Opening Day Age: 25

Born: April 29, 1995 in Toledo, OH

Resides: Toledo, OH

Acquired: Drafted in the 33rd round of the 2016 First Year Player Draft out

of Central Michigan **ML Service:** 0.017

ML Debut: September 16, 2020

## Career Highlights

\* 25-year-old infielder enters his sixth professional season after making his Major League debut in 2020 and also serving as a member of the Dodgers Player Pool

\* Made his Major League debut on Sept. 16 at San Diego, pinch hitting for Justin Turner...later earned his first big league start and hit on Sept. 20 at Colorado, appearing in right field while roping a single and double

\* Had a breakout 2019 season, where he slashed a combined .300/.366/.516 and roped 24 doubles (career high), six triples (career high), 19 homers (career high) and 78 RBI (career high) with eight stolen bases in 121 games between Double-A Tulsa and Triple-A Oklahoma City

\* Garnered 2019 Mid-Season All-Star honors with Double-A Tulsa after slashing 279/.352/.455 with 16 doubles, four triples, 12 homers, 52 RBI and eight stolen bases in 95 games...ranked 17th in the league in slugging and OPS (.807) while ranking among the top Drillers in doubles (4th), triples (2nd), homers (5th), RBI (4th), stolen bases (2nd), walks (4th, 37) and total bases (3rd, 155)

\* Made his Triple-A debut on May 10 and collected a hit in 15 of his first 16 games, including seven consecutive games from May 10 to Aug. 10

\* Has logged the majority of his games at second base (1271.1 INN) at a .970 clip with 19 errors in 634 chances, 272 putouts, 343 assists and 75 double plays...has also spent time at third (832.0 INN, .933 FLD%), shortstop (621.1 INN, 944 FLD%) and 92.1 innings across the outfield (.926 FLD%)

## **Year-By-Year**

## 2020

\* Made his Major League debut against San Diego on Sept. 16, appearing as a pinch hitter for Justin Turner...also was a pinch hitter in games on Sept. 17 and Sept. 18 against San Diego

Started his first big league game in right field on Sept. 20 against Colorado, later recording his first ML hit with a double to left field...also stroked a single during that matchup...spent majority of the shortened season as a member of the Dodgers Player Pool, which practiced at USC throughout the year

## <u> 2019</u>

- \* Made his Triple-A debut on May 10 before spending the majority of the season with Double-A Tulsa...recalled to Triple-A OKC after slashing .279/.352/.455 with 16 doubles, four triples, 12 homers, 52 RBI and eight stolen bases in 95 games
- \* Promoted to Triple-A on Aug. 4 and collected a six-game hitting streak in his first week with the OKC Dodgers... went 13-for-23 (.565) with three doubles, two homers and 11 RBI...highlighted by a 4-for-4 effort on Aug. 9, when he connected on a career-high two homers and drove in six (career high) against Tacoma
- \* Continued his offensive tear and collected a hit in 15 of his first 16 games in the PCL...amassed a .482 average (27-for-56) during the span with six doubles, seven homers and 25 RBI with eight multi-hit efforts

Named a Mid-Season All-Star with Double-A Tulsa after sitting among the top of the club leaderboard in doubles (4th, 16), triples (2nd, 4), homers (5th, 12), RBI (4th, 52), stolen bases (2nd, 8), walks (4th, 37) and total bases (3rd, 155)...ranked 17th in the Texas League in slugging (.455) and OPS (.807)...capped his season with OKC slashing .382/.421/.753 with eight doubles, a pair of triples, seven homers and 26 RBI across 26 games...registered season highs in runs (70), hits (129), doubles (24), triples (6), homers (19), RBI (78), slugging (.516), OPS (.882) and total bases (222)...played a combined 52 games at second and posted a .974 fielding percentage with five errors in 191 total chances...also logged time at shortstop (46 games), third base (12 games) and outfield (10 games)

#### 2018

- \* Played across three levels of the Dodgers' farm system and slashed a combined .282/.403/.458 with 11 doubles, four triples, seven homers, 24 RBI and two stolen bases
- \* Began the season at Single-A Great Lakes, where he batted .377 with a pair of doubles and triples, three homers and eight RBI with two stolen bases...hit at a .415 clip over 13 road games, compared to batting .250 in five games at Dow Diamond

Assigned to Advanced-A Rancho Cucamonga on May 31 and continued to turn out strong offensive numbers in the form of a .308/.447/.473 slashline with seven doubles, a triple, two homers and eight RBI across 33 games... paced the Cal League with his .447 OBP and ranked among the top Quakes in average (5th, .308) and OPS (7th, .920)...promoted to Double-A Tulsa on July 24 and spent the remainder of the season hitting .193 with a pair of doubles, a triple, two homers and eight RBI across 25 games in his second career stint with the Drillers...placed on the seven-day IL on April 23 and spent time on the temporary inactive list from June 14 – 17

## 2017

\* In his first full season of professional baseball, slashed a combined .239/.331/.324 with 21 doubles, a triple, four homers, 33 RBI and seven stolen bases with Single-A Great Lakes and Rancho Cucamonga and Double-A Tulsa

Played 82 of his 114 games with Rancho Cucamonga after bouncing between the Quakes and Great Lakes (17) for the better part of the first half...finished the first half slashing .308/.478/.500 with seven doubles, a homer and three RBI in 17 games with Rancho Cucamonga...made his Double-A debut on June 9 and collected his first hit six games later, going 1-for-3 against Northwest Arkansas ...compiled a .947 fielding percentage across the diamond...logged the bulk of his innings at third base, turning in a .911 fielding percentage with 13 errors in 146 chances over 53 games across three levels of the system at the hot corner...also spent time at second base (49 games, .972 FLD%) and shortstop (7 games, .943 FLD%)...wrapped his time with Tulsa collecting back-to-back multi-hit efforts on June 29 (3-for-4, RBI) and July 31 (2-for-4, 3B, RBI)

#### 2016

Began his professional career with the AZL Dodgers...played in four games before ascending to Single-A Great Lakes for the remainder of the summer...in 41 games with the Loons, posted a .261/.350/.324 line with five doubles, a pair of triples and 14 RBI...ranked seventh on the team with six stolen bases and a .261 average, while finishing eighth in OBP (.350)...played 19 games at second and finished third on the squad with a .950 fielding percentage... also saw 18 games at third base (.965 FLD%) and five games at shortstop (.909 FLD%)

## Personal

Zachary McKinstry...born April 29, 1995 in Toledo, OH...attended North Side HS (IN)...rated the No. 21 prospect in the state of Indiana by Perfect Game before committing to Central Michigan University...selected to the 2015 Louisville Slugger Freshman All-American team and garnered Second Team All-MAC honors...started all 61 games at shortstop during the 2016 season and led the Chippewas in batting average (.325), hits (79), OBP (.415), at-bats (243), stolen bases (12) and assists (157)...appeared in one summer ball game in the Cape Cod League with Orleans before being selected by the Dodgers in the 33rd round of the 2016 First-Year Player Draft

						Car	eer	Bat	ting	Red	ord									
Year	Team	AVG	G	AB	R	Н	2B	3B	HR	RBI	SH	SF	HP	BB						
2016	Great Lakes	.261	41	142	18	37	5	2	0	14	2	1	5	15	29	6	1	.350	.324	7
	AZL Dodgers	.176	4	17	1	3	0	1	0	0	0	0	0	0	3	0	1	.176	.294	2
2017	Tulsa	.256	15	39	5	10	1	1	0	2	6	0	0	6	8	0	0	.356	.333	2
	Rancho Cucamonga	.226	82	319	39	72	13	0	3	28	1	1	5	29	87	5	2	.299	.295	17
	Great Lakes	.308	17	52	10	16	7	0	1	3	0	0	0	17	10	2	1	.478	.500	2
2018	Tulsa	.193	25	83	7	16	2	1	2	8	0	0	0	4	21	0	0	.230	.313	1
	Great Lakes	.377	18	53	12	20	2	2	3	8	0	0	3	16	16	2	1	.542	.660	3
2019	Tulsa	.279	95	341	53	95	16	4	12	52	1	2	3	37	74	8	8	.352	.455	16
	Oklahoma City	.382	26	89	17	34	8	2	7	26	0	0	0	6	18	0	1	.421	.753	3
2020	LOS ANGELES	.286	4	7	1	2	1	0	0	0	0	0	0	0	3	0	0	.286	.421	0
Major	League - 1 year	.286	4	7	1	2	1	0	0	0	0	0	0	0	3	0	0	.286	.421	0
Dodge	er Totals - 1 year	.286	4	7	1	2	1	0	0	0	0	0	0	0	3	0	0	.286	.421	0
Minor	League- 4 years	.270	356	1226	182	331	61	14	30	149	4	4	22	147	288	23	15	.416	.773	57

### Career Single-Game Bests

 Most Hits:
 2, Sept. 20, 2020 at COL
 Most Stolen Bases:

 Most RBI:
 -- Most Walks:

Most Home Runs: --- Longest Hitting Streak: 1 game, Sept. 20, 2020 -

Most Runs Scored: 1, Sept. 20, 2020 at COL Grand Slams: No

		C	areer Field	ing Record			
Position	PCT		PO				
Second base		1	-	-	-	-	-
Right Field	1.000	1	3	0	0	3	0
	Carper Trans	actions			Injure	dliet	

<sup>·</sup> July 5, 2016: Drafted in the 33rd round of the 2016 First Year Player Draft out of Central Michigan University.

<sup>·</sup> No Injuries at the Major League level



# Max M U N C Y

IF| 13

## @maxmuncy

Bats: Left Throws: Right
Height: 6-0 Weight: 215
Opening Day Age: 30

Born: August 25, 1990 in Midland, TX

Resides: Dallas, TX

Acquired: Signed as a free agent on April 28, 2017

ML Service: 4.027 ML Debut: April 25, 2015



## Career Highlights

\* Over five big league seasons with the Athletics (2015-16) and Dodgers (2018-20), he has hit .236 with 53 doubles, four triples, 87 homers and 221 RBI in 432 games

- \* Participated in the 2019 All-Star game at Progressive Field in Cleveland after his first All-Star selection of his career
- \* Had a breakout season in 2018, leading the Dodgers with 35 home runs (T-5th, NL) and a .582 slugging percentage...participated in the Home Run Derby and was selected for the NL's All-Star Final Vote, where he placed third
- \* Ended the longest World Series game in history (2018 Game 3) when he hit a walk-off home run in the 18th inning off of Red Sox pitcher Nathan Eovaldi
- \* Has appeared defensively at first base (207 games), second base (116 games) and third base (106 games), while also appearing in 17 games in right field and 10 games in left field
- \* Made his MLB debut on April 25, 2015 with Oakland vs. Houston, and picked up his first big league hit with a seventh-inning single off Scott Feldman
- \* Stroked his first career Major League home run on May 17, 2015 against the White Sox with a two-run shot off of Jeff Samardzija
- \* In 568 career minor league games, he has slashed .276/.382/.438 with 111 doubles, 12 triples, 62 home runs and 295 RBI
- Selected by Oakland in the fifth round of the 2012 First-Year Player Draft

## **Year-By-Year**

## 2020

- \* Led the Dodgers in games (58) and plate appearances (248)...his 39 walks were fifth-most in the NL
- \* Finished the season with 12 homers and 37 RBI, recording his third straight double digit homer output of his career
- \* Started 31 games at first base, 14 games at third base and 11 games at second base...the only other Major Leaguer to start double-digit games at all three of those positions was Colorado's Ryan McMahon
- \* Was fourth in the Majors in pitches per plate appearance (4.43)

Appeared in all 18 postseason games, batting .250 with three homers and 18 RBI....26 of his 80 postseason plate appearances reached a full count... his 4.61 pitches per plate appearance in the postseason matched his metric from the 2018 postseason...since 1988, his two performances rank 15th and 16th in that category walked 20 times, which is the second-most in any single postseason (behind Barry Bonds in 2002)

## 2019

\* Made his first Opening Day roster and hit his first Opening Day homer in his second season with the Dodgers...went on to slash .251/.374/.515 and set career high marks in games played (141), runs (101), hits (122), doubles (22), RBI (98), walks (90) and stolen bases (4) while matching his 2018 single season high

## of 35 homers

- \* Participated in the 2019 All-Star Game at Progressive Field in Cleveland after his first All-Star selection of his career
- \* Over his first two seasons with the Dodgers, leads the club in walks (169), ranks second in runs (176), homers (70), RBI (177), OBP (.381) and slugging (.545), fourth in hits (226) and sixth in doubles (39) and average (.256)...sits among the top leaders in the NL in homers (6th), walks (6th), slugging (8th), OBP (11th) RBI (T-15th) and runs (16th) during the span

Ranked 13th among NL second basemen (min. 70 G) with a .973 fielding percentage (6 E) across a career-high 520.1 innings at second...recorded his 100th career RBI with a sacrifice fly on March 31 against the Diamondbacks...set a new career-high with five RBI on June 28, going 2-for-4 with a homer and five RBI...collected a career-high four hits in his first career walk-off on Aug. 4 against Arizona... proceeded to launch his second career walk-off home run on Aug. 21 to send the Dodgers to their league-leading 11th walk-off victory of the season...compiled an 11-game on-base streak from Aug. 10-23, slashing .250/.423/.750 and hitting safely in nine-consecutive contests—going 9-for-33 with 10 runs, a pair of doubles, six homers and 12 RBI during the hitting streak...from June 11-24, reached a career-high 10 consecutive games registering a hit, including a pair of doubles, four homers, 11 RBI and 10 walks against six strikeouts at a .310/.442/.643 clip...saw his best offensive month during May, when he led the team in homers (7) with Joc Pederson and ranked second in RBI (18) with a .302/.391/.583 line...turned in reverse splits at the plate after collecting a career-high 157 at-bats against left-handed pitching for a .268 average, compared to a .242 mark against right-handed pitching (330 AB)...ranked 11th overall in the NL and seventh among all in-fielding left-handed bats in the category...turned in his strongest Postseason series numbers to-date after going 5-for-19 (.263) with four runs, a careerbest three homers and seven RBI with four walks against two strikeouts for a .391 OBP and 1.128 OPS...clubbed homers in back-to-back games during Games 2 and 3 of the NLDS...according to MLB Stats, he is the first Dodger player with three homers in consecutive Postseasons…over his last two Postseasons, he has homered six times, and sits in a three-way tie for second with Jose Altuve and Alex Bregman for most homers during the span...accrued a 5.7 WAR, which ranked seventh among NL position players

### 2018

- \* Saw his first action as a Dodger after entering the season as a non-roster invitee in big league camp... hit .263 with a .391 OBP, 35 homers and 79 RBI in 137 games with Los Angeles
- \*Led the Dodgers in both slugging percentage (.582) and home runs, which tied for fifth in the National League...among players with 375 or more at-bats, ranked among the NL's best in OBP (7th), SLG (2nd) and OPS (2nd), behind only the league's MVP Christian Yelich
- \* Batted .293 (27-for-92) and ranked second on the team with 79 RBI

Nearly made the All-Star team after finishing third in the NL's Final Vote, but still participated in the Home Run Derby where he won the first round against the Cubs' Javier Baez before being eliminated by the eventual champion Bryce Harper...appeared in all 16 of the Dodgers' Postseason games, going 10-for-50 (.200) with three homers and six RBI...ended the longest World Series game in history when he hit a walk-off home run in the 18th inning off of Red Sox pitcher Nathan Eovaldi to end Game 3...it was the longest World Series game in history in both time (seven hours and 20 minutes) and innings...had his contracted selected by the Dodgers from Triple-A Oklahoma City on April 17...slashed .313/.421/.563 in nine games with OKC

#### 2017

- \* Spent the entire season with Triple-A Oklahoma City, slashing .309/.414/.491 with 62 runs, 20 doubles, one triple, 12 homers and 44 RBI in 109 games
- \* Averaged .366 with runners in scoring position while posting a .309 mark with runners on base

Excelled against right-handed pitchers, as he posted a .323 average, compared to a .258 mark against lefties...made his first career pitching appearance, allowing just two hits over 2.1 scoreless innings over three relief appearances

## 2016

Split the season between Oakland and Triple-A Nashville, hitting .186 with two homers and eight RBI in 51 big league games over three stints with the A's...batted .251 with eight home runs and 26 RBI in 64 games with Triple-A Nashville...posted a .360 OBP

## 2015

- \* Saw his first big league action in his fourth professional season, batting .206 with three homers and nine RBI in 45 games over four stints with Oakland
- \* Made his MLB debut on April 25 vs. Houston, and picked up his first big league hit with a seventh-inning single off Scott Feldman
- \* Blasted his first big league homer off Jeff Samardzija on May 17 vs. the White Sox

Had only two plate appearances in the Majors vs. left-handed pitchers (0-for-1, BB) with his other 110 PA coming vs. righties...reached the Triple-A level for the first time, and appeared in 60 games with Nashville, batting .274 with four homers and 35 RBI

#### 2014

- \* Spent the entire campaign with Double-A Midland, earning a Texas League mid-season All-Star selection after hitting .264 with 23 doubles, seven homers and 63 RBI in 122 games
- \*Led the Texas League with a .385 OBP and 87 walks, which tied for fifth in all of minor league baseball...also ranked among the league's best in doubles (8th), RBI (3rd), hits (115, 10th) and OPS (.764, 9th)

Named Texas League Player of the Week for the week of July 14-20 after going 10-for-23 (.435) with six runs scored, one double, three home runs, 16 RBI and 10 walks...batted .237 with two home runs, three RBI, three walks and seven runs scored in nine postseason games to help Midland win the Texas League Championship

#### 2013

\* Began the year at Single-A Stockton and hit .285 with 21 home runs and 76 RBI in 93 games before earning a promotion to Double-A Midland July 14...hit .250 with the RockHounds and batted a combined .273 with 25 home runs and 100 RBI in 140 games overall

Tied for second in minor league baseball in games played and tied for 10th in RBI...led the A's farm system in home runs, RBI, walks (88) and total bases (249), ranked third in runs (89), hits (143) and extra base hits (53), fourth in slugging (.476) and fifth in on-base percentage (.381)...had a .400 on-base percentage with Stockton, which ranked fourth in the California League...was named to the Cal League mid-season All-Star team

#### 2012

Made his professional debut with Single-A Burlington and hit .275 with 20 doubles, two triples, four home runs and 23 RBI in 64 games...drew 41 walks for a .383 on-base percentage

## **Personal**

Maxwell Steven Muncy...resides in Keller, TX with his wife Kellie...graduated from Keller (TX) High School...attended Baylor University, where he was a Freshman All-American (2010), breaking Baylor freshman school records of HR (11) and RBI (53) and was a two-time All-Big 12 Conference selection at first base (2011 and 2012) for the Bears...selected by Oakland in the fifth round of the 2012 First-Year Player Draft and signed by scout Armann Brown.



						0		D - 1												
						Cai	eer	ват	ting	Rec	cora									
Year	Team	AVG		AB																
2012	Burlington	.275	64	229	34	63	20	2	4	23	0	3	1	41	37	3	1	.383	.432	6
2013	Midland	.250	47	172	22	43	12	2	4	24	0	1	0	24	34	0	1	.340	.413	6
	Stockton	.285	93	351	67	100	13	1	21	76	0	6	7	64	68	1	1	.400	.507	3
2014	Midland	.264	122	435	59	115	23	3	7	63	0	6	2	87	92	7	2	.385	.379	8
2015	OAKLAND	.206	45	102	14	21	8	1	3	9	0	1	0	9	31	0	0	.268	.392	6
	Nashville	.274	60	212	24	58	14	1	4	35	0	4	1	26	58	0	1	.350	.406	6
2016	OAKLAND	.186	51	113	13	21	2	0	2	8	0	0	0	20	24	0	0	.308	.257	1
	Nashville	.251	64	223	34	56	7	2	8	26	1	4	5	35	54	5	0	.360	.408	1
2017	Oklahoma City	.309	109	320	62	99	20	1	12	44	0	1	4	54	84	3	6	.414	.491	11
2018	LOS ANGELES	.263	137	395	75	104	17	2	35	79	0	2	5	79	131	3	0	.391	.582	13
	Oklahoma City	.313	9	32	7	10	2	0	2	4	0	0	0	6	5	0	0	.421	.563	2
2019	LOS ANGELES	.251	141	487	101	122	22	1	35	98	0	4	8	90	149	4	1	.374	.515	14
2020	LOS ANGELES	.192	58	203	36	39	4	0	12	27	0	2	4	39	60	1	0	.331	.389	4
Major	League-4 years	.236	432	1300	239	307	53	4	87	221	0	9	17	237	395	8	1	.359	.484	38
Dodge	er Totals-2 year	.244	336	1085	212	265	43	3	82	204	0	8	17	208	340	8	1	.372	.516	31
Minor	League-7 years	.276	568	1974	309	544	111	12	62	295	1	25	20	337	432	19	12	.382	.438	43

				Car	eer	Pos	tsea	asor	ı Ba	tting	, Re	cor	d						
Year	Team	AVG		AB			2B												
2018	NLDS: LAD vs. ATL	.182	4	11	4	2	0	0	2	4	0	0	0	6	5	1	0	.471	.727
	NLCS: LAD vs. MIL	.182	7	22	3	4	0	0	0	1	0	0	0	4	13	0	0	.308	.182
	WS: LAD vs. BOS	.235	5	17	3	4	1	0	1	1	0	0	0	2	5	0	0	.316	.471
2019	NLDS: LAD vs. WAS	.263	5	19	4	5	0	0	3	7	0	0	0	4	2	1	0	.391	.737
2020	NLWC: LAD vs. MIL	.000	2	5	0	0	0	0	0	0	0	0	0	2	4	0	0	.286	.000
	NLDS: LAD vs. SD	.273	3	11	3	3	1	0	0	2	0	0	0	4	2	0	0	.467	.364
	NLCS: LAD vs. ATL	.227	7	22	6	5	2	0	2	6	0	0	0	9	11	0	0	.452	.591
	WS: LAD vs. TB	.318	6	22	3	7	1	0	1	6	0	0	0	5	4	0	0	.444	.500
Posts	eason Totals	.233	39	129	26	30	5	0	9	27	0	0	0	36	46	2	0	.400	.481
LWC T	otals	.000	2	5	0	0	0	0	0	0	0	0	0	2	4	0	0	.286	.000
LDS To	otals	.244	12	41	11	10	1	0	5	13	0	0	0	14	9	2	0	.436	.634
LCS To	otals	.205	14	44	9	9	2	0	2	7	0	0	0	13	24	0	0	.386	.386
WS To	otals	.282	11	39	6	11	2	0	2	7	0	0	0	7	9	0	0	.391	.487

#### Career Single-Game Bests

 Most Hits:
 4, August 4, 2019 vs. SD

 Most RBI:
 4 (5x), last, August 29, 2020 at TEX

 Most Home Runs:
 2 (5x), last, July 24, 2020 vs. SF

 Most Runs Scored:
 3 (6x), last, July 24, 2020 vs. SF

Most Stolen Bases: Most Walks: Longest Hitting Streak: Grand Slams: 1 (8x), last, Sept. 25, 2020 vs. LAA 4 (2x), last: Sept 29, 2019 at SF 10 games, June 11, 2019 – June 22, 2019 1, Sept 24, 2019 (Reyes)

Career Fielding Record											
Position	PCT		PO								
First Base	.991	172	951	61	9	1021	76				
Second Base	.980	104	124	213	7	344	55				
Third Base	.906	90	191	146	18	191	5				
Left Field	1.000	10	4	0	0	4	0				
Right Field	1.000	17	27	1	0	28	0				

## **Career Transactions**

- · June 5, 2012: Drafted by the Oakland Athletics in the 5th round of the 2012 amateur draft. Player signed June 18, 2012.
- $\cdot$  March 31, 2017: Released by the Oakland Athletics.
- · April 28, 2017: Signed as a Free Agent with the Los Angeles Dodgers.

·February 6, 2020: Signed a three-year extension with Los Angeles with a club option.

#### Injured Lis

· August 29 - September 13, 2019 (right wrist fracture)



## Sheldon

## NEUSE

IF| 56

## @sheldonneuse

Bats: Right Throws: Right
Height: 6-0 Weight: 232
Opening Day Age: 26

Born: December 10, 1994 in Fort Worth, TX

Resides: Fort Worth, TX

Acquired: Trade with Oakland on February 12, 2021

ML Service: 0.032

MLB Debut: August 30, 2019

## Career Highlights

\* Was selected by Washington in the second round of the 2016 draft and spent a little over a year in the Nationals system before he was one of three players sent to Oakland in the Sean Doolittle/Ryan Madson trade on July 16, 2017

- \* Made his Major League debut with the A's in 2019 and hit .250 with seven RBI in 25 games
- Has hit .294 (460-for-1565) with 49 home runs and 247 RBI in 414 games in four seasons in the minor league
- \* Played for Mesa in the Arizona Fall League in 2017 and was named to the AFL All-Prospects team and the AFL Rising Stars Game
- \* Was traded to the Los Angeles Dodgers along with RHP Gus Varland in exchange for LHP Adam Kolarek and outfielder Cody Thomas

## **Year-By-Year**

## 2020

Batted .231 with three RBI in 13 games during Spring Training before he was optioned to Triple-A Las Vegas on March 8...was added to the A's 60-man player pool on June 29 but did not play in 2020...was on the Taxi Squad for the Aug. 10-12 road trip to Los Angeles (AL) and the Sept. 22-24 trip to Los Angeles (NL) as well as both postseason series.

#### 2019

Began the season at Triple-A Las Vegas and was batting .317 with 27 home runs and 102 RBI in 126 games when he was selected by Oakland on Aug. 29...hit .250 with no home runs and seven RBI in 25 games with the A's in his Major League debut...batted .120 with two RBI over his first 11 games, .355 with five RBI over his final 14 contests...hit .304 against right-handed pitchers compared to .212 against lefthanders...batted .200 with the bases empty, .333 with runners on...had a .333 average in 17 night games, .100 in eight day games...started 13 games at second base and two at third base...did not commit an error in 20 games as a second baseman but had one in five games at third (.938 fielding percentage)... was 0-for-3 with a walk as a pinch hitter...made nine starts batting eighth, six in the nine spot and one hitting seventh...made his big league debut Aug. 30 at New York (AL) with a start at designated hitter... drew a walk in his first plate appearance and went 0-for-3 ... started his career 0-for-9 before delivering a two-run double off Ryan Dull in the seventh inning on Sept. 1 at New York (AL) for his first ML hit and RBI...entered the game at second base in the resumption of the suspended game on Sept. 8 against Detroit and went 0-for-1...although the stats show up for the original May 19 date, Aug. 30 remains his debut...then had a career-high four hits Sept. 20 at Texas and added a career-high three RBI...was on the roster for the Wild Card game but did not play...was rated as the A's number seven prospect by Baseball America following the season...led the Pacific Coast League and tied for ninth in minor league baseball with 158 hits...also ranked fourth in the PCL in total bases (274), fifth in RBI (102) and runs (99), ninth in batting (.317) and tied for ninth in doubles (31)...had career highs in runs, hits, doubles, home runs (27), RBI, walks (56), extra base hits (60), on-base percentage (.389), slugging percentage (.550) and OPS (.939)...led the A's farm system in hits, ranked second in runs, RBI and total bases, third in doubles and home runs, fourth in extra base hits, batting (.317) and OPS, fifth in on-base percentage and slugging percentage and seventh in walks...was batting .252 with five home runs, 20 RBI and a .752 OPS over his first 40 games through May 21...then hit .353 with 21 home runs, 76 RBI and a 1.040 OPS over his final 80 contests... batted .391 with nine home runs and a 1.148 OPS against left-handed pitchers compared to .290 with 18 home runs and an .863 OPS against right-handers...his career minor league splits are .342 with a .994 OPS against lefties, .277 with a .749 OPS against righties...hit .247 with the bases

empty, .386 with 14 of his 27 home runs with runners on base...had a .342 batting average with runners in scoring position and is a .318 career hitter with RISP...hit .327 at home and .326 at night...started 92 games at third base, 16 at second base, eight at shortstop, five at designated hitter and three in left field...committed 10 errors as a third baseman for a .965 fielding percentage...also had three errors as a shortstop and one as a second baseman...was 1-for-2 (.500) with a home run and a RBI as a pinch hitter...hit in every spot in the order except first, eighth and ninth...saw his most action with 45 games batting fifth and 42 in the six spot...had a career-high tying four strikeouts April 7 at El Paso...stole two bases in a game for the first time in his career on April 16 at Sacramento...had a season-high three RBI in back-to-back games on April 24 and 25 against El Paso...was hitting .308 over his first 19 games through April 25...went 15-for-40 (.375) with 10 runs scored and 12 RBI during a 10-game hitting streak from May 22 to 31...walked three times June 7 against San Antonio, the first three-walk game of his career...went 23-for-33 (.697) with two four-hit games, four three-hit games and a two-hit game over an eight-game stretch from June 13 to 21...the four hit games on June 18 at Memphis and June 21 against Sacramento were the third and fourth of his minor league career...batted .384 with 26 runs scored, nine doubles, six home runs, 22 RBI and 16 walks in 25 games in June...had a .466 on-base percentage and .657 slugging percentage for a 1.120 OPS...then hit .345 with six home runs and 26 RBI in 26 games in July...had a season-high 14-game hitting streak from July 23 to Aug. 7 (25-for-57, .439)...that lifted his overall batting average to .330, which was his highest mark outside the first three games of the season...had his third hitting streak of 10 or more games when he went 15-for-41 (.366) with five home runs and 13 RBI over a 10-game stretch from Aug. 13 to 23...homered in three straight games from Aug. 20 to 22 and slugged eight home runs in 25 games in August.

## 2018

Made his Triple-A debut in 2018 and spent the entire season at Nashville...batted .263 with five home runs and 55 RBI in 135 games...had career highs in games, at bats (499) and strikeouts (172) and matched his best in triples (3)...had a career-low .304 on-base percentage...tied for the Pacific Coast League lead in games played, ranked second in strikeouts and fourth in at bats...hit .321 with two home runs, 29 RBI and a .774 OPS in 49 games after the All-Star Break...batted .311 against left-handed pitchers compared to .247 against right-handers...had a .861 OPS against lefties, .595 against righties... his average improved to .276 with runners in scoring position...batted .281 at night, .169 during the day... appeared in 130 games at third base and one each at second base and shortstop...made 24 errors as a third baseman for a .935 fielding percentage...also committed one error at shortstop...went 0-for-1 as a pinch hitter and was 4-for-15 (.267) in four games at designated hitter...batted sixth 56 times and hit .306 in 21 games batting seventh...had a streak of 28 consecutive games with at least one strikeout from April 26 to May 27 (48 strikeouts total)...batted .315 with five home runs and 38 RBI over his final 74 contests beginning June 14...had five straight multiple hit games from June 14 to 18 (10-for-23, .435)... hit .306 in 25 games in June and then batted .306 in 29 games in July...hit safely in 21 of 22 games from July 16 to Aug. 10 ... went 35-for-92 (.380) with 21 RBI over that stretch ... had a season-high 15-game hitting streak from July 16 to 30 (22-for-58, .379)...drove in a season-high four runs July 22 against Oklahoma City...had a season-high four hits Aug. 9 at Colorado Springs...hit safely in 10 consecutive games from Aug. 14 to 24 (14-for-39, .359)...was rated as the A's 10th-best prospect by Baseball America following the season.

#### 2017

Played for three different teams in two organizations and combined to hit .321 with 16 home runs and 79 RBI in 117 games...added 26 doubles and three triples for a .502 slugging percentage...his 40 walks fueled a .381 on-base percentage...was 14-for-19 (73.7%) in stolen base attempts...his batting average included a mark of .336 against left-handed pitchers compared to .316 against right-handers...hit .365 with runners in scoring position and 11 of his 16 home runs came with runners on base...batted .327 when leading off an inning...appeared in 61 games at third base, 51 at shortstop and one at first base...committed four errors as a third baseman (.977 fielding percentage) and 10 as a shortstop (.953 fielding percentage)...saw his most action with 65 games hitting cleanup...started the season at Single-A Hagerstown and was named to the South Atlantic League Midseason All-Star team... had a grand slam and a season-high five RBI in the second game of an April 8 doubleheader against Asheville...was on the disabled list from May 29 to June 5 with tendinitis in his left finger...had two triples June 19 against Lakewood...played for the North in the South Atlantic League All-Star Game June 20 at Columbia and struck out as a pinch hitter ... remained in the game at third base ... was tied for third in the SAL in RBI (51) at the time of his July 16 trade to the A's organization...was sent to Oakland with Blake Treinen and fellow minor leaguer Jesús Luzardo for Sean Doolittle and Ryan Madson...was assigned to Single-A Stockton following the trade and hit .386 with seven home runs and 22 RBI in 22 games with the Ports...had the best batting average in the California League during his stay at Stockton (July 18 to Aug. 13) ... also had the best on-base percentage (.457) and slugging percentage (.675) and tied for the most home runs...was promoted to Double-A Midland Aug. 14 and hit .373 in 18 games...the batting average was third best in the Texas League from Aug. 14 through the end of the season...hit .342 (13for-38) with three doubles, a triple, a home run, six RBI and five walks in 10 postseason games to help Midland to the Texas League Championship...hit .314 with five home runs and 23 RBI in 22 games for Mesa in the Arizona Fall League and was named to the AFL All-Prospect team...led the AFL in RBI, tied for the lead in doubles (7) and extra base hits (12), ranked second in runs scored (20) and total bases (49), third in slugging (.570), tied for third in home runs and sixth in batting...also played in the AFL Rising Stars Game.

Made his professional debut with Auburn of the Short Season Single-A New York-Penn League and batted .230 with a home run and 11 RBI in 36 games...appeared in 26 games at third base and six at shortstop...committed six errors as a third baseman (.929 fielding percentage) and two as a shortstop (.923)...started at third base in his professional debut on June 21 against Mahoning Valley and went 1-for-3 with a walk, a triple and two RBI...hit his first home run Aug. 4 against State College...was rated as Washington's No. 17 prospect by Baseball America and number four by MLB.com following the season.

## **PERSONAL**

Sheldon Lynn Neuse was originally signed by Nationals scout Ed Gustafson...is married, Kadence, and has a child, Sloan...attended the University of Oklahoma...was one of the top offensive players in the Big 12 during his three seasons, earning three consecutive unanimous First-Team All-Big 12 selections... was one of just 10 players in Big 12 history to be named First-Team All-Big 12 three times and just the second player to be unanimously selected three times...was named a Louisville Slugger second team All-American by Collegiate Baseball in 2016...won the Brooks Wallace Award, given to the top shortstop in college baseball...was the 2014 Big 12 Freshman of the Year...on the mound, he went 6-2 with seven saves and a 1.60 ERA in 29 career appearances out of the bullpen.

	Career Batting Record																			
Year	Team	AVG		AB																
2016	Auburn	.230	36	126	16	29	5	3	1	11	0	1	1	13	26	2	2	.305	.341	8
2017	Hagerstown	.291	77	292	40	85	19	3	19	51	0	2	2	25	66	12	5	.349	.469	9
	Stockton	.386	22	83	21	32	3	0	7	22	0	0	2	9	25	2	0	.457	.675	4
	Midland	.373	18	67	9	25	4	0	0	0	0	1	1	6	21	0	0	.427	.433	1
2018	Nashville	.263	135	499	48	131	26	3	5	55	1	5	0	32	172	4	1	.304	.357	25
2019	Las Vegas	.317	126	498	99	158	31	2	27	102	0	2	4	56	132	3	3	.389	.550	14
	OAKLAND	.250	25	56	3	14	3	0	0	7	0	1	0	4	19	0	0	.295	.304	1
Major	League-1 year	.250	25	56	3	14	3	0	0	7	0	1	0	4	19	0	0	.295	.304	1
Minor	League- 4 years	.294	414	1565	233	460	88	11	49	247	1	11	10	141	442	23	11	.354	.458	63

## **Career Single-Game Bests**

Most Hits:
Most RBI:
Most Home Runs:
Most Runs Scored:

4, September 13, 2019 at TEX 3, September 13, 2019 at TEX

1, (3x), last, September 13, 2019 at TEX

Most Stolen Bases: Most Walks: Longest Hitting Streak: Grand Slams:

1, (4x), last, Sept. 29, 2019 at SEA 3, Sept. 1 - 5, 2019

Injured Lis

Career Fielding Record											
Position	PCT	G	PO								
Second Base	1.000	20	22	20	0	42	7				
Third Base	.938	5	4	11	1	16	1				

## Career Transactions

- June 9, 2016: Drafted by the Washington Nationals in the 2nd round of the 2016 amateur draft. Player signed June 18, 2016.
- July 16, 2017: Traded by the Washington Nationals with Jesus Luzardo and Blake Treinen to the Oakland Athletics for Sean Doolittle and Ryan Madson.
- · February 12, 2021: Traded by the Oakland Athletics with Gus Varland (minors) to the Los Angeles Dodgers for Cody Thomas (minors) and Adam Kolarek.

· No Injuries at the Major League level



## PETERS

OF |70

## @8peters

Bats: Right Throws: Right
Height: 6-6 Weight: 225
Opening Day Age: 25

Born: December 12, 1995 in Glendora, CA

Resides: Glendora, CA

Acquired: Drafted in the 4th round of the 2016 First Year Player Draft from

Western Nevada College **ML Service:** 0.000

## Career Highlights

\* 25-year-old outfielder enters his sixth professional season after spending last season as a member of the Dodgers Player Pool at USC

- \* The Glendora native has appeared in 455 career games and has slashed .269/.363/.501 with 96 doubles, 13 triples, 92 home runs and 271 RBI over five seasons with the Dodgers organization
- \* Named a MILB.com Organizational All-Star in back-to-back seasons (2017-18)
- \* Rated by Baseball America as the best power hitter in the Dodgers' minor league system in 2018
- \* Earned numerous accolades during the 2017 season including being named the California League's Most Valuable Player and Rookie of the Year after ranking among the league leaders in runs (91, 6th), hits (139, 11th), extra-base hits (61, 1st), total bases (259, 3rd), doubles (29, T-8th), home runs (27, 3rd), RBI (82, T-5th), walks (64, 2nd), OBP (.372, 8th), SLG (.514, 1st), OPS (.886, 1st) and hit by pitches (15, 2nd)...also selected as Baseball America's High Class-A All-Star, along with being named Cal League's mid- and post-season All-Star...honored as Player of the Week three times in 2017; April 30, June 18 and July 9
- \* Earned Baseball America's 2016 Rookie All-Star selection with the Ogden Raptors, while also being named the Top Star in the Pioneer League...selected as a Pioneer League mid- and post-season All-Star, while also being named Player of the Week twice; July 24 and Sept. 4
- \* Originally selected by the Dodgers in the fourth round of the 2016 First-Year Player Draft out of Western Nevada College

## **Year-By-Year**

## <u>2020</u>

\* Was a member of the Dodgers' Player Pool throughout the season

## 2019

- \* Split the season between Double-A Tulsa and Triple-A Oklahoma City...slashed a combined .249/.358/.453 with 20 doubles, a pair of triples, 23 homers and 81 RBI across 125 games
- \* Promoted to Triple-A Oklahoma City on June 27, and made his Triple-A debut that night...went 3-for-5 with two doubles and three RBI the next day...wrapped the season posting a .260/.388/.490 line with 10 doubles, one triple, 12 homers and 39 RBI in 57 games
- \* Recorded seven, three-hit games, with six of seven efforts coming at the Triple-A level...collected a pair of two-homer efforts in back-to-back games on July 18-19

Totaled a .976 fielding percentage with seven errors in 290 total chances between Double-A Tulsa and Triple-A Oklahoma City...played 20 games in right field and 48 contests in center field for the Drillers, while playing the totality of his 56 games for the OKC Dodgers in center field...ranked among the top of the Tulsa squad in RBI (4th, 42), homers (5th, 11) and doubles (T-6th, 10)...continued to solidify himself among the ranks of the OKC leaderboard in RBI (T-6th, 39), homers (7th, 12) and doubles (T-9th, 10)...was a non-roster invitee to Spring Training

- \* Spent the entire season with Double-A Tulsa, where he put up a .236/.320/.473 slashline with 23 doubles, three triples, 29 home runs, and 60 RBI in 132 games
- \* Posted a .984 fielding percentage in 127 games, playing the majority at center field (96 games), while also spending time in right field (29 games) and left field (four games)

Earned the Double-A MiLB Joe Bauman Home Run Award after leading the Texas League in homers...was named an MILB.com Organizational All-Star for second consecutive year...led the Texas League in total bases (232) and ranked among league leaders in games played (4th, 132), hits (16th, 116), doubles (18th, 23), RBI (12th, 60), walks (12th, 45) and hit by pitch (3rd, 18)

#### 2017

- \* Received Rookie-of-the-Year and MVP honors after finishing his first professional season at Advanced-A Rancho Cucamonga, totaling a team-best 132 games with a .276/.372/.514 line...notched career highs in doubles (29), triples (5) and RBI (82)...ranked second on the team with 27 homers and continued to sit among the top of the squad in total bases (259, 1st), RBI (2nd), triples (2nd) and hits (2nd, 139)
- \* Turned in a .976 fielding percentage with six errors in 248 chances across 114 games in the outfield...played a majority of his innings in center field (80 games) while seeing 18 games (17 starts) in left and 17 starts in right field

Named an MiLB.com Organizational All-Star and Mid/Post-Season All-Star, accompanied by a trio of Player of the Week accolades for the weeks of April 30, June 18 and July 9

#### 2016

- \* Spent his first professional season at Rookie-Level Ogden, where he played in 66 games and amassed a .351/.437/.615 slash line
- \* Led the team in runs (63), doubles (24), total bases (161) and walks (35), while ranking second in homers (13) and RBI (48)
- \* Named a Baseball America Rookie All-Star after ranking among the top Pioneer League bats in total bases(1st), doubles (2nd), walks (2nd), slugging (.615, 2nd), homers (3rd), OBP (.437, 3rd), RBI (5th) and average (.351, 6th)
- \* Received Top Star and Mid/Post-Season All-Star honors, including two Player of the Week Awards for the weeks of July 24 and Sept. 4

## **Personal**

Donald Scott Peters...resides in Glendora, CA with his wife Shea...attended Western Nevada CC, where he was named 2016 Scenic West Athletic Conference Baseball Player of the Year after hitting. 401 with 14 homers and 57 RBI as a sophomore...his 14 home runs set a single-season WNC record and led the SWAC...drafted by the Cubs in the 36th round of the 2014 First-Year Player Draft but did not sign...drafted by the Rangers in the 36th round of the 2015 First-Year Player Draft but did not sign...selected by the Dodgers in the fourth round of the 2016 First-Year Player Draft and signed by scout Tom Kunis

	Career Batting Record																			
Year	Team	AVG		AB																
2016	Ogden	.351	66	262	63	92	24	3	13	48	0	0	5	35	66	5	3	.437	.615	6
2017	Rancho Cucamo	nga.276	132	504	91	139	29	5	27	82	0	3	15	64	189	3	3	.372	.514	6
2018	Tulsa	.236	132	491	79	116	23	3	29	60	0	5	18	45	192	1	2	.320	.473	5
2019	Tulsa	.241	68	249	31	60	10	1	11	42	0	3	7	28	93	1	0	.311	.422	3
	Oklahoma City	.260	57	208	40	54	10	1	12	39	0	2	12	33	75	1	1	.388	.490	4
Minor	League- 4 years	.269	455	1714	304	461	96	13	92	271	0	13	57	205	615	.11	9	363	.501	24

## **Career Single-Game Bests**

Most Hits: --Most RBI: --Most Home Runs: --Most Runs Scored: ---

Most Stolen Bases: --Most Walks: --Longest Hitting Streak: --Grand Slams: ---

Career Fielding Record											
Position	PCT		PO								
Outfield		-	-	-	-	-	-				

## Career Transactions

· June 3, 2016: Drafted by the Los Angeles Dodgers in the 4th round of the 2016 First Year Player Draft out of Western Nevada College

Injured List

No injuries at the Major League level



# POLLOCK

OF | 11

## @ajpollock\_

Bats: Right Throws: Right
Height: 6-1 Weight: 210
Opening Day Age: 33

Born: December 5, 1987 in Hebron, CT

Resides: Phoenix, AZ

Acquired: Signed as a free agent on January 26, 2019

ML Service: 7.052 ML Debut: April 18, 2012





## Career Highlights

- \* 33-year-old outfielder enters his tenth Major League season and third with the Dodgers after signing as a free agent on January 26, 2019
- \* In 778 career Big League games, he has posted a .279/.336/.474 slash line with 168 doubles, 30 triples, 105 home runs, 345 RBI and 110 stolen bases
- \* Selected to his first All-Star game in his fourth big league season in 2015... also finished 14th in the MVP voting in 2015, ranking among NL leaders in batting average (.315, 5th), OPS (.865, 9th), hits (192, 2nd), doubles (39, 4th), triples (6, 8th), and stolen bases (39, 4th)
- \* Earned a Rawlings Gold Glove Award at center field in 2015 and has a .994 career fielding percentage, tied for the third-best mark among active center fielders (min. 500 games)
- \* Tied for fourth among NL center fielders with 34 assists since the start of 2012
- \* Spent seven seasons with the Diamondbacks from 2012-18 and ranks among the franchise's all-time leaders in stolen bases (4th, 103), triples (6th, 29), runs (8th, 367), extra-base hits (9th, 247), doubles (9th, 144)
- \* Had his contract selected from Triple-A Reno on April 18, 2012 and made his Major League debut that day against Pittsburgh, going 0-for-3 with a walk
- \* Slugged his first career Big League home run on May 11, 2012 against the Giants with a solo shot in the sixth inning off LHP Madison Bumgarner
- \* Named the 2012 Pacific Coast League playoff MVP and MVP of the Triple-A National Championship Game... honored as 2011 Southern League mid- and postseason All-Star
- \* Selected by the Diamondbacks in first round (17th overall) in the 2009 MLB First-Year Player Draft out of Notre Dame

## **Year-By-Year**

## <u> 2020</u>

- \* Had a very strong season at the plate, hitting for the team lead in home runs with 16 (other: Mookie Betts), finishing third in RBI (34) and hits (54)
- \* His 16 home runs were third-most in the NL
- \* Was fifth in the NL in at bats per homerun, hitting a homer every 12.3 at bats
- \* Batted particularly well against left-handed pitching with a .345 (19-for-55) average and 1.200 OPS
- \* Had an average of .220 in the postseason with two doubles, two RBI, one HBP and two walks...also stole a base

Homered twice in the final game of the regular season against the Angels, notching his fourth career leadoff home run and sixth career multi-homer game...in September, he slashed .294/.322/.659 with a double, 10 homers and 17 RBI over 22 games...belted a pinch-hit solo home run on September 7 against Colorado, the only Dodger pinch-hit homer of the season

## 2019

\* Stroked 15 doubles and homers with one triple and 47 RBI across 86 games for a .266/.327/.468 line in his first season as a Dodger

- \* Placed on the 10-day injured list with right elbow inflammation on April 30 and was transferred to the 60-day IL on June 27...made a rehab assignment with Rancho Cucamonga, where he appeared in five games before being reinstated on July 12
- \* In his first full month after being reinstated off the IL, hit to a .319 clip with six doubles, three homers, and eight RBI across 22 games

Collected a hit in a season-high 10 consecutive games from Sept. 11 to 24, slashing .359/.390/.564 with two doubles, two homers and eight RBI through the span...came just one shy of matching his career high from Sept. 11 to 22, 2015 (11 games)...ranked 18th among all NL center fielders with a .989 fielding percentage (1 E/510.0 IP) across 62 games....launched three homers on Sept. 6 vs. San Francisco to match his single-game career high, which he set on April 30, 2018 against the Dodgers at Chase Field... it was his fifth career multi-homer game and his 18th multi-hit game of the season...tied for eighth on the team with 22 multi-hit efforts and tied for second on the squad after collecting three or more hits in seven games...roped a career-high three doubles in a 3-for-3 effort at Miami on Aug. 13...closed out the season registering a hit in 32 of 50 games, including 12 multi-hit efforts and five games collecting three hits...slashed .277/.335/.508 with 11 doubles, 10 homers and 25 RBI...ranked third in doubles, tied for sixth in homers and seventh in RBI among Dodger bats during the span

#### 2018

- \* Batted .257 with 21 doubles, five triples, 21 home runs and 65 RBI in 113 games with the Diamondbacks
- \* Hit a career-high 21 homers, while also recording his first three home run game on April 30 against the Dodgers...was one of eight outfielders with at least 20 doubles, 20 homers, 10 stolen bases and an .800 OPS
- \* Named NL Player of the Month for April, his first career monthly honor...he ranked among the NL leaders in March/April in home runs (T-1st, 9), slugging pct. (2nd, .670), OPS (2nd, 1.021) extra-base hits (2nd, 19) and RBI (3rd, 24)...was also named NL Player of the Week for April 30-May 6, his fourth career weekly honors

Had success against right-handed pitchers, batting .275 (75-for-273)/.336 OBP/.495 SLG with 16 doubles, four triples, 12 homers, 39 RBI and 21 walks...opened the season with a nine-game on-base streak, March 29-April 8, hitting .343 (12- for-35)/.425 OBP/.657 SLG with 6 doubles, one triple, one homer, six RBI and five walks...had a career-high five hits on July 20 vs. Rockies, tying the D-backs single-game record...placed on the 10-day disabled list with a left thumb fracture on May 15, suffered on May 14 vs. Brewers in the ninth inning after attempting to make a diving play...reinstated from the 10-day disabled list on July 2

#### 2017

- \* Hit .266 with 33 doubles, six triples, 14 home runs nd 49 RBI in 112 games for the D-backs
- \* Ranked among the NL leaders in triples (T-9th) and stolen bases (T-11th, 20), reaching 20+ stolen bases for the second time in his career (also: 39 in 2015)...his seven defensive runs saved tied for fifth among NL center fielders

Reached base safely in 16 straight games from April 16-May 3 (.388, 26-for-67, 7 2B, 1 HR, 3 RBI, 7 BB, 10 SB) with 8 multi-hit games...was placed on the 10-day disabled list from May 15-July 4 with a strained right groin...recorded his 500th career hit on Aug. 17 at Houston, a single in the eighth inning off Francis Martes...doubled in five straight games from Sept. 11-15...recorded back-to-back 4+ RBI games from Sept. 13-15...batted .328/.397/.672 with six doubles, five home runs and 17 RBI over his final 17 games

## 2016

- \* Was limited to only 12 games due to injury...batted .244 with two home runs, four RBI, and four stolen bases
- \* Suffered a fractured right elbow sliding into home plate during an exhibition game vs. Kansas City on April 2...underwent surgery to insert a plate on the olecranon fracture on April 5 in Phoenix...was reinstated on Aug. 26

Went 10-for-33 (.303) with 2 homers and 3 RBI in final 10 games...left the game on Sept. 9 with an injured left groin and missed the remainder of the season

## 2015

- \* Set career marks in batting average (.315), on-base percentage (.367), OPS (.865), home runs (20), stolen bases (39), RBI (76), runs scored (111) and hits (192) in 157 games with the Dbacks
- \* Was selected to his first All-Star game in Cincinnati, earning the spot via player's vote
- \* Won his first Rawlings Gold Glove Award at center field, finishing the year with a .992 fielding percentage

Named NL Player of the Week for Aug. 17-23, hitting .483 with three doubles, a home run, four RBI and four stolen bases during that time...against right-handed pitchers, he posted a .312/.366/.494 slash line with 15 home runs, 31 doubles and 58 RBI...had a career-high 11-game hitting streak from Sept. 11-22 (.400; 18-for-45)...hit his first career grand slam with a career-high five RBI on Sept. 25 at San Diego

- \* Batted .302 with 19 doubles, six triples, seven home runs, 24 RBI and 41 runs scored in 75 games
- \* Was placed on the 15-day disabled list from June 1-Sept. 2 with a fractured right hand (HBP by Johnny

### Cueto on May 31 vs. Reds)

\* At the time of his injury, ranked among Major League leaders in triples (2nd, 4), slugging pct. (7th, .554), OPS (7th, .920), doubles (T-7th, 16) and average (9th, .316)...also tied for the Major League lead with 6 outfield assists

Named NL Co-Player of the Week for May 12-18 (also Yasiel Puig) and Player of the Week for May 26-June 1...recorded first walk-off home run on May 26 vs. Padres (off Kevin Quackenbush)

#### 2013

\* Hit .269 (119-for-443) with 28 doubles, eight home runs and 38 RBI in 137 games in his first full Major League season with the Diamondbacks

Ranked among NL rookies in stolen bases (2nd, 12), doubles (2nd), multi-hit games (2nd, 35), triples (T-2nd), runs (2nd, 64), total bases (4th, 181), extra-base hits (5th, 41) and hits (5th)...recorded his first multi-homer game on April 10 vs. Pirates...also had a career-high 4 RBI

#### 2012

- \* Appeared in 31 games over five stints with the D-backs, hitting .247 (20-for-81) with two home runs and eight RBI
- \* Contract was originally selected from Triple-A Reno on April 18 and made his Major League debut that day vs. Pirates, going 0-for-3 with a walk

Collected first RBI on April 19 vs. Braves and first hit on April 23 vs. Phillies (single off Jose Contreras)... hit first homer on May 11 vs. Giants (off Madison Bumgarner)...hit .318 (136-for-428) with 25 doubles, three triples, three home runs, 52 RBI and 21 stolen bases in 106 games with Reno... named MVP for the PCL playoffs and the Triple-A National Championship game vs. Pawtucket

#### 2011

- \* Hit .307 (169-for-550) with 41 doubles, eight homers, 73 RBI and 103 runs scored in 133 games with Double-A Mobile
- \* Named a Southern League mid- and postseason All-Star
- \* Ranked among the SL leaders in runs scored (1st), hits (1st), games (2nd), stolen bases (3rd, 36), doubles (3rd), average (4th), extra-base hits (T-4th, 54) and total bases (4th, 244)... ranked among Minor Leagues in hits (8th) and runs (10th)
- \* Named to Team USA's World Cup and Pan American rosters

#### 2010

Missed the season after suffering a right elbow fracture during Spring Training and being placed on the disabled list on April 8...hit .389 (20-for-64) with six doubles and nine RBI in 16 games with Scottsdale of the Arizona Fall League

#### 2009

Batted .319 (69-for-255) with 12 doubles, three homers and 22 RBI in 63 games in his first pro season with Single-A South Bend...rated by Baseball America as the second-best pure college hitter in the 2009 Pre-Draft Best Tools Rankings

## **Personal**

Allen Lorenz (AJ) Pollock IV...resides in Arizona with his wife Kate and daughter Madi...attended the University of Notre Dame...was named an All-Big East first team outfielder in 2008 and 2009 and All-Big East third baseman in 2007...graduated from RHAM High School in Hebron, Conn...named Gatorade Player of the Year and Connecticut state Player of the Year in 2006...was selected 17th overall by the Dbacks in the 2009 MLB First-Year Player Draft.

						Ca	reer	Bat	ting	Rec	ord									
Year	Team	AVG		AB																
2009	South Bend	.271	63	255	36	69	12	3	3	22	1	2	3	16	36	10	4	.319	.376	1
2011	Mobile	.307	133	550	103	169	41	5	8	73	1	9	4	44	86	36	7	.357	.444	1
2012	ARIZONA	.247	31	81	8	20	4	1	2	8	1	2	0	9	11	1	2	.315	.395	0
	Reno	.247	31	81	8	20	4	1	2	8	1	2	0	9	11	1	2	.315	.395	0
2013	ARIZONA	.269	137	443	64	119	28	5	8	38	3	1	2	33	82	12	3	.322	.409	2
2014	ARIZONA	.302	75	265	41	80	19	6	7	24	1	0	2	19	46	14	3	.353	.498	1
	Reno	.163	13	49	4	8	1	1	0	9	0	1	0	2	4	0	0	.192	.224	3
	AZL	.333	2	3	0	1	1	0	0	0	0	0	1	0	1	0	0	.500	.667	0
2015	ARIZONA	.315	157	609	111	192	39	6	20	76	0	9	2	53	89	39	7	.367	.498	3
2016	ARIZONA	.244	12	41	9	10	0	0	2	4	0	0	0	5	8	4	0	.326	.390	0
	Reno	.444	4	18	6	8	4	0	1	8	0	0	0	2	1	1	1	.500	.833	0
	Visalia	.438	6	16	3	7	1	0	2	4	0	0	0	4	1	1	0	.550	.875	0
	AZL	.333	2	6	2	2	0	0	0	0	0	0	0	1	0	0	0	.429	.333	N/A
2017	ARIZONA	.266	112	425	73	113	33	6	14	49	0	0	6	35	71	20	6	.330	.471	1
	Reno	.278	7	18	6	5	2	0	2	2	0	0	0	4	2	0	0	.409	.722	0
2018	ARIZONA	.257	113	413	61	106	21	5	21	65	1	7	8	31	100	13	2	.316	.484	1
	Reno	.429	2	7	3	3	1	0	1	3	0	0	0	1	1	1	0	.500	1.000	0
2019	LOS ANGELES	.266	86	308	49	82	15	1	15	47	0	4	0	23	74	5	1	.327	.468	2
	Rancho Cucamonga	.077	5	13	1	1	0	0	1	1	0	0	0	0	5	0	0	.077	.308	0
2020	LOS ANGELES	.276	55	196	30	54	9	0	16	34	0	2	0	12	45	2	2	.314	.566	1
Major	League- 9 years	.279	778	2781	446	776	168	30	105	345	6	25	27	220	526	110	26	.335	.474	7
Dodge	ers Total - 1 year	.265	138	494	76	131	24	1	28	77	0	6	7	34	116	7	3	.318	.488	3
Minor	League- 8 years	.300	343	1363	229	409	88	12	21	174	4	16	13	106	189	70	20	.352	.428	5

				Car	eer	Pos	tsea	sor	ı Ba	tting	g Re								
Year	Team	AVG																	
2017	WC: ARI vs. COL	.400	1	5	1	2	1	1	0	2	0	0	0	0	1	0	0	.400	1.000
	NLDS: ARI vs. LAD	.111	3	9	2	1	0	0	1	1	0	0	0	2	3	0	0	.273	.444
2019	NLDS: LAD vs. WAS	.000	4	13	1	0	0	0	0	0	0	0	0	1	11	0	0	.071	.000
2020	NLWC: LAD vs. MIL	.200	2	5	1	1	1	0	0	1	0	0	0	1	1	0	0	.333	.400
	NLDS: LAD vs. SD	.300	3	10	3	3	0	0	0	1	0	0	1	0	1	1	0	.364	.300
	NLCS: LAD vs. ATL	.200	6	20	0	4	0	0	0	0	0	0	0	0	4	0	0	.200	.200
	WS: LAD vs. TB	.167	3	6	0	1	1	0	0	0	0	0	0	1	1	0	0	.286	.333
Posts	eason Totals	.111	9	27	4	3	1	1	1	3	0	0	0	3	15	0	0	.200	.333
WC To	otals	.300	3	10	2	3	2	1	0	3	0	0	0	1	2	0	0	.364	.700
LDS To	otals	.125	11	32	6	4	0	0	1	2	0	0	1	3	15	1	0	.222	.219
LCS To	otals	.200	6	20	0	4	0	0	0	0	0	0	0	0	4	0	0	.200	.200
WS To	otals	.167	3	6	0	1	1	0	0	0	0	0	0	1	1	0	0	.286	.333

Most Hits: 5, July 20, 2018 vs. COL Most RBI: 5, Sept. 25, 2015 at SD Most Home Runs: 3 (2x), last: Sept 6, 2019 vs. SF Most Runs Scored: 4 (2x), last: May 20, 2015 at MIA Most Stolen Bases: Most Walks: Longest Hitting Streak: Grand Slams:

3, May 20, 2015 at MIA 3 (2x), last: Sept. 27, 2015 at SD 11 games, Sept. 11-22, 2015 1, Sept. 25, 2015 at SD (Kelly)

		(	Career Field	ling Record			
Position	PCT		PO				
Left Field	.972	61	69	0	2	71	0
Center Field	.994	651	1374	34	9	1417	7
Right Field	1.000	6	8	0	0	8	0

#### **Career Transactions**

- · June 9, 2009: Drafted by the Arizona Diamondbacks in the 1st round (17th pick) of the 2009 amateur draft. Player signed June 23, 2009.
- · January 26, 2019: Signed as a Free Agent with the Los Angeles Dodgers.

- · June 1-Sept. 2, 2014 (right hand fracture)
- · April 2-Aug. 26, 2016 (fractured right elbow)
- May 15-July 4, 2017 (right groin strain)
   May 15-July 2, 2018 (fractured left thumb)
- · April 30 July 12, 2019 (right elbow inflammation)



## David

LHP| 33

#### @davidprice14

Bats: Left Throws: Left
Height: 6-5 Weight: 215
Opening Day Age: 35

Born: August 26, 1985 in Murfreesboro, TN

Resides: Nashville, TN

Acquired: Trade from Boston along with Mookie Betts for Alex Verdugo,

Jeter Downs and Connor Wong

ML Service: 10.164

MLB Debut: September 14, 2008





#### Career Highlights

\* Will make his Dodger debut in 2021 after opting out of last season due to health concerns surrounding Covid-19.. acquired by Los Angeles from Boston on Feb. 10, 2020

- \* Five-time All-Star (2010-12, 2014-15) and Cy Young award winner enters his 13th Major League season after stints in Tampa Bay (2008-14), Detroit (2014-15), Toronto (2015) and Boston (2016-19)
- \* Owns a career 150-80 record and 3.31 ERA across 321 games (311 GS) and enters 2021 just 19 strikeouts shy of 2,000 career Ks (1981 strikeouts)
- \* Won the 2012 AL Cy Young Award after leading the AL in wins (20), winning percentage (.800) and ERA (2.56) and is the only No. 1 overall Draft pick to win the award...finished as runner-up in 2010 and 2015
- \* Ranks among active pitchers in wins (T-8th), starts (11th), innings (9th), complete games (17, T-4th) and strikeouts (8th)...among those with 150+ starts, ranks fourth in winning percentage (.652), 10th in career ERA, 15th in opponents' batting average (.237) and 12th in WHIP (1.15)
- \* Topped the Majors in strikeouts in 2014 with 271...led the American League in ERA in 2012 (2.56) and 2015 (2.45)
- \* Has twice led teams to the World Series and won a championship with Boston in 2018...as a rookie in 2008, posted a 1.59 ERA in five relief appearances to lead the Rays to their first AL pennant in franchise history...went 3-1 in six games (five starts) during the Red Sox's 2018 championship run, including picking up two wins and posting a 1.98 ERA (3 ER/13.2 IP) in the World Series vs. Los Angeles...went 7.0 strong innings to earn the win in the Game 5 clinching victory
- \* Pitched seven years in Tampa Bay, and ranks among the franchise's all-time leaders in wins (82, 2nd), starts (170, 3rd), innings (1143.2, 2nd) and strikeouts (1065, 3rd)
- \* Selected by Tampa Bay with the first overall pick in the 2007 First-Year Player Draft out of Vanderbilt University

### **Year-By-Year**

#### <u> 2020</u>

- \* Opted out of season due to health concerns surrounding Covid-19...announced decision on July 4
- \* Acquired by the Dodgers on Feb. 10, 2020 in a trade with outfielder Mookie Betts and cash from Boston in exchange for outfielder Alex Verdugo, minor league infielder Jeter Downs and minor league catcher Connor Wong

#### 2019

- \* Went 7-5 with a 4.28 ERA (51 ER/107.1 IP) across 22 starts with 128 strikeouts
- \* Notched 150 career wins, 300 starts, 2000.0 innings and 10 years of service time...wrapped the season just 19 strikeouts away from 2,000 Ks
- \* Despite accruing a 6.91 ERA (33 ER/43.0 IP) in 10 starts on four day's rest, tallied a 2.78 ERA (18 ER/58.1 IP) in 11 starts on five or more day's rest

Owned a 3.46 ERA (16 ER/41.2 IP) across eight home starts...placed on the injured list from May 3-19 with left elbow tendinitis and Aug. 5-13 with a left wrist injury...made his last start on Sept. 1 and wrapped

the season sidelined with a cyst on his left wrist...posted a 4-1 record and 1.88 ERA (10 ER/48.0 IP) from April 14 to June 8, allowed just four homers and notched 56 strikeouts against 11 walks during the span...spun seven scoreless innings with seven strikeouts on April 14 vs. Baltimore...did not allow an earned run in three consecutive starts from May 20 – 28...posted a 3-0 record and 1.13 (3 ER/24.0 IP) from May 20 to June 8...made his 300th career start on June 8 vs. Tampa Bay and earned the win in a 10-strikeout performance across six innings of work...surpassed 2000.0 career innings on July 2 at Toronto and earned his 150th career win three days later...placed on paternity leave on Aug. 2...on Sept. 26, underwent left wrist arthroscopy performed by Dr. Matthew Liebman at Newton Wellesley Hospital

- \* Went 16-7 with a 3.58 ERA (70 ER/176.0 IP) across 30 starts with 177 strikeouts
- \* Ranked among AL leaders in wins (T-7th, 16), WHIP (8th, 1.14), ERA (11th, 3.58), opponent average (11th, .230), opponent OPS (12th, .691), strikeout-to-walk ratio (13th, 3.54) and walks per nine innings (13th, 2.56)
- \* Went 3-1 with a 3.46 ERA (10 ER/26.0 IP) and held opposing bats to a .194 average across six playoff games (5 GS)...won both deciding Game 5's of the ALCS against Houston and the World Series against the Dodgers

Allowed two earned runs or fewer in 18 starts, and allowed just one earned run or none at all in 11 outings...went 9-2 with a 2.98 ERA (32 ER/96.2 IP) at home with a career-best nine consecutive home decisions from May 17 to Sept. 26...allowed just three or fewer earned runs in 13 consecutive home games from May 17 to Sept. 26, which was the longest streak by a Red Sox since Pedro Martinez (2000-01, 18) and the longest streak by a Sox southpaw since Babe Ruth in 1916 (16)...began the season on a 14.0-inning scoreless streak, which marked his longest scoreless streak to start a season...fanned a season-high 10 over six-scoreless innings at Baltimore on Aug. 11, marking his first start with 10-plus strikeouts since July 10, 2016 vs. Tampa Bay (10 SO, 8.0 IP)...followed up the performance by matching the feat on Sept. 7 vs. Houston...led the Red Sox with 18 quality starts...according to Elias, became the first pitcher to beat former Cy Young Award winners in the deciding game of both an LCS (Justin Verlander) and World Series (Clayton Kershaw) in the same year...also became the fifth pitcher to start and win a deciding game in both the LCS and World Series, joining the likes of Andy Pettitte (2009, NYY), Derek Lowe (2004, BOS), Orel Hershiser (1988, LAD) and Joaquin Andujar (1982, STL)...is the third pitcher ever to toss 6.0 or more scoreless innings without issuing walk and fanning nine or more while surrendering three or fewer hits, joining Cliff Lee (2009, NLCS G3) and Roger Clemens (2000, WS G2)

#### 2017

- \* Sidelined for the majority of the season after serving two stints on the IL for a left elbow strain and left elbow inflammation
- \* Went 5-3 with a 3.82 ERA (28 ER/66.0 IP) in 11 starts and a 1-0 record with a 0.00 ERA (8.2 IP) across five relief appearances
- \*Turned in five consecutive quality starts from June 24 to July 16 to tie his longest streak for the eighth time

Spun 13.0 consecutive scoreless innings across a trio of starts from July 9 – 22...did not allow a run and surrendered just eight hits with 19 strikeouts in 15.1 innings in seven relief appearances, including the postseason...began the season on the 10-day IL with a left elbow strain...made a pair of rehab starts with Triple-A Pawtucket on May 19 and May 24...allowed six earned runs over 5.2 innings between the two starts...activated from the IL on May 29 and received a no-decision in a 5.0-inning outing...later placed back on the 10-day IL on July 28 (retroactive July 25) with left elbow inflammation...reinstated on Sept. 14 and logged the balance of his innings in the bullpen...notched his first career relief victory after spinning 2.2 scoreless frames on Sept. 22 at Cincinnati...made a pair of postseason relief appearances during the ALDS vs. Houston...combined to throw 6.2 scoreless frames with six strikeouts against a pair of walks between Game 2 at Minute Maid Park and Game 3 at Fenway Park...logged 4.0 scoreless frames in Game 3 at Fenway to become the fourth Red Sox pitcher in postseason history with 4.0-plus scoreless relief innings and the first since Pedro Martinez's 6.0-no hit innings in Game 5 of the 1999 ALDS at Cleveland

#### <u>2016</u>

- \* Led the Majors logging 230.0 innings and career-high 35 starts with a 17-9 record and 3.99 ERA
- \* Ranked second among all big-league arms with 10 starts of eight or more innings pitched (Sale, 13 GS)...also ranked second in the AL with seven double-digit strikeout games (Verlander, 8 G)
- \* Became the first pitcher in Major League history to make three consecutive Opening Day starts for three different teams

Tied a career high with 14 strikeouts across 8.0 frames on April 26 at Atlanta...led the Majors with 46 strikeouts in April, the most through his first five outings of the season...his 13.96 strikeout-pernine ratio in April was the best mark by an AL pitcher through April in the live ball era (min 20.0 IP)... surpassed 1,500.0 innings pitched on May 24 vs. Colorado and notched his 1,500th career strikeout on July 5 vs. Texas...paced the AL with 140 strikeouts at the All-Star break...toed the rubber for Game 2 of the ALDS at Cleveland, where he threw 3.1 innings and surrendered five earned runs on six hits for the loss...per Elias, Price became just the fourth player to play in four consecutive postseasons for four different teams (Kenny Lofton, Orlando Cabrera and Eric Hinske)

#### 2015

Paced the AL with a 2.45 ERA (60 ER/220.1 IP) in 32 starts with between Detroit (21 GS) and Toronto (11 GS) to finish runner up for the AL Cy Young Award

Combined to go 18-5 with 225 strikeouts against just 47 walks for a 4.79 strikeout-to-walk ratio and 9.2 strikeout-per-nine inning ratio

\* Ranked among AL arms in in innings (3rd), quality starts (T-3rd, 24), strikeouts (4th, 225) and starts (T-7th)

Named to the 2015 All-Star game through the player ballot...was just the fourth pitcher since 1893 to win nine or more games and post a winning record for two different clubs in a single season, joining Hank Borowy (1945, Cubs and Yankees), David Cone (1995, Blue Jays and Yankees) and Bartolo Colón (2002, Indians and Expos)...surrendered two or fewer earned runs in 23 of his 32 starts...notched the win in the All-Star game in Cincinnati after striking out Bryce Harper and Paul Goldschmidt...registered wins in nine of 11 starts with Toronto and turned in an AL-best 2.30 ERA (19 ER/74.1 IP) from July 30 to the end of the season (min. 5 GS)...acquired by Toronto on July 30 in exchange for left-handers Matt Boyd, Daniel Norris and Jairo Labourt...notched his 100th career win on Sept. 5 vs. Baltimore and won his last five regular-season starts at a 2.32 (8 ER/31.0 IP) clip with 37 strikeouts...made four postseason appearances with Toronto, including a win in Game 4 at Texas in his first postseason relief appearance since 2008...retired 18 straight Royals before giving up five runs in the seventh inning of Game 2 of the ALCS

#### 2014

- \* Posted a 15-12 record with a 3.26 ERA over a career-high and Major-League leading 248.1 innings and 271 strikeouts across a big-league best 34 starts (tied)
- \* Registered a career-high 11 double-digit strikeout games, which tied for the most in the Majors alongside Cleveland's Corey Kluber
- \* Collected a season-high 12 strikeouts three times, including April 22 vs. Minnesota, May 13 at Seattle and June 20 vs. Houston

Traded to the Tigers in a three-team trade on July 31...took the 1-0 loss in a complete game effort against his former team at Tropicana Field, spinning eight innings of one-hit ball with an unearned run...named Baseball America's AL pitcher with the best control...started Game 3 of the ALDS against Baltimore and took the loss after giving up two earned runs on five hits over eight innings...posted a 11-8 record and 3.11 ERA (59 ER/170.2 IP) with 198 strikeouts with Tampa Bay before ending the season going 4-4 with a 3.59 ERA (31 ER/77.2 IP) and 82 strikeouts with Detroit

#### 2013

- \* Went 10-8 with a 3.33 ERA (69 ER/186.2 IP) over 27 starts, including four complete games to pace the AL in the category with Chris Sale
- \* Led the AL with a 1.3 walk rate and strikeout-to-walk ratio (5.6) after fanning 151 against just 27 walks
- \* Started game 163 at Texas on Sept. 30, clinching a postseason berth after a complete game effort in a 5-2 win...became the fifth major leaguer to notch a complete-game victory in a winner-take-all tie-breaker.

Took the loss in his lone postseason appearance in Game 2 at Fenway Park...sidelined with a stint on the IL from May 16 to July 1 with a left triceps strain...led the Majors with 131.2 innings pitched and ranked fourth in the AL in ERA (2.53) after coming off the IL on July 2...issued just one walk in seven starts from July 2 to Aug. 3 (57.1 IP)

#### 2012

- \* Awarded the AL Cy Young after pacing the league with a 2.56 ERA (60 ER/211.0 IP) and tying for the lead in wins (20-5) and winning percentage (.800)...the 20 victories marked a single-season Rays' franchise record
- \* Earned Player's Choice honors as the AL's most outstanding pitcher
- \* Led the AL with 25 quality starts with 23 starts allowing two or fewer earned runs...also led the Majors with 23 starts of seven or more innings pitched

Collected a 9-1 record and 2.27 ERA (25 ER/99.1 IP) across 14 games during the second-half...paced the majors with 13 road wins, which was a Tampa Bay franchise record...collected eight consecutive wins over 12-straight quality starts from June 19 to Aug. 21 and posted a 1.56 ERA (15 ER/86.1 IP) with 89 strikeouts during the span...solidified a franchise record with five wins in June...participated in the All-Star game at Kansas City, where he tossed a scoreless third inning...did not surrender a run in 29.1 consecutive innings at home from July 14 to Sept. 20

#### 2011

- \*Tied to for the Major League lead with 34 starts en route to a 12-13 season with a 3.49 ERA (87 ER/224.1 IP) and fanned 218 against 63 walks
- \* Became the 13th Major-League pitcher to make an Opening Day start, All-Star Game start and postseason start all by the age of 25, and the first since Tom Glavine in 1991
- \* Ranked among one of six AL arms with 200-plus innings and 200-plus strikeouts

Held opposing left-handed bats to a Major-League best .171 average among all starting pitchers...at the

time, recorded a franchise-high 14 strikeouts on Aug. 28 at Toronto, which has since been surpassed... later matched the career-high 14 strikeouts on April 26, 2016 at Atlanta...started Game 3 of the ALDS vs. Texas...took the loss after allowing a trio of runs on seven hits with three strikeouts over 6.2 innings

#### 2010

- \* Completed his first full Major-League season finishing runner-up in the AL Cy Young voting after turning in a 19-6 record and 2.72 ERA (63 ER/208.2 IP) with 188 strikeouts
- \* Ranked among AL arms in wins (T-2nd, 19), ERA (3rd, 2.72), opponent average (5th, .221) and strikeouts (8th, 188)
- \* Received the Warren Spahn Award, given to the best southpaw in baseball

Received MLB Players Choice Most Outstanding Pitcher honors...led the American League at a 2.42 clip (31 ER/115.1 IP) in 17 starts leading up to the All-Star break...named the AL starter for the All-Star game at Angel Stadium and became the youngest left-handed pitcher to make a start for the AL since Yankee Lefty Gomez toed the rubber in the first All-Star game in 1933...was the youngest lefty in the AL to win 19 games since 2002, when Barry Zito won 23 games at age 24 and Mark Buehrle won 19 decisions at age 23...named AL Pitcher of the Month for September after going 4-0 with a 1.67 ERA (8 ER/43.0 IP) with 33 strikeouts...collected his first career shutout on April 25 vs. Toronto...struck out 14 without issuing a walk over 12.2 innings between a pair of losing starts in Game 1 and Game 5

#### 2009

- \* Went 10-7 with a 4.42 ERA (63 ER/128.1 IP) over 23 starts after spending the first part of the season with Triple-A Durham (8 GS)
- \* Led the Rays' pitching staff with seven wins after the All-Star break
- \* Struck out a season-high 11 batters on May 30 vs. Minnesota after spinning 5.2-innings of one-run ball on five hits with a pair of walks

Notched his first Major League hit with a single off Aaron Cook on June 17 at Colorado...posted a 1-4 record with a 3.93 ERA (15 ER/34.1 IP) with 35 strikeouts and 18 walks over eight starts...recalled to Tampa Bay on May 25 and spent the remainder of the season in the Majors

#### <u>2008</u>

- \* Made his Major League debut on Sept. 14 and turned in a 1.93 ERA (3 ER/14.0 IP) with 12 strikeouts over five games (1 GS)
- \* Recorded five postseason relief appearances between the ALCS and World Series...accruing a 1-0 record with one save and allowing just one earned run on a pair of hits with eight strikeouts over 5.2 innings
- \* Became the first pitcher in Major League history to record his first ML win and save in the postseason and the first rookie to notch both a win and save in the postseason since New York's (AL) Ryne Duren in 1958

Became the quickest 1-1 overall Draft pick to play in a World Series after appearing in the Fall Classic just one season removed from his selection...combined to go 12-1 with a 2.30 ERA (28 ER/109.2 IP) with 109 strikeouts over 19 starts across three levels of the Rays' farm system...began the season spinning 20.0 scoreless innings with Vero Beach before ascending to Double-A Montgomery for nine starts...continued to climb the ladder after turning in a 7-0 record and 1.89 ERA (12 ER/57.0 IP) with 55 strikeouts with the Biscuits....promoted to Durham on Aug. 11 and made four starts before his contract was selected on Sept. 13...made his first Major League start on Sept. 22 at Baltimore, allowing just one earned run on four hits with a trio of strikeouts across 5.1 innings...did not allow a hit until the fifth inning...tabbed as USA Today's Minor League Player of the Year and Rays Minor League Player of the Year...named the Rays' No.1 overall prospect by Baseball America...received Southern League Post-Season All-Star honors for his stint with Double-A Montgomery

#### 2007

Participated in Tampa Bay's instructional camp in September while taking a semester off from classes at Vanderbilt

#### **Personal**

David Taylor Price...born Aug. 26, 1985 in Murfreesboro, TN...he and his wife, Tiffany, have two children, Xavier and Zoe Isabel...in April 2013, Price and his French bulldog, Astro, were awarded a key to the city by Tampa Bay's mayor...majored in sociology at Vanderbilt University...went 11-1 with a 2.63 ERA and collected a school record 194 strikeouts in his junior season...guided the Commodores to their first SEC regular season and tournament championships...won the 2007 Golden Spikes Award and Dick Howser Award...honored as Baseball America's College Player of the Year and was the Roger Clemens Award recipient for the nation's top pitcher...named the 2008 SEC Player of the Year and Male Athlete of the Year...won gold with the USA Baseball National Team in Cuba in 2006 and was named a top prospect on Team USA...selected to participate in the 2004 High School All-America game...attended Blackman (TN) High School, where he was a two-time Rutherford County MVP Pitcher and named Male Athlete of the Year in 2002, '03 and '04...two-time nominee for the Roberto Clemente Award while with Tampa Bay in 2012-13...has participated in various philanthropic efforts, highlighted by his foundation, Project One Four, which supports youth programs that equip children with life skills and opportunities all within a positive environment...drafted first overall in the 2007 First-Year Player Draft by the Tampa Bay Rays and signed by Brad Matthews

						Car	eer F	Pitc	hing F	Reco	rd								
Year	Team	W-L	ERA		GS	CG	SHO												
2008	TAMPA BAY	0-0	1.93	5	1	0	0	0	14.0	9	4	3	1	1	4	12	0	0	.176
	Montgomery	7-0	1.89	9	9	1	0	0	57.0	42	13	12	7	4	16	55	1	0	.206
	Durham	1-1	4.50	4	4	0	0	0	18.0	22	10	9	0	0	9	17	1	0	.301
	Vermont	4-0	1.82	6	6	0	0	0	34.2	28	7	7	0	0	7	37	1	0	.220
2009	TAMPA BAY	10-7	4.42	23	23	0	0	0	128.1	119	72	63	17	4	54	102	2	0	.241
	Durham	1-4	3.93	8	8	0	0	0	34.1	28	20	15	5	1	18	35	0	0	.231
2010	TAMPA BAY	19-6	2.72	32	31	2	1	0	208.2	170	71	63	15	5	79	188	5	3	.221
2011	TAMPA BAY	12-13	3.49	34	34	0	0	0	224.1	192	93	87	22	9	63	218	2	0	.230
2012	TAMPA BAY	20-5	2.56	31	31	2	1	0	211.0	173	63	60	16	5	59	205	8	1	.226
2013	TAMPA BAY	10-8	3.33	27	27	4	0	0	186.2	178	78	69	16	3	27	151	6	0	.252
	Charlotte	1-0	1.23	2	2	0	0	0	7.1	4	2	1	0	0	3	12	1	0	.148
2014	TAMPA BAY	11-8	3.11	23	23	2	0	0	170.2	156	68	59	20	5	23	189	2	0	.238
	DETROIT	4-4	3.59	11	11	1	0	0	77.2	74	32	31	5	0	15	82	0	0	.243
2015	DETROIT	9-4	2.53	21	21	3	1	0	146.0	133	50	41	13	3	29	138	3	0	.241
	TORONTO	9-1	2.30	11	11	0	0	0	74.1	57	20	19	4	0	18	87	1	0	.207
2016	BOSTON	17-9	3.99	35	35	2	0	0	230.0	227	106	102	30	7	50	228	4	0	.258
2017	BOSTON	6-3	3.38	16	11	0	0	0	74.2	65	30	28	8	4	24	76	2	0	.226
	Pawtucket	0-0	9.53	2	2	0	0	0	5.2	12	9	6	1	0	2	8	1	0	.400
2018	BOSTON	16-7	3.58	30	30	1	0	0	176.0	151	75	70	25	10	50	177	1	0	.230
2019	BOSTON	7-5	4.28	22	22	0	0	0	107.1	109	57	51	15	3	32	128	3	1	.258
2020	LOS ANGELES						DID	NOT P	LAY										
Major	League-12 years	150-80	3.31	321	311	17	3	0	2029.2	1813	819	746	207	59	527	1981	39	5	.237
Minor	League - 4 years	14-5	2.87	31	31	1	0	0	157.0	136	61	50	13	5	55	164	5	0	.234

				Car	eer	Post	tseas	on P	itch	ing F	Reco							
Year	Team	W-L	ERA			CG	SHO											
2008	ALCS: TB vs. BOS	1-0	0.00	3	0	0	0	1	2.1	0	0	0	0	0	2	4	0	0
	WS: TB vs. PHI	0-0	2.70	2	0	0	0	0	3.1	2	2	1	1	0	2	4	0	0
2010	ALDS: TB vs. TEX	0-2	4.97	2	2	0	0	0	12.2	17	8	7	2	0	0	14	0	0
2011	ALDS: TB vs. TEX	0-1	4.05	1	1	0	0	0	6.2	7	3	3	1	0	1	3	1	0
2013	ALDS: TB vs. BOS	0-1	9.00	1	1	0	0	0	7.0	9	7	7	2	0	2	5	0	0
2014	ALDS: DET vs. BAL	0-1	2.25	1	1	0	0	0	8.0	5	2	2	1	1	2	6	0	0
2015	ALDS: TORvs. TEX	1-1	7.20	2	1	0	0	0	10.0	11	8	8	2	2	2	7	0	0
	ALCS: TOR vs. KC	0-1	5.40	2	2	0	0	0	13.1	11	8	8	2	0	1	16	0	0
2016	ALDS: BOS vs. CLE	0-1	13.50	1	1	0	0	0	3.1	6	5	5	1	0	2	3	0	0
2017	ALDS: BOS vs. HOU	0-0	0.00	2	0	0	0	0	6.2	5	0	0	0	0	2	6	0	0
2018	ALDS: BOS vs. NYY	0-1	16.20	1	1	0	0	0	1.2	3	3	3	2	0	2	0	0	0
	ALCS: BOS vs. HOU	1-0	3.38	2	2	0	0	0	10.2	8	4	4	1	0	4	13	0	0
	WS: BOS vs. LAD	2-0	1.98	3	2	0	0	0	13.2	7	3	3	1	0	6	10	0	0
Posts	eason Totals	5-9	4.62	23	14	0	0	1	99.1	91	53	51	16	3	28	91	1	0
LDS To	otals	1-8	5.63	11	8	0	0	0	56.0	63	36	35	13	3	13	44	1	0
LCS To	otals	2-1	4.10	7	4	3	0	0	26.1	19	12	12	3	0	7	33	0	0
WS To	tals	2-0	2.12	5	2	2	0	0	17.0	9	5	4	2	0	8	14	0	0

Low-Hit Complete Game: 4, April 25, 2010 vs. TOR Most Innings Pitched Starter: Most Innings Pitched Reliever: Most Earned Runs Allowed: 8, July 1, 2018 at NYY

9.0, 14x, last May 17, 2018 vs. BAL 5.1, September 14, 2018 at NYY

Most Strikeouts: 14, 2x, last April 26, 2016 at ATL Most Walks: 6, June 11, 2009 vs. LAA Longest Winning Streak: 9 games, September 5, 2015 - May 1, 2016

Longest Losing Streak: 3 games, 5x, last July 19, 2019 - current

		C	areer Field	ling Record			
Position	PCT		PO				
Pitcher	.960	321	78	212	12	302	12

#### **Career Transactions**

- $\cdot$  June 7, 2004: Drafted by the Los Angeles Dodgers in the 19th round of the 2004 amateur draft, but did not sign.
- $\cdot$  June 7, 2007: Drafted by the Tampa Bay Devil Rays in the 1st round (1st pick) of the 2007 amateur draft. Player signed August 15, 2007.
- · July 31, 2014: Traded as part of a 3-team trade by the Tampa Bay Rays to the Detroit Tigers. The Detroit Tigers sent Austin Jackson to the Seattle Mariners. The Detroit Tigers sent Willy Adames and Drew Smyly to the Tampa Bay Rays. The Seattle Mariner's sent Nick Franklin to the Tampa Bay Rays.
- · July 30, 2015: Traded by the Detroit Tigers to the Toronto Blue Jays for Matthew Boyd, Jairo Labourt and Daniel Norris.
- · November 2, 2015: Granted Free Agency.
- December 4, 2015: Signed as a Free Agent with the Boston Red Sox. February 10, 2020: Traded to the Dodgers along with Mookie Betts in exchange for Alex Verdugo, Connor Wong and Jeter Downs

- · May 16 July 2, 2013 (strained left triceps)
- · April 1 May 29, 2017 (left elbow strain)
- · July 28 September 14, 2017 (left elbow inflammation)
- · May 6 May 20, 2019 (left elbow tendinitis)
- · August 8 September 1, 2019 (left wrist TFCC cyst)



# RALEY

OF | 62

#### @lraley20

Bats: Left Throws: Right
Height: 6-4 Weight: 235

Opening Day Age: 26

Born: September 19, 1994 in Hinckley, OH

Resides: Hinckley, OH

Acquired: Traded along with Brusdar Graterol for Kenta Maeda and Jair

Camargo



#### Career Summary

- \* The utility player enters his sixth professional season after posting a career slash line of .288/.361/.472 in the minor leagues with 60 doubles, 25 triples, 46 home runs, and 178 RBI
- \* Was acquired along with right-hander Brusdar Graterol from Minnesota in a trade for right-hander Kenta Maeda
- \* Received his first invite to Spring Training with the Minnesota Twins in 2019
- \* Earned Mid-Season All-Star accolades in 2017 with Advanced-A Rancho Cucamonga and 2018 with Double-A Tulsa...ranked as Dodgers' 26th-best prospect by Baseball America entering 2018
- \* Drafted by the Los Angeles Dodgers on June 17, 2016 in the seventh round of the 2016 MLB June Amateur Draft

#### **Year-By-Year**

#### 2020

- \* Spent all of the season at the alternate site and as a member of the Taxi squad
- \* Acquired on Feb. 10 with RHP Brusdar Graterol in exchange for RHP Kenta Maeda and IF Jair Camargo 2019
- \* Began the season with Triple-A Rochester, posting a .302/.362/.526 slash line over 33 games...hit six doubles, seven homers, and totaled 21 RBI for a .878 OPS
- \* Finished the season with Rookie-level GCL Twins, appearing in five games for a .368 average over 19 at-bats

Played six games for Salt River in the Arizona Fall League, hitting .244 with five doubles, one triple, and three home runs for 14 RBI...named AFL Player of the Week on October 23 after hitting .391 in six games...received his first invite to Spring Training with the Minnesota Twins, was reassigned to minor league camp on March 8

#### <u>2018</u>

- \* Split the season between Double-A Tulsa and Double-A Chattanooga, combining to hit .275 with 19 doubles, eight triples, and 20 home runs for 69 RBI
- \* Swung the bat well against lefties, posting a .333 average, while averaging .255 against righties
- \* Appeared at first base (51 G), right field (35 G), and left field (26 G) during the season

Chosen as a Mid-Season All-Star as part of Tulsa Drillers after posting a .268/.338/.464 slash line in the first half of the season…recorded six doubles, four triples, and 11 home runs for 32 RBI over the span of 59 games…played for Salt River in the Arizona Fall League, hitting .214 with three walks and three RBI in four games

#### 2017

- \* Spent the entire season with Advanced-A Rancho Cucamonga, posting a .295/.473/.848 slash line after raking 21 doubles, 11 triples, and 14 home runs for 62 total RBI
- \* Hit .306 vs. right-handed pitching and .262 against left-handed pitching...set season-high with four hits three times: April 18 at Lancaster, August 15 vs. Stockton and August 25 vs. Inland Empire
- \* Chosen as a Mid-Season All-Star as part of Rancho Cucamonga

Played 59 games for Rancho Cucamonga in left field, 30 in right field, and 13 at first base...only committed four errors all season

#### 2016

- \* Started his professional career with Rookie-Level AZL Dodgers, playing in five games, going 10-for-16 (.625)...promoted to Rookie-Level Ogden on June 27 and appeared in five games, going 10-for-14 (.417)... finished the season with Single-A Great Lakes and participated in 56 games, averaging .245 with 11 doubles, four triples, and 17 RBI
- \* Smashed his first home run in just his second professional game at AZL White Sox, going 3-for-4 on the night with two RBI

Appeared at four defensive positions over the year: left field (29 G), center field (4 G), right field (16 G), and first base (11 G)...posted a .940 fielding percentage at first base and .988 fielding percentage in the outfield

#### **Personal**

Lucas Raley...born in Hinckley, Ohio and graduated from Highland High School (Medina, OH) in 2013... attended Lake Erie College from 2014-16...drafted by the Los Angeles Dodgers in the 7th round of the 2016 MLB June Amateur Draft and signed by Marty Lamb

						Cai	reer	Bat	ting	Red	ord									
Year	Team	AVG		AB																
2016	Great Lakes	.245	56	200	24	49	11	4	2	17	2	5	9	15	47	4	4	.319	.370	
	AZL Dodgers	.625	5	16	4	10	1	0	1	2	0	0	1	2	2	0	0	.684	.875	
	Ogden	.417	5	24	6	10	2	2	1	5	0	0	0	1	1	0	0	.440	.792	
2017	Rancho Cucamo	onga.295	123	478	102	141	21	11	14	62	0	1	19	43	124	9	1	.375	.473	
2018	Tulsa	.275	93	386	65	106	17	5	17	53	0	5	20	24	105	3	0	.345	.477	
	Chattanooga	.276	27	98	15	27	2	3	3	16	0	2	4	12	32	1	0	.371	.449	
2019	Rochester	.302	33	126	28	38	6	0	7	21	0	0	5	7	42	4	0	.362	.516	
	GCL Twins	.368	5	19	1	7	0	0	1	2	0	1	5	0	2	0	0	.350	.526	
Minor	League-4 years	.288	347	1347	245	388	60	25	46	178	2	14	58	104	355	21	5	.361	.472	

#### **Career Transactions**

- · June 8, 2016: Darfted in the seventh round of the 2016 First-Year Player Draft out of Lake Erie College
- July 31, 2018: Traded along with Logan Forsythe and left-handed Devin Smeltzer for second baseman Brian Dozier
- · August 10, 2020: Traded along with Brusdar Graterol from Minnesota in exchange for Kenta Maeda and Jair Camargo.

#### **Injured List**

· No injuries at the Major League level



# REKS

OF | 84

#### @rex\_e40

Bats: Left Throws: Right
Height: 6-2 Weight: 190
Opening Day Age: 27

Born: November 12, 1993 in Chicago, IL

Resides: Chicago, IL

**Acquired:** Drafted in the 10th round of the 2017 First Year Player Draft out

of the University of Kentucky



First baseman and outfielder enters his fifth professional season after posting a career year in 2019...registered season highs in doubles (21), homers (28), RBI (93) and walks (63) with a .291/.385/.536 slashline

- \* Added to the 40-man roster on November 20, 2020
- \* Owns a .978 fielding percentage with six errors in 267 chances across 1355.2 innings in the outfield...has also spent 16 career games at first with a .991 fielding percentage over 139.0 innings
- Finished 2019 pacing all Dodger farmhands in RBI (93) and ranked second overall in homers (28)
- \* Garnered Player of the Week honors on April 28, 2019 after going 10-for-20 with a pair of homers and three RBI
- \* Was drafted by the Los Angeles Dodgers in the 10th round of the 2017 First Year Player Draft out of the University of Kentucky

### **Year-By-Year**

#### <u>2020</u>

- \* Spent the season at the alternate site on the USC campus
- \* Added to the 40-man roster for the first time in his career on November 20

#### 2019

- \* Spent 2019 between Double-A Tulsa and Triple-A Oklahoma City, where he combined to slash .291/.385/.536 and collect season highs in doubles (21), homers (28), RBI (93) and walks (63)
- \* Slashed .284/.382/.520 across 89 games in his first season at Triple-A Oklahoma City...ranked among the top OKC Dodgers in RBI (2nd, 71) runs (3rd, 57), hits (3rd, 94), walks (3rd, 48), homers (4th, 19) and doubles (5th, 19)
- \* Turned in a combined .967 fielding percentage in the outfield, committing five errors over 150 chances in 811.1 innings with 139 putouts and six assists

Garnered Player of the Week honors on April 28 after going 10-for-20 with a pair of homers and three RBI...paced all Dodger farmhands with 93 RBI and finished second overall with 28 homers; third in total bases (238) and fourth in runs (86), hits (129) and walks (63)...hit visiting pitching at a .297 clip (46-for-155) across 44 games, compared to his .273 (48-for-176) average in 45 games away from Chickasaw Bricktown Ballpark...went 6-for-12 with two grand slams and 19 RBI with the bases loaded...launched his first grand slam on June 12 and completed the night going 2-for-4 with a double and five RBI...launched his second grand slam on July 23...drove in four or more in a single game six times between Tulsa and OKC

#### <u> 2018</u>

- \* Batted .303/.374/.424 between Double-A Tulsa (78 G) and Advanced-A Rancho Cucamonga (10 G)...connected on a combined 17 doubles, a pair of triples, five homers and 40 RBI with six stolen bases
- \* In his first season with Double-A Tulsa, batted .288/.368/.385 with 14 doubles, a triple, three homers, 33 RBI and five stolen bases across 78 games
- \* Finished among the top 10 Drillers in runs (8th, 37), hits (7th, 75), doubles (8th, 14), RBI (8th, 33), stolen bases (5th, 5), walks (7th, 34), average (8th, .288) and total bases (10th, 100)

Hit lefties at a .333 clip with three doubles, a triple and 10 RBI in 54 at-bats...went 22-for-67 (.328) with a trio of doubles and 27 RBI with runners in scoring position...in 10 games with Advanced-A Rancho Cucamonga, batted .405 with three doubles, a triple, two homers, seven RBI and one stolen base...began the season assigned to Rancho Cucamonga before ascending to Double-A Tulsa on May 10 for the remainder of the season

Began his professional career across three levels of the Dodgers' system, including Rookie-Level Ogden (4 G), Single-A Great Lakes (17 G) and Advanced-A Rancho Cucamonga (26 G)...slashed a combined .317/.394/.371 with three doubles, a pair of homers, 12 RBI and three stolen bases

#### **Personal**

Zachary Joseph Reks...born in Chicago, IL...attended Sandburg HS (IL) before beginning his collegiate career at the U.S. Air Force Academy...played the 2013 season with the Falcons and later transferred to Kentucky where he walked on before the 2016 season...played two seasons for the Wildcats and batted a combined .344 over 118 games

						Car	eer	Bat	ting	Rec	ord	ı								
Year	Team	AVG		AB			2B	3B	HR	RBI		SF	HBP	BB	SO	SB	CS	OBP	SLG	Е
2017	Rancho Cucamor	nga.314	26	102	17	32	1	0	2	9	0	0	2	7	17	1	1	.369	.382	0
	Great Lakes	.309	17	55	4	17	2	0	0	3	1	0	2	7	13	1	4	.406	.345	0
	Ogden	.400	4	10	3	4	0	0	0	0	0	0	1	0	0	1	0	.538	.400	0
2018	Tulsa	.288	78	260	37	75	14	1	3	33	0	2	0	34	73	5	3	.368	.385	2
	Rancho Cucamor	nga.405	10	37	8	15	3	1	2	7	0	0	0	1	5	1	0	.421	.703	0
2019	Tulsa	.310	32	113	29	35	2	1	9	22	0	2	2	15	27	1	1	.394	.584	1
	Oklahoma City	.284	89	331	57	94	19	1	19	71	0	1	5	48	104	2	0	.382	.520	4
Minor	nor League - 3 years .3		256	908	155	272	41	4	35	145	1	5	12	114	241	12	9	.383	.469	7

#### **Career Transactions**

· June 8, 2017: Drafted by the Los Angeles Dodgers in the 10th round of the 2017 First Year Player Draft out of the University of Kentucky

#### **Injured List**

 $\cdot$  Has not been on the disabled list in the Major Leagues





# RÍOS

IF| 43

#### @edwinrios30

Bats: Left Throws: Right
Height: 6-3 Weight: 220
Opening Day Age: 26

Born: April 21, 1994 in Caguas, Puerto Rico

Resides: Miami, FL

Acquired: Selected in the sixth round of the 2015 First Year Player Draft

from Florida International University

ML Service: 1.043

MLB Debut: June 27, 2019

#### Career Highlights

\* Power-hitting corner infielder enters his seventh professional season and his third big league camp after making his Major League debut on June 27, 2019

\* Slashed .250/.301/.645 with a .946 OPS, six doubles, eight homers and 17 RBI in 32 games across three stints with the big-league club in 2020

\* Clubbed his first two Major League home runs on Aug. 14, 2019 at Marlins Park to mark the first time a Dodger rookie has hit his first two homers in the same game since Cody Bellinger in 2017

\* In 450 career minor league games, he has slashed .295/.348/.539 with 264 runs, 115 doubles, four triples, 95 home runs and 326 RBI

\* Selected to Ba<mark>seball Americ</mark>a's Double-A All-Star and to the Texas League mid-<mark>season All-Star</mark> in 2017, after hitting .317 with 21 doubles, 15 homers and 62 RBI in 77 games…also selected as the league's Player of the Week for the period ending April 30

\* Named the 2016 Dodgers' Branch Rickey Minor League Player of the Year after posting a .301/.341/.567 slashline, with 26 doubles, 27 home runs, and 76 RBI in 108 combined games with Single-A Great Lakes, Single-A Rancho Cucamonga and Double-A Tulsa...during his 42-game stint with the Quakes, he led the California League in batting average (.367), hits (65), home runs (16), RBI (46), extra-base hits (28), total bases (126) and OPS (1.105) from June 5-July 27

\* Named MiLB.com Organization All-Star for two consecutive years (2016-17)

\* Selected by the Dodgers in the sixth round of the 2015 First-Year Player Draft out of Florida International University

### **Year-By-Year**

#### 2020

- \* Played a bigger role in 2020 despite being sidelined with a hamstring injury from Aug. 17 to Sept. 1, batting .250 with 8 homers and 17 RBI... set career highs in doubles (6), home runs and RBI
- \* Dropped his strikeout percentage from 37.5% to 21.7% while hitting a home run every 9.5 at bats
- \* Made his postseason debut, appearing in seven games and batting .143 with two homers and three RBI

Totaled 14 extra-base hits during the 2020 season and finished tied for third-most extra-base hits by a Rookie in the National League ... 21 of his 32 career hits have gone for extra bases, recording eight doubles, one triple and 12 home runs over 60 Major League games...with runners in scoring position, he hit .313 (5-for-16) with a double and a home run

#### 2019

- \* In his fifth professional season, the corner infielder made his Major League debut on June 27 and went on to slash .277/.393/.617 with a pair of doubles, four homers and eight RBI across 28 games
- \* Clubbed his first two big-league home runs on Aug. 14 at Miami to mark the first time a Dodger rookie has hit his first two homers in the same game since Cody Bellinger in 2017...also collected a career high RBI (3) and hits (3) in the process

Reached base in 16 of his 28 games to finish second with a 1.010 OPS among all rookies with 50 or more

plate appearances...all three of his hits from the pinch went for extra bases, with two being home runs on Sept. 13 at New York (NL) and later, on Sept. 25 at San Diego...played 19 of his 28 games on the road and drove in seven of eight total runs, including all four of his homers, away from Dodger Stadium... played a combined 17 games at the infield corners with one inning in left field...posted a .982 fielding percentage with one error in 55 total chances across 81.2 innings ...saw a majority of action at first (12 games), where he turned in 58.2 innings of errorless baseball over 49 total chances with 46 putouts... spent three stints with Triple-A Oklahoma City, where he slashed .270/.340/.575 with 23 doubles, a pair of triples, a career-high 31 homers and career-matching 91 RBI (2017) in 104 games...paced the OKC Dodgers in homers and RBI and tied for eighth overall in the PCL in both categories

#### <u> 2018</u>

Played 88 games for Triple-A Oklahoma City, slashing .304/.355/.482 with 25 doubles, 10 home runs and 55 RBI...made his season debut on May 25 after opening the campaign on the DL...hit .366 (34-for-93) with runners in scoring position...defensively, appeared in 28 games at first base, 38 games at third base and 17 in left field

#### 2017

Started the season with Tulsa and was selected as Baseball America's Double-A All-Star, along with being named Texas League mid-season All-Star, after hitting .317 with 21 doubles, 15 homers and 62 RBI in 77 games...also selected as the league's Player of the Week for the period ending April 30...ranked among the Texas League leaders in batting average (3rd), runs (47, 7th), hits (97, T-1st), extra-base hits (36, 1st), doubles (T-2nd), home runs (T-2nd), RBI (2nd), SLG (.533, 1st) and OPS (.891, 1st) prior to his promotion to Triple-A OKC on July 7...split the season between Double-A Tulsa and Triple-A Oklahoma City, slashing .309/.362/.533 with 34 doubles, 24 homers and 91 RBI in 128 combined games...with runners on base, he recorded a combined .335 average while posting a .331 mark with runners in scoring position...excelled against right-handed pitchers batting .324, compared to a .259 mark against lefties

#### 2016

Named the 2016 Dodgers' Branch Rickey Minor League Player of the Year after posting a .301/.341/.567 slashline, with 26 doubles, 27 home runs, and 76 RBI in 108 combined games with Single-A Great Lakes, Advanced-A Rancho Cucamonga and Double-A Tulsa, opened the season with Single-A Great Lakes, where he hit .252 with 17 runs, eight doubles, a triple, six home runs and 13 RBI in 33 games for the Loons...promoted to Advanced-A Rancho Cucamonga on June 4 and during his 42-game stint with the Quakes, he led the California League in batting average (.367), hits (65), home runs (16), RBI (46), extrabase hits (28), total bases (126) and OPS (1.105) from June 5-July 27...reached Double-A Tulsa on July 28, where hit .252 with 14 runs, six doubles, five home runs and 16 RBI in 29 games for the Drillers...selected as a MiLB.com Organization All-Star

#### 2015

Appeared in 22 combined games with the Rookie-level AZL Dodgers and the Rookie-advanced Ogden Raptors in his first professional season, combining to hit .253 with three homers and 13 RBI

#### **Personal**

Edwin Gabriel Ríos...resides in Kissimmee, FL with his wife Lacey...graduated from Osceola (FL) High School, where he was named team MVP and all-county during his senior year, hitting .400 with four home runs and 30 RBI...played three seasons at FIU, where he was named first team All-Conference USA and First-Team ABCA South Central All-Region honors in 2015 and second team Freshman All-American by the National Collegiate Baseball Writers Association in 2013...as a junior he slugged 18 home runs, which was the fourth-most home runs in a season in school history...selected in the sixth round of the 2015 First-Year Player Draft and signed by scout Adrian Casanova.

						Ca	reer	Bat	ting	Re	cord	l								
Year	Team	AVG		AB																
2015	Ogden	.235	20	68	8	16	7	0	3	13	0	0	0	7	29	0	0	.307	.471	3
	AZL Dodgers	.429	2	7	1	3	0	0	0	0	0	0	0	0	1	0	1	.429	.429	0
2016	Tulsa	.254	33	122	14	31	7	0	5	17	0	3	2	8	31	0	0	.304	.434	9
	Great Lakes	.252	33	119	17	30	8	1	6	13	0	0	1	8	44	3	1	.305	.487	6
	Rancho Cucamo	nga.367	42	177	37	65	11	1	16	46	0	2	1	8	35	0	0	.394	.712	8
2017	Oklahoma City	.296	51	169	23	50	13	0	9	29	0	1	2	18	42	0	1	.368	.533	9
	Tulsa	.317	77	306	47	97	21	0	15	62	0	4	5	17	69	1	1	.358	.533	16
2018	Oklahoma City	.304	88	309	45	94	25	0	10	55	0	5	4	23	110	0	1	.355	.482	11
2019	LOS ANGELES	.277	28	47	10	13	2	1	4	8	0	0	0	9	21	0	0	.393	.617	1
	Oklahoma City	.270	104	393	72	106	23	2	31	91	0	6	8	37	153	2	2	.340	.575	15
2020	LOS ANGELES	.250	32	76	13	19	6	0	8	17	0	1	2	4	13	0	0	.301	.645	2
Major	League - 2 years	.260	60	123	23	32	8	1	12	25	0	1	2	13	39	0	0	.338	.634	3
Dodge	er Totals - 2 years	.260	60	123	23	32	8	1	12	25	0	1	2	13	39	0	0	.338	.634	3
Minor	League-4 years	.395	450	1670	264	492	115	4	95	326	0	21	23	126	514	6	7	.348	.539	77

				Car	eer	Pos	tsea	asor	n Bai	tting	g Re	cor	d						
Year	Team	AVG	G	AB			2B												
2020	NLWC: LAD vs. MIL	.000	1	3	0	0	0	0	0	0	0	0	0	1	1	0	0	.250	.000
	NLCS: LAD vs. ATL	.222	4	9	2	2	0	0	2	3	0	1	0	2	5	0	0	.333	.889
	WS: LAD vs. TB	.000	2	2	0	0	0	0	0	0	0	0	0	0	2	0	0	.000	.000
Posts	eason Totals	.143	7	14	2	2	0	0	2	3	0	0	0	0	8	0	0	.278	.571
WC To	otals	.000	1	3	0	0	0	0	0	0	0	0	0	1	1	0	0	.250	.000
LCS To	otals	.222	4	9	2	2	0	0	2	3	0	1	0	2	5	0	0	.333	.889
WS To	otals	.000	2	2	0	0	0	0	0	0	0	0	0	0	2	0	0	.000	.000

3, August 14, 2019 at MIA Most Hits: Most RBI: 3, August 14, 2019 at MIA Most Home Runs: 2, August 14, 2019 at MIA Most Runs Scored: 3, August 14, 2019 at MIA Most Stolen Bases: Most Walks:

2, (2x), last, June 30, 2019 at COL Longest Hitting Streak: 3 games, (3x), last, Sept. 20-22, 2020 Grand Slams:

		C	areer Field	ling Record			
Position	PCT		P0				
First Base	1.000	18	87	4	0	0	8
Third Base	.923	26	12	24	3	39	2
Left Field		1					

· June 10, 2015: Drafted by the Los Angeles Dodgers in the sixth round out of Florida International University

· August 17 - Sept. 1, 2020 (left hamstring strain)



## Keibert

## RUIZ

C | 25

#### @keibert\_ruiz

Bats: Switch Throws: Right
Height: 6-0 Weight: 225
Opening Day Age: 22

Born: July 20, 1998 in Valencia, Venezuela

Resides: Valencia, Venezuela

Acquired: Signed as a non-drafted free agent on July 20, 2014



#### Career Highlights

\* 22-year old catcher enters his seventh professional season after making his Major League in debut in 2020...he played in two games, going 2-for-8 with a home run

\* Has played across seven teams of the Dodgers' farm system, where he has been the youngest, or tied as the youngest age in the league, at each level of the system

\* Owns a career .992 fielding percentage with just 24 errors in 3,024 total chances across 2795.1 innings as a catcher...nabbed 22 percent on the basepaths and has recorded 2,713 putouts and 287 assists over five seasons

\* Rated as the second overall prospect in the Dodgers Minor League system by Baseball America and No. 68 prospect by MLB.com

\* Selected for the 2018 Futures Game during his season with Double-A Tulsa, where he slashed .268/.328/.401 and ranked among the top on the team in runs (7th, 44), hits (4th, 101), doubles (7th, 14), RBI (6th, 47), walks (8th, 26) and total bases (6th, 151), while finishing 20th overall in home runs (12) as the youngest player in the Texas League

\* Garnered All-prospect Team honors and Rising Star recognition during the 2018 Arizona Fall League

\* Named an MiLB.com Organizational All-Star after his 2017 and 2016 campaigns with AZL Dodgers, Ogden, Great Lakes and Rancho Cucamonga...also received Baseball America Low Class-A All-Star recognition during his 2017 campaign with Great Lakes...slashed .317/.372/.423 with 16 doubles, a triple, a pair of homers and 24 RBI in 63 games

\* Three-time Mid-Season All-Star with Single-A Great Lakes (17) and Double-A Tulsa (18, 19)

### **Year-By-Year**

#### 2020

- \* Spent most of the season at the alternative training site but made his Major League debut on Aug. 16 at Los Angeles-AL
- \* Hit a home run off of RHP Julio Teheran in his first at bat...became the first Dodger since Garey Ingram (1994) to hit a home run in his first Major League at bat

#### <u> 2019</u>

- \* Split 2019 season between Double-A Tulsa and Triple-A Oklahoma City, where he slashed a combined .261/.331/.347 with nine doubles, six homers, 34 RBI and 30 walks against 20 strikeouts across 85 games
- \* Entered the 2019 season ranked as the No.20 overall prospect by Baseball America and No. 36 overall prospect by MLB.com...proceeded to garner Mid-Season All-Star honors with Tulsa after slashing .260/.338/.352 with six doubles, four homers, 23 RBI and 21 walks against 13 strikeouts in 54 games
- \* Logged a total of 606.2 innings with a .994 fielding percentage (4 E/681 TC) across 61 games behind the plate with Tulsa, and nine games with Oklahoma City...also saw 14 games as a DH with the Drillers

Promoted to Triple-A Oklahoma City on July 21 and went 2-for-4 with a home run and four RBI in his debut...went on to slash .316/.350/.474 with two homers and nine RBI across nine games...ranked among the top Drillers in runs (9th, 33), hits (6th, 70), doubles (8th, 9), RBI (11th, 25), total bases (11th, 91) and walks (8th, 28)

#### 2018

\* Broke camp with Double-A Tulsa and spent the entirety of his age 19 season with the Drillers, where he paced Driller backstops in games (86), putouts (717), assists (64), double plays (3) and range factor

per game ((putouts + assists)/games played) (9.06)

- \* Offensively, slashed .268/.328/.401 and ranked among the top on the team in runs (7th, 44), hits (4th, 101), doubles (7th, 14), RBI (6th, 47), walks (8th, 26) and total bases (6th, 151), while finishing 20th overall with a career-high 12 home runs as the youngest player in the Texas League
- \* Collected four multi-hit efforts, including a pair of three-hit performances, during the Texas League playoffs...launched two homers, and drove in eight in as many games...his Postseason run was highlighted by a 3-for-4 game at Arkansas, where he clubbed a homer and drove in a trio of runs on Sept. 5

Played for the Glendale Desert Dogs in the Arizona Fall League...batted .286/.357/.306 with a double and six RBI in 13 games...caught 10 of his 13 games with 85.0 clean innings over 89 chances, 83 putouts and six assists behind the dish...ended his fall garnering All-Prospect Team honors and Rising Star recognition...received numerous accolades, including Mid-Season All-Star honors with Double-A Tulsa and was selected for the 2018 Futures Game

#### 2017

- \* Split his first full-season between Single-A Great Lakes and Rancho Cucamonga...slashed a combined .316/.361/.452 with 23 doubles, a pair of triples, eight homers and 51 RBI in 101 games
- \* Registered career highs in runs (58), hits (119), doubles (23), RBI (51) and total bases (170)
- \* Defensively, logged a career-high 749.2 innings behind the plate at a .992 clip (7 E/825 TC)...also reached career highs in chances (825), putouts (721), assists (97) and double plays (6)

Played the first half of the season at Single-A Great Lakes and hit .317 (2nd) with 16 doubles (4th), a triple, two homers and 24 RBI (10th) before ascending to A-Advanced Rancho Cucamonga on July 9... spent the remainder of the season slashing .315/.344/.497 with seven doubles, a triple, six homers and 27 RBI in 38 games...named a Mid-Season All-Star and Baseball America Low Class-A All-Star for his time with Great Lakes...wrapped the season earning MiLB.com Organizational All-Star honors for the second year in a row

#### 2016

- \* Began his first season stateside with the AZL Dodgers and slashed .485/.513/.667 with four doubles, a triple and 15 RBI over eight games before ascending to Short-Season Ogden
- \* Played in 48 games for the Raptors and slashed .354/.393/.503 with 18 doubles, a pair of triples, two homers and 33 RBI

Ranked among the top of the Pioneer League in doubles (7th, 18) and average (11th, .354)...posted a career high slashline with his combined .374/.412/.527 effort between AZL Dodgers and Ogden...named an MiLB.com Organizational All-Star...posted a career high .997 fielding percentage with one error in 385 chances over 345.2 innings at catcher

#### 2015

Signed a Minor League free agent contract on July, 20 2014...began his professional career the following season in the Dominican Summer League...slashed .300/.340/.387 line with eight doubles, a triple, homer, 19 RBI and four stolen bases

#### Personal

Keibert Jose Ruiz...born July 20, 1998 in Valencia, Venezuela...rated No. 6 catching prospect by MLB. com...signed a Minor League free agent contract on July 20, 2014

						Cai	reer	Bat	ting	Red	cord									
Year	Team	AVG		AB																
2015	DSL Dodgers	.300	44	150	14	45	8	1	1	19	0	0	1	8	15	4	2	.340	.387	8
2016	Ogden	.354	48	189	28	67	18	2	2	33	0	3	2	12	23	0	0	.393	.503	1
	AZL Dodgers	.485	8	33	5	16	4	1	0	15	0	2	1	3	4	0	0	.513	.667	0
2017	Great Lakes	.317	63	227	34	72	16	1	2	24	1	2	3	18	30	0	0	.372	.423	4
	Rancho Cucamo	nga.315	38	149	24	47	7	1	6	27	0	3	1	7	23	0	0	.344	.497	3
2018	Tulsa	.268	101	377	44	101	14	0	12	47	0	3	9	26	33	0	1	.328	.401	4
2019	Tulsa	.254	76	276	33	70	9	0	4	25	0	2	4	28	21	0	0	.329	.330	3
	Oklahoma City	.319	9	38	6	12	0	0	2	9	0	0	0	2	1	0	0	.350	.474	1
2020	LOS ANGELES	.250	2	8	1	2	0	0	1	1	0	0	0	0	3	0	0	.250	.625	0
Major	League - 1 year	.250	2	8	1	2	0	0	1	1	0	0	0	0	3	0	0	.250	.625	0
Dodge	er Totals - 1 year	.250	2	8	1	2	0	0	1	1	0	0	0	0	3	0	0	.250	.625	0
Minor	League- 5 years	.299	387	1439	188	430	76	6	29	199	1	15	21	104	150	4	3	.351	.420	24

#### Career Single-Game Bests

 Most Hits:
 1, (2x), last, August 19, 2020 at SEA

 Most RBI:
 1, August 16, 2020 at LAA

Most Home Runs: 1, August 16, 2020 at LAA
Most Runs Scored: 1, August 16, 2020 at LAA

Most Stolen Bases: --Most Walks: ---

Longest Hitting Streak: 2 games, August 16, 2020 - current

Grand Slams:

		C	areer Field	ling Record			
Position	PCT	G	PO	А			
Catcher	1.000	2	12	1	0	13	0
	Career Trans	actions			Injure	ed List	

· July 20, 2014: Signed as a free agent with the Dodgers

· No injuries at the Major League level





#### **Dennis**

## SANTANA

**RHP**| 77

#### @dennis\_santana12

Bats: Right
Height: 6-2
Opening Day Age: 24
Throws: Right
Weight: 190

Born: April 12, 1996 in San Pedro De Macoris,

DR

Resides: San Pedro De Macoris, DR

Acquired: Signed as a free agent on March 12, 2013

ML Service: 1.120 MLB Debut: June 1, 2018

Career Highlights

\* 24-year-old right-hander enters his eighth professional season with a 2-2 record and a 6.66 ERA (19 ER/25.2 IP) in 16 Major League games in 2018-20

\* In 119 career minor league games (74 starts), he has posted an 23-34 record with a 4.28 ERA and 513 strikeouts against 223 walks in 454.2 innings

\* Has held opposing hitters to a .241 career average in the minors

\* Made his big league debut June 1, 2018 at Colorado, earning his first career win with 3.2 innings of relief and first big league hit, a two-run double off Tyler Anderson

\* Honored as a Single-A California League mid-season All-Star with Rancho Cucamonga in 2017 and Single-A Midwest League mid-season All-Star with Great Lakes in 2016

\* Converted from a shortstop to a pitcher following the 2013 season after posting a 198 batting average with four doubles, two homers and 25 RBI in 56 games in his first professional season

\* Signed by the Dodgers as a non-drafted free agent on March 12, 2013

### **Year-By-Year**

#### <u> 2020</u>

- \* Went 1-2 with a 5.29 ERA (10 ER/17.0 IP) in 12 games in his third MLB season...limited opposing hitters to a .234 batting average with a 1.29 WHIP
- \* Picked up the win on July 29 at Houston after holding the Astros hitless and scoreless over 2.1 innings, despite starting each inning with a runner on second base in the 12th and 13th innings
- \* Made his first Opening Day roster and spent nearly the entire season with the Dodgers aside from a brief stint at the Alternate Training Site from Sept. 12-28

#### 2019

- \* In three games with Los Angeles, he posted a 7.20 ERA (4 ER/5.0 IP), striking out six batters against four walks while recording a 2.00 WHIP
- \* Was recalled on April 7 and faced the Rockies the same night at Coors Field, allowing an earned run in 2.2 innings of work with two strikeouts

Tossed more than an inning in two of his three Major League relief appearances...allowed only two hits against right-handed batters in 13 at-bats, limiting righties to a .154 average...spent most of the season with Triple-A Oklahoma City, where he went 5-9 with a 6.95 ERA (72 ER/93.1 IP) and 105 strikeouts in 27 games (17 starts)... in 10 relief appearances he allowed only three earned runs in 15.2 innings, holding batters to a .179 average

#### 2018

- \* Earned his first MLB call-up after going 1-3 with a 2.54 ERA in 10 minor league starts with Double-A Tulsa and Triple-A Oklahoma City...combined to limit opponents to a .196 batting average with 65 strikeouts against just 16 walks in 49.2 innings
- \* Earned Pacific Coast League Pitcher of the Week honors for May 20 during his short stay in OKC (May 18-30)

Recalled by the Dodgers and made his big league debut June 1 at Colorado, recording his first Major League win after allowing five runs on six hits over 3.2 innings of relief and striking out four...also collected his first big league hit and RBI in his first at-bat, stroking a two-run double in the fourth

inning off Tyler Anderson...scratched from what was to be his first scheduled start June 7 at Pittsburgh and spent rest of the season rehabbing a strained rotator cuff

#### 2017

- \* Split time between Advanced-A Rancho Cucamonga and Double-A Tulsa, combining to go 8-7 with a 4.11 ERA and striking out 129 batters against 45 walks in 118.1 innings in 24 games (21 starts)
- \* Began the season with the Quakes and earned a California League All-Star selection after going 5-6 with a 3.57 ERA in 17 games (14 starts)...struck out 92 batters against just 22 walks in 85.2 innings
- \* Promoted to Tulsa on July 20 and went 3-1 with a 5.57 ERA in seven starts for the Drillers, while also leading the club to the Texas League championship...in the playoffs, he went 1-1 and tossed 13.0 scoreless innings in two starts and held hitters to a .184 average, while also striking out 18 batters against just three walks
- \* Added to the 40-man on Nov. 20

#### 2016

- \* Spent the entire season with Single-A Great Lakes, going 5-9 with a 3.07 ERA and held hitters to a .209 average in 25 games (14 starts)...struck out 124 batters against 56 walks in 111.1 innings
- \* As a starter he went 1-7 with a 2.97 ERA (23 ER/69.2 IP) in 14 starts, while going 4-2 with a 3.24 ERA (15 ER/41.2 IP) in 11 relief appearances
- \* Selected to the Midwest League mid-season All-Star team

#### 2015

- \* Combined to go 2-5 with a 6.42 ERA (34 ER/47.2 IP) with Rookie-level AZL Dodgers and Rookie-level Ogden in 13 games (11 starts)
- \* Struck out 52 batters against 38 walks in 47.2 innings

#### 2014

\* Converted from shortstop to pitcher and made his pro debut on the mound with Rookie-level DSL Dodgers, going 2-1 with a 1.05 ERA (4 ER/34.1 IP) in 20 games (one start)

Held hitters to a .156 average and posted a 0.99 WHIP...struck out 38 batters against 15 walks and allowed just one home run over 34.1 innings

#### 2013

\* In his first professional season, he hit .198 (34-for-172) with four doubles, two homers and 25 RBI in 56 games with the Rookie-level DSL Dodgers

#### Personal

Dennis Anfernee Santana...resides in San Pedro De Macoris, Dominican Republic with his wife Mari, and sons Dennis Jr and AJ...signed by Los Angeles as a free agent in 2013 and signed by scouts Elvio Jimenez, Patrick Guerrero and Bob Engle.

						Car	eer F	Pitcl	ning F	leco	rd								
Year	Team	W-L	ERA	G	GS	CG	SHO	SV											
2014	DSL Dodgers	2-1	1.05	20	1	0	0	4	34.1	19	7	4	1	1	15	38	5	1	.156
2015	AZL Dodgers	2-1	2.42	6	4	1	0	0	26.0	13	13	7	1	2	17	34	5	0	.144
	Ogden	0-4	11.22	7	7	0	0	0	21.2	35	29	27	3	0	21	18	8	2	.361
2016	Great Lakes	5-9	3.07	25	14	0	0	0	111.1	84	51	38	2	5	56	124	11	3	.209
2017	Tulsa	3-1	5.51	7	7	0	0	0	32.2	32	23	20	2	3	23	37	2	0	.256
	Rancho Cucamor	nga 5-6	3.57	17	14	0	0	0	85.2	87	44	34	5	11	22	92	7	1	.262
2018	LOS ANGELES	1-0	12.27	1	0	0	0	0	3.2	6	5	5	0	1	1	4	1	0	.375
	Oklahoma City	1-1	2.45	2	2	0	0	0	11.0	10	3	3	0	0	2	14	0	0	.238
	Tulsa	0-2	2.56	8	8	0	0	0	38.2	26	17	11	3	4	14	51	1	1	.183
2019	LOS ANGELES	0-0	7.20	3	0	0	0	0	5.0	6	4	4	1	2	4	6	1	0	.300
	Oklahoma City	5-9	6.94	27	17	0	0	0	93.1	111	84	72	16	9	53	105	12	2	.292
2020	LOS ANGELES	1-2	5.29	12	0	0	0	0	17.0	15	11	10	4	2	7	18	1	0	.234
Major	League- 3 years	2-2	6.66	16	0	0	0	0	25.2	27	20	19	5	5	12	28	3	0	.270
Dodge	er Totals- 3 years	2-2	6.66	16	0	0	0	0	25.2	27	20	19	5	5	12	28	3	0	.270
Minor	League- 6 years	23-34	4.28	119	74	1	0	4	454.2	417	271	216	33	35	223	513	51	10	.241

#### Career Single-Game Bests

Low-Hit Complete Game: -Most Innings Pitched Starter: --

Most Innings Pitched Reliever: 3.2, June 1, 2018 at COL Most Earned Runs Allowed: 5, June 1, 2018 at COL 
 Most Strikeouts:
 4, (2x), last, July 29, 2020 at HOU

 Most Walks:
 2, July 29, 2020 at HOU

 Longest Winning Streak:
 1, (2x), last, July 29, 2020 at HOU

Longest Losing Streak: ---

		(	Career Field	ing Record			
Position	PCT	G	P0				
Pitcher	.800	16	1	3	1	5	0
	Career Trans	actions			Injure	d List	

<sup>·</sup> Signed as a free agent on March 12, 2013



# SEAGER

IF | 5

#### @coreyseager5

Bats: Left Throws: Right
Height: 6-4 Weight: 215
Opening Day Age: 26

Born: April 27, 1994 in Charlotte, NC

Resides: Kannapolis, NC

ML Service: 5.032

Acquired: Selected in the first round (18th overall) of the 2012 First Year

Player Draft from Northwest Cabarrus HS (NC)

**MLB Debut:** Sept. 3, 2015







Rookie of the Year

#### Career Highlights

- \* The two-time All-Star and 2016 National League Rookie of the Year had an incredible year at the plate, posting a .307/.358/.585 slashline
- \* Became the second Dodger in franchise history (Orel Hershiser in 1988) to win the NLCS and World Series MVP in the same season after clubbing seven homers in 18 games and slashing .328/.425/.746 in the 2020 postseason
- \* In 541 big-league games over six seasons (2015-2020), he has posted a .295/.362/.500 slashline with 340 runs, 142 doubles, nine triples, 88 home runs and 307 RBI...since 2015, leads all shortstops with a .365 OBP and ranks second with a .297 average
- \* Has a .316 career batting average with RISP, the sixth-best mark in the NL since 2015
- \* Unanimously voted as the National League's 2016 Rookie of the Year and finished third in the NL MVP voting in 2016 after completing the season ranked among the NL leaders in hits (193, 2nd), runs (105, 5th), doubles (40, 7th), multi-hit games (57, T-2nd), extra-base hits (71, 7th), total bases (321, 4th), batting average (.308, 7th) and slugging percentage (.512, 10th)...established Los Angeles rookie records in hits, runs and doubles...also recognized by The Sporting News and Baseball America the publications' Rookie of the Year
- \* Became the first Dodger since Jackie Robinson (1947-48) to collect 30 doubles in each of his first two big league seasons, recording 40 in 2016 and 33 in 2017
- \* His 26 homers in 2016 established a Dodger record for a shortstop, breaking the previous record of 22, held by Glenn Wright (1930)...his 52 career home runs as a shortstop is the most in LA Dodger history and second in franchise history to Pee Wee Reese (122)
- \* Made his Major League debut on Sept. 3, 2015 as the starting shortstop at San Diego and picked up his first hit in his second at-bat with a double off Colin Rea
- Hit his first big league home run on Sept. 12, 2015 at Arizona with a solo shot off Josh Collmenter +
- \* Honored at nearly every stop during his four-year minor league career, earning a selection to the 2014 Futures Game and recognition as a Baseball America Minor League All-Star in both 2014 and 2015...posted a .307/.368/.523 slashline with 62 homers and 278 RBI in 390 minor league games from 2012-15
- \* Selected by the Dodgers in the first round (18th overall) of the 2012 First-Year Player Draft out of Northwest Cabarrus High School (NC)

#### Year-By-Year

#### 2020

- \* Hit .307 (65-for212) with 12 doubles, a triple, 15 home runs and 41 RBI in his sixth season with the Dodgers... led the team in hits, doubles and RBI
- \* Finished the season with 22 multi-hit games, tied with Trea Turner for most in the Major Leagues
- \* Ranked among NL leaders in batting average (10th), doubles (T-20th, 12), home runs (T-9th), RBI (T-7th), hits (T-7th, 65), extra base hits (T-8th, 28), slugging percentage (7th, .585) and OPS (11th, .943)
- \* Went 13-for-29 (.448) with two doubles and two homers when batting with runners in scoring position and two outs

- \*Took off in the postseason, hitting .328/.425/.746 in 18 games...had the second-most home runs (eight), second-most runs scored (20), and second-most RBI (20) of any postseason in MLB history
- \* Won both NCLS and World Series MVP, becoming the second player in franchise history to accomplish the feat (Hershiser, 1988)

Had a two home-run game in the fifth installment of the NLCS against Atlanta...drove in three runs in the 7-3 win...was extremely productive in a Game 4 World Series loss...went 4-for-5 with a home run and two RBI...his .328 postseason batting average is 11th-best in LA Dodgers history...his .746 slugging percentage ranks fourth-best in franchise history in the LA era

#### 2019

- \* After being limited to 26 games during the 2018 season due to injury, played in 134 contests as the starting shortstop...slashed .272/.335/.483 with 82 runs, 44 doubles, a triple, 19 homers and 87 RBI
- \* Tied for the NL lead with a career-high 44 doubles alongside Anthony Rendon...the mark tied for fifth in franchise history and was the second time he finished in the top 10 in the category...previously placed seventh in the NL with 40 two-baggers in 2016
- \* Recorded six consecutive multi-hit games from Sept. 15 to 22 and seven total multi-hit efforts during the 11-game span...led the Majors in RBI for the month of September after driving in 26 with seven homers and a .291 average over 23 games
- \* Collected 15 of his 44 doubles during August to lead the Majors in the category for the month

Wrapped up his 2019 campaign with a season-high, 11-game hit streak...went 18-for-41 (.439) with eight runs, four doubles, a triple, three homers and 10 RBI...thirty-six of his 44 doubles came off right-handed pitching...led the NL for most doubles by a left-handed bat off right-handed pitching and ranked second in the Majors behind Rafael Devers' 39 two-baggers...marked his third season posting 30 or more doubles and 15 or more home runs...since 2016, ranks among NL shortstops in doubles (122, 2nd) and homers (69, 4th) despite only playing in 26 games during the 2018 season...spent a majority of the season batting fifth in the order, where he went 50-for-165 for a .303 clip with 18 doubles, seven homers and 29 RBI over 43 games...blasted a grand slam on May 12 in the eighth inning...it was his second career grand slam with the last coming on June 11, 2017 vs. Cincinnati...recorded his second Opening Day homer, as he made his first appearance in a game since April 29, 2018 at San Francisco

#### 2018

Appeared in 26 games, slashing .267/.348/.396 with five doubles, one triple, two home runs and 13 RBI prior to missing the remainder of the season due to injury...had season-ending Tommy John surgery on his right elbow on May 5, performed by Dr. Neal ElAttrache in Los Angeles...also underwent arthroscopic surgery on his left hip on Aug. 7, performed by Dr. Bryan Kelly in New York

#### <u>2017</u>

- \* Posted a .295/.375/.479 slashine with 85 runs, 33 doubles and 22 home runs, while also recording career-highs in RBI (77) and walks (67) in 145 games
- \* Ranked among the top 20 in the National League in hits (159, T-14th), multi-hit games (42, T-16th), OBP (16th), batting average (18th) and doubles (T-19th)...according to Fangraphs.com, his 5.7 WAR ranked seventh best in the NL, which was also best on the team
- \* Recognized with his second consecutive Silver Slugger Award after leading National League shortstops in runs (4th ML), hits (T-4th ML), doubles (T-5th ML) and walks (1st ML), while ranking second in batting average, OBP and SLG and is third in RBI and home runs

His .361 (39-for-108) batting average with runners in scoring position ranked eighth in the NL, while his .329 (71-for-216) average with runners on base ranked 14th in the senior circuit...his .325 batting average (55-for-169) against left-handers ranked 11th best in the National League...selected to the National League All-Star team for the second consecutive season...also finished 17th in the NL MVP voting...posted a .301/.382/.507 slashline with 20 doubles, 12 homers and 41 RBI in 73 games at Dodger Stadium...ranked top 20 in the NL in doubles (20, T-9th), hits (82, 12th), runs (50, T-13th), SLG (19th), batting average (20th) and OPB (20th) at home...on June 20 vs. New York-NL, ripped his second-career three home run game and established a new career-best with six RBI...on June 11 vs. Cincinnati, he stroked his first career grand slam homer off of Raisel Iglesias...went 9-for-38 (.237) with one double, one triple, one home run and six RBI in 10 Postseason games...missed the NLCS vs. Chicago due to a low back sprain

#### 2016

- \* Unanimously awarded the National League's Rookie of the Year and selected as an All-Star in his first big-league season...was the Dodgers' 17th Rookie of the Year and the 21st player overall to win the award by unanimous vote
- \* Was also a finalist and finished third in the MVP voting...recognized with a Silver Slugger Award, the Players Choice Award for Outstanding NL Rookie and by both The Sporting News (NL) and Baseball America (MLB) as the publications' Rookie of the Year
- \*Finished the season ranked among the NL leaders in hits (193, 2nd), runs (105, 5th), doubles (40, 7th), multi-hit games (57, T-2nd), extra-base hits (71, 7th), total bases (321, 4th), batting average (.308, 7th) and slugging percentage (.512, 10th)...according to Stats, LLC, is just the fourth rookie in the divisional era (since 1969) to rank in the NL's Top 10 in batting average and slugging percentage, joining Dusty

Baker (1972, ATL), Mike Piazza (1993, LA) and Albert Pujols (2001, STL)

\* Named NL's June Rookie of the Month

His 26 homers established a Dodger record for a shortstop, breaking the previous record of 22, held by Glenn Wright (1930)...joined with his brother Kyle (30 HR) to become the first set of brothers with 25+ homers each in the same season...his 193 hits were the most by a big-league rookie since 2001, when Albert Pujols had 194 hits and Ichiro Suzuki knocked 242...established Los Angeles rookie records in hits, runs and doubles, while ranking among the club rookie single-season leaders in homers (T-2nd), RBI (6th), average (2nd), on-base percentage (2nd) and slugging percentage (3rd)...topped Major League rookies in games played, hits, runs, doubles, RBI (T-1st), multi-hit games (57) and walks (54), while ranking second with 26 homers...batted .295 with RISP (33-for-112) and hit .333 with runners on base (85-for-255, 7th NL)...posted a .334/.391/.557 slashline vs. right-handers, going 144-for-431 with 21 of his 26 home runs...his average vs. RHP was the fourth-best in MLB...named to the National League All-Star team and participated in the HR Derby, becoming the youngest position player to be honored as an All-Star in franchise history at 22 years, 69 days old (previous: Pete Reiser: 22 years, 113 days) and the third-youngest Dodger All-Star overall (at the time of their first selection), behind only Fernando Valenzuela and Ralph Branca...posted the second-longest hitting streak by a rookie in Los Angeles history with a 19-game run from June 16-July 6, behind only Tommy Davis' 20-game run from July 30-Aug. 20, 1960...batted .392 (31-for-79) with 10 doubles, two triples, two homers and five RBI... on June 3 vs. Atlanta, launched three solo home runs for his first career three-homer game, becoming the first Dodger rookie to do so...he also was the first rookie shortstop in MLB history to have a threehomer game and the sixth youngest player overall to accomplish the feat...blasted first-inning homers in Games 1 and 2 of the NLDS at Washington and went 9-for-44 (.205) with a double, two homers and four RBI in 11 postseason games

#### 2015

- \* Had his contract selected by the Dodgers on Sept. 3 and batted .337 with a .425 on-base percentage, eight doubles, a triple, four homers and 17 RBI in 27 September games...reached base safely in 24 of 25 starts...reached base safely in the first 21 starts of his career, becoming the first Los Angeles Dodger to do so
- \* Made his Major League debut on Sept. 3 as the starting shortstop at San Diego, going 2-for-4 with a double and two RBI...picked up his first hit in his second at-bat with a double off Colin Rea
- \* Hit his first big league home run on Sept. 12 at Arizona with a solo shot off Josh Collmenter

Reached base safely in nine consecutive plate appearances Sept. 10-11 at Arizona, becoming the first Los Angeles rookie ever to accomplish the feat (Source – Elias Sports Bureau)...appeared in all five of the Dodgers' NLDS games against the Mets, starting four games at shortstop, and went 3-for-16 with a double (.188)...combined to hit .293 with 37 doubles, 18 home runs and 76 RBI in 125 minor league games with Double-A Tulsa and Triple-A Oklahoma City, earning a selection to Baseball America's 2015 Minor League All-Star Team and as the publication's Triple-A Player of the Year...was named a midseason Pacific Coast League All-Star...entered the season rated as the Dodgers' No. 1 prospect and as the seventh-best overall prospect by MLB.com

#### 2014

\* Named the Dodgers' Branch Rickey Minor League Co-Player of the Year, appeared in the XM All-Star Futures Game, and named to Baseball America's Minor League All-Star Team, combining to hit .349 with 20 homers and 97 RBI in 118 games with Advanced-A Rancho Cucamonga and Double-A Chattanooga.....posted a .402 combined on-base percentage and a .602 slugging percentage

Selected as Baseball America's Single-A Classification Player of the Year, honored as the 2014 California League's Most Valuable Player and voted as a mid- and post-season All-Star...led the league in doubles (34), total bases (207), extra-base hits (54), slugging percentage (.633) and OPS (1.044) at the time of his promotion to Double-A (July 17)...played in the Arizona Fall League for the Glendale Desert Dogs, earning a selection to the league's All-Prospect Team and starting at shortstop in the league's Rising Stars Game

#### 2013

Combined to hit .269 with 16 home runs and 72 RBI in 101 games with Single-A Great Lakes and Advanced-A Rancho Cucamonga in his first full professional season...following the season, played for the Glendale Desert Dogs of the Arizona Fall League and earned a selection to the league's Rising Starts Game

#### 2012

Appeared in 46 games with Rookie-level Ogden in his first professional season after signing with Los Angeles on June 30...hit .309 with a .383 on-base percentage, nine doubles, eight homers and 33 RBI

#### **Personal**

Corey Drew Seager...married long-time girlfriend Mady in the offseason...named the Gatorade 2012 Player of the Year in North Carolina and a Baseball America First-Team All-American after batting .519 with 10 homers, 37 RBI, 13 stolen bases, a .664 on-base percentage and a 1.062 slugging percentage for Northwest Cabarrus High School during his senior season...named as one of three team captains on the 2010 USA Baseball 16-and-under National Team, batting .514 with a home run and 12 RBI while earning All-Tournament honors and helping lead the team to a gold medal at the Pan-American Games in Mexico...his oldest brother, Kyle, was a third-round pick of the Seattle Mariners in 2009... middle brother, Justin, was also drafted by the Mariners, while his father, Jeff, played at Farleigh Dickinson University in New Jersey...selected by the Dodgers in the first round (18th overall) of the 2012 First-Year Player Draft and signed by Dodger scout Lon Joyce.

						Car	reer	Bat	ting	Red	ord									
Year	Team	AVG		AB																
2012	Ogden	.309	46	175	34	54	9	2	8	33	1	3	2	21	33	8	2	.383	.520	17
2013	Rancho Cucamon	ga.160	27	100	10	16	2	1	4	15	0	2	0	12	31	1	0	.246	.320	8
	Great Lakes	.309	74	272	45	84	18	3	12	57	1	2	3	34	58	9	4	.389	.529	11
2014	Chattanooga	.345	38	148	28	51	16	3	2	27	1	2	0	10	39	1	1	.381	.534	10
	Rancho Cucamon	ga.352	80	327	61	115	34	2	18	70	0	3	5	30	76	5	1	.411	.633	12
2015	LOS ANGELES	.337	27	98	17	33	8	1	4	17	0	0	1	14	19	2	0	.425	.561	5
	Oklahoma City	.278	105	421	64	117	30	2	13	61	0	6	5	32	65	3	0	.332	.451	13
	Tulsa	.375	20	80	17	30	7	1	5	15	0	1	0	5	11	1	1	.407	.675	2
2016	LOS ANGELES	.308	157	627	105	193	40	5	26	72	0	2	4	54	133	3	3	.365	.512	18
2017	LOS ANGELES	.295	145	539	85	159	33	0	22	77	0	3	4	67	131	4	2	.375	.479	11
2018	LOS ANGELES	.267	26	101	13	27	5	1	2	13	0	1	2	11	17	0	0	.348	.396	3
2019	LOS ANGELES	.272	134	489	82	133	44	1	19	87	0	4	4	44	98	1	0	.335	.483	15
	Rancho Cucamonga	.333	3	6	0	2	0	0	0	0	0	0	0	0	1	0	0	.333	.333	0
2020	LOS ANGELES	.307	52	212	38	65	12	1	15	41	0	2	1	17	37	1	0	.358	.585	8
Major	League- 6 years	.295	541	2066	340	610	142	9	88	307	0	12	16	207	435	11	5	.362	.500	60
Dodge	er Totals- 6 years	.295	541	2066	340	610	142	9	88	307	0	12	16	207	435	11	5	.362	.500	60
Minor	League- 5 years	.307	393	1529	259	469	116	14	62	279	3	19	15	144	314	28	9	.368	.523	73

				Care	aar	Doe	teas	enr	Rai	ttine	ı Da	core	4						
				Vari		r 03	136	1301	Ба	cerni	, RE	0011							
Year	Team	AVG																	
2015	NLDS: LAD vs. NYM	.188	5	16	2	3	1	0	0	0	0	0	0	1	8	0	0	.235	.250
2016	NLDS: LAD vs. WAS	.130	5	23	3	3	1	0	2	3	0	0	0	0	6	0	0	.130	.435
	NLCS: LAD vs. ChC	.286	6	21	0	6	0	0	0	1	0	0	1	2	7	0	0	.375	.286
2017	NLDS: LAD vs. ARI	.273	3	11	3	3	0	1	0	2	0	0	0	4	3	1	0	.467	.455
	WS: LAD vs. HOU	.222	7	27	4	6	1	0	1	4	0	1	0	3	9	0	0	.290	.370
2019	NLDS: LAD vs. WAS	.150	5	20	0	3	1	0	0	0	0	0	0	1	8	0	0	.190	.200
2020	NLWC: LAD vs. MIL	.143	2	7	2	1	0	0	1	1	0	0	0	1	2	0	0	.250	.571
	NLDS: LAD vs. SD	.364	3	11	3	4	2	0	0	3	0	1	0	3	1	1	0	.467	.545
	NLCS: LAD vs. ATL	.310	7	29	8	9	2	0	5	11	0	0	0	1	6	0	0	.333	.897
	WS: LAD vs. TB	.400	6	20	7	8	0	0	2	5	0	0	1	6	4	1	0	.556	.700
Postse	eason Totals	.203	31	118	12	24	4	1	3	10	0	1	1	11	41	1	0	.275	.321
LWC T	otals	.143	2	7	2	1	0	0	1	1	0	0	0	1	2	0	0	.250	.571
LDS To	otals	.198	21	81	11	16	5	1	2	8	0	1	0	9	25	2	0	.275	.358
LCS To	otals	.300	13	50	8	15	2	0	5	12	0	0	1	3	13	0	0	.352	.640
WS To	itals	.298	13	47	11	14	1	0	3	9	0	1	1	9	13	1	0	.414	.511

#### **Career Single-Game Bests**

4 (7x), last: June 8, 2019 at SF Most Hits: Most Stolen Bases: 1 (11x), last, August 29, 2020 at TEX Most RBI: 6. June 20. 2017 vs. NYM Most Walks: 3 (3x), last: June 17, 2017 at CIN Most Home Runs: 3 (2x), last: June 20, 2017 vs. NYM Longest Hitting Streak: 19 games, June 16-July 6, 2016 3 (5x), last: June 20, 2017 vs. NYM Grand Slams: Most Runs Scored: 1 (2x), last: May 12, 2019 (Barraclough)

		(	areer Field	ding Record			
Position	PCT		PO				
Shortstop	.968	514	613	1231	60	1904	242
Third Base	1.000	6	1	11	0	12	1

#### **Career Transactions**

· June 4, 2012: Drafted by the Los Angeles Dodgers in the 1st round (18th pick) of the 2012 amateur draft. Player signed June 30, 2012.

#### **Injured List**

- · May 1, 2018 end of season (right UCL strain)
- · June 13 July 10, 2019 (left hamstring strain)



# SMITH

C | 16

#### @freshprinceoflad

Bats: Right Throws: Right
Height: 5-10 Weight: 195
Opening Day Age: 25

Born: March 28, 1995 in Louisville, KY

Resides: Louisville, KY

Acquired: Drafted in the 1st round (32nd overall) in the 2016 First Year

Player Draft from the University of Louisville

**ML Service:** 1.090 **MLB Debut:** May 28, 2019

#### Career Highlights

- \* 25-year old catcher/infielder enters his third Major League season and sixth professional season with the Dodgers after being drafted by the club in the first round (32nd overall) of the 2016 First-Year Player Draft out of Louisville
- \* Made his Major League debut on May 28, 2019 against New York (NL)...singled to left in his first at-bat and went 2-for-4 with a double to become one of six Dodgers this century with at least two hits in his big league debut joining Rob Segedin, Corey Seager, Yasiel Puig, Russell Martin and Jason Repko
- \* Slashed .253/.337/.571 with 43 hits, nine doubles, 15 homers and 42 RBI in 54 Major League games in 2019...tied for 15th in homers among all rookies (10th in the NL) and ranked among the top NL rookies in runs (30, 20th) and RBI (T-14th)
- \* Tied Cody Bellinger ('17) and Matt Kemp ('06) for most homers through a rookie's first 14 games (6 HR)…on Aug. 1, notched a franchise-best 19 RBI within his first 14 contests to surpass Cody Bellinger's 17 RBI in 14 games during the 2017 season
- \* Became the first Dodger player and second MLB backstop to hit 10-plus homers through his first 25 games, joining the Yankees' Gary Sanchez
- \* Reached a franchise record for most RBI (26) and homers (9) through 23 career games on Aug. 13, 2019
- \* Entered the 2019 season ranked as the 95th overall prospect by Baseball America
- \* In 288 career minor league games, batted .243 with 172 runs, 49 doubles, five triples, 55 home runs, 180 RBI and 16 stolen bases along with a .351 on-base percentage
- \* Has spent the majority of his minor league career at catcher (196 games), but has also appeared at third base (58 games) and second base (11 games)...owns a .992 fielding percentage behind the plate
- \* Selected as a 2017 California League mid-season All-Star and named Player of the Week for the period ending on April 23 for the Quakes...also named to the 2017 AFL All-Prospect Team

### **Year-By-Year**

#### 2020

- \* Made great strides in his sophomore season, hitting .289/.401/.579 with eight homeruns...matched his 2019 total with nine doubles
- \* Was on the 10-day injured list from Aug. 15-23 with neck inflammation
- \* Showed greater discipline with 20 walks and 22 strikeouts
- \* Hit .348 (23-for-66) with six doubles, four homers and 14 RBI over 18 September games... posted a 1.048 OPS in September (7th, NL)
- \* Each of his eight home runs came against right-handed pitchers...20-of-23 career long balls have been against righties

Started 17 of 18 postseason games...during Game 3 of the NLDS, went 5-for-6 with 2 doubles and 3 singles, becoming the 9th player (1st catcher) with a 5-hit game in the postseason...the 5 hits were also a Dodger postseason record, and the most by any batter in the postseason...tied the Los Angeles franchise record for walks in a game, becoming the 12th player to walk three times in a Postseason game and first since Yasmani Grandal did so on October 7, 2018 vs. Atlanta

#### 2019

- \* Completed his first Major League season roping nine doubles, 15 homers and 42 RBI at a .253/.337/.571 clip across 54 games....tied for 15th in homers among all rookies (10th in the NL) and ranked among the top NL rookies in runs (30, 20th) and RBI (T-14th)
- \* Connected for a single in his first Major League at-bat during his May 28 debut vs. the Mets…ended the night going 2-for-4 with a double and became one of six Dodgers this century with at least two hits in a big-league debut, joining Rob Segedin, Corey Seager, Yasiel Puig, Russell Martin and Jason Repko
- \* Became the first Dodger player and second MLB backstop to hit 10-plus homers through his first 25 games, joining the Yankees' Gary Sanchez

Tied Cody Bellinger ('17) and Matt Kemp ('06) for most homers through a rookie's first 14 games (6 HR)...on Aug. 1, notched a franchise-best 19 RBI within his first 14 contest to surpass Cody Bellinger (17 RBI/14 G, '17) in the mark ...made Major League history after launching a walk-off, pinch-hit home run on June 23 to complete the trifecta of three consecutive walk-off wins via home runs by rookies Matt Beaty (June 21) and Alex Verdugo (June 22)...launched his first career walk-off homer on June 1 vs. Philadelphia...recorded a career-high three-hit, six-RBI day on July 27...became the first Dodger rookie to collect six or more RBI in a game since James Loney drove in nine on Sept. 28, 2006...amassed a nine-game hit streak from Aug. 7-21, going 11-for-30 with a pair of doubles, six homers and 12 RBI while tallying a .367/.459/1.033 slashline...during the streak, reached a franchise record for most RBI and homers through 23 career games (26RBI/9HR) on Aug. 13...tied for fourth among rookies with eight homers and 19 RBI during August...24 of his 43 hits went for extra bases...non-roster invitee during Spring Training...tallied 62 games across four stints with Triple-A Oklahoma City and slashed .268/.381/.603 with 11 doubles, a pair of triples, 20 homers and 54 RBI...finished third on the team in homers, fifth in RBI and ninth in doubles...turned in a 1.000 fielding percentage over 403.0 innings behind the plate in 46 games (45 starts)...finished atop all rookie backstops (min. 400 innings) in the category...made the Postseason roster and appeared in four of five NLDS games...tallied a hit and drew a trio of walks in 16 plate appearances

#### 2018

- \* Started his season with the Double-A Tulsa Drillers, appearing in 73 total games and hitting .264 with 48 runs, 14 doubles, 19 homers and 53 RBI
- \* Assigned to Triple-A Oklahoma City on Aug. 1 where he appeared in 25 games for the OKC Dodgers
- \* Finished his minor league season with career-highs in home runs (20), RBI (59), doubles (18) and runs (57)

Played in 49 games at catcher between Tulsa and Oklahoma City...registered a career-high 43 games at third base...totaled 402.1 innings behind the plate with .995 fielding percentage (2 E/402.1 INN)

#### 2017

- \* Earned Mid-Season All-Star honors with Rancho Cucamonga and All-Prospect Team recognition in the Arizona Fall League
- \* Saw action in 72 games at Advanced-A Rancho Cucamonga, slashing .232/.355/.448 with 15 doubles, three triples, 11 homers and 43 RBI...made a one-game appearance for Double-A Tulsa
- \* Ranked fourth in home runs (11) at Rancho while playing in 51 fewer games than the next Quake in the category

Caught 474.0 innings and nabbed 30 of 63 on the base paths over 56 games en route to a .991 fielding percentage...notched career highs in innings (474.0), total chances (554), putouts (483) and caught stealing (30)

#### 2016

- \* Made stops at Short-Season Ogden (7G) and Single-A Great Lakes (23G) before ascending to Advanced-A Rancho Cucamonga for 25 games in his rookie season
- \* Wrapped his year slashing .246/.355/.329 with five doubles, four home runs, 24 RBI over 55 total games
- \* Defensively, accumulated a .994 fielding percentage with 44 assists and 296 putouts with two errors over 342 total chances...threw out 25 potential base stealers in 60 attempts

#### **Personal**

William Dills Smith...resides in Louisville, Kentuckywith his wife Cara...was a two-time All-State athlete as a high school upper classman before heading to the University of Louisville...started all three seasons for the Cardinals, ending his college career as the 2016 team captain with All-ACC Third Team honors and NCAA Louisville Regional All-Tournament Team recognition...selected 32nd overall in the 2016 First-Year Player Draft by the Los Angeles Dodgers

						Cai	reer	Bat	ting	Red	corc	I								
Year	Team	AVG		AB																
2016	Rancho Cucamor	nga.216	25	97	13	21	4	0	2	12	0	1	3	14	31	1	0	.330	.320	0
	Great Lakes	.256	23	82	12	21	1	0	1	7	0	0	4	11	18	2	1	.371	.305	5
	Ogden	.321	7	28	4	9	0	0	1	5	0	1	0	4	1	0	0	.394	.429	1
2017	Tulsa	.000	1	1	0	0	0	0	0	0	0	0	2	0	1	1	0	.667	.000	0
	Rancho Cucamor	nga.232	72	250	38	58	15	3	11	43	1	4	13	37	71	6	2	.355	.448	8
2018	Oklahoma City	.138	25	87	9	12	4	0	1	6	1	2	1	7	37	1	0	.206	.218	1
	Tulsa	.264	73	265	48	70	14	0	19	53	0	2	4	36	75	4	0	.358	.532	11
2019	LOS ANGELES	.253	54	170	30	43	9	0	15	42	0	3	5	18	52	2	0	.337	.571	0
	Oklahoma City	.268	62	224	48	60	11	2	20	54	0	3	3	40	49	1	0	.381	.603	5
2020	LOS ANGELES	.289	37	114	23	33	9	0	8	25	0	1	2	20	22	0	0	.401	.579	0
Major	League - 2 years	.268	91	284	53	76	18	0	23	67	0	4	7	38	74	2	0	.363	.574	0
Dodge	er Total - 2 years	.268	91	284	53	76	18	0	23	67	0	4	7	38	74	2	0	.363	.574	0
Minor	League -4 years	.243	288	1034	172	251	49	5	55	180	2	13	30	149	283	16	3	.351	.459	27

				Car	eer	Pos	tsea	asor	ı Ba	tting	g Re	cor							
Year	Team	AVG																	
2019	NLDS: LAD vs. WAS	.077	4	13	0	1	0	0	0	0	0	0	0	3	5	0	0	.250	.077
2020	NLWC: LAD vs. MIL	.000	2	6	0	0	0	0	0	1	0	0	0	1	2	0	0	.143	.000
	NLDS: LAD vs. SD	.455	3	11	1	5	2	0	0	3	0	0	0	3	2	0	0	.571	.636
	NLCS: LAD vs. ATL	.179	7	28	3	5	1	0	1	7	0	0	0	0	10	0	0	.179	.321
	WS: LAD vs. TB	.167	6	24	3	4	1	0	1	2	0	0	0	2	10	0	0	.231	.333
Posts	eason Totals	.077	4	13	0	1	0	0	0	0	0	0	0	3	5	0	0	.250	.077
WC To	otals	.000	2	6	0	0	0	0	0	1	0	0	0	1	2	0	0	.143	.000
LDS To	otals	.250	7	24	1	6	2	0	0	3	0	0	0	6	7	0	0	.400	.333
LCS To	otals	.179	7	28	3	5	1	0	1	7	0	0	0	0	10	0	0	.179	.321
WS To	itals	.167	6	24	3	4	1	0	1	2	0	0	0	2	10	0	0	.231	.333

#### **Career Single-Game Bests**

Most Hits:
Most RBI:
Most Home Runs:
Most Runs Scored:

4, Sept. 10, 2020 at ARI 6, July 27, 2019 at WAS 2, August 13, 2019 at MIA 3, (2x), last, August 30, 2020 at TEX Most Stolen Bases: Most Walks: Longest Hitting Streak: Grand Slams: 1 (2x), last: Sept 27, 2019 at SF 2, (7x), last, Sept. 9, 2020 at ARI 9, August 7, 2019-August 21, 2019 1, August 1, 2019 vs. SD (Wingenter)

		(	Career Field	ling Record			
Position	PCT	G	PO	А	Е	TC	
Catcher	1.000	80	706	30	0	736	4

#### **Career Transactions**

-June 9, 2016: Drafted by the Los Angeles Dodgers in the 1st round (32nd pick) of the 2016 amateur draft. Player signed June 21, 2016.

#### **Injured List**

· August 15 - 23, 2020 (neck inflamation) · June 25 - July 7, 2019 (right oblique strain)



# Chris TAYLOR

0F | 3

#### @ctaylor\_3

Bats: Right Throws: Right
Height: 6-1 Weight: 196
Opening Day Age: 30

Born: August 29, 1990 in Virginia Beach, VA

Resides: Virginia Beach, VA

Acquired: Via trade with Seattle on June 19, 2016

**ML Service:** 5.037 **MLB Debut:** July 24, 2014



#### Career Highlights

- t 30-year-old infielder/outfielder enters his eighth big league season and his sixth year with the Dodgers
- \* Has a career .263/.335/.444 slashline with 121 doubles, 22 triples, 59 home runs and 236 RBI in 595 games with the Mariners (2014-16) and Dodgers (2016-20)
- \* Has spent the majority of his big league career playing in the infield with 235 games at shortstop, 78 games at second base and 25 games at third base, but transitioned into an outfield role during the 2017 season; splitting time between center field (125 games) and left field (147 games)...2019 marked his first season seeing time in right field for three games during September...as an infielder he has posted a .959 career fielding percentage, compared to a .986 fielding percentage as an outfielder
- \* Named co-MVP of the 2017 NLCS with Justin Turner, after hitting .316 (6-for-19) with five runs, one double, one triple, two home runs and three RBI paired with a 1.248 OPS in five games
- \* Made his Major League debut on July 24, 2014 against the Orioles, making the start at shortstop and collecting his first big league hit on the same day, a single in the fifth inning off of Wei-Yin Chen
- \* Slugged a grand slam home run in the sixth inning off of Silvino Bracho on July 15, 2016 at Arizona for his first career big league homer...also recorded single-game career-highs in RBI (6) and extra-base hits (3), while tying a career-best in runs (3)
- \* Selected by the Seattle Mariners in the fifth round of the 2012 First-Year Player Draft out of University of Virginia

### **Year-By-Year**

#### <u> 2020</u>

- \* Was a reliable asset wherever needed, starting double-digit games at shortstop (15), left field (14) and second base (11)...started five times in center field
- \* Surpassed his previous career-high on base percentage by 12 points, finishing the season at .366...hit .270 on the season with eight homers and 32 RBI
- \* Had a great September, batting .296 (24-for-81) six doubles, one triple, six home runs and 23 RBI
- \* Led the Dodgers with two triples and ranked among NL batters in RBI (T-29th) and walks (T-25th, 26)
- \* Had success against right-handed pitchers, batting .296 (40-for-135) with eight doubles, two triples, six home runs and 23 RBI

Finished third on the Dodgers in multi-hit games with 14...also had three multi-hit games in the postseason...hit his fifth career postseason home run in Game 2 of the World Series...finished the postseason with a .207 batting average with four doubles, one homer and three RBI

#### 2019

\* Appeared in 124 games with 29 doubles, four triples, 12 homers and 52 RBI for a .262/.333/.462 slashline

Saw time at second base (20 games, 13 starts), third base (six games, four starts) and shortstop (39 games, 30 starts) for a total of 65 games on the dirt and 69 contests in the outfield...spent the balance between left field (56 games, 30 starts) and center (20 games, 11 games) with a debut in right field for a trio of starts in September... totaled a combined .957 fielding percentage (11 E/850.1 IP) with a .989 fielding percentage (1 E/409.2 IP) in the outfield...matched his 2017 career-best fielding percentage in the outfield are corded his lowest error mark of his career in the outfield with just one miscue in 94 total chances...in 60 total chances, tallied a perfect fielding mark in left field with 59 putouts and one assist across a career-high 56 games ...ranked fifth in the NL with eight

total zone runs as an outfielder...recorded his third consecutive season collecting 25 or more doubles...slashed .309/.377/.545 with 17 doubles, two triples, seven homers and 28 RBI over his last 55 games...recorded an RBI in six straight games from June 23 to 28 for the longest streak in his career...connected for a pair of homers on June 19 vs. San Francisco to set a single-game career high, which he matched on Sept. 2 vs. Colorado

#### 2018

- \* In his third season with the Dodgers, posted career highs in games played (155), runs (85, tied w/ 2017), doubles (35), triples (8) and walks (55)...posted a .254/.331/.444 slashline with 17 home runs, 63 RBI and nine stolen bases
- \* Led the team in runs scored, doubles and triples...ranked among the top 20 in the National League in runs (T-19th), doubles (T-11th), triples (T-4th), extra-base hits (60, T-14th), hit by pitches (9, T-17th), pitches per plate appearances (4.09, 15th), batting average on balls in play (.345, 10th) and WAR (5.0, 13th)
- \* Finished the season strong, slashing .345 (20-for-58)/.433/.586 with 16 runs, five doubles, three homers and nine RBI in his last 25 games since the beginning of September...finished September with the fifth best batting average in the National League, while ranking sixth in the league in OPS and ninth in OBP

Spent the majority of the season at shortstop (81 games, 73 starts), but also saw time at center field (50 games, 32 starts), left field (24 games, 18 starts), second base (12 games, five starts) and third base (eight games, three starts)\_posted a .981 fielding percentage as an outfielder (2 E/458.1 IP), while recording a .972 combined fielding percentage overall (12 E/1179.2 IP)...appeared in 74 games as the leadoff hitter, with his three leadoff homers tied for fifth most in the National League...went 5-for-16 (.313) as a pinch-hitter, including stroking second career pinch-hit homer (June 25 vs. CHC)...launched his first career walk-off home run and his second career walk-off hit with a solo shot in the 10th inning on September 18 vs. COL...appeared in 15 postseason games for the Dodgers, batting .282 (11-for-39) with a double, triple, home run and three RBI

#### 2017

- \* In his second season with the Dodgers, he had a breakout year posting a .288/.354/.496 slashline with 85 runs, 35 doubles, five triples, 21 home runs, 72 RBI, 17 stolen bases and 50 walks in 140 games, which were all career-bests
- \* Despite starting the first couple of weeks with Triple-A Oklahoma City, he led the Dodgers in multiple offensive categories, ranking first in doubles (34), triples (5), and stolen bases (17)...also ranked in the top 25 in the National League in batting average (21st), SLG (20th), OPS (.850, 22nd), doubles (T-12th), triples (T-15th), extra-base hits (T-19th), stolen bases (T-15th) and stolen base percentage (81.0%, 4th)
- \* According to Fangraphs.com, he finished 13th in the NL with a 4.7 WAR, which was the third best on the team behind Corey Seager (5.7, 7th NL) and Justin Turner (5.5, 9th NL)
- \* Reached base safely in all 15 postseason games for the Dodgers, hitting .254 (15-for-59) with 12 runs, four doubles, one triple, three homers and seven RBI along with a .889 OPS...named co-MVP of the 2017 NLCS with Justin Turner, after hitting .316 (6-for-19) with five runs, one double, one triple, two home runs and three RBI paired with a 1.248 OPS in five games

Hit .316 (48-for-152, 6th NL) with six homers and 27 RBI from the seventh inning and later...his .368 (28-for-76) average in close and late situations was the best mark in the NL and ranked third in the Majors...in 74 games as the Dodgers leadoff hitter, he posted a .302/.370/.530 slashline with 51 runs, 17 doubles, three triples, 15 homers and 42 RBI along with seven stolen bases...collected three leadoff home runs, which tied for fifth most in the NL...in 70 road games he hit .336 (4th ML) with 14 homers and 47 RBI, compared to a .237 mark with seven homers and 25 RBI at Dodger Stadium...appeared in the outfield a majority of the season, playing 49 games (47 starts) in center field and 48 games (46 starts) in left field, while also playing 22 games (19 starts) at second base, 14 games (10 starts) at third base and eight games (three starts) at third base...posted a .989 fielding percentage (2 E/800.2 IP) in the outfield and recorded seven outfield assists (T-12th NL)...his three grand slam homers tied for the second most in the Majors and tied for most in Dodger franchise history, joining Kal Daniels (1990), Mike Piazza (1998), Adrian Beltre (2004) and Matt Kemp (2009)...went 6-for-10 (.600, 5th ML) with the bases loaded...on July 22 against Atlanta, he went 2-for-2 with a homer and a triple after entering the game in the seventh inning as a defensive replacement and according to the Elias Sports Bureau, he became just the second Dodger player since 1900 to hit a triple and a home run in a game that he did not start in, joining Gordon Windhorn, who accomplished the feat against the Phillies on Sept. 12, 1961...led the game on Sept. 18 at Philadelphia with his first career inside-thepark home run, which was also the club's first inside-the-park home run since 2011 (Trent Oeltjen) and L.A.'s first leadoff inside-the-park homer since manager Dave Roberts did so against the Cubs in 2003....started the year with Triple-A OKC, where in 10 games he hit .233 (10-for-43) with two doubles, two triples, one homer, and five RBI... recalled on April 19 and spent the rest of the season with Los Angeles

#### 2016

- \* In 36 combined games with the Mariners and the Dodgers, he hit .213 (13-for-61) with two doubles, two triples, one homer and seven RBI
- \* Acquired by the Dodgers from Seattle on June 19 in exchange for RHP Zach Lee after playing in just two games with the Mariners, going 1-for-3 with two strikeouts

Made three stints with the Dodgers, batting .207 (12-for-58) and appeared in 10 games (two starts) at third base, seven games (five starts) at second base and five games (four starts) at shortstop...slugged a grand slam in the sixth inning off of Silvino Bracho on July 15 at Arizona for his first career big league homer...also recorded single-game career-highs in runs (3), RBI (6) and extra-base hits (3), while tying a career-best in hits (3)...split time between the Mariners' Triple-A Tacoma and the Dodgers' Triple-A Oklahoma City, posting a combined .322/.397/.474 slashline with 25 doubles, six triples, three homers, 37 RBI and 17 stolen bases in 78 games...hit a combined .395 (30-for-76) with runners in scoring position

#### 2015

\* Appeared in 37 games with Seattle between two separate stints (May 4-June 1 and July 2-30), hitting 170 (16-for-94) with three doubles, a triple and an RBI

Began the season on the DL with a fractured triquetrum bone in his right wrist...appeared in 28 games (25 starts) at shortstop, four games (two starts) at second base and one game at third base...spent majority of the season with Triple-A Tacoma, batting .300 with 56 runs, 20 doubles, six triples, four homers, 32 RBI and 16 stolen bases in 86 games...finished the season tying for seventh in on-base percentage (.391) and tied for 12th in triples in the PCL

#### 2014

- \* Finished the season in the Majors after making his big league debut on July 24, batting .287 with 16 runs, eight doubles, nine RBI and five stolen bases in 47 games with the Mariners
- \* Recorded a hit in his first 12 starts (.419, 18-for-43), which was the second-longest hit streak for a starter to begin a career in Mariners history

Had his contract selected on July 24 and made his Major League debut against the Orioles on the same day, making the start at shortstop...collected his first big league hit on that day, with a single in the fifth inning off of Wei-Yin Chen...appeared in 75 games with Triple-A Tacoma, posting a .328/.397/.497 slashline with 63 runs, 22 doubles, seven triples, five homers and 37 RBI...tied for sixth in triples in the PCL...selected to the Triple-A PCL midseason All-Star Game and was honored as Triple-A All-Star Game PCL Top Star, after going 3-for-3 with a pair of doubles...also selected as Baseball America's Triple-A All-Star

#### 2013

- · Hit .314 with 108 runs, 28 doubles, 11 triples, eight homers, 60 RBI and 38 stolen bases in 134 combined games with Single-A High Desert and Double-A Jackson
- · Led Seattle minor leaguers in hits (165) and was second in stolen bases (38)

Was one of three minor league players to hit over .300 with at least 100 runs, 45 extra-base hits, 30 stolen bases and over a .400 on-base percentage...selected as California League mid-season All-Star and was honored as Mariners Organizational All-Star by MiLB.com

#### 2012

In his first professional season, combined to post a .322/.417/.432 slashline with 31 runs, 12 doubles, a triple, two homers, 22 RBI and 17 stolen bases in 49 games with Single-A Clinton and Single-A Everett

#### **Personal**

Christopher Armand Taylor...was inducted into the University of Virginia Baseball Hall of Fame in January of 2020... graduated from Cox High School (VA) in 2009, when he was named the Virginia Class AAA State Player of the Year...played college ball at the University of Virginia (2010-2012)...selected by the Seattle Mariners in the fifth round of the 2012 First-Year Player Draft.

						Cai	reer	Bat	ting	Red	ord									
Year	Team	AVG		AB																
2012	Clinton	.304	12	46	5	14	0	0	0	4	2	0	3	2	4	4	1	.373	.304	0
	Everett	.328	37	137	26	45	12	1	2	18	0	2	5	21	18	13	5	.430	.474	10
2013	Jackson	.293	67	256	46	75	12	4	1	16	1	1	2	40	55	18	3	.391	.383	18
	High Desert	.335	67	269	62	90	16	7	7	44	0	4	2	44	62	20	2	.426	.524	15
	AZL Peoria	.294	18	68	8	20	4	1	1	5	2	0	0	6	15	5	2	.351	.426	3
2014	SEATTLE	.287	47	136	16	39	8	0	0	9	1	1	2	11	39	5	2	.347	.346	7
	Tacoma	.328	75	302	63	99	22	7	5	37	1	5	3	35	74	14	6	.397	.497	11
2015	SEATTLE	.170	37	94	9	16	3	1	0	1	2	0	0	6	31	3	2	.220	.223	4
	Tacoma	.300	86	343	56	103	20	6	4	32	0	1	2	50	61	16	8	.391	.429	14
2016	LOS ANGELES	.207	34	58	8	12	2	2	1	7	0	0	0	4	13	0	0	.258	.362	1
	SEATTLE	.333	2	3	0	1	0	0	0	0	0	0	0	4	13	0	0	.258	.362	2
	Oklahoma City	.368	15	57	7	21	6	2	0	8	0	0	1	6	16	5	0	.438	.544	0
	Tacoma	.312	63	247	41	77	19	4	3	29	1	1	2	29	49	12	5	.387	.457	13
2017	LOS ANGELES	.288	140	514	85	148	34	5	21	72	0	1	3	50	142	17	4	.354	.496	11
	Oklahoma City	.233	10	43	8	10	2	2	1	5	0	0	1	5	5	1	2	.327	.442	0
2018	LOS ANGELES	.254	155	536	85	136	35	8	17	63	0	4	9	55	178	9	6	.331	.444	12
2019	LOS ANGELES	.262	124	366	52	96	29	4	12	52	2	5	4	37	115	8	0	.333	.462	11
	Rancho Cucamonga	.429	4	14	4	6	0	0	1	5	0	0	0	1	2	0	0	.467	.643	0
2020	LOS ANGELES	.270	56	185	30	50	10	2	8	32	1	0	2	26	55	3	2	.366	.476	2
Major	League-7 years	.263	595	1892	285	498	121	22	59	236	6	11	20	189	575	45	16	.335	.444	50
Dodge	er Totals- 5 years	.266	509	1659	260	442	110	21	59	226	3	10	18	172	503	37	12	.340	.465	36
Minor	League-7 years	.315	436	1714	318	540	109	33	24	198	5	14	21	233	346	103	32	.401	.459	81

				Car	eer	Pos	tsea	asor	n Bai	tting	g Re	cor	d						
Year	Team	AVG																	
2017	NLDS: LAD vs ARI	.231	3	13	3	3	1	0	0	1	0	0	0	2	3	0	0	.333	308
	NLCS: LAD vs ChC	.316	5	19	5	6	1	1	2	3	0	0	0	5	2	0	0	.458	.789
	WS: LAD vs. HOU	.222	7	27	4	6	2	0	1	3	0	0	1	4	5	0	1	.344	.407
2018	NLDS: LAD vs ATL	.333	3	3	2	1	0	0	1	2	0	0	0	1	0	0	0	.500	1.333
	NLCS: LAD vs MIL	.364	7	22	4	8	1	1	0	1	0	0	0	4	7	1	0	.462	.500
	WS: LAD vs. BOS	.143	5	14	0	2	0	0	0	0	0	0	0	4	6	0	0	.333	.143
2019	NLDS: LAD vs. WAS	.125	5	8	1	1	0	0	0	0	0	0	0	3	4	0	0	.364	.125
2020	NLWC: LAD vs. MIL	.500	2	6	2	3	1	0	0	0	0	0	0	0	1	0	0	.500	.667
	NLDS: LAD vs. SD	.000	3	11	1	0	0	0	0	0	0	0	0	2	4	0	0	.154	.000
	NLCS: LAD vs. ATL	.222	5	18	3	4	2	0	0	0	0	0	0	2	8	0	0	.300	.333
	WS: LAD vs. TB	.217	6	23	2	5	1	0	1	3	0	0	0	1	11	0	0	.250	.391
Postse	eason Totals	.238	51	164	27	39	9	2	5	13	0	0	1	28	51	1	1	.352	.409
LDS To	otals	.143	14	35	7	5	1	0	1	3	0	0	0	8	11	0	0	.302	.257
LCS To	otals	.305	17	59	12	18	4	2	2	4	0	0	0	11	17	1	0	.414	.542
WS To	itals	.203	18	64	6	13	3	0	2	6	0	0	1	9	22	0	1	.311	.344

#### Career Single-Game Bests

Most Hits: 4 (4x), last: June 27, 2019 at COL Most RBI: 6, July 15, 2016 at ARI Most Home Runs: 2 (2x), last: Sept 2, 2019 vs. COL Most Runs Scored: 4, April 28, 2018 at SF Most Stolen Bases: 2 (6x), last: June 25, 2019 at ARI Most Walks: 4, May 2, 2017 vs. SF Longest Hitting Streak: 7 games (6x), last: June 22-28, 2019 Grand Slams: 3, last: July 1, 2017 at SD (Stammen)

		(	Career Field	ling Record			
Position	PCT		PO				
Second Base	.963	78	86	122	8	216	34
Third Base	.933	25	8	20	2	30	0
Shortstop	.959	235	247	547	34	828	86
Left Field	.987	147	212	9	3	224	2
Center Field	.990	125	197	3	2	202	0
Right Field	.667	3	2	0	1	3	0

#### **Career Transactions**

- · June 5, 2012: Drafted by the Seattle Mariners in the 5th round of the 2012 amateur draft. Player signed June 12, 2012.
- · June 19, 2016: Traded by the Seattle Mariners to the Los Angeles Dodgers for Zach Lee.

#### Injured List

- · April 4-18, 2015 (fractured right wrist)
- · July 15 August 20, 2019 (left forearm fracture)



#### Blake

## **TREINEN**

**RHP | 49** 

#### @blaketreinen49

Bats: Right Throws: Right
Height: 6-5 Weight: 225
Opening Day Age: 32

Born: June 30, 1988 in Wichita, KS

Resides: Bellevue, WA

Acquired: Signed as a free agent on December 14, 2020

ML Service: 6.065 MLB Debut: April 12, 2014



#### Career Highlights

The Kansas native returns to the Dodgers with a two-year contract (with an option for 2023) after helping lead Los Angeles to a World Championship with clutch contributions in 2020

- \* Tied for the Dodger team lead with 27 appearances in 2020, going 3-3 with one save and a 3.86 ERA in the regular season before making a team-high 11 Postseason appearances, eight of which were scoreless, to lead LA to a title
- \* Has compiled a 29-25 record with a 3.02 ERA in 372 career games (seven starts) across seven seasons with Washington (2014-17), Oakland (2017-19) and Los Angeles (2020)
- \* Has tossed scoreless relief in nine of 15 Postseason appearances, going 2-2 with one save and 6.19 ERA (11 ER/16.0 IP)
- \* Recorded a career-best 24.0 scoreless inning streak from August 25, 2018 to April 2, 2019
- \* Made his Major League debut on April 12, 2014 against Atlanta, as a member of the Washington Nationals, tossing 2.0 scoreless relief innings while allowing two hits and striking out a batter
- \* Earned his first career win on June 28, 2014 at Chicago, after allowing two earned runs on four hits in 5.0 innings
- \* Picked up his first career save on July 27, 2016, recording the final two outs of the game against Cleveland on only four pitches
- Selected by the A's in the seventh round of the 2011 First-Year Player Draft out of South Dakota State 🔭 \*

#### Year-By-Year

#### 2020

- \* Tied for the team lead with 27 relief appearances in his first year with Los Angeles, going 3-3 with one save and a 3.86 ERA...ranked fifth among MLB relievers with a 65.3 ground ball percentage
- \* In his primary role as a setup man, posted a 1.02 ERA (2 ER/17.2 IP) in 23 appearances in the 7th and 8th innings
- \* Was dominant to open the season, allowing just two earned runs in 17.1 innings (1.04 ERA) in his first 17 appearances through Sept. 3...limited opponents to a .169 batting average (10-for-59) with a 0.98 WHIP in that span
- \* Of his 14 inherited runners, only four scored (28.6%), tying for the 16th best percentage in the NL...limited opposing hitters to a .200 batting average (7-for-35) with runners in scoring position
- \* Made a team high 11 appearances during the Postseason, helping to lead the Dodgers to a title...limited hitters to a .214 batting average (9-for-42) with a 0.88 WHIP, stranding all four inherited runners...went 1-1 and picked up the same in World Series Game 5, while allowed six runs in 11.1 innings (4.76 ERA)

#### <u> 2019</u>

- \* Went 6-5 with a 4.91 ERA (32 ER/58.2 IP) in 57 games, striking out 59 batters against 37 walks while posting a 1.62 WHIP
- \* Finished the season tied for 12th among American League pitchers in saves, converting 16 of 21 save opportunities

\* His six wins tied for fifth most among American League relievers

Held opponents to a .257 average, including a .259 mark against right-handed batters and a .254 batting average against lefties...had 12 relief appearances of more than 1.0 inning, including four outings of 2.0 innings... went 0-2 with three saves and a 3.20 ERA (7 ER/19.2 IP) in appearances of 1.1 or more innings...was placed on the 10-Day IL with a strained right shoulder from June 23 to July 3

#### 2018

- \* Went 9-2 with a career-high 38 saves, a career-low 0.78 ERA (7 ER/80.1 IP) and a career-high 100 strikeouts
- \* Led American League relievers in ERA and win percentage (.818) and ranked among leaders in saves (3rd), wins (2nd), innings pitched (5th, 80.1), strikeouts (5th) and WHIP (2nd, 0.83)
- \* Became the first pitcher in Major League history to save 30 games, compile an ERA under 1.00 and strikeout 100 batters...the ERA was the lowest in Major League history among pitchers with 80 or more innings since the earned run became an official stat (1912 in NL, 1913 in AL)

Was named Major League Relief Pitcher of the Year by Baseball Digest and was named as the reliever on the Baseball America All-Star Team...was named to his first All-Star Game after going 5-2 with 24 saves and a 0.94 ERA (5 ER/48.0 IP) in 40 first-half games...limited right-handed batters to a .124 batting average, the best mark among Major League relievers (min. 50.0 IP)... his .192 opponent's batting average against lefties ranked 19th among American League relievers.... his overall .158 opponent's batting average was fourth-best among American League relievers

#### 2017

- \* Combined to go 3-6 with 16 saves and a 3.94 ERA (33 ER/75.2 IP) in 72 games with Washington and Oakland
- \* Was acquired by Oakland from Washington in the Sean Doolittle/Ryan Madson trade on July 16 ...went 3-4 with a 2.13 ERA in 35 appearances with Oakland and his ERA was third lowest in the American League among pitchers with more than 35 innings from July 17 through the end of the season
- \* Converted 16-of-21 (76.2%) save opportunities and tied for third among Major League relievers in grounded into double plays (12)... 11 of his 12 GIDP were against righties

Yielded a .274 opponents batting average, including .252 against right-handed hitters and .302 against left-handers...tossed a season-high 2.0 innings May 2 against Arizona, his first of seven games of two or more innings...had surgery to remove a cyst on his right middle finger Oct. 6...the surgery was performed by Dr. McPherson Beall in Portland, Oregon

#### 2016

- \* Pitched in a career-high 73 games, posting a 4-1 record with a save and a 2.28 ERA (17 ER/67.0 IP) while allowing a career-low 51 hits and striking out 64 batters
- \* Ranked among National League relievers in ERA (8th), holds (12th, 22) and games played (T-12th)
- \* Led NL relievers and ranked third in the majors in ground ball percentage (66.5%)...induced 17 double plays, which was the most in the majors among relievers

Recorded a 0.68 ERA with 14 strikeouts, four walks, 10 hits and seven holds in his final 15 games of the regular season...tossed 16.1 consecutive scoreless innings from May 15 to June 24...recorded his first career save, June 27 at Cleveland (0.2 IP)...made his first appearance in the postseason...earned the win in Game 2 of the NLDS against Los Angeles (1.1 IP, 2 SO)

#### 2015

- \* Made his first Opening Day roster in his first full season as a reliever, going 2-5 with a 3.86 ERA (29 ER/67.2 IP) while posting a 1.39 WHIP and striking out 65 batters
- \* Induced ground balls at a rate of 63.8 percent (5th in NL) and ranked 11th in the majors in fastball velocity (96.4 mph)

Held right-handed batters to a .187/.276/.216 line while surrendering just two extra base hits (double, home run) in 134 at bats...was optioned to Triple-A Syracuse July 20 and recalled Aug. 6...struck out 14 in 12.0 scoreless innings of relief spanning five games...upon his return to Washington, tossed scoreless relief in next 12 games (13.0 IP)... struck out 12, walked two and posted a 0.69 WHIP over that stretch

#### 2014

- \* Enjoyed six separate stints with the Nationals in 2014 despite never having pitched above Double-A entering the 2014 season
- \* Was 1-3 with a 3.00 ERA in seven starts for Washington

Made his Major League debut April 12 at Atlanta with 2.0 scoreless innings...tossed 5.0 innings of two-run ball to earn his first career win on June 28 at Chicago-NL (G2)...went 8-2 with a 3.35 ERA in 16 International League starts for Triple-A Syracuse...fanned 7.1 batters per nine innings and walked just 2.2 batters per nine innings at Triple-A

#### 2013

Combined on a 3.47 ERA in 23 games (22 starts) for Double-A Harrisburg and short-season Single-A Auburn in his third professional season...struck out 93 batters in 124.2 innings...was traded to Washington in a three-team, five-player deal prior to the 2013 season

#### 2012

Began his conversion to a starting role, going 6-6 with a 4.70 ERA in 15 starts for Stockton of the Single-A

California League...struck out a career-best 10 on June 12 vs. Bakersfield...posted a 2.08 ERA in nine relief appearances, fanning 14 in 13.0 innings out of the bullpen...registered a 4.0 strikeout-to-walk ratio (92 SO, 23 BB) 2011

Posted a win, two saves, a 3.67 ERA and allowed only one homer in his 30.0-inning pro debut with Burlington of the Single-A Midwest League and the Athletics' Arizona Rookie League club

#### **Personal**

Blake M. Treinen...he and his wife, Kati, have two children...pitched collegiately as a walk-on and graduated from South Dakota State University...went 10-4 with a 4.46 ERA in 25 career starts spanning two seasons (2010-11) for the Jackrabbits...struck out 9.4 batters per 9.0 innings at SDSU...before his arrival in Brookings, SD, studied at the University of Arkansas and Baker (KS) University...was member of Baker's JV squad...attempted to try out at Arkansas, but school did not have a program for walk-ons...was forced to sit out 2009 campaign while transferring from Arkansas to South Dakota State...graduated from Osage City (KS) High School ...during 2016 Spring Training, garnered attention as the subject of a clue on "Jeopardy," The Nationals' Blake Treinen hit 100 miles per hour with this type of pitch that gets its name from its downward motion (answer: "What is a sinker?")



Career Pitching Record																			
Year	Team	W-L	ERA	G	GS	CG	SHO	SV	IP	Н	R	ER	HR	НВ					
2011	Burlington	1-1	3.67	18	0	0	0	2	27.0	20	13	11	1	1	7	29	2	0	.202
	AZL Athletics	0-0	0.00	3	0	0	0	0	3.0	3	0	0	0	0	1	7	0	0	.250
2012	Stockton	7-7	4.37	24	15	1	0	0	103.0	116	60	50	11	4	23	92	5	0	.278
2013	Harrisburg	6-7	3.64	21	20	0	0	0	118.2	125	54	48	9	4	33	86	8	1	.269
	Auburn	0-0	0.00	2	2	0	0	0	6.0	1	0	0	0	0	0	7	0	0	.056
2014	WASHINGTON	2-3	2.49	15	7	0	0	0	50.2	57	17	14	1	2	13	30	1	0	.286
	Syracuse	8-2	3.35	16	16	0	0	0	80.2	78	34	30	4	4	20	64	2	0	.253
2015	WASHINGTON	2-5	3.86	60	0	0	0	0	67.2	62	32	29	4	2	32	65	4	0	.254
	Syracuse	0-0	0.00	5	0	0	0	0	12.0	6	0	0	0	0	1	14	3	0	.143
2016	WASHINGTON	4-1	2.28	73	0	0	0	1	67.0	51	19	17	5	0	31	63	1	0	224
2017	OAKLAND	3-4	2.13	35	0	0	0	13	38.0	32	11	9	3	2	12	42	3	0	.225
	WASHINGTON	0-2	5.73	37	0	0	0	3	37.2	48	24	24	3	3	13	32	1	0	.320
2018	OAKLAND	9-2	0.78	68	0	0	0	38	80.1	46	12	7	2	1	37	59	1	0	.158
2019	OAKLAND	6-5	4.91	57	0	0	0	16	58.2	58	33	32	9	1	37	59	1	0	.257
	Las Vegas	1-0	27.0	1	0	0	0	0	1.0	4	3	3	2	0	0	0	0	0	.667
2020	LOS ANGELES	3-3	3.86	27	0	0	0	1	25.2	23	15	11	1	2	8	22	2	0	.240
Major League-7 years		29-25	3.02	372	7	0	0	72	425.2	377	163	143	28	13	167	413	2	0	.239
Dodger Totals - 1 year		3-3	3.86	27	0	0	0	1	25.2	23	15	11	1	2	8	22	2	0	.240
Minor	League-6 years	26-22	2.97	345	7	0	0	71	400.0	354	148	132	27	11	159	391	17	62	.239

Career Postseason Pitching Record																		
Year	Team	W-L	ERA	G	GS	CG	SHO	SV	IP									
2016	NLDS: WAS vs. LAD	1-1	6.75	3	0	0	0	0	2.2	3	2	2	0	1	0	5	0	0
2018	ALWC: OAK vs. NYY	0-0	13.50	1	0	0	0	0	2.0	2	3	3	1	0	2	0	0	0
2020	NLWC: LAD vs. MIL	0-0	0.00	1	0	0	0	0	1.0	1	0	0	0	0	0	1	0	0
	NLDS: LAD vs. SD	0-0	0.00	3	0	0	0	0	2.1	1	0	0	0	1	0	2	0	0
	NLCS: LAD vs. ATL	1-1	6.75	4	0	0	0	0	5.1	5	4	4	1	0	0	2	1	0
	WS: LAD vs. TB	0-0	6.75	3	0	0	0	1	2.2	2	2	2	0	0	1	5	0	0
Posts	eason Totals	2-2	6.19	15	0	0	0	1	16.0	14	11	11	2	2	3	15	1	0
LWC T	otals	0-0	9.00	2	0	0	0	0	3.0	3	3	3	1	0	2	1	0	0
LDS Totals		1-1	3.60	6	0	0	0	0	5.0	4	2	2	0	2	0	7	0	0
LCS Totals		1-1	6.75	4	0	0	0	0	5.1	5	4	4	1	0	0	2	0	0
WS Totals		0-0	6.75	3	0	0	0	1	2.2	2	2	2	0	0	1	5	0	0

#### Career Single-Game Best

Low-Hit Complete Game: None Most Innings Pitched - Starter: Most Innings Pitched - Reliever: 5.0 IP, May 14, 2015 at SD

Most Earned Runs Allowed:

6.0 IP, June 7, 2014 at SD 5, August 24, 2016 vs. BAL Most Strikeouts: Most Walks: Longest Winning Streak: Longest Losing Streak:

6, May 14, 2015 at SD 5, May 22, 2014 at PIT

4 games, July 20 - August 1, 2019 4 games, August 16 - September 5, 2017

Career Fielding Record											
Position	PCT		P0								
Pitcher	.926	372	26	62	7	95	3				

#### **Career Transactions**

#### · June 7, 2011: Drafted by the Oakland Athletics in the 7th round of the 2011 amateur draft. Player signed June 14, 2011.

- · January 16, 2013: Traded as part of a 3-team trade by the Oakland Athletics with a player to be named later and A.J. Cole to the Washington Nationals. The Seattle Mariners sent John Jaso to the Oakland Athletics. The Washington Nationals sent Mike Morse to the Seattle Mariners. The Oakland Athletics sent Ian Krol (March 20, 2013) to the Washington Nationals to complete the trade.
- · July 16, 2017: Traded by the Washington Nationals with Jesus Luzardo and Sheldon Neuse to the Oakland Athletics for Sean Doolittle and Ryan Madson.
- · December 14, 2019: Signed a one-year contract with Los Angeles
- · January 5, 2021: Signed a two-year contract with Los Angeles

#### **Injured List**

· June 23 - July 3, 2019 (shoulder strain)



## Justin TURNER

IF | 10

#### @redturn2

Bats: Right Throws: Right
Height: 5-11 Weight: 202
Opening Day Age: 36

Born: November 23, 1984 in Long Beach, CA

Resides: Studio City, CA

Acquired: Signed a two-year contract on February 18, 2021

ML Service: 10.045

MLB Debut: September 8, 2009



#### **Career Summary**

- \* Signed a two-year contract in February that will keep him in a Dodger uniform through the 2022 campaign
- \* Enters his 13th big league season and has posted a .292/.369/.469 slash line with 124 home runs and 495 RBI in 1,114 career games with Baltimore (2009-10), New York-NL (2010-13) and Los Angeles (2014-20)
- \* Has a .312 career batting average with runners in scoring position, which is tied for 10th among active players (min. 600 PA)...also has a .309 average with runners on base
- \* Has spent the majority of his career at third base (754 G, 681 GS, .966 fielding pct.), but has also appeared at first base (39 G, 25 GS, .987 fielding percentage), second base (133 G, 103 GS, .977 fielding pct.), shortstop (46 G, 30 GS, .958 fielding pct.) and left field (1 G)...among active third basemen (min. 650 G), is tied for fourth in fielding percentage
- \* Since joining the Dodgers in 2014, Turner ranks among National League leaders in batting average (.302, 5th), onbase percentage (.382, 7th) and slugging percentage (.503, 19th)...among all-time Los Angeles hitters (min. 2000 PA), ranks sixth in average, fifth in OBP and eighth in SLG entering 2021
- \* Recorded his 1,000th-career hit on Aug. 11, 2020 with a double off the Padres' Garrett Richards
- \* Clubbed his 100th career home run on June 14, 2019 to join Ron Cey (228) and Adrian Beltre (147) as the only Dodger third basemen in the 100-homer club
- \* In 72 career postseason games, has posted a .295/.392/.507 slash line with 19 doubles, 12 home runs and 41 RBI... he is the Dodgers' all-time Postseason leader in games, at-bats (268), runs (40), hits (79), doubles, homers and RBI...drove in 14 runs during the 2017 Postseason, which is the most-ever runs driven in by a Dodger in a single Postseason...holds a Dodger franchise record by reaching base safely in 15 consecutive postseason games from Oct. 9, 2015-Oct. 20, 2016...his .411 career OBP ranks 22nd all-time in Major League Postseason history
- \* Recognized as the Dodgers' 2017, 2019 and 2020 Roy Campanella Award winner, which is given to the Dodger player who best exemplifies the spirit and leadership of the late Hall of Fame catcher, and is voted on by Dodger players and coaches...he is the only three-time winner
- \* Selected as the Dodgers' nominee for the Roberto Clemente Award in 2017, 2018 and 2020
- \* Made his Major League debut as a pinch-hitter on Sept. 8, 2009 with Baltimore at Boston and struck out against Clay Buchholz in his first at-bat…recorded his first big league hit at New York-AL with a single off Michael Dunn on September 11, 2009 (occurred at 1:17 a.m. on September 12, following a 2:34 delay)
- \* Hit his first big league home run on May 15, 2011 as a Met at Houston off Aneury Rodriguez
- Selected by the Cincinnati Reds in the seventh round of the 2006 First-Year Player Draft

#### Year-By-Year

#### 2020

- \* Slashed .307/.400/.460 with nine doubles, four homers and 23 RBI in 42 games during the abbreviated 60-game season last year
- \* Batted .350 (14-for-40) with runners in scoring position and .369 (24-for-65) with runners on base
- \* Hit third (31 games) or fourth (11 games) all season
- \* Hit .340 (35-for-103) vs. right handers and .373 (25-for-67) at Dodger Stadium
- \* Recorded his 1,000th-career hit on Aug. 11, 2020 with a double off the Padres' Garrett Richards
- \* Had a season-high 13-game hitting streak from Aug. 5-19
- \* Missed 13 games after being placed on the 10-Day IL on August 29 with a left hamstring strain
- \* Earned a walk in the final game of the season, extending his on-base streak to 32 games, the longest active on-base streak in the Major Leagues
- \* Homered twice against the Angels on September 25, his 10th career multi-homer game
- \* Appeared in all 18 Postseason games, posting a .250 average (17-for-68) with six doubles, 13 runs scored, three homers and six RBI...did not make an error in 39 total chances at third base during the Postseason run
- \* Hit three Postseason home runs (NLCS Game 6/World Series Games 3 and 4), giving him the most in Dodger history with 12 in his career...hit .320 (8-for-25) with two homers and four doubles in the 2020 World Series
- \* Since 2015, his 12 Postseason round-trippers are the most in the NL
- \* Became the first three-time winner of the Dodgers' Roy Campanella Award, taking home the honor for the third time in the last four seasons

#### 2019

- \* Slashed .290/.372/.509 with 24 doubles, 27 homers and 67 RBI across 135 games, his most since 2016
- \* Finished the season with 40 multi-hit games, trailing Cody Bellinger's team-leading 45 multi-hit efforts
- \* Matched a career high with 27 home runs on the season, reaching the mark in 16 fewer games than his 2016 campaign (151)

Set a new career high with 80 runs scored and notched his highest fielding percentage with a .973 clip at the hot corner...launched 10 homers and drove in 19 to tally a .330/.389/.680/1.069 line in August for his most homers in a calendar month...ranked fourth among Major League third baseman with a .973 clip dielding percentage (8E/1023.2) at the hot corner...appeared in all five Postseason games, posting a .286 average (6-for-21) with a pair of doubles and homers, five RBI and three runs scored...hit safely in four of five Postseason games to cap his Postseason hit streak at 13 straight consecutive NLDS contests...after launching his eighth and ninth Postseason home runs in Games 3 and 4 of the NLDS, he trails just Duke Snider (11) and Steve Garvey (10) in Dodger franchise Postseason homers...since 2015, his nine Postseason round-trippers are the most in the NL...recipient of the Dodgers' 2019 Roy Campanella Award for the second time in his career...he joins Chase Utley and Clayton Kershaw as the third Dodger to receive the accolade twice

#### 2018

- \* Posted a .312/.406/.518 slash line with 62 runs, 31 doubles, one triple, 14 home runs and 53 RBI despite being limited by injuries to 103 games...the Dodgers went 63-40 when Turner appeared in a game
- \* Drew 47 walks and was hit by a team-leading 12 pitches, while striking out 54 times
- \* Among hitters with 400 or more PA, ranked fifth in batting average, fourth in OBP and ninth in OPS (.924)

Dominated left-handed pitchers, hitting .336 (40-for-119) with 15 doubles, one triple, four homers and 17 RBI along with a 1.028 OPS...posted the fifth best batting average against southpaws in the National League, while his OPS ranked fourth on the Senior Circuit...posted .962 fielding percentage (10 E/777.0 INN) at third base, which was the 10th best fielding percentage among big league third basemen (min. 750.0 INN)...in 55 games following the All-Star break, he ranked among big league leaders in batting average (.356, 2nd), OBP (.447, 3rd), SLG (.619, 5th), OPS (1.066, 4th), doubles (24, 2nd), extra-base hits (34, 8th) and hit by pitches (8, T-4th)...finished with the sixth best OPS in franchise history post All-Star break, trailing just Manny Ramirez (1.232, 2008), Mike Piazza (1.147, 1997), Duke Snider (1.132, 1953), Adrian Beltre (1.106, 2004) and Shawn Green (1.071, 2001)...voted the National League Player of the Month for August after batting .402 (39-for-97) with 22 runs, 11 doubles, one triple, six home runs, 20 RBI and a stolen base across 25 August games to claim his first career NL Player of the Month Award, and second monthly award overall after earning NL Rookie of the Month honors in May 2011...became just the seventh player in franchise history to bat .400-or-better with at least 18 extra-base hits in a single calendar month, joining Hall of Famers Jackie Robinson (May 1949) and Zack Wheat (August 1925), as well as Del Bissonette (May 1930), Babe Herman (July 1930, July 1929) and John Frederick (May 1929)...batted .464 (26-for-56) during a 14-game hitting streak from Aug. 4-20...tied for the secondlongest streak of his career...collected his fourth career walk-off hit with a game-winning RBI double

on August 25 against the Padres...appeared in all 16 of the Dodgers' Postseason games, going 20-for-67 (.299) with a .373 OBP, three doubles, a homer and four RBI...hit .333 (8-for-24) in the World Series vs. Boston...named the clubs' 2018 nominee for the prestigious Roberto Clemente Award, the most prominent individual player award bestowed by MLB...was selected as the Dodgers' nominee for a second consecutive season...opened the season on the DL after he was hit by a pitch during a Spring Training game vs. Oakland on March 19, sustaining a small non-displaced fracture of his left wrist... returning to the Dodger lineup on May 15...also placed on DL from July 23-Aug. 2 with a right groin strain

#### 2017

- \* First time All-Star posted a .322/.415/.530 slashline with 72 runs, 32 doubles, 21 home runs and 71 RBI in 130 games...finished third in the National League in batting average (5th, ML), while also ranking second in OBP (4th, ML) and eighth in OPS (.945)
- \* His .380 batting average (54-for-142) against left-handed pitchers ranked fourth in the big leagues, while he led the Majors in OBP (.477) and ranked third in OPS (1.181)
- \* Went 30-for-100 (.300) with RISP and batted .319 (65-for-204) with runners on base, which ranked 18th in the National League

Recorded a team-high tying 42 multi-hit games, which also tied for 16th in the NL...also ranked ninth in the senior circuit with a 5.5 WAR, according to Fangraphs.com...finished eighth in the National League MVP voting...selected to his first All-Star game, earning the spot via MLB's Final Vote, tallying an all-time record of 20.8 million votes during the four-day balloting...prior to the All-Star break, he led the Majors (min. 200 AB) with a .377 batting average and a .473 OBP in 65 games, while recording 17 doubles, 10 homers, 37 RBI, 28 multi-hit games (T-7th, NL) and a 1.056 OPS (3rd, ML)...his OBP ranked 13th best at the All-Star break since 1969 in the NL...recognized as the Dodgers' Roy Campanella Award winner, which is given to the Dodger player who best exemplifies the spirit and leadership of the late Hall of Fame catcher, and is voted on by Dodger players and coaches...also was the club's nominee for the Roberto Clemente Award...capped off a career-high 16-game hitting streak from April 13-30, hitting .433 (26-for-60) with six doubles, one home run and nine RBI along with a 1.083 OPS...appeared in all 15 postseason games for the Dodgers and posted a .286 (16-for-56)/.420/.536 slashline with eight runs, two doubles, four homers and 14 RBI...drove in the most runs in a single postseason in Dodger history, while his four longballs tied for second most by a Dodger in a single postseason...named NLCS co-MVP with teammate Chris Taylor...placed on the 10-day disabled list from May 19-June 9 with a right hamstring strain

#### 2016

- \* Batted .275 and posted career-highs in hits (153), walks (48), doubles (34), triples (3), homers (27), RBI (90) and games played (151).
- \* Ranked 12th in the NL with a .305 batting average vs. right-handed pitchers (117-for-384), with 22 of his 27 homers coming off righties

Hit. 325 with runners in scoring position – the 13th-best mark in the NL – and hit. 300 with runners on base (76-for-253...got off to a slow start, but posted a .307/.356/.577 slashline over his final 91 games after June 13, going 108-for-352 with 25 doubles, 22 homers and 69 RBI...in that span, ranked among the NL leaders in average (15th), doubles (10th), homers (17-6th), slugging percentage (5th) and RBI (T-3rd)...hit only .221 (45-for-204) during his first 60 games through June 12...was a Gold Glove finalist and ranked fourth among NL third basemen with a .972 fielding percentage...appeared in 144 games (138 starts) at third base and one game at first base...reached base safely in 10 of 11 postseason games, posting .286/.457/.514 slashline...went 10-for-35 with six runs, a triple, two homers and eight RBI...slugged his first career postseason home run with a two-run shot in the third inning in Game 1 of the NLDS... selected as a finalist for the Players Choice Award for Marvin Miller Man of the Year honors

#### 2015

- \* Batted .294 with 26 doubles, a triple, 16 homers and 60 RBI, tying a career high with 113 hits (also: 2011) and setting career-best marks in home runs and RBI...ranked 12th in the NL (min. 350 AB) with a .370 on-base percentage and placed 13th with a .491 slugging percentage
- \* Hit .356 with runners on base (58-for-163) and batted .322 (29-for-90) with RISP
- \* Posted a .963 fielding percentage, appearing at all four infield positions 10 games (six starts) at first base, five games (three starts) at second base, 100 games (88 starts) at third base and one start at shortstop

Hit safely in all five postseason games (four multi-hit games), going 10-for-19 (.526) with two runs scored, six doubles and four RBI in the NLDS vs. New York...his six doubles tied for the most ever by any player in a single postseason series along with the Yankees' Hideki Matsui (2004 ALCS) and the Tigers' Pete Fox (1934 World Series)...his 10 hits were the most by a Dodger in a postseason series since Steve Garvey's 10 in the 1981 World Series and tied for the second most in a postseason series in franchise history...placed on the DL from July 31-Aug. 13 with a right thigh skin infection...on Oct. 22, had arthroscopic surgery on his left knee to clean up loose bodies, performed by Dr. Neal ElAttrache

#### 2014

- \* Set career marks in batting average (.340), on-base percentage (.404) and slugging percentage (.493, T-1st with 2016) in 109 games with the Dodgers...led National Leaguers (min. 250 AB) in batting average and ranked third in on-base percentage
- \* Was 26-for-62 (.419) with runners in scoring position, the best mark among Major Leaguers (min. 50 AB w/ RISP) As a pinch hitter, hit .400 (12-for-30) with three doubles and 10 RBI...was the second-best average for a pinch hitter

in franchise history, behind Jeff Treadway's .481 mark in 1994 (min. 25 PA)...made the club's roster as a non-roster invitee and was the Dodgers' Opening Day second baseman against the Dobacks on March 22 in the Opening Series in Australia...placed on the DL from June 29-July 18 with a left hamstring strain...appeared in two games in the NLDS against St. Louis

#### 2013

Hit .280 (56-for-200) in 86 games for New York-NL...had multi-hit performances in 16 of his 38 starts...made his first career appearance in the outfield on May 8 vs. Chicago-AL...played left field after entering the game as a pinch hitter in the eighth inning...made one trip to the 15-day disabled list, June 17-July 22, with a left intercostal strain

#### 2012

Spent his first full season in the Majors and batted .269 with two homers and 19 RBI in 94 games for the Mets...batted .293 with runners in scoring position (12-for-41)...made one trip to the 15-day disabled list, May 29-June 16, with a sprained right ankle

#### 2011

Recalled from Triple-A Buffalo of the International League on April 19 and remained with the Mets for the remainder of the season...finished fourth among National League rookies in RBI, hits and runs scored, second in doubles, third in walks and fourth in extra-base hits (34)...reached safely (via hit, walk or hit-by-pitch) at least once in 28 straight games from June 1-July 6, the longest single season streak by a rookie in Mets team history...became the first Mets player to win NL Rookie of the Month, capturing the award for May... set a Mets rookie record with at least one RBI in seven consecutive games from May 14-21 (12 RBI)...hit his first Major League home run on May 15 at Houston off Aneury Rodriguez...had a career-high 11-game hitting streak from Aug. 26-Sept. 11

#### 2010

Started the year with the Orioles...was claimed by the Mets on May 25...combined to appear in nine big league games (1-for-17)...finished fifth in the International League with a .316 (125-for-396) combined batting average in 101 games with Norfolk and Buffalo...went 6-for-6 and hit for the cycle vs. Rochester in the last game of the season on September 6...scored four runs...became the first Bisons' player to collect six hits in a game in the modern era

#### 2009

Saw his first big league action in his first season in the Baltimore organization, but spent the majority of the season at Triple-A Norfolk...made his Major League debut on Sept. 8 as a pinch hitter at Boston and struck out against Clay Buchholz in his first at-bat...recorded his first big league hit at New York-AL on September 11, (occurred at 1:17 a.m., on September 12) a single off Michael Dunn following a 2:34 delay...led the Triple-A Norfolk in games played (108) and hits (116), and finished second in doubles (28) and runs scored (54)...his .300 batting average was good for 10th in the International League

#### 2008

Split the season between Advanced-A Sarasota of the Florida State League and Double-A Chattanooga of the Southern League, batting a combined .298 with eight homers and 53 RBI...traded by the Reds with Brandon Waring and Ryan Freel to the Orioles for Ramon Hernandez and cash on Dec. 9

#### 2007

Batted a combined .307 with 10 home runs, 59 RBI and 12 stolen bases in 123 games with Single-A Dayton of the Midwest League and Single-A Sarasota of the Florida State League...selected as Midwest League mid- and post-season All-Star, finishing second in the league in hits and third in batting average


#### 2006

Finished fourth in the Pioneer League with a .338 batting average, while posting a .411 on-base percentage, six homers and 41 RBI in 60 games in his first professional season...was named to the Pioneer League postseason All-Star team

# Personal

Justin Matthew Turner...married to Kourtney...in recognition of his impact on the local community, the Los Angeles City Council proclaimed Tuesday, January 22, 2019 as Justin Turner Day in Los Angeles...along with Kourtney, in 2016, he founded the Justin Turner Foundation, whose mission is to support homeless veterans and children (and their families) battling life-altering illnesses...has held an annual charity tournament since 2016...has been an active participant in the team's community efforts during his time in Los Angeles...is a frequent visitor to the Los Angeles Dream Center and has made numerous trips to children's hospitals to visit with patients...played at Cal State-Fullerton...was a member of the 2004 College World Series champions...named to the College World Series All-Tournament team as a shortstop as a freshman, and a second baseman in his senior year...graduated from Mayfair High School (CA) in 2002, where he played baseball...was named League MVP his senior year...selected by the Cincinnati Reds in the seventh round of the 2006 First-Year Player Draft.

						Ca	reer	Bat	ting	Rec	ord									
Year	Team	AVG		AB																
2006	Billings	.338	60	231	53	78	16	3	6	41	0	2	7	23	38	12	2	.411	.511	8
2007	Sarasota	.200	6	20	2	4	0	0	0	0	0	0	0	1	2	0	0	.238	.200	(
	Dayton	.311	117	466	70	145	25	4	10	59	0	2	9	39	72	12	8	.374	.446	14
2008	Chattanooga	.289	78	280	45	81	14	1	8	42	3	6	1	33	54	2	1	.359	.432	8
	Sarasota	.316	33	136	23	43	8	1	0	11	0	0	3	12	19	3	1	.384	.390	
2009	BALTIMORE	.167	12	18	2	3	0	0	0	3	0	0	0	4	3	0	0	.318	.167	(
	Norfolk	.300	108	387	54	116	28	0	2	43	4	8	8	34	37	9	4	.362	.388	2
2010	BALTIMORE	.000	5	9	0	0	0	0	0	0	0	0	0	0	3	0	0	.000	.000	(
	NEW YORK (NL)	.125	4	8	1	1	1	0	0	0	0	0	0	1	0	0	0	.222	.250	(
	Buffalo	.333	78	312	58	104	22	1	11	35	4	2	6	24	38	5	3	.390	.516	10
	Norfolk	.250	23	84	11	21	8	0	1	8	1	1	0	9	13	2	0	.319	.381	3
2011	NEW YORK (NL)	.260	117	435	49	113	30	0	4	51	2	1	10	39	59	7	2	.334	.356	13
	Buffalo	.300	10	40	6	12	3	2	0	2	0	0	2	2	6	0	0	.364	.475	:
2012	NEW YORK (NL)	.269	94	171	20	46	13	1	2	19	0	1	4	9	24	1	1	.319	.392	:
	Buffalo	.250	2	8	0	2	0	0	0	0	0	0	0	0	0	0	0	.250	.250	(
2013	NEW YORK (NL)	.280	86	200	12	56	13	1	2	16	1	1	1	11	34	0	1	.319	.385	- 2
	Binghamton	.400	4	15	5	6	2	0	0	1	0	0	1	1	2	0	0	.471	.533	
	St. Lucie	.000	1	1	0	0	0	0	0	0	0	0	0	0	0	0	0	.000	.000	(
	Brooklyn	.300	3	10	2	3	1	0	0	0	0	0	0	2	3	0	0	.417	.400	(
	GCL Mets	.000	1	4	0	0	0	0	0	0	0	0	0	1	2	0	0	.200	.000	
2014	LOS ANGELES	.340	109	288	46	98	21	1	7	43	0	2	4	28	58	6	1	.404	.493	1:
	Rancho Cucamonga	.200	2	5	1	1	0	0	0	0	0	0	0	2	0	0	0	.429	.200	(
2015	LOS ANGELES	.294	126	385	55	113	26	1	16	60	1	4	13	36	71	5	2	.370	.491	1
2016	LOS ANGELES	.275	151	556	79	153	34	3	27	90	0	8	10	48	107	4	1	.339	.493	ć
2017	LOS ANGELES	.322	130	457	72	147	32	0	21	71	1	7	19	59	56	7	1	.415	.530	
	Rancho Cucamonga	.333	1	3	0	1	0	0	0	1	0	0	0	0	0	0	0	.333	.333	(
2018	LOS ANGELES	.312	103	365	62	114	31	1	14	52	0	2	12	47	54	2	1	.406	.518	10
	Rancho Cucamonga	.000	2	6	0	0	0	0	0	0	0	0	0	1	0	0	0	.143	.000	(
2019	LOS ANGELES	.290	135	479	80	139	24	0	27	67	0	5	14	51	88	2	0	.372	.509	
2020	LOS ANGELES	.307	42	150	26	46	9	1	4	23	0	1	6	18	26	1	0	.400	.460	
Major	League-12 years	.292	1114	3521	504	1029	234	9	124	495	5	32	93	351	583	35	10	.369	.469	79
Dodge	r Totals- 7 years	.302	795	2676	420	809	177	7	116	406	2	29	78	287	459	27	6	.382	.504	62
Minor	League-11 years	.307	529	2008	330	617	127	12	38	243	12	21	37	184	286	45	19	.372	.439	6



						_													
				Car	eer	Pos	tsea	asor	ı Ba	tting	g Re		d						
Year	Team	AVG																	
2014	NLDS: LAD vs. STL	.000	2	2	0	0	0	0	0	0	0	0	0	0	1	0	0	.000	.000
2015	NLDS: LAD vs. NYM	.526	5	19	2	10	6	0	0	4	0	0	0	1	3	1	0	.550	.842
2016	NLDS: LAD vs WAS	.400	5	15	5	6	0	1	1	5	0	0	2	5	2	0	0	.591	.733
	NLCS: LAD vs ChC	.200	6	20	1	4	0	0	1	3	0	0	2	2	3	1	0	.333	.350
2017	NLDS: LAD vs ARI	.462	3	13	1	6	0	0	1	5	0	0	1	1	1	1	0	.533	.692
	NLCS: LAD vs ChC	.333	5	18	3	6	0	0	2	7	0	0	0	5	4	0	0	.478	.667
	WS: LAD vs HOU	.160	7	25	4	4	2	0	1	2	0	0	2	4	4	0	0	.323	.360
2018	NLDS: LAD vs ATL	.357	4	14	2	5	1	0	0	1	0	0	0	4	0	1	0	.500	.429
	NLCS: LAD vs MIL	.241	7	29	2	7	0	0	1	3	0	0	1	1	7	0	0	.290	.345
	WS: LAD vs BOS	.333	5	24	2	8	2	0	0	0	0	0	0	2	6	0	0	.385	.417
2019	NLDS: LAD vs. WAS	.286	5	21	3	6	2	0	2	5	0	1	1	1	2	1	0	.333	.667
2020	NLWC: LAD vs. MIL	.000	2	8	0	0	0	0	0	0	0	0	0	0	1	0	0	.000	.000
	NLDS: LAD vs. SD	.200	2	10	4	2	0	0	0	3	0	1	1	3	2	0	0	.400	.200
	NLCS: LAD vs. ATL	.280	7	25	6	7	2	0	1	1	0	0	1	3	4	0	0	.379	.480
	WS: LAD vs. TB	.320	6	25	5	8	4	0	2	2	0	0	0	1	8	0	0	.346	.720
Posts	eason Totals	.295	72	268	40	79	19	1	12	41	0	2	11	33	48	5	0	.392	.507
WC To	itals	.000	2	8	0	0	0	0	0	0	0	0	0	0	1	0	0	.000	.000
LDS To	otals	.372	27	94	17	35	9	1	4	23	0	2	5	15	11	4	0	.474	.617
LCS To	otals	.261	25	92	12	24	2	0	5	14	0	0	4	11	18	1	0	.364	.446
WS To	otals	.270	18	74	11	20	8	0	3	4	0	0	2	7	18	0	0	.349	.500

# Career Single-Game Bests

 Most Hits:
 5, May 26, 2019 at PIT

 Most RBI:
 6, May 7, 2019 vs. ATL

 Most Home Runs:
 3, May 7, 2019 vs. ATL

Most Runs Scored: 3 (12x), last, August 25, 2000 at SF

Most Stolen Bases: 2, Aug. 6, 2017 at NYM
Most Walks: 3 (6x), last: July 23, 2019 vs. LAA
Longest Hitting Streak: 16 games, April 13-30, 2017

Grand Slams: None

		C	Career Field	ding Record			
Position	PCT	G	PO	А			
First Base	.987	39	207	15	3	225	23
Second Base	.977	133	213	298	12	523	58
Third Base	.966	754	381	1267	58	1706	100
Shortstop	.958	46	44	92	6	142	18
Left Field		1	0	0	0	0	0

# **Career Transactions**

- · June 6, 2006: Drafted by the Cincinnati Reds in the 7th round of the 2006 amateur draft. Player signed June 26, 2006.
- December 9, 2008: Traded by the Cincinnati Reds with Brandon Waring (minors) and Ryan Freel to the Baltimore Orioles for Ramon Hernandez and cash.
- $\cdot$  May 25, 2010: Selected off waivers by the New York Mets from the Baltimore Orioles.
- · December 2, 2013: Granted Free Agency.
- · February 6, 2014: Signed as a Free Agent with the Los Angeles Dodgers.
- December 23, 2016: Signed as a Free Agent with the Los Angeles Dodgers.
- · February 18, 2021: Signed as a Free Agent with the Los Angeles Dodgers.

#### Injured List

- · May 29-June 16, 2012 (sprained right ankle)
- · June 17-July 22, 2013 (intercostal strain) · June 29-July 18, 2014 (left hamstring strain)
- July 27-Aug. 13, 2015 (right thigh skin infection)
- · May 19-June 9, 2017 (right hamstring strain)
- March 26 May 15, 2018 (left wrist fracture)
- · July 23 Aug. 2, 2018 (right groin strain)
- July 23 Aug. 2, 2018 (right groin strain)
   September 1-15, 2020 (left hamstring strain)

147



# UCETA

RHP | 92

# @edwin\_uceta\_martinez

Bats: Right Throws: Right
Height: 6-0 Weight: 155
Opening Day Age: 22

Born: January 9, 1998 in Villa Los Almacigos, D.R

Resides: Villa Los Almacigos, D.R.

Acquired: Signed as a non-drafted free agent July 2, 2016



# Career Highlights

Enters his second camp with the Dodgers after signing as a free agent contract on July 2, 2016

\* Was added to the 40-man roster on December 20, 2020

\* Across a four-season career, has stayed exclusively within the Dodgers farm system, moving around from the rookie league up to Double-A and posting a 20-12 record with a 3.73 ERA (137 ER/331.0 IP) and 362 strikeouts

Ranked by Baseball America as the 22nd-best Dodger prospect entering the 2021 season

\* Named the rookie league player of the week for the week of August 6, 2017 after a no hit, 6.0 inning outing where he walked none and struck out five

# Year-By-Year

#### 2020

- \* Spent part of the season at the alternate site...added to the 40-man roster on November 20 2019
- \* Played across two levels within the Dodgers' system,
- \* Went a perfect 4-0 with Advanced-A Rancho, boasting a 2.15 ERA (12 ER, 50.1 IP) across 10 games, all starting, while striking out 65 batters and walking only 16…ended with a 7-2 record while playing for Double-A Tulsa, finishing with a 3.21 ERA (26 ER, 73.0 IP), adding up 76 strikeouts

Performed outstanding in July, going 3-0 while holding a 1.47 ERA (5 ER/30.2 IP), allowing no home runs throughout the entire month while striking out 32 batters and walking 15 ... threw 7.0 scoreless innings on June 20, allowing just three hits while striking out seven and allowing no free passes...while on Tulsa, ranked top five in wins (1st, 7), strikeouts (5th, 76) and innings pitched (5th, 73.0 IP)

#### 2018

- \* Spent the majority of his season with Class-A Great Lake Loons, appearing in 20 games, finishing with a 5-6 record, and a 3.25 ERA (36 ER/99.2 IP)...added 103 strikeouts and 27 walks to his stat sheet...appeared in five games with Advanced-A Rancho, finishing without a record, a 6.97 ERA (16 ER/20.2 IP), 28 strikeouts and 12 walks.
- \* Despite not spending the entire season with the Loons, Uceta led the team with 103 strikeouts, 36 more than second place ... was tied for first in wins (5) and led the team in games started (20) and innings pitched (99.2)

Spun seven scoreless innings on July 16, allowing just three hits and zero walks while striking out nine

#### 2017

- \* Played the entire season in rookie level ball with the Ogden Raptors ... appeared in 14 games, finishing with a 6.59 ERA (41 ER/56.0 IP), tallying 62 strikeouts while walking 14 batters
- \* Made a fantastic outing, throwing 6.0-scoreless innings of no-hit ball, striking out five and walking none along the way, earning him Player of the Week award

Boasted a strong August performance, spinning 24.0 innings over five games, allowing nine earned runs (3.38 ERA) while tallying 26 strikeouts, walking just six

#### 2016

Spent his first year in the big leagues shining between the two Dodgers Dominican Rookie League teams... finished with a 2-1 overall record with a 1.72 ERA (6 ER/31.1 IP), allowing just one home run and three walks while fanning 28 batters...held a WHIP of 0.73 and limited opponents to a .175 batting average throughout his entire

season...through his first three appearances, did not allow a run over 8.0 innings pitched, allowing five hits with eight strikeouts and zero base on balls.

# **Personal**

Edwin Uceta...born Jan. 9, 1998 in Villa Los Almacigos, DR...signed with the Dodgers at the age of 16 in July of 2016... was ranked the No. 28th prospect in the Dodgers organization after the 2018 season

					-	Car	eer P	itch	ning F	Reco	rd								
Year	Team	W-L	ERA		GS	CG	SHO					ER	HR	HB	BB	SO	WP	BK	AVG
2016	DSL Dodgers	0-1	1.20	5	2	0	0	0	15.0	11	2	2	0	0	1	11	5	1	.193
	DSL Dodgers 2	2-0	2.20	6	1	0	0	0	16.1	9	4	4	1	0	2	17	1	0	.158
2017	Ogden	2-3	6.59	14	14	0	0	0	56.0	63	45	41	8	0	14	62	5	1	.278
2018	Rancho Cucamonga	0-0	6.97	5	5	0	0	0	20.2	17	16	16	7	0	12	28	1	1	.224
	Great Lakes	5-6	3.25	20	20	0	0	0	99.2	91	40	36	9	2	27	103	2	3	.241
2019	Tulsa	7-2	3.21	16	14	0	0	0	73.0	62	29	26	5	4	33	76	1	1	.238
	Rancho Cucamono	ga 4-0	2.15	10	10	0	0	0	50.1	47	19	12	6	3	16	65	3	1	.241
Minor	League- 4 years	20-12	3.73	76	66	0	0	0	331.0	300	155	137	36	9	105	362	18	8	.240

# **Career Transactions**

**Injured List** 

· July 2, 2016: Signed as a non-drafted international free agent

· Has not been on the disabled list in the Major Leagues





# URÍAS

LHP | 7

# @theteenager7

Bats: Left Throws: Left
Height: 6-1 Weight: 225
Opening Day Age: 24

Born: Aug. 12, 1996 in Culiacan, Mexico

Resides: Culiacan, Mexico

Acquired: Signed as a non-drafted free agent on Aug. 17, 2012

ML Service: 2.117 MLB Debut: May 27, 2016

# Career Summary

- \* The Culiacan native enters his sixth season after earning his place in Dodger lore by recording final outs to close the club's 2020 World Championship
- \* Has posted 12-7 record with four saves and a 3.20 ERA in 74 games (38 starts) in five Major League seasons with Los Angeles
- \* Propelled the Dodgers to their 2020 championship, going 4-0 with one save and a 1.17 ERA (3 ER/23.0 IP) in six Postseason games (two starts)...closed out clinching games of both the NLCS and World Series, with 3.0 perfect innings in NLCS Game 7 to earn the win and picked up the save in World Series Game 6 with four strikeouts in 2.1 clean frames without a baserunner
- \* Has been at his best in the Postseason during the course of his career, going 6-2 with one save and 2.79 ERA (12 ER/38.2 IP) in 18 Postseason games (three starts)...has limited opponents to a .175 average with a 0.85 WHIP in the Postseason
- \* In 38 career starts he has gone 8-5 with a 3.61 ERA (69 ER/172.0 IP), while going 4-2 with a 2.15 ERA (16 ER/67.0 IP) in 36 relief appearances
- \* Made his MLB debut on May 27, 2016 with a start against the Mets, allowing three runs on five hits in 2.2 innings in a no-decision...was the 34th Dodger to make his MLB debut as a teenager since the club joined the National League in 1890 and first since Adrian Beltre, who made his debut on June 24, 1998 at the age of 19 years, 78 days...became the youngest Dodger starting pitcher at 19 years, 289 days, since Dick Calmus, who took the mound at Dodger Stadium on Aug. 23, 1963 vs. Milwaukee at 19 years, 228 days...also became the youngest Dodger to make his debut as a starting pitcher since Rex Barney (18 years, 242 days on his debut vs. Chicago-NL on Aug. 18, 1943) Source: Stats. LLC.
- \* Collected his first big league win on June 28, 2016 at Milwaukee, allowing two runs on two hits in 6.0 innings and struck out six batters
- \* Became the youngest Dodger pitcher ever to appear in a postseason game at 20 years, 62 days in 2016 NLDS Game 5 against the Nationals, allowing just one hit in 2.0 innings of relief and recorded the win...became the youngest starting pitcher in MLB postseason history in the 2016 NLCS Game 5 against the Cubs at 20 years, 68 days, allowing four runs on four hits in 3.2 innings and recorded the loss
- \* Is one of eight Mexican-born pitchers to start a game for the Dodgers, joining Fernando Valenzuela, Ismael Valdez, Elmer Dessens, Esteban Loaiza, Dennys Reyes, Vicente Romo and Victor Alvarez
- \* Named 2014 Dodgers' Branch Rickey Minor League Pitcher of the Year and was also selected to the World Team for the 2014 XM All-Star Futures Game, becoming the youngest-ever player to participate in the contest at the age of 17
- \* Signed by the Dodgers as a non-drafted free agent on Aug. 17, 2012

# **Year-By-Year**

# 2020

\* Established his place in Dodger lore by closing out the Dodgers' pennant and World Series-clinching wins following a regular season in which he posted a 3-0 record with a 3.27 ERA in 11 games (10 starts) in his fifth big league campaign

- \* Limited opponents to a .220 batting average in the regular season, including a .137/.196/.294 slashline against left-handers
- \* Propelled the Dodgers to their 2020 championship, going 4-0 with one save and a 1.17 ERA (3 ER/23.0 IP) in six Postseason games (two starts)...closed out clinching games of both the NLCS and World Series, with 3.0 perfect innings in NLCS Game 7 to earn the win and picked up the save in World Series Game 6 with four strikeouts in 2.1 clean frames without a baserunner
- \* Did not allowed an earned run (one unearned) and picked up three wins in his four Postseason relief appearances, limiting opponents to a .089 average (4-for-45) with a 0.38 WHIP and striking out 15 against just one walk in 13.1 IP
- \* Was unbeaten in the regular and Postseason, combining to go 7-0 with one save and a 2.65 ERA in 17 games (12 starts)...combined to hold hitters to a .196 batting average with a 1.00 WHIP

#### 2019

- \* Made his first career Opening Day roster as a member of the Dodger rotation
- \* Went 4-3 with four saves and a 2.49 ERA (22 ER/79.2 IP) in 37 games (eight starts), striking out 85 batters against 27 walks while posting a 1.08 WHIP
- · Finished the season with a career-best ERA while also setting career-highs in innings pitched (79.2), games (37) and strikeouts (85)
- $\cdot$  Began the season as a starter, going 1-1 with a 3.66 ERA (8 ER/19.2 IP) in his first four outings, but later transitioned to a bullpen role to better manage his innings as he returned from left shoulder surgery

As a starter, he posted a 1-1 record with a 3.26 ERA (11 ER/30.1 IP), striking out 37 batters against eight walks while recording a 1.12 WHIP...out of the bullpen, he put up a 3-2 record with four saves and a 2.01 ERA in 29 games, posting a 1.05 WHIP while holding batters to a .186/.275/.271 slash line...recorded a 22.2 scoreless inning streak from June 5-July 17, the longest such streak in his career...earned his first career save against Atlanta on May 6, tossing a scoreless inning with a strikeout... recorded three 3.0 inning saves and went 4-for-5 in save opportunities...limited left-handed hitters to a .198 average and righties to a .203 average...missed five games from May 14 to May 21 after being placed on administrative leave ... was reinstated from the restricted list on September 2 after being suspended for 20 games under MLB's Joint Domestic Violence, Sexual Assault and Child Abuse Policy...apeared in three postseason games for the Dodgers, going 0-1 with a 7.36 ERA (3 ER/3.2 IP)

#### 2018

- \* Spent the majority of the season on the IL recovering from left shoulder surgery (June 27, 2017) but returned to the Majors on Sept. 15 and made three scoreless relief appearances in the big leagues
- \* Allowed just one hit (1-for-13) in 4.0 scoreless innings in the Majors, striking out seven without issuing a walk
- \* Following rehab and a brief stint in the minors, recalled on Sept. 10 and his Sept. 15 relief appearance represented his first big league game since May 20, 2017...struck out a batter in 1.0 inning of relief against the St. Louis Cardinals

Was a key piece out of the bullpen during the NLCS and World Series, going 1-0 with a 2.84 ERA (2 ER/6.1 IP) in seven Postseason relief appearances...struck out five batters against only one walk, while holding batters to a .174 average...in eight minor league appearances (six starts), allowed seven runs in 11.2 innings with the Rookie-Level AZL Dodgers, Single-A Rancho Cucamonga and Triple-A Oklahoma City...officially began his minor league rehab on July 30, reinstated from the DL and optioned to the minors on Aug. 24

#### 2017

\* In an injury-shortened season, he went 0-2 with a 5.40 ERA (14 ER/23.1 IP) in just five starts during his only stint in the Majors from April 27-May 20

Placed on the minor league disabled list on June 11 and underwent season-ending left anterior capsule (shoulder) surgery on June 27...the surgery was performed by Dr. Neal ElAttrache in Los Angeles... made six starts for Triple-A Oklahoma City, going 3-0 with a 2.59 ERA (9 ER/31.1 IP) while collecting 32 strikeouts against 15 walks over 31.1 innings...held hitters to a .185 average and posted a 1.12 WHIP

#### 2016

- \* Saw his first big league action in four stints with the Dodgers, going 5-2 with a 3.39 ERA and striking out 84 batters against 31 walks in 77.0 innings
- \* Was rated by MLB.com and Baseball America as the Dodgers' No.1 prospect and the second and fourth overall prospect in baseball, respectively at the time of his call up

Had his contract selected on May 27 from Triple-A Oklahoma City and made the start against the Mets that day for his Major League debut, allowing three runs on five hits in 2.2 innings and did not factor in the decision...was the 34th Dodger to make his MLB debut as a teenager since the club joined the National League in 1890 and first since Adrian Beltre, who made his debut on June 24, 1998 at the age of 19 years, 78 days...at 19-years-old (19 years, 289 days) became just the second teenager to start a game in the Major Leagues this century, joining Felix Hernandez (19 years, 18 days), who debuted in 2005...the last Dodger younger than Urias to make a start was Dick Calmus, who took the mound at Dodger Stadium on Aug. 23, 1963 vs. Milwaukee at 19 years, 228 days – Source: Stats, LLC.

Collected his first big league win on June 28 at Milwaukee, allowing two runs on two hits in 6.0 innings and striking

out six ...went 4-2 with a 3.25 ERA (25 ER/69.1 IP) and struck out 77 batters against 27 walks in 15 starts, while going 1-0 with a 4.70 ERA (4 ER/7.2 IP) in three relief appearances...his eight strikeouts on June 17 were the most by a teenager (19 yrs, 310 days) in a Dodger uniform since Don Drysdale struck out nine against the Phillies in 1956 (19 yrs, 275 days)... was unbeaten in his last 14 games (11 starts) since June 17...after the All-Star break, went 4-0 with a 1.99 ERA (9 ER/40.2 IP) in 10 games (seven starts)...overall, held lefties to a .234 average (15-for-64)...the opposition hit .188 (13-for-69) with no home runs with runners in scoring position ...made two appearances (one start) during the postseason run in the NLDS against the Nationals and the NLCS against the Cubs...became the youngest Dodger pitcher ever to appear in a postseason game at 20 years, 62 days in 2016 NLDS Game 5 against the Nationals, allowing just one hit in 2.0 innings of relief and recorded the win...became the youngest starting pitcher in MLB postseason history in the 2016 NLCS Game 4 against the Cubs at 20 years, 68 days, allowing four runs on four hits in 3.2 innings and recorded the loss... began the season with Triple-A OKC and appeared in 11 games (seven starts), going 5-1 with a 1.40 ERA (7 ER/45.0 IP)... held the opposition to a .200 average and struck out 49 against just eight walks in 45.0 innings...at the time of his promotion on May 27, led the Pacific Coast League in ERA (1.10), WHIP (0.78) and opponents' batting average (176), while tying for 10th with 44 strikeouts

#### 2015

Combined to go 3-5 with a 3.81 ERA in 18 starts with Triple-A Oklahoma City, Double-A Tulsa, Advanced-A Rancho Cucamonga and the Rookie-Level AZL Dodgers...opened the season and spent the majority of the year with Tulsa before a late-season promotion to Triple-A...also made three rehab starts in Arizona and Rancho Cucamonga... limited opposing hitters to a .241 batting average, while posting a 1.18 WHIP...placed on the DL from May 16-July 21 due to elective cosmetic surgery on his left eye on May 28...saw his first action at the the Double-A with Tulsa, where he limited opponents to a .213 batting average with a 1.00 WHIP...struck out 74 against only 15 walks in 68.1 innings with the Drillers...selected as the Double-A Texas League Pitcher of the Week for the period ending April 20...entered 2015 rated by MLB.com as the No. 8 prospect in all of baseball

#### 2014

Honored as the 2014 Dodgers' Branch Rickey Minor League Pitcher of the Year, after going 2-2 with a 2.36 ERA (23 ER/87.2 IP) in 25 games (20 starts)...struck out 109 batters against 37 walks in 87.2 innings...held hitters to a .194 average, including a .175 mark against lefties (17-for-97) and posted a 1.11 WHIP...limited batters to a .171 average with runners on base and a .164 average (12-for-73) with RISP...finished the season strong, going 1-1 with a 1.20 ERA (6 ER/45.0 IP) in 12 games (10 starts) and held opponents to a .162 average...struck out 62 against just 19 walks in 45.0 innings...honored as Mil.B.com's organizational All-Star and was also selected to the World Team for the 2014 XM All-Star Futures Game, becoming the youngest-ever player to participate in the contest at the age of 17

#### 2013

\* Opened the 2013 season as a 16-year-old and went 2-0 with a 2.48 ERA and a 1.10 WHIP in 18 starts with Single-A Great Lakes in his first professional season...struck out 67 against 16 walks in 54.1 innings

Held hitters to a .227 average and was effective against batters from both sides of the plate, limiting lefties to a .214/.241/.268 slashline and a .232/.307/.399 slashline against righties...limited batters to a .221 average with runners on base and a .143 mark with RISP

# Personal

Julio Urías (pronounced oo-REE-ahs)...father, Carlos, played one year of professional baseball as a catcher in Mexico... lives in Culiacan Rosales, Mexico...wears uniform No. 7 for his favorite player growing up, outfielder Darrell Sherman of the Culiacan Tomateros...signed as a non-drafted free agent by Los Angeles on Aug. 17, 2012...signed by scout Mike Brito.

					-	Car	eer P	itcl	ning F	Reco	rd								
Year	Team	W-L	ERA		GS	CG	SHO												
2013	Great Lakes	2-0	2.48	18	18	0	0	0	54.1	44	15	15	5	1	16	67	2	0	.227
2014	Rancho Cucamor	iga 2-2	2.36	25	20	0	0	0	87.2	60	25	23	4	7	37	109	5	1	.194
2015	Oklahoma City	0-1	18.69	2	2	0	0	0	4.1	11	9	9	0	0	6	5	1	0	.458
	Tulsa	3-4	2.77	13	13	0	0	0	68.1	53	24	21	4	1	15	74	1	1	.213
	Rancho Cucamor	iga 0-0	7.71	1	1	0	0	0	4.2	7	4	4	1	0	0	4	0	0	.350
	AZL Dodgers	0-0	0.00	2	2	0	0	0	3.0	2	0	0	0	0	1	5	0	0	.200
2016	LOS ANGELES	5-2	3.39	18	15	0	0	0	77.0	81	32	29	5	4	31	84	3	0	.274
	Oklahoma City	5-1	1.40	11	7	0	0	0	45.0	31	7	7	2	1	8	49	0	1	.200
2017	LOS ANGELES	0-2	5.40	5	5	0	0	0	23.1	23	15	14	1	1	14	11	1	1	.271
	Oklahoma City	3-0	2.59	6	6	0	0	0	31.1	20	9	9	1	0	15	32	4	0	.185
2018	LOS ANGELES	0-0	0.00	3	0	0	0	0	4.0	1	0	0	0	0	0	7	0	0	.077
	Oklahoma City	0-0	18.00	2	0	0	0	0	1.0	2	2	2	0	0	3	0	0	0	.400
	Rancho Cucamor	iga 0-0	4.91	4	4	0	0	0	7.1	6	4	4	3	1	4	13	0	0	.231
	AZL Dodgers	0-0	2.70	2	2	0	0	0	3.1	2	1	1	0	0	0	6	0	0	.167
2019	LOS ANGELES	4-3	2.49	37	8	0	0	4	79.2	59	28	22	7	5	27	85	2	1	.239
	Rancho Cucamor	iga 0-0	9.00	1	1	0	0	0	2.0	3	3	2	0	1	0	2	0	0	.300
2020	LOS ANGELES	3-0	3.27	11	10	0	0	0	55.0	45	20	20	5	0	18	45	2	0	.220
Major	League- 5 years	12-7	3.20	74	38	0	0	4	239.0	209	95	85	18	10	90	232	8	2	.234
Dodge	er Totals- 5 years	12-7	3.20	74	38	0	0	4	239.0	209	95	85	18	10	90	232	8	2	.234
Minor	League-7 years	15-8	2.80	87	76	0	0	0	312.1	241	103	97	20	12	105	366	13	3	.215

				Car	eer	Post	tseas	on P	itchi	ng R		rd						
Year	Team	W-L	ERA			CG	SHO											
2016	NLDS: LAD vs. WAS	1-0	0.00	1	0	0	0	0	2.0	1	0	0	0	0	2	1	0	0
	NLCS: LAD vs. ChC	0-1	9.82	1	1	0	0	0	3.2	4	4	4	1	0	2	4	0	0
2018	NLCS: LAD vs. MIL	1-0	2.70	4	0	0	0	0	3.1	3	1	1	1	0	0	3	0	0
	WS: LAD vs. BOS	0-0	3.00	3	0	0	0	0	3.0	1	1	1	0	0	1	2	0	0
2019	NLDS: LAD vs. WAS	0-1	7.36	3	0	0	0	0	3.2	4	3	3	0	0	0	0	0	0
2020	NLWC: LAD vs. MIL	1-0	0.00	1	0	0	0	0	3.0	3	0	0	0	0	0	5	0	0
	NLDS: LAD vs. SD	1-0	0.00	1	0	0	0	0	5.0	1	1	0	0	0	1	6	0	1
	NLCS: LAD vs. ATL	2-0	1.13	2	1	0	0	0	8.0	3	1	1	1	0	2	5	0	0
	WS: LAD vs. TB	0-0	2.57	2	1	0	0	1	7.0	4	2	2	2	0	1	13	1	0
Posts	eason Totals	2-2	5.17	12	1	0	0	0	15.2	13	9	9	2	0	5	10	0	0
WC To	otals	1-0	0.00	1	0	0	0	0	3.0	3	0	0	0	0	0	5	0	0
LDS To	otals	2-1	2.53	5	0	0	0	0	10.2	6	4	3	0	0	3	7	0	1
LCS To	otals	3-1	3.60	7	2	0	0	0	15.0	10	6	6	3	0	4	12	0	0
WS To	itals	0-0	2.70	5	1	0	0	1	10.0	5	3	3	2	0	2	15	1	0

Low-Hit Complete Game: None Most Innings Pitched - Starter:

Most Earned Runs Allowed:

6.1, (2x), last, August 13, 2020 vs. SD

Most Innings Pitched - Reliever: 6.0, Sept. 23, 2020 vs. OAK 6, (2x), last, May 20, 2017 vs. MIA Most Strikeouts: Most Walks:

9, April 18, 2019 at MIL 6, June 28, 2016

Longest Winning Streak: 5 games, June 28-Aug. 27, 2016 Longest Losing Streak: 3 games, May 14, 2017- April 12, 2019

		C	areer Field	ling Record			
Position	PCT		P0				
Pitcher	.805	74	8	25	8	41	0

· Feb. 26 - Aug. 24, 2018 (left shoulder surgery recovery)

<sup>·</sup> August 17, 2012: Signed by the Los Angeles Dodgers as an amateur free agent.



# VESIA

LHP |51

# @alexvesia

Bats: Left Throws: Left
Height: 6-1 Weight: 210
Opening Day Age: 24
Born: April 11, 1996 in Alpine, CA

Resides: Alpine, CA

Acquired: Trade from Miami on February 12, 2021

**ML Service:** 0.136 **MLB Debut:** July 25, 2020

# Career Summary

\* The left-hander had a breakout 2019 campaign, combining to go 7-2 with a 1.76 ERA (66.2 IP/13 ER) in 38 appearances (one start) across three levels of the Marlins' system, posting 100 strikeouts against just 19 walks, 44 hits, and three home runs, while allowing a .187 average against and 0.95 WHIP

- \* Made his MLB debut on July 25, 2020 at Philadelphia as a member of the Marlins organization...allowing two runs in 0.2 innings and despite taking the loss, he struck out the first big league hitter he faced, Didi Gregorius
- \* Continued his success in the Arizona Fall League after the season, going 0-0 with one save in 10.1 scoreless innings over nine outings for Salt River, which won the AFL title. Allowed just four hits and two walks, while striking out 16, for the Rafters.
- \* Including his AFL outings, Vesia posted a 65/4 strikeout-to-walk ratio in his final 45.1 i<mark>nnings i</mark>n 2019, and did not allow a run in his las 35.0.
- \* Made his prof<mark>essional debut in 2018 with the GCL Marlins (four games) and Short-Season A Batavia (10 games).</mark> Combined to go 4-0 with a 1.35 ERA (33.1/5) at the two stops, with 38 strikeouts against seven walks.
- \* Posted multiple strikeouts in his final seven outings of the season with the Muckdogs, including a career-high six in 3.0 innings of work in his last outing of the season, on September 2 vs. Auburn.
- \* Attended Division II Cal-State East Bay and was the school's all-time leader in wins (24) and strikeouts (249)...

\* He is the school's highest-ever drafted pitcher.

# **Year-By-Year**

#### 2020

- \* Saw his first Major League action with the Marlins, allowing 10 runs (nine earned) in 4.1 innings (18.69 ERA) in five relief appearances
- \* Made his MLB debut on July 25 at Philadelphia, allowing two runs in 0.2 innings and taking the loss in the Marlins' 7-1 defeat...struck out the first big league hitter he faced, Didi Gregorius

Spent the majority of the season at the Alternate Site...placed on the injured list from Aug. 2-29

# 2019

- \* Had a breakout 2019 campaign, combining to go 7-2 with a 1.76 ERA in 38 appearances (one start) across three levels of the Marlins' system...had a dominant stint in Double-A, striking out 25 in 16.1 scoreless innings over nine relief appearances
- \* Posted 100 strikeouts against just 19 walks in 66.2 innings

Limited opposing hitters to a .187 average with a .095 WHIP

Following the season, played for Salt River in the Arizona Fall League and tossed 10.1 scoreless innings in nine outings 2018

\* In his first professional action, went 4-0 with a 1.35 ERA in 14 games with the Rookie-level GCL Marlins and short-season Batavia

Posted a .242 opponents' batting average with 38 strikeouts against seven walks in 33.1 innings

# **Personal**

Alexander Victor Vesia...attended Division II Cal-State East Bay, where he was the school's all-time leader in wins (24) and strikeouts (249)...became the school's highest-ever drafted pitcher...was a recreation management major, and following his Arizona Fall League stint in 2019, interned in the football recruitment office at San Diego State University...selected by Miami in the 17th round of the 2018 First-Year Player Draft and signed by scout John Hughes.

						Car	eer F	itcl	ning R	leco	r d								
Year	Team	W-L	ERA			CG	SHO												
2018	GCL Marlins	1-0	0.00	4	0	0	0	0	8.2	4	1	0	0	1	3	7	0	0	.133
	Batavia	3-0	1.82	10	0	0	0	0	24.2	27	7	5	1	0	4	31	4	0	.276
2019	Clinton	1-2	2.56	19	1	0	0	3	31.2	24	9	9	1	1	17	51	1	0	.207
	Jupiter	4-0	1.93	10	0	0	0	1	18.2	12	4	4	2	1	1	24	1	0	.179
	Jacksonville	2-0	0.00	9	0	0	0	1	16.1	8	0	0	0	2	1	25	0	0	.154
2020	MIAMI	0-1	18.69	5	0	0	0	0	4.1	7	10	9	3	0	7	5	0	0	.350
Major	League-1 year	0-1	18.69	5	0	0	0	0	4.1	7	10	9	3	0	7	5	0	0	.350
Minor	League- 2 years	11-2	1.62	52	1	0	0	5	100.0	75	21	18	4	5	26	138	6	0	.207

# Career Single-Game Best

Low-Hit Complete Game: None Most Innings Pitched - Starter:

Most Earned Runs Allowed:

Most Innings Pitched - Reliever: 1.1, Sept. 9, 2020 at ATL 4, Sept. 9, 2020 at ATL

Most Strikeouts: Most Walks:

Longest Winning Streak: Longest Losing Streak:

3, Sept. 9, 2020 at ATL 3, Sept. 9, 2020 at ATL 1 game, July 25, 2020 - current

		(	areer Field	ing Record			
Position	PCT	G	P0	А	E		
Pitcher		5	0	0	0	0	0

# **Career Transaction**

- · June 6, 2018: Drafted by the Miami Marlins in the 17th round of the 2018 amateur draft. Player signed June 16, 2018.
- · February 12, 2021: Traded by the Miami Marlins with Kyle Hurt (minors) to the Los Angeles Dodgers for Dylan Floro.

· August 2-27, 2020 (illness)



# Mitchell

# WHITE

**RHP** | 66

#### @mitchell.white13

Bats: Right Throws: Right
Height: 6-4 Weight: 207
Opening Day Age: 26

Born: December 28, 1994 in San Jose, CA

Resides: San Jose, CA

Acquired: Drafted in the 2nd round of the 2016 First Year Player Draft

from Santa Clara University

ML Service: 0.025

ML Debut: August 28, 2020

# Career Highlights

Right-hander enters his sixth professional season after seeing his first big league action in 2020 with 3.0 scoreless innings of relief

- \* Made his MLB debut in relief on Aug. 28, 2020 at Texas with one strikeout (Shin-Soo Choo) in a scoreless inning
- \* Picked up his first big league win on Sept. 18, 2020 with 2.0 scoreless innings of relief to close out the Dodgers' 15-6 victory at Colorado
- \* Has compiled a 14-15 record with a 3.97 ERA (130 ER/294.2 IP) in 75 games (67 starts) across five minor league seasons
- \* As a minor leaguer, has 311 strikeouts in 294.2 innings, while limiting opponents to a .231 batting average \* Originally selected in the second round of the 2016 First-Year Player Draft out of Santa Clara

# **Year-By-Year**

#### 2020

- \* Tossed 3.0 scoreless innings over two relief appearances in four stints with the Dodgers for his first big league action
- \* Made his MLB debut on Aug. 28 at Texas, allowing two baserunners (via walk and hit) and striking out one (Shin-Soo Choo) for his first K to close out the Dodgers' 6-2 win
- \* Awarded his first big league win in his second outing, striking out one in 2.0 scoreless innings in the Dodgers' 15-6 win over the Rockies at Coors Field

### <u> 2019</u>

- \* Started the season with Double-A Tulsa, posting a 1-0 record with a 2.10 ERA (7 ER/30.0 IP) in seven starts with the Drillers... struck out 37 batters against seven walks while posting a 0.83 WHIP and a .165 opponent's batting average
- \* As a member of the Drillers, he tossed the first four innings of a 10-inning combined no-hitter at Arkansas on April 14
- \* Spent the majority of the season at the Alternate Training Site after being added to the 40-man roster on Nov. 20, 2019

Was assigned to Triple-A Oklahoma City on May 14 and went 3-6 record with a 6.50 ERA (46 ER/63.2 IP) in 16 games (13 starts)...struck out 105 hitters across two levels, establishing a career-high in strikeouts...was placed on the Triple-A injured list on two occasions (June 18-29 and August 1-14) due to recurring blister issues...entered the season rated as the Dodgers' No. 9 prospect and fifth-best pitcher by Baseball America

# <u> 2018</u>

- \* Spent the entire season with Double-A Tulsa and led the team with six wins, 22 starts, 105.1 innings pitched and 88 strikeouts
- \* Was 5-4 with a 3.86 ERA (29 ER/67.2 IP) in 12 starts post all-star break...fanned 52 batters against 12 walks

Had a 1.09 ERA (7 ER/58 IP) with 53 strikeouts and in 58.0 innings with the bases empty...finished the season tied for fifth in games started and tied for 10th in wins in the Texas League

#### 2017

\* Went 3-2 with a 2.93 ERA (24 ER/73.2 IP) in 19 starts with Double-A Tulsa, Single-A Rancho Cucamonga and Rookie-level AZL Dodgers

Named Cal League Pitcher of the Week with Rancho Cucamonga on April 16 after tossing 9.0 scoreless innings across two starts while allowing only one hit and striking out 11...combined with Alex Hermeling to throw the first no-hitter in Rancho Cucamonga Quakes' 25-year franchise history on April 7, 2017

#### 2016

\* In his first professional season, he posted a 1-0 record with a 0.00 ERA (22.0 IP) in 11 games (six starts) with Single-A Rancho Cucamonga, Single-A Great Lakes and Rookie-level AZL Dodgers

Struck out 30 batters against six walks across three different levels

# Personal

Mitchell White...attended Santa Clara University, where he earned All-West Coast Conference Freshman team honors and posted a 3.72 ERA with 118 strikeouts against 27 walks in 92 innings his sophomore season...attended Bellarmine College Prep in San Jose and posted a 1.09 ERA his junior season before missing his senior season with Tommy John surgery...originally selected by the Dodgers in the second round (65th overall) in the 2016 First Year Player Draft

					(	Car	eer P	itcl	ning F	Reco	rd								
Year	Team	W-L	ERA		GS	CG	SHO												
2016	Rancho Cucamonga	1-0	0.00	1	0	0	0	0	2.0	1	0	0	0	0	0	2	0	0	.167
	Great Lakes	0-0	0.00	8	4	0	0	0	16.0	z3	1	0	0	0	6	20	0	0	.058
	AZL Dodgers	0-0	0.00	2	2	0	0	0	4.0	3	1	0	0	0	0	8	0	0	.200
2017	Tulsa	1-1	2.57	7	7	0	0	0	28.0	17	8	8	2	2	13	31	4	0	.168
	Rancho Cucamono	ga 2-1	3.72	9	9	0	0	0	38.2	26	23	16	0	3	16	49	3	0	.187
	AZL Dodgers	0-0	0.00	3	3	0	0	0	7.0	2	1	0	0	0	2	8	0	0	.091
2018	Tulsa	6-7	4.53	22	22	0	0	0	105.1	114	63	53	12	4	34	88	7	1	.273
2019	Tulsa	1-0	2.10	7	7	0	0	0	30.0	18	8	7	3	1	7	37	2	0	.165
	Oklahoma City	3-6	6.50	16	13	0	0	0	63.2	73	47	46	13	1	24	68	3	0	.293
2020	LOS ANGELES	1-0	0.00	2	0	0	0	0	3.0	1	0	0	0	0	1	2	0	0	.100
Major	League - 1 year	1-0	0.00	2	0	0	0	0	3.0	1	0	0	0	0	1	2	0	0	.100
Dodge	er Totals - 1 year	1-0	0.00	2	0	0	0	0	3.0	1	0	0	0	0	1	2	0	0	.100
Minor	League- 4 years	14-15	3.97	75	67	0	0	0	294.2	257	151	130	30	11	102	311	19	1	.231

# Career Single-Game Best

Low-Hit Complete Game: Most Innings Pitched Starter:

Most Innings Pitched Reliever: 2.0, Sept. 18, 2020 at COL

Most Earned Runs Allowed:

Most Strikeouts: Most Walks: Longest Winning Streak: 1 game, Sept. 18, 2020 -

1, (2x), last, Sept. 18, 2020 at COL 1, August 28, 2020 at TEX

**Injured List** 

Longest Losing Streak:

		C	areer Field	ing Record			
Position	PCT	G	P0				
Pitcher	.000	2	0	0	0	0	0

**Career Transaction** · June 3, 2016; Drafted in the second round of the 2016 First-Year Player Draft out of Santa Clara University

· No injuries at the Major League Level





# AMAYA

IF | 53

# @jakeamaya3

Bats: Right Throws: Right
Height: 6-0 Weight: 180
Opening Day Age: 22

Opening Day Age: 22

Born: September 3, 1998 in El Monte, CA

Resides: El Monte, CA

**Acquired:** Drafted in the 11th round of the 2017 First Year Player Draft out

of South Hills High School (CA)

# Career Highlights

- \* The Southern California native enters his fifth professional season with the Dodgers organization and his second big league camp
- \* In 217 minor league games ,he has registered a .273/.386/.398 slash line with 42 doubles, 10 triples, 13 home runs and 114 RBI
- \* Has made the most starts at shortstop (131) and has recorded a .955 fielding percentage at that position...has also started 68 games at second base (.984 fielding pct.) and five games at third base (1.000)
- \* Was selected as a 2018 Pioneer League Mid-Season All-Star after hitting .362 with seven doubles, three triples and a home run in 27 first-half games with Ogden
- \* Was selected in the 11th round of the 2017 First-Year Player Draft out of South Hills High School

# **Year-By-Year**

# <u> 2020</u>

\* Spent the season at the alternate site on the USC Campus

# <u> 2019</u>

Combined to hit .260/.369/.391 over 124 games between Single-A Great Lakes and Advanced-A Rancho Cucamonga... started the season with Great Lakes and hit .262 with 25 doubles, four triples and six home runs in 103 games...was promoted to Advanced-A Rancho Cucamonga on August 7, where he hit .250/.307/.375 with three doubles, two triples and one home run in 21 games... had success against left-handed pitchers, batting .278 with two doubles and one doubles...on September 6, he hit a walk-off home run against Lake Elsinore during game three of the California League playoffs... the solo shot was his second of the game, as he recorded the first multi-homer performance of his professional career

# <u> 2018</u>

In 59 games with Single-A Great Lakes and Rookie level Ogden, he hit .311/.432/.436 with ten doubles, three triples and four home runs...was selected as a Pioneer League Mid-Season All-Star after hitting .346 with nine doubles, three triples, three home runs and 24 RBI in 32 first half games with the Raptors...was promoted to Single A Great Lakes on August 1, where he hit .265 with a double, a home run and five RBI

### <u> 2017</u>

\* Spent his first professional season with the Arizona League Dodgers, where he batted .254/.364/.356 with four doubles, one triple, two home runs and 14 RBI in 34 games

# Personal

Jacob Carlos Amaya...attended South Hills High School (West Covina, CA) where he hit .323 with 15 RBI and three home runs and helped his team win the CIF Southern Section championship in 2016...his grandfather, Frank Amaya, was a shortstop in the Dodgers organization from 1955-58...was drafted in the 11th round of the 2017 First-Year Player Draft out of South Hills High School

						Cai	eer	Bat	ting	Rec	ord									
Year	Team	AVG	G	AB	R	Н	2B	3B	HR	RBI	SH	SF	HP	BB	SO	SB	CS	OBP	SLG	Е
2017	GCL Dodgers	.254	34	118	17	30	4	1	2	14	0	1	2	19	25	4	2	.364	.356	10
2018	Great Lakes	.265	27	98	13	26	1	0	1	5	1	0	0	20	18	3	3	.390	.306	1
	Ogden	.346	32	127	41	44	9	3	3	24	0	0	1	27	29	11	4	.465	.535	7
2019	Rancho Cucamonga	.250	21	80	14	20	3	2	1	13	1	1	0	7	15	1	3	.307	.375	1
	Great Lakes	.262	103	386	68	101	25	4	6	58	0	6	4	74	83	4	4	.381	.394	11
Minor	League-3 years	.273	217	809	153	221	42	10	13	114	2	8	7	147	170	23	16	.386	.398	30

#### **Career Transactions**

July 7, 2017: Drafted in the 11th round of the 2017 First Year Player Draft out of South Hills High School (CA)

· No Injuries at the Major League level

Injured List



# BERMAN

C | 80

# @stevieweevie26

Bats: Right Throws: Right
Height: 6-2 Weight: 225
Opening Day Age: 26

Born: November 28, 1994 in Mountain View, CA

Resides: Mountain Vew, CA

Acquired: Drafted in the 31st round out of Santa Clara University



# Career Highlights

- \* 26-year old catcher enters his fifth professional season with a career .259./.342/.369 slashline, 26 doubles, a pair of triples, nine homers and 76 RBI in 172 games
- \* Defensively, has caught 163 games across 1307.2 innings with a .993 fielding percentage (11 E/1500 TC) and amassed 1,382 putouts with 107 assists
- \* Drafted in the 31st round of the 2016 First Year Player Draft out of Santa Clara University

# **Year-By-Year**

#### 2020

He did not participate in the 2020 season after minor league season was cancelled 2019

- \* Played across three levels of the Dodgers' system, including his first stint with Double-A Tulsa...slashed a combined .301/.372/.496 with five doubles, career high five homers, 23 RBI and career high two stolen bases
- \* Began the season with Single-A Rancho Cucamonga and spent four games with the Quakes before ascending to Double-A Tulsa...made his Double-A debut on April 12 and went 1-for-3 with a RBI...played a total of 15 games with the Quakes and slashed .310/.375/.381 with a home run and seven RBI
- \* Bounced between Tulsa and Rancho Cucamonga after a pair of rehab assignments with the AZL Dodgers on June 29 and July 1...concluded his four stints with Rancho slashing .295/.380/.541 with four doubles, a triple, three homers and 13 RBI across 21 games

#### <u> 2018</u>

- \* Limited to 35 games with Single-A Rancho Cucamonga due to injury
- \* Slashed .302/.442/.500 with five doubles, a triple, four homers and 19 RBI
- \* Combined to toss 3.0 innings of scoreless baseball on two hits and one strikeout across two appearances 2017
- \* Spent the entirety of his 2017 campaign with Single-A Great Lakes, where he roped 12 doubles and drove in 23 across 65 games
- \* Made his first pitching appearance of his professional career...allowed three earned runs on two hits with a strikeout over 1.1 innings
- \* Collected four multi-RBI efforts and 10 multi-hit games, highlighted by a 3-for-4 performance on May 29 at Lansing

Logged the majority of his innings behind the plate, posting a .993 fielding percentage with four errors in 585 chances...also played 3.2 innings at first and a pair of frames at third base

#### 2016

- \* Played his first professional season with the AZL Dodgers and Single-A Great Lakes...totaled 32 games between the two levels and slashed .244/.343/.289 with four doubles and 11 RBI
- \* Caught 237.2 clean innings behind the dish and registered 233 putouts and 21 assists in 254 total chances

# **Personal**

Steven Berman...born Nov. 28, 1994 in Mountain View, CA...played at Santa Clara University as a three-year starter for the Broncos...garnered 2014 All-West Coast Conference Freshman Team honors and All-West Coast Conference Honorable Mention honors after leading the team in OBP (.433) and ranking fourth in the category in the West Coast Conference...received 2015 Second Team All-West Coast Conference honors as a sophomore... wrapped his three years leading the team in average (.297), OBP (.432) and walks (26) as a junior...paced the Bronco offense in OBP in each of his three seasons...played for the Harwich Mariners of the Cape Cod League during his 2015 summer...selected by the Dodgers in the 31st round of the 2016 First-Year Player Draft

						Car	eer	Bat	ting	Rec	ord									
Year	Team	AVG		AB			2B	3B	HR	RBI		SF	HBP	BB	SO	SB	CS	OBP	SLG	Е
2016	Great Lakes	.190	20	58	7	11	1	0	0	4	0	0	2	10	16	0	0	.329	.207	0
2017	Great Lakes	.224	65	219	13	49	12	0	0	23	0	3	2	15	35	1	0	.276	.279	4
2018	Rancho Cucamonga	.302	33	96	24	29	5	1	4	19	0	0	5	19	15	0	0	.442	.500	4
2019	Rancho Cucamonga	.295	21	61	8	18	4	1	3	13	1	1	0	9	14	2	0	.380	.541	1
	Tulsa	.310	15	42	6	13	0	0	1	7	0	1	0	5	11	0	0	.375	.381	1
Minor	League - 4 years	.252	154	476	58	120	22	2	8	66	1	5	9	58	91	3	0	.341	.357	10

# **Career Transactions**

Injured List

- June 8, 2016: Selected in the 31 round of the 2016 First Year Player Draft out of Santa Clara University
- · Has not been on the disabled list in the Major Leagues





# BURNS

IF |29

# @adburns10

Bats: Right Throws: Right
Height: 6-2 Weight: 205
Opening Day Age: 30

Born: August 7, 1990 in Greenville, SC

Resides: Greenville, SC

Acquired: Signed as a Free Agent on December 16, 2020

**ML Service:** 0.025 **ML Debut:** May 9, 2016

# Career Highlights

\* 30-year-old utilityman enters his 11th professional season and first with the Dodgers after playing in part of one Major League season with Toronto (2016), slashing .000/.143/.000 and scoring a pair of runs over six at-bats (10 G)

\* In seven Minor League seasons as a Toronto farmhand, slashed .266/.334/.423 with 163 doubles, 20 triples, 74 home runs and 346 RBI across 728 games

\* Has spent the majority of his Minor League career at third base, logging 375 games (371 GS) at the hot corner with a .929 fielding percentage (74 E/1038 TC) across seven seasons...has also spent time at second base (150 G, .994 FPCT), shortstop (115 G, .953 FPCT), first base (33 G, .982 FPCT), left field (34 G, 1.000 FPCT) and right field (4 G, 1.000 FPCT)

\* Played two seasons in the KBO for the Lotte Giants (2017-18), where he hit a combined .285 (252-for-885) with 72 doubles, five triples, 38 home runs and 121 RBI over 249 games

\* Made his Major League debut on May 9, 2016, vs. San Francisco

\* Garnered 2019 MiLB.com Organizational All-Star honors after tallying career highs in home runs (19), walks (57), OBP (.364), slugging (.470) and OPS (.833) at a .275 clip (113-for-411) with 17 doubles, a trio of triples and 63 RBI...led the Bisons in games played (118), hits (113), walks (57) and OBP (.364) and ranked among the top in the International League in games played (8th), home runs (T-8th), RBI (T-10th) and walks (T-6th)

\* Named the 2019 Jimmy Griffin Hometown Hero recipient after hitting .322 (69-for-214) with 23 extra-base hits in 63 home games

\* Played in 355 games over three seasons with Triple-A Buffalo, which ranks fifth in the team's modern era (1985-present)

\* Selected as a 2013 Florida State League midseason All-Star with Single-A Dunedin after hitting .315 (73-for-232) with 14 doubles, four triples, eight home runs and 47 RBI across 61 first-half games

\* Named Best Third Baseman in Florida State League by Baseball America after slashing .327/.383/.524 with 15 doubles, five triples, eight homers and 53 RBI across 64 games to accompany a .928 fielding percentage (12 E/166 TC) in 511.1 innings (59 G) at the hot corner

\* Played for Salt River in the Arizona Fall League following the 2013 season and received Player of the Week honors on Nov. 5

\* Tabbed IL Player of the Week with Triple-A Buffalo on Aug. 4, 2019, after going 14-for-28 (.500) with a pair of doubles, one home run and seven RBI for a 1.227 OPS across seven games

\* Spent two offseasons playing internationally, including 2014 with Bravos de Margarita in the Venezuelan Winter League and 2019 with the Sydney Blue Sox in the Australian Baseball League

Drafted by Toronto in the 11th round of the 2011 First-Year Player Draft out of the University of Arizona

# **Year-By-Year**

#### 2020

- \* Spent the season at Toronto's alternate training site
- \* Elected free agency on Nov. 2 and signed a Minor League free-agent contract with the Dodgers on December 16, 2020

# <u>2019</u>

\* Tallied career highs in home runs (19), walks (57), OBP (.364), slugging (.470) and OPS (.833) over 118 games with Triple-A Buffalo

- \* Collected his career marks at a .275 clip (113-for-411) with 17 doubles, a trio of triples and 63 RBI to accompany his 19 homers
- \* Ranked among the top in the International League in games played (8th, 118), home runs (T-8th, 19), RBI (T-10th, 63) and walks (T-6th, 57)

Led the Bisons in games played (118), hits (113), walks (57) and OBP (.364)...hit .322 (69-for-214) with 23 extra-base hits in 63 home games...named the Jimmy Griffin Hometown Hero for his home offensive stats...garnered IL Player of the Week honors on Aug. 4 after going 14-for-28 (.500) with a pair of doubles, one home run and seven RBI across seven games...began the season collecting a hit in his first six games at a .400 clip (8-for-20) with one home run and four RBI...hit .318 (27-for-85) with four doubles, two triples, one home run and 11 RBI over 24 games in May...wrapped the second half of the season hitting .293 (46-for-157) with six doubles, a triple, 11 home runs and 31 RBI over 44 games...accumulated 355 games over three seasons with the Bisons, which ranks fifth in the team's modern era (1985-present)...played for Sydney in the Australian Baseball League where he batted .311 (38-for-122) across 35 games, including seven doubles, four home runs and 23 RBI (.870 OPS)

#### 2018

- \* Slashed .268/.329/.513 with 34 doubles, five triples, 23 home runs and 64 RBI across 133 games in his second season with the Lotte Giants of the Korean Baseball Organization
- \* Ranked among the top in the KBO in doubles (T-7th), triples (T-4th), home runs (T-12th) and strikeouts (6th, 133)
- \* Played the entirety of the season at second base, turning in a .966 fielding percentage (22 E/642 TC) across 1073.0 innings (132 G) up the middle

#### 2017

- \* Signed with the Lotte Giants of the KBO on Jan. 8
- \* Slashed .303/.361/.499 and connected for 38 doubles, 15 home runs and 57 RBI with 10 stolen bases across 116 games

Ranked tied for fourth in league with his team-leading 38 doubles...also sat among the top Giant bats in runs (4th, 71), hits (5th, 128), home runs (5th), RBI (6th), stolen bases (3rd), strikeouts (2nd, 100), average (4th), slugging (4th), OPS (4th, .859) and total bases (5th, 211)

#### 2016

- \* Had his contract selected by Toronto on May 6 and made his Major League debut May 9 vs. San Francisco
- \* Logged six at-bats but did not register a hit, scored a pair of runs and struck out twice over four stints with Toronto...the team went 6-4 over his 10 games of big-league action
- \* Spent the majority of the season with Triple-A Buffalo, slashing .230/.285/.352 with 25 doubles, a triple, eight home runs and 38 RBI across 111 games

Paced the team with his 25 doubles and ranked among the top Bison bats in games (4th), plate appearances (6th, 454), at-bats (4th, 418), runs (4th, 42), hits (4th, 96), home runs (T-4th), RBI (5th), stolen bases (2nd, 13), walks (T-4th, 33) and total bases (4th, 147)...began his August campaign collecting a hit in eight consecutive games, connecting for a pair of doubles, one home run and four RBI at a .296 clip (8-for-27) over the span...went 2-for-4 and drove in four in bases-loaded situations...despite hitting .230 on the season, batted .271 (26-for-96) with six doubles, a pair of home runs and drove in 29 of his 38 RBI on the season with runners in scoring position

#### <u>2015</u>

- \* Hit.238 (5-for-21) with one home run across six games with Double-A New Hampshire before making his Triple-A debut on April 17
- \* Spent the balance of the season slashing .293/.351/.372 with 26 doubles, four home runs and 45 RBI in 126 games as a Bison
- \* Capped his first Triple-A campaign ranked sixth in the International League in hits (140) and 10th in OBP (.351)

Ranked second on the Bisons in games (126), runs (60), doubles (26), extra-base hits (30), RBI (45), total bases (178) and slugging (.372)...also ranked third in walks (38) and tied for fourth in home runs (4)...saw time at every defensive position except catcher and centerfield...played a majority of the season at third base (56 GS), committed nine errors over 165 total chances (.945 FPCT) in 501.2 innings between Double-A New Hampshire and Triple-A Buffalo...also tallied starts at second base (46 G), first base (13 G), shortstop (8 G), left field (6 G) and right field (2 G)...went 4-for-4 with a double in his Triple-A debut on April 17 vs. Lehigh Valley...turned in five-consecutive, multi-hit performances from July 24-28, connected for four doubles and drove in five at a .476 (10-for-21) clip during the span...carried his offensive tear into August, capping his hitting streak at nine games and totaling a .447/.512/.553 line with six RBI and seven multi-hit performances from July 24 to Aug.1

#### <u> 2014</u>

- \* Paced Fisher Cat bats in runs (71), doubles (32), home runs (15), RBI (63), walks (41) and total bases (213) at a .255 clip (126-for-495) across 133 games for Double-A New Hampshire
- \* Also ranked among the top on the team in games (2nd, 133), hits (2nd, 126), triples (3rd, 5), stolen bases (2nd, 18), OBP (6th, .315), slugging (6th, .430) and OPS (5th, .745)
- \* Notched career highs in games (133) and strikeouts (99)

Collected an 11-game hitting streak from June 8-20, hit .333 (13-for-39) with a trio of doubles, one home run and four RBI...kept his on-base streak alive after wrapping up his hitting streak, reaching base in 14 consecutive games from June 8-23...totaled five doubles, a home run, six RBI and six walks over the span

#### 2013

- \* Split the season between Single-A Dunedin (64 G) and Double-A New Hampshire (64 G) en route to notching career highs in runs (85), hits (148), total bases (241), doubles (34), triples (7), RBI (85) and stolen bases (33)
- \* Tabbed Best Third Baseman in the Florida State League by Baseball America after slashing .327/.383/.524 with 15 doubles, five triples, eight homers and 53 RBI across 64 games to accompany a .928 fielding percentage (12 E/166 TC) in 511.1 innings (59 G) at the hot corner
- \* Played for Salt River in the Arizona Fall League, hit .312 (24-for-77) with five doubles, a triple and 13 RBI across 21 games...received Player of the Week honors on Nov. 5 after hitting .600 (6-for-10) with a trio of triples and four RBI with a stolen base across three games from Oct. 30 to Nov. 5

Selected as a 2013 Florida State League midseason All-Star with Single-A Dunedin after hitting .315 (73-for-232) with 14 doubles, four triples, eight home runs and 47 RBI across 61 first-half games...was the starting third baseman in the FSL All-Star game...ranked among the top FSL bats in average (6th, .327), slugging (9th, .524), and OPS (6th, .907), also tied for 14th in RBI (53) and tied for seventh in stolen bases (21)...ascended to Double-A New Hampshire on June 21 and capped his debut season at that level hitting .253 (67-for-265) with 19 doubles, a pair of triples, seven home runs and 32 RBI across 64 games...got off to a slow start with Double-A New Hampshire, where he ended his first month hitting .150 (6-for-40) over 10 games, steadily improved each month, hitting .238 (25-for-105) in 25 games during July before capping his campaign slashing .300/.346/.467 with six doubles, a triple, four homers and 15 RBI across 29 games between August and September

#### 2012

- \* Played the entirety of the season with Single-A Lansing, where he hit .248 (69-for-278) with 25 doubles, four triples, nine home runs and 37 RBI over 78 games
- \* Ranked among the top on the team in games (7th, 78), runs (T-3rd, 57), hits (9th, 69), doubles (2nd, 25), triples (T-4th, 4), homers (3rd, 9), RBI (T-6th, 37), stolen bases (5th, 15), walks (5th, 38), OBP (.351), slugging (3rd, .464) and OPS (3rd, .815)

Despite hitting .248 on the season, batted .311 (38-for-122) with 14 doubles, a trio of triples, three home runs and 20 RBI across 35 games at home

### 2011

\* Slashed .250/.309/.380 with four doubles, three home runs and 14 RBI across 28 games between Rookie-Level GCL Blue Jays (5 G) and Short-Season Vancouver (23 G)

Began his professional career with Rookie-Level GCL Blue Jays, going 10-for-16 (.625) with one home run and seven RBI across five games before ascending to Short-Season Vancouver on Aug. 8...ended the season logging 23 games with the Canadians, where he hit .179 (15-for-84) with four doubles, a pair of home runs and seven RBI

# **Personal**

Andrew David Burns...graduated from Rocky Mountain (CO) High School...selected by Colorado in the 25th round of the 2008 First-Year Player Draft, but did not sign...began his collegiate career at the University of Kentucky and played two seasons for the Wildcats before transferring to the University of Arizona...drafted by Toronto in the 11th round of the 2011 First-Year Player Draft after sitting out his junior season due to transferring to Arizona

						Ca	reer	Bat	ting	Red	ord									
Year	Team	AVG	G	AB	R	Н	2B	3B	HR	RBI	SH	SF	HBP	BB	SO	SB	CS	OBP	SLG	Е
2011	GCL Blue Jays	.625	5	16	5	10	0	0	1	7	0	1	1	2	0	0	1	.650	.813	1
	Vancouver	.179	23	84	10	15	4	0	2	7	0	0	0	6	14	2	1	.233	.298	7
2012	Lansing	.248	78	278	57	69	25	4	9	37	0	2	7	38	75	15	2	.351	.464	15
2013	Dunedin	.327	64	248	45	81	15	5	8	53	0	7	2	25	38	21	9	.383	.524	12
	New Hampshire	.253	64	265	40	67	19	2	7	32	0	3	0	23	55	12	5	.309	.419	16
2014	New Hampshire	.255	133	495	71	126	32	5	15	63	3	8	6	41	99	18	8	.315	.430	20
2015	New Hampshire	.238	6	21	5	5	0	0	1	1	0	0	0	3	3	0	0	.333	.381	1
	Buffalo	.293	126	478	60	140	26	0	4	45	5	1	5	38	69	6	9	.351	.372	15
2016	Buffalo	.230	111	418	42	96	25	1	8	38	1	2	0	33	82	13	5	.285	.352	7
	TORONTO	.000	10	6	2	0	0	0	0	0	0	0	1	0	2	0	0	.143	.000	0
2019	Buffalo	.275	118	411	60	113	17	3	19	63	0	3	2	57	83	6	6	.364	.470	11
Major	League - 1 year	.000	10	6	2	0	0	0	0	0	0	0	1	0	2	0	0	.143	.000	0
Minor	League - 10 years	.266	728	2714	395	722	163	20	74	346	9	27	23	266	518	93	46	.334	.423	106

# Career Single-Game Bests

Most Hits: ---Most RBI: ---Most Home Runs: ---Most Runs Scored: --- Most Stolen Bases: ---Most Walks: ---Longest Hitting Streak: ---Grand Slams: ---

		C	areer Field	ing Record			
Position	PCT	G	P0	А	E	TC	DP
First Base		1					
Third Base	1.000	4	0	6	0	6	1
Left Field		1					

# **Career Transactions**

- · June 5, 2008: Drafted by the Colorado Rockies in the 25th round of the 2008 amateur draft, but did not sign.
- · June 7, 2011: Drafted by the Toronto Blue Jays in the 11th round of the 2011 amateur draft. Player signed July 25, 2011.
- · February 28, 2019: Signed as a Free Agent with the Toronto Blue Jays.
- · December 16, 2020: Signed by the Los Angeles Dodgers as a Free Agent

# **Injured List**

· Has not been on the disabled list in the Major Leagues



# <u>Michael</u>

# BUSCH

IF|58

### @ lil\_busch

Bats: Left Throws: Right
Height: 6-1 Weight: 207
Opening Day Age: 23

Born: November 9, 1997 in Inner Grove Heights, MN

Resides: Inner Heights, MN

Acquired: Drafted in the first round of the 2019 First-Year Player Draft



# Career Highlights

\* The 23-year old utility player enters his third season within the Dodgers organization with a slash line of .125/.371/.125

\* In 2019, he split his time between AZL Dodgers Lasorda and the Great Lakes Loons and had 24 at-bats, three hits with two RBI

\* Was drafted in the first round (31st overall) in the 2019 First-Year Player Draft out of the University of North Carolina

# **Year-By-Year**

#### 2020

Spent the season at the alternate site on the USC campus

# <u> 2019</u>

Joined the AZL Dodgers Lasorda on July 13th over the five games with the team and had 13 at-bats with one hit and one run scored...played with the Great Lake Loons for five games, batting .182 with four runs and two RBI...

# **Personal**

Michael James Busch is the son of Mike and Judy Busch, has five sisters and two brothers... brother Logan plays baseball at North Dakota State.. Michael also played three years of varsity football and hockey, leading his team to a state final as a quarterback... captured all three teams and earned all-state honors in baseball... Michael listed among the top 500 players in the country by Perfect Game, 2016 PG High Honorable Mention All-American... coached by Kevin Kirkwold...From Simley High School.. Michael was ranked as the No. 3 player in Minnesota and the No. 1 shortstop in the state by Perfect Game.. Also considered the No. 112 player national and the No. 17 shortstop in Prep Baseball Reports national coverage area.. From there went on to University of North Carolina, Chapel Hill started 38 games and apparated in 55 as a freshmen, primarily at firs base.. he hit. 215 with three homers, eight doubles and 22 RBI's.. His sophomore season started all 64 games and was on the horizon as being one of the top first baseman in the country.. his batted .317 while leading the team in home runs (13), RBI (63), slugging percentage (.521), on base percentage (.465) and walks (55).. Named the Golden Spikes Award Midseason watch list, earned All-Cape League Team Honors with Chatham Anglers over the summer.

						Car	eer	Bat	ting	Red	ord									
Year	Team	AVG		AB																
2019	Great Lakes	.182	5	11	4	2	0	0	0	2	0	1	1	6	3	0	0	.474	.182	0
	AZL Dodgers	.077	5	13	1	1	0	0	0	0	0	0	2	1	2	0	0	.250	.077	0
Minor	League-1 year	.125	10	24	5	3	0	0	0	2	0	1	3	7	5	0	0	.371	.125	0

# **Career Transactions**

· June 8, 2019: Drafted in the first round (31st overall) out of the University of North Carolina

# Injured List

 $\cdot$  No Injuries at the Major League Level



# DAVIDSON

IF | 57

# @ mattdavidson\_24

Bats: Right Throws: Right
Height: 6-3 Weight: 230
Opening Day Age: 30

Born: March 26, 1991 in Yucaipa, CA

Resides: Peoria, AZ

Acquired: Signed a minor-league free agent on February 16, 2021

ML Service: 3.112 ML Debut: August 11, 2013



\* In 2018 had 20 HR and three pitching apps for the White Sox, joining Babe Ruth (1919) and Shohei Ohtani (2018) as the only players in Major League history with at least 20 homers and 3 pitching apps in a season

\* Since the introduction of the designated hitter in 1973, is 1 of only 16 players to make at least three pitching apps in a season (2018, 2020) and 1 of only 3 players do it in more than 1 season (Vance Law, 1986 & 1987 and Hernan Perez, 2018 & 2019)...courtesy @EliasSports

\* In 2018 hit 7 of his 20 HR at KC's Kauffman Stadium, the most in a season by an opponent in the 46-year history of that ballpark

\* In a 14-7 WSox win on 3/29/18 at KC became the fourth player in Major League history with 3 HR on Opening Day (Tor's George Bell in 1988, Chc's Tuffy Rhodes in 1994, Det's Dmitri Young in 2005)...homered off Danny Duffy, Blaine Boyer and Brian Flynn

\* In 2017 ranked among American League rookie leaders in HR (2nd), slugging (4th) and runs scored (T8th)...was disabled for most of August 2017 after he was HBP on the right wrist by a Marcus Stroman pitch

\* In 2016 made 1 Major League appearance for the WSox, on 6/30 vs Min...in that 6-5 win, started at DH in his WSox debut and went 1-for-2 before he suffered a broken foot while running the bases...the next day had season-ending surgery

\* Made his Major League debut on 8/11/13 vs NYM and went 1-for-3, including a single off Jon Niese...hit his first career home run on 9/15 vs Col (off Wilton López)

\* In 2016 was a mid-season International League All-Star

\* In 2015 was an International League All-Star and participated in the home run derby in the Triple-A All-Star Game...led the International League in HR...was rated by Baseball America the best defensive third baseman in the IL after leading players at that position in fielding percentage (.971) and assists (281) and tying for the lead in double plays (94)

\* In 2013, for the U.S. team hit a 2-run HR to earn Most Valuable Player honors in the SiriusXM All-Star Futures Game at NYM's Citi Field...also was named to the mid-season Pacific Coast League All-Star team and won the Triple-A home run derby in his home park, in Reno

\* In 2012 was a Southern League All-Star and an Arizona Fall League Rising Star

\* In 2010 was a mid-season and post-season Midwest League All-Star

\* In 2009, at age 18 made his professional debut with Yakima of the Northwest League

\* Was selected by the Diamondbacks in the supplemental first round (35th overall) of the June 2009 first-year player draft...was signed by Jeff Mousser...was rated by Baseball America the third-best high school power hitter in that draft

# **Year-to-Year**

#### <u> 2020</u>

- \* In his first season in the Cincinatti organization made 22 apps and 10 starts (2gs at 1B, 8gs at DH)...made his first 2 starts at 1B and his last 8 starts at DH...went 5-for-11 with runners in scoring position
- \* Began the season on the Reds' 28-player roster and made all 22 of his apps before he was designated for assignment on 9/8, when C Tyler Stephenson was promoted...on 9/11 cleared waivers and accepted an outright assignment to the alternate training site

- \* Was on the Taxi Squad for the final road trip of the regular season, 3 games at MIN from 9/25-9/27
- \* Was not on the regular season-ending roster but was added for the Wild Card Series at ATL, along with OF Travis Jankowski
- During a season-high 4-game hitting streak from 8/7-8/21 produced all 3 of his HR and 9 of his 11 RBI عادة 4-
- \* His 3-run HR off Eric Lauer on 8/7 at MIL was his first homer since 2018 and the 50th home run of his career.
- \* With 2 outs in the sixth inning of the 4-2 win on 8/21 at STL produced a pinch-hit grand slam off Tyler Webb that erased a 2-0 deficit...was his first career pinch-hit HR and second career grand slam...was the first pinch-hit grand slam by a Reds batter since Michael Lorenzen's on 6/30/18 vs MIL off Jacob Barnes...was the Reds' first pinch-hit grand slam to win a game since Wily Mo Peña's on 6/25/04 vs PIT off Mike González
- \* On Opening Day was added to the roster and started at DH in the 7-1 win vs DET...the next day went on the injured list after initially testing positive for COVID-19 and missed the next 5 games (7/25-7/30)
- \* Made 3 pitching apps (3.1 IP, 4 H, 2 ER, 2BB, 1K, 1HR), on 8/6 at Cle (13-0 loss), 8/30 vs Cubs (10-1 loss) and 9/1 vs StL (16-2 loss)...in 6 career pitching apps is 0-0, 2.84 (6.1 IP, 5H, 2ER, 3BB, 3K, 1HR, .217 OBA)
- \* Became only the third pitcher, since the introduction of the designated hitter in 1973, to make at least 3 pitching apps in more than 1 season (Vance Law, 1986 & 1987 and Hernan Perez, 2018 & 2019)...also made 3 pitching apps for the White Sox in 2018
- \* In the eighth and ninth innings of the 16-2 loss on 9/1 vs STL (2 IP, 3H, 2ER, 1BB, 1 HR), became the first Reds position player to pitch more than 1 inning since Kyle Farmer threw 1.1 innings on 8/8/19 vs Cubs and the first Reds position player to pitch 2.0 innings since Paul O'Neill did it on 6/19/1987 at ATL
- \* Celebrated his 29th birthday on 3/26, which was to have been 2020 Opening Day before the schedule was adjusted because of the COVID-19 pandemic
- \* With 2 outs in the top of the seventh inning of Game 1 of the Wild Card Series at ATL, pinch hit with runners on first and third...was at the plate when Aristides Aquino was caught stealing in an inning-ending rundown between third base and home plate...the 13-inning, 1-0 loss was the longest 1-0 game in Postseason history. \* On 10/14 cleared waivers and was outrighted to Louisville...on 10/16 elected free agency 2019
- \* Was a non-roster invitee to the Rangers' Major League spring training camp
- \* Spent the season at Class AAA Nashville, where he ranked among the Pacific Coast League leaders in HR (33, T-6th), RBI (101, T-6th), extra-base hits (57, T-16th) and total bases (247, 15th).
- \* For the Sounds made 70 apps at 1B and 27 apps at 3B
- \* Following the season became a free agent...on 1/2/20 was signed by the Reds to a minor league contract with an invitation to Major League spring training camp

Set career highs in 2B (23), BB (52), and R (51), ranking among team leaders in BB (2nd), AB/RBI (3rd, 7.00), HR (T3rd, 20), RBI (4th, 62), and 2B (5th)... entered season with 29 BB in his ML career...his 165 SO were 7th-most in the A.L...hit 9 HR in his 1st 21 G through 4/27, then hit 11 HR in final 102 G...posted multi-HR games in 3 of his 1st 4 G at KC in March/April (see below)...hit 2nd career walk-off HR on 9/3 vs. DET (Shane Green)...hit 15 of his 20 HR on the road...careerhigh 8-G hit streak, 8/28-9/4 (.414, 12-29)...on DL, 5/25-6/3 with back spasms...also missed 4 G from 9/10-14 with leg soreness...made 117 total starts as DH (64), 1B (41), and 3B (12)...was not tendered a contract offer by the CWS on 11/30, making him a free agent.

American League Leaders (Rookies): 2nd-HR (26): 4th-SLG (.452): 5th-RBI (68): T8th-Runs (43)...His 26 home runs ranked second among American League rookies and were the fourth-highest total in White Sox history by a rookie behind José Abreu (36 in 2014), Ron Kittle (35 in 1983) and Zeke Bonura (27 in 1934) ... finished second on the team in homers behind Abreu (33)...Batted .245 (59-241) with 18 home runs and 42 RBI in the first half, compared to .185 (32-173) with eight homers and 26 RBI after the break ... his 18 first-half homers tied Kittle (1983), Carlos May (1969) and Bonura (1934) for second-most in Sox history by a rookie... Made his first career Opening Day roster ... reached base three times, including his first career triple and an estimated 442-foot home run, in his first start of the season on 4/6 vs. Detroit ... the homer was his first since 9/22/13 at Colorado (with Arizona)...Became the first White Sox to record a triple and homer in his season debut since Wayne Nordhagen in 1980...Recorded his first pinch hit of the season, and second of his career, on 4/11 at Cleveland ... drove in both Chicago runs with a second-inning double in a 2-1 victory on 4/12 at Cleveland... Snapped a 1-1 tie with a game-winning, solo home run in the seventh inning on 4/14 at Minnesota ... marked his first career go-ahead homer in the seventh or later ... tied the game with a sacrifice fly in the eighth inning on 4/16 at Target Field. Fell a triple shy of the cycle and matched his career highs with three hits and four RBI on 4/24 vs. Kansas City...Was 0-17 with three walks over a span of six games from 4/25-5/3 ... snapped the stretch by going 2-3 with a solo homer and two runs scored on 5/4 at Kansas City...Hit a career-high two doubles on 6/2 vs. Detroit ... batted .378/.404/.933 with four doubles, seven home runs, 11 RBI, seven multihit efforts and a 1.338 OPS from 6/12-23 (11 games)...Homered in four consecutive games for the first time in his career from 6/12-15 vs. Baltimore ... became the first White Sox to accomplish the feat since Alex Ríos from 4/5-9/13...Connected on his first career grand slam and matched his career high with four RBI on 6/13 vs. the Orioles ... the grand slam was the first by the White Sox in 2017 ... fell a triple shy of hitting for the cycle on 6/22 at Minnesota...Hit his 18th home run on 7/5 at Oakland, tied with Bonura (1934), Kittle (1983) and May (1969) for the second-most by a White Sox rookie in the first half ... José Abreu owns the record with 29 in 2014...Hit a solo home run in the eighth on 7/24 at the Cubs, extending the Sox lead to 3-1 ... the home run travelled an estimated distance of 476 feet per MLB Statcast...Connected on his 20th home run on 7/29 vs. Cleveland ...hit his first career game-ending homer on 7/30 vs. the Indians, a two-run shot in the ninth....Recorded a game-ending,

RBI single in the ninth on 7/31 vs. Toronto, completing a six-run comeback for the Sox ... also hit his 22nd home run of the season...Became the first White Sox to record consecutive walkoff RBI since Tony Graffanino from 9/21-22/01 vs. Kansas City, and first with back-to-back game-ending hits since Dave Martinez from 5/9-10/97 vs. Oakland (STATS LLC).... Was on the 10-day disabled list from 8/4-24 with a right wrist contusion suffered on 8/1 vs. Toronto when he was hit by a Marcus Stroman pitch ... appeared in one injury rehab game with Class AAA Charlotte....Batted .154 (16-104) with three home runs and 14 RBI over his final 28 games of the season ... matched his career high with three hits on 9/14 at Detroit ... drove in three runs on 9/5 vs. Cleveland, 9/14 at Detroit and 9/22 vs. Kansas City...Participated in a hitters minicamp in Glendale in January.

Spent most of the season with Class AAA Charlotte before suffering a season-ending injury in his only game with Chicago. Was recalled from Charlotte on 6/30 ... made his White Sox debut that afternoon as the starting DH, going 1-2 with a RBI before suffering a broken right foot while running the bases. Was placed on the 15-day disabled list on 7/1 ... underwent successful surgery on 7/1 at Rush University Medical Center ... was transferred to the 60-day disabled list on 7/17. Appeared in 75 games with the Knights and was named to the Triple-A All-Star Team ... was tied for the International League lead in doubles (20) and ranked fifth in RBI (46) at the time of his promotion. Hit seven of his 10 home runs off right-handers, and batted .312/.393/.532 vs. left-handers ... his average increased every month: .214 in April, .269 in May and .313 in June. Played in 66 games at third base, six at first and one at DH. Hit three doubles on 4/25 at Toledo ... connected on two home runs and drove in four on 5/13 vs. Durham and added three doubles the follownig day against the Bulls ... went 3-5 with two doubles and four RBI on 5/19 at Gwinnett. Compiled an eight-game hitting streak from 6/21-28 before being recalled (four straight multihit efforts from 6/23-26) ... homered and drove in six runs in a doubleheader on 6/28 vs. Durham, his final day with Charlotte. Was reinstated from the 60-day disabled list on 11/3. Entered the season ranked by MLB.com as the 18th-best prospect in the White Sox organization.

- \* Led the International League with 23 homers and ranked second in walks in his second year with Class AAA Charlotte.
- \* Ranked among the Knights team leaders in runs scored (1st, 63), walks (1st, 62), hits (2nd, 107) and RBI (2nd, 74).
- \* Was named by Baseball America as the Best Defensive third baseman in the IL ... led all IL third baseman in fielding percentage (.971) and assists (281) and tied for the lead in double plays (94).

Was selected to the IL All-Star team and participated in the Triple-A All-Star Game Home Run Derby. Hit 14 homers off RHP, compared to nine vs. LHP.

Batted .221 (73-331) with 14 homers, 47 RBI and a .709 OPS in the first half (.173/9 HR/27 RBI after the break). Hit a season-high .260 (19-73) with five homers and 14 RBI in 19 April games.

Made two appearances each at first base and shortstop ... started 11 games as the designated hitter, batting .244 (10-41) with two homers and eight RBI.

Homered in consecutive games on 4/29-30, 5/25-26 and 6/20-21 ... recorded six RBI on 4/29 vs. Toledo. Hit safely in eight consecutive games from 5/11-18, going 10-32 (.313) with four RBI.

Recorded multihomer games on 6/21 vs. Indianapolis and 9/2 vs. Durham.... registered a season-high four hits vs. the Indians and four RBI vs. the Bulls.

#### 2014

Spent the season with Class AAA Charlotte in his first season in the White Sox organization ... ranked fourth in the International League with 20 home runs...Appeared in 111 games at third base, 17 as the designated hitter and two at shortstop...Fifteen of his 20 home runs were off right-handers...Went 3-3 with two doubles and a RBI in his Knights debut as the Opening Day third baseman on 4/3 at Norfolk...Recorded a multihomer game on 6/30 vs. Gwinnett, including a two-run, game-ending shot in the 10th inning...Compiled a season-high, eight-game hitting streak from 7/6-17, going 11-34 (.324) with a double, three home runs and seven RBI... Homered in back-to-back games on 7/13-14...Made his first career appearance and start at shortstop on 7/12 vs. Syracuse ... also started at short on 8/3 at Gwinnett...Entered the season ranked by Baseball America as the No. 4 Prospect in the Sox organization ... also rated by MLB.com as the No. 80 Prospect overall in baseball... White Sox acquisition recommended by Bill Young, Joe Butler and Kevin Bootay.

Spent most of the season with Class AAA Reno but appeared in 31 games over two stints with Arizona ... made 20 starts at third base ... his contract was purchased from Reno on 8/11 ... made his major-league debut that night vs. the Mets and recorded his first hit, a single off Jonathan Niese ... collected his first RBI on 8/14 vs. Baltimore ... was optioned back to the Aces on 8/26 and recalled on 9/3 for the remainder of the season ... compiled a .974 fielding percentage (1 E/39 TC) ... batted .324 (11-34) with five doubles, three home runs and nine RBI over his final 13 games of the season ... hit all three of his home runs during an eight-day span from 9/15-22, including the first of his career on 9/15 vs. Colorado (off Wilton Lopez) ... hit a three-run homer on 9/21 at Colorado and went 2-4 with a double, home run and four RBI the next night against the Rockies ... appeared in 115 games with Reno ... was named to the Pacific Coast League midseason All-Star Team ... played for Team USA at the All-Star Futures Game at Citi Field on 7/14 ... earned Most Valuable Player honors after hitting a go-ahead, two-run homer ... won the Triple-A All-Star Home Run Derby at Aces Ballpark ... recorded an 11-game hitting streak from 5/16-18 (.366, 15-41) ... entered the season ranked by Baseball America and MLB.com as the No. 4 Prospect in the Diamondbacks system ... also was cited by Baseball America as the Best Power Hitter in the organization and the 88th-Best Prospect overall ... acquisition was recommended by Bill Young, Joe Butler and Kevin Bootay.

#### 2012

Hit .261 (127-for-486) with 28 doubles, 23 home runs and 76 RBI in 135 games with Double-A Mobile...Named to the Southern League mid-and postseason All-Star Teams...Ranked among SL leaders in runs scored (2nd, 81), total bases (3rd, 228), home runs (4th), slugging percentage (5th, .469), walks (T-6th, 69) and doubles (T-8th)... Earned SL Batter of the Week for May 7-14...Played in just 11 games with Salt River in the Arizona Fall League due to a concussion...selected to participate in the Rising Stars Game but did not play due to injury...Entered the season rated by MLB.com and Baseball America as the D-backs' No. 5 Prospect.

Spent the entire season with Single-A Visalia and hit .277 (148-for-535) with 39 doubles, 20 home runs and 106 RBI in 135 games...Ranked among California League leaders in doubles (2nd), games played (T2nd), extra-base hits (6th, 60), runs scored (T8th, 93), total bases (T8th, 249) and home runs (T10th)...played 66 games at first base, 56 at third and 12 as designated hitter...collected 38 RBI over a 30-game span from May 1-June 2... reached base safely in 21 consecutive games from May 3-26, batting .318 (27-for-85)...as selected by Baseball America as the No. 16 Prospect in the CL following the season...entered the year ranked by Baseball America as the No. 3 Prospect in the D-backs' organization and No. 7 by MLB.com.

Combined to hit .272 (132-for-486) with 36 doubles, 18 home runs and 90 RBI in 134 games between Single-A South Bend and Visalia...Named to the Midwest League mid/postseason All-Star Teams...Ranked among the ML leaders in slugging percentage (3rd, .504), RBI (17th), doubles (T9th, 35) and home runs (T10th, 16). Appeared in 72 games in his first professional season and batted .241 (65-for-270) with two homers and 28 RBI...Rated by Baseball America as the third-best high school power hitter in the Pre-Draft Best Tools Rankings.

# Personal

Matthew Glen Davidson...Attended Yucaipa (CA) High School...his brother, Kevin, in October 2016 was signed by the White Sox to a minor league contract... Was selected by the Diamondbacks in the supplemental first round (35th overall) of the June 2009 first-year player draft... was signed by Jeff Mousser...was rated by Baseball America the third-best high school power hitter in that draft ...

						Ca	reer	Bat	ting	Rec	ord									
Year	Team	AVG		AB																
2009	Yakima	.241	72	270	29	65	15	0	2	28	1	0	7	21	75	0	2	.312	.391	13
2010	South Bend	.289	113	415	58	120	35	3	16	79	0	4	13	43	109	0	2	.371	.504	16
	Visalia	.169	21	71	6	12	1	0	2	11	0	0	1	12	25	0	0	.298	.268	1
2011	Visalia	.277	135	535	93	148	39	1	20	106	0	8	11	52	147	0	1	.348	.465	16
2012	Mobile	.261	135	486	81	127	28	2	23	76	0	5	15	69	126	3	4	.367	.469	28
2013	Reno	.280	115	443	55	124	32	3	17	74	0	6	5	46	134	1	0	.350	.481	17
	ARIZONA	.237	31	76	8	18	6	0	3	12	0	0	1	10	24	0	1	.333	.434	1
2014	Charlotte	.199	130	478	59	95	18	0	20	55	1	3	8	49	164	0	0	.283	.362	15
2015	Charlotte	.203	141	528	63	107	22	0	23	74	1	4	7	62	191	1	0	.293	.375	10
2016	Charlotte	.268	75	284	35	76	20	0	10	46	2	3	5	32	86	0	0	.349	.444	8
	CHICAGO- AL	.500	1	2	1	1	0	0	0	1	0	0	0	0	1	0	0	.500	.500	0
2017	Charlotte	.000	1	3	0	0	0	0	0	0	0	0	0	0	3	0	0	.000	.000	0
	CHICAGO-AL	.220	118	414	43	91	16	1	26	68	0	5	5	19	165	0	1	.260	.452	7
2018	CHICAGO-AL	.228	123	434	51	99	23	0	20	62	0	3	7	52	165	0	0	.319	.419	4
2019	Nashville	.264	124	469	74	124	24	0	33	101	0	4	13	42	151	1	0	.339	.527	7
2020	CINCINNATI	.163	20	43	3	7	1	0	3	11	0	0	0	4	13	0	0	.234	.395	0
Minor	League - 10 years	.251	1062	3982	553	998	234	9	166	650	5	37	85	428	1211	6	9	.333	.439	131
Major	League - 4 years	.223	293	969	106	216	46	1	52	154	0	8	13	85	368	0	2	.292	.433	12

# Career Single-Game Bests

Most Hits: 3, (9x), last, August 31, 2018 vs. BOS Most RBI: 5, March 29, 2018 at KC Most Home Runs: 3, March 29, 2018 at KC Most Runs Scored: 4, (2x), last, April 5, 2018 vs. DET Most Stolen Bases: --Most Walks: 3, April 10, 2018 vs. TB
Longest Hitting Streak: 8 games, August 28 - Sept. 4, 2018
Grand Slams: 2 (last, August 21, 2020 at STL)

		(	Career Field	ling Record			
Position	PCT	G	PO	А	Е	TC	DP
First Base	.988	66	485	21	6	512	36
Third Base	.958	68	39	99	6	144	15

#### **Career Transactions**

June 9, 2009: Drafted by the Arizona Diamondbacks in the 1st round (35th pick) of the 2009 amateur draft. Player signed June 15, 2009.

- · December 16, 2013: Traded by the Arizona Diamondbacks to the Chicago White Sox for Addison Reed
- · February 7, 2019: Signed as a Free Agent with the Texas Rangers.
- · January 2, 2020: Signed as a Free Agent with the Cincinnati Reds.
- $\cdot$  February 16, 2021: Signed as a Free Agent with the Los Angeles Dodgers

#### Injured List

- · July 1 November 3, 2016 (broken right foot)
- · August 8-25, 2017 (right wrist contusion)
- · May 28 June 4, 2018 (back spasms)
- · July 25 31, 2020 (undisclosed)



# Omar ESTEVEZ

IF | 41

# @omar\_estevez\_

Bats: Right Throws: Right
Height: 5-10 Weight: 190
Opening Day Age: 23

Born: February 25, 1998 In Matanzas, Cuba

Resides: Miami, FL

Acquired: Signed as an International Free Agent On November 21, 2015



# Career Highlights

- Middle infielder enters his sixth season with the Dodgers and his third big league camp…owns a career .268/.322/.405 line with 125 doubles, seven triples, 34 homers and 231 RBI across 460 games
- \* Wrapped his 2019 season posting career marks in average (.292) and OBP (.353), accompanied by 26 doubles, six homers, 39 RBI and .429 slugging percentage
- \* Named an Arizona Fall League Rising Star after slashing .247/.330/.273 and ranking among the top Glendale Desert Dogs in runs (3rd, 9), hits (2nd, 19), doubles (10th, 2), RBI (10), walks (5th, 9) and total bases (7th, 21)
- \* Received MiLB.com Texas Player of the Month honors during his April 2019 campaign, when he roped eight doubles, a pair of homers and 12 RBI at a .385/.449/.564 clip
- \* 2018 Mid-Season California League All-Star
- \* Capped his 2018 campaign collecting a hit in 25 consecutive games from Aug. 7 to Sept. 3...batted .355 (39-for-(10) with 13 doubles, four homers and 24 RBI during the stretch

# **Year-By-Year**

#### 2020

Spent part of the season at the alternate site on the USC Campus

### 2019

- \* Played the majority of his 2019 season with Double-A Tulsa, where he slashed .291/.352/.431 with 24 doubles, six homers and 36 RBI in 83 games with the Drillers
- \* Paced the squad and finished ninth in the Texas League with 24 doubles and ranked among the top Drillers in RBI (7th, 36) and total bases (5th, 129)
- \* Played in the Arizona Fall League for the Glendale Desert Dogs and garnered AFL Rising Star honors after batting .247/.330/.273 and ranking among the top Glendale Desert Dogs in runs (3rd, 9), hits (2nd, 19), doubles (10th, 2), RBI (10), walks (5th, 9) and total bases (7th, 21)

Collected MiLB.com Texas Player of the Month honors after slashing .385/.449/.564 with eight doubles, a pair of homers and 12 RBI across 20 games...named Texas League Player of the Week on Aug. 11 after going 10-for-21 with a pair of doubles and homers, four RBI and four multi-hit efforts during the stretch...began the season on an eight-game hitting streak from April 4 – 12...batted .417 (15-for-36) with four doubles, a homer, seven RBI and six multi-hit efforts...also registered a nine-game hitting streak on July 30 - Aug. 8, where he went 14-for-35 (.400) with a double, three homers and six RBI...hit .312 with 13 doubles, five homers and 20 RBI in 43 home games, compared to his .269 clip on the road...placed on the seven-day injured list on May 15 and made a rehab assignment with AZL Dodgers on June 24...played seven games with AZL Dodgers Mota and drove in a trio of runs on a pair of doubles and six hits...rated as the Dodgers' 15th best prospect by MLB.com

#### 2018

- \* Spent his 2018 campaign with Advanced-A Rancho Cucamonga, slashing .258/.336/.456 with career highs in runs (87), doubles (43), home runs (15), RBI (84) and slugging over 128 games
- \* Paced the California League in runs and doubles and ranked third in RBI...sat among the top of the club in homers (6th), walks (4th, 45) and total bases (3rd, 235)

\* Ended the regular season collecting a hit in 25 consecutive games from Aug. 7 to Sept. 3...batted .355 (39-for-110) with 13 doubles, four homers and 24 RBI during the stretch

Led the team in appearances at both shortstop and second base...played in 74 games at short and posted a .955 fielding percentage with 13 errors in 288 chances; and 47 games at second base with a .970 fielding percentage with six errors in 202 chances...progressed offensively as the season went on, hitting .308/.374/.515 in the second half with 25 doubles, 10 home runs and 51 RBI; compared to his .245/.293/.394 pre All-Star break mark...collected 65 RBI with runners in scoring position, and hit.282/.341/.449 with three home runs, 15 doubles and a triple in those situations...hit two home runs in a game for the first time in his career on July 5 against San Jose...ended the night going 2-for-5 with three runs scored and two RBI

# 2017

- \* Played his first full professional season with Advanced-A Rancho Cucamonga, where he ranked among the top Quakes in runs (4th, 56), hits (3rd, 117), doubles (2nd, 24), RBI (4th, 47), walks (7th, 33) and total bases (4th, 159) with a .256/.309/.348 slashline
- \* Enjoyed the road, where he hit .277 with 17 doubles, three homers and 28 RBI across 62 games, compared to his .234 clip at home with seven doubles, three triples, a homer and 19 RBI in 58 games
- \* Played 98 games at shortstop with a .962 fielding percentage, including 123 putouts and team-leading 236 assists in 373 total chances...also played 22 games at second base and posted a .974 fielding percentage

Collected a 10-game hitting streak from May 31- June 10...went 15-for-46 (.326) with a pair of doubles, a homer, five RBI and four multi-hit efforts during the span...amassed 10 games collecting three or more hits and totaled 31 multi-hit efforts in 120 games...followed it up registering an eight-game streak from July 24 – Aug. 1 and ended the season collecting a hit in 11 consecutive games...went 15-for-45 (.333) with a trio of doubles and six RBI during the span

### 2016

- \* Spent his rookie season with Single-A Great Lakes and slashed .255/.298/.389 with 32 doubles, a pair of triples, nine homers and 61 RBI across 122 games
- \* Registered a hit in 13 consecutive games from July 2 to July 15...went 18-for-50 (.360), including four doubles, four homers and 13 RBI...during the span, connected on three doubles in a 3-for-4 effort on July 3... also amassed a three RBI and four RBI game

On Aug. 11, launched a grand slam in the ninth inning to put the Loons in position to force extra innings and eventually walk-off Lake County in an 11-10 victory...ended the night going 3-for-5 with a double, and accounted for half the Loons' run production with five RBI

# Personal

Omar Estevez...born Feb. 25, 1998 in in Matanzas, Cuba...played in the Cuban National Series during the 2014-15 season...slashed .213/.264/.313 with a pair of doubles, two homers and eight RBI over 51 games... signed a Minor League free agent contract on Nov. 21, 2015

						Car	eer	Bat	ting	Rec	ord									
Year	Team	AVG		AB			2B	3B	HR	RBI	SH	SF	HP	BB	SO	SB	CS	OBP	SLG	Е
2016	Great Lakes	.255	122	471	46	120	32	2	9	61	2	4	5	26	121	3	6	.298	.389	16
2017	Rancho Cucamonga	.256	120	457	56	117	24	3	4	47	3	4	4	33	97	2	2	.309	.348	16
2018	Rancho Cucamonga	.278	128	515	87	143	43	2	15	84	2	10	5	45	138	3	1	.336	.456	19
2019	Tulsa	.291	83	299	34	87	24	0	6	36	1	5	0	31	70	0	2	.352	.431	15
	AZL Mota	.300	7	20	7	6	2	0	0	3	0	0	0	2	8	0	0	.364	.400	0
Minor	League-4 years	.268	460	1762	230	473	125	7	34	231	8	23	14	137	434	8	11	.322	.405	66

#### **Career Transactions**

No Injuries at the Major League level

**Injured List** 

· November 21, 2015: Signed as an international free agent



# Tim

# **FEDEROWICZ**

#### @fedx19

Bats: Right Throws: Right
Height: 5-10 Weight: 215
Opening Day Age: 33
Born: August 5, 1987 in Erie, PA



C |18

Resides: Erie, PA

Acquired: Signed as a Free Agent on December 16, 2020

ML Service: 3.158

ML Debut: September 11, 2011

# Career Highlights

- \* Returns to Los Angeles after playing parts of four Major League seasons with Chicago (NL, 2016), San Francisco (2017), Houston (2018), Cincinnati (2018) and Texas (2019)
- \* Owns a .192 average with 19 doubles, 12 homers and 39 RBI over eight Major League seasons, including his first four with the Dodgers
- \* In 89 career Major League games with the Dodgers from 2011-14, owns a .194 average with five home runs and 22 RBI
- \* Owns a career .224 batting average over 80 games on the road compared to his .164 average over 83 games at home
- \* Has thrown out 23 of 84 (27.4%) attempted base stealers at the Major League level
- \* Hit his first career Major League home run on June 1, 2013 in Colorado off Jhoulys Chacin in the third inning
- \* Owns a career .288 batting average with 97 home runs and 495 RBI in 12 minor league seasons with Boston (2008-11), Los Angeles (NL, 2011-14), San Diego (2015), Chicago (NL, 2016), San Francisco (2017), Houston (2018), Cincinnati (2018), Cleveland (2019) and Texas (2019), including a .297 batting average, 69 home runs and 306 RBI to go along with a .367 on-base percentage and a .487 slugging percentage in parts of nine seasons at the Triple-A level
- \* Has thrown out 36.2 percent (251 of 694) of would-be base stealers in his Minor League career
- \* Selected as a 2012 mid-season All-Star and to the All-Pacific Coast League team after batting .294 with a teamhigh 34 doubles (12th, PCL), 11 home runs and 76 RBI in 115 games for the Isotopes...his 76 RBI were a career high... led the PCL in caught-stealing percentage at 39%
- \* Acquired by the Dodgers at the 2011 Trade Deadline along with RHP Stephen Fife and RHP Juan Rodriguez from Boston in exchange for OF Trayvon Robinson
- \* In 2011, combined to hit .287 with 27 doubles, 14 home runs and 69 RBI with Boston's Double-A Portland and Albuquerque, including a .325 batting average with six homers and 17 RBI in 25 games with the Isotopes following the trade, to earn his first Major League call-up in September
- \* Made his Major League debut on Sept. 11, 2011 as a pinch-hitter at San Francisco, striking out in his only at-bat
- \* Collected his first Major League hit in his first big league start on Sept. 15, 2011 vs. Pittsburgh with a single off Ross Ohlendorf
- \* Rated by Baseball America as the best defensive catcher in the Red Sox organization in both 2009 and 2010
- \* Led all Red Sox farmhands in 2009 with a .305 average while tallying 14 homers and 58 RBI between Single-A Greenville and Single-A Salem...earned a selection as a midseason South Atlantic League All-Star after hitting a league-leading .345 (78-for-226) with 10 home runs and 34 RBI in the season's first half
- \* Originally selected by the Boston Red Sox in the seventh round of the 2008 First-Year Player Draft

# **Year-By-Year**

#### 2020

\* Spent the season at Texas' alternate training site

# 2019

- \* Traded by Cleveland to Texas for a player to be named later on June 7
- \* Played 26 games with Triple-A Columbus where he hit .278 with six doubles, a pair of home runs and 13 RBI

\* Appeared in 29 games with 23 starts behind the plate with a .981 fielding percentage (4 E/211 TC) for Texas...hit .160 with two doubles, four home runs and seven RBI

Went 2-for-3 with a homer and three RBI in his debut with Texas on June 8 vs. Oakland...continued to favor the road as he stroked .326 (15 H/46 AB) with six doubles, a homer and eight RBI away from Arlington, compared to his .227 average (10 H/44 AB) with one home run and five RBI at home...designated for assignment by Texas on Aug. 1 and outrighted to Triple-A Nashville on Aug. 3...recalled on Sept. 20...elected free agency on Nov. 4 and was resigned by the Rangers on Dec. 19

#### 2018

- \* Began the season with Triple-A Fresno and made two stints with Houston, turning in a .206 average (7 H/34 AB) with a trio of doubles and two RBI across 10 games before being designated for assignment on July 30 and signing a minor league contract with Cincinnati, where he spent the majority of the second-half with Triple-A Louisville
- \* Appeared in five games for Cincinnati at a .333/.429/1.000 clip with a double, home run and pair of RBI in six at-bats
- \* Combined to hit .297 (63 H/212 AB) with 19 doubles, seven homers and 31 RBI between Triple-A Fresno (38 G) and Louisville (23 G)

Stroked .447 (17-for-38) with a pair of doubles, three homers and 11 RBI over 10 games during April with Triple-A Fresno...played four innings at second base for Fresno and an inning up the middle with Louisville...signed a Minor League contract with Cincinnati on Aug. 2 and was assigned to Triple-A Louisville...tallied 169.0 innings (21 G, 170 TC) of errorless baseball behind the plate for the Bats...received a call-up on Sept. 4...elected free agency on Oct. 3 and signed a minor league contract with Cleveland on Feb. 14, 2019

# 2017

- \* Batted .231 (3-for-13) with a pair of home runs and three RBI across 13 games in two stints with San Francisco
- \* Played in 77 games with Triple-A Sacramento, where he ranked third among River Cat bats in average (.300, min 100 AB) and doubles (19) and sixth in home runs (9) and RBI (43)
- \* Tallied a .355 average (50 H/141 AB) with 16 doubles, five homers and 27 RBI across 38 games on the road, compared to his .246 average (35 H/142 AB) with three doubles, four home runs and 16 RBI at home with Triple-A Sacramento

Saw his best month of production as a River Cat in August, when he went 22-for-61 (.361) with four doubles and four home runs with 17 RBI and a pair of stolen bases...promoted from Triple-A Sacramento on April 11 when Buster Posey was placed on the seven-day IL with concussion symptoms...later designated for assignment on April 18 after Posey came off the IL...later recalled on Sept.1...elected free agency on Nov. 3 and signed a minor league contract with Houston on Dec. 11 with an invite to Spring Training

#### 2016

- · Played in 17 games, including 12 appearances (7 GS) behind the plate across two stints with Chicago (NL)...hit .194 (6 H/31 AB) with a pair of doubles and three RBI
- · Assigned to Triple-A lowa to begin the season...promoted to the big-league club on April 28 before being designated for assignment on June 17 and outrighted to lowa where he spent the balance of the season
- · Slashed .293/.352/.450 with 12 doubles, eight homers and 39 RBI across 65 games as an I-Cub
- · Tallied a hit in 13-consecutive games with Iowa from April 21 to July 9 and hit .432 (19-for-44) with six doubles and 10 RBI...elected free agency on Nov. 7 and signed a Minor League contract with San Francisco on Dec. 12 2015
- \* Underwent knee surgery to repair a lateral meniscus tear on March 13 at Scripps Clinic in La Jolla, CA
- \* Played in 27 rehab games between Single-A Fort Wayne (5 G) and Triple-A El Paso (22 G) and combined to hit .202 (19 H/94 AB) with five doubles, four home runs and nine RBI
- \* Elected free agency on Nov. 6 and signed a Minor League contract with Chicago (NL) with an invite to Spring Training on Jan. 14, 2016

#### 2014

- \* Played in 23 games in his fourth season with the Dodgers and hit .113 (8 H/71 AB) with a trio of doubles, one homer and five RBI
- \* Nabbed nine of 22 (40.9%) attempted base stealers across 22 games (19 GS)...ranked third among National League catchers in the category
- \* Optioned three times to Triple-A Albuquerque where he tallied a .328 average (98 H/299 AB) with 26 doubles, 14 homers and 48 RBI across 78 games

Collected a .983 fielding percentage (3 E/172 TC) with 150 putouts and 19 assists en route to his highest defensive WAR mark of his career (0.4)...defended at a .987 clip (7 E/539 TC) behind the dish for Triple-A Albuquerque across 601.0 innings in 69 games...threw out 45.5 percent (25 CS/55 SBA) of attempted base stealers...saw his best offensive stretch as an Isotope in August, hitting .347 (35 H/101 AB) with 12 doubles, four homers and 11 RBI... stroked .418 (38 H/91 AB) against PCL southpaws and .288 (60 H/208 AB) versus right-handers...traded to San Diego on Dec. 18 with RF Matt Kemp plus cash considerations for C Yasmani Grandal, RHP Joe Wieland and RHP Zach Eflin

#### 2013

- \* Made his first Opening Day roster and appeared in four stints for the Dodgers, batting .231 (37-for-160) with four homers and 16 RBI in 56 games in his third season
- \* Hit his first career Major League home run on June 1, 2013 in Colorado off Jhoulys Chacin in the third inning
- \* Threw out 9-of-33 (27.3 %) attempted base stealers and posted a catcher ERA of 3.59

In his 42 starts behind the plate, Los Angeles went 24-18...made his first career appearance at first base on July 10 at Arizona...finished the season strong, batting .276 (21-for-76) with a homer, four doubles and four RBI in his last 25 games since July 20 (Dodgers, 17-8)...thrived on the road, posting a .289 (24-for-83) average with three homers, five doubles and 10 RBI in 28 games away from Dodger Stadium...batted .303 (10-for-33) in 10 games in August... in 21 games at Triple-A Albuquerque, batted .418 with eight home runs, 25 RBI, a .500 on-base percentage and an .848 slugging percentage...named the Pacific Coast League Player of the Week for April 29-May 5 after hitting .571 (12-for-21) with six runs, three doubles, a triple, three homers and 10 RBI across six games...made the Dodgers' postseason roster for the National League Division and Championship series but did not play

### 2012

- \* Appeared in three games with the Dodgers, going 1-for-3 after being called up on Sept. 1...made his only start behind the plate in the Dodgers' season finale on Oct. 3
- \* Selected to the 2012 All-Pacific Coast League team after batting .294 with a team-high 34 doubles (12th, PCL), 11 home runs and 76 RBI in 115 games for the Isotopes
- \* Was the starting catcher for the PCL in the Triple-A All-Star Game, batting .301 with 21 doubles, seven homers and 48 RBI before the All-Star break

Led the PCL in caught-stealing percentage at 39 percent...batted .376 (44-for-117) against left-handers with the Isotopes...had his best month of the season in August, when he batted .345 (30-for-87) with 10 doubles, a homer and 18 RBI in 26 games

#### 2011

- \* Acquired from Boston at the July 31 trade deadline in a four-player deal that also brought the Dodgers Minor Leaguers Juan Rodriguez and Stephen Fife in exchange for Trayvon Robinson
- \* Recalled by Los Angeles on Sept. 6 and made his Major League debut as a pinch-hitter at San Francisco on Sept. 11, striking out in his only at-bat...at the time of his promotion, he was batting .325 with six homers and 17 RBI in 25 games with Triple-A Albuquerque
- \* Made his first big league start on Sept. 15 at Dodger Stadium where he went 1-for-2, singling off Pittsburgh's Ross Ohlendorf for his first Major League hit

Finished the season going 2-for-13 (154) in seven games, including four starts behind the plate with the Dodgers... cut down two of five attempted base stealers (40%) in the Majors...hit .287 with 14 home runs and 69 RBI to accompany a .357 on-base percentage over a 115 games spent between Albuquerque and Boston's Double-A Portland..matched his career high in homers (14) and set new career bests in RBI (69), runs scored (63), walks (47) and games played (115)...threw out a combined 33.3 percent (36-of-108) of would-be Minor League base stealers... named by Baseball America as the Dodgers' best defensive catcher and the organization's 10th-best prospect after the season...third consecutive season of being named an organization's best defensive catcher by the publication

# <u>2010</u>

- \* Batted .251 with four home runs and 61 RBI in a career-high 109 games with Boston's Single-A Salem
- \* Ranked third in the Carolina League and fifth overall in Boston's farm system with 34 doubles
- \* Threw out 30 of 90 (33.3%) attempted base stealers, tied for the second-best percentage among qualifying CL catchers

Hit .341 with four doubles, two homers and 13 RBI during a career-long 10-game hitting streak on June 8-19...ripped his first career grand slam and knocked in five RBI on June 8...tabbed as the best defensive catcher in the Red Sox system by Baseball America following the season

#### 2009

- \* Began the season with Single-A Greenville, but was promoted to Salem after leading the South Atlantic League in average (.345) and home runs (10) in the first half...named a mid-season South Atlantic League All-Star
- \* Combined to lead Red Sox farmhands with a .305 batting average while tallying 14 homers and 58 RBI
- \* Received South Atlantic League Player of the Week honors for June 15-21 after batting .529 (9-for-17) with six runs scored, three doubles a home run and four RBI during that span

Selected as the Red Sox Minor League Defensive Player of the Month for June...cut down 18 of 53 (34.0 %) attempted bases stealers throughout the season...after the season, rated as the Best Defensive Catcher in the Red Sox farm system and ranked as the South Atlantic League's 15th-best prospect by Baseball America

# 2008

- \* Made his professional debut with the Short-Season Lowell Spinners
- \* Tied for second on the club with 10 stolen bases
- \* Threw out attempted base stealers at 41 precent rate (16-for-39)

- \* Finished the season collecting hits in nine of his final 11 games, including a seven-game hit streak from Aug. 23-30
- \* Named Minor League Defensive Player of the Month for August/September

# **Personal**

Timothy Joseph Federowicz...pronounced fehd-er-oh-VICH...participated in the Dodgers' 2013 Pitching in the Community Caravan...hit .319 with 21 home runs and 175 RBI over his three year career (2006-08) with the University of North Carolina-Chapel Hill...reached the College Baseball World Series finals twice in his collegiate career (2006 and 2007) but fell both times to Oregon State...was a 2006 baseball Freshman All-American and was a member of the 2006 All-College World Series team..was a member of the U.S. National team that won the 2006 FISU World Championship in Havana, Cuba...was a two-time all-conference player as a catcher for Apex High School (NC)...played both baseball and basketball in high school...originally selected by the Boston Red Sox in the seventh round of the 2008 First-Year Player Draft.

						Cai	reer	Bat	ting	Rec	ord									
Year	Team	AVG	G	AB	R	Н	2B	3B	HR	RBI	SH	SF	HBP	BB	SO	SB	CS	OBP	SLG	Е
2008	Lowell	.244	36	127	14	31	6	0	1	15	0	2	0	19	24	10	3	.338	.315	2
2009	Greenville	.345	55	226	34	78	19	0	10	34	0	2	4	15	42	1	0	.393	.562	6
	Salem	.257	51	187	18	48	13	0	4	24	1	3	1	5	22	1	0	.276	.390	3
2010	Salem	.253	109	407	47	103	34	1	4	61	0	5	2	43	861	1	1	.324	.371	6
2011	Portland	.277	90	339	46	94	20	0	8	52	0	0	3	32	63	1	0	.338	.407	10
	Albuquerque	.325	25	83	17	27	7	0	6	17	0	2	2	15	20	0	0	.431	.627	0
	LOS ANGELES	.157	7	13	0	2	0	0	0	1	0	0	1	2	4	0	0	.313	.154	1
2012	Albuquerque	.294	115	412	71	121	34	1	11	76	1	7	3	52	91	0	1	.371	.461	12
	LOS ANGELES	.333	3	3	0	1	0	0	0	0	0	0	0	1	2	0	0	.500	.333	0
2013	Albuquerque	.418	21	79	20	33	8	1	8	25	2	2	1	14	26	0	0	.500	.848	0
	LOS ANGELES	.231	56	160	12	37	8	0	4	16	2	1	0	10	56	0	0	.275	.356	5
2014	Albuquerque	.328	78	299	51	98	26	0	14	48	0	2	2	26	66	1	0	.383	.555	7
	LOS ANGELES	.113	23	71	2	8	3	0	1	5	2	1	1	3	18	0	0	.158	.197	3
2015	Fort Wayne	.313	5	16	3	5	1	0	1	3	0	0	0	2	7	0	0	.389	.563	0
	El Paso	.179	22	78	11	14	4	0	3	6	0	0	0	5	19	0	0	.229	.346	1
2016	lowa	.293	65	229	25	67	12	0	8	39	0	2	4	18	51	3	0	.352	.450	4
	CHICAGO	.194	17	31	3	6	2	0	0	3	0	1	0	1	12	0	0	.212	.258	1
2017	Sacramento	.300	77	283	34	85	19	0	9	43	0	1	0	30	65	3	0	.366	.463	6
	SAN FRANCISCO	.231	13	13	3	3	0	0	2	3	0	0	0	1	4	0	0	.286	.692	0
2018	Fresno	.328	38	134	24	44	13	0	6	22	0	0	1	16	27	0	0	.404	.560	4
	Louisville	.244	23	78	10	19	6	0	1	9	0	1	0	9	20	0	0	.318	.359	0
	HOUSTON	.206	10	34	4	7	3	0	0	2	0	0	0	1	13	0	0	.229	.294	1
	CINCINNATI	.333	5	6	1	2	1	0	1	2	0	0	0	1	3	0	0	.429	1.000	0
2019	Nashville	.140	16	57	5	8	0	0	1	8	0	2	0	4	16	0	0	.190	.193	0
	Col. Springs	.278	26	90	7	25	6	0	2	13	1	1	0	11	23	0	0	.353	.411	1
	TEXAS	.160	29	75	6	12	2	0	4	7	3	0	0	5	31	1	0	.213	.347	4
Major	League - 8 years	.192	163	406	31	78	19	0	12	39	7	3	2	39	143	1	0	.241	.328	15
Dodge	er Totals - 4 years	.194	89	247	14	48	11	0	5	22	4	2	2	16	80	0	0	.247	.300	9
Minor	League - 7 years	.286	614	2243	368	641	131	43	43	334	24	22	34	269	384	33	24	.368	.440	62

# **Career Single-Game Bests**

Most Hits: 3, August 7, 2013 at STL

Most RBI: 3, (4x), last, June 8, 2013 vs. OAK

Most Home Runs: 1, (12x), last, July 12, 2019 vs. HOU

Most Runs Scored: 2, (4x), last, July 3, 2019 vs. LAA

Most Stolen Bases: 1, July 28, 2019 at OAK Most Walks: 2, August 20, 2013 at MIA Longest Hitting Streak: 4 games, August 1 - 9, 2013 Grand Slams: ---

		C	areer Field	ding Record			
Position	PCT		P0			TC	DP
First Base		1	-	-	-	-	-
Catcher	.985	137	881	86	15	982	2
	Career Trans	sactions			Injur	ed List	

- Career Transactions

   June 8, 2013: Drafted by the Boston Red Sox in the 11th round of the 2013 amateur draft. Player signed June 13, 2013.
- November 13, 2015: Traded by the Boston Red Sox with Logan Allen, Javy Guerra and Manuel Margot to the San Diego Padres for Craig Kimbrel.
- $\cdot$  June 21, 2019: Signed as a Free Agent with the Arizona Diamondbacks.
- · January 13, 2020: Signed as a Free Agent with the Chicago Cubs.
- $\cdot$  December 16, 2020: Signed as a Free Agent with the Los Angeles Dodgers.

 $\cdot$  Has not been on the disabled list in the Major Leagues



# FEDUCCIA

C | 79

#### @feduccia\_7

Bats: Left Throws: Right
Height: 6-2 Weight: 215
Opening Day Age: 21

Born: June 5, 1999 in Lake Charles, LA

Resides: Lake Charles, LA

Acquired: Drafted in the 12th round of the 2018 First-Year Player Draft out

of LSU



# Career Highlights

- \* Former Louisiana State University backstop enters his first big league camp as a non-roster invitee
- In two minor league seasons, has a .278 batting average with four home runs and 43 RBI in 106 games ا
- th the minors, has combined to post a .383 on-base percentage, drawing 63 walks 436 plate appearances
- \* Batted .275 with a .380 OBP in 72 games in 2019 with Single-A Great Lakes and Single-A Advanced Rancho Cucamonga
- \* In his first pro season in 2018, combined to .287 with a .392 OBP in 34 games with Rookie-advanced Ogden and Single-A Great Lakes
- \* Selected by Los Angeles in the 12th round of the 2018 First-Year Player draft out of Louisiana State University

# **Year-By-Year**

#### 2020

- \* Did not participate in the 2020 season after the minor league season was canceled 2019
- \* Split the season between Advanced-A Rancho Cucamonga and Single-A Great Lakes, batting .275 with a five homers and 43 RBI.

# **Personal**

Hunter Feduccia...played one season at Louisiana State University after transferring from Division II LSU-Eunice, where he was the school's defensive player of the year in 2016-17...voted as the No. 4 pro prospect in the 2017 Northwoods League by Baseball America after batting .348 with seven homers and 41 RBI in 46 games with the Rockford (III.) Rivets...won three state championships at Barbe High School in Lake Charles, LA...selected by Los Angeles in the 12th round of the 2018 First-Year Player draft out of Louisiana State University.

						Car	eer	Bat	ting	Red	ord									
Year	Team	AVG		AB			2B	3B	HR	RBI	SH	SF	HBP	BB	SO	SB	cs	OBP	SLG	Е
2018	Ogden	.250	3	8	2	2	0	0	0	1	0	0	1	3	1	0	0	.500	.250	1
	Great Lakes	.290	31	100	6	29	6	0	0	9	1	2	1	15	31	1	0	.381	.350	5
2019	Great Lakes	.288	50	184	34	53	17	1	4	31	0	3	0	36	42	1	0	.399	.457	1
	Rancho Cucamonga	.239	22	71	8	17	1	1	0	12	2	0	0	9	19	1	2	.325	.282	5
Minor	League - 2 years	.278	106	363	50	101	24	2	4	53	3	5	2	63	93	3	2	.383	.388	12

# **Career Transactions**

#### · June 8, 2018: Selected in the 12th round of the 2018 First-Year Player Draft out of Louisiana State University

# **Injured List**

<sup>·</sup> Has not been on the disabled list in the Major Leagues



# Josiah GRAY

RHP | 83

# @jojo\_gray21

Bats: Right Throws: Right
Height: 6-1 Weight: 190
Opening Day Age: 23

Born: December 21, 1997 in New Rochelle, NY

Resides: New Rochelle, NY

Acquired: Trade from Cincinnati Reds on December 21, 2018

ML Service: 0.000



# Career Highlights

\* Enters his third season with the organization and fourth professional season

He is rated as the club's No.1 prospect by MLB.com and the 62nd ranked prospect in all of baseball

\* Named the Dodger's 2019 Minor League Pitcher of the Year after ranking among Dodger farmhands in wins (T-1st, 11), starts (T-1st, 25), innings (3rd, 130.0) and strikeouts (1st, 147) across three levels of the system

\* Named a 2018 Baseball America Rookie All-Star with Single-A Greeneville after turning in a 2-2 record with a 2.58 ERA and ranking third in starts (12) and fifth in strikeouts (59) in the Appalachian League

\* Selected in the second round of the 2018 First-Year Player Draft by Cincinnati

\* Owns a career 13-4 record and 2.37 ERA with 206 strikeouts across 38 games (37 GS) and 182.1 innings on the mound

# **Year-By-Year**

# 2020

Spent the entire campaign at the alternate site

#### 2019

- \* Named the organization's Minor League Pitcher of the Year after tying for the lead in wins with a combined 11-2 record and pacing all Dodger farmhands with 147 strikeouts against just 31 walks in 130.0 innings with a 2.28 ERA across three levels of the system
- \* Began the season with Single-A Great Lakes, where he logged five starts and allowed just five earned runs over 23.1 innings for a 1.93 ERA with 26 strikeouts against seven walks...ascended to Advanced-A Rancho Cucamonga on May 11 and continued to dominate to the tune of a 7-0 record and 2.14 ERA (16 ER/67.1 IP)...ranked sixth in the league with a 0.965 WHIP and posted a 6.15 strikeout-to-walk ratio after fanning 80 and allowing just 13 free passes
- \* Capped his 2019 campaign with a promotion to Double-A Tulsa on July 17... amassed a 3-2 record and 2.75 ERA across nine games (eight starts)

Notched a quality start in all 10 of his qualifying outings, including four shutouts...amassed nine games allowing one or fewer earned runs...went a season-high 7.0 innings five times and recorded a career-high nine strikeouts in four, 5.0-inning outings...lowered his ERA from 3.12 (12 ER/34.2 IP) to 1.10 (4 ER/32.2 IP) post All-Star break with Advanced-A Rancho...in his second outing of the season, tossed a perfect five frames and retired five with Great Lakes...went on to allow just one hit and fan seven in as many innings on July 12 with Rancho Cucamonga...saw a nine-game span with Rancho from May 29 to July 12 where he fanned 66 over 55.2 innings to average 10.67 strikeouts per nine innings

# <u> 2018</u>

- \* Spent the entirety of his first professional season with Cincinnati's Rookie-Level Greeneville, where he posted a 2-2 record and 2.58 ERA (15 ER/52.1 IP) in 12 games
- \* Honored as a Baseball America Rookie All-Star after ranking third in starts and fifth in strikeouts in the Appalachian League...sat among top Greeneville Reds in ERA (4th), innings (3rd) and WHIP (2nd, 0.879)

Acquired by the Dodgers on his birthday, Dec. 21, 2018, in exchange for Yasiel Puig, Matt Kemp, Alex Wood, Kyle Farmer and cash considerations

# **Personal**

Josiah Gray...born Dec. 21, 1997 in New Rochelle, NY...rated as the Dodgers' No. 4 prospect by MLB.com... played college baseball at LeMoyne College (NY), where he totaled just 13 starts, all in his junior year, across three seasons as a Dolphin...selected in the second round of the 2018 First-Year Player Draft by the Cincinnati Reds...acquired by the Dodgers on Dec. 21, 2018 in exchange for Yasiel Puig, Matt Kemp, Alex Wood, Kyle Farmer and cash considerations

					-	Car	eer F	itch	ning R	leco	rd								
Year	Team	W-L	ERA		GS	CG	SHO					ER	HR	НВ	BB	SO	WP	BK	AVG
2018	Greenville	2-2	2.58	12	12	0	0	0	52.1	29	17	15	1	2	17	59	5	0	.155
2019	Tulsa	3-2	2.75	9	8	0	0	0	39.1	33	14	12	0	3	11	41	3	0	.228
	Rancho Cucamor	nga 7-0	2.14	12	12	0	0	0	67.1	52	20	16	3	3	13	80	0	0	.209
	Great Lakes	1-0	1.93	5	5	0	0	0	23.1	13	5	5	0	1	7	26	0	1	.207
Minor	League- 2 years	13-4	2.37	38	37	0	0	0	182.1	127	56	48	4	9	48	206	8	1	.192

### **Career Transactions**

- · June 7, 2018: Drafted by the Cincinnati Reds in the 2nd round of the 2018 First Year Player Draft from Lemoyne College
- December 21, 2018: Traded by the Cincinnati Reds with Jeter Downs (minors) and Homer Bailey to Los Angeles Dodgers for Kyle Farmer, Matt Kemp, Alex Wood, Yasiel Puig and cash

### **Injured List**

· No Injuries at the Major League level





# Michael

# GROVE

**RHP | 78** 

# @ mgrove\_2

Bats: Right Throws: Right
Height: 6-3 Weight: 200
Opening Day Age: 24

Born: December 18, 1996 in Wheeling, WV

Resides: Wheeling, WV

**Acquired:** Drafted in the second round of the 2018 First-Year Player Draft

out of West Virginia University



# Career Highlights

\* He spent his first full season as a member of the Dodgers organization in 2019, going 0-5 with a 6.10 ERA (35 ER/51.2 IP) in 21 starts with Advanced-A Rancho Cucamonga

\* Played two seasons of collegiate baseball with West Virginia, posting a 5-5 record with a 3.13 ERA in 25 games (16 starts), allowing 74 hits and striking out 117 batters in 92.0 innings

\* As a Sophomore, he was named to the All-Big 12 Second Team and Academic All-Big 12 First Team after going 3-1 with a 2.87 ERA (15 ER/47.0 IP) and holding batters to a .174 average

\* Was limited to nine starts in 2017 before sustaining a season-ending arm injury that would result in Tommy John surgery

\* Was selected by the Dodgers in the second round of the 2018 Amateur Draft out of West Virginia

# **Year-By-Year**

# 2020

Spent the entire campaign at the alternate site

#### <u>2019</u>

Went 0-5 with a 6.10 ERA (35 ER/51.2 IP) and a 1.55 WHIP in 21 games with the Rancho Cucamonga Quakes (Advanced-A)...in 51.2 innings of work, he struck out 73 batters against 19 walks, averaging 12.8 strikeouts per nine innings

# **Personal**

Michael Grove... son of Jeff and Stephanie Grove...attended Wheeling Park High School (WV) where he recorded a 1.20 ERA with 54 strikeouts in 33.2 innings in 2014 while hitting .488 and was named to the 2014 West Virginia Sports Writer's Association All-State First Team

						Car	eer F	Pitch	ing R	eco	rd								
Year	Team	W-L	ERA	G	GS	CG	SHO	SV	IP	Н	R	ER							
2019	Rancho Cucamor	nga 0-5	6.10	21	21	0	0	0	51.2	61	37	35	7	1	19	73	7	0	.293
Minor	League - 1 year	0-5	6.10	21	21	0	0	0	51.2	61	37	35	7	1	19	73	7	0	.293

# **Career Transactions**

injurea Lis

June 6, 2018: Drafted in the second round of the 2018 First Year Player Draft out of West Virginia University

 $<sup>\</sup>cdot$  No Injuries at the Major League Level



# HOESE

IF | 63

#### @kody\_hoese

Bats: Right Throws: Right
Height: 6-4 Weight: 200
Opening Day Age: 23

Born: July 13, 1997 in Merrillville, IN

Resides: Merryville, IN

Acquired: Drafted in the first round (25th overall) of the 2019 First-Year

Player Draft



\* Rated the No.3 prospect in the Dodger organization by MLB.com and is the No. 9 ranked third baseman in MLB according to MLB.com

\* In his first season within the Dodger's organization in 2019, he ended the year with a .299/.380/.484 slashline with 5 home runs and 29 RBI in 41 games with the AZL Dodgers Mota and the Great Lake Loons

\* The 23-year old third basemen, has amasssed 41 hits, eight doubles, five homers and two triples in 41 career minor league games

\* Was the Dodgers first selection in the 2019 First-Year Player Draft out of Tulane University

# **Year-By-Year**

#### 2020

Spent the entire campaign at the alternate site

#### <u> 2019</u>

\* Split the three months between AZL Dodgers Mota and with the Great Lakes Loons...with the AZL Dodgers Mota, he had 56 at-bats, 20 hits, five doubles, one triple and three homers in 19 games...

#### **Personal**

Kody Michael Hoese...resides in Merrillville, IN with his family ...committed to play baseball at Tulane University in New Orleans, LA prior to signing with the Dodgers... While at Tulane he played a couple different positions, his freshmen year playing in 44 games with 32 starts (17 at short shop, 13 at third base and two at DH). Off the field that season, he was named 2016-17 American Athletic Conference All- Academic Team and the Tulane Athletics 3.0 Club for fall 2016. In his Sophomore season, he started all 58 games at third base hit .291 with 65 hits, 13 doubles, 5 home runs, two triples, 34 RBI, 34 runs, 21 walks, a .435 slugging percentage, .368 on base percentage... helped Griffith High School in Griffith, Indiana to a Regional Championship in his senior campaign, a two time All- Indiana selection for his efforts as a junior and senior.. received All- Region honors on two occasions, being named to the Time First Team All- Area and the Post tribune First Team All Area.. played summer ball with the Indiana Buffs, receiving the Lance Moore Memorial Award.. rated No.1 short stop in Indiana by Prep- Baseball Report and Perfect Game

						Car	eer	Bat	ting	Red	ord									
Year	Team	AVG		AB																
2019	Great Lakes	.264	22	91	15	24	3	1	2	16	0	2	2	8	14	0	0	.330	.385	2
	AZL Dodgers	.357	19	56	14	20	5	1	3	13	0	1	1	10	11	1	0	.456	.643	1
Minor	League-1 year	.299	41	147	29	44	8	2	5	29	0	3	3	18	25	1	0	.380	.483	3

#### **Career Transactions**

 June 8, 2019: Drafted in the first round (25th overall) out of Tulane University

#### **Injured List**

· No Injuries at the Major League Level



# KICKHAM

LHP | 59

#### @dodgers

Bats: Left Throws: Left
Height: 6-4 Weight: 220
Opening Day Age: 32

Born: December 12, 1988 in St. Louis, MO

Resides: St. Louis, MO

Acquired: Signed as a free agent on January 8, 2021

**ML Service:** 0.165 **MLB Debut:** May 28, 2013

#### Career Highlights

\* 32-year-old southpaw enters his 12th professional season and first with the Dodgers after playing in parts of three Major League seasons with Boston (2020) and San Francisco (2013-14), totaling a career 1-4 record and 9.95 ERA (49 ER/44.1 IP) with 47 strikeouts and 2.053 WHIP across 20 games (5 GS)

\* In 10 Minor League seasons amongst the San Francisco (2010-14, 2016), Seattle (2015), Texas (2015) and Miami (2017-19) organizations, owns a 46-54 record and 4.06 ERA (377 ER/835.1 IP) with one save, a 1.38 WHIP and 728 strikeouts against 333 walks across 195 games (141 GS)

\* Had his contract selected by San Francisco on May 28, 2013, and made his Major League debut the same night at Oakland...opened the game tossing 2.1 innings, allowed four earned runs on four hits with a trio of strikeouts against four walks

\* Made a pair of relief appearances during the regular season for the Giants en route to their 2014 Championship season

\* Named a 2017 Southern League midseason All-Star after turning in a 4-3 record and 2.26 ERA (18 ER/71.2 IP) with 63 strikeouts against nine walks while holding opposing bats to a .216 average to accompany a 0.92 WHIP

\* Selected as a 2012 Eastern League postseason All-Star after going 11-10 with a 3.05 ERA (51 ER/150.2 IP)...his 137 strikeouts were good for second among all Eastern League arms and also ranked among the top in wins (T-3rd), games started (T-2nd, 27) and innings (9th)

\* Garnered Pitcher of the Week honors in the Eastern League (July 30-Aug 6, 2012), Pacific Coast League (Aug. 5-11, 2013) and Southern League (May 22-28, 2017)

\* Drafted by the Giants in the sixth round of the 2010 First-Year Player Draft out of Missouri State University...was the first player from the Giants' 2010 Draft class to reach the Majors

# **Year-By-Year**

#### <u> 2020</u>

- \* Posted a 1-1 record and 7.71 ERA (12 ER/14.0 IP) with 17 strikeouts against five walks across six games (2 GS) for Boston
- \* Turned in a 1-0 record and 4.91 ERA (4 ER/7.1 IP) with six strikeouts against four walks over four relief appearances, compared to his 0-1 mark and 10.80 ERA (8 ER/6.2 IP) with 11 strikeouts against one walk in his pair of starts
- \* Spun two innings of scoreless relief with four strikeouts against two walks to secure his lone win of the season on Sept. 5 vs. Toronto

Held opposing left-handed bats to a .235 average, allowing just four hits across 17 at-bats (19 BF)...enjoyed the confines of Fenway Park where he turned in a 5.68 ERA (4 ER/6.1 IP) in three games, compared to his 9.39 ERA (8 ER/7.2 IP) in three games (2 GS) on the road...fared well in intra-division matchups, where he posted a 1-0 record and 3.68 ERA (3 ER/7.1 IP) across three games (1 GS), in contrast, accrued an 0-1 record and 12.15 ERA (9 ER/6.2 IP) across a trio of games (1 GS) against the NL East...notched 13 of his 17 strikeouts over his three appearances against the AL East...assigned to the Red Sox alternate site from Pawtucket on July 17, later had his contract selected on Aug. 31 and remained with the big-league squad until outrighted to Pawtucket on Oct. 26...elected free agency the same day and signed a Minor League free-agent contract with the Dodgers on Jan. 8, 2021

#### 2019

\* Played the entirety of his third season with the Marlins organization at Triple-A New Orleans, where he went 5-5 with a 4.27 ERA (41 ER/86.1 IP) and fanned 84 against 36 walks over 13 starts and 31 total appearances

- \* Went 4-1 with a 3.86 ERA (14 ER/32.2 IP) as a reliever and 1-4 with a 4.53 ERA (27 ER/53.2 IP) as a starter
- \* Turned in a 2.92 ERA (8 ER/24.2 IP) from June 27 to July 27...collected 27 of his 84 strikeouts and limited batters to a .244 average during the span

Silenced PCL bats to a .264 clip to go alongside a 1.45 WHIP...allowed one run (HR) on four hits with nine strikeouts against one walk in a season-high, 7.0-inning start on July 27...saw his best month in May, when he spun 18.2 innings and allowed just six earned runs with 22 strikeouts for a 2.89 ERA...the southpaw posted a 3.72 ERA (27 ER/65.1 IP) against right-handed bats, compared to his 6.00 ERA (14 ER/21.0 IP) against lefty bats...owned a 2.19 ERA across 12.1 innings in late/close situations, allowing just three earned runs and notching 12 strikeouts in those situations...was a non-roster invitee to Miami's Spring Training

#### 2018

- \* Logged 20 appearances between GCL Marlins, Double-A Jacksonville and Triple-A New Orleans...combined to go 1-1 with one save and a 3.64 ERA (17 ER/43.0 IP)
- \* Began the season on the seven-day IL with Triple-A New Orleans before making his first appearance on May 21... tallied a 1-1 record and 4.06 ERA (17 ER/37.2 IP) with 33 strikeouts against seven walks over three stints (17 G, 2 GS) with the Baby Cakes
- \* Assigned to Double-A Jacksonville on May 23 and logged 3.1 scoreless innings over a pair of appearances before being reassigned to Triple-A New Orleans on June 2

Landed back on the seven-day IL on July 25 and made a rehab assignment with GCL Marlins on Aug. 24...made one start where he fanned a pair over a scoreless inning of work before rejoining Triple-A New Orleans on Aug. 28...capped the season by tossing two shutout appearances, fanning five over a combined 5.0 innings...notched a season-high six strikeouts on July 6 against Colorado Springs...went at least 3.0 innings in seven of his 20 appearances and logged 2.0-plus innings in 14 of those appearances...notched his first win of the season on June 19 vs. Sacramento, tossing 0.2 innings and allowing one hit...went 1-1 with a 2.56 ERA (9 ER/31.2 IP) over 15 relief appearances

#### 2017

- \* Split the season between Double-A Jacksonville and Triple-A New Orleans, turning in a combined 8-10 record and 3.65 ERA (59 ER/145.2 IP) across 27 games (25 GS)
- \* Ranked among the top in the organization in complete games (T-1, 2), strikeouts (3rd,119) and WHIP (5th, 1.15)
- \* Named a 2017 Southern League midseason All-Star after turning in a 4-3 record and 2.26 ERA (18 ER/71.2 IP) with 63 strikeouts against nine walks, held opposing bats to a .216 average to accompany a 0.92 WHIP

His 145.2 innings between Double-A Jacksonville and Triple-A New Orleans were the most he logged since tossing 150.1 innings in 2014...began the season with Double-A Jacksonville where he went 5-7 with a 3.33 ERA (36 ER/97.1 IP) and 86 strikeouts against 16 walks across 18 games (17 GS)...made his debut with Triple-A New Orleans on July 19 and capped the season going 3-3 with a 4.28 ERA (23 ER/48.1 IP) across nine games (8 GS)...spun a pair of complete games as a Jumbo Shrimp on June 8 and June 30, securing a complete-game shutout on June 8 vs. Montgomery after allowing just four hits and fanning three over seven innings of work in the second game of a double-header...dominated during May when he allowed just four earned runs over 31.2 innings, striking out 31 against six walks to the tune of a 1-0 record and 1.14 ERA over six games (5 GS)...began the season collecting three consecutive losses over his first seven starts despite allowing more than three runs just once...rebounded with a four-game winning streak over five starts from May 21 to June 16, turning in a 0.55 ERA (2 ER/32.2 IP) and a complete-game shutout (6 2, 7.0 IP) on June 8...struck out a career-high 12 over 6.2 innings on May 27 vs. Jackson en route to Southern League Pitcher of the Week honors for the week of May 22-28...despite starting off 2-1 with a 7.65 ERA (7 ER/20.0 IP) as a Baby Cake, capped the season going 1-2 with a 1.80 ERA (5 ER/25.0 IP) over his final four starts

#### <u>2016</u>

- \* Went 0-1 with a 6.75 ERA (8 ER/10.2 IP) across six relief appearances in an injury-laden stint with San Francisco's Double-A Richmond
- \* Began the season on the seven-day IL and was reactivated on April 14
- \* Released by San Francisco on May 20 and played the balance of the season in independent baseball's American Association with the Kansas City T-Bones...posted a 3-5 record and 2.83 ERA (27 ER/86.0 IP) with 73 strikeouts against 26 walks over 14 starts

### <u> 2015</u>

- \* Made five starts for Seattle's Triple-A Tacoma, where he went 0-2 with a 7.29 ERA (17 ER/21.0 IP) before being claimed off waivers by Texas on May 5
- \* Spent the balance of the season with Triple-A Round Rock, turning in a 1-0 record and 6.00 ERA (4 ER/6.0) across seven appearances
- \* In his first four appearances with the Express, allowed just one hit over 4.1 scoreless innings and held opposing bats to a 0.77 average

Allowed just one earned run over his first six outings with Round Rock, owning a 1.50 ERA (1 ER/6.0) heading into his last appearance of the season...gave up a trio of runs on one hit, a walk and a pair of hit batters in his final outing...did not allow a run in five of his seven appearances with Round Rock

#### <u>2014</u>

\* Made a pair of appearances as a September callup with San Francisco, where he gave up five earned runs on

eight hits with a strikeout and walk, apiece, over two innings of relief

\* Capped his Triple-A campaign going 8-8 with a 4.43 ERA (73 ER/148.1 IP) over 27 starts

Notched a career-high 131 strikeouts with Fresno, to rank tied for fourth in the PCL in that category, also issued 64 walks which were good for fifth-most in the league

Went undefeated in 12-consecutive starts from May 25 to July 24, amassing a 6-0 record and 2.74 ERA (21 ER/69.0 IP) with 70 strikeouts against 27 walks...spun 95.0-consecutive innings without surrendering a home run to lefty bats from May 20 to Aug. 21...ranked seventh in the PCL in innings pitched (148.1)...went 3-0 and turned in a 1.86 ERA (6 ER/29.0 IP) with 29 strikeouts against 11 walks over five starts during June...tossed 0.1 of an inning and gave up one earned run on a pair of hits in his first Major League appearance of the season...followed it up with his second and final appearance of the season two weeks later, allowing four earned runs on six hits with one walk and a strikeout over 1.2 innings of work

#### 2013

- \* Had his contract selected by San Francisco on May 28, 2013, and made his Major League debut the same night at Oakland...opened the game tossing 2.1 innings, allowing four earned runs on four hits with a trio of strikeouts against four walks
- \* Capped his Major League campaign going 0-3 with a 10.16 ERA (32 ER/28.1 IP) and 29 strikeouts against 10 walks over 12 games (3 GS)
- \* Made 20 starts with Triple-A Fresno, where he posted a 7-7 record and 4.31 ERA (53 ER/110.2 IP) with 90 strikeouts against 49 walks

Became the first player of the Giants 2010 draft class to reach the Majors...was called up for five stints over the course of the season...went 0-3 with a 13.94 ERA (16 ER/10.1 IP) in three Major League starts...his 13.94 ERA over the trio of starts marked the highest figure posted by a Giants' pitcher over his first three outings in the Majors... logged nine relief appearances, allowing 17 runs across 18.0 innings of work...named PCL Pitcher of the Week for Aug. 5-12 after holding opposing bats to six hits and a .130 average with seven strikeouts over 14.0 scoreless innings (2 GS)

#### 2012

- \* Made his Double-A debut with Richmond, where he capped the season turning in a career-best 3.05 ERA (51 ER/150.2 IP) while registering career highs in wins (11), games started (27), innings (150.2) and strikeouts (137)
- \* Ranked second among Eastern League arms in strikeouts (137) and opponent batting average (.216) and fourth in ERA (3.05)
- \* Named Eastern League Pitcher of the Week for July 30 to Aug. 6 after going 2-0 with a 1.50 ERA (2 ER/12.0 IP) over a pair of starts

Named an Eastern League postseason All-Star...matched the franchise record for strikeouts in a game after fanning 12 vs. Reading on Aug. 2 to earn EL Pitcher of the Week honors for July 30 to Aug. 6...lowered his ERA from 4.67 (14 ER/27.0 IP) across six starts during May, to a 1.84 clip (6 ER/29.1 IP) over five starts in June...ranked fifth in the league in highest strikeouts-per-nine ratio (8.17)

#### <u> 2011</u>

Began the season in extended Spring Training after being sidelined with a cracked fingernail...made his first start of the season on May 13 with Single-A Augusta...wrapped his 2011 campaign going 5-10 with a 4.11 ERA (51 ER/111.2 IP) and 103 strikeouts against 27 walks over 21 starts...turned in a 3-2 record and 1.78 ERA (6 ER/30.1 IP) with 20 strikeouts against five walks in five starts during August

#### <u>2010</u>

Began his professional career with the AZL Giants, amassing an 11.57 ERA (3 ER/2.1 IP) over a trio of appearances... made his professional debut on Aug. 22 at AZL Cubs...gave up one run and fanned two over 0.2 innings...ended the season tossing a season-high, one-hit, scoreless inning...drafted in the sixth round of the 2010 First-Year Player Draft by San Francisco out of Missouri State

#### Personal

Michael Joseph Kickham...father, Kevin, played tennis at Truman State...mother, Dana, played volleyball at Florida Southern...brother, Dan, was drafted in the 33rd round of the 2011 First-Year Player Draft by Detroit and played one Minor League season with the organization...graduated from Glendale (MO) High School and played collegiately at Missouri State...won the Dave Dickensheet Pitcher of the Year award in 2010 after notching a Missouri State single-season record 103 K's...pitched for Crowder College (JC) before attending Missouri State...drafted in the sixth round of the 2010 First-Year Player Draft by the San Francisco Giants

						Car	eer F	Pitch	ning F	Reco	rd								
Year	Team	W-L	ERA		GS	CG	SHO												
2010	AZL Giants	0-0	11.57	3	0	0	0	0	2.1	4	3	3	0	0	2	3	0	0	.400
2011	Augusta	5-10	4.11	21	21	0	0	0	111.2	112	58	51	9	3	37	103	8	1	.261
2012	Richmond	11-10	3.05	28	27	1	1	0	150.2	119	57	51	8	2	75	137	9	3	.219
2013	Fresno	7-7	4.31	20	20	0	0	0	110.2	105	60	53	9	0	49	90	1	0	.250
	SAN FRANCISCO	0-3	10.16	12	3	0	0	0	28.1	46	34	32	8	0	10	29	2	0	.351
2014	Fresno	8-8	4.43	27	27	0	0	0	148.1	171	92	73	8	5	64	131	10	0	.290
	SAN FRANCISCO	0-0	22.50	2	0	0	0	0	2.0	8	5	5	1	0	1	1	0	0	.533
2015	Tacoma	0-2	7.29	5	5	0	0	0	27.0	21	21	21	3	4	35	16	1	0	.223
	Round Rock	1-0	6.00	7	0	0	0	0	6.0	3	4	4	0	2	7	4	1	0	.150
2016	Richmond	0-1	6.75	6	0	0	0	0	10.2	20	10	8	0	0	4	7	1	0	.392
2017	Jacksonville	5-7	3.33	18	17	2	1	0	97.1	88	36	36	9	4	16	86	5	1	.238
	New Orleans	3-3	4.28	9	8	0	0	0	48.1	55	25	23	5	0	8	33	0	1	.291
2018	AZL Mariners	0-0	0.00	1	1	0	0	0	1.0	0	0	0	0	0	0	2	0	0	.000
	Jacksonville	0-0	0.00	2	0	0	0	0	3.1	0	0	0	0	0	0	3	0	0	.250
	New Orleans	1-1	4.06	17	2	0	0	1	37.2	36	19	17	4	3	7	33	1	1	.250
2019	New Orleans	5-5	4.27	31	13	0	0	0	86.1	89	46	41	10	4	36	84	5	1	.264
2020	BOSTON	1-1	7.71	6	2	0	0	0	14.0	21	12	12	6	2	5	17	0	0	.333
Major	League- 3 years	1-4	9.95	20	5	0	0	0	44.1	75	51	49	15	2	16	47	2	0	.359
Minor	League-10 years	46-54	4.06	195	141	3	2	1	835.1	820	427	377	65	25	333	728	41	8	.257

#### Career Single-Game Bests

Low-Hit Complete Game: --Most Innings Pitched Starter: ---

Most Innings Pitched Reliever: 51, (2x), last, July 10, 2013 vs. NYM Most Earned Runs Allowed: 7, July 1, 2013 at CIN

Most Strikeouts: 8, September 10, 2020 at TB
Most Walks: 4, May 28, 2013 at OAK
Longest Winning Streak: 1, Sept. 5, 2020
Longest Losing Streak: 3, May 28 - July 1, 2013

		C	areer Field	ing Record			
Position	PCT		P0				
Pitcher	.917	20	3	8	1	12	0
	Coroor Tropo	actions			I military	dlica	

#### Career Transactions

- · June 8, 2010: Drafted by the San Francisco Giants in the 6th round of the 2010 amateur draft. Player signed August 12, 2010.
- $\cdot$  December 23, 2014: Selected off waivers by the Chicago Cubs from the San Francisco Giants.
- $\cdot$  January 14, 2015: Traded by the Chicago Cubs to the Seattle Mariners for Lars Huijer (minors).
- $\cdot$  May 5, 2015: Selected off waivers by the Texas Rangers from the Seattle Mariners.
- $\cdot$  January 8, 2016: Signed as a Free Agent with the San Francisco Giants.
- · February 8, 2017: Signed as a Free Agent with the Miami Marlins.
- January 4, 2018: Signed as a Free Agent with the Miami Marlins.
- · December 3, 2018: Signed as a Free Agent with the Miami Marlins.
- $\cdot$  December 20, 2019: Signed as a Free Agent with the Boston Red Sox.
- $\cdot$  January 8, 2021: Signed as a Free Agent with the Los Angeles Dodgers.

#### Injured List

· No injuries at the Major League level



# Landon

# KNACK

RHP | 89

#### @Lknackers

Bats: Left Throws: Right
Height: 6-2 Weight: 220
Opening Day Age: 23

Born: July 15, 1997 in Johnson City, TN

Resides: Johnson City, TN

**Acquired:** Drafted in the second round (60th overall) of the 2020 First

Year Player Draft

### Career Highlights

- \* Right-handed pitcher held a 13-4 record with a 2.25 ERA (31 ER/124.0 IP) over two seasons with East Tennessee State University...struck out 145 batters in 19 starts
- \* Finished his senior campaign with a 4-0 record and a 1.08 ERA (3 ER/25 IP) in four starts
- \* In his shortened season, he struck out 51 and issued only one walk in 25 innings of work...set a program record on March 7 with 16 strikeouts in a game against Wagner College
- \* Led Division I baseball in strikeouts (51) and strikeout-to-walk ratio (51.0) in the 2020 season...ranked 4th in the NCAA in WHIP (0.52)
- \* Completed his junior campaign with a 9-4 record and 2.60 ERA in 15 starts...ranked amongst the best in the Southern Conference in wins (2nd, 9), strikeouts (4th, 94), and ERA (4th, 2.60)
- \* Pitched two seasons at Walters State Community College prior to joining the Buccaneers, going 13-1 with a 2.93 ERA (32 ER/98.7 IP) in 19 games (16 starts)...was named 2018 TCCAA Pitcher of the Year and a NJCAA second team All-American
- \* The Johnson City, TN native was drafted in the 2nd round with the 60th pick of the 2020 MLB June Amateur Draft

# **Year-By-Year**

2020

Spent the entire campaign at the alternate site

#### **Personal**

Landon Knack...born July 15, 1997 in Johnson City, Tennessee...son of John and Terri Knack...majored in accounting at East Tennessee State University...his brother-in-law, Will Craig, currently plays for the Triple-A Indianapolis Indians as part of the Pittsburgh Pirates organization...drafted by the Dodgers in the 2nd round of the 2020 MLB June Amateur Draft

					Car	eer F	Pitch	ning F	Reco	rd								
Year Team	W-L	ERA			CG	SHO												
2020 East Tenne	ssee 4-0	1.08	4	4	0	0	0	25.0	12	3	3	2	- 1	1	51	1	0	.136
College - 2 years	13-4	2.29	19	19	0	0	0	122.0	102	37	31	6	1	17	145	4	5	.194

Career Transactions

**Injured List** 

· No Injuries at the Major League Level

June 11, 2020: Drafted in the second round with the 60th overall selection in the 2020 First-Year Player Draft



## <u>Nolan</u>

# LONG

**RHP | 79** 

#### @ nolanlong32

Bats: Right Throws: Right
Height: 6-10 Weight: 255

Opening Day Age: 27

Born: January 19, 1994 in New London, CT

Resides: New London, CT

**Acquired:** Drafted by the Dodgers in the 16th round of the 2015 First-Year

Player Draft out of Wagner University

### Career Highlights

- \* 6-foot-10, right-hander enters his first big league camp with a 29-14 career record and a 3.57 ERA in 155 games (28 starts) in five minor league seasons (did not participate in 2020)
- \* Has limited opposing hitters to a .213 batting average during the course of his career, with 387 strikeouts in 327.2 innings
- \* Selected as a mid-season Double-A Texas League All-Star in 2019, going 5-1 with six saves and a 2.29 ERA in 40 games (one start)...posted a 168 opponents' batting average with 81 Ks in 63.0 innings
- \* Has made just one start over the last three seasons (2017-19)
- Selected by the Dodgers in the 16th round of the 2015 First-Year Player Draft out of Wagner College \*

# **Year-by-Year**

#### <u> 2020</u>

Did not participate in the 2020 season after the minor league season was canceled

#### **Personal**

Nolan Long...played both varsity baseball and basketball at Wagner College in Staten Island, NY...originally selected by the Giants in the 38th round of the 2012 draft, but did not sign...threw two no-hitters as a senior at Waterford (CT) High School...his uncle Dennis played professional baseball in the Rangers' and Mets' organizations...selected by the Dodgers in the 16th round of the 2015 First-Year Player Draft.

						Car	eer P	itcl	ning F	Reco	rd								
Year	Team	W-L	ERA		GS	CG	SHO												
2015	AZL Dodgers	5-1	1.11	10	3	0	0	0	24.1	14	4	3	0	0	12	30	1	0	.163
	Great Lakes	0-0	4.32	2	1	0	0	0	8.1	10	5	4	1	1	0	7	0	0	.294
2016	Ogden	2-3	6.11	10	10	0	0	0	45.2	58	37	31	6	4	18	45	6	0	.312
	Great Lakes	4-8	5.32	17	13	0	0	0	64.1	58	44	38	5	3	35	62	5	0	.241
2017	Great Lakes	3-1	2.70	20	0	0	0	4	33.1	24	13	10	2	1	17	51	4	0	.190
	Rancho	2-0	2.00	13	0	0	0	1	18.0	13	5	4	0	0	8	19	2	0	.197
2018	Rancho	5-0	1.03	19	0	0	0	3	35.0	18	4	4	1	2	12	52	4	0	.151
	Tulsa	3-0	5.05	24	0	0	0	0	35.2	26	21	20	2	4	17	40	1	0	.200
2019	Tulsa	5-1	2.29	40	1	0	0	6	63.0	38	21	16	7	3	39	81	4	0	.168
Minor	League - 5 years	29-14	3.57	155	28	0	0	14	327.2	259	154	130	24	18	158	387	27	0	.213

#### Career Transactions

· June 10, 2015: Drafted by the Dodgers in the 16th round out of Wagner University

**Injured List** 

<sup>·</sup> No Injuries at the Major League Level



# Devin

IF | 96

#### @ devinmann164

Bats: Right
Height: 6-3
Weight: 210
Opening Day Age: 24

Born: February 2, 1997 in Columbus, IN

Resides: Columbus, IN

Acquired: Drafted in the fifth round of the 2018 First-Year Player Draft



#### Career Highlights

\* The 23-year old Indiana native finished the 2019 season with a .286/.366/.501 slashline over 103 games with the AZL Dodgers Mota, Advanced-A Rancho Cucamonga, and AZL Dodgers Lasorda

\* Over his two professional seasons in the Dodger organization he owns a .269 average (164-for-610) with 34 doubles, 21 home runs, and 94 RBI

\* The versatile infielder holds a .989/.958/.895 fielding percentage at first base, second base, and third base respectively

 $^{\star}$  Drafted in the 5th round of the 2018 MLB June Amateur Draft out of the University of Louisville

## Year-by-Year

#### <u> 2020</u>

Worked out of the USC campus for the majority of the season

#### <u> 2019</u>

\* Spent majority of the season with Advanced-A Rancho Cucamonga while also serving short stints with AZL Dodgers Mota and AZL Dodgers Lasorda

Posted a .278 average (102-for-367) with 19 doubles, two triples, 19 home runs, and 63 RBI in 367 at-bats...performed especially well in the first half of the season, compiling a .262/.327/.473 slashline en route to becoming a Mid-Season All-Star...recorded his first multi-home run game on June 23 at Lancaster, going 3-for-4 in the game with 10 total bases...earned all-star accolades as a member of the Advanced-A Rancho Cucamonga squad, becoming a Baseball American High Class-A All-Star, Post-Season All-Star, and MILB.com Cal Player of the Month (June 2019)... appeared in five combined games for AZL Dodgers Mota and AZL Dodgers Lasorda, batting .500 (7-for-14) and only struck out once

#### <u> 2018</u>

Started the 2018 season with AZL Dodgers, appearing in two games (started one game at 2B) and going 1-for5 with a walk...was promoted to Single-A Great Lakes on June 20 where he finished out the campaign...slashed .241/.348/.335 for 13 doubles, one triple, two home runs, and 30 total RBI...also totaled a .683 OPS and seven stolen bases...on July a gaginst Dayton, went 4-for-5 with two runs, one double, and one home run for a total of 3 RBI...with the Loons, the infielder appeared at first base (11 G, 9 GS), second base (46 G, 45 GS), and third base (1 G)...committed only 11 errors on 285 total chances

#### Personal

Devin Jacob Mann...born on February 11, 1997 in Columbus, IN...parents are Bill and Diana Mann...attended University of Louisville...was a member of the 2018 ACC Championship All-Tournament Team, 2018 All-ACC Third Team, and 2016 ACC All-Freshman Team...enjoys playing pool and watching The Office...was drafted in the fifth round of the 2018 MLB June Amateur Draft

						Cai	reer	Bat	ting	Red	ord									
Year	Team	AVG	G	AB	R		2B	3B												
2018	Great Lakes	.241	63	224	26	54	13	1	2	30	0	2	4	34	50	7	4	.348	.335	11
	GCL Dodgers	.200	2	5	0	1	0	0	0	0	0	0	0	1	3	0	1	.333	.200	0
2019	Rancho Cucamonga	.278	98	367	63	102	19	2	19	63	0	7	5	45	93	5	4	.358	.496	17
	DSL Dodgers 1	.000	1	1	0	0	0	0	0	0	0	0	0	1	0	0	0	.500	.000	0
	DSL Dodgers 2	.538	4	13	2	7	2	0	0	1	0	0	0	1	1	0	1	.571	.692	0
Minor	League-2 years	.269	168	610	91	164	34	3	21	94	0	9	9	82	147	12	10	.359	.438	28

**Career Transactions** 

Injured List

<sup>•</sup> June 8, 2018: Drafted in the fifth round out of the University of Louisville



## <u>Jose</u>

# MARTINEZ

**RHP | 76** 

#### @ jemartinez\_23

Bats: Right Throws: Right Height: 6-0 Weight: 200

Opening Day Age: 21

Born: April 23, 1999 in Caracas, Venezuela

Resides: Caracas, VZ

Acquired: Signed as a non-drafted international free agent on July 2, 2016



## Career Highlights

- \* 21-year-old right-hander will make his first appearance in big league camp
- \* In three professional seasons, has gone 16-7 with five saves and a 3.05 ERA in 51 games (29 starts)
- As a minor leaguer, has limited opposing hitters to a .240 batting average with a 1.13 WHIP
- \* In 2019, posted career highs in wins (11), games (27), starts (16), innings (126.1) and strikeouts (115), going 11-2 with four saves and a 3.28 ERA with Single-A Great Lakes and Single-A Rancho Cucamonga
- \* Spent nearly the entire 2018 season with the AZL Dodgers before ending the season with one 4.0-inning relief appearance with Rookie-advanced Ogden...combined to go 3-2 with one save and a 2.97 ERA in 11 games (two starts)...posted a .230 opponents' batting average with a 1.05 WHIP
- \* Made his professional debut in 2017 with the DSL Dodgers, going 2-3 with a 2.56 ERA in 13 games (11 starts)
- \* Signed by the Dodgers as an international free agent on July 2, 2016

# Year-by-Year

#### 2020

Did not participate in the 2020 season after the minor league season was cancelled

### **Personal**

Jose Martinez...signed by the Dodgers as an international free agent on July 2, 2016.

						Car	eer F	itch	ning F	Reco	rd								
Year	Team	W-L	ERA		GS	CG	SHO												
2017	DSL Dodgers	2-3	2.56	13	11	0	0	0	52.2	54	18	15	1	1	8	30	4	1	.260
2018	AZL Dodgers	3-2	3.06	11	2	0	0	1	36.1	31	13	12	1	1	7	41	1	0	.229
	Ogden	0-0	2.25	1	0	0	0	0	4.0	4	2	1	0	0	0	3	1	0	.235
2019	Great Lakes	8-2	3.34	22	12	0	0	4	99.2	85	43	37	9	2	27	86	6	1	.229
	Rancho	3-0	3.04	5	4	0	0	0	26.2	25	9	9	0	0	6	29	0	0	.255
Minor	League - 3 years	16-7	3.05	51	29	0	0	5	215.1	195	83	73	11	4	48	189	11	2	.240
	Care	or Tr	anca	otio	ne								Inii	rod	Liet				

 $<sup>\</sup>cdot$  July 2, 2016: Signed as an international free agent on July 2, 2016.

<sup>·</sup> No Injuries at the Major League Level



# Bobby

RHP | 90

#### @ bobby\_miller\_15

Bats: Left Throws: Right Height: 6-2 Weight: 220 **Opening Day Age: 21** 

Born: April 5, 1999 in Elk Grove Village, IL

Resides: Elk Grove Village, IL

Acquired: Drafted in the first round (29th overall) of the 2020 First-Year

Player Draft

### Career Highlights

Enters his second professional season in the Dodgers organization after being selected 29th overall in the 2020 First-Year Player Draft out of the University of Louisville

\* Made four starts for the Cardinals in 2020, going 2-0 with a 2.31 ERA (6 ER/23.1 IP) with 34 strikeouts against nine walks. He tallied three quality starts in four chances, striking out a career-high 12 batters over 6.2 innings on February 22 against Valparaiso University

\* In 2018, the McHenry, IL native earned Freshman All-America honors and was selected All-ACC Third Team and All-ACC Freshman Team after going 6-1 with a 2.97 ERA (22 ER/66.2 IP) and 55 strikeouts over 17 games (nine starts)

\* In three seasons with Louisville, he recorded a 15-2 record with a 3.28 ERA (62 ER/170 IP) with 175 strikeouts in 41 appearances (25 games)

## Year-by-Year

Spent the entire season at the alternate site...enters the season as the No. 7 ranked prospect in the Dodgers organization

#### Personal

Robert Anthony Miller... parents Robert and Tracy Miller... has three siblings attended McHenry High School West Campus where he was a four-year letter winner and was selected in 38th round of 2017 MLB Draft by the Baltimore Orioles before electing to attend the University of Louisville... finished his senior season with a 0.80 ERA with 96 strikeouts in 52 innings and was a Rawlings-Perfect Game Honorable Mention All-American.

						Car	eer F	Pitch	ning F	leco	rd								
Year	Team	W-L	ERA	G	GS	CG	SHO	SV	IP	Н	R	ER							
2020	Louisville	2-0	2.31	4	4	0	0	0	23.1	15	7	6	2	1	9	34	1	1	.181
Colleg	je - 3 years	15-2	3.28	41	25	0	0	2	170.0	123	73	62	16	16	68	175	13	16	.199

#### **Career Transaction**

<sup>·</sup> June 10, 2020; Drafted in the first round with the 29th overall selection in the 2020 First-Year Player Draft

<sup>·</sup> No Injuries at the Major League Level



#### Brandon

# ORROW

RHP | 23

#### @ dodgers

Bats: Right Throws: Right Height: 6-3 Weight: 207 **Opening Day Age: 36** 

Born: July 26, 1984 in Santa Rosa, CA

Resides: Santa Rosa, CA

Acquired: Signed as a Free Agent on December 11, 2020

ML Service: 11.096 MLB Debut: April 3, 2007

#### Career Highlights

12-year Major League veteran returns for his second stint with the Dodgers after spending 2019 on the shelf rehabbing from right elbow debridement and 2018 with Chicago (NL)

Owns a 51-43 career record with 40 saves and a 3.96 ERA in 334 big league games (113 starts) with the Cubs (2018), Dodgers (2017), Padres (2015-16), Blue Jays (2010-14) and Mariners (2007-09)

As a starter, has gone 40-33 with a 4.32 ERA and four complete games in 113 starts, while going 11-10 with 40 saves and posting a 2.89 ERA in 221 career relief appearances

\* Has held hitters to a .237 career average, as he has been effective against batters from both sides of the plate limiting lefties to a .232 average and a .243 mark against right-handers

\* Has a career 9.19 strikeouts per nine innings, striking out 877 batters in 859.0 innings

Made his Major League debut on April 3, 2007, with the Mariners, allowing one hit and one walk in a scoreless \* inning of relief against the Athletics

\* Earned his first big league win on April 23, 2007, against the Rangers, allowing just one hit and striking out two in 3.1 innings of relief

Collected his first Major League save on June 11, 2008, with the Mariners, tossing a perfect ninth inning with two strikeouts against the Blue Jays

\* Had a breakout year in 2011 with the Blue Jays, setting career-highs in wins (11), starts (30), innings pitched (179.1) and strikeouts (203)...led the AL with a 10.19 strikeouts per nine innings, which was the second-best mark in Blue Jays' history, trailing only Roger Clemens' 10.39 mark set during the 1998 season

\* Selected in the first round (fifth overall) by the Mariners in the 2006 First-Year Player Draft out of the University of California, Berkeley

# Year-By-Year

#### <u> 2020</u>

\* Signed a minor league contract with the Dodgers on December 11, 2020.

\* Did not play after undergoing right elbow debridement due to a lingering elbow injury suffered during the 2018 season

#### 2018

- \* Secured 22 saves in 24 chances across 35 appearances in his debut season with Chicago (NL)
- \* Amassed a 91.7 save percentage to rank second among NL arms in the category (min. 20 chances)

Posted a 1.47 ERA (5 ER/30.2 IP) and 9.10 strikeouts per nine innings with 31 strikeouts against nine walks...turned in a 1.23 ERA (3 ER/22.0 IP) over 24 save situations...began the season with 11-consecutive scoreless outings (10.0 IP)...limited lefties to a .151 average (8-for-53) and righties to a .271 average (16-for-59)...snapped a 71.0-inning stretch without allowing a home run on June 6 vs. Philadelphia...accrued a 0.90 ERA (1 ER/10.0 IP), allowing just one free pass and fanning nine over his last 11 games from June 7 to July 15...spent two stints on the IL due to lower back tightness (June 17-27) and right biceps inflammation (July 18), which eventually cut his 2018 campaign short... placed on the 10-day IL on July 18 and transferred to the 60-day IL on Sept. 18 due to right biceps inflammation... underwent arthroscopic surgery on his right elbow on Nov. 6, performed by Dr. James Andrews

#### 2017

- \* Went 6-0 with two saves and a 2.06 ERA (10 ER/43.2 IP) with 50 strikeouts against nine walks over 45 games in his lone season with the Dodgers
- \* Began the season with Triple-A Oklahoma City before making his Major League season debut on May 29 at St. Louis, where he began an 11-consecutive outings (12.2 IP) streak without allowing a run
- \* Led NL relievers in opponents' slugging percentage (.213) and opponents' OPS (.454)...tied for seventh in wins (6), fifth in WHIP (0.92), 11th in opponents' batting average (.194) and fourth in strikeout-to-walk ratio (5.56)

Did not allow a home run across 43.2 innings...held lefty bats to a .125 average (7-for-56)...wrapped the season spinning 8.1 innings of scoreless baseball over nine games, going 1-0 with one save and fanning 10 against one walk over the span...turned in a 3.95 ERA (6 ER/13.2 IP) in 14 relief appearances during the postseason, to tie Paul Assenmacher (CLE, 1997) for most outings over one postseason in Major League history...appeared in all seven World Series games...posted a 0-5 record and 7.20 ERA (16 ER/20.0 IP) with 22 strikeouts against five walks over 20 games with Triple-A Oklahoma City, also converted six of eight save opportunities...optioned once to Triple-A Oklahoma City on June 10 and recalled to Los Angeles on June 21 for the balance of the season...elected free agency on Nov. 2 and signed a free-agent contract with the Cubs on Dec. 12

#### 2016

- \* Had his contract selected on Aug. 13 and made 18 relief appearances with San Diego, going 1-0 with a 1.69 ERA (3 ER/16.0 IP)
- \* Did not allow a run in his last eight relief appearances with the Padres, tossing 7.0 scoreless innings and limiting hitters to a .217 average
- \* Combined to go 2-2 with two saves and a 6.38 ERA in 20 games (six starts) with Triple-A El Paso, Double-A San Antonio, Single-A Lake Elsinore and Rookie-level AZL Padres

Elected free agency on Nov. 3 and later signed a minor league contract with the Dodgers on Jan. 26, 2017, with an invite to Spring Training...placed on the paternity list on Aug. 26...posted a 6.43 ERA (15 ER/21.0 IP) with 21 strikeouts against nine walks with Triple-A El Paso...placed on the seven-day IL with right shoulder inflammation from June 15 to July 14

#### 2015

\* Made five starts in an injury-laden debut season with San Diego and posted a 2-0 record with a 2.73 ERA (10 ER/33.0 IP) and 23 strikeouts against seven walks

Toed the rubber for six or more innings in all five starts and owned a 2-0 record with a 1.67 ERA (5 ER/27.0 IP) and 20 strikeouts against six walks at Petco Park...placed on the 15-day IL on May 5 with right shoulder inflammation, which ended his Major League season...made two rehab starts with Double-A San Antonio on June 2-7 but removed from his second outing after experiencing right shoulder discomfort...later placed on the 60-day IL on June 24 before making a rehab start on July 25 with Triple-A El Paso...subsequently removed from the start after experiencing discomfort in his right shoulder and later underwent surgery to repair a right shoulder impingement on Aug.19

#### 2014

\* Made six starts with Toronto, posting a 1-2 record and 5.93 ERA (18 ER/27.1 IP) with 26 strikeouts against 17 walks before placed on the 15-day IL on May 3 and transferred to the 60-day IL the following day with a torn tendon sheath in his right hand

Activated from the 60-day IL on Sept. 2 and went on to appear in seven games during the month of September, where he posted a 0-1 record and 4.50 ERA (3 ER/6.0 IP) with one hold...totaled a 1-3 record and 5.67 ERA (21 ER/33.1 IP) with 30 strikeouts against 18 walks across 13 games (6 GS)...missed a total of 107 games before a rehab assignment with Single-A Dunedin (1 G, Aug. 27) and Triple-A Buffalo (2 G, Aug. 30) where he turned in a combined 2.70 ERA (1 ER/3.1 IP) across a trio of appearances...his seven relief Major League relief appearances were his first since appearing in 16 innings of relief during the 2009 season

#### 2013

\* Posted a 2-3 record with a 5.63 ERA (34 ER/54.1 IP) and 42 strikeouts against 18 walks over 10 starts with Toronto before an entrapped radial nerve injury in his right forearm ended his 2013 campaign

Placed on the 15-day IL with a right forearm strain on June 1 and was later diagnosed with an entrapped radial nerve in his forearm in July and subsequently transferred to the 60-day IL on Aug.1...made one rehab appearance with Single-A Dunedin, where he gave up a trio of runs on five hits in 2.0 inning of work

#### 2012

- \* Went 10-7 with a 2.96 ERA (41 ER/124.2 P) with 108 strikeouts against 41 walks across 21 starts, including a trio of complete-game shutouts
- \* Limited opposing bats to a .214 average, which tied Jared Weaver for the lowest in the AL for pitchers with at least 20 starts
- \* Joined David Price, Justin Verlander and Jared Weaver as one of four AL pitchers with at least 120.0 IP to post an ERA below 3.00

Won 10-or-more games for the third consecutive season...turned in the second-most complete-game shutouts (3) in the AL, second only to Felix Hernandez (5)...spun the most complete-game shutouts for a Blue Jay since Roy Halladay's four in 2009...amassed a career-high 23.2-consecutive scoreless innings from April 23 to May 9, which was the longest streak for an AL starter in 2012...placed on the 15-day IL on June 13 and transferred to the

60-day IL on July 17 with a strained left oblique...activated by Toronto on Aug. 25 after making three starts on a rehab assignment with Double-A New Hampshire where he posted a 1-0 record and 2.51 ERA (4 ER/14.1 IP) with 12 strikeouts against three walks...returned to Toronto and capped the season 3-3 with a 2.87 ERA (15 ER/47.0 IP) with 41 strikeouts against 17 walks in eight starts

#### 2011

- \* Notched career highs in wins (11), starts (30), innings pitched (179.1) and strikeouts (203) enroute to an 11-11 record with a 4.72 ERA (94 ER/179.1 IP) and averaged 10.19 strikeouts per nine innings
- \* One of seven AL arms to post 200-plus strikeouts and led the league with his 10.19 strikeouts per nine innings
- \* Turned in four games with 10-plus strikeouts, highlighted by a season-high 12 Ks on Aug. 17 at Seattle

Made his first start of the season on April 23 after being placed on the IL with forearm tightness on March 22... made three rehab starts for Single-A Dunedin beginning April 7 and posted an 0-2 record and 7.71 ERA (8 ER/9.1 IP) with 11 strikeouts against six walks

#### 2010

- \* Turned in a 10-7 record with a 4.49 ERA (73 ER/146.1 IP) and 178 strikeouts against 66 walks across 26 starts in his debut season with Toronto
- \* Shut down after his Sept. 3 start because of a season innings limit...at the time of his last start, ranked fifth in the AL in strikeouts and led the league with 10.95 strikeouts per nine innings
- \* Carried a no-hitter into the ninth inning on Aug. 8 vs. Tampa Bay before surrendering a two-out single to Evan Longoria...became the sixth pitcher (ninth time) in Toronto franchise history to lose a no-hit bid in the ninth inning

Collected a career-high 17 strikeouts during his no-hit bid on Aug. 8, becoming the first pitcher to reach 17 strikeouts in a game since Minnesota's Johan Santana on Aug. 19, 2007, vs. Texas...selected as the Blue Jays' Player of the Month for June by the Toronto chapter of the BBWAA after turning in a 1.91 ERA over five starts

#### 2009

- \* Went 2-4 with a 4.39 ERA (34 ER/69.2 IP) with 63 strikeouts against 44 walks over 26 games (10 GS) with Seattle
- \* Converted his first six save opportunities from April 9 to May 10 as Seattle's closer and turned in a 1.29 ERA (1 ER/7.0 IP) across his first seven relief appearances

Totaled an 0-3 record and 6.38 ERA (13 ER/18.1 IP) across 16 relief appearances, and a 2-1 record with a 3.68 ERA (21 ER/51.1 IP) in 10 starts...placed on the 15-day IL, retroactive to April 24, with right biceps tendinitis...optioned to Triple-A Tacoma on July 11 and recalled to Toronto on Sept. 9...made 10 starts with Tacoma and posted a 5-3 record and 3.60 ERA (22 ER/55.0 IP) with 40 strikeouts against 23 walks...traded to Toronto on Dec. 23 for Johermyn Chavez and Bradon League

#### 2008

- \* Posted a 3-4 record with a 3.34 ERA (24 ER/64.2 IP) with 75 strikeouts against 34 walks over 45 games (5 GS) with the Mariners
- \* Went 1-2 and converted 10 of 12 save opportunities with a 1.47 ERA (6 ER/36.2 IP) over 40 relief appearances
- \* His 1.47 ERA as a reliever ranked second-lowest in Seattle history (min. 30.0 IP)

Collected his first career save on June 11 at Toronto...silenced opposing bats to a .143 average as a reliever (18-for-126), which tied for second-lowest in Mariners' history (30.0 IP)...made his first Major League start on Sept. 5 vs New York (AL) and no-hit the Yankees through 7.2 innings en route to becoming the first player in more than 40 years to take a no-hitter that length in his first career start...optioned to Triple-A Tacoma on Aug. 5 to transition into a starting role...made five starts for Tacoma and went1-1 with a 3.37 ERA (7 ER/18.2 P) with 23 strikeouts...posted a combined 1-2 record and 3.82 ERA (13 ER/30.2 IP) over 12 games (5 starts) between Double-A West Tennessee (6 G) and Triple-A Tacoma (6 G)

#### 2007

Made his Major League debut on April 3 vs. Oakland, spinning a scoreless inning with one walk

Went on to appear in 60 games and posted a 3-4 record with a 4.12 ERA (29 ER/63.1 IP) and 66 strikeouts against 50 walks...earned his first win on April 23 at Texas and wrapped the season ranking second among AL rookie relievers in strikeouts (66), third in appearances (60) and fourth in ERA (4.12)

#### 2006

Began his professional career with the AZL Mariners and appeared in seven games, where he posted an 0-2 record and 2.77 ERA (4 ER/13.0 IP) with 13 strikeouts against nine walks...made one start with High-A Inland Empire and turned in three scoreless innings of work with four strikeouts over his outing

#### **Personal**

Brandon John Morrow...resides in Scottsdale, AZ with his wife Lilly and son, William...graduated from Rancho Cotate High School (CA) in 2002...earned first-team all-league, first-team All-Redwood Empire, first-team All-North Coast Section and second-team All-State honors during his senior season...attended the University of California, Berkeley, where he was one of 10 semifinalists for the Roger Clemens Award as the nation's top collegiate pitcher during his junior season in 2006...named first-team All-Pac-10, going 7-4 with a 2.05 ERA (2nd in Pac-10) as a junior...diagnosed with Type 1 diabetes when he was 18 and is active in the community as an advocate for people living with the disease...originally drafted by the Angels in the 40th round of the 2003 First-Year Player Draft, but did not sign...selected by the Mariners in the first round (fifth overall) of the 2006 First-Year Player Draft and was signed by scout Ron Tostenson

					- 1	Car	eer F	Pitc	hing F	ecc	rd								
Year	Team	W-L	ERA	G	GS	CG	SHO	SV	IP	Н	R	ER	HR	НВ	BB	SO	WP	BK	AV(
2006	AZL Mariners	0-2	2.77	7	4	0	0	0	13.0	10	4	4	0	0	9	13	3	0	.22
	Inland Empire	0-0	0.00	1	1	0	0	0	3.0	0	0	0	0	0	0	4	0	0	.000
2007	SEATTLE	3-4	4.12	60	0	0	0	0	63.1	56	29	29	3	1	50	66	4	0	.24
2008	West Tenn	0-0	0.00	6	0	0	0	0	7.1	3	1	0	0	0	6	8	2	0	.12
	Tacoma	1-2	5.01	6	5	0	0	0	23.1	17	13	13	2	0	11	26	3	0	.200
	SEATTLE	3-4	3.34	45	5	0	0	10	64.2	40	26	24	10	0	34	75	5	0	.174
2009	Tacoma	5-3	3.60	10	10	1	1	0	55.0	50	24	22	2	1	23	40	6	0	.242
	SEATTLE	2-4	4.39	26	10	0	0	6	69.2	66	38	34	10	0	44	63	3	0	.248
2010	TORONTO	10-7	4.49	26	26	1	1	0	146.1	136	76	73	11	9	66	178	8	0	.248
2011	Dunedin	0-2	7.71	3	3	0	0	0	9.1	13	9	8	0	0	6	11	3	0	.310
	TORONTO	11-11	4.72	30	30	0	0	0	179.1	162	103	94	21	12	69	203	12	1	.23
2012	Dunedin	0-0	1.50	2	2	0	0	0	6.0	8	2	1	0	0	3	6	0	0	.348
	New Hampshire	1-0	2.51	3	3	0	0	0	14.1	10	4	4	2	0	3	12	1	0	.200
	TORONTO	10-7	2.96	21	21	3	3	0	124.2	98	45	41	12	2	41	108	3	0	.214
2013	Dunedin	0-0	13.50	1	1	0	0	0	2.0	5	3	3	1	0	1	0	0	0	.556
	TORONTO	2-3	5.63	10	10	0	0	0	54.1	63	39	34	12	1	18	42	1	0	.286
2014	Dunedin	0-0	0.00	1	0	0	0	0	1.0	0	0	0	0	0	0	1	0	0	.000
	Buffalo	0-0	3.86	2	0	0	0	0	2.1	2	1	1	0	0	0	1	0	0	.222
	TORONTO	1-3	5.67	13	6	0	0	0	33.1	37	21	21	2	0	18	30	1	1	.287
2015	San Antonio	0-0	4.05	2	2	0	0	0	6.2	10	3	3	0	0	2	3	0	0	.385
	El Paso	0-0	7.71	1	1	0	0	0	2.1	3	2	2	0	0	1	1	0	0	.333
	SAN DIEGO	2-0	2.73	5	5	0	0	0	33.0	29	10	10	3	0	7	23	0	0	.248
2016	AZL Padres	1-0	1.80	4	0	0	0	0	5.0	8	3	1	0	0	0	6	0	0	.364
	Lake Elsinore	0-1	6.94	2	2	0	0	0	11.2	15	9	9	1	0	3	8	0	0	.319
	San Antonio	1-1	7.84	2	2	0	0	0	10.1	18	10	9	3	1	4	4	0	0	.39
	El Paso	0-0	6.43	12	2	0	0	2	21.0	29	15	15	2	0	9	21	2	0	.322
	SAN DIEGO	1-0	1.69	18	0	0	0	0	16.0	19	4	3	2	0	3	8	0	0	.306
2017	Oklahoma City	0-5	7.20	20	0	0	0	6	20.0	25	18	16	5	1	5	22	4	0	.294
	LOS ANGELES	6-0	2.06	45	0	0	0	2	43.2	31	10	10	0	1	9	50	2	0	.194
2018	CHICAGO - NL	0-0	1.47	35	0	0	0	22	30.2	24	5	5	2	1	9	31	1	0	.214
Major	League-12 years	51-43	3.96	334	113	4	4	40	859.0	761	406	378	88	27	368	877	40	2	.237
Dodge	er Totals - 1 year	6-0	2.06	45	0	0	0	2	43.2	31	10	10	0	1	9	50	2	0	.194
Minor	League-10 years	9-16	4.68	85	38	1	1	8	213.2	226	121	111	18	3	86	187	24	0	.272

				Car	eer	Post	seas	on P	itchi	ng R	eco							
Year	Team	W-L	ERA			CG	SHO											
2017	NLDS: LAD vs. WAS	0-0	2.45	3	0	0	0	0	3.2	2	1	1	0	0	0	1	0	0
	NLCS: LAD vs. CHC	0-0	0.00	4	0	0	0	0	4.2	1	0	0	0	0	1	7	0	0
	WS: LAD vs. HOU	0-0	8.44	7	0	0	0	0	5.1	8	5	5	2	0	1	4	1	0
Posts	season Totals	0-0	3.95	14	0	0	0	0	13.2	11	6	6	3	0	2	12	1	0
LDS T	otals	0-0	2.45	3	0	0	0	0	3.2	2	1	1	0	0	0	1	0	0
LCS T	otals	0-0	0.00	4	0	0	0	0	4.2	1	0	0	0	0	1	7	0	0
WS T	otals	0-0	8.44	7	0	0	0	0	5.1	8	5	5	2	0	1	4	1	0

#### **Career Single-Game Bests**

Low-Hit Complete Game: 2, June 6, 2012 at CWS
Most Innings Pitched Starter: 9, (4x), last, June 6, 2012 at CWS
Most Innings Pitched Reliever: 3.1 IP, April 23, 2007 at TEX
Most Earned Runs Allowed: 9, June 11. 11 vs. BOS

Most Strikeouts: 12, (
Most Walks: 8,A
Longest Winning Streak: 9 g
Longest Losing Streak: 5 g.

12, (2x), last, August 17, 2011 at SEA 8,April 26, 2014 vs. BOS 9 games, April 26, 2015 - current 5 games, June 14, 2007 - May 12, 2008

		C	areer Field	ling Record			
Position	PCT	G	PO	А	Е	TC	DP
Pitcher	.962	334	41	60	4	105	5

#### **Career Transactions**

- $\cdot$  June 6, 2006: Drafted by the Seattle Mariners in the 1st round (5th pick) of the 2006 amateur draft. Player signed June 16, 2006.
- December 23, 2009: Traded by the Seattle Mariners to the Toronto Blue Jays for Johermyn Chavez (minors) and Brandon League.
- · December 19, 2014: Signed as a Free Agent with the San Diego Padres.
- · December 14, 2015: Signed as a Free Agent with the San Diego Padres
- January 26, 2017: Signed as a Free Agent with the Los Angeles Dodgers.
- · December 12, 2017: Signed as a Free Agent with the Chicago Cubs.
- ·December 11, 2020: Signed as a Free Agent with the Los Angeles Dodgers.

# Injured List

- · May 2- 9, 2009 (right bicep tendinitis)
- · March 30 April 21, 2011 (right forearm inflammation)
- June 12 August 25, 2012 (left oblique strain)
- June 1 October 31, 2013 (right forearm strain)
- · May 5 November 2, 2015 (right shoulder inflammation)
- June 20 27, 2018 (lower back tightness)
- · July 19 November 2, 2019 (right biceps tendinitis)



# NELSON

RHP | 40

#### @jimmy\_j\_nelson

Bats: Right Throws: Right Height: 6-6 Weight: 250

Opening Day Age: 31

Born: June 5, 1989 in Klamath Falls, OR

Resides: Niceville, FL

Acquired: Signed as a free agent on January 8, 2020

ML Service: 5.017

MLB Debut: September 6, 2013

### Career Highlights

Enters his seventh Major League season after spending his first six seasons with the Milwaukee Brewers to six s

\* Owns a career 33-46 record and 4.22 ERA across 119 games and 107 starts with 578 strikeouts against 240 walks

\* Fanned 50 batters across six starts in June 2017 to garner Brewers' Pitcher of the Month honors and tie Ben Sheets (September 2004) for second in Milwaukee franchise history in strikeouts for a single calendar month, behind only CC Sabathia (51 SO, August 2008)

\* Led 2015 Brewer arms in starts (30), quality starts (13), wins (11), innings pitched (177.1) and strikeouts (148)

\* Spun a complete game on June 18, 2017, vs. San Diego in a 2-1 victory, allowing one unearned run on six hits with 10 strikeouts against just a pair of walks

\* Named 2014 Pitcher of the Year, Baseball America Triple-A All-Star, Baseball America Minor League All-Star, and Mid-Season and Postseason All-Star with Triple-A Nashville after pacing the PCL in WHIP (0.919) and ranking second in the league with a career-best (min. 20 IP) 1.46 ERA...also posted a 10-2 record with 114 strikeouts

\* Selected to participate in the 2013 All-Star Futures Game at Citi Field

\* Was part of team no-hitter on Aug. 2, 2012, where he spun four innings with four strikeouts to join Double-A Huntsville teammates Dan Merklinger (0.2 IP), R.J. Seidel (1.1 IP), Darren Byrd (2.0 IP) and Brandon Kintzler (1.0 IP) to mark the most pitchers used in a no-hitter in Southern League history

\* Rated as the Brewers' top prospect and No. 96 overall farmhand on Baseball America's 2014 Pre-Season Tranking

# Year-By-Year

#### 2020

\* Did not play after undergoing lumbar surgery on July 7

#### 2019

- \* Made three starts across 10 appearances after spending the 2018 season recovering from right shoulder surgery...went 0-2 with a 6.95 ERA over 22.0 frames
- \* Fanned 26 over his 22.0 innings to rank seventh among Brewer arms with a 10.6 strikeout per nine inning rate

Totaled 17 appearances, including four starts, between Single-A Wisconsin and Triple-A San Antonio...posted a combined 3-2 record and 4.79 ERA with 58 strikeouts over 41.1 innings...despite amassing a 6.95 ERA, posted a 3.60 ERA (4 ER/10.0 IP) in relief, compared to his 9.75 (13 ER/12.0 IP) mark as a starter...began the season on the 10-day injured list with a right shoulder injury...made a rehab assignment with Triple-A San Antonio on May 5 and was later optioned to San Antonio on May 24, where he totaled a 3-2 record and 4.69 ERA over four starts in 16 total appearances among three stints with the club...fanned 57 over 40.1 frames for a 12.7 strikeout per nine rate as a San Antonio Mission...concluded the season posting a career-high 12.6 strikeout per nine rate...placed back on the L on June 26 with right elbow effusion before making a pair of rehab assignments with Single-A Wisconsin and Triple-A San Antonio...transferred from the 10-day IL to the 60-day IL with right elbow effusion on Aug. 5...wrapped the season on a rehab assignment with San Antonio...elected free agency on Dec. 2

#### <u> 2018</u>

\* Did not play...right shoulder surgery performed by Doctor Neal ElAttrache

#### <u> 2017</u>

\* Notched career highs in wins (12) and strikeouts (199) en route to his most dominant season on a Major League mound

- \* Accumulated a 3.49 ERA (68 ER/175.1 IP) at a 10.2 strikeout per nine rate to rank eighth in the NL in ERA and ninth in strikeouts
- \* Collected a team-leading 17 quality starts and went 10-0 with a 1.69 ERA (22 ER/117.1 IP) over the span

Tied for ninth in NL Cy Young voting...named Brewers' Pitcher of the Month for June after going 3-1 with a 2.88 ERA with 50 strikeouts across 40.2 innings...tied Ben Sheets (September 2004) for second in Milwaukee franchise history in strikeouts for a single calendar month, behind only CC Sabathia (51 SO, August 2008)...tossed his first career complete game on June 18 vs. San Diego, surrendering one unearned run on six hits with 10 strikeouts and just a pair of walks...amassed six, multi-strikeout games, he had only tossed one multi-strikeout performance prior to the 2017 season...cut his walk rate from 10.7 percent in 2016, to 6.6 percent in 2017...landed on the injured list and missed the rest of the season with a right-shoulder injury suffered on Sept. 8 at Chicago (NL)...underwent surgery on Sept. 19 in Los Angeles to repair a right rotator cuff strain and partial anterior labrum tear...the surgery was performed by Dr. Neal ElAttrache

#### 2016

- \* Went 8-16 with a 4.62 ERA (92 ER/179.1 IP) and 140 strikeouts over a career high 32 starts
- \* Led Milwaukee in starts (32), innings (179.1 IP) and strikeouts (140)
- \* Named Brewers Pitcher of the Month for May, after posting a 2-1 record and 2.66 ERA across 40.2 innings with 34 strikeouts in six starts

Turned in a 3.40 ERA (36 ER/95.1 IP) with 74 strikeouts across 16 starts at home, compared to his 6.00 ERA (56 ER/84.0 IP) mark and 66 strikeouts in 16 starts on the road...began the season strong, posting a 5-3 record with a 2.88 ERA in his first 11 starts...despite proceeding to go 3-13 at a 5.79 clip over his last 21 starts of the season, collected 13 quality starts with a 7-3 record and 2.41 ERA (23 ER/86.0 IP)...saw his best situational splits in one-run games, where he held opposing bats to a .207 average and fanned 50 across 62.1 innings over 10 starts for a 3-3 record and 2.45 ERA

#### 2015

- \* Recorded an 11-13 record and 4.11 ERA (81 ER/177.1 IP) with 148 strikeouts against 65 walks in his first full Major-League season
- \* Led the Brewers in starts (30), quality starts (13), wins (11), innings pitched (177.1) and strikeouts (148)
- \* Named Brewers Pitcher of the Month for July, when he went 3-1 with a 1.64 ERA (6 ER/33.0 IP) with 32 strikeouts against 12 walks in five starts

Recorded 25.2 innings without allowing an earned run from July 24 to Aug. 9, including 17.0 consecutive scoreless innings from July 24 to Aug. 4..his 25.2-inning run was the fifth-longest streak in a season by a Brewer starter... went 8-1 with a 1.08 ERA (11 ER/91.1 IP) in 13 quality starts...secured his first career 10-plus strikeout game on May 8 vs. Chicago (NL), when he K'd 11 Cubs...placed on the 60-day injured list on Sept. 22 after taking a line drive to the head by St. Louis Tommy Pham in his final start of the season on Sept. 17

#### 2014

- \* Honored as the Brewers' Minor League Pitcher of the Year and Pacific Coast League Pitcher of the Year after going 10-2 with a 1.46 ERA (18 ER/111.0 IP) with 114 strikeouts in 17 games (16 starts) with Triple-A Nashville
- \* Split the season between Triple-A Nashville and Milwaukee, where he logged a pair of stints on May 25 and July 12 through the end of the season to total a 2-9 record and 4.93 ERA with 57 strikeouts over 14 games (12 starts)

Recalled on May 25 for a spot start at Miami and notched his first Major League win after twirling 5.2 innings of scoreless baseball with six strikeouts ...paced PCL arms in WHIP (0.919) and ranked among the top in ERA (2nd, 1.46), wins (T-5th, 10) and win/loss percentage (6th, .833)...before his recall to Milwaukee on July 7, led the PCL in ERA (1.46), strikeouts (114) and tied for first in wins (10)...turned in six quality starts, five of which were consecutive outings from July 22 to Aug. 15...made a pair of relief appearances on Sept.13 vs. Cincinnati and Sept. 18 at St. Louis...allowed a pair of earned runs over 1.1 innings between the two appearances...garnered PCL midseason and postseason All-Star recognition after entering the season rated as Milwaukee's top prospect by Baseball America

#### 2013

- \* Made his Major League debut on Sept. 6 vs. Chicago (NL) and tossed a pair of scoreless innings, followed by his first Major League start on Sept. 28 at New York (NL)...received a no-decision after allowing an earned run on one hit and three walks with four strikeouts and a wild pitch over five innings in a 10-inning, 4-2 victory
- \* Participated in the All-Star Futures Game at Citi Field, where he issued a walk over an inning of work
- \* Totaled a 10-10 record and 3.25 ERA across 27 starts between Double-A Huntsville (12 G) and Triple-A Nashville (15 G)...wrapped the season pacing the organization with 163 strikeouts over 152.1 innings

Named Brewers' Minor League Pitcher of the Month for April after turning in a 3-0 record and 1.30 ERA over five starts with Double-A Huntsville...went 5-4 with a 2.74 ERA (21 ER/69.0 IP) in 12 starts as a Star and led the Southern League with his 72 K's before his ascent to Triple-A Nashville on June 3...named a Southern League All-Star... continued to overpower opposing offenses with 91 strikeouts in just 83.1 innings (15 GS) to rank ninth in the PCL with a 9.8 strikeout-per-nine rate...went 5-6 with a 3.67 ERA at Nashville before getting his contract selected by Milwaukee on Sept. 3...made four appearances with one start, allowing just one earned run on a pair of hits with eight strikeouts over 10.0 innings of work for a 0.90 ERA as a September call up...tabbed as the fifth-best organizational prospect by Baseball America

#### 2012

- \* Split the season between A-Advanced Brevard County (13 G) and Double-A Huntsville (10 G) to go a combined 6-8 with a 2.83 ERA and 119 strikeouts across 23 starts
- \* Began the season with Single-A Brevard County, where he went 4-4 with a 2.21 ERA and 77 strikeouts across 13 starts
- \* Promoted to Double-A Huntsville on June 13 and spent the balance of the season posting a 2-4 record and 3.91 ERA with 42 strikeouts across 46.0 innings (10 GS)

Named a Florida State League All-Star...while with Double-A Huntsville, combined with four other Stars to toss a no-hitter on Aug. 2 vs. Chattanooga, marking the most pitchers used in a no-hitter in Southern League history... landed on the injured list from July 1 to July 27 with a strained right rotator cuff...went 2-3 with a 4.91 ERA across seven games (six starts) for the Desert Dogs of the Arizona Fall League

#### <u> 20</u>11

- \* Tabbed by Baseball America as the eighth-best prospect in the Brewers' organization
- \* Played the entirety of the season with Single-A Wisconsin and posted an 8-9 record and 4.38 ERA across 26 games (25 starts) with 120 strikeouts over 146.0 innings

Went six or more innings in 15 of his 25 starts to the tune of a 2.36 ERA (24 ER/91.1 IP), including 14 quality starts... lowered his Pre All-Star ERA from 5.20 (36 ER/62.1 IP) to 3.76 (35 ER/83.2 IP) over his last 14 starts

Began his professional career with Rookie-Level Helena where he tallied a 2-0 record and 3.71 ERA over 12 relief appearances...earned the win his is debut on July 4 at Missoula after going 2.0 innings of two-run ball on a trio of hits and one walk with a pair of strikeouts...selected in the second round of the 2010 First Year Player Draft by the Milwaukee Brewers out of the University of Alabama (Tuscaloosa, AL)

#### Personal

James Jacob Nelson...originally drafted in the 39th round of the 2007 First Year Player draft by the Cincinnati Reds out of Niceville (FL) High School, but decided to play collegiately at the University of Alabama, where he went 14-9 with a 4.62 ERA in 58 games across three seasons with the Tide...father, Jim, played football and threw the shotput and discus at the University of Florida...mother, Deborah, played basketball at Florida State University... enjoys playing video games and working out...selected in the second round of the 2010 First Year Player Draft by the Milwaukee Brewers

						Car	eer P	itcl	hing F	Reco	rd								
Year	Team	W-L	ERA			CG	SHO												
2010	Helena	2-0	3.71	12	0	0	0	3	26.2	30	21	11	2	0	13	33	3	0	.268
2011	Wisconsin	8-9	4.38	26	25	1	0	0	146.0	146	81	71	9	6	65	120	13	1	.266
2012	Huntsville	2-4	3.91	10	10	0	0	0	46.0	34	25	20	2	3	37	42	4	0	.206
	Brevard Co.	4-4	2.21	13	13	1	0	0	81.1	63	24	20	3	5	25	77	5	0	.216
2013	MILWAUKEE	0-0	0.90	4	1	0	0	0	10.0	2	1	1	0	0	5	8	1	0	.065
	Nashville	5-6	3.67	15	15	1	0	0	83.1	74	39	34	2	4	50	91	6	2	.240
2014	MILWAUKEE	2-9	4.93	14	12	0	0	0	69.1	82	42	38	6	8	19	57	4	0	.292
	Nashville	10-2	1.46	17	16	0	0	0	111.0	70	23	18	3	4	32	114	10	1	.179
2015	MILWAUKEE	11-13	4.11	30	30	0	0	0	177.1	163	89	81	18	13	65	148	11	1	.246
2016	MILWAUKEE	8-16	4.62	32	32	0	0	0	179.1	186	108	92	25	17	86	140	8	0	.268
2017	MILWAUKEE	12-6	3.49	29	29	1	0	0	175.1	171	75	68	16	9	48	199	6	1	.257
2018							D	ID NOT	T PLAY										
2019	MILWAUKEE	0-2	6.95	10	3	0	0	0	22.0	25	18	17	4	2	17	26	1	0	.291
	San Antonio	3-2	4.69	16	4	0	0	0	40.1	33	24	21	4	3	24	57	8	0	.219
	Wisconsin	0-0	9.00	1	0	0	0	0	1.0	2	1	1	0	0	0	1	0	0	.400
Major	League- 6 years	33-46	4.22	119	107	1	0	0	633.1	629	333	297	69	49	240	578	31	2	.260
Minor	League- 6 years	39-31	3.23	122	95	4	0	3	604.2	515	272	217	30	34	261	607	53	4	.231

#### Career Single-Game Best:

Low-Hit Complete Game: 6. June 18. 2017 vs. SD Most Innings Pitched Starter: Most Innings Pitched Reliever: Most Farned Runs Allowed:

9.0. June 18, 2017 vs. SD 2.0, September 29, 2019 at COL

9, August 11, 2017

Most Strikeouts: 11, 4x, last September 1, 2017 vs. WSH Most Walks: 8, August 26, 2015 at CLE Longest Winning Streak: 4, July 18 - August 21, 2015 Longest Losing Streak: 7, August 10 - September 26, 2014

		C	areer Field	ding Record			
Position	PCT	G	PO				
Pitcher	.908	119	30	69	10	109	5
	Coroor Tropp	actions			Injur	ad Lint	

- · June 8, 2010: Drafted by the Milwaukee Brewers in the 2nd round of the 2010 amateur draft. Player signed June 22, 2010.
- $\cdot$  January 8, 2020: Signed as a Free Agent with the Los Angeles Dodgers.
- · August 15 September 1, 2019 (right elbow effusion)
- · March 27 June 28, 2019 (right shoulder injury)
- · March 28, 2018 end of season (right shoulder inflammation)
- September 15 October 2, 2017 (right shoulder impingement)
- · September 22, 2015 end of season (head contusion)



# NODA

OF | 98

#### @ dodgers

Bats: Left Throws: Left
Height: 6-3 Weight: 235
Opening Day Age: 24

Born: March 30, 1996 in Waukegan, IL

Resides: Waukegan, IL

Acquired: Traded from Toronto with Kendall Williams in exchange for

Ross Stripling



### Career Highlights

- \* The 24-year old outfielder was acquired with Kendall Williams in exchange for Ross Stripling
- \* Kicked off his pro career in 2017 with Rookie-level Bluefield.
- \* Took Appalachian League Player of the Year honors as he batted .364 with 28 extra-base hits and 59 walks for a .507 on-base percentage and a 1.082 OPS.
- \* Named a 2017 Post-Season All-Star, MiLB.com Organizational All-Star and a Baseball America Rookie All-Star.
- \* Claimed two Player of the Week awards in 2018 as he played all 124 games for Class-A Lansing...Hit .256 with 20 home runs, 80 RBI and a 109BB/135K ratio (.421 OBP).
- \* Spent his 2019 campaign with Advanced-A Dunedin and kept a .790 OPS while playing 49 games at first base, 30 games in right.
- \* Named a Florida State League Post-Season All-Star.

# **Year-By-Year**

<u> 2020</u>

Did not participate in the 2020 season after the minor league season was cancelled

#### Personal

Ryan Anthony Noda...went to high school at Grant Community in his hometown of Fox Lake, IL...Named All-Conference, All-Area and All-State in 2014.....attended the University of Cincinnati and kept an .800 OPS while recording 22 home runs and 96 RBI in 167 games...missed only one game over three seasons.

						Car	eer	Bat	ting	Red	ord									
Year	Team	AVG		AB																
2017	Blufield	.364	66	214	62	78	18	3	7	39	0	0	3	59	60	7	4	.507	.575	5
2018	Lansing	.256	124	403	74	103	24	4	20	80	0	5	10	109	135	14	4	.421	.484	7
2019	Dunedin	.238	117	378	62	90	27	1	13	74	1	6	10	74	138	14	2	.372	.418	3
Minor	League- 3 years	.272	307	995	202	271	69	8	40	193	1	11	23	242	333	35	10	.422	.478	15

#### **Career Transactions**

- · June 10, 2017: Drafted in the 15th round of the 2017 First Year Player Draft out of the University of Cincinnati
- · February 24, 2021: Traded to Los Angeles in exchange for RHP Ross Stripling

#### **Injured List**

· No Injuries at the Major League Level



# Robinson ORTIZ

LHP | 97

#### @dodgers

Bats: Left Throws: Left
Height: 6-0 Weight: 180
Opening Day Age: 21

**Born:** January 4, 2000 in Bani, D.R. **Resides:** Bani, Dominican Republic

Acquired: Signed as an international free agent on July 2, 2017



## Career Highlights

\* The southpaw was signed out of the Dominican Republic in 2017 and has posted a 4.15 ERA, 1.22 WHIP and 151 strikeouts against 57 walks over 156 innings across three professional seasons

\* Earned MID Pitcher of the Week on August 25, 2019

'Ranked by MLB Pipeline as Dodgers' #28 prospect in 2019

Signed by Los Angeles as an international free agent on July 2, 2017

# Year-by-Year

#### 2020

Did not participate in the 2020 season after the minor league season was cancelled

#### <u> 2019</u>

Went 4-5 with a 4.59 ERA (44 ER/86.1 IP) in 19 games (18 starts) with Great Lakes Loons... struck out 74 batters and posted a 1.309 WHIP in 86.1 innings with the Loons....tossed a career-high 7 2/3 innings, yielding two hits and two walks with five strikeouts on July 24, 2019...established career highs in innings pitched (86.1) and strikeouts (74)...was named MID Pitcher of the Week on August 25, 2019

#### 2018

Made his U.S. debut in 2018, at age 18, averaging 11.7 strikeouts per nine innings while helping win the Rookie-level Arizona League championship...went 2-2 with a 4.18 ERA (15 ER/32.1 IP) in 11 games (9 starts)...struck out 42 batters for the Arizona League Dodgers

#### Personal

Robinson Stiward Ortiz... born Jan. 4, 2000 in Bani, Dominican Republican... signed to a minor league contract with the Los Angeles Dodgers on July 2, 2017

						_	_												
						Car	eer F	itel	ning F	leco	rd								
Year																			
2017	DSL Dodgers	2-2	3.13	11	11	0	0	0	37.1	33	15	13	0	2	5	35	2	1	.229
2018	GCL Dodgers	2-2	4.18	11	9	0	0	0	32.1	27	16	15	2	3	12	42	7	2	.231
2019	Great Lakes	4-5	4.59	19	18	0	0	0	86.1	73	47	44	10	5	40	74	3	2	.233
Minor	League - 3 years	8-9	4.15	41	38	0	0	0	156.0	133	78	72	12	10	57	151	12	5	.232

<sup>·</sup> July 2, 2017: Signed as a international Free Agent

**Career Transaction** 

**Injured List** 

<sup>·</sup> No Injuries at the Major League Level



#### **James**

# OUTMAN

OF | 97

#### @jamesoutman

Bats: Right Throws: Right
Height: 6-3 Weight: 215
Opening Day Age: 23

Born: May 14, 1997 in Redwood City, CA

Resides: Redwood City, CA

**Acquired:** Drafted in the seventh round of the 2018 First Year Player Draft

out of Sacramento State



## Career Highlights

- \* Slugging outfielder enters his first big league camp in 2021...has not appeared above Low-A Great Lakes in professional baseball
- \* Has a .238 career batting average with a .434 slugging percentage, 30 homers and 89 RBI in 174 games Has been successful on 32 of his 44 career stolen base attempts
- \* Tied for second in the Single-A Midwest League with 19 home runs in 2019
- \* In his first pro season in 2018, tied for the Rookie-advanced Ogden team lead with 11 home runs, while posting a ,264/.350/.490/.841 slashline in 55 games
- \* Selected by the Dodgers in the seventh round of the 2018 First-Year Player Draft out of Sacramento State University.

# **Year-By-Year**

#### <u> 2020</u>

Did not participate in the 2020 season after the minor league season was cancelled

#### **Personal**

James Outman...played three seasons of college ball at Sacramento State University, where he was selected Academic All-WAC in 2018...was a two-sport star, baseball and football, at Junipero Serra High School in San Mateo, CA...selected by the Dodgers in the seventh round of the 2018 First-Year Player Draft.

						Car	eer	Bat	ting	Red	ord									
Year																Е				
2018	AZL Dodgers	.192	10	26	5	5	1	0	1	3	0	0	2	6	4	1	1	.382	.346	0
	DSL Dodgers	.236	42	140	34	33	8	0	9	33	0	1	14	23	31	9	6	.393	.486	2
2019	Ogden	.298	63	235	57	70	22	2	19	55	0	3	15	26	79	7	6	.398	.651	5
Minor	League - 2 years	.269	115	401	96	108	31	2	29	91	0	4	31	55	114	17	13	.395	.574	7

#### **Career Transactions**

#### **Injured List**

<sup>·</sup> June 10, 2018: Drafted in the seventh round of the 2018 draft out of Sacramento State University,

 $<sup>\</sup>cdot$  Has not been on the disabled list in the Major Leagues



# PAGES

OF | 95

#### @andy\_pages\_abreu\_18

Bats: Right Throws: Right
Height: 6-1 Weight: 180
Opening Day Age: 20

**Born:** December 8, 2000 in La Habana, Cuba **Resides:** Bonao, Dominican Republic

Acquired: Signed as an international free agent on March 1, 2018



#### Career Highlights

- \* 20 year-old outfielder enters his first big league camp just three years after joining the professional ranks
- \* Earned All-Star selections in both of his professional seasons, combining to post a .269/.395/.574/.969 slashline in 115 career games in Rookie ball with the DSL Dodgers, AZL Dodgers and Ogden
- \* Selected as a mid-season Rookie-advanced Pioneer League All-Star and named to Baseball America's Rookielevel and Post-season All-Star teams in 2019, batting .298 with 19 homers and 55 RBI in 63 games with Ogden... led the PL with 22 doubles ranked among the league leaders in average (9th), OBP (.398, 7th), SLG (.651, 2nd), OPS (1.049, 4th), homers (19, 2nd), RBI (55, 2nd) and runs (57, T-1st)
- \* Named a Dominican Summer League All-Star in his first professional season in 2018, batting .236 with a .393 OBP, a .486 SLG, nine homers and 33 RBI in 42 games with the DSL Dodgers before joining the AZL Dodgers late in the campaign
- \* Signed by the Dodgers as an international free agent on March 1, 2018

# **Year-By-Year**

#### 2020

Did not participate in the 2020 season after the minor league season was cancelled

## **Personal**

Andy Pages...signed by the Dodgers an an international free agent on March 1, 2018.

						Car	eer	Bat	ting	Rec	ord									
Year																Ε				
2018	AZL Dodgers	.192	10	26	5	5	1	0	1	3	0	0	2	6	4	1	1	.382	.346	0
	DSL Dodgers	.236	42	140	34	33	8	0	9	33	0	1	14	23	31	9	6	.393	.486	2
2019	Ogden	.298	63	235	57	70	22	2	19	55	0	3	15	26	79	7	6	.398	.651	5
Minor	League - 2 years	.269	115	401	96	108	31	2	29	91	0	4	31	55	114	17	13	.395	.574	7

#### **Career Transactions**

· March 1, 2018: Signed as a minor league free agent

#### **Injured List**

· Has not been on the disabled list in the Major Leagues



#### **James**

# **PAZOS**

**LHP | 47** 

#### @jmpazos05

Bats: Right Throws: Left
Height: 6-6 Weight: 252
Opening Day Age: 29
Born: May 5, 1991 in Gilbert, AZ

Resides: Gilbert, AZ

Acquired: Signed as a free agent on December 11, 2020

ML Service: 3.035

MLB Debut: September 5, 2015

#### Career Highlights

- \* 29-year-old southpaw enters his seventh Major League season after stops with New York (AL, 2015-2016), Seattle (2017-2018) and Colorado (2019-2020) before signing a minor league contract with the Dodgers on Dec. 11, 2020
- \* Owns a career 9-6 record and 3.95 ERA across 127.2 innings with 127 strikeouts against 52 walks in 155 Major League games
- \* Has limited lefties to a .259 average (52 H/201 AB) while limiting righties to a .256 clip (73 H/285 AB) over the course of his Major League career
- \* Capped the 2017 season ranked second among Seattle relievers in strikeouts (65) and wins (4, T-2nd), third in innings pitched (53.2), fourth in games (59) and ERA (3.86) and fifth in opponent batting average (.248)
- \* During the 2018 season, did not issue a walk in 26 appearances from April 7 to June 12...during the span, collected a career-long, 14.0-inning scoreless streak from April 10 to May 15 and allowed just one run across 22 games with a 0.46 ERA (1 ER/19.2 IP) from April 10 to June 6
- \* Totaled 59 appearances across 53.2 innings in 2017 with Seattle in his first full Major League season...his 53.2 innings were ninth-most by an AL left-handed reliever
- \* Made his Major League debut on Sept. 5, 2015, with New York (AL)
- \* Holds an 11-13 record and 3.43 ERA with 21 saves and 291 strikeouts against 119 walks across 270.0 innings and 200 games (1 GS) over his Minor League career
- \* Went 1-0 with a 1.74 ERA (2 ER/10.1 IP) in 10 relief appearances for the Scottsdale Scorpions in the Arizona Fall League following the 2013 season
- \* Named a 2012 New York-Penn League mid-season All-Star after going 1-2 with three saves and a 2.30 ERA (8 ER/31.1 IP) over 21 games
- \* Picked up his first career win on Sept. 28, 2016 vs. Boston after securing the last out of the top of the ninth before a walk-off grand slam by Mark Teixeira
- 🕇 Drafted by the Yankees in the 13th round of the 2012 First-Year Player Draft out of the University of San Diego

# Year-By-Year

#### 2020

- \* Posted a 16.88 ERA (10 ER/5.1 IP) with one strikeout against five walks over six appearances with Colorado
- \* Spun a pair of scoreless outings over two innings of work on Aug.12 and Aug. 23

#### 2019

- \* Designated for assignment by Philadelphia on April 24 and traded to Colorado for 2B Hunter Stovall on April 26
- \* Spent the majority of the season with Triple-A Albuquerque and tallied an 8.80 ERA (43 ER/44.0 IP) with 42 strikeouts against 23 walks in 39 games
- \* Promoted to the big-league club on Sept. 1 and turned in a 1.74 ERA (2 ER/10.1 IP) with 10 strikeouts against four walks over 12 appearances in his debut season with Colorado

Went 1-4 with an 8.42 ERA (48 ER/51.1 IP) between Triple-A Lehigh Valley and Albuquerque...allowed just a pair of earned runs over 10.1 innings in 12 appearances, including seven consecutive scoreless outings with a 1.20 WHIP to begin his tenure with the Rockies

#### 2018

- \* Appeared in a career-high 60 games with Seattle and posted a 2.88 ERA (16 ER/50.0 IP) with 45 strikeouts against 15 walks to go alongside a 1.24 WHIP
- \* Did not issue a walk in 26 appearances from April 7 to June 12...during the span, spun a career-long, 14.0-scoreless innings from April 10 to May 15 and allowed just one run across 22 games with a 0.46 ERA (1 ER/19.2 IP) from April 10 to June 6
- \* Optioned to Triple-A Tacoma on Aug. 19 and allowed one hit, one walk and a pair of strikeouts over a trio of appearances before a recall on Sept. 1
- \* Traded to Philadelphia with SS Jean Segura and RHP Juan Nicasio for 1B Carlos Santana and SS J.P. Crawford on Dec. 3

#### 2017

- \* Ranked second among Seattle relievers in strikeouts (65) and wins (4, T-2nd), third in innings pitched (53.2), fourth in games (59) and ERA (3.86) and fifth in opponent batting average (.248)
- \* Totaled 59 appearances across 53.2 innings with Seattle in his first full Major League season...his 53.2 innings were ninth-most by an AL left-handed reliever
- \* Posted a 0.43 ERA (1 ER/21.0 IP) with 24 strikeouts across 13 appearances when tossing 1.1 innings or more

Went 2-1 with a 2.01 ERA (7 ER/31.1 IP) with 38 strikeouts over the first 30 games of the season... allowed just three earned runs over 19.1 innings with 24 strikeouts from May 5 to June 19...limited left-handers to a .218 average (17 H/78 AB) and right-handers to a .266 average (34 H/128 AB)...held opposing hitters to a .224 average (33 H/147 AB) across 46 games when he appeared in the seventh inning or later

#### 2016

- \* Served three stints with New York (AL) where he went 1-0 with a 13.50 ERA (5 ER/3.1 IP) over seven games...made his first appearance of the season in his third callup with the team on Sept. 6
- \* Notched his first Major League win on Sept. 28 vs. Boston after securing the last out in the top of the ninth before a walk-off grand slam by Mark Teixeira
- \* Appeared in 23 outings with Triple-A Scranton/Wilkes-Barre and went 2-2 with one save at a 2.63 clip (8 ER/27.1 IP) with 41 strikeouts

Placed on the injured list on June 9 and made a rehab assignment with Short-Season Staten Island on Aug. 19, where he tossed 3.2 innings and allowed a trio of hits with six strikeouts and a walk over a pair of games...traded to Seattle for RHP Zack Littell on Nov. 18

#### 2015

- \* Made his MLB debut with New York (AL) on Sept. 5, 2015 against Tampa Bay, where he spun 0.2 innings and fanned one
- \* Tossed five scoreless innings over 11 Major-League appearances and capped the season with three strikeouts and walks, apiece, while limiting opposing hitters to a .176 average (3 H/5.0 IP)
- \* Posted a 1.27 ERA (6 ER/42.2 IP) over 27 games between Double-A Trenton and Triple-A Scranton/Wilkes Barre

Placed on the injured list on April 9 and activated on May 28...began the season with Double-A Trenton where he turned in a 1.86 ERA (2 ER/9.2 IP) with 12 strikeouts and one save in six appearances...promoted to Triple-A Scranton/Wilkes Barre on June 16 and posted a 3-1 record and 1.09 ERA (4 ER/33.0 IP) with two saves en route to a September callup...allowed just a pair of earned runs on 10 hits over 15.0 innings of work during the month of July and went 1-1 with a 1.20 ERA during his nine appearances of the month...held opposing lefties to a .179 average at the rate of a 0.82 ERA with 22 strikeouts over 11 innings of work as a RailRider...attended Yankee Spring Training as a non-roster invitee

#### 2014

- \* Combined to go 0-3 with a 2.42 ERA (18 ER/67.0 IP) posting career-highs in saves (10) and strikeouts (75) over 46 games (1 GS) between Double-A Trenton and High-A Tampa
- \* Began the season making his High-A debut with Tampa, where he went 0-2 with a 3.96 ERA (11 ER/25.0 IP) with four saves and 33 strikeouts against six walks over 18 games (1 GS)
- \* Ascended to Double-A Trenton on June 3 where he spent the balance of the season and turned in a 1.50 ERA (7 ER/42.0 IP) with six saves and 42 strikeouts against 19 walks over 28 games

#### 2013

- \* Broke camp with Short-Season Staten Island where he appeared in one game and tossed a one-hit scoreless inning before ascending to Single-A Charleston for the remainder of the season
- \* Turned in a 3-1 record and 4.05 ERA (15 ER/33.1 IP) with one save over 24 games with the RiverDogs
- \* Ended his 2013 campaign with five scoreless outings from Aug. 19-31, fanning five with just one walk over 6.2 innings

#### 2012

- \* Began his professional career with Short-Season Staten Island...went 2-2 with three saves and a 1.79 ERA (8 ER/40.1 IP) with 39 strikeouts against 19 walks over 28 games
- \* Posted scoreless frames in 25 of his 28 outings including a 13.2-innings scoreless streak over his last 10 games,

\* Garnered mid-season New York-Penn League All-Star honors after going 1-2 with three saves and a 2.30 ERA (8 ER/31.1 IP) over 21 games

#### **Personal**

James Manuel Pazos...began his collegiate career in 2010 at Chandler-Gilbert Junior College (AZ)...transferred to the University of San Diego for the 2011 and 2012 seasons and posted a 2.65 ERA (31 ER/105.1 IP) in 49 games (5 GS) for the Toreros...attended Highland (AZ) High School...garnered All-Arizona acknowledgment and named Fiesta Region Pitcher of the Year during his senior season...selected by Tampa Bay in the 40th round of the 2009 First-Year Player Draft but did not sign...later drafted by New York (AL) in the 13th round of the 2012 First-Year Player Draft

					-	Car	eer F	itcl	ning F	Reco	rd								
Year	Team	W-L	ERA	G	GS	CG	SHO												
2012	Staten Island	2-2	1.79	28	0	0	0	3	40.1	29	9	8	0	0	19	39	3	0	.196
2013	Staten Island	0-0	0.00	1	0	0	0	0	1.0	1	0	0	0	0	1	1	0	0	.250
	Charleston	3-1	4.05	24	0	0	0	1	33.1	27	15	15	3	2	8	32	2	0	.220
2014	Tampa	0-2	3.96	18	1	0	0	4	25.0	23	13	11	0	2	6	33	1	0	.237
	Trenton	0-1	1.50	28	0	0	0	6	42.0	28	7	7	0	1	19	42	4	0	.190
2015	Trenton	0-0	1.86	6	0	0	0	1	9.2	4	2	2	1	0	0	12	1	0	.129
	Scranton-WB	3-1	1.09	21	0	0	0	2	33.0	25	6	4	0	2	15	37	2	0	.208
	NEW YORK - AL	0-0	0.00	11	0	0	0	0	5.0	3	0	0	0	0	3	3	1	0	.176
2016	Staten Island	0-0	0.00	2	0	0	0	0	3.2	3	0	0	0	0	1	6	0	0	.231
	Scranton-WB	2-2	2.63	23	0	0	0	1	27.1	19	8	8	1	0	19	41	0	0	.194
	NEW YORK - AL	1-0	13.50	7	0	0	0	0	3.1	7	5	5	2	0	1	3	0	0	.438
2017	SEATTLE	4-5	3.86	59	0	0	0	0	53.2	51	30	23	7	5	24	65	4	1	.248
2018	Tacoma	0-0	0.00	3	0	0	0	0	3.1	1	0	0	0	1	1	2	0	0	.091
	SEATTLE	4-1	2.88	60	0	0	0	0	50.0	47	19	16	4	5	15	45	2	0	.249
2019	Albuquerque	1-3	8.80	39	0	0	0	1	44.0	69	45	43	8	2	23	42	2	0	.361
	Lehigh Valley	0-1	6.14	7	0	0	0	2	7.1	8	6	5	0	1	7	4	1	0	.267
	COLORADO	0-0	1.74	12	0	0	0	0	10.1	7	2	2	1	0	4	10	0	0	.200
2020	COLORADO	0-0	16.88	6	0	0	0	0	5.1	10	10	10	3	0	5	1	0	0	.435
Major	League- 6 years	9-6	3.95	155	0	0	0	0	127.2	125	66	56	17	10	52	127	7	1	.257
Minor	League-7 years	11-13	3.43	200	1	0	0	21	270.0	237	111	103	13	12	119	291	16	0	.234

Low-Hit Complete Game: Most Innings Pitched Starter:

Most Innings Pitched Reliever:

Most Earned Runs Allowed:

Most Walks: 2.2 April 22, 2018 at TEX

4, (2x), last, August 2, 2020 vs. HOU

Most Strikeouts: 5, August 18, 2017 at TB June 25, 2017 vs. HOU

Longest Winning Streak: 3 games, June 28 - September 15, 2018 Longest Losing Streak: 2 games, July 5 - 23, 2017

		(	Career Field	ing Record			
Position	PCT	G	P0				
Pitcher	1.000	155	8	15	0	23	3
	Career Trans	actions			Injure	d List	

- · June 9, 2009: Drafted by the Tampa Bay Rays in the 40th round of the 2009 amateur draft, but did not sign.
- · June 5, 2012: Drafted by the New York Yankees in the 13th round of the 2012 amateur draft. Player signed June 11, 2012.
- · November 18, 2016: Traded by the New York Yankees to the Seattle Mariners for Zack Littell.
- · December 3, 2018: Traded by the Seattle Mariners with Juan Nicasio and Jean Segura to the Philadelphia Phillies for J.P. Crawford and Carlos Santana.
- · April 26, 2019: Traded by the Philadelphia Phillies to the Colorado Rockies for Hunter Stovall (minors)
- · December 11, 2020: Signed as a Free Agent with the Los Angeles Dodgers.

· No injuries at the Major League level



# PEPIOT

RHP | 71

#### @ rpepiot10

Bats: Right
Height: 6-3
Weight: 205
Opening Day Age: 23

Born: August 21, 1997 in Indianapolis, IN

Resides: Westfield, IN

Acquired: Drafted in the third round of the 2019 First Year Player Draft out

of Butler University



\* The Indiana native enters his second full season with the Dodgers organization after posting a 1.93 ERA (5 ER/23.1 IP) with 31 strikeouts in 13 combined games (10 starts) with the AZL Dodgers and Single-A Great Lakes in 2019

- \* Ranks 24th among Dodger Top Prospects according to MLB Pipeline
- \* Pitched three collegiate seasons with Butler, where he went 14-8 with a 3.61 ERA (88 ER/219.1 IP) ... broke the career strikeout record at BU (306) and the single-season record (126) as a junior in 2019
- \* Became highest draft pick in school history after being selected by the Dodgers in the 3rd round of 2019 First-Vear Player Draft

# **Year-By-Year**

#### <u>2020</u>

Spent part of the campaign at the alternate site on the USC campus

#### <u>2019</u>

Split the season between Rookie-League AZL Dodgers and Single-A Great Lakes...apeared in four games for the AZL Dodgers, going 0-0 with a 0.00 ERA (0 ER/5.0 IP) with 10 strikeouts, while making nine starts for the Great Lakes Loons... He was assigned to Great Lakes on July 17, going 0-0 with a 2.45 ERA (5 ER/18.1 IP) with 21 strikeourts

## **Personal**

Ryan Michael Pepiot... attended Westfield High School (IN)...he was a three-sport star in high school (baseball, basketball, and a football quarterback)... drafted in the third round of the 2019 First-Year Player Draft out of Butler

						Car	eer F	itch	ning R	eco	rd								
Year	Team	W-L	ERA	G	GS	CG	SHO	SV											
2019	AZL Dodgers	0-0	0.00	4	1	0	0	0	5.0	2	0	0	0	1	4	10	0	0	.118
	Great Lakes	0-0	2.45	9	9	0	0	0	18.1	13	6	5	0	1	9	21	0	0	.197
Minor	League - 1 year	0-0	1.93	13	10	0	0	0	23.1	15	6	5	0	2	13	31	0	0	.181

#### **Career Transactions**

 June 11, 2019: Drafted in the third round of the 2019 First-Year Player Draft out of Butler University.

#### **Injured List**

· No Injuries at the Major League Level



# RAVELO

IF | 37

#### @rangelr24

Bats: Right Throws: Right
Height: 6-1 Weight: 235
Opening Day Age: 28

Born: April 24, 1992 in La Habana, Cuba

Resides: Miami, FL

Acquired: Signed as a Free Agent on January 9, 2021

ML Service: 1.054 ML Debut: June 17, 2019

#### Career Highlights

- \* 28-year-old utility man enters his 13th professional season and first Spring Training with the Dodgers after playing in parts of two Major League seasons with St. Louis, where he slashed .189/.250/.351 with a trio of doubles and home runs, apiece, and 13 RBI across 42 games from 2019-2020
- \* Owns a .299/.370/.440 line with 213 doubles, 19 triples, 62 home runs and 482 RBI across 10 seasons within Chicago (AL), Oakland and St. Louis' organizations
- \* Made his Major League debut with St. Louis on June 17, 2019, vs. Miami and notched his first Major League hit two days later with a single in the sixth inning off Miami's Trevor Richards
- \* Hit the longest Cardinals' home run of the StatCast era after launching a 487-foot shot to left-centerfield off Tim Melville at Coors Field on Sept. 12, 2019
- \* Launched his first Major League home run on Sept. 5, 2019, vs. San Francisco with a pinch-hit, two-run shot in the eighth inning off Kyle Barraclough
- \* Garnered Pacific Coast League mid-season All-Star honors with Triple-A Memphis in 2019 after slashing .323/.402/.512 with 18 doubles, a triple, nine home runs and 42 RBI across 71 games prior to the All-Star break
- Named the Birmingham Barons 2014 Player of the Year and received postseason All-Star honors after capping the season slashing .309/.386/.473 with 37 doubles, four triples, 11 home runs and 66 RBI across 133 games, including a .996 fielding percentage (4 E/998 TC) in 108 games (107 GS) at first base
- \* In addition to securing back-to-back PCL Championships in 2017 and 2018 with Memphis, won the Triple-A National Championship in 2018
- \* Named a 2012 South Atlantic League mid-season All-Star with Single-A Kannapolis after slashing .299/.352/.423 with 18 doubles, three triples, a pair of home runs and 34 RBI in 64 games before the All-Star break
- \* Selected by Chicago (AL) in the sixth round of the 2010 First-Year Player Draft out of Hialeah (FL.) High School

# **Year-By-Year**

#### 2020

- \* Logged 13 games (10 GS) for St. Louis and hit .171 (6-for-35) with a double, home run and six RBI
- \* Made 10 starts of errorless baseball across first base, left field, right field and DH over 50.0 innings and 23 total chances...turned a pair of double plays with 21 putouts and two assists
- \* Collected a multi-hit game on Sept. 10 vs. Detroit after launching a home run and driving in three in a 2-for-2 performance

#### 2019

- \* Made his Major League debut on June 17 vs. Miami after playing in 838 Minor League games
- \* Ended his first Major League season hitting .205 (8-for-39) with a pair of doubles, two home runs and seven RBI amidst four recalls and 29 games
- \* Ranked tied for sixth among MLB rookies in pinch-hit at-bats (20), including three of his five hits going for extra bases...also tallied a .318 OBP as a pinch-hitter

Collected his first Major League hit on June 19 with a single in the sixth inning off Miami's Trevor Richards...four of his eight hits went for extra bases, including a pair of home runs and doubles...secured a team-high and third-highest exit speed velocity average in the NL (94.8 MPH), behind Reds Michael Lorenzen (97.0) and Edwin Rios (95.5)...made all five of his Major League starts at first base, where he turned in a total of 43.0 innings of errorless

baseball across 36 total chances...the team went 6-3 across his nine games in the infield...hit the longest Cardinals' home run of the StatCast era after launching a 487-foot shot to left-centerfield off Tim Melville at Coors Field on Sept. 12...batted .333 (6-for-18) with a pair of doubles, one home run and three RBI at home, compared to his .095 (2-for-21) mark with one home run and four RBI on the road...recalled on Sept. 1 and capped the season hitting .250 (5-for-20) with a pair of home runs and six RBI across 15 games...hit is first Major League home run on Sept. 5, a 422 -foot, pinch-hit, two-run home run vs. San Francisco...named a mid-season PCL All-Star after slashing .323/.402/.512 with 18 doubles, a triple, nine home runs and 42 RBI across 71 games prior to the All-Star break...capped the season garnering MiLB.com Organizational All-Star honors after turning in a .299 (100-for-334) average with 20 doubles, a triple, 12 home runs and 56 RBI in 95 games

#### 2018

- \* Tallied career highs in home runs (13), RBI (67), OBP (.392), slugging (.487) and OPS (.879) while hitting .308 (107-for-347) with 19 doubles and a pair of triples across 100 games with Triple-A Memphis
- \* Received Cardinals Minor League Player of the Month honors for June after hitting .449 (31-for-69) with six home runs and 23 RBI...his .499 average was the eighth-highest in all of Minor League Baseball for June, while his .537 OBP ranked sixth during the span
- \* Ranked fifth among Cardinals farmhands with his 67 RBI and ninth in OPS (.879)

Made just one error at first base over 422 chances for a .998 fielding percentage......tallied a 16-game hitting streak from July 24 to Aug. 14, where he hit .407 (24-for-59) during the span...hit safely in 17-straight road games from July 15 to the end of the season...hit his first career grand slam vs. Reno on June 11...clubbed .636 (7-for-11) with 16 RBI in bases-loaded situations during the season...collected his first career multi-home run game on July 24 when he launched a solo homer in the second inning and a three-run shot in the fifth inning at Salt Lake...played in eight PCL playoff games where he hit .290 (9-for-31) with four runs scored and two RBI...went 3-for-4 with three runs scored in the Triple-A Championship game against Durham on Sept. 18...played in 36 games for Lara in the Venezuelan Winter League, where he batted .320 with a trio of home runs, 16 RBI and 22 walks for a .428 OBP

#### 2017

- \* Signed with St. Louis as a Minor League free agent on April 7 and spent the entirety of the season with Triple-A Memphis, where he slashed .314/.383/.480 with 25 doubles, a triple, eight home runs and 41 RBI across 89 games
- \* Collected a team-high, 15-game hitting streak from May 9 to June 3, where he batted .429 (21-for-49) during the span
- \* Made 52 starts at first base, 12 in right field and three in left field...totaled a .995 fielding percentage (2 E/404 TC) across 431.1 innings at first and a combined .929 fielding percentage (2 E/28 TC) across 122.0 innings in the outfield

Hit .367 (33-for-90) with runners in scoring position...went 3-for-4 on May 18 to elevate his batting average from .295 to .333 and never dipped below .300 for the remainder of the season...missed the 2017 postseason after getting hit by a pitch from Hiram Burgos at Colorado Springs on Sept. 2...placed on the seven-day IL with a right thumb contusion on Sept. 5...his .397 average over 38 games for Lara in the Venezuelan Winter League was good for the third-highest average in the league

#### 2016

- \* Spent the 2016 season with Oakland's Triple-A Nashville, where he hit .262 (96-for-367) with 23 doubles, a triple, eight home runs and 54 RBI across 106 games
- \* Reached base in 18 of 21 games from May 6 to June 5, and stroked .316 (24-for-76) with 19 runs scored, six doubles, a triple, three home runs and 17 RBI to accompany a .398 OBP during the span
- \* Turned in a .300/.414/.444 line with eight doubles, six homers and 27 RBI while drawing more walks than strikeouts (32 BB/20 SO) in 53 games with Lara in the Venezuelan Winter League

Hit .444 (4-for-9) with 15 RBI in bases-loaded situations...also hit .444 (4-for-9) with a double, home run and six RBI with runners at third...struggled behind in the count, hitting .188 (25-for-133) with five doubles, three home runs and 15 RBI, compared to his .336 (37-for-110) mark with 10 doubles, a triple, two home runs and 22 RBI...drew 34 walks against just eight strikeouts when ahead in the count

#### 2015

- \* Began the season on the IL with Nashville after undergoing a partial ECU tendon repair on March 13, performed by Dr. Mark Leber at the Gateway Surgery Center in Phoenix
- \* Reinstated from the IL on June 22 and made a rehab assignment with AZL Athletics (9 G) before being assigned to Double-A Midland on July 11...played in 22 games as a RockHound and tallied a .318 (28-for-88) average with six doubles, a triple, two home runs and 17 RBI before ascending to Triple-A Nashville on Aug. 5
- \* Named the Venezuelan Winter League Offensive Player of the Year after slashing .354/.480/.562 with 13 doubles, eight home runs and 38 RBI across 55 games...sat among the top in the league in OBP (1st), OPS (1st), walks (2nd, 41) slugging (3rd), RBI (5th), stolen bases (5th, 7), doubles (7th), home runs (7th) and average (8th)

Spent the balance of the season slashing .277/.324/.376 with five doubles, a triple and home run apiece, and 18 RBI across 28 games for Triple-A Nashville...averaged a hit a game (28 H) as a Sound...stroked .312 (24-for-77) with four doubles, a triple, one home run and 17 RBI across 22 games during his first month back with Nashville in August... hit .394 (13-for-33) with two extra-base hits and 16 RBI with runners in scoring position...went 11-for-34 (.324) with a trio of doubles and RBI, apiece, in two-out situations...traded to Oakland from Chicago (AL) with RHP Chris Bassitt, C Josh Phegley and SS Marcus Semien in exchange for RHP Jeff Samardzija and RHP Michael Ynoa

#### 2014

- \* Named Birmingham Barons Player of the Year after slashing .309/.386/.473 with 37 doubles, four triples, 11 home runs and 66 RBI across 133 games, including a .996 fielding percentage (4 E/998 TC) in 108 games (107 GS) at first base
- \* Notched career highs in games (133), at-bats (476), runs (72), hits (147), total bases (225), doubles (37), triples (4), walks (56) and stolen bases (10)
- \* Led the Southern League in doubles and ranked among the top in batting average (2nd), hits (2nd), runs (5th), total bases (3rd) OBP (5th) and slugging (5th)

Rated as the No. 10 prospect in the White Sox organization by Baseball America and tabbed as possessing the best strike-zone discipline...named a Southern League postseason All-Star in his first season at Double-A... accumulated a 26-game hitting streak from June 9 to July 10, where he batted .382 (39-for-102) with 18 runs scored, 11 doubles, a pair of home runs and 17 RBI en route to the longest hitting streak in the league for 2014 and third-longest in Barons' team history...played in one game for Escogido during the Dominican Winter League

#### 2013

- \* Split the season between Single-A Kannapolis (17 G) and Advanced-A Winston Salem (84 G), turning in a combined .299 (106-for-354) average with 31 doubles, a pair of triples, four home runs and 62 RBI
- \* Began the season with Single-A Kannapolis, where he hit .226 (12-for-53) with four doubles and nine RBI before ascending to Advanced-A Winston Salem on May 2
- \* Spent the balance of the season slashing .312/.393/.455 with 27 doubles, a pair of triples, four home runs and 53 RBI across 84 games for the Dash

Ranked sixth among White Sox farmhands in OBP (.388) and seventh in batting average (.299)...hit .857 (6-for-7) with 16 RBI in bases-loaded situations...landed on the seven-day IL on April 23 with a laceration on his left hand and was later reinstated May 2....placed back on the seven-day IL on May 5 with a laceration on his left thumb and was reinstated on May 18...hit .382 (52-for-136) in 38 games on the road versus his .255 (42-for-165) mark in 46 games at BB&T Ballpark

#### 2012

- \* Slashed .290/.343/.397 with 19 doubles, three triples, a pair of home runs and 39 RBI across 76 games with Single-A Kannapolis
- \* Named a South Atlantic mid-season All-Star after hitting .299 (72-for-241) with 18 doubles, three triples, a pair of home runs and 34 RBI in 64 games prior to the All-Star break
- \* Saw his best offensive month in April, when he slashed .344/.386/.489 with six doubles, a pair of triples, one home run and 13 RBI across 23 games

#### 2011

- \* Began the season with Rookie-Level Bristol, where he hit .384 (28-for-73) with seven doubles, a triple and 13 RBI before ascending to Single-A Kannapolis on July 18, where he slashed .317/.368/.373 with nine doubles and 21 RBI across 43 games...capped the season notching a career-high combined .338 average (79-for-234) in 63 games
- \* Tallied a 20-game hitting streak from July 6 to July 30, batting .407 (33-for-81) with seven doubles and 15 RBI during the span
- \* Collected a season-high five RBI after going 3-for-6 with a double at Rome on Aug. 30

#### 2010

Began his professional career with Rookie-Level Bristol, where he hit .254 (44-for-173) with nine doubles, a triple, one home run and 21 RBI across 48 games...launched his first professional home run at Princeton on July 15

#### Personal

Rangel Ravelo...attended Hialeah (FL) High School where he was a First-Team All-Dade County selection by the Miami Herald...hails from the same high school that produced Major Leaguers Bucky Dent, Charlie Hough, Alan Wiggins and Gio Gonzalez...drafted by the White Sox in the sixth round of the 2010 First-Year Player Draft out of Hialeah High School

						Car	eer	Bat	ting	Red	ord									
Year	Team	AVG		AB			2B	3B	HR	RBI		SF	HBP	BB	SO	SB	CS	OBP	SLG	Ε
2010	Bristol	.254	48	173	17	44	9	1	1	21	5	0	0	9	25	0	2	.291	.335	17
2011	Bristol	.384	20	73	10	28	7	1	0	13	0	1	2	2	12	2	0	.410	.507	1
	Kannapolis	.317	43	161	11	51	9	0	0	21	0	0	1	12	19	0	1	.368	.373	10
2012	Kannapolis	.290	76	290	32	84	19	3	2	39	3	7	7	20	38	6	1	.343	.397	15
2013	Kannapolis	.226	17	53	9	12	4	0	0	9	0	1	1	11	11	1	1	.364	.302	0
	Winston-Salem	.312	84	301	43	94	27	2	4	53	1	3	2	40	46	4	1	.393	.455	6
2014	Birmingham	.309	133	476	72	147	37	4	11	66	2	8	9	56	77	10	6	.386	.473	5
2015	AZL A's	.360	9	25	7	9	3	1	0	7	0	0	3	7	3	1	0	.543	.560	1
	Midland	.318	22	88	13	28	6	1	2	17	0	1	0	9	17	0	1	.378	.477	1
	Nashville	.277	28	101	10	28	5	1	1	18	1	2	1	7	22	0	0	.324	.376	0
2016	Nashville	.262	106	367	60	96	23	1	8	54	3	4	8	34	63	1	1	.334	.395	3
2017	Memphis	.314	89	306	49	96	25	1	8	41	0	3	5	31	56	1	2	.383	.480	4
2018	Memphis	.308	100	347	57	107	19	2	13	67	0	2	7	42	49	0	1	.392	.487	1
2019	Memphis	.299	95	334	50	100	20	1	12	56	0	1	9	37	61	0	1	.383	.473	5
	ST. LOUIS	.205	29	39	4	8	2	0	2	7	0	1	0	3	12	0	0	.256	.410	0
2020	ST. LOUIS	.171	13	35	5	6	1	0	1	6	0	2	0	4	6	0	0	.244	.286	0
Major	League - 2 years	.189	42	75	9	14	3	0	3	13	0	3	0	7	18	0	0	.250	.351	0
Minor	League - 10 years	.299	870	3095	440	924	213	19	62	482	15	33	55	317	499	26	18	.370	.440	69

#### Career Single-Game Bests

Most Hits: 2, Sept. 10, 2020 vs. DET Most RBI: 3, Sept. 10, 2020 vs. DET Most Home Runs: 1, (3x), last, Sept. 10, 2020 vs. DET

Most Home Runs: 1, (3x), last, Sept. 10, 2020 vs. DE Most Runs Scored: 2, Sept. 10, 2020 vs. DET

Most Stolen Bases: ---Most Walks: 1, (7x), last, Sept. 17, 2020 at PIT Longest Hitting Streak: 4 games, Sept. 6 - 13, 2020 Grand Slams: ---

		C	areer Field	ing Record			
Position	PCT	G	P0	A	E	TC	DP
First Base	1.000	12	51	2	0	53	4
Left Field	1.000	1	2	0	0	2	0
Right Field	1.000	4	3	1	0	4	0

#### **Career Transactions**

- · June 8, 2010: Drafted by the Chicago White Sox in the 6th round of the 2010 amateur draft. Player signed June 10, 2010.
- December 9, 2014: Traded by the Chicago White Sox with Chris Bassitt, Josh Phegley and Marcus Semien to the Oakland Athletics for Jeff Samardzija and Michael Ynoa.
- · April 6, 2017: Signed as a Free Agent with the St. Louis Cardinals.
- $\cdot$  January 9, 2021: Signed as a Free Agent with the Los Angeles Dodgers

#### **Injured List**

· August 5 - Sept. 2, 2020 (illness)



# Nick

# ROBERTSON

RHP | 98

#### @ nprobertson\_

Bats: Right Throws: Right
Height: 6-6 Weight: 265

Opening Day Age: 22

Born: July 16, 1998 in Roanoke, VA

Resides: Roanoke, VA

Acquired: Drafted in the seventh round of the 2019 First Year Player Draft

out of James Madison University.

#### Career Highlights

\*The Dodgers' seventh-round selection in 2019 Draft enters his first big league camp

\* In his only prior professional season in 2019, picked up one save in 16 relief appearances, while posting a 1.65 ERA, a .155 opponents' batting average and a 0.61 WHIP with the Rookie-level AZL Dodgers and Rookie-advanced Ogden

\* Has 23 strikeouts against one walk in 16.1 professional innings

\* Selected by the Dodgers in the seventh round of the 2019 First-Year Player Draft out of James Madison University

# **Year-By-Year**

### <u> 2020</u>

Did not participate in the 2020 season after the minor league season was cancelled

#### **Personal**

Nicholas Parker Robertson...played college ball at James Madison University...attended Franklin County High School in Rocky Mount, VA...selected by the Dodgers in the seventh round of the 2019 First-Year Player Draft.

					-	Car	eer F	itch	ning R	eco	r d								
Year	Team W-L ERA G GS CG SHO SV IP H R ER HR HE																		
2019	Ogden 0-0 2.45 11 0 0 0 1 11.0 7 3 3 0 0															16	2	0	.179
	AZL Dodgers	0-0	0.00	5	0	0	0	0	5.1	2	1	0	0	1	0	7	0	0	.105
Minor	League - 1 year	1.65	16	0	0	0	0	1	16.1	9	4	3	0	1	1	23	2	0	.155

#### **Career Transaction**

# · June 10, 2019: Drafted by the Los Angeles Dodgers in the seventh round out of James Madison University

#### **Injured List**

No Injuries at the Major League Level



# ROMERO

LHP | 68

#### @dodgers

Bats: Right Throws: Left
Height: 6-3 Weight: 232
Opening Day Age: 30

Born: January 24, 1991 in Santo Domingo, D.R.

Resides: Santo Domingo, D.R.

Acquired: Signed as a free agent on January 14, 2021

ML Service: 3.017

MLB Debut: September 22, 2013

#### Career Highlights

\* 30-year-old southpaw enters his 14th professional season and first with the Dodgers after playing in parts of five Major League seasons with Tampa Bay (2013-16), Washington (2017-18), Pittsburgh (2018) and Kansas City (2018), totaling a career 4-6 record and 5.12 ERA (83 ER/146.0 IP) with three saves and 156 strikeouts against 74 walks across 137 games (1 GS)

\* In 11 Minor League seasons amongst the Tampa Bay (2008-16), Washington (2017) and Pittsburgh (2018) organizations, owns a 36-40 record and 3.72 ERA (294 ER/711.2 IP) with one save, a 1.33 WHIP and 672 strikeouts against 347 walks in 174 games (127 GS)

\* Played eight seasons of international baseball between offseasons in the Dominican Winter League (2012, 2014-21) and Nippon Professional Baseball Organization (2019)

\* Made his Major League debut on Sept. 22, 2013, vs. Baltimore, allowed just one hit and issued four walks across 4.2 innings in his only big-league start

\* Retired his first 17 batters faced during the 2016 season, which was the longest streak to start a season in Rays' franchise history...the streak ended on April 21 at Boston in his fifth appearance after issuing a walk to Christian Vazquez

- \* Secured his first Major League win on April 26, 2016, vs. Baltimore, tossed one scoreless inning, giving up one hit with one strikeout
- \* Owns a 4-6 record with three saves (8 SVO) and a 5.29 ERA (83 ER/141.1 IP) with 156 strikeouts against 70 walks in 136 Major League relief appearances
- \* Ranked among the top 30 Tampa Bay prospects across six seasons by Baseball America, tabbed as high as No. 4 in 2014
- \* Selected to participate in the Futures Games in three consecutive seasons (2012-14) as a Tampa Bay farmhand
- \* Named a 2013 MiLB.com Organization All-Star after going 11-7 with a 2.61 ERA (43 ER/148.1 IP) with 112 strikeouts against 75 walks across 28 starts between Double-A Montgomery and Triple-A Durham...ranked among the top Rays' farmhands in wins (T-4th, 11), starts (T-1st, 28), innings (6th, 148.1) and strikeouts (4th, 112) that season
- \* Garnered 2013 Southern League midseason All-Star honors after going 8-4 with a 2.93 ERA (32 ER/98.1 IP) across 19 pre-All-Star starts, capped the season collecting Southern League postseason All-Star honors after totaling an 11-7 record and 2.76 ERA (43 ER/140.1 IP) in 27 starts
- \* Received Florida State League Pitcher of the Week honors on June 18, 2012, after spinning 7.0, no-hit innings with six strikeouts vs. St. Lucie on June 11, 2012
- \* Began his professional career signing a free-agent contract with Tampa Bay on June 2, 2008

# **Year-By-Year**

#### <u> 2020</u>

- \* Made four starts for Escogido in the Dominican Winter League
- \* Went 0-2 with a 3.95 ERA (6 ER/13.2 IP) with nine strikeouts against a trio of walks
- \* Signed a Minor League free-agent contract with the Dodgers on Jan. 14, 2021

### <u> 2019</u>

\* Played the 2019 season for the Chunichi Dragons of the NPB

- \* Posted an 8-10 record and 4.26 ERA (55 ER/116.1 IP) with 105 strikeouts against 55 walks in 21 games over the regular season...his 105 K's ranked 10th in the Central League...also played in three games for the Dragons' farm team, going 0-0 with a 1.93 (3 ER/14.0 IP) with 15 strikeouts against just three walks
- \* Spent the winter playing for Escogido in the Dominican Winter League, went 0-1 with a 3.00 ERA (3 ER/9.00 IP) over a pair of starts

#### 2018

- \* Spent the season amongst Washington (2 G), Pittsburgh (2 G) and Kansas City (4 G), seeing Major League time with all three organizations before being designated for assignment by the Royals on July 21 to end his 2018 campaign
- \* Totaled an 0-0 record and 12.60 ERA (14 ER/10.0 IP) with 10 strikeouts against six walks in eight relief appearances with the Nationals, Pirates and Royals
- \* Turned in a 1-2 record and 5.14 ERA (4 ER/7.0 IP) in eight games (1 GS) across three levels of the Pirates' farms system

Despite posting a 12.60 ERA (14 ER/10.0 IP) over eight appearances on the season, turned in a 4.91 ERA (4 ER/7.1 IP) with seven strikeouts over a stretch of five consecutive games from April 3 to July 8...posted a 4.50 ERA (3 ER/6.0 IP) over four games at home with Pittsburgh (2 G) and Kansas City (2 G), compared to his 24.75 ERA (11 ER/4.0 IP) in four games on the road with Washington (2 G) and Kansas City (2 G)...designated for assignment by Washington after turning in a 13.50 ERA (3 ER/2.0 IP) over a pair of games....claimed off waivers by Pittsburgh and made two appearances, allowing a pair of earned runs on seven hits with five strikeouts against three walks over 4.0 innings of work before landing on the 10-day IL on April 29 (retro April 26) with a left shoulder impingement...made one start in a rehab assignment with Single-A Bradenton and a pair of rehab appearances with Double-A Altoona before spending the balance of his time in the organization at Triple-A Indianapolis...tallied five appearances with Indy, and posted a 1-1 record with a 6.23 ERA (3 ER/4.1 IP) before being designated for assignment on July 2...picked up by Kansas City on July 5 and capped his journeyman campaign with four appearances with the Royals...posted a 20.25 ERA (9 ER/4.0 IP) and gave up three home runs over four games before being designated for assignment by Kansas City on July 21...cleared waivers and was outrighted to Triple-A Omaha on July 24 but elected free agency instead...made 10 starts (11 G) for Escogido in the Dominican Winter League...posted a 1.33 ERA (8 ER/54.0 IP) and paced the league with his 54 strikeouts against 15 walks, accompanied by a 0.870 WHIP and 9.0 strikeoutper-nine rate

#### 2017

- \* Posted a 2-4 record and 3.56 ERA (22 ER/55.2 IP) with two saves and 65 strikeouts against 23 walks across 53 games in his debut season with Washington
- \* From May 24, through the end of the season, turned in a 2.29 ERA (9 ER/35.1 IP) while fanning 45 batters (11.5 SO/9) and recording six holds
- \* Tallied a 1.08 ERA (1 ER/8.1 IP) in September, appearing in eight games and allowing six hits, fanning eight and walking three during the span

Per FanGraphs.com, threw his fastball an average of 98.1 mph, good for the third-hardest fastball of any relief pitcher on the Senior Circuit and second-hardest among National League left-handed relievers...did not allow a run (16.1 IP) from May 24 vs. Seattle to June 27 vs. Chicago (NL)...recorded a pair of saves, May 4 vs. Arizona and June 17 at New York (NL)...landed on the 10-day IL on Aug. 4 and missed 27 games with a left forearm strain...logged seven games with Triple-A Syracuse on a rehab assignment beginning Aug. 17...went 0-1 with a 4.26 ERA (3 ER/61 IP) for the Chiefs before being reactivated on Sept. 1...tossed more than 1.0 inning in 13 of his 53 outings and went 1-1 with one save, five holds and 25 strikeouts to the tune of a 1.33 ERA (3 ER/20.1 IP) during those outings...did not allow a home run in any of the outings...on the Nationals NLDS roster, but did not make an appearance...spun 3.2 scoreless innings across six games for Escogido in the Dominican Winter League

#### 2016

- \* Totaled a 2-0 record and 5.91 ERA (30 ER/45.2 IP) with 50 strikeouts against 28 walks across 52 games in his first full Major League season
- \* His 52 games ranked seventh among American League rookies
- \* Retired his first 17 batters faced, which was the longest streak to start a season in Rays' franchise history...the streak ended on April 21 at Boston in his fifth appearance after issuing a walk to Christian Vazquez

Recorded his first Major League win on April 26 vs. Baltimore, gave up one hit and fanned a batter in a scoreless inning of work to notch the win...earned his first career save on Aug. 25 vs. Boston, converted the opportunity on one strikeout to notch the last out of a 2-1 victory at Tropicana Field...tallied 14 consecutive scoreless appearances from July 7 to Aug. 30, spanned a 15-day IL stint, retroactive to Aug. 4, with a back strain...the last eight appearances of his scoreless streak were hitless from Aug. 3-30...the last Rays arm with a longer streak of hitless, scoreless appearances was Joaquin Benoit (10) in 2010...at age 25, was the youngest player on Tampa Bay's Opening Day roster...posted a 3.08 ERA (9 ER/26.1 IP) in 26 games on the road...held opposing bats to a .189 (18-for-95) average with the bases empty...surrendered three-run home runs in consecutive appearances on July 1vs. Detroit and July 5 vs. Los Angeles (AL) before going 20 consecutive appearances without yielding a home run...the streak was snapped on Sept. 26 at Chicago (AL), when he gave up a pair of two-run homers...his fastball velocity averaged 96.1 mph, which according to FanGraphs.com, ranked ninth among AL relievers (min. 40.0 IP) and 16th in the Majors...only Aroldis Chapman topped the southpaw among left-handed relievers in the category... made a rehab assignment with Single-A Charlotte on Aug. 18, logged one inning with a pair of strikeouts in the start...played for Escogido in the Dominican Winter League...sent to the Nationals in exchange for RHP Jeffrey

#### Rosa on Feb. 7, 2017

#### 2015

- \* Made 23 appearances over five stints with Tampa Bay, totaling an 0-2 record and 5.10 ERA (17 ER/30.0 IP) with 31 strikeouts against 13 walks...it was his first Major League action since his debut on Sept. 22, 2013, vs. Baltimore
- \* Compiled a 2.12 ERA (4 ER/17.0 IP) over 15 appearances between Aug. 17 and Sept. 27
- \* Began his 2015 Triple-A campaign in Durham's starting rotation before moving to the bullpen after three starts, in which he tallied a 1-0 record and 2.70 ERA (4 ER/13.1 IP) with 11 strikeouts

Threw the fastest pitch by a Ray on the 2015 season, clocking in at 99.3 mph on Sept. 4 at New York (AL)...held opposing big-league, righty bats to a .266 average (21-for-79) across 88 batters faced and silenced hitters to a .188 average (6-for-32) across nine MLB road games...fared well in four games against the AL Central, pitching to a 1.35 ERA (1 ER/6.2 IP) with nine strikeouts...began the season on the IL due to a left shoulder strain...started a pair of games on a rehab assignment with Single-A Charlotte on April 30, allowed five earned runs on eight hits with five strikeouts against four walks over 6.1 innings...ascended to Triple-A Durham on May 8 and compiled a 1-1 record and 4.86 ERA (25 ER/46.1 IP) with 45 strikeouts against 17 walks across 17 games (3 GS)...made 11 relief appearances to the tune of a 2.45 ERA (4 ER/14.2 IP) for Escogido in the Dominican Winter League

#### 2014

- \* Entered the season with Triple-A Durham tabbed as the Rays' No. 4 prospect by Baseball America...posted a 5-11 record with a 4.50 ERA (63 ER/126.0 IP) and 117 strikeouts against 52 walks over 25 starts
- \* His 117 strikeouts ranked fifth among Tampa Bay farmhands and seventh in the International League
- \* Pitched for the World Team in the SiriusXM All-Star Futures Game for the third-consecutive season, marked the first time for a Rays player to appear in three...worked one scoreless inning at Target Field

In eight starts for Durham following his All-Star game appearance, went 2-1 with a 2.32 ERA (11 ER/42.2 IP)...in 17 starts before the All-Star break, went 3-10 with a 5.62 ERA (52 ER/83.1 IP)...enjoyed pitching at home, where he totaled a 3.57 ERA (23 ER/58.0 IP) with 56 strikeouts against 18 walks over 11 starts, compared to his 5.29 ERA (40 ER/68.0 IP) with 61 strikeouts against 34 walks over 14 starts on the road...tossed a season-high seven innings in his final start of the season on Aug. 29 at Norfolk, combined to toss a one-hitter with a trio of relievers...made a pair of postseason starts and went 0-1, taking a 3-2 loss in Game 1 of the best-of-five Governors' Cup series vs. Pawtucket...played in 10 games for Escogido and amassed a 10.38 ERA (10 ER/8.2 IP) with 10 strikeouts against six walks

#### 2013

- \* Made his Major League debut on Sept. 22 vs. Baltimore, allowed just one hit (Manny Machado) to lead off the game and issued four walks across 4.2 innings in his only big-league start...his strong debut helped keep the Rays 0.5 games ahead of Cleveland in the AL Wild Card race
- \* Notched career highs in wins (11), starts (28) and innings (148.1) en route to being named a MiLB.com Organization All-Star after going 11-7 with a 2.61 ERA (43 ER/148.1 IP) with 112 strikeouts against 75 walks across 28 starts between Double-A Montgomery and Triple-A Durham
- \* Ranked among the top Rays' farmhands in wins (T-4th, 11), starts (T-1st, 28), innings (6th, 148.1) and strikeouts (4th, 112) that season

Garnered 2013 Southern League midseason All-Star honors after going 8-4 with a 2.93 ERA (32 ER/98.1 IP) across 19 pre-All-Star starts...capped the season collecting Southern League postseason All-Star honors after totaling an 11-7 record and 2.76 ERA (43 ER/140.1 IP) in 27 starts...ranked among Southern League leaders in ERA (6th), wins (T-2nd), starts (T-2nd) and opposing batting average (2nd, .215)...selected to participate in the Futures Game for the second year in a row...at 22, was the youngest player on the Rays roster during his time with the team...made one regular-season start with Triple-A Durham on Sept. 2 at Norfolk, spinning a career-high, eight-scoreless innings... recalled to Tampa Bay on Sept. 22 but did not appear in a game...earned the win in Game 3 of the International League Championship Series with two-scoreless innings of relief

#### 2012

Spent the season with Single-A Charlotte, going 5-7 with a 3.93 ERA (55 ER/126.0 IP) over 25 appearances (23 GS)... received Florida State League Pitcher of the Week honors on June 18 after spinning 7.0, no-hit innings with six strikeouts vs. St. Lucie on June 11...ranked among Florida State League leaders in games (T-4th, 23), innings (9th, 126.0), strikeouts (6th, 107) and opposing average (2nd, .208)...pitched a scoreless fifth inning for the World Team in the Futures Game at Kansas City's Kauffman Stadium

#### 2011

Went 5-5 with a 4.26 ERA (54 ER/114.0 IP) over 26 starts with Single-A Bowling Green....fanned a career-high 140, which ranked fifth among Midwest League arms and third among Tampa Bay farmhands....dominated at home, turning in a 1.27 ERA (6 ER/42.2 IP) with 51 strikeouts against 32 walks over nine starts

#### 2010

- \* Spent the majority of the season with Rookie-Level Princeton, going 4-1 with a 1.95 ERA (15 ER/69.1 IP) across 13 starts
- \* Named team MVP after leading the Appalachian League in ERA and ranking third in strikeouts (72)
- \* Ascended to Short-Season Hudson Valley on Sept. 2 and made one start, notching a win after spinning 5.0 innings and allowing one earned run on one hit with four strikeouts against five walks

#### 2009

Made 11 appearances (4 GS) for Rookie-Level GCL Rays, going 2-4 with a 4.81 ERA (21 ER/39.1 IP) and 33 strikeouts against 21 walks...posted a 2-1 record and 3.65 ERA (10 ER/24.2 IP) with 21 strikeouts over seven relief appearances...went 0-3 with a 6.75 ERA (11 ER/14.2 IP) with 12 strikeouts in four starts...turned in an 0-2 record and 3.27 ERA (8 ER/22.0 IP) with 19 strikeouts over his last six games, compared to his 2-2 record and 6.75 ERA (13 ER/17.1 IP) with 14 strikeouts over his first five games of the season

#### 2008

Began his professional career with Rookie-Level Tampa Bay in the Dominican Summer League after signing a free-agent contract on June 2...posted a 1-0 record and 2.76 ERA (5 ER/16.1 IP) with 20 strikeouts against eight walks in 10 appearances...allowed just one earned run over 10.0 innings (6 G) and fanned 12 during the month of August, good for a 0.90 ERA and .143 opponent batting average

#### Personal

Enny Manuel Romero...he and wife, Miguelina, have one son, Enny Manuel (9)...enjoys playing dominoes with his dad Modesto...stepfather, Narciso Medina, helped teach Enny baseball growing up...now, Enny helps Narciso with youth baseball camps in the Dominican during the offseason...in 2013, went home to the Dominican following the end of Tampa Bay's Triple-A postseason...on Sept. 21, following an 18-inning Rays victory, in which the club tied a Major League record at the time by using 11 pitchers, Enny tweeted, "I could come and pitch tomorrow:-) #Rays"...got a phone call the next day telling him he would be making his Major League debut in a start the next day...he played catch with his brother for 10 minutes before heading to the airport...the next day, allowed just one hit (Manny Machado) to lead off the game and issued four walks across 4.2 innings against Baltimore..his strong debut helped keep the Rays 0.5 games ahead of Cleveland in the AL Wild Card race

					- 1	Car	eer P	itch	ning F	Reco	rd								
Year	Team	W-L	ERA	G	GS	CG	SHO	SV											
2008	DSL Rays	1-0	2.76	10	0	0	0	0	16.1	11	9	5	0	3	8	20	1	0	.175
2009	GCL Rays	2-4	4.81	11	4	0	0	0	39.1	38	25	21	2	3	21	33	6	1	.255
2010	Princeton	4-1	1.95	13	13	0	0	0	69.1	51	15	15	2	6	14	72	4	3	.204
	Hudson Valley	1-0	1.80	1	1	0	0	0	5.0	1	1	1	0	1	5	4	0	0	.071
2011	Bowling Green	5-5	4.26	26	26	0	0	0	114.0	104	67	54	9	4	68	140	14	3	.245
2012	Charlotte	5-7	3.93	25	23	1	1	0	126.0	89	67	55	5	7	76	107	12	0	.201
2013	Montgomery	11-7	2.76	27	27	0	0	0	140.1	110	51	43	9	2	73	110	4	3	.215
	Durham	0-0	0.00	1	1	0	0	0	8.0	4	0	0	0	0	2	2	1	0	.154
	TAMPA BAY	0-0	0.00	1	1	0	0	0	4.2	1	0	0	0	0	4	0	0	0	.071
2014	Durham	5-11	4.50	25	25	0	0	0	126.0	128	69	63	13	2	52	117	6	1	.261
2015	Charlotte	0-1	6.75	2	2	0	0	0	6.2	8	5	5	0	0	4	5	0	0	.308
	Durham	1-1	4.86	17	3	0	0	1	46.1	48	26	25	5	1	17	45	4	1	.268
	TAMPA BAY	0-2	5.10	23	0	0	0	0	30.0	39	18	17	1	0	13	31	2	0	.312
2016	Charlotte	0-0	0.00	1	1	0	0	0	1.0	0	0	0	0	0	0	2	0	0	.244
	TAMPA BAY	2-0	5.91	52	0	0	0	1	45.2	42	31	30	7	0	28	50	1	0	.244
2017	Syracuse	0-1	4.26	7	0	0	0	0	6.1	6	5	3	0	0	1	8	0	0	.222
	WASHINGTON	2-4	3.56	53	0	0	0	2	55.2	55	26	22	7	3	23	65	2	2	253
2018	Brandenton	0-1	13.50	1	1	0	0	0	0.2	3	1	1	1	0	0	1	0	0	.600
	Altoona	0-0	0.00	2	0	0	0	0	2.0	1	0	0	0	0	1	1	0	0	.167
	Indianapolis	1-1	6.23	5	0	0	0	0	4.1	1	4	3	1	0	5	5	0	0	.071
	KANSAS CITY	0-0	20.25	4	0	0	0	0	4.0	11	9	9	3	0	2	3	0	0	.524
	WASHINGTON	0-0	13.50	2	0	0	0	0	2.0	5	3	3	1	1	1	2	0	0	.455
	PITTSBURGH	0-0	4.50	2	0	0	0	0	4.0	7	5	2	0	0	3	5	2	0	.350
	League- 5 years	4-6	5.12	137	1	0	0	3	146.0	160	92	83	19	4	74	156	7	2	.276
Minor	League-11 years	36-40	3.72	174	127	1	1	1	711.2	603	345	294	47	29	347	672	52	12	.229

#### Career Single-Game Bests

Low-hit Complete Game:

Most Innings Pitched Starter:
Most Innings Pitched Reliever:
Most Earned Runs Allowed:

Most Earned Runs Allowed:

July 15, 2018 at CWS

Most Strikeouts: 4, June 13, 2017 vs. ATL
Most Walks: 5, May 23, 2015 vs. OAK
Longest Winning Streak: 2 games, August 30 - April 21, 2017
Longest Losing Streak: 3 games, May 19 - July 21, 2017

Career Fielding Record							
Position	PCT	G	PO				
Pitcher	.938	137	5	10	1	16	1
Career Transactions				Injured List			

- $\cdot$  June 2, 2008: Signed by the Tampa Bay Rays as an amateur free agent.
- · February 7, 2017: Traded by the Tampa Bay Rays to the Washington Nationals for Jeffrey Rosa (minors).
- · April 14, 2018: Selected off waivers by the Pittsburgh Pirates from the Washington Nationals.
- $\cdot$  July 5, 2018: Selected off waivers by the Kansas City Royals from the Pittsburgh Pirates.
- · January 14, 2021: Signed as a Free Agent with the Los Angeles Dodgers.
- · August 6 20, 2016 (back strain)
- · August 4 Sept. 1, 2017 (right forearm tightness)
- · April 26 July 2, 2018 (left shoulder impingement)



# SOTO

IF |28

#### @dodgers

Bats: Right Throws: Right
Height: 5-9 Weight: 160
Opening Day Age: 31

Born: August 21, 1989 in Elgin, IL

Resides: Elgin, IL

Acquired: Signed as a Free Agent on January 6, 2021

ML Service: 0.017

ML Debut: September25, 2020

#### Career Highlights

- \* 31-year-old shortstop enters his first camp with the Dodgers after signing a free-agent contract on January 6, 2021
- Owns a .259/.336/.337 slash line with 114 doubles, 26 triples, 17 home runs and 259 RBI across 10 Minor League seasons with Chicago (NL, 2010-15, 2016-17), Miami (2015-16) and Colorado (2018-19)
- \* Made his Major League debut on Sept. 25, 2020, with the Angels
- \* Tabbed as Triple-A Albuquerque's 2019 Defensive Player of the Year, committing just 13 errors across 108 games at shortstop (86 G), second base (4 G) and third base (19 G) for a .967 fielding percentage
- \* Selected as a 2011 Midwest League mid-season All-Star with Single-A Peoria, where he hit .280 with six doubles and 16 RBI with a pair of stolen bases across 54 games during the first half of the season

# **Year-By-Year**

#### 2020

- \* Had his contract selected by Los Angeles (AL) on Sept. 22 and made his Major League debut on Sept. 25, replacing SS Andrelton Simmons who opted out of the remainder of the season
- $^{\star}$  Made three appearances in the Freeway Series with the Dodgers, logging a pair of starts at shortstop while going 2-for-6 (.333) with a pair of runs and a double
- \* Collected his first Major League hit on Sept. 26 and capped the day going 2-for-3 with a double, walk and two runs scored

#### <u> 2019</u>

- \* Posted career highs in runs (79), hits (125), total bases (197), doubles (22), triples (10), home runs (10), RBI (50), stolen bases (8), slugging (.480) and OPS (.860) to accompany a .305 average across 112 games with Triple-A Albuquerque
- \* Tallied his first career multi-home run game on April 8, going 3-for-4 with a pair of homers and four RBI
- \* Logged a 16-game hitting streak from July 11 to Aug. 1, hitting .388 (26-for-67) with five doubles, a triple, home run and four RBI

Slashed .330/.398/.506 with five home runs and 21 RBI in 42 games after the All-Star break...stroked .323/.391/.581 with eight homers and 31 RBI across 61 home games...amassed 36 multi-hit games, logging eight games with three or more hits...led off 33 games at a .316 clip with a .405 OBP and 33 runs...elected free agency on Nov. 4 and signed a Minor League contract with the Angels on Dec. 23

#### <u> 2018</u>

- \* Slashed .286/.347/.382 with 10 doubles, five triples, a home run and 28 RBI in 81 games with Triple-A Albuquerque
- \* Combine to hit .330 between June and July, totaling five doubles, a pair of triples and nine RBI in 35 games
- \* Hit southpaws at a .341/.449/.463 clip in 41 at-bats

Prior to the All-Star break, batted .291 with seven doubles, a pair of triples, one home run and 17 RBI in 50 games... turned in a 4-for-5 performance on July 19 vs. El Paso...signed by Acereros del Norte of the Mexican League on Jan. 18 before signing a Minor League contract with Colorado on March 19

#### 2017

- \* Spent the season with Triple-A lowa after signing a Minor League contract with the Cubs on Dec. 14, 2016
- \* Slashed .238/.308/.340 with 15 doubles, a pair of triples, two homers and 29 RBI across 81 games

\* Saw his best offensive month of production during August, when he hit .275 (19-for-69) with six doubles, a triple and 10 RBI with a trio of stolen bases in 23 games

Placed on the seven-day IL on April 6 and was later activated on May 11 before landing back on the shelf on May 29 until June 5...once healthy, came alive in the second half of the season, hitting .267 (32-for-120) with 11 extra-base hits and 16 RBI in 39 games, compared to his .210 (26-for-124) pre-All-Star average with eight extra-base hits and 13 RBI across 42 games...saw his best production batting ninth, where he hit in 32 of 81 games at a .272 clip (28-for-103)...went 9-for-21 (.429) with seven runs and five RBI with runners at first and second...stroked .280 (26-for-93), collected 26 of his 58 hits and drove in 15 of his 29 RBI in two-out situations

#### 2016

- \* Made his Triple-A New Orleans' debut on April 18...hit .241 (38-for-158) with four doubles, a triple, one home run and 12 RBI across 62 games
- \* Logged the majority of his innings at second base (36 G) and turned in a .973 fielding percentage (4 E/149 TC) across 270.2 innings...also saw time at shortstop (11 G) and third base (10 G)
- \* Went 6-for-14 (.429) with a double and a pair of walks during his five games in July before landing on the IL on July 7 for the remainder of the month

Reached base safely in his first eight of 11 games of the season...batted .435 over seven games when hitting second in the lineup, including a double and RBI, apiece, with six walks against three strikeouts for a .552 OBP... placed on the seven-day IL April 9 (retroactive to April 7) and reactivated on April 18...served an additional stint on the IL from July 7 to Aug. 14...elected free agency on Nov. 7 and signed a Minor League contract with Chicago (NL) on Dec. 14

#### 2015

- \* Split the season between Chicago (NL) and Miami's Double-A affiliates after being traded to Miami with RHP Ivan Pineyro on July 31 in exchange for RHP Dan Haren
- \* Slashed a combined .256/.366/.292 with 11 doubles, a pair of triples, 26 RBI and a career-high 69 walks across 120 games for Double-A Tennessee (88 G) and Jacksonville (32 G)
- \* Hit .301 (41-for-136) with six doubles, a triple, six RBI and drew more walks than strikeouts (26 BB/21 SO) in the process of collecting a .414 OBP in 40 games at home with Double-A Tennessee

In 32 games after the All-Star break, stroked .303 (33-for-109) with a .433 OBP with Double-A Tennessee before being acquired by the Marlins at the trade deadline...battled back when behind in the count at a .273 clip (27-for-99) with a trio of doubles, a triple and eight RBI with Double-A Tennessee...fared well in situational splits with runners at first and third (2-for-6, .333/.429/.500), runner at first (13-for-35, .371/.450/.457), runner at second (9-for-26, .346/.433/.385) and runner at third (5-for-9, .556/.714/.667), including a combined 15 RBI in those situations with Double-A Tennessee...capped the season with Double-A Jacksonville hitting .204 (22-for-108) with a double, triple and eight RBI across 32 games

#### 2014

- \* Made his Triple-A debut while splitting the season between Double-A Tennessee (40 G) and Triple-A lowa (29 G), hitting a combined .244 (59-for-242) with 12 doubles, a home run and 23 RBI across 69 games
- \* Began the season with Double-A Tennessee where he turned in a .246 average (33-for-134) with eight doubles and 12 RBI across 40 games en route to his promotion to Triple-A lowa
- \* Promoted to Iowa on Aug.1 and spent the balance of the season hitting .241 (26-for-108) with four doubles, a home run and 11 RBI in 29 games as an I-Cub

Tallied a .293 average (12-for-41) with three doubles and five RBI across 12 games at home for Iowa...hit .209 (14-for-67) with a double, home run and six RBI in 17 games away from Principal Park...went 8-for-28 (.286) with a pair of runs scored and two RBI when hitting with two outs for Iowa...saw his best month of production during July, when he hit .381 (16-for-42) with four doubles, six RBI and drew 10 walks against seven strikeouts as a Smokie... collected just nine hits with one RBI over 16 games (55 AB,164 AVG) prior to the Southern League All-Star break... returned from the break averaging a hit a game for a .304 average (24-for-79) to accompany 11 RBI across 24 games to end his Double-A campaign for the season

#### 2013

- \* Split the season between Single-A Daytona (39 G) and Double-A Tennessee (45 G), totaling a .219 average (56-for-256) with 10 doubles, a pair of home runs and 24 RBI over 84 games
- \* Launched his first professional home run on June 24 with Double-A Tennessee, and followed it up the next night launching another one in a 2-for-3 performance against Jacksonville

Began the season with Double-A Tennessee before landing on the seven-day IL on April 11...was later reassigned to the Single-A Daytona on July 6 after hitting .190 (23-for-121) across 45 games with Tennessee...wrapped the season hitting .244 (33-for-135) in 39 games with Daytona

#### 2012

- \* Made his Southern League debut on April 5 and spent the balance of the season amassing a .220 average (46-for-209) with five doubles, four triples and 15 RBI across 82 games with Double-A Tennessee
- \* Sent to Single-A Daytona on July 16 and hit .231 (6-for-26) with a pair of doubles and one RBI in nine games
- \* Recalled to Double-A Tennessee on Aug. 11 and ended the season hitting .286 (4-for-14) with three RBI

Enjoyed a .289 average at home (43 G), as opposed to his .137 mark away from Smokies Stadium (39 G)... drew

twice as many walks on the road than at home as a Smokie, collecting 19 free passes compared to his eight at home...amassed a .290 average (18-for-62) with a trio of doubles and one triple when leading off for Tennessee... placed on the seven-day IL on Aug. 31 and reactivated on Sept. 4

#### 2011

- \* Spent the majority of his first, full professional season with Single-Peoria where he hit .261 (83-for-318) with 11 doubles, a triple and 24 RBI across 87 games
- \* Selected as a 2011 Midwest League mid-season All-Star with Single-A Peoria, where he hit .280 with six doubles and 16 RBI with a pair of stolen bases across 54 games during the first half of the season
- \* Ascended to High-A Daytona on Aug. 3, where he ended the season hitting Florida State League pitching at a .309 (25-for-81) clip with a pair of doubles and five RBI over 25 games

Saw his best offensive month in May, when he hit .302 (32-for-106) with four doubles and 10 RBI in 27 games... placed on the seven-day IL on June 3 with a hamstring injury...As a Midwest Leaguer, hit .385 (5-for-13) with a pair of RBI in extra innings and .342 (13-for-38) with four doubles and nine RBI when late or close...stroked .324 (22-for-68) with a double and four RBI across 21 games in his first month with High-A Daytona

- \* Drafted by Chicago (NL) in the 15th round of the First-Year Player Draft out of Creighton University
- \* Began his professional career playing 55 games across three levels of the Cubs' Minor League system, including AZL Cubs (4 G), Single-A Peoria (3 G) and Short-Season Boise (48 G)
- \* Slashed .271/.314/.337 with 10 doubles, a triple and 21 RBI across 48 games as a Boise Hawk

#### **Personal**

Elliot S. Soto...garnered Northwest Herald Player of the Year honors following his senior season at Dundee-Crown High School (Carpentersville, IL)...notched a single-season record after turning in a .455 average his senior season...also holds career records for hits, triples and OBP to accompany all-conference and all-area honors for his sophomore, junior and senior seasons...drafted by the Minnesota Twins in the 13th round of the 2007 First-Year Player Draft out of Dundee-Crown High School (Carpentersville, IL) but did not sign...played three seasons at Creighton University where he appeared in 50 of 58 games as a true freshman...recieved MVC All-Conference First Team honors and MVC All-Tournament Team recognition at shortstop as a sophomore after finishing second in the MVC in double plays (52) and assists (197) while leading the league in at-bats (239)...also ranked third in plate appearances (271) and laid down the second-most sacrifice bunts among Valley players (11)...led the team in hits (77), sac bunts (11) and stolen bases (13) as a sophomore...selected by Chicago (NL) in the 15th round of the 2010 First-Year Player Draft



	Career Batting Record																			
Year	Team	AVG	G	AB	R	Н	2B	3B	HR	RBI	SH	SF	HBP	BB	SO	SB	CS	OBP	SLG	Е
2010	AZL Cubs	.375	4	16	3	6	0	0	0	1	1	0	0	0	2	2	0	.375	.375	1
	Boise	.271	48	181	24	49	10	1	0	21	2	1	3	9	31	5	0	.314	.337	10
	Peoria	.111	3	9	1	1	0	0	0	0	0	0	1	1	1	0	0	.273	.111	0
2011	Peoria	.261	87	318	35	83	11	0	0	24	11	2	6	17	58	4	7	.309	.302	8
	Daytona	.309	25	81	14	25	2	0	0	5	4	1	1	4	12	1	0	.345	.333	6
2012	Daytona	.231	9	26	3	6	2	0	0	1	0	0	0	2	2	0	1	.286	.308	1
	Tennessee	.220	82	209	16	46	5	4	0	15	5	2	1	27	45	2	3	.310	.282	6
2013	Daytona	.244	39	135	14	33	8	0	0	18	2	5	3	17	24	2	1	.331	.304	2
	Tennessee	.190	45	121	12	23	2	0	2	6	2	0	0	13	26	1	2	.269	.256	4
2014	Tennessee	.246	40	134	14	33	8	0	0	12	2	0	0	21	21	3	0	.348	.306	4
	lowa	.241	29	108	13	26	4	0	1	11	0	3	0	8	21	1	0	.286	.306	1
2015	Tennessee	.275	88	306	47	84	10	1	0	18	9	0	2	55	58	5	4	.388	.314	7
	Jacksonville	.204	32	108	12	22	1	1	0	8	1	1	1	14	24	2	1	.298	.231	4
2016	New Orleans	.241	62	158	22	38	4	1	1	12	3	0	1	28	36	3	0	.358	.297	4
2017	lowa	.238	81	244	28	58	15	2	2	29	7	5	1	26	49	5	2	.308	.340	12
2018	Albuquerque	.286	81	238	33	68	10	5	1	28	3	3	0	24	41	2	1	.347	.382	12
2019	Albuquerque	.305	112	410	79	125	22	10	10	50	2	1	5	45	91	8	5	.380	.480	13
2020	LOS ANGELES- AL	.333	3	6	2	2	1	0	0	0	0	0	0	1	1	0	0	.429	.500	0
Major	League - 1 year	.333	3	6	2	2	1	0	0	0	0	0	0	1	1	0	0	.429	.500	0
Minor	League - 10 years	.259	867	2802	370	726	114	26	17	259	54	24	25	311	542	46	27	.336	.337	84

#### Career Single-Game Bests

Most Hits: 2, September 26, 2020 at LAD

Most RBI: ---

Most Home Runs: ---

Most Runs Scored:2, September 26, 2020 at LAD

Most Stolen Bases: ---

Most Walks: 1, September 26, 2020 at LAD

Longest Hitting Streak: 1 game, Sept. 26, 2020

Grand Slams: ---

		C	areer Field	ing Record			
Position	PCT	G	P0	А	Е	TC	DP
Second Base	1.000	1	1	1	0	2	0
Shortstop	1.000	2	2	5	0	7	2

#### **Career Transactions**

- $\cdot$  June 7, 2007: Drafted by the Minnesota Twins in the 13th round of the 2007 amateur draft, but did not sign.
- $\cdot$  June 8, 2010: Drafted by the Chicago Cubs in the 15th round of the 2010 amateur draft. Player signed June 20, 2010.
- · July 31, 2015: Traded by the Chicago Cubs with Ivan Pineyro (minors) to the Miami Marlins for Dan Haren and cash.
- $\cdot$  January 6, 2021: Signed by the Los Angeles Dodgers as a Free Agent

#### **Injured List**

· Has not been on the disabled list in the Major Leagues



# Miguel VARGAS

IF | 67

#### @ miggy\_\_13

Bats: Right Throws: Right
Height: 6-3 Weight: 205

Opening Day Age: 21

Born: November 17, 1999 in La Habana, Cuba

Resides: La Habana, Cuba

Acquired: Signed a minor-league free agent on September 7, 2017



#### Career Highlights

- \* Over his three seasons in the Dodger organization, the native Cuban owns a .314/.387/.447 slashline for 53 doubles, six triples, nine home runs, and 107 RBI
- \* The versatile infielder has appeared at 3B (138 G, 135 GS), 2B (4 G, 4 GS), and 1B (19 G, 18 GS)
- \* In 2019, he earned multiple awards with Single-A Great Lakes, including Post-Season All-Star, MiLB.com Organization All-Star, Baseball America Low Class A All-Star and Mid-Season All-Star
- Ranked the No. 13 prospect in the Dodgers' organization

#### Year-By-Year

#### 2020

Spent parts of the season at the alternate site at USC

#### <u> 2019</u>

- \* Split the season between Single-A Great Lakes and Advanced-A Rancho Cucamonga
- \* With the Loons, the infielder appeared in 70 games and milked a .325/.399/.464 slashline for 20 doubles, two triples, five home runs and 45 total RBI

Racked up several accolades during the season with Great Lakes, including Post-Season All-Star, MiLB.com Organization All-Star, Baseball America Low Class A All-Star, Mid-Season All-Star, and was voted Player of the Week on August 25 with Advanced-A Rancho Cucamonga on July 2, after smashing two home runs in each game on back to back dates, June 30 and July 1, against Fort Worth...posted a .284 average (60-for211) with the Quakes, totaling 18 doubles, one triple, and 2 home runs for 86 TB...started 42 games at third base for a .958 fielding percentage and also played six games at second base

#### 2018

In his first season as a member of the Dodger organization, the infielder played with Rookie-level AZL Dodgers, Single-A Great Lakes, and Rookie-level Ogden...with AZL Dodgers, slashed .419/.514/.581 with a 1.094 OPS as he totaled three doubles, one triple, and two RBI over 31 AB...posted a .213 average (16-for-75) with one double and one triple over 23 games with Single-A Great Lakes...started 19 games at third base...as a member of Rookie-level Ogden team, he earned a .394/.447/.596 slashline accompanied by 11 doubles, one triple, two home runs and 22 RBI for a 1.042 OPS... also played 1B (6 G, 6 GS), 2B (2 G, 2 GS), and 3B (13 G, 12 GS)

#### Personal

Miguel Antonio Vargas...born in La Habana, Cuba on November 17, 1999...first and third baseman was signed as a free agent on September 7, 2017

	Career Batting Record																			
Year	Team	AVG	G	AB	R	Н	2B	3B	HR	RBI	SH	SF								
2018	Great Lakes	.213	23	75	4	16	1	1	0	6	1	2	1	10	20	0	0	.307	.253	4
	AZL Dodgers	.419	8	31	6	13	3	1	0	2	0	0	1	5	3	1	0	.514	.581	1
	Ogden	.394	22	94	25	37	11	1	2	22	0	0	1	8	13	6	1	.447	.596	8
2019	Rancho Cucamonga	.284	54	211	23	60	18	1	2	32	1	1	3	20	40	4	3	.353	.408	5
	Great Lakes	.325	70	280	53	91	20	2	5	45	3	0	5	35	43	9	1	.399	.464	17
Minor	League-2 years	.314	177	691	111	217	53	6	9	107	9	2	8	78	119	20	5	.387	.447	35

Career Transactions

· No Injuries at the Major League Level

**Injured List** 

<sup>·</sup> September 7, 2017: Signed a non-drafted international free agent



#### Gus VARLAND

RHP | 96

#### @ gusvarland

Bats: Left Throws: Right
Height: 6-1 Weight: 205
Opening Day Age: 24

Born: November 6, 1996 in St. Paul, Minnesota

Resides: Maplewood, MN

Acquired: From Oakland along with Sheldon Neuse on February 12, 2021

in exchange for Adam Kolarek and Cody Thomas



The 24-year old right-handed pitcher is 2-2 with a 1.54 ERA in 18 games (15 starts) in his minor league career In 2019, he went 2-1 with a 2.39 ERA (7 ER/26.1 IP) and 27 strikeouts for Stockton

\* Traded from Oakland with Sheldon Neuse in exchange for Adam Kolarek and Cody Thomas on February 12, 2020

\* Was originally drafted by the Oakland Athletics in the 14th round of the 2018 First Year Player Draft out of Concordia University

#### Year-By-Year

#### <u> 2020</u>

Did not participate in the 2020 season after the minor league season was cancelled

#### <u> 2019</u>

Made five starts for Stockton, allowing seven runs on 23 hits in 26.1 innings and striking out 27...he pitched a season-high seven innings with four hits with siex strikeouts on June 26 vs. Visalia...he struckout five or more batters in four of his five games

#### 2018

Split the season between AZL, Short-Season Vermont and Single-A Beloit...appearing in 13 games, 11 starts and going 0-1 with a 0.95 ERA (4 EE/38.0 )...

#### Personal

Augustus James Varland...selected in the 14th round of the 2018 First Year Player Draft out of Concordia University... signed by Derek Lee...

	Career Pitching Record																		
Year	Team	W-L	ERA	G	GS	CG	SHO	SV											
2018	AZL A's	0-0	0.00	1	1	0	0	0	1.0	1	0	0	0	0	1	0	0	0	.333
	Vermont	0-1	1.02	7	5	0	0	0	17.2	14	5	2	0	1	4	22	0	0	.215
2019	Beloit	0-0	0.93	5	5	0	0	0	19.1	8	2	2	1	3	3	28	0	0	.123
	Stockton	2-1	2.39	5	4	0	0	0	26.1	23	8	7	3	0	8	27	0	1	.235
Minor	League - 2 years	2-2	1.54	18	15	0	0	0	64.1	46	15	11	4	4	16	77	0	1	.199.

#### **Career Transactions**

- · June 10, 2019: Drafted by the Oakland A's in 14th round out of Concordia University (Mn.)
- · February 12, 2021: Acquired form the Oakland with IF Sheldon Neuse in exchange for LHP Adam Kolarek and OF Cody Thomas

#### **Injured List**

· No Injuries at the Major League Level



#### Kendall

## LIAMS

RHP | 80

#### @ kwilliams2019

Bats: Right Throws: Right Height: 6-6 Weight: 205 **Opening Day Age: 20** 

Born: August 24, 2000 in Olive Branch, MS

Resides: Olive Branch, MS

Acquired: From Toronto in exchange for RHP Ross Stripling on Septem-

ber 1, 2020



20-year old right hander has appearaed in six minor league games, allowing two earned runs in 16.0 innings with 19 strikeouts

\* He was one of the two players to be named later in the Ross Stripling trade on August 31, 2020...he was acquired on September 1, 2020

Was originally drafted in the second round of the 2019 First Year Player Draft out of IMG Academy

#### Year-by-Year

#### 2020

Acquired on September 1, 2020 in exchange for RHP Ross Stripling...Was apart of the Toronto Blue Jays 60-man player

#### <u> 2019</u>

Made six appearances, five starts for the GCL Blue Jays, going 0-0 with a 1.13 ERA (2 ER/16.0 IP) and 19 strikeouts...He struck out at least three batters in five of his six starts, while allowing one run in two of six starts...he pitched a career best four innings with four strikeouts on August 29 against the GCL Tigers...was drafted in the second round of the 2019 First Year Player Draft out of IMG Academy

#### Personal

Kendall Williams...selected with the 52nd overall selection in the 2019 First Year Player Draft...was ranked the 13th overall proscpect in the draft by MLB Pipeline...born in Olive Branch, Mississippi began attending IMG Academy his sophomore, junior, and senior years, appearaing in 28 games and would finish high school with an impressive 1.54 ERA and 152 strikeouts over 114 innings pitched...originally committed to Vanderbilt University before signing with the Blue Jays

	Career Pitching Record																		
Year	Team	W-L	ERA	G	GS	CG	SHO												
2019	GCL Blue Jays	0-0	1.13	6	5	0	0	0	16.0	6	4	2	0	1	7	19	3	0	.111
Mino	League - 1 year	0-0	1.13	6	5	0	0	0	16.0	6	4	2	0	1	7	19	3	0	

#### **Career Transaction**

- · June 10, 2019: Drafted by the Toronto Blue Jays in the second round out of IMG Academy
- · September 1, 2020: Acquired from the Toronto Blue Javs in exchange for RHP Ross Stripling

#### **Injured List**

· No Injuries at the Major League Level



It's time for Dodger Baseball.

# STREAM EVERY GAME LIVE IN HD

(\*\*) iHeartRADIOAPP



# OPPONENTS



Corey Seager and his brother Kyle Seager played against each other for the first time in a Major League game on August 17, 2020.

#### **Arizona Diamondbacks**

Chase Field (1998) | 401 E. Jefferson St. | Phoenix, AZ 85004 | (602) 462-6000

Executive Vice President & General Manager......Mike Hazen
Manager......Torey Lovullo (5th season w/ ARI, 285-261)



Year-By-Year Series Results (1998-2020)											
Year	Home	Road	Totals	Year	Home	Road	Totals	Year	Home	Road	Totals
1998 1999 2000 2001 2002 2003	4-2 4-2 5-2 4-5 5-5 4-5	4-2 2-5 1-5 5-5 5-4 5-5	8-4 6-7 6-7 9-10 10-9 9-10	2006 2007 2008 2009 2010 2011	7-2 4-5 6-3 6-3 7-2 3-6	3-6 6-3 4-5 5-4 6-3 5-4	10-8 10-8 10-8 11-7 13-5 8-10	2014 2015 2016 2017 2018 2019	7-2 8-2 7-2 5-5 5-4 7-2	8-2 5-4 5-3 3-6 3-7 4-6	15-4 13-6 12-7 8-11 8-11 11-8
2003 2004 2005	8-1 1-8	8-2 4-5	16-3 5-13	2012 2013	3-6 3-6	3-6 6-4	6-12 9-10	2020	3-0	5-2	8-2

All-Time Series Record
221-180
At Chase Field
103-100
At Dodger Stadium

## 116-80 Postseason

2017 NLDS ...... W, 3-0

#### 2021 Schedule

Dates	Site
5/17-20	LA
6/18-20	ARI
7/9-11	LA
7/30-8/1	ARI
9/13-15	LA
9/24-26	ARI

#### **Series Facts**

Sept.1-3, 2020
Never Accomplished
April 11-13, 2014
July 15-18, 2004
Sept. 4-6, 2017
Never Accomplished
April 2-4, 2018
Never Accomplished

Most Runs Scored vs. ARI	19, Sept. 2, 2002 at ARI
Most Runs Allowed vs. ARI	18, May 17, 2014 at ARI
Largest Margin of Victory	18, Sept. 2, 2002 at ARI (19-1)
Largest Margin of Defeat	11, 2x, last: May 17, 2014 at ARI (7-18)
Longest Winning Streak	8 games, July 5-Aug. 31, 2004
Longest Losing Streak	8 games, July 2-Aug.29, 2005
Last Doubleheader	None

#### **ATLANTA BRAVES**

SunTrust Park (2017) | 755 Battery Avenue | Atlanta, GA 30339 | (404) 522-7630



rear-by-rear Series Results (1996-2020)												
Year	Home	Road	Totals	Year	Home	Road	Totals	Year	Home	Road	Totals	
1958	8-3	6-5	14-8	1979	3-6	3-6	6-12	2000	1-2	1-5	2-7	
1959	6-6	8-4	14-10	1980	3-6	4-5	7-11	2001	2-1	3-1	5-2	
1960	5-6	7-4	12-10	1981	5-4	2-3	7-7	2002	2-1	2-1	4-2	
1961	7-4	5-6	12-10	1982	5-4	6-3	11-7		1-2	1-2	2-4	
1962	6-3	4-5	10-8	1983	6-3	5-4	11-7	2004	2-2	1-2	3-4	
1963	4-5	4-5	8-10	1984	5-4	7-2	12-6	2005	1-2	2-1	3-3	
1964	3-6	5-4	8-10	1985	7-2	6-3	13-5	2006	1-2	2-1	3-3	
1965	5-4	5-4	10-8	1986	5-4	3-6	8-10	2007	2-2	1-2	3-4	
1966	7-2	4-5	11-7	1987	6-3	6-3	12-6	2008	2-1	0-3	2-4	
1967	8-1	2-7	10-8	1988	7-2	7-2	14-4	2009	1-3	2-1	3-4	
1968	6-3	3-6	9-9	1989	5-4	5-2	10-6	2010	2-2	1-3	3-5	
1969	6-3	3-6	9-9	1990	7-2	5-4	12-6	2011	3-1	2-1	5-2	
1970	5-4	7-2	12-6	1991	5-4	6-3	11-7	2012	1-2	2-1	3-3	
1971	5-4	4-5	9-9	1992	5-4	1-8	6-12	2013	2-2	0-3	2-5	
1972	2-4	6-3	8-7	1993	3-3	2-5	5-8	2014	3-0	3-1	6-1	
1973	9-0	6-2	15-2	1994	0-3	0-3	0-6	2015	2-1	1-2	3-3	
1974	5-4	5-4	10-8	1995	3-2	1-3	4-5	2016	3-0	2-1	5-1	
1975	7-2	3-6	10-8	1996	3-3	4-2	7-5	2017	2-2	2-1	4-3	
1976	6-3	4-5	10-8	1997	2-3	3-3	5-6	2018	2-1	3-1	5-2	
1977	6-3	7-2	13-5	1998	1-2	0-6	1-8	2019	3-0	1-2	4-2	
1978	6-3	7-2	13-5	1999	2-4	2-1	4-5					

#### All-Time Series

All-Time Series Record 1,194-1,033-22 At SunTrust Park 6-4 At Dodger Stadium

## 222-155 Postseason

1996 NLDS L, 0-3
2013 NLDS W, 3-1
2018 NLDS W, 3-1
2020 NLCSW, 4-3

#### 2021 Schedul

Dates	Site
6/4-6	ATL
8/30-9/1	LA

Last Dodger 3-Game Sweep, at LA	May 6-8, 2019
Last Dodger 4-Game Sweep, at LA	
Last Dodger 3-Game Sweep, at ATL	July 26-28, 2018
Last Dodger 4-Game Sweep, at ATL	April 7-10, 1988
Last Atlanta 3-Game Sweep, at LA	April 18-20, 2008
Last Atlanta 4-Game Sweep, at LA	. Never Accomplished
Last Atlanta 3-Game Sweep, at ATL	May 17-19, 2013
Last Atlanta 4-Game Sween, at ATI	Never Accomplished

Most Runs Scored vs. ATL	
Longest Winning Streak  Longest Losing Streak	
Last Doubleheader	

#### **Chicago Cubs**

Wrigley Field (1914) | 1060 W. Addison St. | Chicago, IL 60613 | (773) 404-2827

Manager ......David Ross (2nd season w/CHC, 34-26)



		Υ €	ear-By	-year	Series	SRESI	iits (i	998-2			
Year	Home	Road	Totals	Year	Home	Road	Totals	Year	Home	Road	Totals
1958 1959 1960 1961 1962 1963 1964 1965 1966 1967	4-7 5-6 6-5 7-4 7-2 4-5 5-4 7-2 6-3 4-5	7-4 6-5 7-4 8-3 7-2 7-2 3-6 3-6 4-5 5-4	11-11 11-11 13-9 15-7 14-4 11-7 8-10 10-8 10-8 9-9	1979 1980 1981 1982 1983 1984 1985 1986 1987 1988	4-2 4-2 2-2 4-2 3-3 3-3 3-3 4-2 3-3 2-4	3-3 3-3 2-4 3-3 3-3 2-4 4-2 2-4 3-3 6-0	7-5 7-5 4-6 7-5 6-6 5-7 7-5 6-6 6-6 8-4	2000 2001 2002 2003 2004 2005 2006 2007 2008 2009	1-2 2-1 1-2 2-1 2-1 0-3 1-2 2-1 2-2 3-1	5-1 0-3 3-0 2-1 2-1 2-1 1-2 3-1 0-3 2-2	6-3 2-4 4-2 4-2 4-2 2-4 2-4 5-2 2-5 5-3
1968 1969 1970 1971 1972 1973 1974 1975 1976 1977 1978	3-6 3-3 3-3 1-5 3-3 4-2 5-1 4-2 5-1 4-2	3-6 3-3 3-3 1-5 3-3 5-1 3-3 4-2 2-4 4-2	6-12 6-6 6-6 4-8 4-8 7-5 10-2 7-5 9-3 6-6 8-4	1989 1990 1991 1992 1993 1994 1995 1996 1997 1998 1999	2-4 4-2 6-0 2-4 3-3 1-2 2-4 2-4 3-2 3-0 4-2	3-3 5-1 4-2 4-2 2-4 2-1 3-3 3-4 3-3 2-4 3-0	5-7 9-3 10-2 6-6 5-7 3-3 5-7 5-8 6-5 5-4 7-2	2010 2011 2012 2013 2014 2015 2016 2017 2018 2019	3-1 1-2 3-0 2-1 1-2 2-1 2-1 3-0 2-2 3-1	1-2 2-1 1-2 4-0 3-1 2-2 1-3 0-0 1-2 1-2	4-3 3-3 4-2 6-1 4-3 4-3 3-4 3-0 3-4 4-3

(d	BS

All-Time Serie All-Time Series Record 1,056-1,043-14 At Wrigley Field 412-426-7 At Dodger Stadium 174-131

Pusiseasun	
2008 NLDS W, 3-0	
2016 NLCSL, 2-4	
2017 NLCS W, 4-1	

#### 2021 Schedule 5/3-5.....CHC 6/24-27.....LA

#### **Series Facts**

Last Dodger 3-Game Sweep, at LA Last Dodger 4-Game Sweep, at LA	
Last Dodger 3-Game Sweep, at CHC	
Last Dodger 4-Game Sweep, at CHC	Aug. 1-4, 2013
Last Chicago 3-Game Sweep, at LA	May 30- June 1, 2005
Last Chicago 4-Game Sweep, at LA	July 6-8, 1971
Last Chicago 3-Game Sweep, at CHC	May 26-28, 2008
Last Chicago 4-Game Sweep, at CHC	Sept. 12-15, 1935

Longest Winning Streak. . . . 10 games, June 6, 1947-July 28, 1947 Longest Losing Streak. . . . 16 games, July 28, 1908-June 20, 1909 Last Doubleheader ......June 19, 2018 at CHC

#### Cincinnati Reds

Great American Ball Park (2003) | 100 Joe Nuxhall Way | Cincinnati, OH 45202 | (513) 765-7000

President, Baseball Operations.....Nick Krall 



Year-By-Year Series Results (1993-2020)											
Year	Home	Road	Totals	<u>Year</u>	Home	Road	Totals	Year	Home	Road	Totals
1958 1959 1960 1961 1962 1963 1964 1965 1966 1967 1968 1969 1970 1971 1972 1973 1974 1975 1976 1976 1977	6-5-5-6-5-7-2-3-5-5-5-5-5-3-6-5-3-5-5-3-5-5-3-5-5-5-5	5-6 3-87-5-5-5-4-4-5-6-5-5-6-2-6-7-4-4-5-6-5-5-5-5-4-4-5-6-5-5-6-2-6-7-4-4-5-6-5-6-2-6-7-4-5-6-5-6-2-6-7-4-5-6-5-6-2-6-7-4-5-6-5-6-2-6-7-4-5-6-5-6-2-6-7-4-5-6-5-6-2-6-5-6-2-6-5-6-2-6-5-6-2-6-5-6-2-6-5-6-2-6-5-6-2-6-5-6-2-6-5-6-2-6-5-6-2-6-2	11-11 9-13 10-12 9-9 10-8 10-8 9-9 8-10-8 9-9 8-11-7 5-13 11-7 5-13 10-8 5-13 8-10-8 9-9	1979 1980 1981 1982 1983 1984 1986 1987 1988 1990 1991 1992 1993 1994 1995 1996 1997 1999	3-6 3-4-5 4-5-5 4-5-3-4 4-5-3-6 5-4-4-3-5-3-6-2-1-1-1-3-3-3-1-3-3-1-3-3-1-3-1-3-1-3-1	4-5 6-3 4-2 5-4 6-3 5-4 2-7 3-6 6-3 4-3 4-3 4-3 2-3 1-2 2-1	7-11 9-9 8-8 11-7 11-7 11-7 11-7 8-10 8-10 11-7 10-8 9-9 12-6 7-11 8-5 6-3 3-4 4-5 4-5	2000 2001 2002 2003 2004 2005 2006 2007 2008 2009 2010 2011 2012 2013 2014 2015 2016 2017 2018	2-4 0-3 1-2 3-0 0-3 2-2 3-0 3-0 3-0 3-0 1-2 0-3 2-1 3-1 2-1 3-1 3-0 0-4	3-0 2-1 1-2 1-2 2-1 3-0 1-2 4-1 2-1 3-3 2-1 2-1 2-3 2-2 3-0 2-2 3-0 1-2	5-4 2-4 2-4 4-2 2-4 4-3 6-0 4-2 7-1 5-1 4-5 2-4 4-3 6-1 5-2 1-6

All-Time Se All-Time Series Record 1,135-1,102-13\*

At Great American Ball Park 33-22 At Dodger Stadium 201-173

#### **Postseasor**

1995 NLDS.....L, 0-3 2021 Schedul

	<b>-</b>
Dates	Site
4/26-28	LA
9/17-19	CIN

Last Dodger 3-Game Sweep, at LA Last Dodger 4-Game Sweep, at LA Last Dodger 3-Game Sweep, at CIN	April 14-17, 1975
Last Dodger 4-Game Sweep, at CIN	Never Accomplished June 13-15, 2011
Last Cincinnati 3-Game Sweep, at CIN Last Cincinnati 4-Game Sweep, at CIN	Sept. 6-8, 2013

Most Runs Scored vs. CIN	25, Sept. 23, 1901 at CIN
Most Runs Allowed vs. CIN	23, June 8, 1940 at CIN
Largest Margin of Victory	
Largest Margin of Defeat	21, June 8, 1940 at CIN (23-2)
Longest Winning Streak	13 games, July 21, 1947(1)-May 13, 1948
Longest Losing Streak	10 games, 2x, last: 7/27/26 (2)-9/15/26
Last Doubleheader	Sept. 17, 1987 at LA

#### **Colorado Rockies**

Coors Field (1995) | 2001 Blake St. | Denver, CO 80205 | (303) 292-0200

Senior Vice President & General Manager......Jeff Bridich Manager ...... Bud Black (5th season w/ COL, 275-272)

Year-By-Year Series Results (1993-2020)											
Year	Home	Road	Totals	Year	Home	Road	Totals	Year	Home	Road	Totals
1993 1994 1995 1996 1997 1998 1999 2000 2001 2002 2003	3-4 1-2 4-3 4-2 2-4 3-3 2-4 5-1 6-4 7-2 8-2	3-3 5-2 5-1 3-4 5-1 3-3 3-4 4-3 5-4 5-5 4-5	6-7 6-4 9-4 7-6 7-5 6-6 5-8 9-4 11-8 12-7 12-7	2004 2005 2006 2007 2008 2009 2010 2011 2012 2013 2014	6-3 5-4 8-2 4-5 5-4 7-2 5-4 6-3 7-2 4-6 7-2	5-5 3-7 7-2 2-7 5-4 7-2 6-3 3-6 3-6 5-4 6-4	11-8 8-11 15-4 6-12 10-8 14-4 11-7 9-9 10-8 9-10 13-6	2015 2016 2017 2018 2019 2020	7-3 8-2 4-5 7-3 8-1 4-2	4-5 4-5 5-5 6-4 7-3 3-1	11-8 12-7 9-10 13-7 15-4 7-3



#### **All-Time Seri**

All-Time Series Record 272-192 At Coors Field 118-103 At Dodger Stadium 147-84

#### 2021 Schedule

Dates	Site
4/1-4	COL
4/13-15	LA
7/16-18	COL
7/23-25	LA
8/27-29	LA
9/21-23	COL

Last Dodger 3-Game Sweep, at LA	August 21-23, 2020
Last Dodger 4-Game Sweep, at LA	Sept. 22-25, 2016
Last Dodger 3-Game Sweep, at COL	April 5-7, 2019
Last Dodger 4-Game Sweep, at COL	Never Accomplished
Last Colorado 3-Game Sweep, at LA	Sept. 25-27, 2007
Last Colorado 4-Game Sweep, at LA	Sept. 7-10, 2017
Last Colorado 3-Game Sweep, at COL	Aug. 10-12, 2018
Last Colorado 4-Game Sweep, at COL	Sept. 18 (1)-20, 2007

Most Runs Scored vs. COL	22, July 21, 2001 at COL
Most Runs Allowed vs. COL	18, Sept. 17, 1999 at COL
Largest Margin of Victory	15, July 21, 2001 at COL (22-7)
Largest Margin of Defeat	14, Sept. 17, 2014 at COL (16-2)
Longest Winning Streak	12 games, Sept. 9, 2018 - June 27, 2019
Longest Losing Streak	7 games, Sept. 18-27, 2007
Last Doubleheader	Aug. 31, 2016

#### MIAMI MARLINS

Marlins Park (2012) | 501 Marlins Way | Miami, FL 33125 | (305) 480-1300

Year

2014

2015 2016

2017

2018

General Manager......Kim Ng 

Road

1-2 2-1 1-2

3-0

1-2 2-1

Totals

3-3

4-2

1-6

6-1

2-4

Year Home Road Totals

Home

2-1 2-1

0-4

3-1

1-2



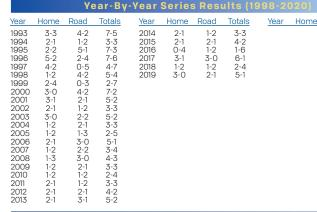
All-Time Series Record 110-91 At Marlins Park 15-10 At Dodger Stadium 55-44

#### **Postseason**

NA

#### 2021 Schedul

Dates	Site
5/14-16	LA
7/5 7	AILA



Last Dodger 3-Game Sweep, at LAJuly 19-21, 2019	j
Last Dodger 4-Game Sweep, at LANever Accomplished	l
Last Dodger 3-Game Sweep, at FLA/MIAJuly 14-16, 2017	7
Last Dodger 4-Game Sweep, at FLA/MIANever Accomplished	l
Last Marlins 3-Game Sweep, at LANever Accomplished	l
Last Marlins 4-Game Sweep, at LA	j
Last Marlins 3-Game Sweep, at FLA/MIA Sept. 6-8, 1999	ł
Last Marlins 4-Game Sweep, at FLA/MIA	ł

Most Runs Scored vs. FLA/MIA	
Most Runs Allowed vs. FLA/MIA	15, Aug. 16, 2006 at LA
Largest Margin of Victory	14, August 13, 2019 at MIA (15-1)
Largest Margin of Defeat	11, Aug. 16 at LA (4-15)
Longest Winning Streak6 games	(3x), May 18, 2018 - August 14, 2019
Longest Losing Streak	
Last Doubleheader	None

#### MILWAUKEE BREWERS

Miller Park (2001) | One Brewers Way | Milwaukee, WI 53214 | (414) 902-4400

Year-By-Year Series Results (19							93-20				
<u>Year</u>	Home	Road	Totals	<u>Year</u>	Home	Road	Totals	<u>Year</u>	Home	Road	Totals
1998	4-2	1-2	5-4	2006	3-0	1-2	4-2	2014	0-3	1-2	1-5
1999	2-1	5-1	7-2	2007	2-1	1-2	3-3	2015	2-1	2-2	4-3
2000	1-2	2-2	3-4	2008	2-1	2-1	4-2	2016	3-1	2-1	5-2
2001	3-0	2-1	5-1	2009	1-2	2-1	3-3	2017	1-2	2-1	3-3
2002	3-0	2-1	5-1	2010	1-2	3-0	4-2	2018	2-2	2-1	4-3
2003	1-2	3-0	4-2	2011	1-1	1-3	2-4	2019	1-2	3-1	4-3
2004	2-1	1-2	3-3	2012	1-2	0-4	1-6				
2005	3-1	2-0	5-1	2013	2-1	2-1	4-2				



#### **All-Time Serie**

All-Time Series Record 83-61 At Miller Park 35-24 At Dodger Stadium 40-32

#### Postseason

#### 2021 Schedule

Dates	Site
4/29-5/2	MIL
10/1-3	1.0

#### Series Facts

Last Dodger 3-Game Sweep, at LA	May 5-7, 2006
Last Dodger 4-Game Sweep, at LA	Never Accomplished
Last Dodger 3-Game Sweep, at MIL	Aug. 24-26, 2010
Last Dodger 4-Game Sweep, at MIL	Never Accomplished
Last Milwaukee 3-Game Sweep, at LA	Aug. 15-17, 2014
Last Milwaukee 4-Game Sweep, at LA	May 28-31, 2012
Last Milwaukee 3-Game Sweep, at MIL	Never Accomplished
Last Milwaukee 4-Game Sweep, at MIL	Never Accomplished

Most Runs Scored vs. MIL	21, Aug. 2, 2018 vs. MIL
Most Runs Allowed vs. MIL	11, 2x, last: May 5, 2010 vs. MIL
Largest Margin of Victory	16, Aug. 2, 2018 vs. MIL (21-5)
Largest Margin of Defeat	9, Sept. 6, 2006 at MIL (0-9)
Longest Winning Streak	6 games, 2x, last: May 4, 2005-Sept. 6, 2006
Longest Losing Streak	4 games, May 28-31, 2012
Last Doubleheader	None

#### **NEW YORK METS**

Citi Field (2009) | 126th Street | Flushing, NY 11368 | (718) 507-METS



		Ye	ear-By	-Year	Serie	s Resi	ults (19	998-20			
Year	Home	Road	Totals	Year	Home	Road	Totals	Year	Home	Road	Totals
1962 1963 1964 1965 1966 1967	8-1 8-1 8-1 6-3 7-2 7-2	8-1 8-1 7-2 6-3 5-4 5-4	16-2 16-2 15-3 12-6 12-6	1983 1984 1985 1986 1987 1988	3-2 2-4 3-3 2-4 3-3 0-6	4-3 1-5 4-2 1-5 3-3 1-4	7-5 3-9 7-5 3-9 6-6 1-10	2004 2005 2006 2007 2008 2009	1-2 2-1 1-2 4-3 2-1 3-0	2-1 1-2 2-2 1-2 1-3 2-1	3-3 3-3 3-4 5-5 3-4 5-1
1968 1969 1970 1971 1972 1973 1974 1975	3-6 4-2 4-2 3-3 4-2 4-2 3-3 2-4	4-5 0-6 3-3 2-4 3-3 3-3 2-4 4-2	7-11 4-8 7-5 5-7 7-5 7-5 5-7 6-6	1989 1990 1991 1992 1993 1994 1995	2-4 3-3 4-2 4-2 4-2 3-3 4-2	3-3 2-4 3-3 1-5 4-2 2-4 3-3 4-2	5-7 5-7 7-5 5-7 8-4 6-6 6-6	2010 2011 2012 2013 2014 2015 2016 2017	3-1 1-3 1-3 3-0 2-1 1-2 2-2 4-0	0-3 1-2 3-0 2-1 2-1 2-2 2-1 3-0	3-4 2-5 4-3 5-1 4-2 3-4 4-3 7-0
1976 1977 1978 1979 1980 1981 1982	4-2 5-1 4-2 6-0 5-1 3-0 3-3	3-3 3-3 3-3 3-3 2-4 2-1 3-3	7-5 8-4 7-5 9-3 7-5 5-1 6-6	1997 1998 1999 2000 2001 2002 2003	3-3 1-3 1-3 3-3 1-2 1-2 1-2	3-2 2-2 3-1 1-2 1-2 3-0 2-1	6-5 3-5 4-4 4-5 2-4 4-2 3-3	2018 2019	1-2 3-1	3-0 2-1	4-2 5-2

#### All-Time Series

All-Time Series Record 346-272-1 At Citi Field 22-12 At Dodger Stadium 187-127

#### Postseason

1988 NLCSW, 4-3	
2006 NLDS L, 0-3	
2015 NLDS	

#### 2021 Schedul

Dates	Site
8/13-15	NYM
8/19-22	LA

Last Dodger 3-Game Sweep, at LA	Aug. 12-14, 2013
Last Dodger 4-Game Sweep, at LA	June 19-22, 2017
Last Dodger 3-Game Sweep, at NY	June 22-24, 2018
Last Dodger 4-Game Sweep, at NY	Aug. 16-18 (2), 1963
Last New York 3-Game Sweep, at LA	Aug. 28-30, 1989
Last New York 4-Game Sweep, at LA	. Never Accomplished
Last New York 3-Game Sweep, at NY	April 27-28, 2010
Last New York 4-Game Sweep, at NY	. Never Accomplished

Most Runs Scored vs. NY	17, 2x, last: 7/14/62 at NYM
Most Runs Allowed vs. NY	15, July 25, 2015 at NYM
Largest Margin of Victory	14, July 14, 1962 at NY (17-3)
Largest Margin of Defeat	13, July 25, 2015 at NYM (2-15)
Longest Winning Streak	11 games, 7/31/63-5/21/64
Longest Losing Streak	. 9 games, May 18, 1986-Aug. 30, 1986
Last Doubleheader	April 27, 2010

#### **Philadelphia Phillies**

Citizens Bank Park (2004) | One Citizens Bank Way | Philadelphia, PA 19148 | (215) 463-6000

General Manager......Sam Fuld Manager......Joe Girardi (2nd season w/ PHI, 28-32)

		Ye	ar-By-	Year S	eries	Resu	lts (19	969-20			
Year	Home	Road	Totals	Year	Home	Road	Totals	<u>Year</u>	Home	Road	Totals
969 970 971 972 973 974 975 976 977 978 979 980 981 982	8-1 6-3 4-5 6-3 2-7 8-1 6-3 3-6 5-4 7-2 6-3 7-2 6-3	4-5 5-4 9-0 7-2 7-2 8-1 5-4 3-6 7-2 2-7 3-6 2-7 3-6	12-6 11-7 13-5 13-5 9-9 16-2 11-7 6-12 12-6 9-9 9-9 9-9 9-9	1986 1987 1988 1989 1990 1991 1992 1993 1994 1995 1996 1997 1998	3-6 6-3 5-4 3-6 6-3 5-4 4-5 5-1 5-2 4-3 2-4	3-6 5-4 2-7 3-6 3-6 5-4 4-3 1-2 3-3 4-3 2-4 1-5	6-12 11-7 7-11 6-12 9-9 10-8 9-9 9-4 6-4 7-6 5-8 5-7 3-9	2003 2004 2005 2006 2007 2008 2009 2010 2011 2012 2013 2014 2015 2016	5-4 5-5 7-2 2-7 5-4 6-3 6-3 4-5 7-2 5-4 5-4 7-3 7-2 6-4	3-7 5-4 4-5 3-6 5-5 4-5 4-5 6-3 6-4 5-4 5-4	8-11 10-9 11-7 5-13 8-10 11-7 10-8 8-10 13-5 11-7 11-8
982 983 984	6-3 2-7 5-4	3-6 4-5 5-4	9-9 6-12 10-8	1999 2000 2001		1-5 4-2 7-3	3-9 8-5 9-10	2016 2017 2018		5-4 5-4 7-3	
	Year 969 970 971 972 973 974 975 976 977 978 979 980 981 982 983 984 985	969 8-1 970 6-3 971 4-5 972 6-3 973 2-7 974 8-1 975 6-3 976 3-6 977 7-2 978 7-2 980 7-2 981 3-3 982 6-3 983 2-7 984 5-4	Year         Home         Road           969         8-1         4-5           970         6-3         5-4           971         4-5         9-0           972         6-3         7-2           973         2-7         7-2           974         8-1         8-1           976         3-6         3-6           977         5-4         7-2           978         7-2         2-7           997         6-3         3-6           980         7-2         2-7           981         3-3         3-2           983         2-7         4-5           984         5-4         5-4	Year         Home         Road         Totals           969         8-1         4-5         12-6           970         6-3         5-4         11-7           971         4-5         9-0         13-5           972         6-3         7-2         13-5           973         2-7         7-2         9-9           974         8-1         8-1         16-2           975         6-3         5-4         11-7           976         3-6         3-6         6-12           977         7-2         2-7         9-9           978         7-2         2-7         9-9           980         7-2         2-7         9-9           980         7-2         2-7         9-9           980         7-2         2-7         9-9           980         7-2         2-7         9-9           980         7-2         2-7         9-9           981         3-3         3-2         6-5           982         6-3         3-6         9-9           983         2-7         4-5         6-12           984         5-4         10-8	Year         Home         Road         Totals         Year           969         8-1         4-5         12-6         1986           970         6-3         5-4         11-7         1987           971         4-5         9-0         13-5         1988           972         6-3         7-2         13-5         1989           973         2-7         7-2         9-9         1990           974         8-1         8-1         16-2         1991           975         6-3         5-4         11-7         1992           976         3-6         3-6         6-6         6-12         1993           977         5-4         7-2         12-6         1994           978         7-2         2-7         9-9         1995           980         7-2         2-7         9-9         1996           980         7-2         2-7         9-9         1996           980         7-2         2-7         9-9         1996           980         7-2         2-7         9-9         1996           980         7-2         2-7         9-9         1999	Year         Home         Road         Totals         Year         Home           969         8-1         4-5         12-6         1986         3-6           970         6-3         5-4         11-7         1987         6-3           971         4-5         9-0         13-5         1989         3-6           972         6-3         7-2         13-5         1989         3-6           973         2-7         7-2         9-9         1990         6-3           974         8-1         8-1         16-2         1991         5-4           976         3-6         3-6         6-12         1993         5-1           977         5-4         7-2         12-6         1994         5-2           978         7-2         2-7         9-9         1994         5-2           979         6-3         3-6         6-9         1996         1-5           980         7-2         2-7         9-9         1996         1-5           980         7-2         2-7         9-9         1996         1-5           980         7-2         2-7         9-9         1997         2-4 </td <td>Year         Home         Road         Totals         Year         Home         Road           969         8-1         4-5         12-6         1986         3-6         3-6           970         6-3         5-4         11-7         1987         6-3         5-4           971         4-5         9-0         13-5         1988         5-4         2-7           972         6-3         7-2         13-5         1989         3-6         3-6           973         2-7         7-2         9-9         1990         6-3         3-6           974         8-1         8-1         16-2         1991         5-4         5-4           976         3-6         3-6         6-12         1993         5-1         4-5         5-4           977         5-4         7-2         12-6         1994         5-2         1-2         12-2           978         7-2         2-7         9-9         1996         4-5         3-3           980         7-2         2-7         9-9         1996         1-5         4-3           980         7-2         2-7         9-9         1996         1-5         4</td> <td>Year         Home         Road         Totals           969         8-1         4-5         12-6         1986         3-6         3-6         6-12           970         6-3         5-4         11-7         1987         6-3         5-4         11-7           971         4-5         9-0         13-5         1988         5-4         2-7         7-11           972         6-3         7-2         13-5         1989         3-6         3-6         6-12           973         2-7         7-2         9-9         1990         6-3         3-6         6-12           974         8-1         8-1         16-2         1991         5-4         5-4         10-8           975         6-3         5-4         11-7         1992         4-5         5-4         19-9           976         3-6         3-6         6-12         1993         5-1         4-3         9-4           977         5-4         7-2         12-6         1994         5-2         12-2         6-4           977         5-4         7-2         12-6         1994         5-2         12-2         6-4           979</td> <td>Year         Home         Road         Totals         Year         Home         Road         Totals         Year           969         8-1         4-5         12-6         1986         3-6         3-6         6-12         2003           970         6-3         5-4         11-7         1987         6-3         5-4         11-7         2004           971         4-5         9-0         13-5         1988         5-4         2-7         7-11         2005           972         6-3         7-2         13-5         1989         3-6         3-6         6-12         2006           973         2-7         7-2         9-9         1990         6-3         3-6         6-12         2006           974         8-1         8-1         16-2         1991         5-4         5-4         10-8         2008           976         3-6         3-6         6-12         1993         5-1         4-3         9-4         2010           977         5-4         7-2         12-6         1994         5-2         1-2         6-4         2011           977         5-4         7-2         12-6         1994         5-</td> <td>969 8-1 4-5 12-6 1986 3-6 3-6 6-12 2003 5-4 970 6-3 5-4 11-7 1987 6-3 5-4 11-7 2004 5-5 971 4-5 9-0 13-5 1988 5-4 2-7 7-11 2005 7-2 972 6-3 7-2 13-5 1989 3-6 3-6 6-12 2006 2-7 973 2-7 7-2 9-9 1990 6-3 3-6 8-6 6-12 2006 2-7 974 8-1 8-1 8-1 16-2 1991 5-4 5-4 10-8 2008 6-3 975 6-3 5-4 11-7 1992 4-5 5-4 9-9 2009 6-3 976 3-6 3-6 3-6 6-12 1993 5-1 4-3 9-4 2010 4-5 977 5-4 7-2 12-6 1994 5-2 1-2 6-4 2011 7-2 978 7-2 2-7 9-9 1995 4-3 3-3 7-6 2012 5-4 980 7-2 2-7 9-9 1995 4-3 3-3 5-7 2014 7-3 980 7-2 2-7 9-9 1996 1-5 4-3 5-8 2013 5-4 980 7-2 2-7 9-9 1996 1-5 4-3 5-8 2013 5-4 980 7-2 2-7 9-9 1996 1-5 4-3 5-8 2013 5-4 980 7-2 2-7 9-9 1996 1-5 4-3 5-8 2013 5-4 980 7-2 2-7 9-9 1996 1-5 4-3 5-8 2013 5-4 980 7-2 2-7 9-9 1996 1-5 4-3 5-8 2013 5-4 980 7-2 2-7 9-9 1999 2-4 1-5 3-9 2016 6-4 983 2-7 4-5 6-12 2000 4-3 4-2 8-5 2017 8-2 982 8-5 5-4 5-4 10-8 2001 2-7 7-3 9-10 2018 7-2 201</td> <td>Year         Home         Road         Totals         Year         Home         Road         Totals         Year         Home         Road           969         8-1         4-5         12-6         1986         3-6         3-6         6-12         2003         5-4         3-7           970         6-3         5-4         11-7         1987         6-3         5-4         11-7         2004         5-5         5-4           971         4-5         9-0         13-5         1988         5-4         2-7         7-71         2004         5-5         5-4           972         6-3         7-2         13-5         1989         3-6         3-6         6-12         2006         2-7         3-6           973         2-7         7-2         9-9         1990         6-3         3-6         6-12         2006         2-7         3-6           974         8-1         11-7         1992         4-5         5-4         10-8         2000         6-3         5-5           976         3-6         3-6         6-12         1993         5-1         4-3         9-4         2010         4-5         4-5           977</td>	Year         Home         Road         Totals         Year         Home         Road           969         8-1         4-5         12-6         1986         3-6         3-6           970         6-3         5-4         11-7         1987         6-3         5-4           971         4-5         9-0         13-5         1988         5-4         2-7           972         6-3         7-2         13-5         1989         3-6         3-6           973         2-7         7-2         9-9         1990         6-3         3-6           974         8-1         8-1         16-2         1991         5-4         5-4           976         3-6         3-6         6-12         1993         5-1         4-5         5-4           977         5-4         7-2         12-6         1994         5-2         1-2         12-2           978         7-2         2-7         9-9         1996         4-5         3-3           980         7-2         2-7         9-9         1996         1-5         4-3           980         7-2         2-7         9-9         1996         1-5         4	Year         Home         Road         Totals           969         8-1         4-5         12-6         1986         3-6         3-6         6-12           970         6-3         5-4         11-7         1987         6-3         5-4         11-7           971         4-5         9-0         13-5         1988         5-4         2-7         7-11           972         6-3         7-2         13-5         1989         3-6         3-6         6-12           973         2-7         7-2         9-9         1990         6-3         3-6         6-12           974         8-1         8-1         16-2         1991         5-4         5-4         10-8           975         6-3         5-4         11-7         1992         4-5         5-4         19-9           976         3-6         3-6         6-12         1993         5-1         4-3         9-4           977         5-4         7-2         12-6         1994         5-2         12-2         6-4           977         5-4         7-2         12-6         1994         5-2         12-2         6-4           979	Year         Home         Road         Totals         Year         Home         Road         Totals         Year           969         8-1         4-5         12-6         1986         3-6         3-6         6-12         2003           970         6-3         5-4         11-7         1987         6-3         5-4         11-7         2004           971         4-5         9-0         13-5         1988         5-4         2-7         7-11         2005           972         6-3         7-2         13-5         1989         3-6         3-6         6-12         2006           973         2-7         7-2         9-9         1990         6-3         3-6         6-12         2006           974         8-1         8-1         16-2         1991         5-4         5-4         10-8         2008           976         3-6         3-6         6-12         1993         5-1         4-3         9-4         2010           977         5-4         7-2         12-6         1994         5-2         1-2         6-4         2011           977         5-4         7-2         12-6         1994         5-	969 8-1 4-5 12-6 1986 3-6 3-6 6-12 2003 5-4 970 6-3 5-4 11-7 1987 6-3 5-4 11-7 2004 5-5 971 4-5 9-0 13-5 1988 5-4 2-7 7-11 2005 7-2 972 6-3 7-2 13-5 1989 3-6 3-6 6-12 2006 2-7 973 2-7 7-2 9-9 1990 6-3 3-6 8-6 6-12 2006 2-7 974 8-1 8-1 8-1 16-2 1991 5-4 5-4 10-8 2008 6-3 975 6-3 5-4 11-7 1992 4-5 5-4 9-9 2009 6-3 976 3-6 3-6 3-6 6-12 1993 5-1 4-3 9-4 2010 4-5 977 5-4 7-2 12-6 1994 5-2 1-2 6-4 2011 7-2 978 7-2 2-7 9-9 1995 4-3 3-3 7-6 2012 5-4 980 7-2 2-7 9-9 1995 4-3 3-3 5-7 2014 7-3 980 7-2 2-7 9-9 1996 1-5 4-3 5-8 2013 5-4 980 7-2 2-7 9-9 1996 1-5 4-3 5-8 2013 5-4 980 7-2 2-7 9-9 1996 1-5 4-3 5-8 2013 5-4 980 7-2 2-7 9-9 1996 1-5 4-3 5-8 2013 5-4 980 7-2 2-7 9-9 1996 1-5 4-3 5-8 2013 5-4 980 7-2 2-7 9-9 1996 1-5 4-3 5-8 2013 5-4 980 7-2 2-7 9-9 1999 2-4 1-5 3-9 2016 6-4 983 2-7 4-5 6-12 2000 4-3 4-2 8-5 2017 8-2 982 8-5 5-4 5-4 10-8 2001 2-7 7-3 9-10 2018 7-2 201	Year         Home         Road         Totals         Year         Home         Road         Totals         Year         Home         Road           969         8-1         4-5         12-6         1986         3-6         3-6         6-12         2003         5-4         3-7           970         6-3         5-4         11-7         1987         6-3         5-4         11-7         2004         5-5         5-4           971         4-5         9-0         13-5         1988         5-4         2-7         7-71         2004         5-5         5-4           972         6-3         7-2         13-5         1989         3-6         3-6         6-12         2006         2-7         3-6           973         2-7         7-2         9-9         1990         6-3         3-6         6-12         2006         2-7         3-6           974         8-1         11-7         1992         4-5         5-4         10-8         2000         6-3         5-5           976         3-6         3-6         6-12         1993         5-1         4-3         9-4         2010         4-5         4-5           977



#### All-Time Seri

All-Time Series Record 1,174-920-14 At Citizens Bank Park 26-26 At Dodger Stadium 175-140

Postseason	
1977 NLCS W, 3-1 1978 NLCS W, 3-1 1983 NLCS L, 1-3 2008 NLCS L, 1-4 2009 NLCS L, 1-4	

2021 301160	
Dates	Site
6/14-16	LA
8/10-12	PHI

#### Series Facts

Last Dodger 3-Game Sweep, at LA Last Dodger 4-Game Sweep, at LA	
Last Dodger 3-Game Sweep, at PHI	
Last Dodger 4-Game Sweep, at PHI	June 4-7, 2012
Last Philadelphia 3-Game Sweep, at LA	Aug. 8-10, 2011
Last Philadelphia 4-Game Sweep, at LA	Aug. 29-Sept. 1, 1985
Last Philadelphia 3-Game Sweep, at PHI	May 18-20, 2004
Last Philadelphia 4-Game Sweep, at PHI	Aug. 22-25, 2008

Most Runs Scored vs. PHI	22, 2x, last: Sept. 23, 1939 at PHI
Most Runs Allowed vs. PHI	19, Sept. 12, 1961 at LA
Largest Margin of Victory	18, Sept. 23, 1939 (1) at PHI (22-4)
Largest Margin of Defeat	
Longest Winning Streak	15 games, April 19-Sept. 21, 1945
Longest Losing Streak	12 games, May 8-Sept. 16, 1905
Last Doubleheader	April 9, 2006

#### **Pittsburgh Pirates**

PNC Park (2001) | 115 Federal Street | Pittsburgh, PA 15212 | (412) 323-5000



		Ye	ar-By-	Year :	Series	Resu	ılts (19	58-20			
Year	Home	Road	Totals	Year	Home	Road	Totals	Year	Home	Road	Totals
1958	7-4	4-7	11-11	1979	3-3	3-3	6-6	2000	1-2	2-4	3-6
1959	6-5	6-5	12-10	1980	5-1	2-4	7-5	2001	2-1	1-2	3-3
1960	7-4	3-8	10-12	1981	2-2	3-3	5-5	2002	0-2	2-2	2-4
1961	7-4	5-6	12-10	1982	3-3	4-2	7-5	2003	2-2	2-0	4-2
1962	2-7	5-4	7-11	1983	5-1	4-2	9-3	2004	2-1	0-3	2-4
1963	5-4	7-2	12-6	1984	3-3	3-3	6-6	2005	1-2	1-3	2-5
1964	6-3	4-5	10-8	1985	4-2	3-3	7-5	2006	0-3	0-4	0-7
1965	5-4	7-2	12-6	1986	4-2	4-2	8-4	2007	2-1	1-2	3-3
1966	4-5	6-3	10-8	1987	2-4	1-5	3-9	2008	1-2	1-2	2-4
1967	4-5	2-7	6-12	1988	4-2	3-3	7-5	2009	1-2	1-3	2-5
1968	4-5	5-4	9-9	1989	3-3	0-6	3-9	2010	3-0	0-4	3-4
1969	2-4	1-5	3-9	1990	2-4	5-1	7-5	2011	1-3	3-0	4-3
1970	2-4	5-1	7-5	1991	4-2	2-4	6-6	2012	5-2	1-3	6-5
1971	3-3	3-3	6-6	1992	2-4	2-4	4-8	2013	1-2	3-1	4-3
1972	4-2	4-2	8-4	1993	1-5	5-1	6-6	2014	3-1	1-2	4-3
1973	5-1	3-3	8-4	1994	1-2	1-2	2-4	2015	1-3	1-2	2-5
1974	2-4	4-2	6-6	1995	3-3	4-2	7-5	2016	6-3	2-8	8-11
1975	2-4	3-3	5-7	1996	4-2	4-2	8-4	2017	6-3	5-5	11-8
1976 1977	6-0 5-1	4-2 1-5	10-2 6-6	1997 1998	2-3 2-1	3-3 2-4	5-6 4-5	2018 2019	5-5 6-4	5-4 6-3	10-9 12-7
1978	3-3	2-4	5-7	1999	2-1	1-2	3-6	2019	0-4	0-3	12-7
19/0	J-J	2-4	:J=/	1999	2-4	1-2	J-0				

#### All-Time Serie

All-Time Series Record 1,130-978-13 At PNC Park 42-26 At Dodger Stadium

#### Postseason

#### 2021 Schedule Dates Si

Dates	Site
6/8-10	PIT
8/16-18	LA

Last Dodger 3-Game Sweep, at LA	June 26-28, 2019
Last Dodger 4-Game Sweep, at LA	
Last Dodger 3-Game Sweep, at PIT	
Last Dodger 4-Game Sweep, at PIT	Áug.1-4,1949
Last Pittsburgh 3-Game Sweep, at LA	Sept. 4-6, 2000
Last Pittsburgh 4-Game Sweep, at LA	Never Accomplished
Last Pittsburgh 3-Game Sweep, at PIT	Aug. 7-9, 2015
Last Pittsburgh 4-Game Sweep, at PIT	Never Accomplished

Most Runs Scored vs. PIT	23, July 10, 1943 at BKN
Most Runs Allowed vs. PIT	21, June 20, 1925 at PIT
Largest Margin of Victory	17, April 17, 1994 at PIT (19-2)
Largest Margin of Defeat	16, June 20, 1925 at PIT (5-21)
	13 games, May 4-July 20, 1952
	10 games, July 21, 1910(1)-Aug. 27, 1910
Last Doubleheader	August 1, 2000

#### ST. LOUIS CARDINALS

**Totals** 

7-11

12-6

10-8

12-6

10-8

6-12

9-9

3-9 7-5

6-6

8-4

8-4

6-6

10-2

Year

1959

1960

1961

1962

1963 1964

1965

1966

1967

1968

1969

1970

1971

1972

1973

1975

1976

1977

1978

Home

6-5

7-4 7-4

2-7

5-4

6-3

5-4

4-5

2-4 2-4

3-3

4-2 5-1

2-4

2-4

6-0

3-3

Road

6-5

3-8 5-6

5-4

7-2 4-5 7-2

6-3 2-7

5-1

3-3

4-2 3-3

4-2

3-3

4-2

Busch Stadium (2006) | 700 Clark Street | St. Louis, MO 63102 | (314) 345-9600

Year

1980

1981

1982

1983

1984

1985

1986

1987

1988

1989

1990

1992

1993

1994

1995

1996

1997

1998

Vice President and General Manager......Mike Girsch
Manager.....Mike Shildt (3rd season w/STL, 162-127)

Year-By-Year Series Results (1969-2020)

Road

3-3 2-4

3-3 4-2

4-2

3-3 3-3

4-2

1-5

3-3

5-1 2-4

2-4

5-1 1-2 4-2

4-2 3-3 Totals

5-5 7-5

9-3

6-6

7-5

8-4

3-9

3-9

6-6

4-8

6-6

2-4 7-5

8-4

5-6

4-5

3-6

Year

2000

2001

2002 2003

2004

2005

2006 2007

2008 2009

2010

2012

2013

2014

2015

2016

2017

2018

Home

2-1

0-2 2-2 2-1

1-2 0-3 2-1

1-2 1-2

3-0

1-2

3-1 1-3 2-1 2-1 Road

1-2

2-2 2-0

0-3

1-3

0 - 4

1-2

1-2

3-0 1-3

3-1

1-2 1-2 2-1

2-2

2-4

4-2

2-4

2-5 0-7

3-3

2-4 2-5

4-3

4-3 2-5 4-2

4-3

Home

5-1

2-2 3-3

5-1

3-3 4-2 4-2

2-4

4-2

3-3

4-2

2-4

1-5 1-2 3-3

4-2

2-3



#### All-Time Seri

All-Time Series Record 1,032-1,030-16 At New Busch Stadium 19-27 At Dodger Stadium 155-149

#### **Postseason**

#### 2021 Schedu

Dates	Site
5/31-6/2	LA
9/6-9	STL

#### **Series Facts**

Last Dodger 3-Game Sweep, at LA	Aug. 5-7 , 2019
Last Dodger 4-Game Sweep, at LA	April 29-May 2, 1976
Last Dodger 3-Game Sweep, at STL	Sept. 13-15, 2018
Last Dodger 4-Game Sweep, at STL	Never Accomplished
Last St. Louis 3-Game Sweep, at LA	July 21-23, 2006
Last St. Louis 4-Game Sweep, at LA	July 1-4, 1968
Last St. Louis 3-Game Sweep, at STL	Aug. 20-22, 2018
Last St. Louis 4-Game Sweep, at STL	April 8-11, 2019

Most Runs Scored vs. STL	22, July 29, 1936(1) at BRK
Most Runs Allowed vs. STL	22, July 27, 1918(2) at BRK
Largest Margin of Victory	16, Aug. 30, 1953 at BRK (20-4)
Largest Margin of Defeat	18, July 24, 1937 at BRK (2-20)
Longest Winning Streak	14 games, June 5-Aug. 22 (2), 1951
Longest Losing Streak	9 games, 4x, 5/12/44-7/29/44 (2)
Last Doubleheader	July 7, 1987

#### San Diego Padres

Petco Park (2004) | 100 Park Blvd. | San Diego, CA 92101 | (619) 795-5000

Year-By-Year Series Results (1969-2020)											
Year I	Home	Road	Totals	<u>Year</u>	Home	Road	Totals	Year	Home	Road	Totals
1969 1970 1971 1972 1973 1974 1975 1976 1977 1978 1980 1981 1982 1983 1984 1985 1986	8-1 6-3 6-3 2-7 8-1 6-3 5-4 7-2 6-3 6-3 5-4 7-2 6-3 6-3 6-3 6-3 7-2 6-3 6-3 6-3 6-3 6-3 6-3 6-3 6-3 6-3 6-3	4-5 5-4 9-0 7-2 7-2 8-1 5-4 3-6 7-2 2-7 3-6 2-7 3-6 4-5 5-4 4-5 5-4	12-6 11-7 13-5 13-5 13-5 9-9 16-2 11-7 6-12 12-9 9-9 9-9 6-5 9-9 6-12 10-8 8-10 6-12	1987 1988 1989 1990 1991 1992 1993 1994 1995 1996 1997 1998 1999 2000 2001 2002 2003 2004	6-3 5-4 6-3 5-4 5-1 5-2 4-5 2-4 3-3 2-4 3-7 6-4 5-5	5-4 2-7 3-6 3-6 5-4 5-4 4-3 1-2 3-3 4-3 2-4 1-5 4-5 3-7-3 4-5	11-7 7-11 6-12 9-9 10-8 9-4 6-4 7-6 5-8 5-7 5-7 3-9 8-5 9-10 10-9	2005 2006 2007 2008 2009 2010 2011 2012 2013 2014 2015 2016 2017 2018 2019 2020	7-2 2-7 5-4 6-3 6-3 4-5 7-2 5-4 5-4 7-3 7-2 6-4 8-2 7-2 6-4 2-2	4-5 3-6 3-6 5-5 4-5 6-3 6-3 6-4 7-3 5-4 7-3 7-2 4-2	11-7 5-13 8-10 11-7 10-8 8-10 13-5 11-7 11-8 12-7 14-5 13-6 14-5 13-6



#### All-Time Serie

All-Time Series Record 483-403-1 At PETCO Park 85-65 At Dodger Stadium 255-190

#### Postseason

2020 NLDS ......W, 3-0

#### 2021 Schedule

Dates	Site
4/16-18	.SD
4/22-25	. LA
6/21-23	.SD
8/24-26	.SD
9/10-12	.LA
9/28-30	. LA

Last Dodger 3-Game Sweep, at LA	Aug. 24-26, 2018
Last Dodger 4-Game Sweep, at LA	April 30- May 3, 2009
Last Dodger 3-Game Sweep, at SD	Sept. 24-25, 2019
Last Dodger 4-Game Sweep, at SD	June 28-July 1, 2001
Last San Diego 3-Game Sweep, at LA	April 15-17, 2013
Last San Diego 4-Game Sweep, at LA	June 20-23, 1983
Last San Diego 3-Game Sweep, at SD	Sept. 2-3, 2017
Last San Diego 4-Game Sweep, at SD	April 15-18, 1982

Most Runs Scored vs. SD	19, June 28, 1969 at SD
Most Runs Allowed vs. SD	14, twice, last: June 27, 1995 at LA
Largest Margin of Victory	19, 6/28/69 at SD (19-0)
Largest Margin of Defeat	12, (3x) last 6/10/93 at SD (2-14)
Longest Winning Streak	16 games, Sept. 9, 1973-Sept. 20, 1974
Longest Losing Streak	10 games, Sept. 22, 1996-June 28, 1997
Last Doubleheader	Sept. 2, 2017

#### **San Francisco Giants**

Oracle Park (2000) | 24 Willie Mays Plaza | San Francisco, CA 94107 | (415) 972-2000

		Yе	ar-By-	year s	eries	Resu	its (19	69-20			
Year	Home	Road	Totals	Year	Home	Road	Totals	Year	Home	Road	Totals
1958	7-4	4-7	11-11	1980	5-1	2-4	7-5	2002	0-2	2-2	2-4
1959	6-5	6-5	12-10	1981	2-2	3-3	5-5	2003	2-2	2-0	4-2
1960	7-4	3-8	10-12	1982	3-3	4-2	7-5	2004	2-1	0-3	2-4
1961	7-4	5-6	12-10	1983	5-1	4-2	9-3	2005	1-2	1-3	2-5
1962	2-7	5-4	7-11	1984	3-3	3-3	6-6	2006	0-3	0-4	0-7
1963	5-4	7-2	12-6	1985	4-2	3-3	7-5	2007	2-1	1-2	3-3
1964	6-3	4-5	10-8	1986	4-2	4-2	8-4	2008		1-2	2-4
1965	5-4	7-2	12-6	1987	2-4	1-5	3-9	2009		1-3	2-5
1966	4-5	6-3	10-8	1988	4-2	3-3	7-5	2010	3-0	0-4	3-4
1967	4-5	2-7	6-12	1989	3-3	0-6	3-9	2011	1-3	3-0	4-3
1968	4-5	5-4	9-9	1990	2-4	5-1	7-5	2012	5-2	1-3	6-5
1969	2-4	1-5	3-9	1991	4-2	2-4	6-6	2013	1-2	3-1	4-3
1970	2-4	5-1	7-5	1992	2-4	2-4	4-8	2014	3-1	1-2	4-3
1971	3-3	3-3	6-6	1993	1-5	5-1	6-6	2015	1-3	1-2	2-5
1972 1973	4-2 5-1	4-2 3-3	8-4 8-4	1994 1995	1-2 3-3	1-2 4-2	2-4 7-5	2016 2017	6-3 6-3	2-8 5-5	8-11 11-8
1973	2-4	3-3 4-2	6-6	1995	3-3 4-2	4-2	8-4	2017	5-5	5-4	10-9
1975	2-4	3-3	5-7	1997	2-3	3-3	5-6	2019	6-4	6-3	12-7
1976	6-0	4-2	10-2	1998	2-1	2-4	4-5	2020	4-3	2-1	6-4
1977	5-1	1-5	6-6	1999	2-4	1-2	3-6	2020	7 0	2 '	0 4
1978	3-3	2-4	5-7	2000	1-2	2-4	3-6				
1979	3-3	3-3	6-6	2001	2-1	1-2	3-3				



#### All-Time Seri

All-Time Series Record 1,239-1,260-17 At AT&T Park 91-95 At Dodger Stadium 282-229

2021 Schedule	
Dates Site	
5/21-23SF	
5/27-30LA	
6/28-29LA	
7/19-22LA	
7/27-29SF	
9/3-5SF	

#### **Series Facts**

Last Dodger 3-Game Sweep, at LA	July 28-30, 2017
Last Dodger 4-Game Sweep, at LA	June 22-25, 1995
Last Dodger 3-Game Sweep, at SF	Sept. 27-29, 2019
Last Dodger 4-Game Sweep, at SF	July 1-4, 1977
Last Giant 3-Game Sweep, at LA	Aug. 20-22, 2012
Last Giant 4-Game Sweep, at LA	Never Accomplished
Last Giant 3-Game Sweep, at SF	Sep. 30- Oct. 2 2016
Last Giant 4-Game Sweep, at SF	June 21-24, 2004

Most Runs Scored vs. SF	19, 2x, last: May 26, 1970 at SF
Most Runs Allowed vs. SF	26, April 30, 1944(1) at NYG
	17, Sept. 13, 2014 at SF (17-0)
Largest Margin of Defeat	18, (2x), last: 4/30/44(1) at NYG
Longest Winning Streak	10 games, July 12, 1953-Sept. 6, 1953
Longest Losing Streak	12 games, Oct. 2, 1937-July 4, 1938(2)
Last Doubleheader	August 27, 2020 at SF

Totals

3-2 3-3

4-2 4-2

5-1

2-4 4-2

2-1 1-2 2-1 1-2 3-0

1-2 2-1 2-1 2-1

3-0 2-1

1-1

2-1 2-1 3-0 2-1 1-2 2-1 3-0 1-2 2-1 2-2

#### **Washington Nationals**

Nationals Park (2008) | 1500 S. Capitol Street, SE | Washington, DC 20003 | (202) 640-7000

**Year-By-Year Series Results (1969** 

President, Baseball Operations and General Manager......Mike Rizzo
Manager ......David Martinez (4th season w/ WAS,, 201-183)

			a. 27	. ou. c	000	11000		
Year	Home	Road	Totals	Year	Home	Road	Totals	Year
Year 1969 1970 1971 1972 1973 1974 1975 1976 1977 1978 1979	Home 4-2 4-2 3-3 3-3 4-2 4-2 2-4 6-0 2-4 5-1 5-1	Road 6-0 4-2 5-1 3-3 3-3 4-2 3-3 4-2 5-1 3-3 1-5	Totals  10-2 8-4 8-4 6-6 7-5 8-4 5-7 10-2 7-5 8-4 6-6	Year 1989 1990 1991 1992 1993 1994 1995 1996 1997 1998 1999	Home  3-3 5-1 5-1 3-3 4-2 2-4 4-2 4-2 4-1 5-1 3-3	Road  4-2 1-5 0-6 1-5 2-4 1-5 3-3 5-1 3-3 0-3 2-1	Totals 7-5 6-6 5-7 4-8 6-6 3-9 7-5 9-3 7-4 5-4	Year 2009 2010 2011 2012 2013 2014 2015 2016 2017 2018 2019
1980 1981 1982 1983 1984 1985 1986 1987 1988	6-0 3-0 3-3 4-2 3-3 5-1 4-2 1-5 4-2	5-1 2-2 5-1 3-3 3-3 2-4 1-5 2-4 4-2	11-1 5-2 8-4 7-5 6-6 7-5 5-7 3-9 8-4	2000 2001 2002 2003 2004 2005 2006 2007 2008	3-1 1-2 3-1 2-1 2-1 1-2 3-0 3-0 3-0	2-2 1-2 2-1 2-1 2-2 1-2 1-2 2-1 0-3	5-3 2-4 5-2 4-2 4-3 2-4 4-2 5-1 3-3	



#### All-Time Se

All-Time Series Record 283-201 At Nationals Park 21-15 At Dodger Stadium 157-84

#### **Postseasor**

1981 NLCS	2
2016 NLDS	2
2019 NLDSL, 2-	3

#### 2021 Schedu

Dates	Site
4/9-11	LA
7/1-7/4	.WAS

#### Sarias Eagt

Last Dodger 3-Game Sweep, at LA	June 20-22, 2016
Last Dodger 4-Game Sweep, at LA	Aug. 29-31(2), 1980
Last Dodger 3-Game Sweep, at MON/WAS	May 19-20, 2018
Last Dodger 4-Game Sweep, at MON/WAS	May 6-9, 1982
Last MON/WAS 3-Game Sweep, at LA	Aug. 28-30, 1987
Last MON/WAS 4-Game Sweep, at LA	Never Accomplished
Last MON/WAS 3-Game Sweep, at MON/WAS	Aug. 26-28, 2008
Last Montreal 4-Game Sweep, at MON/WAS	July 11-14, 1991

Most Runs Scored vs. MON/WAS	15, May 3, 1970 at LA
Most Runs Allowed vs. MON/WAS	13, May 2, 1982 at LA
Largest Margin of Victory	14, May 3, 1970 at LA (15-1)
Largest Margin of Defeat	12, May 2, 1982 at LA (1-13)
Longest Winning Streak	11 games, 6/14/80-8/31/80(2)
Longest Losing Streak	7 games, 2x, last: 7/6/94-5/28/95
Last Doubleheader	May19, 2018 at WAS

#### **Los Angeles Angels**

Angel Stadium (1966) | 2000 E. Gene Autry Way | Anaheim, CA 92806 | (714) 940-2000

Year-By-Year Series Results (1997-2020)											
Year	Home	Road	Totals	Year	Home	Road	Totals	Year	Home	Road	Totals
1997	2-0	2-0	4-0	2006	3-0	1-2	4-2	2015	3-0	2-1	5-1
1998	1-1	0-2	1-3	2007	1-2	0-3	1-5	2016	1-1	0-2	1-3
1999	2-1	2-1	4-2	2008	2-1	1-2	3-3	2017	1-1	1-1	2-2
2000	1-2	1-2	2-4	2009	1-2	2-1	3-3	2018	2-1	1-2	3-3
2001	1-2	1-2	2-4	2010	0-3	1-2	1-5	2019	0-2	0-2	0-4
2002	2-1	1-2	3-3	2011	1-2	1-2	2-4	2020	3-0	3-0	6-0
2003	2-1	0-3	2-4	2012	1-2	1-2	2-4				
2004	1-2	2-1	3-3	2013	1-1	1-1	2-2				
2005	1-2	0-3	1-5	2014	1-1	2-0	3-1				



#### All-Time Serie

All-Time Series Record 58-70 At Angel Stadium 25-40 At Dodger Stadium 35-30

#### 2021 Schedul

Dates	Site
5/7-9	LAA
8/6-8	LA

#### Series Facts

Last Dodger 3-Game Sweep, at LA	September 25-27, 2020
Last Dodger 4-Game Sweep, at LA	Never Accomplished
Last Dodger 3-Game Sweep, at LAA	August 14-16, 2020
Last Dodger 4-Game Sweep, at LAA	Never Accomplished
Last Angel 3-Game Sweep, at LA	June 11-13, 2010
Last Angel 4-Game Sweep, at LA	Never Accomplished
Last Angel 3-Game Sweep, at LAA	May 18-20, 2007
Last Angel 4-Game Sweep, at LAA	Never Accomplished

Most Runs Scored vs. LAA	16, July 16, 2006 at LAD
Most Runs Allowed vs. LAA	13, June 25, 2004 at LAD
Largest Margin of Victory	13, May 19, 2006 at LAA (16-3)
Largest Margin of Defeat	13, June 25, 2004 at LAD (0-13)
Longest Winning Streak	8 games, August 5, 2014 - Sept. 8, 2015
Longest Losing Streak	games, June 22, 2003-June 26, 2004
Last Doubleheader	Never Accomplished

#### **Houston Astros**

Minute Maid Park (2000) | 501 Crawford Street | (713) 259-8000



#### 2021 Schedu

Dates	Site
5/25-26	HOU
8/3-4	LA

#### 

#### **Oakland Athletics**

Oakland Coliseum (1968) | 7000 Coliseum Way | Oakland, CA 90461-94615| (510) 638-4900

President, Baseball Operations......Billy Beane Manager......Bob Melvin (11th season with A's, 767-688)



#### Series Facts

All-Time Series Record14-22	All-Time Playoff Record4-1
At Oakland Coliseum3-15	At Dodger Stadium11-7
Last Meeting at OAK2018	Last Meeting in LA2020



#### **Seattle Mariners**

T-Mobile Park (1999) | 1250 First Avenue South | Seattle, WA 98134 | (206) 346 - 4001



#### Series Facts

All-Time Series Record20-15	All-Time Playoff RecordNA
At T-Mobile Park8-8	At Dodger Stadium12-7
Last Meeting at DET2020	Last Meeting in LA2020

# 2021 Schedu

Dates	Site
4/19-20	SEA
5/11-12	LA

#### **Texas Rangers**

Last Meeting at TEX.....2020

Globe Life Field (2020)| 734 Stadium Dr. | Arlington, TX 76011 | (817) 533-1972



Series Facts							
All-Time Series Record18-12 At Globe Life Field2-1	All-Time Playoff RecordNA At Dodger Stadium7-5						

Last Meeting in LA ......2018

2021 Scheaule	
Dates Site	
3/11-13LA	

	Dodgers	All-Time Re	cord Vs.	Each Major Le	ague Franch	rise	
OPPONENT	WIN	LOSS	TIE	OPPONENT	WIN	LOSS	TIE
Giants	1,239	1,260	17	Angels	58	70	0
Braves	1,194	1,033	22	Old Orioles*	45	56	4
Phillies	1,174	920	14	Mariners	20	15	0
Reds	1,135	1,102	13	Rangers	18	12	0
Pirates	1,130	978	1	Blue Jays	14	7	0
Cubs	1,056	1,043	14	Athletics	14	22	0
Cardinals	1,032	1,030	16	Tigers	12	10	0
Padres	483	403	1	White Sox	11	14	0
Astros	392	326	0	Rays	10	7	0
Mets	346	272	1	Orioles	9	6	0
Expos-Nationals	283	201	0	Twins	9	6	0
Rockies	272	192	0	Red Sox	9	9	0
Diamondbacks	221	180	0	Yankees	8	8	0
Marlins	110	91	0	Royals	7	5	0
Brewers	83	61	0	Indians	7	5	0
Spiders*	81	59	1				
Colonels*	61	39	1	* - 19th century NL	teams.		
Senators*	61	39	1				

		Last Trac	de With	Each ML	B Club		
TEAM	RECEIVED	TRADED	DATE	TEAM	RECEIVED	TRADED	DATE
Arizona	Jon Garland	Tony Abreu	8/31/09	Milwaukee	Corey Knebel	PTBNL/Cash	12/2/20
Atlanta Baltimore	Adam McCreery Manny Machado	Cash Zach Pop	11/28/18 7/18/18	Minnesota	Brusdar Graterol, Luke Raley, 67th Pick	Kenta Maeda, Cash Jair Camargo	2/10/20
		Rylan Bannon		New York-AL	Scott Proctor	Wilson Betemit	7/31/07
		Yusniel Diaz		New York-NL	Curtis Granderson, Cash	Jacob Rhame	8/18/17
		Breyvic Valera		Oakland	Logan Salow	Wilmer Font	4/25/18
		Dean Kremer		Philadelphia	Garrett Cleavinger		12/29/20
Boston	Mookie Betts,	Alex Verdugo,	2/10/20	Pittsburgh	David Freese	Jesus Valdez	8/31/18
	David Price, Cash	Connor Wong, Jeter Downs		St. Louis	Jedd Gyrko, Cash, Int. Bonus Slot	Jeffry Abreu, Tony Cingrani	7/31/19 4/1/18
Chicago-AL	Jake Peter	Three-team trade w/KC	1/4/2018	San Diego	Yasmani Grandal,	Matt Kemp,	12/18/14
Chicago-NL	Darwin Barney	Jonathan Martinez	7/28/14	ō	Joe Wieland, Zach Eflin	Tim Federowicz, cash	
Cincinnati	Jeter Downs, Josiah Gray,	Matt Kemp, Yasiel Puig,	12/21/18	San Francisco	Mark Sweeney	Travis Denker	8/9/07
	Homer Bailey	Kyle Farmer, Alex Wood,		Seattle	Kristopher Negron	Daniel Castro	7/29/19
	,	Cash		Texas	Yu Darvish	Willie Calhoun, Brandon Davis	3 7/31/17
Cleveland	PTBNL/Cash	Carlos Frias	1/30/17			AJ Alexy	
Colorado	Juan Nicasio	Noel Cuevas	11/24/14	Tampa Bay	PTBNL	Dillon Paulson	12/29/20
Detroit	Cody Ross	Steve Colyer	4/1/04	Toronto	John Axford	Corey Copping	7/31/18
Houston	Tyler White	Andre Scrubb	7/25/19	Washington	Ryan Madson	Andrew Istler	8/31/18
Kansas City	Scott Alexander	Three-team trade w/CWS	1/4/18	· ·			
Los Angeles-AL	Howie Kendrick	Andrew Heaney	12/10/14				
Miami	Mat Latos, Michael Morse, cash	Victor Araujo, Jeff Brigham, Kevin Guzman	7/30/15	Note: Trade invo	olves Major League roster		

# Rewards that are outta the park!





Maximize your cash back with the Los Angeles Dodgers™ Cash Rewards Mastercard® from Bank of America.

3% cash back in the category of **your choice**2% cash back at **grocery stores** and **wholesale clubs**1% cash back **unlimited** on all other purchases

Up to \$2,500 in combined choice category/grocery store/wholesale club quarterly purchases

# To apply for this credit card, please visit **bankofamerica.com/dodgers**





Official Bank of the Los Angeles Dodgers™

For information about the rates, fees, other costs and benefits associated with the use of this credit card, or to apply, please visit bankofamerica.com/dodgers.

**Bonus Cash Rewards Offer.** You will qualify for \$200 bonus cash rewards if you use your new credit card account to make any combination of purchase transactions totaling at least \$1,000 (exclusive of any fees, returns and adjustments) that post to your account within 90 days of the account open date. Limit 1 bonus cash rewards offer per new account. This one-time promotion is limited to customers opening a new account in response to this offer and will not apply to requests to convert existing accounts. Other advertised promotional bonus cash rewards offers can vary from this promotion and may not be substituted. Allow 8-12 weeks from qualifying for the bonus cash rewards to post to your rewards balance.

▼ Earn 3% and 2% cash back on the first \$2,500 in combined choice category/grocery store/wholesale club purchases each quarter. Once the \$2,500 quarterly limit is reached, additional Net Purchases will earn base cash rewards of 1%. This credit card program is issued and administered by Bank of America, N.A. Mastercard and World Mastercard are registered trademarks of Mastercard International Incorporated, and are used by the issuer pursuant to license. Bank of America and the Bank of America logo are registered trademarks of Bank of America Corporation. Major League Baseball trademarks and copyrights are used with permission of Major League Baseball. Visit MLB.com.

©2020 Bank of America Corporation

MAP2869887-12122019

AD-11-19-0317.B

# DODGER STADIUM



The Dodgers remembered Hall of Fame Manager Tommy Lasorda with his retired number and his name on the electronic banner in the new Center Field Plaza after he passed away on January 7



Dodger Stadium's rich history began with club president Walter O'Malley's foresight over six decades ago. In 1957, he lobbied for a new stadium to be built for his Brooklyn club, but when a deal could not be reached, the Dodgers made the unprecedented move to California. In September of that year, the city of Los Angeles agreed to give 300 acres of land to the Dodgers in exchange for the deed to Wrigley Field in Los Angeles and their commitment to construct a 50,000-seat stadium. While Dodger Stadium was being built, the Dodgers played at the Los Angeles Memorial Coliseum through 1961, before the true Opening Day — April 10, 1962 — when the Dodgers finally played in their new home before 52,564 fans.

The Dodgers enter their 60th season of play at Dodger Stadium (capacity: 56,000) in 2021 with a 2,699-1,966 (.579) record in 4,665 regular season games. The stadium has hosted 91 Postseason games with the Dodgers' holding a 54-37 record (.593), including 27 games (17-10, .630) during 10 World Series (1963, '65, '66, '74, '77, '78, '81, '88, 2017-18). Since Dodger Stadium's opening in 1962, Los Angeles has the best home winning percentage in the National League and the second best regular season home record in the Majors, behind only the Yankees' .603 (2,804-1,845).

# 

YANKEES 10 0 0 0 0

Sandy Koufax celebrates recording the final out of the 1963 World Series.

#### History

- The first game in Dodger Stadium history was held on April 10, 1962. Left-hander Johnny Podres made the start against the Cincinnati Reds. Kay O'Malley, wife of Dodger President Walter O'Malley, threw out the ceremonial first pitch to catcher John Roseboro.
- Hall of Famer Willie Stargell is the only player to twice hit a ball out of Dodger Stadium (Aug. 5, 1969 and May 8, 1973). Mike Piazza is the only Dodger to clear the roof (Sept. 21, 1997).
- Of the six Dodger World Series championships, the only title clinched on their home field was 1963 when Los Angeles swept the Yankees, capped by a 2-1 victory in Game 4.
  - The only All-Star Game in Dodger Stadium history was the 1980 Mid-Summer Classic, won by the NL, 4-2. It was announced last year, that Dodger Stadium will also host the 2020 All-Game Game.
- The only perfect game in Dodger history was pitched by Sandy Koufax at Dodger Stadium in a 1-0 victory against the Chicago Cubs on Sept. 9, 1965.

#### Internationa

- Dodger Stadium played host to the 1984 Olympic Baseball tournament, the opening ceremonies of the 1991 United States Olympic Festival and the finals of both the 2009 and 2017 World Baseball Classics.
  - In 1966, the Dodgers received a 10-foot-tall stone lantern gift from Japanese Hall of Famer Sotaro Suzuki as a token of friendship between the Dodgers and Japan. The Dodgers rededicated the stone lantern in 2003 and maintain it and the surrounding Japanese garden, located in the hills above parking lot 6.



Dodger Stadium played host to the NHL's Stadium Series on January 25, 2014, as the Anaheim Ducks faced the Los Angeles Kings in a regular season game.

#### **Unique Events**

- Dodger Stadium is part of the fabric of Los Angeles and during the Covid-19 pandemic, the Dodgers opened the stadium and its parking lots for communal benefit, including serving as a supersite where over a million tests were administered and one of the country's largest vaccination sites. Additionally, the stadium's Top Deck served as one of Los Angeles County's busiest Vote Centers for the 2020 Presidential Election
- Pope John Paul II celebrated a Mass at Dodger Stadium on Sept. 16, 1987. The event drew a stadium-record crowd of 63,000.
- Entertainers to perform at Dodger Stadium include: AC/DC, Beyoncé, Billy Joel, Bruno Mars, Guns N' Roses, The Rolling Stones, The Beatles, KISS, Madonna, The Bee Gees, Elton John, Simon and Garfunkel, John Legend, Luke Bryan, Michael Jackson, David Bowie, Genesis, Eric Clapton, U2, the Dave Matthews Band, Bruce Springsteen, Paul McCartney and The Three Tenors.
- · The Harlem Globetrotters played an exhibition game at Dodger Stadium on Feb. 4, 1964. The basketball court was placed on the infield.
- Dodger Stadium has played host to a rugby match (2015), a soccer game (2013) and the National Hockey League's first regular-season outdoor game in California on Jan. 25, 2014 between the Los Angeles Kings and Anaheim Ducks

#### Original Construction

- Elevations at "Chavez Ravine" ranged from 400 feet to 700 feet above sea level. More than eight million cubic yards of earth was moved to reshape the area.
- Dodger Stadium was designed by Emil Praeger and was the first privately financed stadium since Yankee Stadium, built by a brewery in 1923.
- The Dodgers played at the Los Angeles Coliseum from 1958-61 and groundbreaking ceremonies for the original Dodger Stadium construction were held on Sept. 17, 1959.
- There were more than 25,000 separate pieces of precast concrete used to build the original Dodger Stadium.
- The original dugout level seats at Dodger Stadium were inspired by a similar layout of dugout seats at Korakuen Stadium, where the Dodgers played during their 1956 Japan goodwill tour. Club seats have since been replaced by the Dugout Club Seats.



A birds-eye view of the Dodger Stadium construction and terraced parking at Chavez Ravine.

- Dodger Stadium was designed so that each of the nine levels of the park has entries at grade as the hillside rises around the structure. The engineers used the terrain of the site to allow access directly from each level without requiring fans to use stairs or an elevator.
- The original color scheme of Dodger Stadium, which is evident in the seats today, is a result of the study of popular colors in the 1960's, reflective of the California spirit.
- The distinctive inverted precast panels of the Top Deck and the zig-zag roof of the pavilions are unique architectural features.

#### **Dodger Stadium Firsts**

Game: April 10, 1962 (Cincinnati Reds 6, Dodgers 3)

American League Game: April 17, 1962 Los Angeles Angels vs. Kansas City (Athletics win, 5-3)

**Dodger victory:** April 11, 1962 (Dodgers 6, Cincinnati 2)

 Pitch:
 Johnny Podres, Dodgers vs. Cincinnati, April 10, 1962

 Batter:
 Eddie Kasko, Cincinnati vs. Dodgers, April 10, 1962 (double)

Dodger Batter:Maury Wills, April 10, 1962 (groundout)Winning Pitcher:Bob Purkey, Cincinnati, April 10, 1962Losing Pitcher:Johnny Podres, Dodgers, April 10, 1962

Winning Dodger Pitcher: Sandy Koufax, Dodgers vs. Cincinnati, April 11, 1962, complete game, 6-2

#### **Dodger Lineup**

April 10, 1962 vs. Cincinnati HP umpire: Dusty Boggess

Maury Wills Jim Gilliam 2B Wally Moon ΙF Duke Snider RF C John Roseboro 1B Ron Fairly Daryl Spencer 3B Willie Davis CF Johnny Podres



Eddie Kasko, Cincinnati,

April 10, 1962 (double to lead

off game)

Maury Wills, April 10, 1962 (groundout)

Duke Snider, April 10, 1962 vs. Cincinnati, single to lead off second inning

Opening Day April 10, 1962

Ron Fairly, April 10, 1962 vs. Cincinnati, fourth inning

Daryl Spencer, Dodgers vs. Cincinnati, April 10, 1962, ninth inning Wally Post, Cincinnati, April 10, 1962, seventh inning, off Johnny Podres Jim Gilliam, April 11, 1962 vs. Cincinnati, third inning off Moe Drabowsky

Willie Stargell, Pittsburgh, Aug. 6, 1969 off Alan Foster

Brooks Robinson, Baltimore vs. Angels, May 6, 1962, off Ken McBride Willie Davis, July 2, 1962 (1st gm) vs. Cincinnati, 4th inning off Jack Hamilton

Eddie Kasko, Cincinnati, April 10, 1962, first inning

Jim Gilliam, April 10, 1962 vs. Cincinnati, fourth inning Vada Pinson, Cincinnati, April 10, 1962, first inning (single) Ron Fairly, April 10, 1962, fourth inning (two-run double)

Tommy Harper, Cincinnati, April 10, 1962, second inning

John Roseboro, April 10, 1962, second inning

Gordy Coleman, Cincinnati, April 10, 1962, by Johnny Podre<mark>s, second inning</mark> Daryl Spencer, April 10, 1962, by Bob Purkey, Cincinnati, seventh inning

Tim Harkness, Dodgers, April 10,1962, eighth inning (grou<mark>ndout)</mark>
Andy Carey, Dodgers, April 10,1962, ninth inning (single)

Cookie Rojas, Cincinnati, April 10, 1962, first inning Gordy Coleman, Cincinnati, April 11, 1962

John Roseboro, Dodgers vs. Cincinnati, April 11, 1962

Dodgers, April 10, 1962, First Inning (Maury Wills to Jim Gilliam to Ron Fairly)

John Roseboro, Dodgers vs. Cincinnati, April 10, 1962 (by Bill Henry)

Bo Belinsky, Los Angeles Angels, May 5, 1962 vs. Baltimore, 2-0 Sandy Koufax, June 30, 1962 vs. New York Mets, 5-0

Sandy Koufax, Sept. 9, 1965 vs. Chicago Cubs, 1-0

Dennis Martinez, Montreal, July 28, 1991, perfect game, 2-0

Jim Kaat, Minnesota vs. Los Angeles Angels, April 22, 1962, 5-0 DGER STADIUM

Sandy Koufax, June 18, 1962 vs. St. Louis, 1-0

Sandy Kourax, June 18, 1962 vs. St. Louis, 1-0

Al McBean, Pittsburgh, April 29, 1962 (second game), 1-0

Sandy Koufax, Dodgers vs. Cincinnati, April 11, 1962

Moe Drabowsky, Cincinnati, April 11, 1962

Johnny Podres, Dodgers, April 10, 1962, fifth inning (double)

April 19, 1962, 12 innings, Los Angeles Angels 6, Kansas City Athletics 4

May 1, 1962, 16 innings, Dodgers 6, Chicago Cubs 5

Dodgers vs. New York Yankees, Oct. 5, 1963 (Game 3, Dodgers win, 1-0) Dodgers vs. Pittsburgh, Oct. 8, 1974 (Game 3, Pirates win, 7-0)

Dodgers vs. Houston, Oct. 9, 1981 (Game 3, Dodgers win, 6-1)

April 14, 1963, Los Angeles Angels vs Chicago White Sox

April 21, 1967, vs. St. Louis

April 29, 1962, Dodgers swept by Pittsburgh April 6, 1963, Dodgers vs. Los Angeles Angels June 17, 1997, Dodgers 4, Anaheim Angels 3

First Dodger batter: Hit by a Dodger: Double by a Dodger:

Triple: Home Run:

Home Run by a Dodger: Home Run Out of Stadium: Grand Slam Home Run: Grand Slam by a Dodger:

Grand Slam by a Dodger: Run Scored: Run Scored by a Dodger:

Run Batted In: RBI by a Dodger:

Base on Balls: Base on Balls by a Dodger:

Strikeout:

Strikeout by a Dodger batter:

Pinch Hitter: Pinch Hit: Sacrifice bunt: Sacrifice fly: Stolen Base: Double Play: Hit Batsman: No-Hitter:

No-Hitter by a Dodger: Perfect Game:

No-Hitter by an Opponent: Shutout:

Shutout by a Dodger:

Shutout by an Opponent: Wild Pitch:

Balk:

Hit by a Pitcher: Extra-Inning Game: Extra-Inning Dodger Game:

World Series Game: NLCS Game:

Division Series Game: Rainout:

Dodger rainout:
Doubleheader:
Exhibition game:
Interleague game:

Los Angeles Dodgers Home/Road Attendance Totals									
Year	Home	Road	Totals	Year	Home	Road	Totals		
1958	1,845,556	1,160,807	3,006,363	1989	2,944,653	2,169,018	5,113,67		
1959	#2,071,045	1,294,229	3,365,274	1990	#3,002,396	2,116,857	5,119,253		
1960	#2,253,887	1,380,121	3,634,008	1991	#3,348,170	2,487,408	5,835,578		
1961	#1,804,250	1,249,762	3,054,012	1992	2,473,266	2,193,909	4,667,175		
1962	#2,755,184	1,593,665	4,348,849	1993	3,170,393	2,663,857	4,834,250		
1963	#2,538,602	1,834,842	4,373,444	1994	2,279,355	2,068,070	4,347,425		
1964	#2,228,751	1,562,734	3,791,485	1995	2,766,251	1,917,189	4,683,440		
1965	#2,553,577	1,918,669	4,472,246	1996	3,188,454	2,371,007	5,559,46		
1966	#2,617,029	2,141,212	4,758,241	1997	3,319,504	2,579,741	5,899,245		
1967	1,664,362	1,363,072	3,027,434	1998	3,089,201	2,641,382	5,730,583		
1968	1,581,093	2,221,463	3,802,556	1999	3,095,346	2,621,265	5,716,61		
1969	1,784,527	1,452,790	3,237,317	2000	3,010,819	2,678,742	5,689,56		
1970	1,697,142	1,337,513	3,034,655	2001	3,017,502	2,665,752	5,683,254		
1971	2,064,594	1,612,453	3,677,047	2002	3,131,255	2,450,537	5,581,792		
1972	1,860,858	1,440,746	3,301,604	2003	3,138,626	2,323,141	5,461,767		
1973	#2,136,192	1,533,268	3,669,460	2004	%3,488,283	2,578,981	6,067,264		
1974	#2,632,474	1,856,296	4,488,770	2005	%3,603,646	2,638,150	6,241,796		
1975	#2,539,349	1,702,150	4,241,499	2006	%3,758,545	2,386,375	6,144,920		
1976	2,386,301	1,524,059	3,910,360	2007	%3,857,036	2,527,958	6,384,994		
1977	#2,955,087	1,974,298	4,929,385	2008	3,730,750	2,811,534	6,542,284		
1978	#3,347,845	2,146,359	5,494,204	2009	#3,761,651	2,717,268	6,478,919		
1979	#2,860,954	2,081,745	4,942,699	2010	3,562,320	2,704,713	6,267,033		
1980	*#3,249,287	2,062,369	*5,311,656	2011	2,934,808	2,606,282	5,541,636		
981	#2,381,292	1,210,884	3,592,176	2012	3,324,246	2,611,207	5.935,453		
1982	#3,608,881	2,250,191	5,859,072	2013	#3,743,527	2,863,366	6,606,893		
1983	#3,510,313	2,237,213	5,747,526	2014	#3,782,337	2,740,259	6,522,596		
1984	#3,134,824	1,934,559	5,069,383	2015	#3,764,815	2,796,585	6,561,400		
1985	#3,264,593	1,941,348	5,205,941	2016	#3,703,312	2,669,701	6,373,013		
1986	#3,023,208	2,076,746	5,099,954	2017	#3,765,856	2,719,921	6,485,777		
1987	2,797,409	2,120,811	4,918,220	2018	*#3,857,500	2,680,703	6,538,203		
1988	2,980,262	2,155,348	5,135,610	2019	#3,974,309	2,707,620	6,681,929		
				2020	N/A	N/A	N/A		

Coliseum (1958-61) 7,974,738 Dodger Stadium (1962-) 173,742,122 Totals 181,716,860

% Led National League in home attendance # Led Major League Baseball in home attendance

<sup>\*</sup> The 1980 and 2018 attendance totals both include a one-game playoff and the 1962 total includes two playoff games. Bold indicates all-time Dodger high. The attendance totals do not include playoff series. The 1972 season began late due to a players' strike, as the Dodgers had just 75 home games. The 1981 season was interrupted on June 12 by a players' strike, as the team had just 56 home games. The 1994 season was cut short on Aug. 12 by a players' strike. The 1995 season began late due to the 1994-95 players' strike.

Club-By-Club Series Attendance Records									
NL Clubs	2-Game Series	3-Game Series	4-Game Series	AL Clubs	2-Game Series	3-Game Series			
Arizona	106,296 (7/2-3/19)	153,840 (9/14-16/07)	205,195 (7/31-8/3/08)	Baltimore		133,650 (7/4-6/16)			
Atlanta	95,783 (9/29-39/82)	156,040 (5/13-15/05)	202,997 (8/5-8/83)	Boston		151,064 (8/5-7/16)			
Chicago	96,686 (8/11-12/97)	158,901 (8/8-10/03)	199,561 (8/20-23/09)	Chicago	98,798 (8/15-16/17)	139,146 (6/15-17/12)			
Cincinnati	106,121 (5/17-18/76)	158,580 (5/27-29/77)	207,618 (8/8-11/77)	Cleveland		142,126 (6/30-7/2/14)			
Colorado	83,434 (4/18-19/17)	160,058 (10/2-4/09)	208,169 (9/7-10/17)	Detroit	95,918 (4/8-9/14)	135,452 (5/21-23/10)			
Miami	81,097 (6/7-8/93)	153,718 (7/19-21/19)	197,395 (7/10-13/08)	Houston	94,446 (7/10-11/80)	157,345 (8/3-5/18)			
Milwaukee	67,457 (7/18-19/01)	156,155 (8/25-27/17)	179,224 (6/16-19/16)	Kansas City		134,766 (7/7-9/17)			
New York	72,160 (7/24-25/77)	151,606 (5/15-17/81)	201,969 (7/19-22/07)	LA Angels	107,456 (7/23-24/19)	168,000 (6/15-17/07)			
Philadelphia	90,278 (5/6-7/77)	162,221 (8/6-8/04)	194,725 (6/27-30/13)	Minnesota		143,098 (7/24-26/17)			
Pittsburgh	82,290 (8/1-2/62)	159,153 (6/23-25/06)	187,621 (5/29-6/1/14)	New York	105,460 (7/30-31/13)	168,000 (6/25-27/10)			
San Diego	104,922 (4/13-14/76)	160,330 (4/13-15/07)	219,124 (9/15-18/06)	<b>Oakland</b>	101,970 (7/28-29/15)	137,935 (6/16-18/09)			
San Francisco	106,429 (6/10-11/63)	168,000 (7/31-8/2/07)	218,948 (8/29-9/1/63)	Seattle	107,851 (8/30-31/97)	150,948 (6/26-28/09)			
St. Louis	83,139 (6/10-11/96)	162,376 (5/21-23/99)	195,432 (6/26-29/14)	Tampa Bay	96,916 (9/17-18/19)	157,486 (8/9-11/13)			
Washington	77,048 (6/18-19/01)	152,416 (4/20-22/18)	185,698 (5/9-12/19)	Texas	89,883 (6/17-18/15)	99,256 (6/7-9/99			
-				Toronto		153,429 (6/8-10/07)			

	Dodger Stadium Series Highs										
2-Ga	ame Series			4-Ga	4-Game Series						
1.	107,851	Mariners	Aug. 30-31, 1997	1.	219,124	Padres	Sept. 15-18, 2006				
2.	107,456	Angels	July 23-24, 2019	2.	218,948	Giants	Aug. 29-Sept. 1, 1963				
3.	106,429	Giants	June 10-11, 1963	3.	214,643	Giants	Sept. 3-6, 1962				
4.	106,121	Reds	May 17-18, 1976	4.	208,169	Rockies	Sept. 7-10, 2017				
5.	105,460	Yankees	July 30-31, 2013	5.	207,618	Reds	Aug. 8-11, 1977				
1.	168,000	Yankees	June 25-27, 2010	1.	168,000	Yankees	June 25-27, 2010				
1.	168,000	Giants	July 31-Aug. 2, 2007	1.	168,000	Angels	June 15-17, 2007				
1.	168,000	Angels	June 15-17, 2007	3.	166,904	Angels	May 19-21, 2006				
4.	166,904	Angels	May 19-21, 2006	4.	165,240	Yankees	June 18-20, 2004				
5.	166,607	Giants	Sept. 19-21, 2008	5.	164,685	Giants	Aug. 30-Sept. 1, 1963				

#### **Dodger Stadium Rainouts**

The Dodgers have played 1,618 games at Dodger Stadium without a rainout, which is the all-time club record. A full list of Dodger Stadium rainouts is below:

- 1. April 21, 1967 vs. St. Louis
- 2. April 12, 1976 vs. San Diego
- 3. Sept. 10, 1976 vs. Atlanta
- 4. Sept. 11, 1976 vs. Atlanta
- 5. May 8, 1977 vs. Philadelphia 6. May 9, 1977 vs. Philadelphia
- 7. Aug. 17, 1977 vs. S.F.
- 8. April 15, 1978 vs. Atlanta
- 9. Sept. 5, 1978 vs. S.F.
- 10. April 11, 1982 vs. San Diego11. Aug. 18, 1983 vs. New York
- 12. Sept. 24, 1986 vs. San Diego
- 13. April 19, 1988 vs. San Diego
- 14. April 20, 1988 vs. San Diego
- 15. April 21, 1988 vs. San Diego
- 16. April 11, 1999 vs. Colorado

D O D G E R S T A D I U M

#### Los Angeles Attendance Highlights

**Record At The Turnstile:** In 2019, the Dodgers set a single-season franchise attendance record with 3,974,309 (49,066 average) in 81 home dates, which included 28 sellouts. The attendance mark led Major League Baseball, the seventh consecutive year the Dodgers have done so, and represented the 10th largest single-season mark in Major League history (third largest in NL history). It marked the second consecutive year that the Dodgers established a single-season attendance record after drawing 3,857,500 in 82 home dates in 2018 (47,042 average). Los Angeles also led MLB in combined home/road attendance, drawing 6,681,929.

**MLB Leaders:** Since moving to Los Angeles in 1958, the Dodgers have led the National League in attendance 34 times, including posting the highest attendance in the Majors in 30 of those 34 years (see previous page for individual seasons). Los Angeles has led the Majors in attendance for the last seven seasons since 2013.

**Sellouts:** The Dodgers established a club record with 37 sellouts in 1983.

Largest Single-Game Crowd: The Dodgers drew 57,097 fans on April 13, 2009 for an 11-1 Opening Day victory over the Giants, the largest regular season crowd in Dodger Stadium history and one of three times that the club has drawn more than 56,000 at Chavez Ravine (also: March 31, 2011 vs. SF, Aug. 21, 2012 vs. SF).

**Largest Single-Game Postseason Crowd:** During the postseason, the largest Dodger Stadium crowd is 56,800 - done three times during the 2008 NLCS vs. Philadelphia - Oct. 12, 13, 15.

**Over Three Million:** The Dodgers hold the Major League record for drawing more than three million fans on 32 occasions, while also topping the big leagues in number of times topping 2.5 million (45). Los Angeles has surpassed 2 million fans for an MLB record 46 consecutive seasons.

**Turnstiles:** The Dodgers established a then-Major League record when they drew 3,608,881 fans in 1982. The NL implemented a new attendance counting system in 1993, and the Rockies recorded the largest single-season total in Major League history with 4,483,350 fans in their first Major League season. Through the 1992 season, attendance figures in the NL were counted by the number of fans in attendance and the AL counted total tickets sold. Both leagues-currently count total tickets sold.

For The Record Book: On May 7, 1959, the Dodgers and Yankees played before an exhibition crowd of 93,103 at the Los Angeles Coliseum in honor of Roy Campanella, the highest single-game attendance mark for a Major League game.

**World's Greatest:** The Dodgers in 2005 were honored by the Guinness Book of World Records as having the "Highest Cumulative Attendance for a Baseball Franchise" dating back to 1901.

Top 20 NE Attenuance	IVICIINS
TEAM (YEAR)	TOTAL
1. Colorado (1993)	4,483,350
2. New York (2008)	4,042,045
3. Los Angeles (2019)	3,974,309
4. Colorado (1996)	3,891,014
5. Colorado (1997)	3,888,453
6. Atlanta (1993)	3,884,720
7. Los Angeles (2018)	3,857,500
8. Los Angeles (2007)	3,857,036
9. New York (2007)	3,853,949
10. Colorado (1998)	3,789,347
11. Los Angeles (2014)	3,782,337
12. Los Angeles (2017)	3,765,856
13. Los Angeles (2015)	3,764,815
14. Los Angeles (2009)	3,761,651
15. Los Angeles (2006)	3,758,545
16. Los Angeles (2013)	3,743,527
17. Los Angeles (2008)	3,730,750
18. Los Angeles (2016)	3,703,312
19. Philadelphia (2011)	3,608,718
20. Philadelphia (2010)	3,647,249

Top 20 NL Attendance Marks

#### Campo Las Palmas

The Dodgers were the first MLB club to establish a baseball academy in the Dominican Republic when they first opened the doors of Campo Las Palmas in 1987. Former Dodger President Peter O'Malley and former Dodger Scout and Vice President Ralph Avila arranged for the Dodgers to purchase land in San Antonio de Guerra on which Campo Las Palmas was constructed. The Dodgers, under ownership by Mark Walter and Guggenheim Baseball Management, expanded the campus with the purchase of a neighboring parcel and the total complex is now 70 acres.

Campo Las Palmas celebrated its 30th anniversary in 2017 with

extensive improvements and an expansion of the state-of-the-art



facility. In 1987, the original facility consisted of four structures, which has now grown to 10 buildings of nearly 100,000 total square feet following the 2017 expansion. The newly renovated Campo Las Palmas houses 96 players, 19 coaches and support staff, while training facilities include three and one-half fields, a covered batting cage large enough to accommodate infield practice, a mile running track, conditioning and weight room and training areas within the clubhouse.


Designed to expand the campus qualities of the original complex and encourage continuing education during time in camp, new buildings at Campo Las Palmas feature four classrooms, a quiet room and a social area for players. Additional updates include the Jackie Robinson Hall which

functions as a movie house that uses English-language films as part of language learning and is a place where players can spend time with their families when they visit Campo Las Palmas. A community field for little league play is near the entrance, and fruit trees and a vegetable garden near the new kitchen mark the team's commitment to nutrition.

#### Camelback Ranch-Glendale



Camelback Ranch-Glendale (CR-G) is in its 13th season (opened in 2009) as the Spring Training home of the Dodgers and White Sox this year. CR-G is one of the largest stadiums in the Cactus League and features unique grounds that include picturesque walking trails, a five-acre lake and an orange grove – a nod to the Dodgers' previous spring home in Vero Beach, FL, where they trained for 61 years. The CR-G campus has become home for all Dodger minor league operations throughout the year, including the franchise's teams in the



#### **CR-G Note:**

Architect: HKS, Dallas Groundbreaking: Nov. 5, 2007 First Game: March 1, 2009 vs CWS

Rookie-level Arizona League, Fall Instructional League and Arizona Fall League.
The award-winning stadium offers more than 10,300 fixed seats and grass seating.

for 3,000-plus fans. An orange grove – a touch of Dodgertown, Southern California and Arizona – is located beyond the left-field wall of replica Dodger Stadium.

The Dodgers set a CR-G total attendance record in 2017, with 165,911 in 17 home dates. The club's record for average attendance was set in 2016, when the club hosted 155,841 fans in 15 home dates (average of 10,389).

#### **Dodgertown In Vero Beach**

Dodgertown in Vero Beach was the Spring Training home of the Dodgers for 61 years from 1948-2008 and home to some of the most memorable players and personalities of both Brooklyn and Los Angeles lore. The personalized street signs within the complex honored such Hall of Famers as Jackie Robinson, Sandy Koufax, Roy Campanella, Duke Snider, Pee Wee Reese, Don Drysdale, Tommy Lasorda, Walter Alston, Don Sutton, Vin Scully and Jaime Jarrin.

The Dodgers first set up camp at the invitation of a local businessman, Bud Holman, after the city needed a tenant to occupy a former World War II Naval Air Station. The club brought its minor league operations to Vero Beach in 1948, and in 1952 Dodger President Walter O'Malley and New York-based architect Emil Praeger decided to build an intimate-style stadium with unobstructed views. "Holman Stadium," named by O'Malley after Bud Holman, was officially dedicated



on March 11, 1953. The camp became the most unique baseball training facility in the country, a destination for international baseball visitors. The complex also grew into six practice fields, four indoor batting and pitching tunnels, a pool, tennis court and more.

On March 17, 2008, the final Spring Training contest took place at Holman Stadium and at its conclusion, the Dodgers formed a "bat tunnel" for Hall of Famer Tommy Lasorda as he walked off the field for the final time in Vero Beach. In November 2014, Historic Dodgertown - Vero Beach was designated as a "Florida Heritage Landmark" and a Historical Marker was unveiled on the property.

arryonoa	orrano property	•						
			Dodge	r Spring Tra	ining Recor			
YEAR	W-L-T	ATTEND. (# G)	YEAR	W-L-T	ATTEND. (# G)	YEAR	W-L-T	ATTEND.(# G)
1958	15-16-0	9,218 (3)	1981	12-14-0	55,342 (12)	2004	12-22-0	64,414 (15)
1959	12-10-0	11,022 (4)	1982	12-12-0	59,573 (11)	2005	14-14-3	62,582 (16)
1960	12-10-0	10,080 (4)	1983	11-17-0	65,815 (13)	2006	15-13-5	72,478 (17)
1961	13-15-0		1984	13-13-0	62,739 (11)	2007	17-16-1	76,899 (15)
1962	18-12-0	13,461 (5)	1985	16-11-0	70,939 (13)	2008	11-18-4	90,913 (14)
1963	12-15-0	18,214 (6)	1986	12-16-1	84,428 (15)	2009	15-22-0	131,134 (14)
1964	9-16-0	17,515 (6)	1987	12-15-0	72,491 (12)	2010	11-17-2	124,501 (14)
1965	17-11-0	20,507 (7)	1988	21-11-0	72,899 (15)	2011	14-21-1	103,114 (15)
1966	10-16-0	10,407 (4)	1989	16-16-0	78,903 (14)	2012	15-15-4	121,769 (15)
1967	11-16-0	16,244 (7)	1990	8-4-0	22,640 (5)	2013	13-20-3	133,460 (17)
1968	14-13-0	14,018 (5)	1991	15-18-0	84,551 (13)	2014	7-12-5	114,402 (12)
1969	12-13-0	9,531 (10)	1992	12-18-0	85,332 (14)	2015	16-11-8	147,066 (15)
1970	17-8-0	15,113 (8)	1993	13-16-1	55,031 (12)	2016	13-17-3	155,841 (15)
1971	13-9-0	17,648 (10)	1994	15-15-0	75,987 (13)	2017	18-17-2	165,911 (17)
1972	10-7-0	14,437 (6)	1995	*21/7-*8/5-0	47,228 (21)	2018	17-15-1	152,305 (15)
1973	15-12-0	17,639 (7)	1996	17-9-0	62,066 (13)	2019	14-15-3	141,687 (15)
1974	17-7-0	20,355 (7)	1997	13-11-1	61,991 (13)	2020	10-7-1	95,948 (10)
1975	19-9-0	31,478 (9)	1998	18-10-1	56,941 (14)	Total	852-826-59	
1976	10-3-0	17,458 (5)	1999	21-9-1	65,191 (13)	Home att	tendance does not i	nclude games
1977	17-7-0	33,617 (9)	2000	12-18-0	69,593 (16)		Dodger Stadium.	Ü
1978	10-14-0	45,256 (10)	2001	18-13-2	56,398 (13)	N/A – Not	t available	
1979	13-10-0	52,935 (10)	2002	12-17-4	66,318 (15)	*March 2	- April 1/April 13-24	
1980	10-7-1	39,629 (9)	2003	15-15-1	53,699 (14)	11.010112	, p, pillo 24	

		Doager	Spring Training 8	sites	
1901 1902-06 1907-09	Charlotte, NC Columbia, SC Jacksonville, FL	1919-20 1921 1922	Jacksonville, FL New Orleans, LA Jacksonville, FL	1941-42 1943-45 1946	Havana, Cuba Bear Mountain, NY Daytona Beach, FL
1910-12	Hot Springs, AR	1923-32	Clearwater, FL	1947	Havana, Cuba
1913-14	Augusta, GA	1933	Miami, FL	1948	Ciudad Trujillo, D.R.
1915-16	Daytona Beach, FL	1934-35	Orlando, FL	1948-2008	Vero Beach, FL
1917-18	Hot Springs, AR	1936-40	Clearwater, FL	2009-present	Glendale, AZ

# MAJOR LEAGUE BEER







# PLAYER DEVELOPMENT



The 2018 Branch Rickey Minor League Pitcher of Year honoree Tony Gonsolin started the clinching game of the World Series and finished fourth in the 2020 National League Rookie of the Year race.

#### **Dodger Minor League Partners' Co**



#### **Oklahoma City Dodgers**

Triple-A East

6th Season as Dodger Affiliate 2019: 62-77, 4th PCL American Southern



#### **Tulsa Drillers**

Double-A Central

6th Season As Dodger Affiliate 2019: 78-61, 2nd TL North



#### **Great Lakes Loons**

Advanced-A West

14th season as Dodger Affiliate 2019: 81-55, 1st ML Eastern



#### Rancho Cucamonga Quakes

Sinale-A West

10th Season As Dodger Affiliate 2019: 81-57, 1st CL South



#### **AZL Dodgers Mota/Lasorda**

Rookie-level Arizona League

2019 (Mota): 33-23, 1st AZL West 2019 (Lasorda): 27-29, 3rd AZL Central



#### **DSL Dodgers Shoemaker/Bautista**

Rookie-level Dominican League

2019 (Shoemaker): 35-34 3rd DSL North 2018 (Bautista): 37-32, 3rd DSL Northwest Manager-Travis Barbary
Hitting Coach- Manny Burriss
Pitching Coach- Jamey Wright
Bench Coach- Bill Haselman
Bullpen Coach- Justin DeFratus
Athletic Trainer- Shawn McDermott
Assistant Athletic Trainer- Chelsea Willette
Performance Coach- Jeff Taylor
Video Associate- Maxwell Glasser

Manager- Scott Hennessey Hitting Coach- Brett Pill Pitching Coach- Dave Borkowski Bench Coach- Chris Gutierrez Athletic Trainer- Yuya Mukaihara Performance Coach- Noah Huff Video Associate- Danny-David Linahan

Manager- Austin Chubb Hitting Coach- David Popkins Pitching Coach- Ryan Dennick Bench Coach- Elian Herrera Assistant Pitching Coach- Durin O'Linger Athletic Trainer- Griffin Boyte Performance Coach- Sam Nickelsen Video Associate- Wyatt Kleinberg

Manager- John Shoemaker Hitting Coach- Dylan Nasiatka Pitching Coach- Stephanos Stroop Pitching Coach- Ramon Troncoso Bench Coach- Johan Garcia Athletic Trainer- Jesse Guffey Performance Coach- Mike Roman Video Associate- Dean Kim

Manager- Danny Dorn
AZL Field Coordinator/Hitting Coach- Keith
Beauregard
Hitting Coach- Jarek Cunningham
Pitching Coach- Bobby Cuellar, David
Anderson
Bench Coach- Tony Cappuccilli, Fumi
Ishibashi
Defensive Coach- Petie Montero
Athletic Trainer- Ike Kato
Performance Coach- Gage Crosgrove,
Brandon Golden

Video Associate- Ricky Conti

Manager- Jair Fernandez, Cordell Hipolito Hitting Coach- Sergio Mendez, Johermyn Chavez, Chase Aldridge Pitching Coach- Roberto Giron, Andres Urbina, Hector Rodriguez

Defensive Coordinator- Pedro Mega Sr. Advisor, CLP- Antonio Bautista Coach- Leury Bonilla, Dunior Zerpa, Raidel Chacon

Athletic Trainer- Akinori Maeda Performance Coach- Jose Gutierrez, Rafa Sepulveda, Fran Batista Video Associate- Kyle Lussier

Dodaer Or	ganizatio	n League	Champion	

Year	Team (League)	Manager	Year	Team (League)	Manager
1958	Macon (South Atlantic) Montreal (International)	Danny Ozark Clay Bryant	1987	Albuquerque (Pacific Coast) Sarasota (Gulf Coast)	Terry Collins Joe Alvarez
1959	Green Bay (Three - I)	Stan Wasiak	1988	Great Falls (Pioneer)	Tim Johnson
1960	Atlanta (Southern Assn)	Rube Walker		Santo Domingo (Dominican)	Elvio Jimenez
	Reno (California)	Tom Saffell	1989	Bakersfield (California)	Tim Johnson
	Spokane (Pacific Coast)	Preston Gomez		Great Falls (Pioneer)	Joe Vavra
1961	Great Falls (Pioneer)	Albert Ronning		Santo Domingo (Dominican)	Teddy Martinez
	Reno (California)	Roy Smalley	1990	Albuquerque (Pacific Coast)	Kevin Kennedy
1964	Salisbury (Western Carolinas)	George Scherger		Great Falls (Pioneer)	Joe Vavra
1965	Albuquerque (Texas)	Roy Hartsfield		Kissimmee (Gulf Coast)	Ivan DeJesus
1966	Ogden (Pioneer)	Tommy Lasorda		Vero Beach (Florida State)	Joe Alvarez
	Tri-City (Northwest)	Duke Snider	1992	La Vega (Dominican)	Antonio Bautista
1967	Albuquerque (Texas)	Duke Snider	1993	La Vega (Dominican)	Antonio Bautista
	Ogden (Pioneer)	Tommy Lasorda	1994	Albuquerque (Pacific Coast)	Rick Dempsey
1968	Ogden (Pioneer)	Tommy Lasorda	1995	San Bernardino (California)	Ron Roenicke
	Tri-City (Northwest)	Don LeJohn	1996	La Romana (Dominican)	Antonio Bautista
1969	Ogden (Pioneer)	Ray Malgradi		Savannah (South Atlantic)	John Shoemaker
	Rogue Valley (Northwest)	Bill Berrier		Yakima (Northwest)	Joe Vavra
1970	Albuquerque (Texas)	Del Crandall	1997	La Romana (Dominican)	Jose Salado
	Bakersfield (California)	Don LeJohn		San Antonio (Texas)	Ron Roenicke
4070	Spokane (Pacific Coast)	Tommy Lasorda	1999	San Bernardino (California)	Rick Burleson
1972	Albuquerque (Pacific Coast)	Tommy Lasorda	2000	San Bernardino (California)	Dino Ebel
1077	El Paso (Texas)	Monty Basgall		Santo Domingo (Dominican)	Pedro Mega
1977	Lethbridge (Pioneer)	Gail Henley Stan Wasiak	0001	Yakima (Northwest)	Butch Hughes John Shoemaker
1978	Lodi (California)	Del Crandall	2001	Jacksonville* (Southern)	Dann Bilardello
1978	Albuquerque (Pacific Coast) Lethbridge (Pioneer)	Gail Henley	2002	Great Falls (Pioneer) Jacksonville (Southern)	John Shoemaker
1980	Albuquerque (Pacific Coast)	Del Crandall	2003	AZL Dodgers (Arizona)	Jody Reed
1900	Lethbridge (Pioneer)	Gail Henley	2015	Rancho Cucamonga (California)	Bill Haselman
1981	Albuquerque (Pacific Coast)	Del Crandall	2016	Great Lakes (Midwest)	Gil Velazguez
1001	Lodi (California)	Terry Collins	2017	Ogden (Pioneer)	Mark Kertenian
1982	Albuquerque (Pacific Coast)	Del Crandall	2011	DSL Dodgers 1 (DSL)	Austin Chubb
1983	Bradenton (Gulf Coast)	Gary LaRocque	2018	Tulsa (Texas)	Scott Hennessey
1000	Vero Beach (Florida State)	Stan Wasiak	2010	Rancho Cucamonga (California)	Drew Saylor
	vo. o zodo (. iorida otato)	otal. Tradian		aonga (damorna)	D. 0 00 y 101

\*co-champions

#### Dodgers' All-Time Minor L

ροαί	jers all-lime Wilnor League F	
	*   * *	
Batting Records:	Tom Humber (1947, Great Falls)	Los
Career	Hits216	Bill
Games1,252	Willie Davis (1960, Spokane)	Stri
Norm Larker (1949-57)	Doubles54	Bill
At-Bats	Delwyn Young (2007, Las Vegas)	
Norm Larker (1949-57)	Triples	Sin
Runs740	Willie Davis (1960, Spokane)	Gar
Norm Larker (1949-57)	Home Runs44	Dar
Hits	Greg Brock (1982, Albuquerque)	Gar
Norm Larker (1949-57)	Phil Hiatt (2001, Las Vegas)	Ral
Doubles	RBI153	Cor
Norm Larker (1949-57)	William Gabler (1951, Santa Barbara)	Bill
Triples74	Slugging Percentage727	Wir
Bert Hamric and Charlie Neal	Phil Hiatt (2001, Las Vegas)	Lan
Home Runs208	On-Base Percentage535	Los
Jim Gentile (1952-59)	Ray Perry (1954, Bakersfield)	Jac
RBI681	Stolen Bases120	Wir
Norm Larker (1949-57)	Alan Wiggins (1980, Lodi)	Geo
Stolen Bases304	Walks184	Ker
Wayne Kirby	Ray Perry (1954, Bakersfield)	Ear
		Joh
Single Season	Pitching Records:	Inn
Batting Average436	Career	Bill
Fran Bonair (1957, Reno)	Games 328	Stri
Games147	Jose Garcia	Sta
Tom Paciorek (1972, Albuquerque)	Innings	Sav
At-Bats	Bill Harris	Joe
Jasper Spears (1955, St.Paul)	Wins133	Shu
Runs162	Bill Harris	Fiv

#### Branch Rickey Minor League Player and P

Year	Player of the Year	Pitcher of the Year
1989	Mike Huff, Albuquerque (OF)	Jim Poole, Vero Beach (LHP)
1990	Henry Rodriguez, San Antonio (OF)	Jamie McAndrew, Bakersfield/San Antonio (RHP)
1991	Eric Karros, Albuquerque (IB)	Pedro Martinez, San Antonio/Albuquerque (RHP)
1992	Mike Piazza, San Antonio/Albuquerque (C)	Todd Williams, Bakersfield/San Antonio (RHP)
1993	Billy Ashley, Albuquerque (OF)	Kip Gross, Albuquerque (RHP)
1994	Billy Ashley, Albuquerque (OF)	Greg Hansell, Albuquerque (RHP)
1995	Adam Riggs, San Bernardino (INF)	Gary Rath, San Antonio/Albuquerque (LHP)
1996	Paul Konerko, San Antonio/Albuquerque (1B)	Billy Neal, Vero Beach (RHP)
1997	Paul Konerko, Albuquerque (INF)	Dennys Reyes, San Antonio/Albuquerque (LHP)
1998	Angel Peña, San Antonio (C)	Luke Prokopec, San Bernardino/San Antonio (RHP)
1999	Chin-Feng Chen, San Bernardino (OF)	Eric Gagné , San Antonio (RHP)
2000	Joe Thurston, San Bernardino (INF)	Carlos Garcia, San Bernardino (RHP)
2001	Phil Hiatt, Las Vegas (INF)	Ricardo Rodriguez, Vero Beach (LHP)
2002	Joe Thurston, Las Vegas (INF)	Edwin Jackson, South Georgia (RHP)
2003	Franklin Gutierrez, VB/Jacksonville (OF)	Greg Miller, Vero Beach/Jacksonville (LHP)
2004	Joel Guzman, Vero Beach/Jacksonville (OF)	Chad Billingsley, Vero Beach/Jacksonville (RHP)
2005	Andy LaRoche, Vero Beach/Jacksonville (IF)	Chad Billingsley, Jacksonville (RHP)
2006	James Loney, Las Vegas (1B)	Mark Alexander, Jacksonville/Las Vegas (RHP)
2007	Chin-lung Hu, Jacksonville/Las Vegas (IF)	James McDonald, Inland Empire/Jacksonville (RHP)
2008	Ivan DeJesus, Jr., Jacksonville (IF)	James McDonald, Jacksonville/Los Angeles (RHP)
2009	Dee Gordon, Great Lakes (IF)	Scott Elbert, Chattanooga/Albuquerque/Los Angeles (LHP)
2010	Jerry Sands, Great Lakes/Chattanooga (IF/OF)	Rubby De La Rosa, Great Lakes/Chattanooga (RHP)
2011	Scott Van Slyke, Chattanooga (IF/OF)	Shawn Tolleson, Great Lakes/Rancho Cucamonga/Chattanooga (RHP)
2012	Joc Pederson, Rancho Cucamonga (OF)	John Ely, Albuquerque (RHP)
2013	Scott Schebler, Rancho Cucamonga (OF)	Zach Lee, Chattanooga (RHP)
2014	Joc Pederson, Albuquerque (OF)	Julio Urias, Rancho Cucamonga (LHP)
	Corey Seager, Rancho Cucamonga/Chattanooga (IF)	
2015	Alex Verdugo, Great Lakes/Rancho Cucamonga (OF)	Zach Lee, Oklahoma City/Los Angeles (RHP)
2016	Edwin Rios, Great Lakes/Rancho Cucamonga/Tulsa (IF)	Brock Stewart, Rancho Cucamonga/Tulsa/Oklahoma City/Los Angeles (RHP)
2017	Keibert Ruiz, Great Lakes/Rancho Cucamonga (C)	Walker Buehler, Rancho Cucamonga/ Tulsa/Oklahoma City/Los Angeles (RHP)
2018	Gavin Lux, Rancho Cucamonga/Tulsa (IF)	Tony Gonsolin, Rancho Cucamonga/Tulsa (RHP)
2019	Gavin Lux, Tu <mark>lsa/Oklahoma City/L</mark> os Angeles (IF)	Josiah Gray, Great Lakes/Rancho Cucamonga/Tulsa

#### **Dodger Prospects Appearing In All-**

1999: OF Chin-Feng Chen (World), RHP Luke Prokopec (World) 2000: OF Chin-Feng Chen (World), Randey Dorame (World) 2001: RHP Ricardo Rodriguez (World) 2002: IF Victor Diaz (World), RHP Ricardo Rodriguez (World) 2003: OF Franklin Gutierrez (World), RHP Edwin Jackson (US) 2004: IF Joel Guzman (World), C Koyie Hill (US) 2005: IF Andy LaRoche (US), C Russell Martin (World) 2006: IF Joel Guzman (World), IF Chin-lung Hu (World) 2007: IF: Chin-lung Hu (World)\*, LHP Clayton Kershaw (US) 2008: IF Ivan DeJesus Jr. (World) 2009: IF Pedro Baez (World)

2010: IF Pedro Baez (World), IF Dee Gordon (US)

2011: OF Alfredo Silverio (World)

2012: LHP Chris Reed (World) 2013: OF Joc Pederson (US)

2014: INF Corey Seager (US), LHP Julio Urias (World) 2015: C Kyle Farmer (US), RHP Juan Gonzalez (World)

2016: INF Willie Calhoun (US), RHP Jharel Cotton (World)

2017: OF Alex Verdugo (World), RHP Yadier Alvarez (World)

2018: C Keibert Ruiz (World), OF Yusniel Diaz (World)

2019: IF Gavin Lux (US), RHP Dustin May (US)

\* Futures Game MVP

		Dod	gers'	First-Round [	raft Selec			
Year	Player	Pos	Year	Player	Pos	Year	Player	Pos
1965	John Wyatt	INF	1986	Mike White	OF	2004	Scott Elbert	LHP
1966	Larry Hutton		1987	Dan Opperman	RHP		Blake DeWitt	3B
1967	Don Denbow		1988	Bill Bene			Justin Orenduff*	RHP
1968	Bobby Valentine	OF	1989	Kiki Jones	RHP	2005	Luke Hochevar*	RHP
1969	Terry McDermott	C		Tom Goodwin	OF	2006	Clayton Kershaw	LHP
1970	Jim Haller			Jamie McAndrew*	RHP		Bryan Morris*	
1971	Rick Rhoden	RHP	1990	Ronnie Walden	LHP		Preston Mattingly*	INF
1972	John Harbin	INF	1991	None		2007	Chris Withrow	RHP
1973	Ted Farr	C	1992	Ryan Luzinski*	C		James Adkins*	LHP
1974	Rick Sutcliffe	RHP		Michael Moore*	OF	2008	Ethan Martin	RHP
1975	Mark Bradley	INF	1993	Darren Dreifort	RHP	2009	Aaron Miller*	LHP
1976	Mike Scioscia		1994	Paul Konerko	C	2010	Zach Lee	RHP
1977	Bob Welch	RHP	1995	David Yocum	LHP	2011	Chris Reed	LHP
1978	None		1996	Damian Rolls	INF	2012	Corey Seager	SS
1979	Steve Howe	LHP	1997	Glenn Davis	1B	2013	Chris Anderson	RHP
	Steve Perry	RHP	1998	Bubba Crosby	OF	2014	Grant Holmes	RHP
1980	Ross Jones	INF	1999	Jason Repko*	INF	2015	Walker Buehler	RHP
1981	Dave Anderson	INF	2000	Ben Diggins	RHP		Kyle Funkhouser*	RHP
1982	Franklin Stubbs	1B	2001	None		2016	Gavin Lux	
1983	Erik Sonberg	LHP	2002	James Loney		2017	Jeren Kendall	OF
1984	Dennis Livingston	RHP		Greg Miller*	LHP	2018	J.T. Ginn	
1985	Chris Gwynn	OF	2003	Chad Billingsley	RHP	2019	Kody Hoese	IF
* First-r	ound supplemental pick					2020	Michael Busch* Bobby Miller	

#### PLAYER DEVELOPMEN<sup>\*</sup>

			2019 First-Year Pla	yer Draft					
Rd.	Overall	Player	School	DOB	POS	В/Т	Ht	Wt	Scout
1	25	Kody Hoese	Tulane University	7/13/97	IF	R/R	6'4"	200	Latino
1	31	Michael Busch	University of North Carolina	11/9/97	IF	L/R	6'0"	207	Rosenthal
2	78	Jimmy Lewis	Lake Travis HS (Tx.)	11/2/00	RHP	R/R	6'6"	200	Bowers
3	102	Ryan Pepiot	Butler U.	8/21/97	RHP	R/R	6'3"	215	Head
4	131	Brandon Lewis	UC Irvine	10/23/98	3B	R/R	6'3"	215	Mayne
5	161	Jack Little	Stanford	1/10/98	RHP	L/R	6'4"	190	Kunis
6	191	Aaron Ochsenbein	Eatern Kentucky	2/29/96	RHP	R/R	6'3"	225	Lamb
7	221	Nick Robertson	James Madison	7/16/98	RHP	R/R	6'6"	265	Murphy
8	251	Ryan Ward	Bryant Unversity	2/23/98	OF	L/R	5′11	200	Pyle
9	281	Alec Gomboa	Fresno CC (Ca.)	1/17/97	LHP`	S/L	6′1″	205	Kunis
10	311	Zac Ching	VCU	5/29/97	IF	R/R	5'9"	180	Murphy
11	341	Logan Boyer	San Diego State U.	1/24/98	RHP	R/R	6'3"	215	Mayne
12	371	Mitchell Tyranski	Michigan State	9/2/97	LHP	L/L	6'2"	215	Pyle
13	401	Jacob Cantleberry	Missouri U.	8/8/97	LHP	L/L	6′1″	180	Head
14	431	Sean Mellen	Northeatern	2/20/98	LHP	L/L	6'5"	215	Pyle
15	461	Joe Vranesh	St. Mary's College	1/23/98	OF	R/R	6'2"	200	Kunis
16	491	Andrew Baker	Chipola College	3/24/00	RHP	R/R	6'2"	185	
17	521	Brandon Wulff	Stanford	12/19/96	OF	R/R	6′1″	225	Kunis
18	551	Jeff Belge	St. John's	12/4/97	LHP	L/L	6'5"	225	Pyle
19	581	Braidyn Fink	Oklahoma	3/7/98	RHP	R/R	6′1″	216	Holliday
20	611	Zack Plunkett	Arkansas	2/16/96	RHP	R/R	6'2"	225	Kraft
21	641	Trey LaFleur	J.M. Tate HS (Fl.)	3/12/01	OF	L/L	6'3"	190	
22	671	Jimmy Titus	Bryant University	1/25/98	SS	R/R	6′1″	195	Pyle
23	701	Cyrillo Watson	University of Illinois	8/10/97	RHP	R/R	6′1″	195	Head
24	731	Chet Allison	Fresno CC	4/30/99	OF	R/R	6'2"	215	Kunis
25	761	Jonny Deluca	Oergon	7/10/98	OF	S/R	5′11″	196	Stevens
26	791	Mark Mixon	Miami	5/22/97	RHP	R/R	6'2"	180	Colon
27	821	Parker Brahms	Sacramento State	12/3/97	RHP	R/R	6'2"	209	
28	851	Brenna Milone	Woodstock Hs (Ga.)	5/6/01	SS	R/R	6'1"	180	
29	881	Breuin Jones	Rutherford HS (Nj.)	10/15/00	SS	R/R	6'2"	180	Murphy
30	911	Josh Ibarra	Golden West College (Ca.)	2/4/99	RHP	R/R	6'2"	200	
31	941	Kayle Yates	Dixie HS (Ut.)	3/20/01	SS	R/R	6'0"	180	
32	971	Danny Sinatro	Washington State	9/18/87	CF	L/R	6'0"	180	Stevens
33	1001	Julio Carrion	Chipola College	12/29/98	3B	R/R	6'2"	185	Sargent
34	1031	Francisco Martinez	Puerto Rico Baseball Academy	5/4/01	LHP	L/L	6′1″	180	Colon
35	1061	Justin Washington	Savannah State University	6/19/97	CF	R/R	6'4"	190	Ball
36	1091	Matthew Kanfer	Pepperdine University	7/17/97	RF	R/R	6'2"	185	
37	1121	Tres Gonzalez	Mount Vernon Presbyterian (Ga.)	10/4/00	CF	L/L	6'0"	170	
38	1151	Tyler Ryan	University of Pacific	5/9/96	C	R/R	6′1″	210	Kunis
39	1181	Caden MacDonald	Pantego Christian Academy	8/14/00	LHP	L/L	6'1"	175	
40	1211	Ty Haselman	UCLA	3/23/98	С	S/R	6'2"	200	

<sup>\*</sup> Player signed (Bold)

	2020 First-Year Player Draft										
Rd.	Overall	Player	School	DOB	POS	B/T	Ht	Wt			
1	29	Bobby Miller	University of Louisville	4/5/99	RHP	L/R	6'5"	200	Lamb		
2	60	Landon Knack	East Tennessee State U.	7/15/97	RHP	L/R	6'2"	220			
CBB	66	Clayton Beeter	Texas Tech	10/9/98	RHP	R/R	6'2"	220			
3	100	Jake Vogel	<b>Huntington Beach</b>	10/12/01	OF	R/R	5'11"	165			
4	130	Carson Taylor	Virginia Tech	6/2/99	C	S/R	6'2"	205			
5	159	Gavin Stone	Central Arkansas	10/15/98	RHP	R/R	6'1"	175			

				Organization	al Players			
Last, First		Ht/Wt			School	Draft/1st Signing	Acquired 20	
Acevedo, Axel		6-2/170			N/A	7/3/2017 (LAD)	Int'I FA	LAD
Ackerman, Aaron "Jake"	C			5/1/1997 (San Ramon, CA)	Chicago (IL)	26 (2018, LAD)	Draft	LAD
Acosta, Aldry				9/7/1999 (Caracas, VZ)	N/A	8/26/2016 (LAD)	Int'l FA	LAD
Aguilar, Jose	OF			4/4/2001 (Maracay, VZ)	N/A	9/30/2017 (LAD)	Int'l FA	LAD
Alcantara, Ismael Alejo, Carlos	CF			9/25/1998 (Santo Domingo, DR) 8/23/1999 (Bonao, DR)	N/A N/A	7/2/2016 (LAD) 4/27/16 (LAD)	Int'I FA Int'I FA	LAD
Allison, Chet	OF			4/30/1999 (Clovis, CA)	Fresno CC (CA)	7/12/2019 (LAD)	Draft	LAD
Alvino, Jasiel				1/11/1997 (Nizao, DR)	N/A	4/9/2014 (MIN)	Int'IFA	LAD
Amaya, Jacob	SS			9/3/1998 (Rosemead, CA)	South Hills HS (CA)	11 (2017, LAD)	Draft	LAD
Andujar, Horacio				1/14/1999 (Bani, DR)	N/A	7/3/2018 (LAD)	Int'IFA	LAD
Aponte, Kevin	OF			10/26/1997 (Maracay, VZ)	N/A	7/10/2015 (LAD)	Int'I FA	LAD
Armas, Javier	SS	5-10/155	L-R	8/27/2003 (Barquisimeto, VZ)	N/A	8/27/2019 (LAD)	Int'I FA	LAD
Asuaje, Carlos	2B			11/2/1991 (Barquisimeto, VZ)	St. Thomas Aquinas HS (FL)	11 (2013, BOS)	Draft	CHI
Avans, Andrew	CF	5-10/195		6/13/1996 (Alabaster, AL)	N/A	33 (2018, LAD)	Draft	LAD
Avendano, Ender	SS			3/7/2002 (Maracay, VZ)	N/A	7/2/2018 (LAD)	Int'I FA	LAD
Barbary, Chase	C			4/7/1997 (Greenville, SC)	Newberry (SC)	6/10/2019 (LAD)	NDFA	LAD
Baro, Heisell				2/20/2002 (Bahia Honda, CU)	N/A	9/6/2018 (LAD)	Int'I FA	LAD
Bastardo, Kiumel	OF			1/12/2000 (Tucupita, VZ)	N/A	7/3/2016 (LAD)	Int'l FA	LAD
Becerra, Octavio		6-3/209			N/A	8/1/2019 (LAD)	Int'l FA	LAD
Beeter, Clayton				10/9/1998 (Fort Worth, TX)	Texas Tech University (TX) St. John's (NY)	CBB 66 (2020, LAD)	Draft Draft	LAD
Belge, Jeff Beltran, Hugo				12/4/1997 (Syracuse, NY) 6/13/2000 (Barranquilla, CO)	N/A	18 (2019, LAD) 7/4/2017 (LAD)	Int'IFA	LAD
Berman, Steve	C			11/28/1994 (Mountain View, CA)	Santa Clara (CA)	31 (2016, LAD)	Draft	LAD
Bernardo, Smeily				10/22/2001 (Sabana Grande de Palenque, DR)	N/A	1/30/2020 (LAD)	Int'IFA	LAD
Berroa, Israiky				11/17/2000 (Sabana Grande de Palenque, DR)	N/A	11/1/2017 (LAD)	Int'l FA	LAD
Betancourt, Kenneth	SS			2/5/2000 (San Carlos, VZ)	N/A	7/2/2016 (LAD)	Int'IFA	LAD
Boyer, Logan				1/24/1998 (Mesa, AZ)	San Diego State	11 (2019, LAD)	Draft	LAD
Boyle, Michael				4/12/1994 (Richmond, VA)	Radford (VA)	13 (2015, LAD)	Draft	LAD
Briones, Hendrick				11/1/2001 (Durango, MX)	N/A	3/29/2019 (LAD)	Int'l FA	LAD
Bruihl, Justin	LHP	6-2/215	L-L	6/26/1997 (Petaluma, CA)	Cal Poly San Luis Obispo (CA)	7/19/2017 (LAD)	NDFA	LAD
Bucan, Jesus	LHP	5-11/160	L-L	2/3/2001 (Cantaura, VA)	N/A	7/3/2019 (LAD)	Int'l FA	LAD
Budier, Andrew	LHP	6-0/165			N/A	7/3/2017 (LAD)	Int'l FA	LAD
Busch, Michael	2B			11/9/1997 (Maplewood, MN)	North Carolina	1 (2019, LAD)	Draft	LAD
Cabrera, Felix		6-3/170			N/A	11/27/2019 (LAD)	Int'I FA	LAD
Cabrera, Jeisson				9-5-1998 (La Vega, DR)	N/A	11/7/2017 (LAD)	Int'l FA	LAD
Cairo, Marlon	OF			1/29/1996 (Havana, Cuba)	N/A	9/6/2018 (LAD)	Int'IFA	LAD
Calzado, Dave				8/31/2000 (San Pedro De Macoris, DR)	N/A	7/22/2019 (LAD)	Int'IFA	LAD
Cantleberry, Jacob		6-1/180		8/8/1997 (Greenwood, IN)	Missouri	13 (2019, LAD)	Draft	LAD
Capriata, Franniel	OF			8/30/2002 (Tucupita, VZ)	N/A	7/3/2019 (LAD)	Int'l FA	LAD LAD
Caraballo, Roger Carrion, Julio	3B			8/14/2001 (Cartagena, Colombia) 12/29/1998 (Bayamon, Puerto Rico)	N/A Chipola JC (FL)	7/2/2019 (LAD)	Int'I FA Draft	LAD
Cartaya, Diego	C			9/7/2001 (Maracay, VZ)	N/A	33 (2019, LAD) 7/2/2018 (LAD)	Int'IFA	LAD
Casey, Donovan	OF			2/23/1996 (Stratford, NJ)	Boston College (MA)	20 (2017, LAD)	Draft	LAD
Castillo, Yamil				8/18/1999 (Minatitlan, MX)	N/A	4/11/2017 (LAD)	Int'IFA	LAD
Castillo, Yhonkervix		6-1/158		9/28/2002 (San Cristobal, VZ)	N/A	11/6/2019 (LAD)	Int'I FA	LAD
Castro, Fran				7/9/2000 (Sabana, DR)	N/A	7/17/2019 (LAD)	Int'l FA	LAD
Chacin, Jose				3/25/1997 (Bolivar, VZ)	N/A	9/16/2015 (LAD)	Int'I FA	LAD
Chacon, Raidel	RHP	6-3/195	R-R	9/20/1994 (Havana, Cuba)	N/A	7/5/2018 (LAD)	Int'I FA	LAD
Chalo, Wladimir	C	5-8/170	R-R	4/21/2000 (Maracay, VZ)	N/A	7/2/2016 (LAD)	Int'l FA	LAD
Cheng, Hao-Chun				9/17/1997 (Taitung, Taiwan)	N/A	6/13/2019 (LAD)	Int'l FA	LAD
Ching, Zac	SS			5/29/1997 (Austin, TX)	Virginia Commonwealth	10 (2019, LAD)	Draft	LAD
Chirinos, Yhostin	SS			9/29/2000 (Carabobo, VZ)	N/A	7/4/2017 (LAD)	Int'IFA	LAD
Chiu, Marcus	2B			1/13/1997 (Novato, CA) 5/27/2000 (Seoul, South Korea)	Marin CC (CA) N/A	15 (2017, LAD)	Draft Int'I FA	LAD LAD
Choi, Hyunil Contreras, Nelfri				12/25/1998 (Loma De Cabrera, DR)	N/A	8/24/2018 (LAD) 1/20/2017 (LAD)	Int'IFA	LAD
Cooper, Morgan				9/12/1994 (Jarrell, TX)	Texas	2 (2017, LAD)	Draft	LAD
Cruz, Daniel				10/5/1997 (Cambita Garabito, DR)	N/A	7/2/2017 (LAD)	Int'IFA	LAD
Cuadrado, Romer	OF			9/12/1997 (Maturin, VZ)	N/A	7/2/2014 (LAD)	Int'IFA	LAD
Cuello, Edward				10/20/1998 (San Jose de Ocoa, DR)	N/A	7/2/2016 (LAD)	Int'IFA	LAD
Curry, Parker				11/21/1993 (Birmingham, AL)	Samford (AL)	7/13/2016 (LAD)	FA	LAD
Daniel, Clayton	2B			5/10/1995 (Birminghan, AL)	Jacksonville State (AL)	31 (2018, CHI)	Trade (2020, C	
De Jesus, Alex	IF	6-2/170	R-R	3/22/2002 (Santo Domingo, DR)	N/A	7/3/18 (LAD)	Int'l FA	LAD
De Jesus, Antonio	RHP			2/25/2003 (Bastos, Brazil)	N/A	7/2/2019 (LAD)	Int'I FA	LAD
De Jongh, Aldrich	OF	5-9/160	L-R	9/1/1998 (Willemstad, Curacao)	Hillsborough CC (FL)	17 (2018, LAD)	Draft	LAD
De La Cruz, Juan				8/14/2000 (Fantino, DR)	N/A	7/3/2018 (LAD)	Int'I FA	LAD
De La Paz, Franklin		6-2/190			N/A	3/2/2017 (LAD)	Int'l FA	LAD
De La Rosa, Bladimir	SS			10/15/2001 (San Pedro De Macoris, DR)	N/A	2/1/2019 (LAD)	Int'I FA	LAD
De Leon, Michael	OF			11/30/2000 (San Pedro De Macoris, DR)	N/A	9/25/2019 (LAD)	Int'I FA	LAD
				11/18/2000 (San Juan De La Maguana, DR)	N/A	7/3/2017 (LAD)	Int'l FA	LAD
De Los Santos, Carlos		5-11/177	R-R	10/20/1998 (Santo Domingo, DR)	N/A	5/29/2017 (LAD)	Int'i FA	LAD
De Paula, Reinaldo			0 -	7/10/1000 (Th 10 1 01)			Dona Ch	
De Paula, Reinaldo DeLuca, Jonny	OF	6-0/185		7/10/1998 (Thousand Oaks, CA)	Oregon	25 (2019, LAD)	Draft	LAD
De Paula, Reinaldo DeLuca, Jonny Diaz, Juan	OF OF	6-0/185 6-2/190	S-R	2/20/2002 (Santiago, DR)	N/A	7/23/2018 (LAD)	Int'I FA	LAD
De Paula, Reinaldo DeLuca, Jonny	OF	6-0/185 6-2/190 6-1/155	S-R R-R					

				Organizationa	l Players			
Last, First	Pos.	Ht/Wt	в/т	Born	School	Draft/1st Signing	Acquired 202	0 Org.
Dotel, Rafael	OF	6-1/165			N/A	7/2/2019 (LAD)	Int'I FA	LAD
Droz, Miguel	SS			10/2/2001 (Piritu, VZ)	N/A	6/12/2019 (LAD)	Int'I FA	LAD
Drury, Austin		5-11/180		8/13/1997 (Land O'Lakes, FL)	North Florida	34 (2018, LAD)	Draft	LAD
Duran, Carlos	RHP	6-7/230	R-R	7/30/2001 (Nagua, DR)	N/A	3/8/2018 (LAD)	Int'I FA	LAD
Enrique, Julio	OF	6-1/184	R-R	2/21/2000 (Ciego de Avila, Cuba)	N/A	7/3/2017 (LAD)	Int'I FA	LAD
Espinosa, Andy	<b>3</b> B	5-11/195	R-R	1/25/2003 (Santa Domingo, DR)	N/A	7/16/2020 (LAD)	Int'l FA	LAD
Estevez, Omar	INF	5-10/185	R-R	2/25/1998 (Matanzas, Cuba)	N/A	11/21/2015 (LAD)	Int'I FA	LAD
Feduccia, Hunter	C	6-2/185	L-R	6/5/1997 (Lake Charles, LA)	Louisiana State	12 (2018, LAD)	Draft	LAD
Feliz Salvador, Frankelyn	RHP	6-1/170	R-R	12/24/2001 (Azua, DR)	N/A	4/17/2019 (LAD)	Int'I FA	LAD
Feliz, Francisco	INF	6-2/180	L-R	10/5/2000 (Santo Domingo, DR)	N/A	7/2/2018 (LAD)	Int'l FA	LAD
Fernandez, Yeiner	C	5-9/155	R-R	9/19/2002 (Barquisimeto, VZ)	N/A	7/3/2019 (LAD)	Int'I FA	LAD
Fink, Braidyn	LHP	6-0/215	L-L	3/7/1998 (Moore, OK)	Oklahoma	7/12/2019 (LAD)	Draft	LAD
Finley, Drew	RHP	6-3/200	R-R	7/10/1996 (San Diego, CA)	Rancho Bernardo HS (CA)	3 (2015, NYY)	Trade (NYY)	LAD
Fisher, Braydon				7/26/2000 (League City, TX)	Clear Falls HS (TX)	4 (2018, LAD)	Draft	LAD
Galindo, Harold				1/22/2001 (Miranda, VA)	N/A	7/4/2017 (LAD)	Int'I FA	LAD
Gamboa, Alec				1/17/1997 (Madera, CA)	Fresno CC (CA)	9 (2019, LAD)	Draft	LAD
Gamboa, Max				11/22/1995 (Greenbrae, CA)	Pepperdine (CA)	18 (2017, LAD)	Draft	LAD
Garcia, Darol	SS			9/12/2002 (Santo Domingo, DR)	N/A	7/2/2019 (LAD)	Int'I FA	LAD
Garcia, Jose	С			10/4/2001 (Caracas, VZ)	N/A	2/3/2019 (LAD)	Int'I FA	LAD
Garcia, Yunior	OF	6-0/198			N/A	7/29/2017 (LAD)	Int'I FA	LAD
Gibbens, Cameron				7/4/1995 (Melbourne, Victoria, Australia)		1/13/2020 (LAD)	Int'l FA	LAD
Gilbert, Tyler		6-3/190		12/22/1993 (Santa Cruz, CA)	Southern California (CA)	6 (2015, PHI)	Trade (2020, PH	
Gilliland, Jacob				1/16/2000 (Ocean Springs, MS)	Next Level Academy (AL)	32 (2018, LAD)	Draft	LAD
Gomez, Duany				9/30/2000 (Santo Domingo, DR)	N/A	2/9/2018 (LAD)	Int'I FA	LAD
Gonzalez, Jorge				8/30/2002 (Sosua, DR)	N/A	3/20/2019 (LAD)	Int'I FA	LAD
Grateron, Jose				5/21/2002 (Barquisimeto, VZ)	N/A	7/3/2019 (LAD)	Int'I FA	LAD
Gray, Josiah				12/21/1997 (New Rochelle, NY)	Le Moyne (NY)	6/12/2018 (CIN)	Trade (CIN)	LAD
Grove, Michael				12/18/1996 (Wheeling, WV)	West Virginia	2 (2018, LAD)	Draft	LAD
Gutierrez, Osvanni				5/24/2001 (Mella, Cuba)	N/A	10/6/2018 (LAD)	Int'l FA	LAD
Gutierrez, Roque				9/7/2002 (Guasave, Sinaloa, MX)	N/A	9/9/2020 (LAD)	Int'l FA	LAD
Hagenman, Justin				10/7/1996 (Voorhees, NJ)	Penn State	23 (2018, LAD)	Draft	LAD
Henriquez, Edgardo				6/24/2002 (Cumana, VZ)	N/A	9/25/2018 (LAD)	Int'l FA	LAD
Hernandez, Jose D.	SS			4/30/2003 (Barquisimeto, VZ)	N/A	7/3/2019 (LAD)	Int'l FA	LAD
Hernandez, Jose E.		6-3/170			N/A	5/12/2016 (LAD)	Int'l FA	LAD
Hernandez, Marco	C			6/22/1998 (Maracay, VZ)	N/A	12/11/2015 (LAD)	Int'l FA	LAD
Herrera, Jean	3B			11/14/2000 (Cartagena, Colombia) 9/26/1996 (Lithia, FL)	N/A Kontuelar	7/2/2019 (LAD)	Int'l FA Draft	LAD LAD
Heyer, Luke Hidalgo, Cristian	OF			9/18/2001 (Santo Domingo, DR)	Kentucky N/A	8 (2018, LAD) 7/2/2018 (LAD)	Int'I FA	LAD
Hoese, Kody	3B			7/13/1997 (Merrillville, IN)	Tulane (LA)	6/11/2019(LAD)	Draft	LAD
Ibarra, Joel	SS			7/10/2002 (Hermosillo, MX)	N/A	12/21/2018 (LAD)	Int'I FA	LAD
Idrogo, Juan				9/5/2002 (Maturin, VZ)	N/A	7/2/2019 (LAD)	Int'l FA	LAD
Inoa, Joel				2/21/1996 (Yamasa, DR)	N/A	6/9/2016 (LAD)	Int'I FA	LAD
Izturis, Luis	SS			7/13/2001 (Barquisimeto, VZ)	N/A	7/2/2018 (LAD)	Int'I FA	LAD
Jackson, Drew	SS			7/28/1993 (Berkeley, CA)	Stanford (CA)	5 (2015, SEA)	Trade (SEA)	LAD
Jardines, Jenderson	C			7/23/1999 (Santiago de los Caballeros, DR)	N/A	7/4/2017 (LAD)	Int'I FA	LAD
Jarrett, Miguel	RHP			12/13/2000 (Margarita, Panama)	N/A	2/19/2019 (LAD)	Int'I FA	LAD
Jimenez, Melvin	RHP	6-0/170	S-R	7/23/1999 (Santiago de los Caballeros, DR)	N/A	12/23/2015 (LAD)	Int'l FA	LAD
Joe, Connor	OF	5-11/212	R-R	8/16/1992 (San Diego, CA)	U. of San Diego (CA)	CBA (2014, PIT)	Trade (ATL)	LAD
Jones, Breyln	RHP	6-2/180	R-R	10/15/2000 (Teaneck, NJ)	Rutherford HS (NJ)	29 (2019, LAD)	Draft	LAD
Joseph, Luis	RHP	6-4/176	R/R	4/22/2003 (Yaguate, DR)	N/A	7/17/2020 (LAD)	Int'l FA	LAD
Kasowski, Marshall	RHP	6-3/215			West Texas A&M	13 (2017, LAD)	Draft	LAD
Kendall, Jeren	OF	5-10/180			Vanderbilt (TN)	1 (2017, LAD)	Draft	LAD
Kitagata, Yujo				1/25/1994 (Karatsu, Japan)	N/A	5/8/2019 (LAD)	Int'I FA	LAD
Knack, Landon	RHP	6-2/220	L-R	7/15/1997 (Johnson City, TN)	East Tennessee State (TN)	2 (2020, LAD)	Draft	LAD
Kolek, Stephen		6-3/220		4/18/1997 (Houston, TX)	Texas A&M	11 (2018, LAD)	Draft	LAD
Lao, Sauryn	SS			8/14/1999 (Barahona, DR)	N/A	10/2/2015 (LAD)	Int'I FA	LAD
Leonard, Eddys	SS			11/10/2000 (Santo Domingo, DR)	N/A	7/3/2017 (LAD)	Int'I FA	LAD
Lewis, Brandon	3B			10/23/1998 (Granada Hills, CA)	UC Irvine (CA)	4 (2019, LAD)	Draft	LAD
Lewis, Jimmy				11/2/2000 (Jacksonville, FL)	Lake Travis HS (TX)	2 (2019, LAD)	Draft	LAD
Lin, Huei-Sheng				10/9/1998 (Chiayi, Taiwan)	N/A	1/17/2019 (LAD)	Int'I FA	LAD
Liput, Deacon	2B			6/27/1996 (Oralndo, FL)	Florida	10 (2018, LAD)	Draft	LAD
Little, Jack				1/10/1998 (Louisille, KY)	Stanford (CA)	5 (2019, LAD)	Draft	LAD
Lopez, Erick	SS			12/2/2002 (Pantoja, DR)	N/A	8/6/2019 (LAD)	Int'l FA	LAD
Lopez, Goalber	C			10/20/2002 (Barquisimeto, VZ)	N/A	7/30/2019 (LAD)	Int'l FA	LAD
Lucumi, Francisco				6/14/2002 (Cali, Colombia)	N/A	7/30/2018 (SD)	Int'l FA	LAD
Luna, Jesus				11/6/2000 (Torreon, MX)	N/A	4/16/2018 (LAD)	Int'l FA	LAD
Luna, Justin				12/6/2002 (Santo Domingo Centro, DR)	N/A	12/13/2019 (LAD)	Int'l FA	LAD
Malisheski, Kevin				9/7/1997 (Barrington, IL)	Wauconda HS (IL)	38 (2016) LAD	Draft	LAD
Mann, Devin	SS			2/11/1997 (Columbus, IN)	Louisville (KY)	5 (2018, LAD)	Draft	LAD
Marcano, Enmanuel Martines, Deneverick				12/4/1998 (Puerto La Cruz, VZ) 5/31/2001 (Willemstad, Curação)	N/A	12/14/2015 (LAD)	Int'IFA	LAD
Martines, Deneverick Martinez, Francisco		6-0/1/0			N/A  Duarte Dice Recebell Academy	9/5/2018 (LAD)	Int'l FA	LAD LAD
Martinez, Francisco	SS			5/4/2001 (Gurabo, Puerto Rico) 8/22/2000 (Cartagena, Columbia)	Puerto Rico Baseball Academy N/A	34 (2019, LAD) 9/16/2016 (LAD)	Int'l FA Int'l FA	LAD
Martinez, nector				4/23/1999 (Caracas, VZ)	N/A	7/2/2016 (LAD)	Int'IFA	LAD
Martinez, Michael				7/11/1999 (Rio Piedras, PR)	N/A	11/18/2017 (LAD)	Int'IFA	LAD
Martinson, Jordan				3/7/1997 (Bedford, TX)	Dallas Baptist U. (TX)	7/15/2019 (LAD)	NDFA	LAD
		2, 2.0		., ., .50. (202.0.2) .//		.,,, [272]		

				Organization	al Players			
Last, First	Pos.	Ht/Wt	B/T		School	Draft/1st Signing	Acquired	2020 Org.
Mateo, Edwin	OF	5-9/160	L-L	11/18/1998 (Santo Domingo, DR)	N/A	7/2/2016 (LAD)	Int'l FA	LAD
Matos, Alberluis		6-0/175		9/30/2001 (Santiago de los Caballeros, DR)	N/A	7/2/2019 (LAD)	Int'l FA	LAD
McAllister, Zach				12/8/1987 (Peoria, IL)	Illinois Valley Central (IL)	3 (2006, NYY)	MILBFA	LAD
McKenzie, Luke McWilliams, William Samuel	CF OF	6-2/210		7/16/1998 (Sandy Hook, MS) 5/26/1998 (Mendenhall, MS)	Jones County JC (MS) Meridian CC (MS)	8/7/2019 (LAD) 19 (2018, LAD)	NDFA Draft	LAD LAD
Medrano, Lesther				3/5/2003 (Managua, NI)	N/A	9/4/2019 (LAD)	Int'IFA	LAD
Mellen, Sean		6-5/215		2/20/1998 (Boston, MA)	Northeastern (MA)	14 (2019, LAD)	Draft	LAD
Mendez, Jose		6-4/180		4/4/2001 (Bani, DR)	N/A	11/28/2018 (LAD)	Int'I FA	LAD
Merrill, Corey	RHP	6-4/240	R-R	10/11/1994 (Lutcher, LA)	Tulane (LA)	37 (2017, LAD)	Draft	LAD
Meza, Jose	OF			4/22/2003 (Barquisimeto, VZ)	N/A	7/3/2019 (LAD)	Int'l FA	LAD
		6-5/220		4/5/1999 (Elk Grove Village, IL)	N/A	6/19/2020 (LAD)	Draft	LAD
Mitchell, Connor		6-4/180		9/11/1995 (Plainfield, IN)	Butler (IN)	27 (2018, LAD)	Draft	LAD
Mixon, Mark Mokma, Mike		6-2/185		5/22/1997 (Jacksonville, FL) 5/6/1998 (Zeeland, MI)	Miami Michigan State	26 (2019, LAD) 7/15/2019 (LAD)	Draft NDFA	LAD LAD
Montgomerie, Wills				6/2/1995 (Lakeville, CT)	Connecticut	6 (2017, LAD)	Draft	LAD
Montilla, Carlos				7/24/1999 (Ocumare del Tuy, VZ)	N/A	4/10/2017 (LAD)	Int'IFA	LAD
Morales, Brayan	CF	6-1/170			Hillsborough CC (FL)	15 (2016, LAD)	Draft	LAD
Morales, Luis	OF	5-9/162	R-R	12/6/2000 (Sabana Grande de Palenque, DR)	N/A	7/3/2018 (LAD)	Int'l FA	LAD
Morillo, Juan		6-1/150			N/A	9/13/2015 (LAD)	Int'l FA	LAD
Moron, Eli				10/7/2001 (Cartagena, Colombia)	N/A	7/2/2018 (LAD)	Int'l FA	LAD
Morrow, Brandon				7/26/1984 (Santa Rosa, CA)	University of Cal., Berkeley (CA)	1(2006, SEA)	Draft	CHI
Moseley, Ryan		6-2/205		10/6/1994 (Lubbock, TX) 6/6/2001 (La Vega, DR)	Texas Tech N/A	8 (2016, BAL)	Trade (BAL) Int'l FA	LAD LAD
Moya, Abel Nahr, Cliyano	OF			11/7/2001 (Willemstad, Curacao)	N/A N/A	2/9/2018 (LAD) 8/28/2019 (LAD)	Int'IFA	LAD
Navarro, Orlandy				6/3/1999 (Maracaibo, VZ)	N/A	7/16/2015 (LAD)	Int'IFA	LAD
Nelson, Jimmy				6/5/1989 (Klamath Falls, OR)	University of Alabama (AL)	2 (2010, MIL)	Draft	LAD
Noriega, Andres	C			1/3/2001 (Barranquilla, Colombia)	N/A	7/4/2017 (LAD)	Int'I FA	LAD
Novato, Antonio	RHP			2/25/2003 (Bastos, Brazil)	N/A	7/2/2019 (LAD)	Int'l FA	LAD
Nunez, Darien		6-2/205		3/19/1993 (Las Tunas, Cuba)	N/A	4/16/2018 (LAD)	Int'I FA	LAD
Ochsenbein, Aaron				2/29/1996 (Lexington, KY)	Eastern Kentucky	6 (2019, LAD)	Draft	LAD
Ortiz, Robinson		6-0/180		1/4/2000 (Peravia, DR)	N/A	2/2/2017 (LAD)	Int'IFA	LAD
Outman, James Paez, Isaul	CF	6-2/195		5/14/1997 (Redwood City, CA) 8/15/1999 (Villa Altagracia, DR)	Sacramento State (CA) N/A	7 (2018, LAD) 8/13/2019 (LAD)	Draft Int'l FA	LAD LAD
Pages, Andy	OF			12/8/2000 (Havana, Cuba)	N/A N/A	10/18/2017 (LAD)	Int'IFA	LAD
Paulson, Dillon	1B	6-3/200			Southern California	13 (2018, LAD)	Draft	LAD
Pazos, James		6-2/252		5/5/1991 (Gilbert, AZ)	University of San Diego (CA)	13 (2021, NYY)	Draft	COL
Pepiot, Ryan	RHP	6-3/215	R-R	8/21/1997 (Indianapolis, IN)	Butler (IN)	3 (2019, LAD)	Draft	LAD
Percival, Cole				2/26/1999 (Riveside, CA)	UC Riverside (CA)	9/28/2020 (LAD)	Draft	LAD
Perez, Luisenyer		5-11/180			N/A	7/4/2017 (LAD)	Int'l FA	LAD
Petronia, Rolando	SS			6/3/2003 (Oranjestad, Aruba)	N/A	7/2/2019 (LAD)	Int'I FA	LAD
Pinales, Darlin Pitre, Gersel	C			8/28/2002 (Santo Domingo, DR 7/23/1996 (Cata La Mar, VZ)	N/A N/A	8/6/2019 (LAD) 12/12/2013 (LAD)	Int'l FA Int'l FA	LAD LAD
Plunkett, Zack				2/16/1996 (Hurst, TX)	Arkansas	20 (2019, LAD)	Draft	LAD
Portes, Denis				3/19/2002 (San Pedro De Macoris, DR)	N/A	6/14/2019 (LAD)	Int'IFA	LAD
Puerta, Jorge	C			12/5/2001 (Rolu, Colombia)	N/A	7/18/2019 (LAD)	Int'l FA	LAD
Quiroz, Nelson	C	5-8/194	S-R	11/5/2001 (Navojoa, MX)	N/A	4/1/2019 (LAD)	Int'l FA	LAD
Ramirez, Adolfo				6/1/1999 (Heroica Mulege, MX)	N/A	7/2/2016 (LAD)	Int'l FA	LAD
Ramos, Jose	CF			1/1/2001 (Chepo, Panama)	N/A	7/3/2018 (LAD)	Int'l FA	LAD
Restituyo, Harold	RF			1/28/1997 (Santo Domingo, DR)	N/A	6/14/2018 (LAD)	Int'I FA	LAD
Rincon, Carlos Robertson, Nick	RF			10/14/1997 (Santo Domingo, DR)	N/A	7/2/2015 (LAD)	Int'l FA Draft	LAD LAD
Robinson, Daniel	RF	6-2/215		7/16/1998 (Roanoke, VA) 10/30/1996 (Detroid, MI)	James Madison (VA) Central Michigan	7 (2019, LAD) 29 (2018, LAD)	Draft	LAD
Robles, Benony		6-4/185		10/1/2000 (San Pedro De Macoris, DR)	N/A	7/3/2017 (LAD)	Int'IFA	LAD
Rodriguez, Frank	C			9/28/2001 (Santiago de los Caballeros, DR)	N/A	1/28/2019 (LAD)	Int'I FA	LAD
Rodriguez, Jeremi	RHP			8/5/2001 (Barquisimeto, VZ)	N/A	7/2/2018 (LAD)	Int'l FA	LAD
Rodriguez, Jose	RHP	6-6/200	S-R	7/18/2001 (Oxaca de Juarez, MX)	N/A	6/13/2019 (LAD)	Int'I FA	LAD
3	OF			9/16/2002 (Quirbor, VZ)	N/A	7/2/2019 (LAD)	Int'l FA	LAD
Rodulfo, Jose	_			8/20/2000 (Anaco, VZ)	N/A	8/20/2016 (LAD)	Int'l FA	LAD
Rojas, Carlos	C			7/25/2002 (Barquisimeto, VZ)	N/A	8/1/2019 (LAD)	Int'IFA	LAD
Roller, Chris	CF			10/8/1996 (Austin, TX) 1/28/1997 (Melrose, NY)	McLennan JC (TX)	30 (2017, LAD)	Draft	LAD
Rooney, John Rosario, Jerming				5/8/2002 (Peravia, DR)	Hofstra (NY) N/A	3 (2018, LAD) 7/3/2018 (LAD)	Draft Int'l FA	LAD LAD
Ruben, Samuel				8/2/2000 (Santo Domingo, DR)	N/A	7/3/2018 (LAD)	Int'IFA	LAD
rtubori, ourridor		6-0/185			Kentucky	6 (2017, OAK)	Trade (OAK)	
Salow, Logan	LHP	0-0/100						LAD
Salow, Logan Santana, Cristian	LHP IF			2/24/1997 (San Cristobal, DR)	N/A	4/21/2014 (LAD)	Int'l FA	
	IF	6-2/175	R-R	2/24/1997 (San Cristobal, DR) 11//4/1999 (San Cristoal, DR)	N/A N/A	8/6/2019 (LAD)	Int'IFA	LAD
Santana, Cristian Santana, Dalvinson Santana, Martin	if LHP RHP	6-2/175   6-0/193   6-4/165	R-R L-L R-R	11//4/1999 (San Cristoal, DR) 1/30/2001 (La Altagracia, DR)	N/A N/A	8/6/2019 (LAD) 10/30/2017 (LAD)	Int'l FA Int'l FA	LAD
Santana, Cristian Santana, Dalvinson Santana, Martin Santana, Waylin	if LHP RHP RHP	6-2/175   6-0/193   6-4/165   6-1/155	R-R L-L R-R R-R	11//4/1999 (San Cristoal, DR) 1/30/2001 (La Altagracia, DR) 3/13/2003 (El Seibo, DR)	N/A N/A N/A	8/6/2019 (LAD) 10/30/2017 (LAD) 7/2/2019 (LAD)	Int'IFA Int'IFA Int'IFA	LAD LAD
Santana, Cristian Santana, Dalvinson Santana, Martin Santana, Waylin Santiago, Carlos	IF LHP RHP RHP SS	6-2/175   6-0/193   6-4/165   6-1/155   5-11/145	R-R L-L R-R R-R S-R	11//4/1999 (San Cristoal, DR) 1/30/2001 (La Altagracia, DR) 3/13/2003 (El Seibo, DR) 7/24/2001 (Barinas, VZ)	N/A N/A N/A N/A	8/6/2019 (LAD) 10/30/2017 (LAD) 7/2/2019 (LAD) 7/24/2017 (LAD)	Int'IFA Int'IFA Int'IFA Int'IFA	LAD LAD LAD
Santana, Cristian Santana, Dalvinson Santana, Martin Santana, Waylin Santiago, Carlos Segura, Yohensy	IF LHP RHP RHP SS OF	6-2/175   6-0/193   6-4/165   6-1/155   5-11/145   6-0/170	R-R L-L R-R R-R S-R R-R	11//4/1999 (San Cristoal, DR) 1/30/2001 (La Altagracia, DR) 3/13/2003 (El Seibo, DR) 7/24/2001 (Barinas, VZ) 4/2/2003 (Santo Domingo Este, DR)	N/A N/A N/A N/A N/A	8/6/2019 (LAD) 10/30/2017 (LAD) 7/2/2019 (LAD) 7/24/2017 (LAD) 7/2/2019 (LAD)	Int'IFA Int'IFA Int'IFA Int'IFA	LAD LAD LAD LAD
Santana, Cristian Santana, Dalvinson Santana, Martin Santana, Waylin Santiago, Carlos Segura, Yohensy Serrano, Elio	IF LHP RHP RHP SS OF RHP	6-2/175   6-0/193   6-4/165   6-1/155   5-11/145   6-0/170   5-11/160	R-R L-L R-R R-R S-R R-R	11//4/1999 (San Cristoal, DR) 1/30/2001 (La Altagracia, DR) 3/13/2003 (El Seito, DR) 7/24/2001 (Barinas, VZ) 4/2/2003 (Santo Domingo Este, DR) 8/2/1998 (Los Guayos, VZ)	N/A N/A N/A N/A N/A N/A	8/6/2019 (LAD) 10/30/2017 (LAD) 7/2/2019 (LAD) 7/24/2017 (LAD) 7/2/2019 (LAD) 7/21/2015 (LAD)	Int'IFA Int'IFA Int'IFA Int'IFA Int'IFA	LAD LAD LAD LAD LAD
Santana, Cristian Santana, Dalvinson Santana, Martin Santana, Waylin Santiago, Carlos Segura, Yohensy Serrano, Elio Shaps, Andrew	IF LHP RHP RHP SS OF RHP LHP	6-2/175   6-0/193   6-4/165   6-1/155   5-11/145   6-0/170   5-11/160   6-1/185	R-R L-L R-R S-R S-R R-R R-R	11//4/1999 (San Cristoal, DR) 1/30/2001 (La Altagracia, DR) 3/13/2003 (Eseibo, DR) 7/24/2001 (Barinas, VZ) 4/2/2003 (Santo Domingo Este, DR) 8/2/1998 (Los Guayos, VZ) 12/5/1995 (Paradise Valley, AZ)	N/A N/A N/A N/A N/A N/A William Jessup (CA)	8/6/2019 (LAD) 10/30/2017 (LAD) 7/2/2019 (LAD) 7/24/2017 (LAD) 7/2/2019 (LAD) 7/21/2015 (LAD) 31 (2018) LAD	Int'IFA Int'IFA Int'IFA Int'IFA Int'IFA Draft	LAD LAD LAD LAD LAD LAD LAD
Santana, Cristian Santana, Dalvinson Santana, Martin Santana, Waylin Santiago, Carlos Segura, Yohensy Serrano, Elio	IF LHP RHP RHP SS OF RHP LHP RHP	6-2/175   6-0/193   6-4/165   6-1/155   5-11/145   5-11/160   6-1/185   5-11/185	R-R L-L R-R R-R S-R R-R R-R L-L	11//4/1999 (San Cristoal, DR) 1/30/2001 (La Altagracia, DR) 3/13/2003 (El Seito, DR) 7/24/2001 (Barinas, VZ) 4/2/2003 (Santo Domingo Este, DR) 8/2/1998 (Los Guayos, VZ)	N/A N/A N/A N/A N/A N/A	8/6/2019 (LAD) 10/30/2017 (LAD) 7/2/2019 (LAD) 7/24/2017 (LAD) 7/2/2019 (LAD) 7/21/2015 (LAD)	Int'IFA Int'IFA Int'IFA Int'IFA Int'IFA	LAD LAD LAD LAD LAD
Santana, Cristian Santana, Dalvinson Santana, Martin Santana, Waylin Santiago, Carlos Segura, Yohensy Serrano, Elio Shaps, Andrew Sheffield, Jordan	IF LHP RHP RHP SS OF RHP LHP RHP	6-2/175   6-0/193   6-4/165   6-1/155   5-11/145   5-11/160   6-1/185   5-11/185	R-R L-L R-R S-R R-R R-R L-L R-R	11//4/1999 [San Cristoal, DR] 1/30/2001 [La Altagracia, DR] 3/13/2003 [El Seibo, DR] 7/24/2001 [Barinas, VZ] 4/2/2003 (Santo Domingo Este, DR) 8/2/1998 [Los Guayos, VZ] 2/5/1995 [Paradise Valley, AZ) 6/1/1995 [Tullahoma, TN] 6/6/1991 [Mayari, Cuba]	N/A N/A N/A N/A N/A N/A N/A William Jessup (CA) Vanderbilt (U. (TN)	8/6/2019 (LAD) 10/30/2017 (LAD) 7/2/2019 (LAD) 7/2/2019 (LAD) 7/2/2019 (LAD) 7/21/2015 (LAD) 31 (2018) LAD CBA/36 (2016, LAD)	Int'IFA Int'IFA Int'IFA Int'IFA Int'IFA Draft Draft	LAD LAD LAD LAD LAD LAD

.ast, First	Pos.	Ht/Wt B/T	Born	School	Draft/1st Signing	Acquired	20200
Solbach, Markus	RHP	6-5/205 R-R	8/26/1991 (Dormagen, Germany)	N/A	2/19/2011 (MIN)	MilBFA	L/
osa, Victor	OF	6-1/165 L-L	1/7/2003 (Valencia, VZ)	N/A	7/3/2019 (LAD)	Int'l FA	L/
peer, Hunter	RHP	6-0/180 R-R	5/18/1995 (New Orleans, LA)	William Carey (MS)	25 (2018, LAD)	Draft	L/
tewart, Brock	RHP	6-3/220 L-R	10/3/1991 (Normal, IL)	Illinois State University (IL)	16 (2014, LAD)	Draft	C
tone, Gavin	RHP	6-1/175 R-R	10/15/1998 (Lake City, AR)	Central Arkansas (AR)	5 (2020, LAD)	Draft	L
uarez, Albert	SS	5-11/150 L-R	11/30/1999 (San Pedro De Macoris, DR)	N/A	7/2/2016 (LAD)	Int'l FA	L
uarez, Christian	LHP		11/25/2000 (Maracay, VZ)	N/A	7/2/2018 (LAD)	Int'l FA	L
aylor, Carson	C	6-2/205 S-R	6/2/1999 (Atlanta, GA)	Virginia Tech (VA)	4 (2020, LAD)	Draft	L
homas, Cody	RF	6-5/215 L-R	10/8/1994 (Bedford, TX)	Oklahoma	13 (2016, LAD)	Draft	L
iburcio, David	RHP	6-2/195 R-R	12/29/2001 (New York, NY)	N/A	9/28/2020 (LAD)	Int'l FA	L
itus. Jimmv	IF		1/25/1998 (Stafford, CT)	Bryant (RI)	22 (2019, LAD)	Draft	L
odd, Donald "Tre"	С	6-0/200 L-R	9/29/1996 (Deptford, NJ)	Liberty (VA)	21 (2018, LAD)	Draft	L
omsiansen. Rushenten	OF		5/14/2001 (Zuid-Holland, NL)	N/A	7/2/2017 (LAD)	Int'l FA	L
ua. Rafael	RHP		10/26/201 (Barquisimeto, VZ)	N/A	7/2/2018 (LAD)	Int'l FA	L
vranski, Mitchell		6-3/220 L-L	9/2/1997 (Birmingham, MI)	Michigan State	12 (2019, LAD)	Draft	L
Illoa, Angel		6-4/200 L-L	10/1/2002 (Mao. DR)	N/A	1/30/2020 (LAD)	Int'l FA	L
/aldez, Joan	RHP	6-4/175 R-R	3/10/1999 (San Pedro De Macoris, DR)	N/A	7/2/2016 (LAD)	Int'l FA	L
alencia. Geremias	OF		10/5/2001 (Panama, Panama)	N/A	7/2/2019 (LAD)	Int'l FA	į.
alera, Leonel	SS		7/9/1999 (Barinas, VZ)	N/A	7/22/2015 (LAD)	Int'l FA	Ī.
/alladares. Jefferson	C		5/30/2002 (Barquisimeto, VZ)	N/A	4/17/2019 (LAD)	Int'l FA	Ī.
/argas. Imanol	OF		6/29/1998 (Bonao, DR)	N/A	7/2/2017 (LAD)	Int'l FA	ī
/argas, Jesus	RHP		8/18/1998 (Macuto, VZ)	N/A	12/2/2014 (LAD)	Int'l FA	L
/argas, Miguel	3B		11/17/1999 (La Habana, Cuba)	N/A	9/7/2017 (LAD)	Int'l FA	L
asquez, Lioner	RHP		3/7/2001 (La Romana, DR)	N/A	7/2/2019 (LAD)	Int'l FA	į.
/asquez, Luis			4/3/1986 (San Pedro de Macoris, DR)	N/A	10/20/2003 (LAD)	MilbfA	L
/illicana, Fernando		5-11/170 L-L		N/A	11/11/2017 (LAD)	Int'IFA	ī
/ivas. Jorbit	2B		3/9/2001 (Puerto Cabello, VZ)	N/A	7/4/2017 (LAD)	Int'l FA	ī
/ogel, Jacob	CF		10/12/2001 (Newport Beach, CA)	Huntington Beach HS (CA)	3 (2020, LAD)	Draft	ī
ranesh. Joe	OF.		1/23/1998 (Redwood City, CA)	St. Mary's (CA)	15 (2019, LAD)	Draft	ī
Valker, Jared	3B		2/4/1996 (Marietta, GA)	McEachern HS (GA)	5 (2014, LAD)	Draft	- L
Vard, Ryan	LF		2/23/1998 (Worcester, MA)	Bryant (RI)	8 (2019, LAD)	Draft	ī
Varzek, Bryan		6-0/205 L-L		New Orleans (LA)	6 (2018, LAD)	Draft	ī
Vashington, Justin	CF		6/19/1997 (Decatur, GA)	Savannah State (GA)	35 (2019, LAD)	Draft	ī
Vashington, Mark			3/22/1996 (Glen Mills, PA)	Lehigh (PA)	25 (2017, LAD)	Draft	ī
Vatson, Cyrillo			8/10/1997 (Cudahy, WI)	Illinois	23 (2019, LAD)	Draft	ī
Villeman, Zach			3/27/1996 (Napoleon, OH)	Kent State (OH)	19 (2017, LAD)	Draft	ī
Vulff. Brandon	OF		12/19/1996 (Overland Park, KS)	Stanford (CA)	17 (2019, LAD)	Draft	ī
an. Luis Pablo	OF		1/1/1999 (Higuey, DR)	N/A	5/10/2017 (LAD)	Int'l FA	ī
/urchack, Justin	3B		9/17/1996 (Clifton Park, NY)	SUNY Binghamton (NY)	12 (2017, CWS)	Trade (CWS	_
abala. Juan	C		7/3/1999 (Sincelejo, Colombia)	N/A	12/20/2015 (LAD)	Int'l FA	o) L L
uniga, Guillermo			10/10/1998 (Cartagena, Colombia)	N/A N/A	7/2/2016 (ATL)	Int'IFA	i

#### Scouting Departmen

#### Amateur Scouting:

**Gasparino, Billy: Vice President** Adkins, Jon: Regional Cross-Checker

Ball, Garrett: Area Scout Bowers, Clint: Area Scout

Cogan, Paul: Special Assistant and Regional Cross-Checker

Colon, Kelvin: Area Scout Compton, Brian: Area Scout

Cressend, Jack: National Pitching Cross-Checker

Crook, Logan: Video Assistant

Faccio, Luis: Scout

Fitzpatrick, Zach: Assistant Director Green, John: Global Cross-Checker Head, Stephen: Regional Cross-Checker Holliday, Heath: Area Scout

Kraft, Brian: Regional Cross-Checker Kunis, Tom: Area Scout Lamb, Martin: Area Scout Latino, Benny: Area Scout

Matthews, Alan: Regional Cross-Checker

Mayne, Brent: Area Scout Moeller, Dennis: Area Scout Murphy, Paul: Area Scout Nickels, Gary: Advisor

Pyle, John: Area Scout & Junior College Cross-Checker

Rosenthal, Jonah: Area Scout Sargent, Wesley: Area Scout Schulewitz, Mitchell: Area Scout St. Julien, Rob: National Cross-Checker Stephenson, Brian: National Cross-Checker

Stevens, Jeff: Area Scout

#### Professional Scouting: Carr, Galen: Vice President

Bergeron, Peter: Professional Scout Deeble, Jon: Director, Pacific Rim Frias, Franco: Professional Scout Geoghegan, Luke: Manager Golson, Greg: Professional Scout Groot, Scott: Professional Scout

Lovelace, Vance: Special Assignment Scout

Lynn, Jason: Professional Scout

McAvoy, Jeff: Special Assistant to Professional Scouting

Meadows, Tydus: Professional Scout Murphy, Jack: Professional Scout Pratt, John: Professional Scout

Smith, Matthew: Special Assignment Scout

Stringer, Philip: Professional Scout Suzuki, Yogo: Advisor, Japan Tackett, Lee: Professional Scout

#### International Scouting:

Cruz, Ismael: Vice President, International Scouting

Alou, Moises: Scout, Dominican Republic Arcila, Rafael: Video Scout, Venezuela

Barinas, Roman: Latin American Scouting Supervisor

Bautista, Alejandro: Coach Brazon, Paul: Scout, Venezuela

Briceno, Jose: Cross-Checker, Venezuela

Brito, Mike: Supervisor, Mexico

Camps, Javier: Manager, International Scouting

Canelon, Leon: Coordinator, Venezuela Castro, Jean: Scout, Venezuela

Chirino, Rolando: Scout, Curacao & Aruba Doppelt, Matthew: Coordinator, Analytics Gonzalez, Carlos: Scout, Central America Guzman, Cristian: Scout, Venezuela Kang, James: International Cross-Checker

Kim, Simon: Scout, South Korea

Lantiqua, Dawlyn: Scout, Dominican Republic

Lin, Allen: Pacific Rim Coordinator

Moncion, Alant: Associate, Video/Analytics Orozco, Miguel: Scout, Colombia

Parker, Brian: International Cross-Checker Pereira, Wilmer: Video Scout, Venezuela

Perez, Nestor: Scout, Europe

Pimentel, Manelik: Cross-Checker, Dominican Republic

Simanças, Andres: Scout, Venezuela

Soto, Juvenal: Scout, Mexico

Toribio, Domingo: Scout, Dominican Republic Uribe, Laiky: Supervisor, Dominican Republic

# THE LEGENDARY VOICES OF THE L.A. DODGERS



JAIME JARRÍN



FERNANDO VALENZUELA



PEPE YÑIGUEZ





# HISTORY & RECORDS



Dustin May at 22 years, 321 days became the youngest Dodger pitcher to make an Opening Day start since Fernando Valenzuela in 1983. He joined Valenzuela, Hal Gregg and Henry Schmidt as the only Dodger rookies to make an Opening Day start and first since Valenzuela in 1981.

			I	Brooklyn/Los /	Angeles Dod	gers	NL R	ecor	d (18	390-2020)	
Year	Pos.	W-L	Gb	Manager	Pennant Winner	Year	Pos.	W-L	Gb	Manager	Pennant Winner
1890	1st	86-43	+6.5	William Mcgunnigle	Brooklyn	1960	4th	82-72	13	Walter Alston	Pittsburgh (WC)
1891	6th	61-76	25.5	John Montgomery Ward	Boston	1961	2nd	89-65	4	Walter Alston	Cincinnati
1892	3rd	95-59	8	John Montgomery Ward	Boston	1962	2nd+	102-63	1	Walter Alston	San Francisco
1893	6th**	65-63	20.5	Dave Foutz	Boston	1963	1st	99-63	+6	Walter Alston	Los Angeles (WC)
1894	5th	70-61	17.5	Dave Foutz	Baltimore	1964	6th**	80-82	13	Walter Alston Walter Alston	St. Louis (WC)
1895	5th** 9th**	71-60	16.5	Dave Foutz	Baltimore	1965	1st	97-65	+2		Los Angeles (WC)
1896 1897	9th 6th**	58-73 61-71	33 32	Dave Foutz William Barnie	Baltimore Boston	1966 1967	1st 8th	95-67 73-89	+1.5 28.5	Walter Alston Walter Alston	Los Angeles
1898	10th	54-91	32 46	Barnie/Mike Griffin/C.h. E		1968	7th**	76-86	20.5	Walter Alston	St. Louis (WC) St. Louis
1899	1st	101-47	+8	Ned Hanlon	Brooklyn	1969	4th	85-77	8	Walter Alston	New York (WC)
1900	1st	82-54	+4.5	Ned Hanlon	Brooklyn	1970	2nd	87-74	14.5	Walter Alston	Cincinnati
1901	3rd	79-57	9.5	Ned Hanlon	Pittsburgh	1971	2nd	89-73	1	Walter Alston	Pittsburgh (WC)
1902	2nd	75-63	27.5	Ned Hanlon	Pittsburgh	1972	3rd**	85-70	10.5	Walter Alston	Cincinnati
1903	5th	70-66	19	Ned Hanlon	Pittsburgh	1973	2nd	95-66	3.5	Walter Alston	New York
1904	6th	56-97	50	Ned Hanlon	New York	1974	1st	102-60	+4	Walter Alston	Los Angeles
1905	8th	48-104	56.5	Ned Hanlon	New York (WC)	1975	2nd	88-74	20	Walter Alston	Cincinnati (WC)
1906	5th	66-86	50	Patsy Donovan	Chicago	1976	2nd	92-70	10	Walter Alston	Cincinnati (WC)
1907	5th	65-83	40	Patsy Donovan	Chicago (WC)	1977	1st	98-64	+10	Tommy Lasorda	Los Angeles
1908	7th	53-101	46	Patsy Donovan	Chicago (WC)	1978	1st	95-67	+2.5	Tommy Lasorda	Los Angeles
1909	6th	55-98	55.5	Harry Lumley	Pittsburgh (WC)	1979	3rd	79-83	11.5	Tommy Lasorda	Pittsburgh (WC)
1910	6th	64-90	40	Bill Dahlen	Chicago	1980	2nd+	92-71	1	Tommy Lasorda	Philadelphia (WC)
1911	7th	64-86	33.5	Bill Dahlen	New York	1981	1st X	36-21	+0.5	Tommy Lasorda	Los Angeles (WC)
1912	7th	58-95	46	Bill Dahlen	New York			( 27-26	6		
1913	6th	65-84	34.5	Bill Dahlen	New York	1982	2nd	88-74	1	Tommy Lasorda	St. Louis (WC)
1914	5th	75-79	19.5	Wilbert Robinson	Boston (WC)	1983	1st	91-71	+3	Tommy Lasorda	Philadelphia
1915	3rd	80-72	10	Wilbert Robinson	Philadelphia	1984	4th	79-83	13	Tommy Lasorda	San Diego
1916	1st	94-60	+2.5	Wilbert Robinson	Brooklyn	1985	1st	95-67	+5.5	Tommy Lasorda	St. Louis
1917	7th	70-81	26.5	Wilbert Robinson	New York	1986	5th	73-89	23	Tommy Lasorda	New York (WC)
1918	5th	57-69	25.5	Wilbert Robinson	Chicago	1987	4th	73-89	17	Tommy Lasorda	St. Louis
1919	5th	69-71	27	Wilbert Robinson	Cincinnati (WC)	1988	1st	94-67	+7	Tommy Lasorda	Los Angeles (WC)
1920	1st	93-61	+7	Wilbert Robinson	Brooklyn	1989	4th	77-83	14	Tommy Lasorda	San Francisco
1921	5th	77-75	16.5	Wilbert Robinson	New York (WC)	1990	2nd	86-76	5	Tommy Lasorda	Cincinnati (WC)
1922	6th	76-78	17	Wilbert Robinson	New York (WC)	1991	2nd	93-69	1	Tommy Lasorda	Atlanta
1923	6th	76-78	19.5	Wilbert Robinson	New York	1992	6th	63-99	35	Tommy Lasorda	Atlanta
1924	2nd	92-62	1.5	Wilbert Robinson	New York	1993	4th	81-81	23	Tommy Lasorda	Philadelphia
1925	6th**	68-85	27	Wilbert Robinson	Pittsburgh (WC)	1994	1st	58-56	+3.5	Tommy Lasorda	N/A
1926	6th	71-82	17.5	Wilbert Robinson	St. Louis (WC)	1995	1st	78-66	+1	Tommy Lasorda	Atlanta (WC)
1927	6th	65-88	28.5	Wilbert Robinson	Pittsburgh	1996	2nd#	90-72	1	Lasorda/Russell	Atlanta
1928	6th	77-76	17.5	Wilbert Robinson	St. Louis	1997	2nd	88-74	2	Bill Russell	Florida (WC)
1929	6th	70-83	28.5	Wilbert Robinson	Chicago	1998	3rd	83-79	15	Russell/Glenn Hoffma	
1930	4th	86-68	6	Wilbert Robinson	St. Louis	1999	3rd	77-85	23	Davey Johnson	Atlanta
1931	4th	79-73	21	Wilbert Robinson	St. Louis (WC)	2000	2nd	86-76	11	Davey Johnson	New York
1932	3rd	81-73	9	Max Carey	Chicago	2001	3rd	86-76	6	Jim Tracy	Arizona (WC)
1933	6th	65-88	26.5	Max Carey	New York (WC)	2002	3rd	92-70	6	Jim Tracy	San Francisco
1934	6th	71-81	23.5	Casey Stengel	St. Louis (WC)	2003	2nd	85-77	15.5	Jim Tracy	Florida (WC)
1935	5th	70-83	29.5	Casey Stengel	Chicago	2004	1st	93-69	+2	Jim Tracy	St. Louis
1936	7th	67-87	25	Casey Stengel	New York	2005	4th	71-91	11	Jim Tracy	Houston
1937	6th 7th	62-91 69-80	33.5 18.5	Burleigh Grimes	New York	2006	1st**# 4th	88-74 82-80	+11.5	Grady Little	St. Louis (WC)
1938 1939	3rd	84-69	12.5	Burleigh Grimes Leo Durocher	Chicago Cincinnati	2007 2008	1st	84-78	+2	Grady Little Joe Torre	Colorado Philadelphia (WC)
1940	2nd	88-65	12.5	Leo Durocher	Cincinnati (WC)	2009	1st	95-67	+3	Joe Torre	Philadelphia
1940	1st	100-54	+2.5	Leo Durocher	Brooklyn	2010	4th	80-82	12	Joe Torre	San Francisco (WC)
1942	2nd	104-50	2	Leo Durocher	St. Louis (WC)	2010	3rd	82-79	11.5	Don Mattingly	St. Louis (WC)
1943	3rd	81-72	23.5	Leo Durocher	St. Louis (WC)	2012	2nd	86-76	8.0	Don Mattingly	San Francisco (WC)
1944	7th	63-91	42	Leo Durocher	St. Louis (WC)	2012	1st	92-70	+11.0	Don Mattingly	St. Louis
1945	3rd	87-67	11	Leo Durocher	Chicago	2014	1st	94-68	+6.0	Don Mattingly	San Francisco (WC)
1946	2nd+	96-60	2	Leo Durocher	St. Louis (WC)	2015	1st	92-70	+8.0	Don Mattingly	New York
1947	1st	94-60	+5	Clyde Sukeforth/Burt Sho		2016	1st	91-71	+4.0	Dave Roberts	Chicago (WC)
1948	3rd	84-70	7.5	Durocher/Shotton	Boston	2017	1st	104-58	+11.0	Dave Roberts	Los Angeles
1949	1st	97-57	+1	Burt Shotton	Brooklyn	2018	1st*	92-71	+1.0	Dave Roberts	Los Angeles
1950	2nd	89-65	2	Burt Shotton	Philadelphia	2019	1st	106-56	+21.0	Dave Roberts	Washington (WC)
1951	2nd+	97-60	1	Charlie Dressen	New York	2020	1st	43-17	+6.0	Dave Roberts	Los Angeles (WC)
1952	1st	96-57	+4.5	Charlie Dressen	Brooklyn		1890-			7-9,481	.528
1953	1st	105-49	+13	Charlie Dressen	Brooklyn		1900-			5-8,837	.528
1954	2nd	92-62	5	Walter Alston	New York (WC)		1958-			3-4,555	.542
1955	1st	98-55	+13.5	Walter Alston	Brooklyn (WC)	Since				), 3rd (15), 4th (11), 5th	
1956	1st	93-61	+1	Walter Alston	Brooklyn		6	6th (16), 7			
1957	3rd	84-70	11	Walter Alston	Milwaukee (WC)	** Tied					
1958	7th	71-83	21	Walter Alston	Milwaukee	†Tied F	or First	At End Of I	regular Regular	Season And Won Playoff Season But Lost Playoffs	3.
1959	1st++	88-68	+2	Walter Alston	Los Angeles (WC)	‡‡Wor	n Playoff orld Cha	And Worl	d Cham	Season But Lost Playoffs pionship	
					. ,	#-Wild	Card Be	erth .			
						X-First	Half XX	-Second I	talt		

# Brooklyn/Los Angeles Dodgers Individual Single-Season Records

<b>Batting Records:</b>
<b>Highest Batting Average</b>
Highest Slugging Percentage678
Babe Herman (1930)
Highest On-Base Percentage
Most Games**165
Maury Wills (1962)
Most Games (Brooklyn)
Carl Furillo, Gil Hodges (1951)  Most At-Bats
Maury Wills (1962)
Most At-Bats (Brooklyn)
Carl Furillo (1951)
Most Runs
Hub Collins (1890) Since 1900
Babe Herman (1930)
Most Hits24
Babe Herman (1930)
Most Singles
Wee Willie Keeler (1899) Since 1900179
Wee Willie Keeler (1900)
Maury Wills (1962)
Most Doubles
John Frederick (1929)
Most Triples
Since 1900
George Treadway (1894) Since 1900
Most Home Runs
(Left-Handed Batter) 49
Shawn Green (2001)
Most Home Runs (Right-Handed Batter)48
Adrian Beltre (2004)
Most Home Runs At Home
Cody Bellinger (2019)
Most Home Runs On The Road
Most Home Runs In One Month
Duke Snider (August, 1953)
Pedro Guerrero (June, 1985)
Most Home Runs, Rookie Season39
Cody Bellinger (2017) Most Grand Slams
Kal Daniels (1990)
Mike Piazza (1998)
Adrian Beltre (2004)
Matt Kemp (2009)
Chris Taylor (2017) Most Extra-Base Hits
Babe Herman (1930)
Most Total Bases
Babe Herman (1930)
Most Runs Batted In
Tommy Davis (1962)
Most Runs Batted In (Brooklyn)142 Roy Campanella (1953)
Most Walks
Eddie Stanky (1945)
Most Strikeouts178
Chris Taylor (2018)

•
Most Strikeouts (Brooklyn)115
Dolph Camilli (1941)
Fewest Strikeouts (150 Games)
Most Hit By Pitch
Hughie Jennings (1900)
Most Sacrifices
(including sacrifice flies)39
Jake Daubert (1915)
Most Sacrifice Hits32
Jim Casey (1907)
Most Sacrifice Flies **19
Gil Hodges (1954)
Most Stolen Bases 104
Maury Wills (1962)
Most Stolen Bases (Brooklyn)
Monte Ward (1892) Since 1900
Jimmy Sheckard (1903)
Most Stolen Bases of Home
D   D   (10.17)
Most Pinch-Hits
Dave Hansen (1993)
Most Pinch-Hits (Brooklyn)16
Sid Gautreaux (1936)
Most Pinch-Homers*7
Dave Hansen (2000)
Most Grounded Into Double Plays 27
Carl Furillo (1956) and Eric Karros (1996)  Fewest Grounded Into Double Plays 0
Chase Utley (2016 - 512 at-bats)
Pitching Records:
Most Victories - (Right-Hander)30
Tom Lovett (1890)
Since 190029
Joe McGinnity (1900)
Most Victories – (Left-Hander) 27
Sandy Koufax (1966)  Most Victories - (Left-Hander-Brooklyn)
Nap Rucker (1911)
Highest Winning Percentage
(Los Angeles)
Phil Regan (1966)
Highest Winning Percentage
(Brooklyn)
Fred Fitzsimmons (1940)
Highest Winning Percentage
(20-Game Winner)
Lowest Earned Run Average
Rube Marquard (1916)
Most Games Lost
George Bell (1910)
Most Games**106
Mike Marshall (1974)
Most Games (Brooklyn) 62
Clem Labine (1956)
Most Games Started
Bill Terry (1890) George Haddock (1892)
Brickyard Kennedy (1893)
Since 1900
Don Drysdale (1963 and 1965)
Most Complete Games
Brickyard Kennedy (1893)
Since 190038
Oscar Jones (1904)

Mike Marshall (1974)
Most Games Finished (Brooklyn) 47 Clem Labine (1956)
Most Innings Pitched382.2
Brickyard Kennedy (1893)
Since 1900
Oscar Jones (1904)
Most Innings Pitched, Reliever **208.0
Mike Marshall (1974)
Most Saves
Eric Gagné (2003)
Most Saves (Brooklyn) 24
Jim Hughes (1954)
Most Strikeouts 382
Sandy Koufax (1965)
Most Strikeouts (Brooklyn) 262
Dazzy Vance (1924)
Most Base on Balls15
Bill Donovan (1901)
Most Hit Batsmen
Joe McGinnity (1900)
Most Wild Pitches
Sandy Koufax (1958)
Darren Dreifort (2000)
Most Wild Pitches (Brooklyn)15
Larry Cheney (1916)  Most Runs Allowed
Harry McIntyre (1905)
Most Earned Runs Allowed
Burleigh Grimes (1925)
Most Hits Allowed
Joe McGinnity (1900)
Most Home Runs Allowed
Don Sutton (1970)
Most Home Runs (Brooklyn)35
Don Newcombe (1955)
Most Shutouts (Left-Hander) 1
Sandy Koufax (1963)
Most Shutouts (Right-Hander)
Most Shutouts (Right-Hander)  Don Sutton (1972)  Most Shutouts (Brooklyn)  Burleigh Grimes (1918)  Whit Wyatt (1941)  Fielding Records:  Most Putouts  1,606
Most Shutouts (Right-Hander)
Most Shutouts (Right-Hander)  Don Sutton (1972)  Most Shutouts (Brooklyn)  Burleigh Grimes (1918)  Whit Wyatt (1941)  Fielding Records:  Most Putouts  1,606
Most Shutouts (Right-Hander)   State
Most Shutouts (Right-Hander)         9           Don Sutton (1972)         9           Most Shutouts (Brooklyn)         7           Burleigh Grimes (1918)         1           Whit Wyatt (1941)         1           Fielding Records:         1,606           Most Putouts         1,606           Steve Garvey (1977)         1           Most Assists         560           Bill Russell (1973)         560
Most Shutouts (Right-Hander)
Most Shutouts (Right-Hander) Don Sutton (1972) Most Shutouts (Brooklyn) Burleigh Grimes (1918) Whit Wyatt (1941)  Fielding Records: Most Putouts Steve Garvey (1977) Most Assists 560 Bill Russell (1973) Most Total Chances Steve Garvey (1977) Most Duble Plays 17 Gil Hodges (1951) Highest Fielding Average (By an Infielder) (By an Outfielder, min. 300 chances) Brett Butler (1991) 380 chances Brett Butler (1993) 375 chances Fewest Errors (By an Infielder) Adrián González (2016) 1192 chances
Most Shutouts (Right-Hander)
Most Shutouts (Right-Hander)
Most Shutouts (Right-Hander)

#### Los Angeles Individual Single-Season Records (1958-2020)

Batting Records:	Most Strikeouts	Most Strikeouts (RHP)251
Highest Batting Average	Chris Taylor (2018)	Don Drysdale (1963)
(Right-Handed)362	Fewest Strikeouts (150 Games) 28	Most Bases On Balls
Mike Piazza (1997)	Jim Gilliam (1960)	Fernando Valenzuela (1987)
Highest Batting Average	Most Hit By Pitch	Chan Ho Park (2000)
(Left-Handed)	Justin Turner (2017)	Most Hit Batsmen
Wally Moon (1961)	Most Sacrifices (including	Don Drysdale (1961)
Highest Slugging Pct.	sacrifice flies)	Chan Ho Park (2001)
(Left-Handed)615	Jose Offerman (1993)	Most Wild Pitches
Reggie Smith (1977)	Most Sacrifice Hits	Sandy Koufax (1958)
Highest Slugging Pct.	Jose Offerman (1993)	Darren Dreifort (2000)
(Right-Handed)643	Most Sacrifice Flies	Most Runs Allowed127
Gary Sheffield (2000)	Reggie Smith (1978)	Don Sutton (1970)
Highest On-Base Percentage438	Most Stolen Bases	Most Earned Runs Allowed
Wally Moon (1960)	Maury Wills (1962)	Don Sutton (1970)
Gary Sheffield (2000)	Most Caught Stealing31	Most Hits Allowed
Most Games **165	Maury Wills (1965)  Most Pinch-Hits18	Claude Osteen (1967)  Most Home Runs Allowed
Maury Wills (1962)		Don Sutton (1970)
Most At-Bats	Dave Hansen (1993)  Most GIDP	Most Shutouts (Left-Hander)
Maury Wills (1962)	Eric Karros (1996)	
Most Runs130	Fewest GIDP	Sandy Koufax (1963)  Most Shutouts (Right-Hander)
Maury Wills (1962)	Chase Utley (2016- 512 AB)	Don Sutton (1972)
Most Hits	Chase otley (2010* 512 Ab)	Doi1 Suttoi1 (1972)
Tommy Davis (1962)	Pitching Records:	Fielding Records:
Most Singles179	•	
Maury Wills (1962)	Most Wins (Right-Hander)	Most Putouts
Most Doubles49	Don Drysdale (1962)	Steve Garvey (1977)
Shawn Green (2003)  Most Triples	Most Wins (Left-Hander) 27	Most Assists560
	Sandy Koufax (1966)	Bill Russell (1973)
Willie Davis (1970)	Most Wins (Reliever)16	Most Total Chances
Most Home Runs (Right-Handed) 48	Ron Perranoski (1963)	Steve Garvey (1977)
Adrian Beltre (2004)	Highest Winning Percentage	Most Double Plays
Most Home Runs (Left-Handed) 49	.933 (14-1) Phil Regan (1966)	Steve Garvey (1976)
Shawn Green (2001)	Lowest Earned Run Average	Highest Fielding Percentage
Most Home Runs, One Month15	Zack Greinke (2015)	(By an Infielder)
Pedro Guerrero (June, 1985)	Most Losses	Steve Garvey (1976) 1653 chances Highest Fielding Percentage
Most Home Runs At Home27	Don Sutton (1969)	(By an Outfielder, min. 300 chances) *1.000
Cody Bellinger (2019) Most Home Runs On The Road	Most Games**106	Brett Butler (1991) 380 chances
	Mike Marshall (1974)	Brett Butler (1993) 375 chances
Shawn Green (2001)  Most Grand Slams	Most Games Started	Fewest Errors.
Kal Daniels (1990)	Don Drysdale (1963 and 1965)	(By an Infielder)2
Mike Piazza (1998)	Most Complete Games	Adrian Gonzalez (2016) 1192 chances
Adrian Beltre (2004)	Sandy Koufax (1965 and 1966)	(By an Outfielder, min. 300 chances)*0
Matt Kemp (2009)	Most Games Finished (RHP)	Brett Butler (1991) 380 chances
Chris Taylor (2017)	Mike Marshall (1974)	Brett Butler (1993) 375 chances
Most Extra-Base Hits84	Most Games Finished (LHP)	Most Errors
Shawn Green (2001)		
	Ron Perranoski (1964)	Jose Offerman (1992)
Most Total Bases 376	Ron Perranoski (1964)  Most Innings Pitched	Jose Offerman (1992)
Most Total Bases	Ron Perranoski (1964)  Most Innings Pitched	
Adrian Beltre (2004)	Most Innings Pitched335.2	Jose Offerman (1992)  *Co-holds Major League record for an outfielder with 150 or more games
Adrian Beltre (2004)  Most Runs Batted In	Most Innings Pitched	*Co-holds Major League record for an
Adrian Beltre (2004)	Most Innings Pitched	*Co-holds Major League record for an
Adrian Beltre (2004)  Most Runs Batted In	Most Innings Pitched         .335.2           Sandy Koufax (1965)         .**208.0           Most Innings Pitched, Reliever         .**208.0           Mike Marshall (1974)         .**5           Eric Gagné (2003)         .55	*Co-holds Major League record for an
Adrian Beltre (2004)  Most Runs Batted In	Most Innings Pitched         .335.2           Sandy Koufax (1965)         Wost Innings Pitched, Reliever         "208.0           Mike Marshall (1974)         Most Saves         .55	*Co-holds Major League record for an
Adrian Beltre (2004)  Most Runs Batted In	Most Innings Pitched         .335.2           Sandy Koufax (1965)         .**208.0           Most Innings Pitched, Reliever         .**208.0           Mike Marshall (1974)         .**5           Eric Gagné (2003)         .55	*Co-holds Major League record for an

Don Drysdale (1963)
Most Bases On Balls124
Fernando Valenzuela (1987)
Chan Ho Park (2000)
Most Hit Batsmen
Don Drysdale (1961)
Chan Ho Park (2001)
Most Wild Pitches17
Sandy Koufax (1958)
Darren Dreifort (2000)
Most Runs Allowed127
Don Sutton (1970)
Most Earned Runs Allowed
Don Sutton (1970)  Most Hits Allowed
Claude Osteen (1967)  Most Home Runs Allowed
Don Sutton (1970)
Most Shutouts (Left-Hander)
Sandy Koufax (1963)
Most Shutouts (Right-Hander) 9
Don Sutton (1972)
Doi routton (1972)
Fielding Records:
Most Putouts
Steve Garvey (1977)
Steve Garvey (1977)  Most Assists
Steve Garvey (1977) <b>Most Assists</b>
Steve Garvey (1977)  Most Assists
Steve Garvey (1977)   Most Assists   560
Steve Garvey (1977)   Most Assists
Steve Garvey (1977)  Most Assists 560  Bill Russell (1973)  Most Total Chances 1669  Steve Garvey (1977)  Most Double Plays 138  Steve Garvey (1976)
Steve Garvey (1977)
Steve Garvey (1977)  Most Assists 560  Bill Russell (1973)  Most Total Chances 1669  Steve Garvey (1977)  Most Double Plays 138  Steve Garvey (1976)  Highest Fielding Percentage (By an Infielder) 998  Steve Garvey (1976) 1653 chances  Highest Fielding Percentage (By an Outfielder, min. 300 chances) 1000  Brett Butler (1991) 380 chances  Brett Butler (1993) 375 chances
Steve Garvey (1977)  Most Assists 560  Bill Russell (1973)  Most Total Chances 1669  Steve Garvey (1977)  Most Double Plays 138  Steve Garvey (1976)  Highest Fielding Percentage (By an Infielder) 998  Steve Garvey (1976) 1653 chances  Highest Fielding Percentage (By an Outfielder, min. 300 chances) 11.000  Brett Butler (1991) 380 chances  Brett Butler (1993) 375 chances  Fewest Errors (By an Infielder) 2.
Steve Garvey (1977)  Most Assists 560 Bill Russell (1973) Most Total Chances 1669 Steve Garvey (1977) Most Double Plays 138 Steve Garvey (1976) Highest Fielding Percentage (By an Infielder) 998 Steve Garvey (1976) 1653 chances Highest Fielding Percentage (By an Outfielder, min. 300 chances) *1.000 Brett Butler (1991) 380 chances Brett Butler (1993) 375 chances Fewest Errors (By an Infielder) 2016) 1192 chances
Steve Garvey (1977)  Most Assists 560  Bill Russell (1973)  Most Total Chances 1669  Steve Garvey (1977)  Most Double Plays 138  Steve Garvey (1976)  Highest Fielding Percentage (By an Infielder) 998  Steve Garvey (1976) 1653 chances  Highest Fielding Percentage (By an Outfielder, min. 300 chances) 1000  Brett Butler (1991) 380 chances  Brett Butler (1993) 375 chances  Fewest Errors (By an Infielder) 2  Adrian Gonzalez (2016) 1192 chances (By an Outfielder, min. 300 chances) 1000
Steve Garvey (1977)
Steve Garvey (1977)  Most Assists 560 Bill Russell (1973) Most Total Chances 1669 Steve Garvey (1977) Most Double Plays 138 Steve Garvey (1976) Highest Fielding Percentage (By an Infielder) 998 Steve Garvey (1976) 1653 chances Highest Fielding Percentage (By an Outfielder, min. 300 chances) *1.000 Brett Butler (1991) 380 chances Brett Butler (1993) 375 chances Fewest Errors (By an Infielder) 2016) 1192 chances (By an Outfielder, min. 300 chances) *0 Brett Butler (1991) 380 chances Brett Butler (1991) 380 chances Brett Butler (1991) 375 chances
Steve Garvey (1977)
Steve Garvey (1977)  Most Assists 560 Bill Russell (1973) Most Total Chances 1669 Steve Garvey (1977) Most Double Plays 138 Steve Garvey (1976) Highest Fielding Percentage (By an Infielder) 998 Steve Garvey (1976) 1653 chances Highest Fielding Percentage (By an Outfielder, min. 300 chances) *1.000 Brett Butler (1991) 380 chances Brett Butler (1993) 375 chances Fewest Errors (By an Infielder) 2016) 1192 chances (By an Outfielder, min. 300 chances) *0 Brett Butler (1991) 380 chances Brett Butler (1991) 380 chances Brett Butler (1991) 375 chances
Steve Garvey (1977)

## Dodger Rookie Records (1890-2020) **Triples**......18

Batting:
<b>Games Played</b>
Ted Sizemore (1969)
At-Bats638
Steve Sax (1982)
Runs
Johnny Frederick (1929)  Hits
Johnny Frederick (1929)
Batting Average
Fielder Jones (1896)
Slugging Average
Cody Bellinger (2017)
<b>Singles</b>
Steve Sax (1982)
<b>Doubles</b> **52
Johnny Frederick (1929)

Harry Lumley (1904)	
Home Runs	‡39
Cody Bellinger (2017)	
RBI	112
Mike Piazza (1993)	
Extra-Base Hits	82
Johnny Frederick (1929)	
Total Bases	342
Johnny Frederick (1929)	
Walks	100
Jim Gilliam (1953)	
Strikeouts	170
Joc Pederson (2015)	
Fewest Strikeouts	**17
Buddy Hassett (1936)	

Stolen Bases	9
Sacrifice Hits	8
Pitching:	
Games	4
Yhency Brazoban (2005) <b>Games Started</b>	6
Complete Games	2
Wins	3
Losses	5

Legend for Dodger records:

§Co-Holds Modern NL Record

‡NL Record ‡Major League Record for 162-game season

†Co-Holds NL Record §§Modern NL Record Bold Type - Current Dodger

Dodger	Rookie Records (1	890-20) (Co	ntinued)
Highest Winning Percentage789	Most Hits Allowed		Shutouts
(15-4) Joe Black (1952)	Harry McIntyre (1905)		Fernando Valenzuela (1981)
Lowest ERA	Most Walks Allowed	137	Saves 24
Jeff Pfeffer (1914)	Hal Gregg (1944)		Takashi Saito (2006)
Innings	Strikeouts	236	
Oscal Jones (1909)	Tildeo (1995)		
Brooklyn/Los A	Angeles Single-Se	ason Club B	latting Records
Highest Batting Average313 (1894)	Most Triples		Most Stolen Bases
Since 1900304 (1930)	Since 1900		Since 1900
<b>Most Games</b>	Most Home Runs Most Grand Slams		<b>Most Hit by Pitch</b>
Most Runs	Most Pinch-Homers		Most Left On Base
Since 1900955 (1953)	Most RBI		Most Walks
Most Hits	Most Total Bases		Most Intentional BB91 (1956
Most Extra-Base Hits	Highest Slugging Pct		Most Strikeouts
Most Singles	Highest On-Base Pct Since 1900		rewest strikeouts
		. ,	
	es Single-Season		
lighest Batting Average276 (2006)  Nost Games165 (1962)	Most Grand Slams Most Pinch-Hits		Most Hit by Pitch
Most At-Bats	Most Pinch-Hits		Most Strikeouts
Most Runs 886 (2019)	Most RBI		Fewest Strikeouts
Most Hits1552 (2006)	Most Total Bases		Most Sacrifices 164 (196
Most Singles	Most Extra-Base Hits		Most Sacrifice Hits
Most Doubles         312 (2017)           Most Triples         67 (1970)	Highest Slugging Pct Highest On-Base Pct		Most Sacrifice Flies
Most Home Runs279 (2019)	Most Stolen Bases		Most Left on Base
Brookly	n Single-Season C	lub Batting	Records
Highest Batting Average313 (1894)	Most Home Runs		Most Stolen Bases
Most Games	Most Grand Slams		Most Hit by Pitch
Most At-Bats	Most Pinch-Homers		Since 1900:
Most Runs	Most RBI		Most Walks
Most Singles	Most Extra-Base Hits		Most Strikeouts
Most Doubles	Highest Slugging Pct		Fewest Strikeouts
<b>Most Triples</b>	Highest On-Base Pct.		
Brooklyn/Los A	ngeles Single-Sea	ason Club Pi	itching Records
Most Saves	Most Hits Allowed		Lowest ERA
Most Complete Games135 (1904)	Fewest Hits Allowed	1024 (1918)	Most Wild Pitches
Most Innings Pitched 1491 (1973)	Fewest Walks Allowed		Most Homers Allowed192 (1999)
Most Runs Allowed	Most Walks Allowed Most Strikeouts		Fewest Homers Allowed         10 (1902)           Most Hit Batters         75 (2000)
Most Earned Runs Allowed743 (1929)	Fewest Strikeouts		Most Balks
Fewest Earned Runs Allowed336 (1916)	Most Shutouts	24 (1963, 1988)	,
Los Angelo	es Single-Season	Club Pitchir	na Records
Wost Saves	Most Hits Allowed		Most Homers Allowed192 (1999
<b>Most Complete Games</b> 58 (2005)	Fewest Walks Allowed		Fewest Homers Allowed 65 (1968)
Most Innings Pitched 1491 (1973)	Most Walks Allowed	614 (1959)	Most Hit Batters
Most Runs Allowed787 (1999)	Most Strikeouts		Most Balks
Fewest Runs Allowed490 (1966) Most Earned Runs Allowed718 (1999)	Fewest Strikeouts Most Shutouts		Most Intentional Walks
Fewest Earned Runs Allowed425 (1966)	Lowest ERA		rewest intentional walks9 (1974
Fewest Hits Allowed	Most Wild Pitches		
Brooklyr	Single-Season C	lub Pitching	Records
Most Saves	Most Hits Allowed		Most Homers Allowed171 (1956
Most Complete Games	Fewest Walks Allowed		Fewest Homers Allowed
Most Innings Pitched1433 (1940)	Most Walks Allowed	671 (1946)	Most Hit Batters 68 (1903
Most Runs Allowed	Most Strikeouts		<b>Most Balks</b> 12 (1950
Fewest Runs Allowed	Fewest Strikeouts Most Shutouts		
Fewest Earned Runs Allowed336 (1916)	Lowest ERA	2.12 (1916)	
Fewest Hits Allowed1024 (1918)	Most Wild Pitches	70 (1894)	

## Brooklyn/Los Angeles Single-Season Club Fielding Record

Highest Fielding Pct	Fewest Assists	Most Double Plays 198 (1958)
Lowest Fielding Pct924 (1891)	Most Total Chances 6550 (1982)	Fewest Double Plays
Since 1900	Fewest Total Chances5845 (1938)	Fewest Passed Balls 4 ('33, '51, '53-54)
Most Putouts4480 (2005)	Most Errors	Most Passed Balls71 (1892)
Fewest Putouts	Since 1900	Most Consecutive Errorless Games
<b>Most Assists</b>	Fewest Errors	13 (June 14-26, 2015)

## Los Angeles Single-Season Club Fielding Records

#### Brooklyn/Los Angeles Club General Records

Most Games Played	165 (1962)
Most Games Won:	
Brooklyn	
Los Angeles	106 (2019)
Most Games Lost:	105 (1005)
Brooklyn	
Los Angeles	99 (1992)
Best Winning Percentage:	(105 40 1057)
Brooklyn	
Los Angeles654	(100-56, 2019)
Worst Winning Percentage: Brooklyn316	(49-104 1005)
Los Angeles389	163-00 1003
Most Games Won in a Month:	(00-99, 1992)
Brooklyn25 (July 19	247 Διια 1953)
Los Angeles	
Most Games Lost in a Month:	20 (rtag. 2010)
Brooklyn2	7 (Sept. 1908)
Los Angeles	
June 79,	
Most Games Won at Home:	,
Brooklyn	60 (1953)
Los Angeles	
Fewest Games Won at Home:	
Brooklyn	
Los Angeles	. 37 (1992, 99)

165 (1962)	Fewest Games Lost at Home:	
105 (1953)	Brooklyn	
106 (1000)	Most Games Lost at Home:	
, ,	Brooklyn50 (1908)	
05 (1905)	Los Angeles44 (1992, 99)	
99 (1992)	Best Winning Percentage at Home:	
	Brooklyn	
-49, 1953)	Los Angeles	
-56, 2019)	Worst Winning Percentage at Home:	
	Brooklyn351 (27-50, 1908)	
104, 1905)	Los Angeles457 ( 37- 44, 1992, 99)	
-99, 1992)	Most Games Won on the Road:	
	Brooklyn51 (1952)	
Aug. 1953)	Los Angeles50 (1974)	
Aug. 2013)	Fewest Games Won on the Road:	
,	Brooklyn19 (1905)	
ept. 1908)	Los Angeles	
July 1968,	Most Games Lost on the Road:	
Oct. 92)	Brooklyn	
,	Los Angeles	
60 (1953)	Fewest Games Lost on the Road:	
59 (2019)	Brooklyn24 (1952)	
	Los Angeles	
.27 (1908)	Best Winning Percentage on the Road:	
1992, 99)	Brooklyn	
ĺ	Los Angeles617 (50-31, 1974)	

rai	Records
953) 019)	<b>Worst Road Winning Percentage:</b> Brooklyn
(80	Most Night Games Won:75 (2019) Most Extra-Inning Games:
99)	Brooklyn
953) 019)	LA
08)	Most Extra-Inning Games Won:
99)	Most Extra-Inning Games Lost:
952) 974)	Most Wins from a Club at Home:
(05) (92)	Most Years Played:
05)	Zack Wheat (1909-1926) and Bill Russell (1969-1986)
92)	Most Postponed Games: Brooklyn
952) 88)	Los Angeles
952) 974)	Los Angeles
	Brooklyn

# 

Individual Pitching:	
Shutout Innings:**59	
Orel Hershiser (Aug. 30-Sept. 28, '88)	
Shutouts:**6	
Don Drysdale (May 14-June 4, 1968)	
Games Pitched, Reliever:*13	
Mike Marshall (June 18-July 3, 1974)  Games Won in a Season:	
Los Angeles:	
Phil Regan (May 17-Sept. 23, 1966)	
Brooklyn:	
Dazzy Vance (July 11-Sept. 18, 1924)	
Wins in a Season (Starting Pitcher):	
Los Angeles:	
Clayton Kershaw (May 6-Sept. 1, 2017)	
Losses in a Season:	
Los Angeles:	
Rick Honeycutt (May 18-Aug. 22, 1987)	
Brooklyn:14	
James Pastorius (1908)	
Strikeouts in a Game:	
Strikeouts in a Game:	
Strikeouts in a Game:	
Strikeouts in a Game: 9 Aaron Harang (April 13, 2012 vs. San Diego) Strikeouts in a Game by a Reliever: 6 Pete Richert	
Strikeouts in a Game: 9 Aaron Harang (April 13, 2012 vs. San Diego) Strikeouts in a Game by a Reliever: 6 Pete Richert (April 12, 1962 vs. Cincinnati)	
Strikeouts in a Game: 9 Aaron Harang (April 13, 2012 vs. San Diego) Strikeouts in a Game by a Reliever: 6 Pete Richert	

Kari Spooner	
(Sept. 22, 1954 vs. New York Giants)	
Pete Richert	
(April 12, 1962 vs. Cincinnati)	
Strikeouts at the Start of a Game:	C
Aaron Harang	
(April 13, 2012 vs. San Diego)	_
Most Strikeouts, 2 Consec. Games:	5
Sandy Koufax (Aug. 24 and 31, 1959)	
Most Strikeouts, 3 Consec. Games:	4
Sandy Koufax	
(Aug. 24, 31 and Sept. 6, 1959)	
Most Strikeouts, 4 Consec. Games:	50
Hideo Nomo	
(June 14, 19, 24 and 29, 1995)	
Most Walks, Inning	6
Brickyard Kennedy	
(Aug. 31, 1900 - 2nd inning)	
Most Strikeouts, 1st 2 Innings	1
Darren Dreifort	
(May 22, 2003 vs. Colorado)	
Most Saves, Consecutive Games	6
Eric Gagné (May 16-22, 2003)	
Most Saves, One Season	55‡
Eric Gagné (2003)	
Games Pitched, No Homers	104
Joe Beimel (2008)	

Most Saves Converted**84
Eric Gagné (Aug. 28, 2002 - July 3, 2004)
( lag. 25, 2552 saly 5, 255 l)
Individual Batting:
Hitting Streak
Brooklyn:
Zack Wheat (Aug. 20-Sept. 16, 1916)
Los Angeles:31 Willie Davis (Aug. 1-Sept. 3, 1969)
Reached Base Safely in a Game:7
Cookie Lavagetto
(Sept. 23, 1939 at Philadelphia)
Reached Base Safely:14
Pedro Guerrero (July 23-26, 1985)
Hits
Brooklyn:
(June 28, 29 and July 1, 1919)
Los Angeles:
Andre Ethier (Aug. 22-25, 2012)
Hits, 3 Games:12
Wee Willie Keeler (June 19-21, 1901)
Milton Stock (June 30 – July 2, 1925)
Rafael Furcal (May13-15, 2007) <b>Hits, 4 Games:</b>
Milton Stock
(June 30, July 1, 2 and 3, 1925)

#### Brooklyn/Los Angeles Consecutive Records (Continued)

Extra-Base Hits:	Games with a Homer: 24 (June 18-July 10, 1953) Batters Reached Safely in an Inning: **19 (May 21, 1952 vs. Cincinnati) Hits, Game: 12 (June 23, 1930 vs. Pittsburgh 6th and 7th innings) Hits in an Inning: 10 (June 23, 1930 vs. Pittsburgh, 6th inn.) Home Runs in an Inning: 4 (Sept. 18, 2006 vs. San Diego, 9th inn.)  Club General: Games Won:	Los Angeles: (May 21-June 1, Sept. 16-30, 196 Games Lost: Brosklyn: Los Angeles: . (Sept. 2-11, 2017 Games Won Froi vs. Pittsburgh ( Doubleheaders (Sept. 1-4, 1924) Games with at L (Aug. 7-27, 1952
Outrioo With Hull Good Gui	Brooklyn:15	

(Aug. 29-Sept. 6, 1924)

Los Angeles:
Games Lost:
Brooklyn:
Los Angeles:11
(Sept. 2-11, 2017)
Games Won From a Club on the Road:*18
vs. Pittsburgh (1945-1946)
Doubleheaders Won in a Season: *4
(Sept. 1-4, 1924)
Games with at Least One Double Play:
(Aug. 7-27, 1952)

Brooki	Y
Club General:	
Longest Game by Innings:	
(Dodgers and Braves tied 1-1)	
Longest game in Major League History	
Los Angeles:	
June 3, 1989 at Houston	
(Astros won 5-4)	
Aug. 23, 1989 at Montreal	
(Dodgers won 1-0)	
Longest Game by Innings at Home:	
(Mets won 7-3)	
Longest 9-Inn. Home Game, Time: 4:19	
June 25, 2017 vs. Colorado	
Longest 9-Inn. Road Game, Time:**4:27	
Oct. 5, 2001 at San Francisco	
Longest Extra-Inn. Road Game, Time:7:14	
June 3, 1989 at Houston	
Longest night game in N.L. history Longest Extra-Inn. Home Game, Time:6:05	
March 29, 2019 vs. Arizona	
Shortest Road Game, Time: 0:55	
Sept. 21, 1919 at Cincinnati	
Shortest Home Game, Time:1:30	
May 20, 1972 vs. Houston	
Most Players Used:	
Sept. 13, 1982 vs. San Diego 16 innings	
Sept. 15, 2015 vs. Colorado	
16 innings	
(NL record for an extra-inning game)	
9-Inning Game:	
Oct. 6, 1985 vs. Cincinnati	
Club Pitching:	
Most Strikeouts:	
(June 2, 2017 at MIL.) – 12 innings	
9-Inning Game:	
7 times; last time: May 15, 2015 vs. Colorado	
Most Walks Allowed:	
Los Angeles:	
(June 29, 1962 vs. New York)	
Most Runs Allowed:	
(Aug. 25, 1891 vs. Chicago)	
Since 1900:	
(April 30, 1944 vs. New York Giants)	
Los Angeles:	
(May 5, 2001 at Chicago)	
Most Runs Allowed - Inning:	
June 25, 1910 at Boston – 1st Inn.	
Los Angeles:11	
April 23, 1999 vs. St. Louis – 3rd Inn.	
Most Hits Allowed:27	
June 8, 1940 at Cincinnati	
Los Angeles:	

Zack Wheat (Aug. 18-Aug. 28, 1925)

n/Los Angeles Single-Game F
No-Hitters:
Last time: <b>Walker Buehler;</b> Tony Cingrani, Yimi Garcia and Adam Liberatore
(May 4, 2018 at San Diego in Mexico)  Opponent No-Hitters:
Last time – Jake Arrieta
Aug. 30, 2015 vs. Chicago
Most Pitchers Used:
Sept. 15, 2015 vs. Colorado (16 innings) 9-Inning Game:8
Several times, last: Sept. 17, 2019 vs. TB
Most Pitchers Used in an Inning: 5
May 21, 1927 vs. Chicago (9th Inning)
Aug. 26, 1987 vs. N.Y. (8th Inning) Sept. 16, 1991 vs. Cin. (9th Inning)
, , , , , , , , , , , , , , , , , , , ,
Club Batting:
Most At-Bats:
May 1, 1920 at Boston (26 innings) Los Angeles:80
Aug. 23, 1989 at Mtl. (22 innings)
Most Hits:
June 23, 1930 at Pittsburgh and
Aug. 22, 1917 vs. Pit. (22 innings) Los Angeles:
May 19, 2006 vs. Los Angeles (AL)
June 27, 2011 at Minnesota
Most Hits in an Inning:
May 21, 1952 vs. Cincinnati <b>Most Runs:</b>
May 20, 1896 vs. Pittsburgh
Sept. 23, 1901 vs. Cincinnati
Los Angeles:
Most Runs in an Inning:15
May 21, 1952 vs. Cincinnati (1st inn.)
Los Angeles:
July 4, 1971 vs. San Fran. (8th inn.)
Sept. 13, 1977 vs. San Diego (2nd inn.)
May 6, 2005 at Cincinnati (1st inn.)
April 26, 2008 vs. Colorado (1st inn.)  Most Doubles:
July 24, 1894 vs. Boston
June 4, 1939 vs. Philadelphia
Most Triples:
Aug. 23, 1902 vs. Pittsburgh July 7, 1921 vs. New York
July 25, 2014 at San Francisco
Most Bases-Loaded Triples:
Aug. 25, 1917 and May 24, 1953  Most Triples in an Inning:
Aug. 23, 1902 vs. Pit. (3rd Inning)
Most Home Runs:
May 23, 2002 at Milwaukee
March 28, 2019 vs. ARI Brooklyn:
Brooklyn:
Most Home Runs, Inning:4
4 times, last: Sept. 5, 2016 vs. Arizona

Records
Most Grand Slams:
Sept. 23, 1901 at Cincinnati
Aug. 23, 1985 at Montreal
May 21, 2000 at Florida
Most RBI, Inning:
Most Total Bases:
Aug. 20, 1974 vs. Chicago
Brooklyn: 46
Sept. 23, 1939 at Philadelphia
Most Stolen Bases:
Aug. 22, 1948 vs. Boston
Aug. 24, 1974 vs. St. Louis
Most Reaching Base Safely in an Inn.: 19 May 21, 1952 vs. Cincinnati
Most Walks:
Aug. 27, 1903 vs. Philadelphia
Most Hit Batters:
July 17, 1900 vs. New York Giants
April 24, 2005 at Colorado
July 3, 2006 vs. Arizona
Most Pinch-Hits:**6 Sept. 9, 1926 vs. Philadelphia
Most Pinch-Hitters:*9
Sept. 22, 1959 vs. St. Louis
Sept. 1, 1982 vs. St. Louis (13 inn.)
Sept. 8, 1985 vs. New York (14 inn.)
Most Pinch-Hitters in an Inning:
Sept. 24, 2002 vs. Colorado  Most Sacrifice Hits in an Inning:*3
May 23, 1972 vs. San Francisco
Most Runners Left on Base:
July 27, 1990 vs. Atlanta
Brooklyn: 20
Aug. 21, 1954 vs. Milwaukee
9-Inning Game:
April 11, 1977 vs. Atlanta  Most Grounded Into Double Plays:
May 24, 1973 vs. New York
Sept. 24, 2004 at San Francisco
Sept. 8, 2009 at Arizona
Aug. 27, 2015 at CIN
Most Plate App. without a Walk:**8
Aug. 23, 1989 at Montreal  Largest Winning Margin:
May 24, 1892 vs. Washington
(Dodgers won 24-4)
Los Angeles:19
June 28, 1969 vs. San Diego
(Dodgers won 19-0)
Largest Losing Margin:
(Dodgers lost 23-2)
Los Angeles:
May 5, 2001 at Chicago
(Dodgers lost 20-1)
Biggest Shutout Victory: 19-0
(June 28, 1969 at San Diego)
Biggest Shutout Loss:
(Aug. 8, 1965 at Cincinnati)

### Brooklyn/Los Angeles Single-Game Records (Continued


Brooklyn/L	-0:
Club Fielding:	
•	
Most Putouts (Extra Innings):	/8
May 1, 1920 at Boston	
Most Assists (Extra Innings):	5/
Most Double Plays:	6
Aug 5, 1956 vs. St. Louis	U
July 30, 2017 vs. San Francisco	
Most Errors (Los Angeles):	.7
Sept. 4, 1972 vs. Cincinnati	
Sept. 11, 1992 vs. San Francisco	
Sept. 1, 1995 vs. Montreal	
Individual Pitching:	
Most Innings Pitched: *2	26
Leon Cadore (May 1, 1920 at Boston)	
Los Angeles:	13
Don Drysdale (May 22, 1959 vs. S.F.)	
Sandy Koufax (May 28, 1960 at Chi.)	
Most Strikeouts in an Inning:	*4
Pete Richert (April 12, 1962 vs. Cin.)	
Don Drysdale (April 17, 1965 vs. Philadelphia	
Darren Dreifort (May 22, 2003 vs. Colorado)	
Brad Penny (Sept. 23, 2006 vs. Arizona)	
Zack Greinke (July 25, 2014 at S.F.)	
Kenley Jansen (May 15, 2015 vs. COL) Sergio Santos (May 16, 2015 vs. COL)	
Most Strikeouts in a Game	
Los Angeles:	18
Sandy Koufax	
(Aug. 31, 1959 vs. San Francisco and	
April 24, 1962 at Chicago);	
Ramon Martinez (June 4, 1990 vs. Atlant	
Brooklyn:	16
Nap Rucker (1909)	1.
Strikeouts, First Major League Game: *  Karl Spooner(Sept. 22, 1954 vs. NY)	
3 Strikeouts on 9 Pitches - Inning:	ری
D.C. Patty Ragan	
(Oct. 5, 1914 vs. Boston Braves – 8th);	
Dazzy Vance	
(Sept. 14, 1924 vs. Cincinnati – 3rd);	
Sandy Koufax	
(June 30, 1962 vs. New York - 1st;	
April 18, 1964 at Cincinnati – 3rd)	
Todd Worrell	
(Aug. 12, 1995 vs. Pittsburgh – 9th) <b>Kenley Jansen</b>	
(May 18, 2017 vs. Miami - 9th)	
Zac Rosscup	
(Aug. 19, 2018 at Seattle - 9th)	
Most Wild Pitches:	5
Larry Cheney (July 9, 1918 at St. Louis)	
Most Walks Allowed:	
Harry McIntyre(Aug. 9, 1906 vs. Chicag	0)
Sandy Burk (Sept. 23, 1910 vs. St. Loui	is)
Van Lingle Mungo (June 9, 1932 vs. Ph	
Hal Gregg (June 15, 1944 vs. NYG – 15 in	
Most Hits Allowed:	
Most Home Runs Allowed:	
Hollis Thurston(Aug. 13, 1932 at NY	G)
Most Home Runs, Inning:	4
Ben Wade (May 28, 1954 at NYG- 8th in	
Individual Batting:	
•	10
Most At-Bats:	IU
(May 1, 1920 at Boston, 26 innings)	
Jimmy Johnston	
(May 1, 1920 at Boston, 26 innings)	
Bernie Neis	
(May 1, 1920 at Boston, 26 innings)	
Ivy Olson (May 1, 1920 at BSN, 26 inning	s)

Angeles Single-Game Recol
Chuck Ward(May 1, 1920 at BSN, 26 inn.)
John Shelby(June 3, 1989 at HOU, 22 inn.)
Most Runs Scored:*6
Shawn Green (May 23, 2002 at Milwaukee)
Most Hits: 6
George Cutshaw (Aug. 9, 1915 at Chicago)
Jack Fournier (June 29, 1923 at Philadelphia)
John DeBerry (June 23, 1929 vs. NYG, 14 inn.)
Walter Gilbert (May 30, 1931 at NYG) Cookie Lavagetto (Sept. 23, 1939 at PHI)
Cookie Lavagetto (Sept. 23, 1939 at PHI)
Willie Davis (May 24, 1973 vs. NYM-19 inn.)
Paul Lo Duca (May 28, 2001 vs. COL - 11 inn.)
Shawn Green (May 23, 2002 at Milwaukee)
Chase Utley (July 6, 2016 vs. BAL - 14 inn.)
Most Hits, 1st Game in the Majors:4
Casey Stengel (Sept. 17, 1912 at Pittsburgh)
Most Singles: 6
Willie Davis (May 24, 1973 vs. New York)
Most Doubles:
By many players: Last time:
A.J. Pollock (Aug. 13, 2019 at MIA)
Most Triples: (April 18, 1901 vs. PHI) Yasiel Puig (Uuly 25, 2014 at SF)
Vocial Duig (July 25, 2014 et CE)
Most Triples in an Inning:
Bill Dahlen (Aug. 30, 1900-8th inning)
Most Home Puns: */
Most Home Runs:
Shawn Green (May 23, 2002 at Milwaukee)
Consecutive Home Runs: 3
<b>Consecutive Home Runs:</b>
Duke Snider (May 30, 1950 at Cincinnati)
Roy Campanella (Aug. 26, 1950 at Cincinnati)
Tom Brown (Sept. 18, 1950 vs. Chicago)
Shawn Green (May 23, 2002 at Milwaukee)
Hee-Seop Choi (June 12, 2005 vs. Minnesota)
Juan Uribe (Sept 9 2013 vs. Arizona)
Adrián González (April 8, 2015 vs. SD)
Adrián González (April 8, 2015 vs. SD) Corey Seager (June 3, 2016 vs. Atlanta)
Most Extra-Base Hits:*5 Steve Garvey (Aug. 28, 1977 vs. St. Louis)
Steve Garvey (Aug. 28, 1977 vs. St. Louis)
Shawn Green (May 23, 2002 at Milwaukee)
Most Total Bases:**19 Shawn Green (May 23, 2002 at Milwaukee)
Shawn Green (May 23, 2002 at Milwaukee)
Brooklyn
Moot DDI
<b>Most RBI:</b>
James Loney (Sept. 28, 2006 at Colorado)
Most RBI in an Inning:5
Jeff Kent (May 6, 2005 at Cincinnati)
Matt Kemp (April 26 2008)
Matt Kemp(April 26, 2008) Dusty Baker(Sept. 13, 1977)
Most Stolen Bases:
Most Stolen Bases: 5 Davey Lopes (Aug. 24, 1974 vs. St. Louis)
Most Hit by Pitch (Los Angeles)3
Nomar GarciaparraJuly 3, 2006
Most Sacrifica Hits:
Jake Daubert . (Aug. 15, 1914 vs. Philadelphia)
Most Walks: 5
Most Walks:
Greg Brock(May 17, 1983 at Montreal)
Most Strikeouts:
Bill Russell (June 9, 1971 vs. Philadelphia)
Darryl Strawberry (May 1, 1991 at Montreal)
Andruw Jones(July 12, 2008 vs. Florida)
Reached Base Safely:
COURIE Lavagetto (Sept. 23, 1939 at PHI)
Reached Base Safely in an Inning:
Individual Fioldinas

**Individual Fielding:** 

Most Assists:


By a Catcher:
A.J. Ellis (May 23, 2014 at PHI)
Will Smith(Aug. 15, 2019 at MIA)
Most Chances:
By an Infielder:
By a Pitcher:
Elmer Stricklett (Sept. 11, 1906 vs. Philadelphia) <b>Most Putouts:</b>
Brooklyn:
Most Double Plays 5 Teddy Martinez Aug. 21, 1977 at Chicago Olmedo Saenz . (July 26, 2006 vs. San Diego) James Loney (Sept. 4, 2007 at Chicago (NL) Most Runners Caught Stealing 6
Bill BergenAug. 23, 1909 vs. St. Louis  Most Errors:
Phillip Lewis (July 20, 1905 vs. Cincinnati) Charlie Babb (June 20, 1904 vs. NY Giants) <b>Most Errors, Inning:</b>
A STATE OF THE PARTY OF THE PAR



#### S T 0 R N D R Ε C 0 R D

	E	Brooklyn/Los	Angeles	Career Top 5	- Fieldin	g	
First Base: Garvey, Steve Parker, Wes González, Adrián Murray, Eddie Loney, James	.996 .996 .995 .995	Third Base: Uribe, Juan Blake, Casey Turner, Justin Cox, Billy Wallach, Tim	.978 .966 <b>.967</b> .964	Outfield: Butler, Brett Rosen, Goody Pederson, Joc Baker, Dusty Pierre, Juan	.996 .991 <b>.990</b> .987 .987	Pitcher: Fitzsimmons, Fredo Davis, Curt Perez, Odalis Ruether, Dutch Vance, Dazzy	die .985 .985 .980 .979
Second Base Robinson, Jackie Grudzielanek, Mark Cora, Alex Neal, Charlie Deshields, Delino	.983 .983 .981 .980	Shortstop: Izturis, Cesar Seager, Corey Anderson, Dave Cora, Alex Furcal, Rafael	.980 <b>.970</b> .970 .969	Catcher: Ellis, A.J. Grandal, Yasmani Haller, Tom Lo Duca, Paul Martin, Russell	.997 .995 .991 .991	Minimum: 300 Gar Position Except Pit Pitcher Minimum: 2 Chances.	cher.
	E	Brooklyn/Los	Angeles	Single Seaso	n Fieldin	g	
First Base: Garvey, Steve Parker, Wes González, Adrián Garvey, Steve Bellinger, Cody Second Base	1981, .999 1968, .999 2016, .998 1976, .998 <b>2018, .997</b>	Third Base: Uribe, Juan Beltre, Adrian Cey, Ron Wallach, Tim Blake, Casey Turner, Justin	2013, .983 2004, .978 1979, .977 1995, .976 2009, .973 <b>2019, .973</b>	Outfield: Butler, Brett Butler, Brett Ethier, Andre Roberts, Dave Grissom, Marquis Landreaux, Ken	1991, 1.000 1993, 1.000 2011, 1.000 2002, 1.000 2001, 1.000 1981, 1.000	Pitcher: Vance, Dazzy Casey, Hugh Davis, Curt Hatten, Joe Fitzsimmons, F. Ruether, Dutch	1928, 1.000 1939, 1.000 1942, 1.000 1947, 1.000 1939, 1.000 1922, 1.000
Ellis, Mark Reed, Jody Robinson, Jackie Kendrick, Howie Minimums: Played At	2012, .994 1993, .993 1951, .992 2015, .990	Shortstop: Izturis, Cesar Rollins, Jimmy Izturis, Cesar Seager, Corey	2004, .985 2015, .983 2002, .979 <b>2017, .979</b>	Catcher: Grandal, Yasmani Ellis, A.j. Barajas, Rod Ferguson, Joe	2015, .997 2013, .997 2011, .997 1973, .996	Pitchers Listed By N Chances, No Errors	
Team's Games For Ea Except Catcher And F	ch Position	Wills, Maury	1971, .978	Catchers Minimum			
		Brooklyn/Los	Angeles	Career Top 10	) – Battin	q	
Games: Wheat, Zack Russell, Bill Reese, Pee Wee Hodges, Gil Gilliam, Jim Davis, Willie Snider, Duke Furillo, Carl Garvey, Steve Karros, Eric	2,322 2,181 2,166 2,006 1,956 1,952 1,923 1,806 1,727 1,601	Doubles: Wheat, Zack Snider, Duke Garvey, Steve Reese, Pee Wee Furillo, Carl Davis, Willie Gilliam, Jim Ethier, Andre Karros, Eric Hodges, Gil	464 343 333 330 324 321 304 303 302 294	Total Bases: Wheat, Zack Snider, Duke Hodges, Gil Davis, Willie Reese, Pee Wee Garvey, Steve Furillo, Carl Karros, Eric Gilliam, Jim Russell, Bill	4,003 3,669 3,357 3,094 3,038 3,004 2,922 2,740 2,530 2,471	Walks: Reese, Pee Wee Gilliam, Jim Hodges, Gil Snider, Duke Cey, Ron Robinson, Jackie Wheat, Zack Lopes, Davey Camilli, Dolph Scioscia, Mike	1,210 1,036 925 893 765 740 632 603 584
At-Bats: Wheat, Zack Reese, Pee Wee Davis, Willie Russell, Bill Gilliam, Jim Hodges, Gil Snider, Duke Garvey, Steve Furillo, Carl Wills, Maury	8,859 8,058 7,495 7,318 7,119 6,881 6,640 6,543 6,378 6,156	Triples: Wheat, Zack Davis, Willie Myers, Hy Daubert, Jake Snider, Duke Hummel, John Reese, Pee Wee Sheckard, Jimmy Daly, Tom Johnston, Jimmy	171 110 97 87 82 82 80 76 76 73	Extra-Base Hits: Snider, Duke Wheat, Zack Hodges, Gil Davis, Willie Karros, Eric Garvey, Steve Furillo, Carl Reese, Pee Wee Ethier, Andre Kemp, Matt	814 766 703 585 582 579 572 536 499 476	Slugging Pct. (1,8 Sheffield, Gary Piazza, Mike Herman, Babe Snider, Duke Fournier, Jack Guerrero, Pedro Green, Shawn Mondesi, Raul Campanella, Roy Camilli, Dolph	00+ AB): .573 .572 .573 .572 .557 .553 .552 .512 .510 .508 .500 .497
Runs: Reese, Pee Wee Wheat, Zack Snider, Duke Gilliam, Jim Hodges, Gil Davis, Willie Robinson, Jackie Furillo, Carl Griffin, Mike Wills, Maury  Hits: Wheat, Zack Reese, Pee Wee Davis, Willie	1,338 1,255 1,199 1,163 1,088 1,004 947 895 882 876	Home Runs: Snider, Duke Hodges, Gil Karros, Eric Campanella, Roy Cey, Ron Garvey, Steve Kemp, Matt Furillo, Carl Piazza, Mike Guerrero, Pedro RBI: Snider, Duke Hodges, Gil Wheat, Zack	389 361 270 242 228 211 203 192 177 171	Batting Avg. (1,80 Keeler, Wee Willie Herman, Babe Fournier, Jack Piazza, Mike Wheat, Zack Mota, Manny Jones, Fielder Sheffield, Gary Robinson, Jackie Walker, Dixie  Stolen Bases: Wills, Maury Lopes, Davey Davis, Willie		Pinch-Hits: Hansen, Dave Mota, Manny Gwynn, Chris Saenz, Olmedo Snider, Duke Webster, Mitch Ethier, Andre Sharperson, Mike Hatcher, Mickey Monday, Rick	110 106 52 49 43 43 40 39 38 34
Saider, Duke Garvey, Steve Russell, Bill Furillo, Carl Gilliam, Jim Hodges, Gil Wills, Maury	1,995 1,968 1,926 1,910 1,889 1,884 1,732	Furillo, Carl Garvey, Steve Karros, Eric Reese, Pee Wee Campanella, Roy Davis, Willie Cey, Ron	1,058 992 976 885 856 849	Daly, Tom Sax, Steve Griffin, Mike Reese, Pee Wee Sheckard, Jimmy Gilliam, Jim Wheat, Zack	298 290 264 232 212 203 203		

		Los Ange	es Care	er Top - 10 Bat	tina		
Games:		Doubles:	co ourc	Total Bases:	tillig	Walks:	
Russell. Bill	2.181	Garvev. Steve	333	Davis, Willie	3.094	Cev. Ron	765
Davis, Willie	1,952	Davis, Willie	321	Garvey, Steve	3,004	Gilliam, Jim	631
Garvey, Steve	1,727	Ethier, Andre	303	Karros, Eric	2.740	Lopes, Davev	603
Karros, Eric	1,601	Karros, Eric	302	Russell, Bill	2,471	Scioscia, Mike	567
Wills, Maury	1,593	Russell, Bill	293	Cey, Ron	2,321	Parker, Wes	532
Cey, Ron	1,481	Kemp, Matt	240	Kemp, Matt	2.237	Fairly, Ron	522
Ethier, Andre	1,455	Cev. Ron	223	Ethier, Andre	2,224	Ethier, Andre	519
Scioscia, Mike	1,441	Scioscia, Mike	198	Wills, Maury	2.045	Karros, Eric	517
Fairly, Ron	1.306	Parker, Wes	194	Guerrero, Pedro	1.843	Russell, Bill	483
Parker, Wes	1,288	Mondesi, Raul	190	Baker, Dusty	1,779	Wills, Maury	456
At-Bats:		Triples:		Extra-Base Hits:		Plate Appearances	
Davis, Willie	7,495	Davis, Willie	110	Davis, Willie	585	Davis, Willie	8.035
Russell, Bill	7.318	Russell, Bill	57	Karros, Eric	582	Russell, Bill	8.021
Garvey, Steve	6,543	Wills, Maury	56	Garvey, Steve	579	Garvey, Steve	7,027
Wills, Maury	6.156	Roseboro, John	44	Ethier, Andre	499	Wills, Maury	6.745
Karros, Eric	6.002	Butler, Brett	41	Kemp, Matt	476	Karros, Eric	6.624
Cey, Ron	5,216	Lopes, Davey	39	Cey, Ron	469	Cey, Ron	6.108
Ethier, Andre	4.800	Mondesi, Raul	37	Russell, Bill	396	Ethier, Andre	5.425
Lopes, Davey	4.590	Garvey, Steve	35	Mondesi, Raul	390	Lopes, Davey	5.308
Kemp, Matt	4,531	Sax, Steve	35	Guerrero, Pedro	364	Scioscia, Mike	5,057
Scioscia, Mike	4,373	Ethier, Andre	34	Green, Shawn	357	Kemp, Matt	5,002
Runs:		Home Runs:		Batting Avg. (1,800	+ Ab):	Slugging Pct. (1,800	)+AB):
Davis, Willie	1.004	Karros, Eric	270	Piazza, Mike	.331	Sheffield, Gary	.573
Wills, Maury	876	Cey, Ron	228	Mota, Manny	.315	Piazza, Mike	.572
Garvey, Steve	852	Garvey, Steve	211	Sheffield, Gary	.312	Guerrero, Pedro	.512
Russell, Bill	796	Kemp, Matt	203	Guerrero, Pedro	.309	Green, Shawn	.510
Lopes, Davey	759	Piazza, Mike	177	Davis, Tommy	.304	Mondesi, Raul	.504
Karros, Eric	752	Guerrero, Pedro	171	Garvey, Steve	.301	Howard, Frank	.495
Cey, Ron	715	Mondesi, Raul	163	Butler, Brett	.298	Kemp, Matt	.494
Kemp. Matt	712	Ethier, Andre	162	Kemp, Matt	.292	Kent, Jeff	.479
Ethier, Andre	641	Green, Shawn	162	Kent, Jeff	.291	Puig, Yasiel	.475
Gilliam, Jim	630	Davis, Willie	154	Buckner, Bill	.289	Ethier, Andre Beltre, Adrián	.463 .463
Hits:		RBI:		Stolen Bases:		Deitte, Aurian	.403
Davis, Willie	2.091	Garvey, Steve	992	Wills, Maury	490	Pinch-Hits:	
Garvey, Steve	1.968	Karros, Eric	976	Lopes, Davey	418	Hansen, Dave	110
Russell, Bill	1,906	Davis, Willie	849	Davis, Willie	335	Mota, Manny	106
Wills, Maury	1,732	Cey, Ron	842	Sax, Steve	290	Gwynn, Chris	52
Karros, Eric	1,608	Kemp, Matt	733	Butler, Brett	179	Saenz, Olmedo	49
Cey, Ron	1,378	Ethier, Andre	687	Kemp, Matt	170	Webster, Mitch	43
Ethier, Andre	1,367	Russell, Bill	627	Russell, Bill	167	Ethier, Andre	40
Kemp, Matt	1,322	Baker, Dusty	586	Mondesi, Raul	140	Sharperson, Mike	39
Sax, Steve	1,218	Guerrero, Pedro	585	Pierre, Juan	134	Hatcher, Mickey	38
Lopes, Davey	1,204	Piazza, Mike	563	Gordon, Dee	130	Monday, Rick	34
, 50, 50.0,	.,204		000	22.40., 200	.00	,,	0-1



Former first baseman Eric Karros holds the distinction as Los Angeles' home run king (270).

Sutton Don		В	rooklyn/Los Ar	geles	Career Top - 10	Pitchin		
Sutton, Don   233   Sutton, Don   235   Sutton, Don   465   Anne, Dazzy   212   Sutton, Don   Vance, Dazzy   212   Sutton, Don   169   Vance, Dazzy   Vanc	Wine							
Dysdele, Don   209		077		F77		270		1100
Varione, Dizzy								1,128 996
Kennedy, Brickyard   174								
								915
Koufax, Sandy   166   Vance, Diszry   326   Pfeffer, Jeff   157   Vance, Dazzy   Vance, Dazzy   Vance, Lord   Vance, Diszry   Vance, Dazzy   Vance,								855
Grimes, Burleigh 188 Valenzuela, Fernando 2020 Sutton, Don 156 Grimes, Burleigh Podres, Johnny 136 Stein, Ed 136 Murga, Van Lingel, Podres, Johnny 136 Stein, Ed 136 Murga, Van Lingel, Podres, Johnny 136 Stein, Ed 136 Murga, Van Lingel, Podres, Johnny 136 Stein, Ed 136 Murga, Van Lingel, Podres, Johnny 136 Stein, Ed 136 Murga, Van Lingel, Podres, Johnny 136 Stein, Ed 136 Murga, Van Lingel, Podres, Johnny 136 Stein, Ed 136 Murga, Van Lingel, Podres, Johnny 136 Stein, Ed 136 Murga, Van Lingel, Podres, Johnny 136 Stein, Ed 137 Stein, Ed 136 Sutton, Don 2, 2,896 Sutton, Don 2,248 Sutton								817
Descence   147   Noufus, Sandy   314   Koufus, Sandy   137   Martinez, Ramon   136   Podres, Johnny   136   Hershiser, Orel   2,486   Dinyadale, Don   138   Strikeouts:   Innings Pitched:   Sutton, Don   3,481   Dinyadale, Don   2,486   Dinyadale, Don   2,486   Dinyadale, Don   3,481   Dinyadale, Don   2,486   Dinyada								764
Valenzuela, Fernando   141   Podres, Johnny   136   Hershiser, Orel   309   Mcintyre, Harry   119   Mungo, Van Lugle   Mungo,								744
Losses:   Strikeouts:   Innings Pitched:   Sutton, Don   191								704.
Sutrice   Sutr								701
Sutton, Don   18    Sutton, Don   2,696   Sutton, Don   3,8161   Sutton, Don   Drysdale, Don   166   Drysdale, Don   2,464   Kennedy, Brickyard   2,8570   Koufax, Sandy   2,394   Vance, Dazzy   131   Vance, Dazzy   Valenzuela, Fernando   Val	Podres, Johnny	136	Hershiser, Orel	309	Mcintyre, Harry	119	Mungo, Van Lingle	697
Drysdale, Don   166	Losses:		Strikeouts:		Innings Pitched:		Shutouts:	
Kennedy, Brickyard   150   Kershaw, Clayton   2,464   Kennedy, Brickyard   2,8570   Vance, Dazzy   131   Vance, Dazzy   Valenzuela, Fernando   146   Valenzuela, Fernando   146   Valenzuela, Fernando   147   Valenzuela, Fernando   148   Valenzuela, Fernando   148   Valenzuela, Fernando   148   Valenzuela, Fernando   149   Valenzuela, Fernando   158   Vale	Sutton, Don	181	Sutton, Don	2,696	Sutton, Don	3,816.1	Sutton, Don	52
Rucker, Nap	Drysdale, Don	166	Drysdale, Don	2,486	Drysdale, Don	3,432.1	Drysdale, Don	49
Vance, Dazzy	Kennedy, Brickyard	150	Kershaw, Clayton	2,464	Kennedy, Brickyard	2,857.0	Koufax, Sandy	40
Vance, Dazzy   131	Rucker, Nap	134	Koufax, Sandy	2,396	Vance, Dazzy	2,758.0	Rucker, Nap	38
Osteen, Claude   126   Valenzuela, Fernando   1759   Osteen, Claude   2,3971   Vance, Dazzy   Crimes, Burleigh   121   Hershiser, Orel   1466   Rucker, Nap   2,3751   Valenzuela, Fernando   116   Podres, Johnny   1,331   Valenzuela, Fernando   2,3482   Valenzuela, Fernando   2,3482   Valenzuela, Fernando   116   Podres, Johnny   104   Welch, Bob   1,292   Kershaw, Clayton   2,274.2   Valenzuela, Fernando   127   Valenzuela, Fernando   127   Valenzuela, Fernando   128   Valenzuela, Fernando   129   Valenzuela, Fernando   129   Valenzuela, Fernando   120   Vale		131		1.918		2,425,2	Osteen, Claude	34
Grimes   Burleigh   12    Hershiser, Orel   1,456   Rucker, Nap   2,3751   Valenzuela, Fernando   10							Vance, Dazzv	30
Valenzuela, Fernando								29
Hershiser, Ore    107								25
Rodres, Johnny   104   Welch, Bob   1,292   Kershaw, Clayton   2,274.2   Podres, Johnny   Welch, Bob   Saves:   Saves:   Stutton, Don   3,291   Era (1,100+Innings):   Podres, Johnny   Welch, Bob   Saves:   Stutton, Don   3,291   Era (1,100+Innings):   Podres, Johnny   Podres, Johnson   Podres, Johnso								24
Cames:   Ansen. Kenley   Sot   Jansen, Kenley   Sot   Jansen, Kenley   Sot   Sutton, Don   550   Gegné, Eric   161   Mennedy, Brickyard   3.102   Era (1,100+ Innings): Pieffer, Jeff   Drysdale, Don   550   Gegné, Eric   161   Mennedy, Brickyard   3.102   Era (1,100+ Innings): Pieffer, Jeff   Drysdale, Don   3.084   Rucker, Nap   2.2579   Kershaw, Clayton   2.257								23
Jansen, Kenley   605   Jansen, Kenley   301   Sutton, Don   5.29    Perfer, Jeffer   161   Kennedy, Brickyard   3.102   Perfer, Jeffer   172   Perfer, Jeffer   173   Perfer, Jeffer   174   Perranoski, Ron   474   Worrell, Todd   127   Vance, Dazzy   2,579   Rucker, Nap   12,579   Rucker, Nap   1	roules, Johnny	104	Welch, Bob	1,292	Kersilaw, Clayton	2,214.2		23
Sutton, Don   550   Gagné, Eric   161   Kennedy, Brickyard   3,102   Pfeffer , Leff   7   120   120   120						7		
Drysdale, Don   518   Shaw, Jeff   129   Drysdale, Don   3,084   Rucker, Nap   2								
Bréwer, Jim								2.31
Perranoski, Ron								2.42
Labine, Clem		474				2,579	Kershaw, Clayton	2.44
Hough, Charlie	Perranoski, Ron	457	Brewer, Jim				Koufax, Sandy	2.76
Broxton, Jonathan   386	Labine, Clem		Perranoski, Ron		Osteen, Claude	2,350	Smith, Sherry	2.91
Labine, Clem	Hough, Charlie	401	Howell, Jay	85	Valenzuela, Fernando	2,099	Drysdale, Don	2.95
Los Angeles Career Top 10 - Pitching	Koufax, Sandy	397	Broxton, Jonathan	84	Rucker, Nap	2,089	Scanlan, Doc	2.96
Vins: Sutton, Don   233 Sutton, Don   533 Drysdale, Don   156 Sutton, Don   157 Sutton, Don   158 Sutton, Don   158 Sutton, Don   159 Sutton, Don   150 Su	Broxton, Jonathan	386	Labine, Clem	83	Podres, Johnny	2,009	John, Tommy	2.97
Vins: Sutton, Don   233 Sutton, Don   533 Drysdale, Don   156 Sutton, Don   156 Valenzuela, Fernando   157 Valenzuela, Fernando   158 Valenzuela, Fernando		381	Saito, Takashi	81		1,976		3.03
Wins:         Games Started:         Complete Games:         Walks:           Sutton, Don         233         Sutton, Don         533         Drysdale, Don         156         Sutton, Don         28           Drysdale, Don         187         Drysdale, Don         424         Sutton, Don         156         Sutton, Don         424           Kershaw, Clayton         169         Kershaw, Clayton         344         Kuofax, Sandy         135         Drysdale, Don         156         Valenzuela, Fernando         107         Koufax, Sandy         135         Drysdale, Don         107         Koufax, Sandy         136         Valenzuela, Fernando         107         Koufax, Sandy         136         Valenzuela, Fernando         107         Koufax, Sandy         136         Valenzuela, Fernando         107         Koufax, Sandy         108         Hershiser, Orel         65         Hershiser, Orel         66         Hershiser, Orel         66         Hershiser, Orel         66         Hershiser, Orel         66         Kershaw, Clayton         20         Stenen, Claude         100         Martinez, Ramon         20         Stenen, Claude         100         Stenen, Claude         100         Stenen, Claude         100         Stenen, Claude         2,348.2         Stenen, Claude         2,348.2							Osteen, Claude	3.09
Sutton, Don         233         Sutton, Don         533         Drysdale, Don         156         Sutton, Don         Sutton, Don           Drysdale, Don         187         Drysdale, Don         424         Sutton, Don         156         Valenzuela, Fernando         Valenzuela, Fernando           Kershaw, Clayton         169         Kershaw, Clayton         344         Koufax, Sandy         133         Drysdale, Don         Drysdale, Don         Don         Valenzuela, Fernando         107         Koufax, Sandy         136         Valenzuela, Fernando         107         Koufax, Sandy         230         Osteen, Claude         100         Martinez, Ramon         Martinez, Ramon         Martinez, Ramon         Martinez, Ramon         Martinez, Ramon			Leo Angolo					
Drysdale, Don			Los Angele	s Care	er Top 10 – Pitc	hing		
Drysdale, Don   187	Wins:			s Care		hing	Walks:	
Kershaw, Clayton         169         Kershaw, Clayton         344         Koufax, Sandy         133         Drysdale, Don           Koufax, Sandy         156         Osteen, Claude         335         Valenzuela, Fernando         107         Koufax, Sandy         108           Osteen, Claude         147         Valenzuela, Fernando         320         Osteen, Claude         100         Martinez, Ramon           Valenzuela, Fernando         141         Hershiser, Orel         309         Hershiser, Orel         65         Hershiser, Orel         65         Hershiser, Orel         66         Hershiser, Orel         66         Hershiser, Orel         66         Hershiser, Orel         66         Kershaw, Clayton         60 </td <td></td> <td>233</td> <td>Games Started:</td> <td></td> <td>Complete Games:</td> <td></td> <td></td> <td>996</td>		233	Games Started:		Complete Games:			996
Koufax, Sandy   156	Sutton, Don		Games Started: Sutton, Don	533	Complete Games: Drysdale, Don	156	Sutton, Don	996 915
Osteen, Claude         147         Valenzuela, Fernando         320         Osteen, Claude         100         Martinez, Ramon           Valenzuela, Fernando         141         Hershiser, Orel         309         Hershiser, Orel         65         Hershiser, Orel         6           Hershiser, Orel         135         Koufax, Sandy         286         Hooton, Burt         61         Kershaw, Clayton         6           Martinez, Ramon         123         Welch, Bob         267         Singer, Bill         52         Osteen, Claude         5           Welch, Bob         115         Hooton, Burt         265         Podres, Johnny         50         Welch, Bob         8           Hooton, Burt         112         Martinez, Ramon         262         Welch, Bob         47         Park, Chan Ho         5           Losses:         Strikeouts:         Innings Pitched:         Shutouts:         Shutouts:         Shutouts:         Sutton, Don         3,816.1         Sutton, Don         2,868         Sutton, Don         3,816.1         Sutton, Don         2,848.2         Sutton, Don         2,848.2         Sutton, Don         3,816.1         Sutton, Don         2,848.2         Osteen, Claude         2,397.1         Koufax, Sandy         2,214         Valenzuela, Fernando </td <td>Sutton, Don Drysdale, Don</td> <td>187</td> <td><b>Games Started:</b> Sutton, Don Drysdale, Don</td> <td>533 424</td> <td>Complete Games: Drysdale, Don Sutton, Don</td> <td>156 156</td> <td>Sutton, Don Valenzuela, Fernando</td> <td>915</td>	Sutton, Don Drysdale, Don	187	<b>Games Started:</b> Sutton, Don Drysdale, Don	533 424	Complete Games: Drysdale, Don Sutton, Don	156 156	Sutton, Don Valenzuela, Fernando	915
Valenzuela, Fernando         141         Hershiser, Orel         309         Hershiser, Orel         65         Hershiser, Orel         65         Hershiser, Orel         65         Hershiser, Orel         66         Kershaw, Clayton         68           Martinez, Ramon         123         Welch, Bob         267         Singer, Bill         52         Osteen, Claude         58           Welch, Bob         115         Hooton, Burt         265         Podres, Johnny         50         Welch, Bob         50           Hooton, Burt         112         Martinez, Ramon         262         Welch, Bob         47         Park, Chan Ho         58           Losses:         Strikeouts:         Innings Pitched:         Shutouts:         Shutouts:         Sutton, Don         3,816.1         Sutton, Don         Drysdale, Don         2,696         Sutton, Don         3,816.1         Sutton, Don         Drysdale, Don         Osteen, Claude         2,397.1         Koufax, Sandy         Valenzuela, Fernando         Valenzuela, Fernando         2,348.2         Osteen, Claude         2,397.1         Koufax, Sandy         Valenzuela, Fernando         2,348.2         Valenzuela, Fernando         2,348.2         Osteen, Claude         2,397.1         Koufax, Sandy         Valenzuela, Fernando         2,349.2         Valenzuela,	Sutton, Don Drysdale, Don <b>Kershaw, Clayton</b>	187 <b>169</b>	Games Started: Sutton, Don Drysdale, Don Kershaw, Clayton	533 424 <b>344</b>	Complete Games: Drysdale, Don Sutton, Don Koufax, Sandy	156 156 133	Sutton, Don Valenzuela, Fernando Drysdale, Don	915 763
Hershiser, Ore    135	Sutton, Don Drysdale, Don <b>Kershaw, Clayton</b> Koufax, Sandy	187 <b>169</b> 156	Games Started: Sutton, Don Drysdale, Don Kershaw, Clayton Osteen, Claude	533 424 <b>344</b> 335	Complete Games: Drysdale, Don Sutton, Don Koufax, Sandy Valenzuela, Fernando	156 156 133 107	Sutton, Don Valenzuela, Fernando Drysdale, Don Koufax, Sandy	915 763 709
Martinez, Ramon         123         Welch, Bob         267         Singer, Bill         52         Osteen, Claude         58           Welch, Bob         115         Hooton, Burt         265         Podres, Johnny         50         Welch, Bob         59           Hooton, Burt         112         Martinez, Ramon         262         Welch, Bob         47         Park, Chan Ho         50           Losses:         Strikeouts:         Innings Pitched:         Shutouts:         Sutton, Don         58         Sutton, Don         3,816.1         Sutton, Don         50         Sutton, Don         512         Kershaw, Clayton         2,246         Drysdale, Don         3,112.1         Drysdale, Don         512         Sutton, Don         50         Sutton, Bon         40	Sutton, Don Drysdale, Don <b>Kershaw, Clayton</b> Koufax, Sandy Osteen, Claude	187 <b>169</b> 156 147	Games Started: Sutton, Don Drysdale, Don Kershaw, Clayton Osteen, Claude Valenzuela, Fernando	533 424 <b>344</b> 335 320	Complete Games: Drysdale, Don Sutton, Don Koufax, Sandy Valenzuela, Fernando Osteen, Claude	156 156 133 107 100	Sutton, Don Valenzuela, Fernando Drysdale, Don Koufax, Sandy Martinez, Ramon	915 763 709 704
Welch, Bob Hooton, Burt         115 112         Hooton, Burt Martinez, Ramon         265 262         Podres, Johnny Welch, Bob         50 47         Welch, Bob         50 Park, Chan Ho           Losses:         Strikeouts:         Innings Pitched:         Shutouts:           Sutton, Don         181         Sutton, Don         2,666         Sutton, Don         3,816.1         Sutton, Don           Osteen, Claude         126         Drysdale, Don         2,464         Drysdale, Don         3,112.1         Drysdale, Don           Osteen, Claude         126         Drysdale, Don         2,283         Osteen, Claude         2,3971           Valenzuela, Fernando         116         Koufax, Sandy         2,214         Valenzuela, Fernando         2,348.2         Osteen, Claude           Valenzuela, Fernando         1,759         Kershaw, Clayton         2,274.2         Valenzuela, Fernando           Welch, Bob         86         Hershiser, Orel         1,456         Hershiser, Orel         2,180.2         Hershiser, Orel           Hooton, Burt         84         Martinez, Ramon         1,292         Hooton, Burt         1,861.0         Hooton, Burt           Martinez, Ramon         77         Welch, Bob         1,292         Hooton, Burt         1,861.0         Hooton, Burt	Sutton, Don Drysdale, Don <b>Kershaw, Clayton</b> Koufax, Sandy Osteen, Claude Valenzuela, Fernando	187 <b>169</b> 156 147 141	Games Started: Sutton, Don Drysdale, Don Kershaw, Clayton Osteen, Claude Valenzuela, Fernando Hershiser, Orel	533 424 <b>344</b> 335 320 309	Complete Games: Drysdale, Don Sutton, Don Koufax, Sandy Valenzuela, Fernando Osteen, Claude Hershiser, Orel	156 156 133 107 100 65	Sutton, Don Valenzuela, Fernando Drysdale, Don Koufax, Sandy Martinez, Ramon Hershiser, Orel	915 763 709 704 667
Losses:   Strikeouts:   Innings Pitched:   Shutouts:	Sutton, Don Drysdale, Don <b>Kershaw, Clayton</b> Koufax, Sandy Osteen, Claude Valenzuela, Fernando Hershiser, Orel	187 <b>169</b> 156 147 141 135	Games Started: Sutton, Don Drysdale, Don Kershaw, Clayton Osteen, Claude Valenzuela, Fernando Hershiser, Orel Koufax, Sandy	533 424 <b>344</b> 335 320 309 286	Complete Games: Drysdale, Don Sutton, Don Koufax, Sandy Valenzuela, Fernando Osteen, Claude Hershiser, Orel Hooton, Burt	156 156 133 107 100 65 61	Sutton, Don Valenzuela, Fernando Drysdale, Don Koufax, Sandy Martinez, Ramon Hershiser, Orel <b>Kershaw, Clayton</b>	915 763 709 704 667 <b>577</b>
Strikeouts:   Innings Pitched:   Shutouts:   Sutton, Don   181   Sutton, Don   2,696   Sutton, Don   3,816.1   Sutton, Don   Drysdale, Don   152   Kershaw, Clayton   2,464   Drysdale, Don   3,112.1   Drysdale, Don   Osteen, Claude   126   Drysdale, Don   2,283   Osteen, Claude   2,397.1   Koufax, Sandy   Valenzuela, Fernando   116   Koufax, Sandy   2,214   Valenzuela, Fernando   2,348.2   Osteen, Claude   Valenzuela, Fernando   1,759   Kershaw, Clayton   2,274.2   Valenzuela, Fernando   Valenzuela, Fernando   1,759   Kershaw, Clayton   2,180.2   Hershiser, Orel   Valenzuela, Fernando   Hershiser, Orel   1,456   Hershiser, Orel   2,180.2   Hershiser, Orel   Hershiser, Orel   Valenzuela, Fernando	Sutton, Don Drysdale, Don Kershaw, Clayton Koufax, Sandy Osteen, Claude Valenzuela, Fernando Hershiser, Orel Martinez, Ramon	187 169 156 147 141 135 123	Games Started: Sutton, Don Drysdale, Don Kershaw, Clayton Osteen, Claude Valenzuela, Fernando Hershiser, Orel Koufax, Sandy Welch, Bob	533 424 <b>344</b> 335 320 309 286 267	Complete Games: Drysdale, Don Sutton, Don Koufax, Sandy Valenzuela, Fernando Osteen, Claude Hershiser, Orel Hooton, Burt Singer, Bill	156 156 133 107 100 65 61 52	Sutton, Don Valenzuela, Fernando Drysdale, Don Koufax, Sandy Martinez, Ramon Hershiser, Orel <b>Kershaw, Clayton</b> Osteen, Claude	915 763 709 704 667 <b>577</b> 568
Sutton, Don         181         Sutton, Don         2,696         Sutton, Don         3,816.1         Sutton, Don           Drysdale, Don         152         Kershaw, Clayton         2,464         Drysdale, Don         3,112.1         Drysdale, Don           Osteen, Claude         126         Drysdale, Don         2,283         Osteen, Claude         2,397.1         Koufax, Sandy           Valenzuela, Fernando         116         Koufax, Sandy         2,214         Valenzuela, Fernando         2,348.2         Osteen, Claude           Hershiser, Orel         107         Valenzuela, Fernando         1,759         Kershaw, Clayton         2,274.2         Valenzuela, Fernando           Welch, Bob         86         Hershiser, Orel         1,456         Hershiser, Orel         2,180.2         Hershiser, Orel           Hooton, Burt         84         Martinez, Ramon         1,312         Koufax, Sandy         2,119.2         Welch, Bob           Koufax, Sandy         77         Welch, Bob         1,292         Hooton, Burt         1,861.0         Hooton, Burt           Martinez, Ramon         77         Nomo, Hideo         1,200         Welch, Bob         1,820.2         Martinez, Ramon           Singer, Bill         76         Park, Chan Ho         1,177	Sutton, Don Drysdale, Don Kershaw, Clayton Koufax, Sandy Osteen, Claude Valenzuela, Fernando Hershiser, Orel Martinez, Ramon Welch, Bob	187 169 156 147 141 135 123 115	Games Started: Sutton, Don Drysdale, Don Kershaw, Clayton Osteen, Claude Valenzuela, Fernando Hershiser, Orel Koufax, Sandy Welch, Bob Hooton, Burt	533 424 <b>344</b> 335 320 309 286 267 265	Complete Games: Drysdale, Don Sutton, Don Koufax, Sandy Valenzuela, Fernando Osteen, Claude Hershiser, Orel Hooton, Burt Singer, Bill Podres, Johnny	156 156 133 107 100 65 61 52	Sutton, Don Valenzuela, Fernando Drysdale, Don Koufax, Sandy Martinez, Ramon Hershiser, Orel <b>Kershaw, Clayton</b> Osteen, Claude Welch, Bob	915 763 709 704 667 <b>577</b> 568 565
Sutton, Don         181         Sutton, Don         2,696         Sutton, Don         3,816.1         Sutton, Don           Drysdale, Don         152         Kershaw, Clayton         2,464         Drysdale, Don         3,112.1         Drysdale, Don           Osteen, Claude         126         Drysdale, Don         2,283         Osteen, Claude         2,3971         Koufax, Sandy           Valenzuela, Fernando         116         Koufax, Sandy         2,214         Valenzuela, Fernando         2,348.2         Osteen, Claude           Hershiser, Orel         107         Valenzuela, Fernando         1,759         Kershaw, Clayton         2,274.2         Valenzuela, Fernando           Welch, Bob         86         Hershiser, Orel         1,456         Hershiser, Orel         2,180.2         Hershiser, Orel           Hooton, Burt         84         Martinez, Ramon         1,312         Koufax, Sandy         2,119.2         Welch, Bob           Koufax, Sandy         77         Welch, Bob         1,292         Hooton, Burt         1,861.0         Hooton, Burt           Martinez, Ramon         77         Nomo, Hideo         1,200         Welch, Bob         1,820.2         Martinez, Ramon           Singer, Bill         76         Park, Chan Ho         1,177	Sutton, Don Drysdale, Don Kershaw, Clayton Koufax, Sandy Osteen, Claude Valenzuela, Fernando Hershiser, Orel Martinez, Ramon Welch, Bob	187 169 156 147 141 135 123 115	Games Started: Sutton, Don Drysdale, Don Kershaw, Clayton Osteen, Claude Valenzuela, Fernando Hershiser, Orel Koufax, Sandy Welch, Bob Hooton, Burt	533 424 <b>344</b> 335 320 309 286 267 265	Complete Games: Drysdale, Don Sutton, Don Koufax, Sandy Valenzuela, Fernando Osteen, Claude Hershiser, Orel Hooton, Burt Singer, Bill Podres, Johnny	156 156 133 107 100 65 61 52	Sutton, Don Valenzuela, Fernando Drysdale, Don Koufax, Sandy Martinez, Ramon Hershiser, Orel <b>Kershaw, Clayton</b> Osteen, Claude Welch, Bob	915 763 709 704 667 <b>577</b> 568
Drysdale, Don         152         Kershaw, Clayton         2,464         Drysdale, Don         3,112.1         Drysdale, Don         Claude         2,248         Drysdale, Don         3,112.1         Drysdale, Don         Claude         2,239.1         Koufax, Sandy         Valenzuela, Fernando         Koufax, Sandy         Valenzuela, Fernando         Valenzuela, Fernando <td>Sutton, Don Drysdale, Don Kershaw, Clayton Koufax, Sandy Osteen, Claude Valenzuela, Fernando Hershiser, Orel Martinez, Ramon Welch, Bob Hooton, Burt</td> <td>187 169 156 147 141 135 123 115</td> <td>Games Started: Sutton, Don Drysdale, Don Kershaw, Clayton Osteen, Claude Valenzuela, Fernando Hershiser, Orel Koufax, Sandy Welch, Bob Hooton, Burt Martinez, Ramon</td> <td>533 424 <b>344</b> 335 320 309 286 267 265</td> <td>Complete Games: Drysdale, Don Sutton, Don Koufax, Sandy Valenzuela, Fernando Osteen, Claude Hershiser, Orel Hooton, Burt Singer, Bill Podres, Johnny Welch, Bob</td> <td>156 156 133 107 100 65 61 52</td> <td>Sutton, Don Valenzuela, Fernando Drysdale, Don Koufax, Sandy Martinez, Ramon Hershiser, Orel <b>Kershaw, Clayton</b> Osteen, Claude Welch, Bob Park, Chan Ho</td> <td>915 763 709 704 667 <b>577</b> 568 565</td>	Sutton, Don Drysdale, Don Kershaw, Clayton Koufax, Sandy Osteen, Claude Valenzuela, Fernando Hershiser, Orel Martinez, Ramon Welch, Bob Hooton, Burt	187 169 156 147 141 135 123 115	Games Started: Sutton, Don Drysdale, Don Kershaw, Clayton Osteen, Claude Valenzuela, Fernando Hershiser, Orel Koufax, Sandy Welch, Bob Hooton, Burt Martinez, Ramon	533 424 <b>344</b> 335 320 309 286 267 265	Complete Games: Drysdale, Don Sutton, Don Koufax, Sandy Valenzuela, Fernando Osteen, Claude Hershiser, Orel Hooton, Burt Singer, Bill Podres, Johnny Welch, Bob	156 156 133 107 100 65 61 52	Sutton, Don Valenzuela, Fernando Drysdale, Don Koufax, Sandy Martinez, Ramon Hershiser, Orel <b>Kershaw, Clayton</b> Osteen, Claude Welch, Bob Park, Chan Ho	915 763 709 704 667 <b>577</b> 568 565
Osteen, Claude         126         Drysdale, Don         2,283         Osteen, Claude         2,397.1         Koufax, Sandy           Valenzuela, Fernando         116         Koufax, Sandy         2,214         Valenzuela, Fernando         2,348.2         Osteen, Claude           Hershiser, Orel         107         Valenzuela, Fernando         1,759         Kershaw, Clayton         2,274.2         Valenzuela, Fernando           Welch, Bob         86         Hershiser, Orel         1,456         Hershiser, Orel         Hershiser, Orel           Hooton, Burt         84         Martinez, Ramon         1,312         Koufax, Sandy         2,119.2         Welch, Bob           Martinez, Ramon         77         Nomo, Hideo         1,200         Welch, Bob         1,861.0         Hooton, Burt           Martinez, Ramon         77         Nomo, Hideo         1,200         Welch, Bob         1,820.2         Martinez, Ramon           Singer, Bill         76         Park, Chan Ho         1,177         Martinez, Ramon         1,731.2         Singer, Bill           Saves:         Hits:         ERA (900+ Innings):           Jansen, Kenley         505         Jansen, Kenley         301         Sutton, Don         3,291         Kershaw, Clayton         2	Sutton, Don Drysdale, Don Kershaw, Clayton Koufax, Sandy Osteen, Claude Valenzuela, Fernando Hershiser, Orel Martinez, Ramon Welch, Bob Hooton, Burt Losses:	187 169 156 147 141 135 123 115 112	Games Started: Sutton, Don Drysdale, Don Kershaw, Clayton Osteen, Claude Valenzuela, Fernando Hershiser, Orel Koufax, Sandy Welch, Bob Hooton, Burt Martinez, Ramon	533 424 <b>344</b> 335 320 309 286 267 265 262	Complete Games: Drysdale, Don Sutton, Don Koufax, Sandy Valenzuela, Fernando Osteen, Claude Hershiser, Orel Hooton, Burt Singer, Bill Podres, Johnny Welch, Bob Innings Pitched:	156 156 133 107 100 65 61 52 50 47	Sutton, Don Valenzuela, Fernando Drysdale, Don Koufax, Sandy Martinez, Ramon Hershiser, Orel <b>Kershaw, Clayton</b> Osteen, Claude Welch, Bob Park, Chan Ho	915 763 709 704 667 <b>577</b> 568 565
Valenzuela, Fernando         116         Koufax, Sandy         2,214         Valenzuela, Fernando         2,348.2         Osteen, Claude           Hershiser, Orel         107         Valenzuela, Fernando         1,759         Kershaw, Clayton         2,274.2         Valenzuela, Fernando           Welch, Bob         86         Hershiser, Orel         1,456         Hershiser, Orel         2,180.2         Hershiser, Orel         Hoton, Burt         Hershiser, Orel         Heoton, Burt         Hershiser, Orel         Hershiser, Orel         Hershiser, Orel         Hershiser, Orel         Hoton, Burt         Hershiser, Orel         Hershiser, Orel         Hits:         ERA (900+ Innings):         Kershaw, Clayton         2         Kershaw, Clayton         2         Kershaw, Clayton         2         Kershaw, Clayton         2	Sutton, Don Drysdale, Don Kershaw, Clayton Koufax, Sandy Osteen, Claude Valenzuela, Fernando Hershiser, Orel Martinez, Ramon Welch, Bob Hooton, Burt  Losses: Sutton, Don	187 <b>169</b> 156 147 141 135 123 115 112	Games Started: Sutton, Don Drysdale, Don Kershaw, Clayton Osteen, Claude Valenzuela, Fernando Hershiser, Orel Koufax, Sandy Welch, Bob Hooton, Burt Martinez, Ramon Strikeouts: Sutton, Don	533 424 <b>344</b> 335 320 309 286 267 265 262	Complete Games: Drysdale, Don Sutton, Don Koufax, Sandy Valenzuela, Fernando Osteen, Claude Hershiser, Orel Hooton, Burt Singer, Bill Podres, Johnny Welch, Bob Innings Pitched: Sutton, Don	156 156 133 107 100 65 61 52 50 47	Sutton, Don Valenzuela, Fernando Drysdale, Don Koufax, Sandy Martinez, Ramon Hershiser, Orel Kershaw, Clayton Osteen, Claude Welch, Bob Park, Chan Ho  Shutouts: Sutton, Don	915 763 709 704 667 <b>577</b> 568 565 560
Hershiser, Orel   107	Sutton, Don Drysdale, Don Kershaw, Clayton Koufax, Sandy Osteen, Claude Valenzuela, Fernando Hershiser, Orel Martinez, Ramon Welch, Bob Hooton, Burt Losses: Sutton, Don Drysdale, Don	187 <b>169</b> 156 147 141 135 123 115 112	Games Started: Sutton, Don Drysdale, Don Kershaw, Clayton Osteen, Claude Valenzuela, Fernando Hershiser, Orel Koufax, Sandy Welch, Bob Hooton, Burt Martinez, Ramon  Strikeouts: Sutton, Don Kershaw, Clayton	533 424 <b>344</b> 335 320 309 286 267 265 262	Complete Games: Drysdale, Don Sutton, Don Koufax, Sandy Valenzuela, Fernando Osteen, Claude Hershiser, Orel Hooton, Burt Singer, Bill Podres, Johnny Welch, Bob Innings Pitched: Sutton, Don Drysdale, Don	156 156 133 107 100 65 61 52 50 47	Sutton, Don Valenzuela, Fernando Drysdale, Don Koufax, Sandy Martinez, Ramon Hershiser, Orel Kershaw, Clayton Osteen, Claude Welch, Bob Park, Chan Ho  Shutouts: Sutton, Don Drysdale, Don	915 763 709 704 667 <b>577</b> 568 565 560
Welch, Bob         86         Hershiser, Orel         1,456         Hershiser, Orel         2,180.2         Hershiser, Orel           Hooton, Burt         84         Martinez, Ramon         1,312         Koufax, Sandy         2,119.2         Welch, Bob           Koufax, Sandy         77         Welch, Bob         1,292         Hooton, Burt         1,861.0         Hooton, Burt           Martinez, Ramon         77         Nomo, Hideo         1,200         Welch, Bob         1,820.2         Martinez, Ramon           Singer, Bill         76         Park, Chan Ho         1,177         Martinez, Ramon         1,731.2         Singer, Bill           Games:         Lister Saves:         Hits:         ERA (900+ Innings):           Jansen, Kenley         301         Sutton, Don         3,291         Kershaw, Clayton         2           Sutton, Don         550         Gagné, Eric         161         Drysdale, Don         2,792         Koufax, Sandy         2           Brewer, Jim         474         Shaw, Jeff         129         Osteen, Claude         2,350         Messersmith, Andy         2           Drysdale, Don         459         Worrell, Todd         127         Valenzuela,	Sutton, Don Drysdale, Don Kershaw, Clayton Koufax, Sandy Osteen, Claude Valenzuela, Fernando Hershiser, Orel Martinez, Ramon Welch, Bob Hooton, Burt  Losses: Sutton, Don Drysdale, Don Osteen, Claude	187 169 156 147 141 135 123 115 112 181 152 126	Games Started: Sutton, Don Drysdale, Don Kershaw, Clayton Osteen, Claude Valenzuela, Fernando Hershiser, Orel Koufax, Sandy Welch, Bob Hooton, Burt Martinez, Ramon Strikeouts: Sutton, Don Kershaw, Clayton Drysdale, Don	533 424 <b>344</b> 335 320 309 286 267 265 262 2,696 <b>2,464</b> 2,283	Complete Games: Drysdale, Don Sutton, Don Koufax, Sandy Valenzuela, Fernando Osteen, Claude Hershiser, Orel Hooton, Burt Singer, Bill Podres, Johnny Welch, Bob Innings Pitched: Sutton, Don Drysdale, Don Osteen, Claude	156 156 133 107 100 65 61 52 50 47	Sutton, Don Valenzuela, Fernando Drysdale, Don Koufax, Sandy Martinez, Ramon Hershiser, Orel Kershaw, Clayton Osteen, Claude Welch, Bob Park, Chan Ho  Shutouts: Sutton, Don Drysdale, Don Koufax, Sandy	915 763 709 704 667 <b>577</b> 568 565 560
Hooton, Burt	Sutton, Don Drysdale, Don Kershaw, Clayton Koufax, Sandy Osteen, Claude Valenzuela, Fernando Hershiser, Orel Martinez, Ramon Welch, Bob Hooton, Burt  Losses: Sutton, Don Drysdale, Don Osteen, Claude Valenzuela, Fernando	187 169 156 147 141 135 123 115 112 181 152 126 116	Games Started: Sutton, Don Drysdale, Don Kershaw, Clayton Osteen, Claude Valenzuela, Fernando Hershiser, Orel Koufax, Sandy Welch, Bob Hooton, Burt Martinez, Ramon Strikeouts: Sutton, Don Kershaw, Clayton Drysdale, Don Koufax, Sandy	533 424 <b>344</b> 335 320 309 286 267 265 262 2,696 <b>2,464</b> 2,283 2,214	Complete Games: Drysdale, Don Sutton, Don Koufax, Sandy Valenzuela, Fernando Osteen, Claude Hershiser, Orel Hooton, Burt Singer, Bill Podres, Johnny Welch, Bob Innings Pitched: Sutton, Don Drysdale, Don Osteen, Claude Valenzuela, Fernando	156 156 133 107 100 65 61 52 50 47 3,816.1 3,112.1 2,397.1 2,348.2	Sutton, Don Valenzuela, Fernando Drysdale, Don Koufax, Sandy Martinez, Ramon Hershiser, Orel Kershaw, Clayton Osteen, Claude Welch, Bob Park, Chan Ho Shutouts: Sutton, Don Drysdale, Don Koufax, Sandy Osteen, Claude	915 763 709 704 667 <b>577</b> 568 565 560 52 45 38 34
Koufax, Sandy         77         Welch, Bob         1,292         Hooton, Burt         1,861.0         Hooton, Burt           Martinez, Ramon         77         Nomo, Hideo         1,200         Welch, Bob         1,820.2         Martinez, Ramon           Singer, Bill         76         Park, Chan Ho         1,177         Martinez, Ramon         1,731.2         Singer, Bill           Saves:         Hits:         ERA (900+ Innings):           Jansen, Kenley         301         Sutton, Don         3,291         Kershaw, Clayton         2           Sutton, Don         550         Gagné, Eric         161         Drysdale, Don         2,792         Koufax, Sandy         2           Brewer, Jim         474         Shaw, Jeff         129         Osteen, Claude         2,350         Messersmith, Andy         2           Drysdale, Don         459         Worrell, Todd         127         Valenzuela, Fernando         2,099         John, Tommy         2           Perranoski, Ron         457         Brewer, Jim         125         Hershiser, Orel         1,976         Drysdale, Don         2           Hough, Charlie         401         Perranoski, Ron         101         Kershaw, Clayton         1,715         Singe	Sutton, Don Drysdale, Don Kershaw, Clayton Koufax, Sandy Osteen, Claude Valenzuela, Fernando Hershiser, Orel Martinez, Ramon Welch, Bob Hooton, Burt  Losses: Sutton, Don Drysdale, Don Osteen, Claude Valenzuela, Fernando Hershiser, Orel	187 169 156 147 141 135 123 115 112 181 152 126 116 107	Games Started: Sutton, Don Drysdale, Don Kershaw, Clayton Osteen, Claude Valenzuela, Fernando Hershiser, Orel Koufax, Sandy Welch, Bob Hooton, Burt Martinez, Ramon Strikeouts: Sutton, Don Kershaw, Clayton Drysdale, Don Koufax, Sandy Valenzuela, Fernando	533 424 <b>344</b> 335 320 309 286 267 265 262 2,696 <b>2,464</b> 2,283 2,214 1,759	Complete Games: Drysdale, Don Sutton, Don Koufax, Sandy Valenzuela, Fernando Osteen, Claude Hershiser, Orel Hooton, Burt Singer, Bill Podres, Johnny Welch, Bob Innings Pitched: Sutton, Don Drysdale, Don Osteen, Claude Valenzuela, Fernando Kershaw, Clayton	156 156 133 107 100 65 61 52 50 47 3,816.1 3,112.1 2,398.2 2,274.2 2,274.2	Sutton, Don Valenzuela, Fernando Drysdale, Don Koufax, Sandy Martinez, Ramon Hershiser, Orel Kershaw, Clayton Osteen, Claude Welch, Bob Park, Chan Ho  Shutouts: Sutton, Don Drysdale, Don Koufax, Sandy Osteen, Claude Valenzuela, Fernando	915 763 709 704 667 <b>577</b> 568 565 560 52 45 38 34 29
Martinez, Ramon         77         Nomo, Hideo         1,200         Welch, Bob         1,820.2         Martinez, Ramon           Singer, Bill         76         Park, Chan Ho         1,177         Martinez, Ramon         1,731.2         Singer, Bill           Games:         Saves:         Hits:         ERA (900+ Innings):           Jansen, Kenley         301         Sutton, Don         3,291         Kershaw, Clayton         2           Sutton, Don         550         Gagné, Eric         161         Drysdale, Don         2,792         Koufax, Sandy         2           Brewer, Jim         474         Shaw, Jeff         129         Osteen, Claude         2,350         Messersmith, Andy         2           Drysdale, Don         459         Worrell, Todd         127         Valenzuela, Fernando         2,099         John, Tommy         2           Perranoski, Ron         457         Brewer, Jim         125         Hershiser, Orel         1,976         Drysdale, Don         2           Hough, Charlie         401         Perranoski, Ron         101         Kershaw, Clayton         1,715         Singer, Bill         3	Sutton, Don Drysdale, Don Kershaw, Clayton Koufax, Sandy Osteen, Claude Valenzuela, Fernando Hershiser, Orel Martinez, Ramon Welch, Bob Hooton, Burt  Losses: Sutton, Don Drysdale, Don Osteen, Claude Valenzuela, Fernando Hershiser, Orel Welch, Bob	187 169 156 147 141 135 123 115 112 181 152 126 116 107 86	Games Started: Sutton, Don Drysdale, Don Kershaw, Clayton Osteen, Claude Valenzuela, Fernando Hershiser, Orel Koufax, Sandy Welch, Bob Hooton, Burt Martinez, Ramon  Strikeouts: Sutton, Don Kershaw, Clayton Drysdale, Don Koufax, Sandy Valenzuela, Fernando Hershiser, Orel	533 424 <b>344</b> 335 320 309 286 267 265 262 2,696 <b>2,464</b> 2,283 2,214 1,759 1,456	Complete Games: Drysdale, Don Sutton, Don Koufax, Sandy Valenzuela, Fernando Osteen, Claude Hershiser, Orel Hooton, Burt Singer, Bill Podres, Johnny Welch, Bob Innings Pitched: Sutton, Don Drysdale, Don Osteen, Claude Valenzuela, Fernando Kershaw, Clayton Hershiser, Orel	156 156 133 107 100 65 61 52 50 47 3,816.1 3,112.1 2,397.1 2,348.2 2,274.2 2,180.2	Sutton, Don Valenzuela, Fernando Drysdale, Don Koufax, Sandy Martinez, Ramon Hershiser, Orel Kershaw, Clayton Osteen, Claude Welch, Bob Park, Chan Ho  Shutouts: Sutton, Don Drysdale, Don Koufax, Sandy Osteen, Claude Valenzuela, Fernando Hershiser, Orel	915 763 709 704 667 <b>577</b> 568 565 560 52 45 38 34 29 24
Games:         Saves:         Hits:         ERA (900+ Innings):           Jansen, Kenley         605         Jansen, Kenley         301         Sutton, Don         3,291         Kershaw, Clayton         2           Sutton, Don         550         Gagné, Eric         161         Drysdale, Don         2,792         Koufax, Sandy         2           Brewer, Jim         474         Shaw, Jeff         129         Osteen, Claude         2,350         Messersmith, Andy         2           Drysdale, Don         459         Worrell, Todd         127         Valenzuela, Fernando         2,099         John, Tommy         2           Perranoski, Ron         457         Brewer, Jim         125         Hershiser, Orel         1,976         Drysdale, Don         2           Hough, Charlie         401         Perranoski, Ron         101         Kershaw, Clayton         1,715         Singer, Bill         3	Sutton, Don Drysdale, Don Kershaw, Clayton Koufax, Sandy Osteen, Claude Valenzuela, Fernando Hershiser, Orel Martinez, Ramon Welch, Bob Hooton, Burt  Losses: Sutton, Don Drysdale, Don Osteen, Claude Valenzuela, Fernando Hershiser, Orel Welch, Bob Hooton, Burt	187 169 156 147 141 135 123 115 112 181 152 126 116 107 86 84	Games Started: Sutton, Don Drysdale, Don Kershaw, Clayton Osteen, Claude Valenzuela, Fernando Hershiser, Orel Koufax, Sandy Welch, Bob Hooton, Burt Martinez, Ramon Strikeouts: Sutton, Don Kershaw, Clayton Drysdale, Don Koufax, Sandy Valenzuela, Fernando Hershiser, Orel Martinez, Ramon	533 424 344 335 320 309 286 267 265 262 2,464 1,759 1,456 1,312	Complete Games: Drysdale, Don Sutton, Don Koufax, Sandy Valenzuela, Fernando Osteen, Claude Hershiser, Orel Hooton, Burt Singer, Bill Podres, Johnny Welch, Bob Innings Pitched: Sutton, Don Drysdale, Don Osteen, Claude Valenzuela, Fernando Kershaw, Clayton Hershiser, Orel Koufax, Sandy	156 156 133 107 100 65 61 52 50 47 3,816.1 3,112.1 2,397.1 2,348.2 2,274.2 2,180.2 2,119.2	Sutton, Don Valenzuela, Fernando Drysdale, Don Koufax, Sandy Martinez, Ramon Hershiser, Orel Kershaw, Clayton Osteen, Claude Welch, Bob Park, Chan Ho  Shutouts: Sutton, Don Drysdale, Don Koufax, Sandy Osteen, Claude Valenzuela, Fernando Hershiser, Orel Welch, Bob	915 763 709 704 667 <b>577</b> 568 565 560 52 45 38 34 29 24 23
Games:         Saves:         Hits:         ERA (900+ Innings):           Jansen, Kenley         301         Sutton, Don         3,291         Kershaw, Clayton         2           Sutton, Don         550         Gagné, Eric         161         Drysdale, Don         2,792         Koufax, Sandy         2           Brewer, Jim         474         Shaw, Jeff         129         Osteen, Claude         2,350         Messersmith, Andy         2           Drysdale, Don         459         Worrell, Todd         127         Valenzuela, Fernando         2,099         John, Tommy         2           Perranoski, Ron         457         Brewer, Jim         125         Hershiser, Orel         1,976         Drysdale, Don         2           Hough, Charlie         401         Perranoski, Ron         101         Kershaw, Clayton         1,715         Singer, Bill         3	Sutton, Don Drysdale, Don Kershaw, Clayton Koufax, Sandy Osteen, Claude Valenzuela, Fernando Hershiser, Orel Martinez, Ramon Welch, Bob Hooton, Burt  Losses: Sutton, Don Drysdale, Don Osteen, Claude Valenzuela, Fernando Hershiser, Orel Welch, Bob Hooton, Burt Koufax, Sandy	187 169 156 147 141 135 123 115 112 181 152 126 116 107 86 84 77	Games Started: Sutton, Don Drysdale, Don Kershaw, Clayton Osteen, Claude Valenzuela, Fernando Hershiser, Orel Koufax, Sandy Welch, Bob Hooton, Burt Martinez, Ramon Strikeouts: Sutton, Don Kershaw, Clayton Drysdale, Don Koufax, Sandy Valenzuela, Fernando Hershiser, Orel Martinez, Ramon Welch, Bob	533 424 <b>344</b> 335 320 309 286 267 265 262 2,696 <b>2,464</b> 2,283 2,214 1,759 1,456 1,312 1,292	Complete Games: Drysdale, Don Sutton, Don Koufax, Sandy Valenzuela, Fernando Osteen, Claude Hershiser, Orel Hooton, Burt Singer, Bill Podres, Johnny Welch, Bob Innings Pitched: Sutton, Don Drysdale, Don Osteen, Claude Valenzuela, Fernando Kershaw, Clayton Hershiser, Orel Koufax, Sandy Hooton, Burt	156 156 133 107 100 65 61 52 50 47 3,816.1 3,112.1 2,397.1 2,348.2 2,184.2 2,186.2	Sutton, Don Valenzuela, Fernando Drysdale, Don Koufax, Sandy Martinez, Ramon Hershiser, Orel Kershaw, Clayton Osteen, Claude Welch, Bob Park, Chan Ho  Shutouts: Sutton, Don Drysdale, Don Koufax, Sandy Osteen, Claude Valenzuela, Fernando Hershiser, Orel Welch, Bob Hooton, Burt	915 763 709 704 667 <b>577</b> 568 565 560 52 45 38 34 29 24 23 22
Jansen, Kenley         605         Jansen, Kenley         301         Sutton, Don         3,291         Kershaw, Clayton         2           Sutton, Don         550         Gagné, Eric         161         Drysdale, Don         2,792         Koufax, Sandy         2           Brewer, Jim         474         Shaw, Jeff         129         Osteen, Claude         2,350         Messersmith, Andy         2           Drysdale, Don         459         Worrell, Todd         127         Valenzuela, Fernando         2,099         John, Tommy         2           Perranoski, Ron         457         Brewer, Jim         125         Hershiser, Orel         1,976         Drysdale, Don         2           Hough, Charlie         401         Perranoski, Ron         101         Kershaw, Clayton         1,715         Singer, Bill         3	Sutton, Don Drysdale, Don Kershaw, Clayton Koufax, Sandy Osteen, Claude Valenzuela, Fernando Hershiser, Orel Martinez, Ramon Welch, Bob Hooton, Burt Losses: Sutton, Don Drysdale, Don Osteen, Claude Valenzuela, Fernando Hershiser, Orel Welch, Bob Hooton, Burt Koufax, Sandy Martinez, Ramon	187 169 156 147 141 135 123 115 112 181 152 126 116 107 86 84 77	Games Started: Sutton, Don Drysdale, Don Kershaw, Clayton Osteen, Claude Valenzuela, Fernando Hershiser, Orel Koufax, Sandy Welch, Bob Hooton, Burt Martinez, Ramon Strikeouts: Sutton, Don Kershaw, Clayton Drysdale, Don Koufax, Sandy Valenzuela, Fernando Hershiser, Orel Martinez, Ramon Welch, Bob Nomo, Hideo	533 424 344 335 320 309 286 267 265 262 2,696 2,464 2,283 2,214 1,759 1,456 1,312 1,292	Complete Games: Drysdale, Don Sutton, Don Koufax, Sandy Valenzuela, Fernando Osteen, Claude Hershiser, Orel Hooton, Burt Singer, Bill Podres, Johnny Welch, Bob Innings Pitched: Sutton, Don Drysdale, Don Osteen, Claude Valenzuela, Fernando Kershaw, Clayton Hershiser, Orel Koufax, Sandy Hooton, Burt Welch, Bob	156 156 133 107 100 65 61 52 50 47 3,816.1 3,112.1 2,397.1 2,398.2 2,180.2 2,1180.2 1,861.0 1,820.2	Sutton, Don Valenzuela, Fernando Drysdale, Don Koufax, Sandy Martinez, Ramon Hershiser, Orel Kershaw, Clayton Osteen, Claude Welch, Bob Park, Chan Ho  Shutouts: Sutton, Don Drysdale, Don Koufax, Sandy Osteen, Claude Valenzuela, Fernando Hershiser, Orel Welch, Bob Hooton, Burt Martinez, Ramon	915 763 709 704 667 <b>577</b> 568 565 560 52 45 38 34 29 24 23 22 20
Sutton, Don         550         Gagné, Eric         161         Drysdale, Don         2,792         Koufax, Sandy         2           Brewer, Jim         474         Shaw, Jeff         129         Osteen, Claude         2,350         Messersmith, Andy         2           Drysdale, Don         459         Worrell, Todd         127         Valenzuela, Fernando         2,099         John, Tommy         2           Perranoski, Ron         457         Brewer, Jim         125         Hershiser, Orel         1,976         Drysdale, Don         2           Hough, Charlie         401         Perranoski, Ron         101         Kershaw, Clayton         1,715         Singer, Bill         3	Sutton, Don Drysdale, Don Kershaw, Clayton Koufax, Sandy Osteen, Claude Valenzuela, Fernando Hershiser, Orel Martinez, Ramon Welch, Bob Hooton, Burt Losses: Sutton, Don Drysdale, Don Osteen, Claude Valenzuela, Fernando Hershiser, Orel Welch, Bob Hooton, Burt Koufax, Sandy Martinez, Ramon	187 169 156 147 141 135 123 115 112 181 152 126 116 107 86 84 77	Games Started: Sutton, Don Drysdale, Don Kershaw, Clayton Osteen, Claude Valenzuela, Fernando Hershiser, Orel Koufax, Sandy Welch, Bob Hooton, Burt Martinez, Ramon Strikeouts: Sutton, Don Kershaw, Clayton Drysdale, Don Koufax, Sandy Valenzuela, Fernando Hershiser, Orel Martinez, Ramon Welch, Bob Nomo, Hideo	533 424 344 335 320 309 286 267 265 262 2,696 2,464 2,283 2,214 1,759 1,456 1,312 1,292	Complete Games: Drysdale, Don Sutton, Don Koufax, Sandy Valenzuela, Fernando Osteen, Claude Hershiser, Orel Hooton, Burt Singer, Bill Podres, Johnny Welch, Bob Innings Pitched: Sutton, Don Drysdale, Don Osteen, Claude Valenzuela, Fernando Kershaw, Clayton Hershiser, Orel Koufax, Sandy Hooton, Burt Welch, Bob	156 156 133 107 100 65 61 52 50 47 3,816.1 3,112.1 2,397.1 2,398.2 2,180.2 2,1180.2 1,861.0 1,820.2	Sutton, Don Valenzuela, Fernando Drysdale, Don Koufax, Sandy Martinez, Ramon Hershiser, Orel Kershaw, Clayton Osteen, Claude Welch, Bob Park, Chan Ho  Shutouts: Sutton, Don Drysdale, Don Koufax, Sandy Osteen, Claude Valenzuela, Fernando Hershiser, Orel Welch, Bob Hooton, Burt Martinez, Ramon	915 763 709 704 667 <b>577</b> 568 565 560 52 45 38 34 29 24 23 22
Brewer, Jim         474         Shaw, Jeff         129         Osteen, Claude         2,350         Messersmith, Andy         2           Drysdale, Don         459         Worrell, Todd         127         Valenzuela, Fernando         2,099         John, Tommy         2           Perranoski, Ron         457         Brewer, Jim         125         Hershiser, Orel         1,976         Drysdale, Don         2           Hough, Charlie         401         Perranoski, Ron         101         Kershaw, Clayton         1,715         Singer, Bill         3	Sutton, Don Drysdale, Don Kershaw, Clayton Koufax, Sandy Osteen, Claude Valenzuela, Fernando Hershiser, Orel Martinez, Ramon Welch, Bob Hooton, Burt Losses: Sutton, Don Drysdale, Don Osteen, Claude Valenzuela, Fernando Hershiser, Orel Welch, Bob Hooton, Burt Koufax, Sandy Martinez, Ramon Singer, Bill Games:	187 169 156 147 141 135 123 115 112 181 152 126 116 107 86 84 77 77	Games Started: Sutton, Don Drysdale, Don Kershaw, Clayton Osteen, Claude Valenzuela, Fernando Hershiser, Orel Koufax, Sandy Welch, Bob Hooton, Burt Martinez, Ramon Strikeouts: Sutton, Don Kershaw, Clayton Drysdale, Don Koufax, Sandy Valenzuela, Fernando Hershiser, Orel Martinez, Ramon Welch, Bob Nomo, Hideo Park, Chan Ho Saves:	533 424 344 335 320 309 286 267 265 262 2,896 2,283 2,214 1,759 1,456 1,312 1,292 1,200 1,177	Complete Games: Drysdale, Don Sutton, Don Koufax, Sandy Valenzuela, Fernando Osteen, Claude Hershiser, Orel Hooton, Burt Singer, Bill Podres, Johnny Welch, Bob Innings Pitched: Sutton, Don Drysdale, Don Osteen, Claude Valenzuela, Fernando Kershaw, Clayton Hershiser, Orel Koufax, Sandy Hooton, Burt Welch, Bob Martinez, Ramon Hits:	156 156 133 107 100 65 61 52 50 47 3,816.1 3,112.1 2,397.1 2,348.2 2,1180.2 2,119.2 1,861.0 1,820.2 1,731.2	Sutton, Don Valenzuela, Fernando Drysdale, Don Koufax, Sandy Martinez, Ramon Hershiser, Orel Kershaw, Clayton Osteen, Claude Welch, Bob Park, Chan Ho  Shutouts: Sutton, Don Drysdale, Don Koufax, Sandy Osteen, Claude Valenzuela, Fernando Hershiser, Orel Welch, Bob Hooton, Burt Martinez, Ramon Singer, Bill  ERA (900+ Innings):	915 763 709 704 667 <b>577</b> 568 565 560 52 45 38 34 29 24 23 22 20 18
Drysdale, Don459Worrell, Todd127Valenzuela, Fernando2,099John, Tommy2Perranoski, Ron457Brewer, Jim125Hershiser, Orel1,976Drysdale, Don2Hough, Charlie401Perranoski, Ron101 <b>Kershaw, Clayton</b> 1,715Singer, Bill3	Sutton, Don Drysdale, Don Kershaw, Clayton Koufax, Sandy Osteen, Claude Valenzuela, Fernando Hershiser, Orel Martinez, Ramon Welch, Bob Hooton, Burt  Losses: Sutton, Don Drysdale, Don Osteen, Claude Valenzuela, Fernando Hershiser, Orel Welch, Bob Hooton, Burt Koufax, Sandy Martinez, Ramon Singer, Bill  Games: Jansen, Kenley	187 169 156 147 141 135 123 115 112 181 152 126 116 107 86 84 77 76	Games Started: Sutton, Don Drysdale, Don Kershaw, Clayton Osteen, Claude Valenzuela, Fernando Hershiser, Orel Koufax, Sandy Welch, Bob Hooton, Burt Martinez, Ramon  Strikeouts: Sutton, Don Kershaw, Clayton Drysdale, Don Koufax, Sandy Valenzuela, Fernando Hershiser, Orel Martinez, Ramon Welch, Bob Nomo, Hideo Park, Chan Ho  Saves: Jansen, Kenley	533 424 344 335 320 309 286 267 265 262 2,696 2,464 1,759 1,456 1,312 1,292 1,200 1,177	Complete Games: Drysdale, Don Sutton, Don Koufax, Sandy Valenzuela, Fernando Osteen, Claude Hershiser, Orel Hooton, Burt Singer, Bill Podres, Johnny Welch, Bob Innings Pitched: Sutton, Don Drysdale, Don Osteen, Claude Valenzuela, Fernando Kershaw, Clayton Hershiser, Orel Koufax, Sandy Hooton, Burt Welch, Bob Martinez, Ramon  Hits: Sutton, Don	156 156 133 107 100 65 61 52 50 47 3,816.1 3,112.1 2,397.1 2,348.2 2,1274.2 2,180.2 2,119.2 1,820.0 1,820.2 1,731.2	Sutton, Don Valenzuela, Fernando Drysdale, Don Koufax, Sandy Martinez, Ramon Hershiser, Orel Kershaw, Clayton Osteen, Claude Welch, Bob Park, Chan Ho  Shutouts: Sutton, Don Drysdale, Don Koufax, Sandy Osteen, Claude Valenzuela, Fernando Hershiser, Orel Welch, Bob Hooton, Burt Martinez, Ramon Singer, Bill  ERA (900+ Innings): Kershaw, Clayton	915 763 709 704 667 <b>577</b> 568 565 560 52 45 38 34 29 24 23 22 20 18
Perranoski, Ron         457         Brewer, Jim         125         Hershiser, Orel         1,976         Drysdale, Don         2           Hough, Charlie         401         Perranoski, Ron         101 <b>Kershaw, Clayton 1,715</b> Singer, Bill         3	Sutton, Don Drysdale, Don Kershaw, Clayton Koufax, Sandy Osteen, Claude Valenzuela, Fernando Hershiser, Orel Martinez, Ramon Welch, Bob Hooton, Burt  Losses: Sutton, Don Drysdale, Don Osteen, Claude Valenzuela, Fernando Hershiser, Orel Welch, Bob Hooton, Burt Koufax, Sandy Martinez, Ramon Singer, Bill  Games: Jansen, Kenley Sutton, Don	187 169 156 147 141 135 123 115 112 181 152 126 116 107 86 84 77 77 76	Games Started: Sutton, Don Drysdale, Don Kershaw, Clayton Osteen, Claude Valenzuela, Fernando Hershiser, Orel Koufax, Sandy Welch, Bob Hooton, Burt Martinez, Ramon Strikeouts: Sutton, Don Kershaw, Clayton Drysdale, Don Koufax, Sandy Valenzuela, Fernando Hershiser, Orel Martinez, Ramon Welch, Bob Nomo, Hideo Park, Chan Ho Saves: Jansen, Kenley Gagné, Eric	533 424 344 335 320 309 286 267 265 262 2.696 2,464 1,759 1,456 1,312 1,292 1,200 1,177	Complete Games: Drysdale, Don Sutton, Don Koufax, Sandy Valenzuela, Fernando Osteen, Claude Hershiser, Orel Hooton, Burt Singer, Bill Podres, Johnny Welch, Bob Innings Pitched: Sutton, Don Drysdale, Don Osteen, Claude Valenzuela, Fernando Kershaw, Clayton Hershiser, Orel Koufax, Sandy Hooton, Burt Welch, Bob Martinez, Ramon  Hits: Sutton, Don Drysdale, Don	156 156 133 107 100 65 61 52 50 47 3,816.1 3,112.1 2,397.1 2,348.2 2,274.2 2,180.2 1,180.2 1,80.2 1,731.2	Sutton, Don Valenzuela, Fernando Drysdale, Don Koufax, Sandy Martinez, Ramon Hershiser, Orel Kershaw, Clayton Osteen, Claude Welch, Bob Park, Chan Ho  Shutouts: Sutton, Don Drysdale, Don Koufax, Sandy Osteen, Claude Valenzuela, Fernando Hershiser, Orel Welch, Bob Hooton, Burt Martinez, Ramon Singer, Bill  ERA (900+Innings): Kershaw, Clayton Koufax, Sandy	915 763 709 704 667 <b>577</b> 568 565 560 52 45 38 34 29 24 23 22 20 18
Perranoski, Ron457Brewer, Jim125Hershiser, Orel1,976Drysdale, Don2Hough, Charlie401Perranoski, Ron101Kershaw, Clayton1,715Singer, Bill3	Sutton, Don Drysdale, Don Kershaw, Clayton Koufax, Sandy Osteen, Claude Valenzuela, Fernando Hershiser, Orel Martinez, Ramon Welch, Bob Hooton, Burt  Losses: Sutton, Don Drysdale, Don Osteen, Claude Valenzuela, Fernando Hershiser, Orel Welch, Bob Hooton, Burt Koufax, Sandy Martinez, Ramon Singer, Bill  Games: Jansen, Kenley Sutton, Don	187 169 156 147 141 135 123 115 112 181 152 126 116 107 86 84 77 77 76	Games Started: Sutton, Don Drysdale, Don Kershaw, Clayton Osteen, Claude Valenzuela, Fernando Hershiser, Orel Koufax, Sandy Welch, Bob Hooton, Burt Martinez, Ramon Strikeouts: Sutton, Don Kershaw, Clayton Drysdale, Don Koufax, Sandy Valenzuela, Fernando Hershiser, Orel Martinez, Ramon Welch, Bob Nomo, Hideo Park, Chan Ho Saves: Jansen, Kenley Gagné, Eric Shaw, Jeff	533 424 344 335 320 309 286 267 265 262 2,696 2,464 2,283 2,214 1,759 1,456 1,312 1,292 1,200 1,177	Complete Games: Drysdale, Don Sutton, Don Koufax, Sandy Valenzuela, Fernando Osteen, Claude Hershiser, Orel Hooton, Burt Singer, Bill Podres, Johnny Welch, Bob Innings Pitched: Sutton, Don Drysdale, Don Osteen, Claude Valenzuela, Fernando Kershaw, Clayton Hershiser, Orel Koufax, Sandy Hooton, Burt Welch, Bob Martinez, Ramon  Hits: Sutton, Don Drysdale, Don	156 156 133 107 100 65 61 52 50 47 3,816.1 3,112.1 2,397.1 2,348.2 2,274.2 2,180.2 1,180.2 1,80.2 1,731.2	Sutton, Don Valenzuela, Fernando Drysdale, Don Koufax, Sandy Martinez, Ramon Hershiser, Orel Kershaw, Clayton Osteen, Claude Welch, Bob Park, Chan Ho  Shutouts: Sutton, Don Drysdale, Don Koufax, Sandy Osteen, Claude Valenzuela, Fernando Hershiser, Orel Welch, Bob Hooton, Burt Martinez, Ramon Singer, Bill  ERA (900+ Innings): Kershaw, Clayton Koufax, Sandy Messersmith, Andy	915 763 709 704 667 <b>577</b> 568 565 560 52 45 38 34 29 24 23 22 20 18
Hough, Charlie 401 Perranoski, Ron 101 <b>Kershaw, Clayton 1,715</b> Singer, Bill 3	Sutton, Don Drysdale, Don Kershaw, Clayton Koufax, Sandy Osteen, Claude Valenzuela, Fernando Hershiser, Orel Martinez, Ramon Welch, Bob Hooton, Burt  Losses: Sutton, Don Drysdale, Don Osteen, Claude Valenzuela, Fernando Hershiser, Orel Welch, Bob Hooton, Burt Koufax, Sandy Martinez, Ramon Singer, Bill  Games: Jansen, Kenley Sutton, Don Brewer, Jim	187 169 156 147 141 135 123 115 112  181 152 126 107 86 84 77 77 76  605 550 474	Games Started: Sutton, Don Drysdale, Don Kershaw, Clayton Osteen, Claude Valenzuela, Fernando Hershiser, Orel Koufax, Sandy Welch, Bob Hooton, Burt Martinez, Ramon Strikeouts: Sutton, Don Kershaw, Clayton Drysdale, Don Koufax, Sandy Valenzuela, Fernando Hershiser, Orel Martinez, Ramon Welch, Bob Nomo, Hideo Park, Chan Ho Saves: Jansen, Kenley Gagné, Eric Shaw, Jeff	533 424 344 335 320 309 286 267 265 262 2,696 2,464 2,283 2,214 1,759 1,456 1,312 1,292 1,200 1,177	Complete Games: Drysdale, Don Sutton, Don Koufax, Sandy Valenzuela, Fernando Osteen, Claude Hershiser, Orel Hooton, Burt Singer, Bill Podres, Johnny Welch, Bob Innings Pitched: Sutton, Don Drysdale, Don Osteen, Claude Valenzuela, Fernando Kershaw, Clayton Hershiser, Orel Koufax, Sandy Hooton, Burt Welch, Bob Martinez, Ramon  Hits: Sutton, Don Drysdale, Don Osteen, Claude	156 156 133 107 100 65 61 52 50 47 3.816.1 3,112.1 2,348.2 2,1274.2 2,180.2 2,190.2 1,186.0 1,820.2 1,731.2	Sutton, Don Valenzuela, Fernando Drysdale, Don Koufax, Sandy Martinez, Ramon Hershiser, Orel Kershaw, Clayton Osteen, Claude Welch, Bob Park, Chan Ho  Shutouts: Sutton, Don Drysdale, Don Koufax, Sandy Osteen, Claude Valenzuela, Fernando Hershiser, Orel Welch, Bob Hooton, Burt Martinez, Ramon Singer, Bill  ERA (900+ Innings): Kershaw, Clayton Koufax, Sandy Messersmith, Andy	915 763 709 704 667 <b>577</b> 568 565 560 52 45 38 34 29 24 23 22 20 18
	Sutton, Don Drysdale, Don Kershaw, Clayton Koufax, Sandy Osteen, Claude Valenzuela, Fernando Hershiser, Orel Martinez, Ramon Welch, Bob Hooton, Burt  Losses: Sutton, Don Drysdale, Don Osteen, Claude Valenzuela, Fernando Hershiser, Orel Welch, Bob Hooton, Burt Koufax, Sandy Martinez, Ramon Singer, Bill  Games: Jansen, Kenley Sutton, Don Brewer, Jim Drysdale, Don	187 169 156 147 141 135 123 115 112  181 152 126 116 107 86 84 77 76  605 550 474 459	Cames Started: Sutton, Don Drysdale, Don Kershaw, Clayton Osteen, Claude Valenzuela, Fernando Hershiser, Orel Koufax, Sandy Welch, Bob Hooton, Burt Martinez, Ramon  Strikeouts: Sutton, Don Kershaw, Clayton Drysdale, Don Koufax, Sandy Valenzuela, Fernando Hershiser, Orel Martinez, Ramon Welch, Bob Nomo, Hideo Park, Chan Ho  Saves: Jansen, Kenley Gagné, Eric Shaw, Jeff Worrell, Todd	533 424 344 335 320 309 286 267 265 262 2,696 2,464 1,759 1,456 1,312 1,292 1,200 1,177 161 161 162 163 163 163 163 164 165 165 165 165 165 165 165 165 165 165	Complete Games: Drysdale, Don Sutton, Don Koufax, Sandy Valenzuela, Fernando Osteen, Claude Hershiser, Orel Hooton, Burt Singer, Bill Podres, Johnny Welch, Bob Innings Pitched: Sutton, Don Drysdale, Don Osteen, Claude Valenzuela, Fernando Kershaw, Clayton Hershiser, Orel Koufax, Sandy Hooton, Burt Welch, Bob Martinez, Ramon  Hits: Sutton, Don Drysdale, Don Osteen, Claude Valenzuela, Fernando	156 156 133 107 100 65 61 52 50 47 3,816.1 3,112.1 2,397.1 2,348.2 2,180.2 2,190.2 1,861.0 1,820.2 1,731.2	Sutton, Don Valenzuela, Fernando Drysdale, Don Koufax, Sandy Martinez, Ramon Hershiser, Orel Kershaw, Clayton Osteen, Claude Welch, Bob Park, Chan Ho  Shutouts: Sutton, Don Drysdale, Don Koufax, Sandy Osteen, Claude Valenzuela, Fernando Hershiser, Orel Welch, Bob Hooton, Burt Martinez, Ramon Singer, Bill  ERA (900+ Innings): Kershaw, Clayton Koufax, Sandy Messersmith, Andy John, Tommy	915 763 709 704 667 <b>577</b> 568 565 560 52 45 38 29 24 23 22 20 18
	Sutton, Don Drysdale, Don Kershaw, Clayton Koufax, Sandy Osteen, Claude Valenzuela, Fernando Hershiser, Orel Martinez, Ramon Welch, Bob Hooton, Burt  Losses: Sutton, Don Drysdale, Don Osteen, Claude Valenzuela, Fernando Hershiser, Orel Welch, Bob Hooton, Burt Koufax, Sandy Martinez, Ramon Singer, Bill  Games: Jansen, Kenley Sutton, Don Brewer, Jim Drysdale, Don Perranoski, Ron	187 169 156 147 141 135 123 115 112  181 152 126 116 107 86 84 77 76  605 550 474 459 457	Games Started: Sutton, Don Drysdale, Don Kershaw, Clayton Osteen, Claude Valenzuela, Fernando Hershiser, Orel Koufax, Sandy Welch, Bob Hooton, Burt Martinez, Ramon  Strikeouts: Sutton, Don Kershaw, Clayton Drysdale, Don Koufax, Sandy Valenzuela, Fernando Hershiser, Orel Martinez, Ramon Welch, Bob Nomo, Hideo Park, Chan Ho  Saves: Jansen, Kenley Gagné, Eric Shaw, Jeff Worrell, Todd Brewer, Jim	533 424 344 335 320 309 286 267 265 262 2,696 2,283 2,214 1,759 1,456 1,312 1,292 1,292 1,200 1,177	Complete Games: Drysdale, Don Sutton, Don Koufax, Sandy Valenzuela, Fernando Osteen, Claude Hershiser, Orel Hooton, Burt Singer, Bill Podres, Johnny Welch, Bob  Innings Pitched: Sutton, Don Drysdale, Don Osteen, Claude Valenzuela, Fernando Kershaw, Clayton Hershiser, Orel Koufax, Sandy Hooton, Burt Welch, Bob Martinez, Ramon  Hits: Sutton, Don Drysdale, Don Osteen, Claude Valenzuela, Fernando Hershiser, Orel	156 156 133 107 100 65 61 52 50 47 3,816.1 2,397.1 2,348.2 2,274.2 2,180.2 1,861.0 1,820.2 1,731.2	Sutton, Don Valenzuela, Fernando Drysdale, Don Koufax, Sandy Martinez, Ramon Hershiser, Orel Kershaw, Clayton Osteen, Claude Welch, Bob Park, Chan Ho  Shutouts: Sutton, Don Drysdale, Don Koufax, Sandy Osteen, Claude Valenzuela, Fernando Hershiser, Orel Welch, Bob Hooton, Burt Martinez, Ramon Singer, Bill  ERA (900+ Innings): Kershaw, Clayton Koufax, Sandy Messersmith, Andy John, Tommy Drysdale, Don	915 763 709 704 667 <b>577</b> 568 565 560 52 45 38 34 29 24 23 22 20 18 <b>2.44</b> 2.64 2.64 2.97 2.98
	Sutton, Don Drysdale, Don Kershaw, Clayton Koufax, Sandy Osteen, Claude Valenzuela, Fernando Hershiser, Orel Martinez, Ramon Welch, Bob Hooton, Burt  Losses: Sutton, Don Drysdale, Don Osteen, Claude Valenzuela, Fernando Hershiser, Orel Welch, Bob Hooton, Burt Koufax, Sandy Martinez, Ramon Singer, Bill  Games: Jansen, Kenley Sutton, Don Brewer, Jim Drysdale, Don Perranoski, Ron Hough, Charlie	187 169 156 147 141 135 123 115 112 181 152 126 116 107 86 84 77 77 76 605 550 474 459 457 401	Games Started: Sutton, Don Drysdale, Don Kershaw, Clayton Osteen, Claude Valenzuela, Fernando Hershiser, Orel Koufax, Sandy Welch, Bob Hooton, Burt Martinez, Ramon  Strikeouts: Sutton, Don Kershaw, Clayton Drysdale, Don Koufax, Sandy Valenzuela, Fernando Hershiser, Orel Martinez, Ramon Welch, Bob Nomo, Hideo Park, Chan Ho  Saves: Jansen, Kenley Gagné, Eric Shaw, Jeff Worrell, Todd Brewer, Jim Perranoski, Ron	533 424 344 335 320 309 286 267 265 262 2,464 2,283 2,214 1,759 1,456 1,312 1,292 1,200 1,177 301 161 129 127 125 101	Complete Games: Drysdale, Don Sutton, Don Koufax, Sandy Valenzuela, Fernando Osteen, Claude Hershiser, Orel Hooton, Burt Singer, Bill Podres, Johnny Welch, Bob Innings Pitched: Sutton, Don Drysdale, Don Osteen, Claude Valenzuela, Fernando Kershaw, Clayton Hershiser, Orel Koufax, Sandy Hooton, Burt Welch, Bob Martinez, Ramon  Hits: Sutton, Don Drysdale, Don Osteen, Claude Valenzuela, Fernando Hershiser, Orel Kershaw, Clayton	156 156 133 107 100 65 61 52 50 47 3,816.1 3,112.1 2,348.2 2,124.2 2,180.2 2,192.2 1,861.0 1,820.2 1,731.2	Sutton, Don Valenzuela, Fernando Drysdale, Don Koufax, Sandy Martinez, Ramon Hershiser, Orel Kershaw, Clayton Osteen, Claude Welch, Bob Park, Chan Ho  Shutouts: Sutton, Don Drysdale, Don Koufax, Sandy Osteen, Claude Valenzuela, Fernando Hershiser, Orel Welch, Bob Hooton, Burt Martinez, Ramon Singer, Bill  ERA (900+ Innings): Kershaw, Clayton Koufax, Sandy Messersmith, Andy John, Tommy Drysdale, Don Singer, Bill	915 763 709 704 667 <b>577</b> 568 565 560 52 45 34 29 24 23 22 20 18 <b>2.44</b> 2.67 2.97 2.98 3.03
	Sutton, Don Drysdale, Don Kershaw, Clayton Koufax, Sandy Osteen, Claude Valenzuela, Fernando Hershiser, Orel Martinez, Ramon Welch, Bob Hooton, Burt  Losses: Sutton, Don Drysdale, Don Osteen, Claude Valenzuela, Fernando Hershiser, Orel Welch, Bob Hooton, Burt Koufax, Sandy Martinez, Ramon Singer, Bill  Games: Jansen, Kenley Sutton, Don Berven, Jim Drysdale, Don Perranoski, Ron Hoough, Charlie Broxton, Jonathan	187 169 156 147 141 135 123 115 112  181 152 126 116 107 86 84 77 76  605 550 474 459 457 401 386	Games Started: Sutton, Don Drysdale, Don Kershaw, Clayton Osteen, Claude Valenzuela, Fernando Hershiser, Orel Koufax, Sandy Welch, Bob Hooton, Burt Martinez, Ramon  Strikeouts: Sutton, Don Kershaw, Clayton Drysdale, Don Koufax, Sandy Valenzuela, Fernando Hershiser, Orel Martinez, Ramon Welch, Bob Nomo, Hideo Park, Chan Ho  Saves: Jansen, Kenley Gagné, Eric Shaw, Jeff Worrell, Todd Brewer, Jim Perranoski, Ron Howell, Jay	533 424 344 335 320 309 286 267 265 262 2,696 2,464 1,759 1,456 1,312 1,292 1,200 1,177 301 161 129 127 125 101 85	Complete Games: Drysdale, Don Sutton, Don Koufax, Sandy Valenzuela, Fernando Osteen, Claude Hershiser, Orel Hooton, Burt Singer, Bill Podres, Johnny Welch, Bob Innings Pitched: Sutton, Don Drysdale, Don Osteen, Claude Valenzuela, Fernando Kershaw, Clayton Hershiser, Orel Koufax, Sandy Hooton, Burt Welch, Bob Martinez, Ramon  Hits: Sutton, Don Drysdale, Don Osteen, Claude Valenzuela, Fernando Hershiser, Orel Kershaw, Clayton Hooton, Burt Welch, Bob Martinez, Ramon	156 156 156 133 107 100 65 61 52 50 47 3,816.1 3,112.1 2,397.1 2,398.2 2,180.2 2,180.2 2,180.2 1,820.2 1,731.2	Sutton, Don Valenzuela, Fernando Drysdale, Don Koufax, Sandy Martinez, Ramon Hershiser, Orel Kershaw, Clayton Osteen, Claude Welch, Bob Park, Chan Ho  Shutouts: Sutton, Don Drysdale, Don Koufax, Sandy Osteen, Claude Valenzuela, Fernando Hershiser, Orel Welch, Bob Hooton, Burt Martinez, Ramon Singer, Bill  ERA (900+ Innings): Kershaw, Clayton Koufax, Sandy Messersmith, Andy John, Tommy Drysdale, Don Singer, Bill Osteen, Claude	915 763 709 704 667 <b>577</b> 568 565 560 52 45 38 34 29 24 23 22 20 18 <b>2.44</b> 2.67 2.97 2.98 3.09
Koufax, Sandy 335 Niedenfuer, Tom 64 Martinez, Ramon 1,518 Hershiser, Orel	Sutton, Don Drysdale, Don Kershaw, Clayton Koufax, Sandy Osteen, Claude Valenzuela, Fernando Hershiser, Orel Martinez, Ramon Welch, Bob Hooton, Burt  Losses: Sutton, Don Drysdale, Don Osteen, Claude Valenzuela, Fernando Hershiser, Orel Welch, Bob Hooton, Burt Koufax, Sandy Martinez, Ramon Singer, Bill  Games: Jansen, Kenley Sutton, Don Brewer, Jim Drysdale, Don Perranoski, Ron Hough, Charlie	187 169 156 147 141 135 123 115 112 181 152 126 116 107 86 84 77 77 76 605 550 474 459 457 401	Games Started: Sutton, Don Drysdale, Don Kershaw, Clayton Osteen, Claude Valenzuela, Fernando Hershiser, Orel Koufax, Sandy Welch, Bob Hooton, Burt Martinez, Ramon  Strikeouts: Sutton, Don Kershaw, Clayton Drysdale, Don Koufax, Sandy Valenzuela, Fernando Hershiser, Orel Martinez, Ramon Welch, Bob Nomo, Hideo Park, Chan Ho  Saves: Jansen, Kenley Gagné, Eric Shaw, Jeff Worrell, Todd Brewer, Jim Perranoski, Ron	533 424 344 335 320 309 286 267 265 262 2,464 2,283 2,214 1,759 1,456 1,312 1,292 1,200 1,177 301 161 129 127 125 101	Complete Games: Drysdale, Don Sutton, Don Koufax, Sandy Valenzuela, Fernando Osteen, Claude Hershiser, Orel Hooton, Burt Singer, Bill Podres, Johnny Welch, Bob Innings Pitched: Sutton, Don Drysdale, Don Osteen, Claude Valenzuela, Fernando Kershaw, Clayton Hershiser, Orel Koufax, Sandy Hooton, Burt Welch, Bob Martinez, Ramon  Hits: Sutton, Don Drysdale, Don Osteen, Claude Valenzuela, Fernando Hershiser, Orel Kershaw, Clayton	156 156 133 107 100 65 61 52 50 47 3,816.1 3,112.1 2,348.2 2,124.2 2,180.2 2,192.2 1,861.0 1,820.2 1,731.2	Sutton, Don Valenzuela, Fernando Drysdale, Don Koufax, Sandy Martinez, Ramon Hershiser, Orel Kershaw, Clayton Osteen, Claude Welch, Bob Park, Chan Ho  Shutouts: Sutton, Don Drysdale, Don Koufax, Sandy Osteen, Claude Valenzuela, Fernando Hershiser, Orel Welch, Bob Hooton, Burt Martinez, Ramon Singer, Bill  ERA (900+ Innings): Kershaw, Clayton Koufax, Sandy Messersmith, Andy John, Tommy Drysdale, Don Singer, Bill	915 763 709 704 667 <b>577</b> 568 565 560 52 45 34 29 24 23 22 20 18 <b>2.44</b> 2.67 2.97 2.98 3.03

Brooklyn/Los Angeles Sing	gle-Season Top 10 - Batting
---------------------------	-----------------------------

		Brooklyn/Lo	s Angeles Single-	Season Top	10 -	Batting	
At-E	lats:		Doubles:		Wai	ks:	
1.	Wills, Maury	695 (1962)	1. Frederick, John	52 (1929)	1.	Stanky, Eddie	148 (1945)
2.	Izturis, Cesar	670 (2004)	2. Green, Shawn	49 (2003)	2.	Stanky, Eddie	137 (1946)
3.	Pierre, Juan	668 (2007)	3. Herman, Babe	48 (1930)	3.	Camilli, Dolph	119 (1938)
4.	Furillo, Carl	667 (1951)	<ol><li>Parker, Wes</li></ol>	47 (1970)	4.	Reese, Pee Wee	116 (1949)
5.	Davis, Tommy	665 (1962)	<ol><li>Frederick, John</li></ol>	44 (1930)	5.	Galan, Augie	114 (1945)
6.	Garvey, Steve	659 (1975)	Green, Shawn	44 (2000)	6.	Camilli, Dolph	110 (1939)
7.	Garvey, Steve	658 (1980)	Seager, Corey	44 (2019)		Wynn, Jimmy	110 (1975)
8.	Furcal, Rafael	654 (2006)	8. Herman, Babe	43 (1931)	8.	Butler, Brett	108 (1991)
9.	Olson, Ivy	652 (1921)	Galan, Augie	43 (1944)	10	Wynn, Jimmy	108 (1974)
10.	Wills, Maury	650 (1965)	Sax, Steve	43 (1986)	10.	Hodges, Gil	107 (1952)
Plat	e Appearances:		Triples:		Sluc	gging Percentage:	
	Wills, Maury	759 (1962)	<ol> <li>Treadway, George</li> </ol>	26 (1894)	1.		.678 (1930)
2.	Reese, Pee Wee	743 (1949)	<ol><li>Myers, Hy</li></ol>	22 (1920)	2.	Snider, Duke	.647 (1954)
3.	Furcal, Rafael	736 (2006)	<ol><li>Brouthers, Dan</li></ol>	20 (1892)	3.	Sheffield, Gary	.643 (2000)
4.		730 (1991)	Corcoran, Tom	20 (1894)	4.	Piazza, Mike	.638 (1997)
	Pierre, Juan	729 (2007)	5. Sheckard, Jimmy	19 (1901)	5.		.629 (2004)
	Izturis, Cesar	728 (2004)	6. Burns, Oyster	18 (1892)	_	Bellinger, Cody	.629 (2019)
7.	Lopes, Davey	726 (1975)	Lumley, Harry 8. Kelley, Joe	18 (1904) 17 (1900)	7.	,	.628 (1955)
0	Stanky, Eddie	726 (1945)	Reiser, Pete	17 (1941)	8. 9.	Snider, Duke	.627 (1953)
9. 10.	Furillo, Carl Butler, Brett	724 (1951) 716 (1993)	Gilliam, Jim	17 (1953)	10.	Herman, Babe Campanella, Roy	.612 (1929) .611 (1953)
10.	butter, brett	710 (1995)	Omidin, sim	17 (1000)	10.	Carripariella, Roy	.011 (1933)
Run	s:		Home Runs:		On-	Base Percentage:	
1.	Collins, Hub	148 (1890)	<ol> <li>Green, Shawn</li> </ol>	49 (2001)	1.	Herman, Babe	.455 (1930)
2.	Herman, Babe	143 (1930)	2. Beltre, Adrian	48 (2004)	2.	Fournier, Jack	.440 (1952)
3.	Griffin, Mike	140 (1895)	3. Bellinger, Cody	47 (2019)	3.		.438 (1949)
_	Keeler, Willie	140 (1899)	<ol> <li>Snider, Duke Sheffield, Gary</li> </ol>	43 (1956) 43 (2000)		Moon, Wally	.438 (1960)
5.		136 (1897)	6. Snider, Duke	42 (1953)	0	Sheffield, Gary	.438 (2000)
0. 7.	Daly, Tom Jones, Fielder	135 (1894) 134 (1897)	Hodges, Gil	42 (1954)	6.	Herman, Babe Stanky, Eddie	.436 (1929) .436 (1946)
7. 8.	Reese, Pee Wee	132 (1949)	Snider, Duke	42 (1955)		Robinson, Jackie	.436 (1951)
O.	Snider, Duke	132 (1953)	Green, Shawn	42 (2002)	9.	Walker, Dixie	.434 (1944)
10.	Wills, Maury	130 (1962)	10. Campanella, Roy	41 (1953)	10.	Smith, Reggie	.432 (1977)
Hits			RBI: 1. Davis, Tommy	153 (1962)		a-Base Hits:	
	Herman, Babe	241 (1930)	Campanella, Roy	142 (1953)		Herman, Babe	94 (1930)
2. 3.	Davis, Tommy	230 (1962)	Snider, Duke	136 (1955)	2.	Snider, Duke	89 (1954)
	Wheat, Zack O'doul, Lefty	221 (1925) 219 (1932)	4. Fournier, Jack	130 (1925)	٥.	Snider, Duke Green, Shawn	84 (1953) 84 (2001)
	Herman, Babe	217 (1929)	Herman, Babe	130 (1930)		Bellinger, Cody	84 (2019)
6.		215 (1899)	Hodges, Gil	130 (1954)	6	Frederick, John	82 (1929)
7.		212 (1924)	Snider, Duke	130 (1954)	0.	Snider, Duke	82 (1955)
8.	Garvey, Steve	210 (1975)	<ol><li>Burns, Oyster</li></ol>	128 (1890)	8.		80 (2004)
	Sax, Steve	210 (1986)	9. Wright, Glenn	126 (1930)	9.	Snider, Duke	78 (1956)
10.	Keeler, Willie	209 (1901)	Snider, Duke	126 (1953)	10.	Mondesi, Raul	77 (1997)
		. (0)	Kemp, Matt	126 (2011)		Herman, Babe	77 (1931)
	ting Average: (3.1 P		Total Bases:		Dime	ch-Hits:	
1. 2.		.393 (1930) .381 (1929)	1. Herman, Babe	416 (1930)	1.	Hansen, Dave	18 (1993)
3.	Keeler, Willie	.377 (1899)	2. Snider, Duke	378 (1954)	2.	Webster, Mitch	17 (1992)
	Wheat, Zack	.375 (1924)	<ol><li>Beltre, Adrian</li></ol>	376 (2004)	3.	Gautreaux, Sid	16 (1936)
	Keeler, Willie	.368 (1900)	<ol><li>Snider, Duke</li></ol>	370 (1953)	4.	Mota, Manny	15 (1974)
	O'doul, Lefty	.368 (1932)	Green, Shawn	370 (2001)		Goodson, Ed	15 (1976)
7.	Piazza, Mike	.362 (1997)	6. Davis, Tommy	356 (1962)		Mota, Manny	15 (1979)
8.	Burns, Oyster	.361 (1894)	7. Piazza, Mike 8. Kemp, Matt	355 (1997) 353 (2011)		Hansen, Dave	15 (2000)
9.	Wheat, Zack	.359 (1925)	9. Bellinger, Cody	<b>351 (2019)</b>		Saenz, Olmedo	15 (2004)
10.	Walker, Dixie	.357 (1944)	10. Herman, Babe	348 (1929)	10.	Saenz, Olmedo Mota, Manny	15 (2006) 14 (1977)
Sinc	iles:			, ,	10.	Whitfield, Terry	14 (1985)
	Keeler, Willie	187 (1899)	Stolen Bases:			Hatcher, Mickey	14 (1990)
	Keeler, Willie	179 (1900)	Wills, Maury     Wills, Maury	104 (1962)		Saenz, Olmedo	14 (2007)
	Wills, Maury	179 (1962)	<ol> <li>Wills, Maury</li> <li>Ward, Monte</li> </ol>	94 (1965)		Young, Delwyn	14 (2008)
4.		176 (1901)	<ol> <li>Ward, Monte</li> <li>Collins, Hub</li> </ol>	88 (1892) 85 (1890)		Loretta, Mark	14 (2009)
5.	Davis, Willie	167 (1962)	5. Lopes, Davey	77 (1975)		Pierre, Juan	14 (2009)
6.	. ,	165 (1965)	6. Sheckard, Jimmy	67 (1903)			
7.	Pierre, Juan	164 (2007)	7. Gordon, Dee	64 (2014)			
9.	Stock, Milt Keeler, Willie	164 (1925) 163 (1902)	Pierre, Juan	64 (2007)			
10.	Butler, Brett	162 (1991)	9. Lopes, Davey	63 (1976)			
	,	(,	<ol><li>Lopes, Davey</li></ol>	59 (1974)			

## Brooklyn/Los Angeles Single-Season Top 10 - Pitching

Games:	
<ol> <li>Marshall, Mike</li> </ol>	106 (1974)
2. Quantrill, Paul	89 (2003)
3. Quantrill, Paul	86 (2002)
4. Beimel, Joe	83 (2007)
Broxton, Jonathan	83 (2007)
6. Martin, Tom	80 (2003)
7. Sanchez, Duaner	79 (2005)
8. Hough, Charlie	77 (1976)
Shaw, Jeff	77 (2001)
Gagné, Eric	77 (2002, '03)
Belisario, Ronald	77 (2013)

Wins:	
1. Lovett, Tom	30 (1890)
<ol><li>Haddock, George</li></ol>	29 (1892)
Mcginnity, Joe	29 (1900)
<ol><li>Hughes, Jim</li></ol>	28 (1899)
Vance, Dazzy	28 (1924)
6. Stein, Ed	27 (1892)
Stein, Ed	27 (1894)
Newcombe, Don	27 (1956)
Koufax, Sandy	27 (1966)
10. Terry, Bill	26 (1900)
Koufax, Sandy	26 (1965)

#### ERA (Min. 1.0 IP Per Team Game):

1.	Marquard, Rube	1.58 (1916)
2.	Greinke, Zack	1.66 (2015)
3.	Garvin, Ned	1.68 (1904)
4.	Koufax, Sandy	1.73 (1966)
5.	Koufax, Sandy	1.74 (1964)
6.	Kershaw, Clayton	1.77 (2014)
	Kershaw, Clayton Kershaw, Clayton	1.77 (2014) 1.83 (2013)
7.		
<b>7.</b> 8.	Kershaw, Clayton	1.83 (2013)
<b>7.</b> 8. 9.	<b>Kershaw, Clayton</b> Wilhelm, Kaiser	<b>1.83 (2013)</b> 1.87 (1908)

### **Games Started:**

1.	Terry, Bill	44 (1890)
	Haddock, George	44 (1892)
	Kennedy, Brickyard	44 (1893)
4.	Lovett, Tom	43 (1891)
5.	Stein, Ed	42 (1892)
	Drysdale, Don	42 (1963)
	Drysdale, Don	42 (1965)
8.	9 Tied With 41	

#### Winning Pct. (Min.15 Decisions):

1.	Regan, Phil.		.933 (14-1) 1966
2.	Fitzsimmons, F.		.889 (16-2) 1940
3.	Roe, Preacher		.880 (22-3) 1951
4.	Kershaw, Clayt	on	.875 (21-3) 2014
5.	Hershiser, Orel		.864 (19-3) 1985
	Greinke, Zack		.864 (19-3) 2015
7.	Wood, Alex		.842 (16-3) 2017
	Perranoski, Ron		.842 (16-3) 1963
9.	Koufax, Sandy		.833 (25-5) 1963
10.	Hughes, Jim		.824 (28-6) 1899
	Vance, Dazzy		.824 (28-6) 1924

#### Shutouts:

SIL	itouts:	
1.	Koufax, Sandy	11 (1963)
2.	Sutton, Don	9 (1972)
3.	Koufax, Sandy	8 (1965)
	Drysdale, Don	8 (1968)
	Valenzuela, Fernando	8 (1981)
	Hershiser, Orel	8 (1988)
	Belcher, Tim	8 (1989)
8.	5 Tied With 7	

#### **Complete Games:**

<ol> <li>Kennedy, Brickyard</li> </ol>	40 (1893)
2. Lovett, Tom	39 (1890)
Lovett, Tom	39 (1891)
Haddock, George	39 (1892)
5. Terry, Bill	38 (1890)
Stein, Ed	38 (1892)
Stein, Ed	38 (1894)
Kennedy, Brickyard	38 (1898)
Jones, Oscar	38 (1904)
10. 2 Tied With 36	

#### Strikeouts:

1.	Koufax, Sandy	382 (1965)
2.	Koufax, Sandy	317 (1966)
3.	Koufax, Sandy	306 (1963)
4.	Kershaw, Clayton	301 (2015)
5.	Koufax, Sandy	269 (1961)
6.	Vance, Dazzy	262 (1924)
7.	Drysdale, Don	251 (1963)
8.	Kershaw, Clayton	248 (2011)
9.	Singer, Bill	247 (1969)
10.	Drysdale, Don	246 (1960)

#### Saves:

1. Gagné , Eric	55 (2003)
2. Gagné , Eric	52 (2002)
<ol><li>Jansen, Kenley</li></ol>	47 (2016)
4. Gagné , Eric	45 (2004)
5. Jansen, Kenley	44 (2014)
Worrell, Todd	44 (1996)
7. Shaw, Jeff	43 (2001)
8. Jansen, Kenley	41 (2017)
9. Saito, Takashi	39 (2007)
10. Jansen, Kenley	38 (2018)

nnı	ngs:	
1.	Kennedy, Brickyard	382.2 (1893)
2.	Haddock, George	381.1 (1892)
3.	Stein, Ed	377.1 (1892)
4.	Jones, Oscar	377.0 (1904)
5.	Lovett, Tom	372.0 (1890)
6.	Terry, Bill	370.0 (1890)
7.	Lovett, Tom	365.2 (1891)
8.	Kennedy, Brickyard	360.2 (1894)
9.	Stein, Ed	359.0 (1894)
10.	Donovan, Bill	351.0 (1901)



2014 MVP Clayton Kershaw is in the top 10 for multiple single-season pitching records, including ERA, win percentage and strikeouts.

# Los Angeles Single-Season Top 10 - Batting

At-I	Bats:	
1.	Wills, Maury	695 (1962)
2.	Izturis, Cesar	670 (2004)
3.	Pierre, Juan	668 (2007)
4.	Davis, Tommy	665 (1962)
5.	Garvey, Steve	659 (1975)
6.	Garvey, Steve	658 (1980)
7.	Furcal, Rafael	654 (2006)
8.	Wills, Maury	650 (1965)
9.	Garvey, Steve	648 (1979)
10.	Garvey, Steve	646 (1977)

#### Runs:

1.	Wills, Maury	130 (1962)
2.	Green, Shawn	124 (2001)
3.	Bellinger, Cody	121 (2019)
4.	Davis, Tommy	120 (1962)
5.	Kemp, Matt	115 (2011)
6.	Furcal, Rafael	113 (2006)
7.	Butler, Brett	112 (1991)
8.	Green, Shawn	110 (2002)
9.	Lopes, Davey	109 (1979)
10.	Lopes, Davey	108 (1975)

#### Hits:

1.	Davis, Tommy	230 (1962)
2.	Garvey, Steve	210 (1975)
	Sax, Steve	210 (1986)
4.	Wills, Maury	208 (1962)
5.	Garvey, Steve	204 (1979)
6.	Garvey, Steve	202 (1978)
7.	Piazza, Mike	201 (1997)
8.	Garvey, Steve	200 (1974)
	Garvey, Steve	200 (1976)
	Garvey, Steve	200 (1980)
	Beltre, Adrian	200 (2004)

#### **Batting Average:**

1.	Piazza, Mike	.362 (1997)
2.	Piazza, Mike	.346 (1995)
	Davis, Tommy	.346 (1962)
4.	Guerrero, Pedro	.338 (1987)
5.	Piazza, Mike	.336 (1996)
6.	Beltre, Adrian	.334 (2004)
7.	Sax, Steve	.332 (1986)
8.	Murray, Eddie	.330 (1990)
9.	Moon, Wally	.328 (1961)
10.	Davis, Tommy	.326 (1963)
	Grudzielanek, Mark	.326 (1999)

#### Si

Sin	gles:	
1.	Wills, Maury	179 (1962)
2.	Davis, Willie	167 (1962)
3.	Wills, Maury	165 (1965)
4.	Pierre, Juan	164 (2007)
5.	Butler, Brett	162 (1991)
6.	Sax, Steve	157 (1986)
7.	Buckner, Bill	154 (1976)
8.	Wills, Maury	151 (1964)
9.	Wills, Maury	150 (1961)
10.	Butler, Brett	149 (1993)
	Wills, Maury	149 (1971)
Do	ubles:	
1.	Green, Shawn	49 (2003)
2.	Parker, Wes	47 (1970)
3.	Green, Shawn	44 (2000)
	Seager Corey	44 (2010)

# D

Seager, Corey

2.	i dinoi, vvoo	41 (1010)
3.	Green, Shawn	44 (2000)
	Seager, Corey	44 (2019)
5.	Sax, Steve	43 (1986)
6.	Mondesi, Raul	42 (1997)
	Ethier, Andre	42 (2009)
8.	González, Adrián	41 (2014)
	Loney, James	41 (2010)
10.	Mondesi, Raul	40 (1996)
	Karros, Eric	40 (1999)

40 (2016)

#### **Triples:**

1.	Davis, Willie	16 (1970)
2.	Gordon, Dee	12 (2014)
	Lofton, Kenny	12 (2006)
4.	Butler, Brett	11 (1992)
	Moon, Wally	11 (1959)
	Neal, Charlie	11 (1959)
7.	Butler, Brett	10 (1993)
	Wills, Maury	10 (1961
	Davis, Willie	10 (1962)
	Wills, Maury	10 (1962)
	Davis, Willie	10 (1968)
	Davis, Willie	10 (1971

#### Hom 1.

2.

3.

4.

5.

6.

9.

ne Runs:	
Green, Shawn	49 (2001)
Beltre, Adrian	48 (2004)
Bellinger, Cody	47 (2019)
Sheffield, Gary	43 (2000)
Green, Shawn	42 (2002)
Piazza, Mike	40 (1997)
Bellinger, Cody	39 (2017)
Kemp, Matt	39 (2011)
Piazza, Mike	36 (1996)
Sheffield, Gary	36 (2001)
Pederson, Joc	36 (2019)

153 (1962) 126 (2011) 125 (2001) 124 (1997) 121 (2004) 119 (1962) 116 (2014) 115 (1977)

115 (2019) 113 (1978)

#### RBI:

I.	Davis, Tommy
2.	Kemp, Matt
3.	Green, Shawn
4.	Piazza, Mike
5.	Beltre, Adrian
6.	Howard, Frank
7.	González, Adrián
8.	Garvey, Steve
	Bellinger, Cody
$\cap$	Garvey Steve

#### **Total Bases:**

Beltre, Adrian Green, Shawn Davis, Tommy Piazza, Mike	376 (2004) 370 (2001) 356 (1962) 355 (1997)
Kemp, Matt	353 (2011)
Bellinger, Cody	351 (2019)
Mondesi, Raul	333 (1997)
Green, Shawn	325 (2002)
Garvey, Steve	322 (1977)
Garvey, Steve	322 (1979)
Sheffield, Gary	322 (2000)
	Green, Shawn Davis, Tommy Piazza, Mike Kemp, Matt Bellinger, Cody Mondesi, Raul Green, Shawn Garvey, Steve Garvey, Steve

#### **Stolen Bases:**

310	ieli bases.	
1.	Wills, Maury	104 (1962)
2.	Wills, Maury	94 (1965)
3.	Lopes, Davey	77 (1975)
4.	Gordon, Dee	64 (2014)
	Pierre, Juan	64 (2007)
6.	Lopes, Davey	63 (1976)
7.	Lopes, Davey	59 (1974)
8.	Sax, Steve	56 (1983)
9.	Wills, Maury	53 (1964)
10.	Young, Eric	51 (1999)

Wa	lks:	
1.	Wynn, Jimmy	110 (1975)
2.	Butler, Brett	108 (1991)
	Wynn, Jimmy	108 (1974)
4.	Smith, Reggie	104 (1977)
	Sheffield, Gary	104 (1999)
6.	Sheffield, Gary	101 (2000)
7.	Lopes, Davey	97 (1979)
8.	Gilliam, Jim	96 (1959)
	Gilliam, Jim	96 (1960)
	Cey, Ron	96 (1978)

#### Slugging Percentage:

)	1.	Sheffield, Gary	.643 (2000)
)	2.	Piazza, Mike	.638 (1997)
)	3.	Beltre, Adrian	.629 (2004)
)		Bellinger, Cody	.629 (2019)
)	5.	Piazza, Mike	.606 (1995)
)	6.	Green, Shawn	.598 (2001)
)	7.	Kemp, Matt	.586 (2011)
)	8.	Sheffield, Gary	.583 (2001)
)	9.	Bellinger, Cody	.581 (2017)
)	10.	Guerrero, Pedro	.577 (1985)
)			
١	On	Pone Deventores	

### 1.

On-	Base Percentage:	
1.	Moon, Wally	.438 (1960)
	Sheffield, Gary	.438 (2000)
3.	Smith, Reggie	.432 (1977)
4.	Piazza, Mike	.431 (1997)
5.	Guerrero, Pedro	.425 (1985)
6.	Piazza, Mike	.422 (1996)
7.	Guerrero, Pedro	.421 (1987)
8.	Sheffield, Gary	.417 (2001)
9.	Turner, Justin	.415 (2017)
10.	Murray, Eddie	.414 (1990)

#### Ē

Ext	ra-Base Hits:	
1.	Green, Shawn	84 (2001)
	Bellinger, Cody	84 (2019)
3.	Beltre, Adrian	80 (2004
4.	Mondesi, Raul	77 (1997
5.	Ethier, Andre	76 (2009
	Kemp, Matt	76 (2011
7.	Karros, Eric	74 (1999
	Green, Shawn	74 (2002
9.	Piazza, Mike	73 (1997
10.	Green, Shawn	72 (2000

Pin	ch-Hits:	
1.	Hansen, Dave	18 (1993)
2.	Webster, Mitch	17 (1992)
3.	Mota, Manny	15 (1974)
	Goodson, Ed	15 (1976)
	Mota, Manny	15 (1979)
	Hansen, Dave	15 (2000)
	Saenz, Olmedo	15 (2004)
	Saenz, Olmedo	15 (2006)
9.	7 Players With 14	



Steve Sax's name can be found in several L.A. Dodger single-season record books.

## Los Angeles Single-Season Top 10 - Pitching

Gan	nes:		Win	s:		Shu	touts:
1.	Marshall, Mike	106 (1974)	1.	Koufax, Sandy	27 (1966)	1.	Koufax,
2.	Quantrill, Paul	89 (2003)	2.	Koufax, Sandy	26 (1965)	2.	Sutton,
3.	Quantrill, Paul	86 (2002)	3.	Drysdale, Don	25 (1962)	3.	Koufax,
4.	Beimel, Joe	83 (2007)		Koufax, Sandy	25 (1963)		Drysda
	Broxton, Jonathan	83 (2007)	5.	Hershiser, Orel	23 (1988)		Valenzu
6.	Martin, Tom	80 (2003)		Drysdale, Don	23 (1965)		Hershis
7.	Sanchez, Duaner	79 (2005)	7.	Sutton, Don	21 (1976)		Belche
8.	Hough, Charlie	77 (1976)		Valenzuela, Fernando	21 (1986)	8.	Koufax,
	Shaw, Jeff	77 (2001)		Kershaw, Clayton	21 (2011)		Drysda
	Gagné, Eric	77 (2002)		Kershaw, Clayton	21 (2014)		Osteen
	Gagné, Eric	77 (2003)					Messei
	Belisario, Ronald	77 (2013)	Win	ning Pct. (Minimum 1	15 Decisions):		
			1.	Regan, Phil	.933 (14-1) 1966	Sav	es:
Gan	nes Started:		2.	Kershaw, Clayton .	875 (21-3) 2014	1.	Gagné
1.	Drysdale, Don	42 (1963)	3.	Hershiser, Orel	.864 (19-3) 1985	2.	Gagné
	Drysdale, Don	42 (1965)		Greinke, Zack	.864 (19-3) 2015	3.	Janser
3.	Drysdale, Don	41 (1962)	5.	Wood, Alex	.842 (16-3) 2017	4.	Gagné

8.	8 Tied With 40
Com	plete Games:

Koufax, Sandy

Koufax, Sandy

Osteen, Claude

Sutton, Don

Con	nplete Games:	
1.	Koufax, Sandy	27 (1965)
	Koufax, Sandy	27 (1966)
3.	Drysdale, Don	21 (1964)
4.	Koufax, Sandy	20 (1963)
	Drysdale, Don	20 (1965)
	Valenzuela, Fernando	20 (1986)
7.	Drysdale, Don	19 (1962)
	Messersmith, Andy	19 (1975)
9.	Sutton, Don	18 (1972)
	Valenzuela, Fernando	18 (1982)

#### Innings:

1.	Koufax, Sandy	335.2 (1965)
2.	Koufax, Sandy	323.0 (1966)
3.	Messersmith, Andy	322.0 (1975)
4.	Drysdale, Don	321.1 (1964)
5.	Osteen, Claude	321.0 (1969)
6.	Singer, Bill	316.0 (1969)
7.	Drysdale, Don	315.1 (1963)
8.	Drysdale, Don	314.1 (1962)
9.	Koufax, Sandy	311.0 (1963)
10.	Drysdale, Don	308.1 (1965)

ı.	Regan, Phil	.933 (14-1) 1966
2.	Kershaw, Clayton	.875 (21-3) 2014
3.	Hershiser, Orel	.864 (19-3) 1985
	Greinke, Zack	.864 (19-3) 2015
5.	Wood, Alex	.842 (16-3) 2017
	Perranoski, Ron	.842 (16-3) 1963
7.	Koufax, Sandy	.833 (25-5) 1963
8.	Kershaw, Clayton	.818 (18-4) 2017
9.	John, Tommy	.813 (13-3) 1974
10.	Kershaw, Clayton	.808 (21-5) 2011

#### Strikeouts:

41 (1965)

41 (1966)

41 (1969)

41 (1969)

1.	Koufax, Sandy	382 (1965)
2.	Koufax, Sandy	317 (1966)
3.	Koufax, Sandy	306 (1963)
4.	Kershaw, Clayton	301 (2015)
5.	Koufax, Sandy	269 (1961)
6.	Drysdale, Don	251 (1963)
7.	Kershaw, Clayton	248 (2011)
8.	Singer, Bill	247 (1969)
9.	Drysdale, Don	246 (1960)
10.	Drysdale, Don	242 (1959)
	Valenzuela, Fernando	242 (1986)

#### ERA (Min. 1.0 IP Per Team Game):

1.	Greinke, Zack	1.66 (2015)
2.	Koufax, Sandy	1.73 (1966)
3.	Koufax, Sandy	1.74 (1964)
4.	Kershaw, Clayton	1.77 (2014)
5.	Kershaw, Clayton	1.83 (2013)
6.	Koufax, Sandy	1.88 (1963)
7.	Hershiser, Orel	2.03 (1985)
8.	Koufax, Sandy	2.04 (1965)
9.	Sutton, Don	2.08 (1972)
10	Kershaw, Clayton	2.13 (2015)

1.	Koufax, Sandy	11 (1963)
2.	Sutton, Don	9 (1972)
3.	Koufax, Sandy	8 (1965)
	Drysdale, Don	8 (1968)
	Valenzuela, Fernando	8 (1981)
	Hershiser, Orel	8 (1988)
	Belcher, Tim	8 (1989)
В.	Koufax, Sandy	7 (1964)
	Drysdale, Don	7 (1965)
	Osteen, Claude	7 (1969)
	Messersmith, Andy	7 (1975)

av	es:	
1.	Gagné , Eric	55 (2003)
2.	Gagné , Eric	52 (2002)
3.	Jansen, Kenley	47 (2016)
4.	Gagné , Eric	45 (2004)
5.	Jansen, Kenley	44 (2014)
	Worrell, Todd	44 (1996)
7.	Shaw, Jeff	43 (2001)
В.	Jansen, Kenley	41 (2017)
9.	Saito, Takashi	39 (2007)
0.	Jansen, Kenley	38 (2018)

			Los	Ange	eles \	Win-L	oss E	Break	dow	n 1958	<b>3-2</b>	020					
At Home Away Day Games Night Games Vs. Left-Handers Vs. Left-Handers One-Run Dec. Extra-Inn. Games Shutouts In April May June July August Sept. – Oct. Before ASG After ASG	39-38 39-38 32-45 28-42 43-41 61-74 10-9 19-19 8-3 7-3 5-9 11-17 15-13 13-14 17-14 10-16 33-42 38-41	46-32 42-36 29-28 59-40 72-56 16-12 33-22 9-8 14-6 11-6 14-17 18-12 15-12 16-9 47-37 41-31	42-35 40-37 30-22 52-50 70-58 12-14 20-27 10-11 13-13 8-7 12-14 13-14 19-7 15-15 41-38 41-34	1961 45-32 44-33 28-21 61-44 71-47 18-18 33-15 10-8 10-8 10-11 16-12 19-7 11-15 16-12 19-7 11-15 16-12 49-35 40-30	1962 54-29 48-34 37-22 65-41 64-44 38-19 23-18 8-5 8-9 13-8 21-7 17-14 20-6 17-12 14-16 58-31 44-32	1963 50-31 49-32 32-24 67-39 77-44 22-19 33-18 9-6 24-8 10-11 17-9 16-12 21-10 16-12 19-9 50-33 49-30	1964 41-40 39-42 28-27 52-55 56-53 24-29 24-31 4-7 19-11 6-10 15-13 13-15 16-12 13-16 38-39 42-43	1965 50-31 47-34 32-24 65-41 62-36 35-29 32-28 9-10 23-6 10-5 19-12 17-14 15-13 14-13 22-8 51-38 46-27	1966 53-28 42-39 32-21 63-46 63-41 32-26 34-19 11-5 20-17 11-7 16-11 14-14 18-10 47-36 48-31	1967 42-39 31-50 20-29 52-56 21-33 23-66 10-17 17-15 6-10 13-14 18-16 9-15 14-16 13-18 34-47 39-42	44 35 25 55 22 36 23 4	5-46 5-24 1-62 1-556 1-30 5-33 9-4 3-23 9-9 4-16 17-13 17-20 11-19 18-9 11-44	1969 50-31 35-46 21-22 64-55 56-56 29-21 25-26 4-10 20-14 14-7 13-11 17-11 12-17 16-12 13-19 53-41 32-36	1970 39-42 48-32 26-19 61-55 60-50 27-24 22-24 10-6 17-11 10-10 18-10 15-12 16-10 13-16 15-16 51-35 36-39	1971 42-39 47-34 22-23 67-50 60-46 29-27 28-18 5-5 18-10 13-11 13-13 17-11 13-13 17-11 13-13 18-9 49-41 40-32	1972 41-34 44-36 19-23 66-47 59-46 26-24 25-27 9-8 23-12 11-4 15-12 10-16 13-14 17-11 19-13 47-42 38-28	
At Home Away Day Games Night Games Vs. Right-Handers Vs. Right-Handers One-Run Dec. Estra-Inn. Games Shutouts In April May June July August Sept. – Oct. Before ASG After ASG	1973 50-31 45-35 26-18 69-48 65-40 30-26 30-23 15-7 15-9 11-11 19-8 21-8 15-13 17-12 12-14 63-37 32-29	1974 52-29 50-31 32-14 70-46 76-44 26-16 29-23 11-7 17-7 17-6 19-8 16-10 16-13 15-12 19-11 63-34 39-26	1975 49-32 39-42 22-23 66-51 64-55 24-19 29-32 8-10 18-7 15-8 15-12 13-16 12-16 17-12 16-10 49-42 39-32	1976 49-32 43-38 26-23 66-47 61-55 31-15 37-25 8-10 17-14 10-9 18-10 14-15 13-12 19-10 18-14 47-39 45-31	1977 51-30 47-34 26-20 72-44 72-48 26-16 32-31 9-11 13-7 17-3 16-12 17-11 16-12 14-15 18-11 59-33 39-31	1978 54-27 41-40 27-24 68-43 65-47 30-20 28-28 3-5 16-8 13-7 14-13 17-12 17-12 18-10 16-13 50-36 45-31	1979 46-35 33-48 23-27 56-56 51-63 28-20 24-26 9-7 6-9 10-14 16-12 7-20 12-15 17-11 17-11 36-57 43-26	55-27 37-44 27-22 65-49 77-66 15-5 31-33 10-9 19-4 13-7 15-11 14-14 13-14 46-34 46-37	1981 33-23 30-24 18-13 45-34 55-33 8-14 16-21 8-7 19-5 14-5 19-10 3-6 - 12-17 36-21 27-26	1982 43-38 45-36 65-56 75-67 13-7 31-27 11-12 16-6 10-11 15-13 14-12 19-10 14-15 46-42 42-32	48 43 20 77 82 3	3-39 0-26 1-45 2-50 9-21 0-21 8-6 12-7 14-6 18-8 4-14 11-17 0-10 4-16 17-31	1984 40-41 39-42 25-27 54-56 57-51 22-32 10-9 16-15 17-8 11-15 13-16 11-16 11-17 16-11 45-43 34-40	1985 48-33 47-34 28-24 67-43 65-49 30-18 28-20 8-11 21-6 11-10 12-14 15-10 20-70 6-11 21-15 48-37 47-30	1986 46-35 27-54 24-27 49-62 44-58 7-12 14-14 10-13 13-13 11-16 15-10 13-16 11-21 40-48 33-41	1987 40-41 33-48 24-27 49-62 52-55 21-34 19-32 9-13 8-16 12-11 11-15 13-14 10-16 10-19 17-14 39-49 34-40	
At Home Away Day Games Night Games vs. Left-Handers vs. Left-Handers one-Run Dec. Extra-Inn. Games Shutouts In April May June July August Sept Oct. Before ASG After ASG	1988 45-36 49-31 29-19 65-48 68-40 26-27 24-10 13-7 24-10 17-12 17-12 17-12 17-12 48-36 46-31	1989 44-37 33-46 30-19 47-64 45-57 32-26 27-31 10-7 19-17 11-13 14-11 12-17 12-16 13-14 15-12 40-47 37-36	1990 47-34 39-42 19-20 67-56 55-51 31-25 26-13 10-3 12-8 11-10 14-13 11-15 16-11 18-12 16-15 39-43 47-33	1991 54-27 39-42 24-21 69-48 55-39 38-30 29-27 9-11 14-8 10-10 17-10 18-9 13-13 13-16 22-11 49-31 44-38	1992 37-44 26-55 20-34 43-65 38-62 25-37 17-40 6-7 13-15 9-18 12-19 10-18 10-20 39-49 24-50	1993 41-40 40-41 20-24 61-57 51-57 30-24 27-27 10-12 9-8 8-15 18-8 14-13 12-15 15-17 46-41 35-40	1994 33-22 25-34 20-14 38-42 43-36 15-20 28-22 9-3 5-7 11-12 17-12 13-13 11-15 6-4 46-42 12-14	39-33 39-33 17-15 61-51 56-48 22-18 19-25 5-6 11-12 3-2 11-17 18-10 13-13 16-14 17-10	1996 47-34 43-38 26-21 64-51 24-11 33-23 9-7 9-12 14-14 15-12 13-14 15-11 17-10 16-11 47-42 43-30	1997 47-34 41-40 27-19 61-55 62-49 26-25 19-24 9-8 6-6 13-11 13-15 13-16 20-7 19-11 10-14 45-42 43-32	48 35 2 62 64 1: 30	5-46 11-23 2-56 1-60 9-19 0-24 9-8 10-9 14-12 13-17 3-13 17-10 11-18 15-9 3-44	1999 37-44 40-41 25-21 52-64 53-60 24-25 21-27 4-12 6-6 13-10 13-14 8-17 11-18 17-11 15-15 39-47 38-38	2000 44-37 42-39 23-22 63-54 67-51 19-25 19-25 11-11 14-10 13-15 14-12 15-15 16-12 44-42 42-34	2001 44-37 42-39 22-23 64-53 61-58 25-18 29-29 7-6 5-8 15-13 13-14 18-9 12-16 13-14 48-40 38-36	2002 46-35 46-35 29-18 63-55 24-15 33-15 7-4 15-13 16-10 15-13 19-8 10-16 18-10 14-13 54-34 38-36	
At Home Away Day Games Night Games Vs. Right-Handers Vs. Left-Handers One-Run Dec. Extra-Inn. Games Shutouts March-April May June July August Sept Oct. Before ASG After ASG	2003 46-35 39-42 26-14 59-63 61-61 24-16 26-23 6-10 17-13 14-14 17-10 14-11 14-13 49-44 36-33	2004 49-32 44-37 23-22 70-47 70-47 23-22 32-16 11-3 6-12 14-8 13-14 12-14 21-7 17-11 16-15 48-38 45-31	2005 40-41 31-50 20-25 51-56 55-69 16-22 20-23 7-5 9-9 15-8 11-17 11-16 10-17 14-14 10-19 40-48 31-43	2006 49-32 39-42 27-22 61-52 69-58 19-16 20-20 3-8 10-9 12-13 18-10 11-15 9-17 21-7 17-12 46-42 42-32	2007 43-38 39-42 25-22 57-58 56-58 26-22 9-4 6-11 15-11 14-15 12-12 13-15 12-16 49-40 33-40	2008 48-33 36-45 23-24 61-54 53-57 31-21 18-24 6-12 14-13 13-15 11-16 16-10 13-16 14-49 38-29	2009 50-31 45-36 27-17 68-50 68-47 27-20 28-22 12-9 7-7 15-8 20-9 14-12 15-10 14-15 17-13 56-32 39-35	2010 45-36 35-46 21-22 59-60 57-55 23-27 26-24 9-4 16-17 9-14 20-8 14-13 11-15 14-15 12-17 49-39 31-43	2011 42-39 40-40 25-25 57-54 58-59 24-20 23-21 8-3 17-13 14-14 12-16 10-16 12-13 17-11 17-9 41-51	2012 2 45-36 4 41-40 4 45-36 50-50 6 50-50 6 8-7 10-15 16-17 13-13 14-14 47-40 4 47-40	2013 47-34 45-36 26-17 66-53 66-43 26-27 25-21 10-5 22-9 13-13 10-17 15-13 19-6 23-6 12-14 47-47 15-23	2014 45-36 49-32 23-21 71-47 68-52 26-16 25-20 6-12 15-15 15-12 15-15 18-10 15-13 17-8 54-43 40-25	2015 55:26 37-44 25:16 67-54 67-51 25:19 23-26 6-9 21-12 13-8 16-12 15-15 14-10 15-13 9-13 51-39 41-31	53-28 38-43 28-16 63-55 69-47 22-24 22-20 6-8 15-12 12-13 16-12 15-9 15-13 77-10 51-40	2017 57-24 47-34 30-14 71-43 33-15 25-19 8-4 16-8 14-12 19-9 21-7 20-3 17-10 13-17 61-29	2018 45-37 47-34 28-17 64-54 52-46 40-25 22-22 8-7 11-8 12-16 14-13 17-9 16-10 14-13 19-53-43 39-28	
At Home Away Day Games Night Games vs. Light-Handers vs. Left-Handers One-Run Dec. Extra-Inn. Games Shutouts March-April May June July August Sept. Oct. Before ASG After ASG	2019 59-22 47-34 31-11 75-45 76-34 30-22 27-22 6-4 18-6 20-12 19-7 18-10 14-10 17-11 18-6 60-32 46-24	2020 21-9 22-8 11-2 32-15 30-12 13-5 7-5 5-1 5-2 0-0 0-0 0-0 5-3 21-7 17-7 0-0 43-17															

			Loc	N m m o l	o Tool	m Tata	lo 105	0-202	0			
								8-2020 e; T is for ti				
	1958	1959	1960	1961	1962	1963	1964	1965	1966	1967	1968	1969
Games	154	156	154	154	165	162				162	162	16:
Runs	668 (5) 1297 (8)	705 (3T)	662 (4)	735 (2)	842 (2)	640 (6)				519 (9)	470 (10)	645 (7)
Hits Stolen Bases	73 (1)	1360 (6) 84 (1)	1333 (4) 95 (1)	1358 (7) 86 (1)	1510 (4) 198 (1)	1361 (5) 124 (1)				1285 (10) 56 (8)	1234 (9) 57 (7)	1405 (4 80 (3
Batting Average	.251 (8)	.257 (6)	.255 (3T)	.262 (5)	.268 (4T)	.251 (4)				.236 (10)	.230 (8)	.254 (4
Opponent Runs	761 (1)	670 (3)	593 (1T)	697 (6)	697 (6)	550 (1)	572 (			595 (5)	509 (3)	561 (3
Los Angeles HR	172 (2)	148 (5)	126 (5)	157 (5)	140 (5)	110 (7)				82 (10)	67 (9)	97 (1
Opponent HR	173 (8)	157 (7)	154 (8)	167 (8)	115 (2)	111 (3)				93 (2)	65 (1)	122 (8
Staff ERA Saves	4.47 (8) 31 (2)	3.79 (3) 26 (1T)	3.40 (1) 20 (7)	4.04 (6) 35 (2)	3.62 (3) 46 (1)	2.85 (1) 29 (6)				3.21 (5) 24 (7)	2.69 (2) 31 (5)	3.09 (3
Double Plays	198 (1)	154 (4)	142 (4)	162 (5)	144 (9T)	129 (7)				144 (6)	144 (4T)	31 (6 130 (11
Fielding Pct.	.975 (6T)	.981 (1)	.979 (1)	.975 (5T)	.970 (9)	.975 (6T)				.975 (8T)	.977 (8)	.980 (2T
•	1970	1971	1972	1973	1974	1975	1976	1977	1978	1979	1980	1981
Games	161	162	155	161	162	162	. 16	2 16:	2 162	162	163	110
Runs	749 (4)	663 (4)	584 (7)	675 (6)	798 (1)	648 (8)				739 (2)	663 (6)	450 (4
Hits	1515 (2)	1469 (3)	1349 (5)	1473 (2)	1510 (2)	1355 (9)				1443 (7)	1459 (4)	984 (2
Stolen Bases Batting Average	138 (1) .270 (1T)	76 (5) .266 (3)	82 (5) .256 (6)	109 (3) .263 (2)	149 (2) .272 (2)	138 (2) .248 (9)				106 (8) .263 (7)	123 (8) .263 (4)	73 (10 .262 (4
Opponent Runs	684 (5)	587 (4)	527 (2)	565 (1)	561 (1)	534 (1)				717 (9)	591 (2)	356 (2
Los Angeles HR	87 (12)	95 (9T)	98 (9T)	110 (10)	561 (1)	534 (1)				717 (9)	591 (2)	356 (2
Opponent HR	164 (11)	110 (6)	83 (1)	129 (2)	112 (8)	104 (8)	97 (8			101 (3)	105 (7)	54 (3
Staff ERA	3.82 (5)	3.23 (3T)	2.78 (1)	3.00 (1)	2.97 (1)	2.92 (1)	3.02 (	2) 3.22 (1	3.12 (1)	3.83 (7)	3.24 (2)	3.01 (2
Saves	42 (3)	33 (3)	29 (6)	38 (6T)	23 (5)	21 (11)				34 (6T)	42 (2)	24 (57
Double Plays Fielding Percentage	135 (10) .978 (4T)	159 (5) .979 (6T)	145 (6) .974 (10T)	166 (2) .981 (2T)	122 (12) .975 (7T)	106 (12) .979 (2T)				123 (11T) .981 (2)	149 (5T) .981 (2T)	101 (6 .980 (3T
0	1982	1983	1984	1985	1986	1987	1988	1989	1990	1991	1992	1993
Games	162	162	162	162	162	162		2 160	162	162	162	162
Runs	691 (4)	654 (8)	580 (12)	682 (5)	638 (9)	635 (12)				665 (5)	548 (12)	675 (12
Hits	1477 (2)	1358 (8)	1313 (12)	1432 (3)	1373 (9)	1389 (11)				1366 (5T)	1333 (10)	1458 (8
Stolen Bases	151 (5T)	166 (3)	109 (10)	136 (5)	155 (5)	128 (9)				126 (5)	142 (3)	126 (5
Batting Average Opponent Runs	.264 (2T) 612 (2)	.250 (7T) 609 (1)	.244 (11T) 600 (3)	.261 (2T) 579 (3)	.251 (9) 679 (5)	.252 (12) 675 (2)	.248 (5			.253 (6) 565 (1)	.248 (9) 636 (7)	.261 (10 662 (4
Upponent Runs Los Angeles HR	138 (2)	146 (1)	102 (8)	129 (4)	130 (7)	125 (8)				108 (9)	72 (12)	130 (10
Opponent HR	81 (1)	97 (2T)	76 (1)	102 (3)	115 (2)	130 (2)				96 (1)	82 (1)	103 (2
Staff ERA	3.26 (1)	3.10 (1)	3.17 (2)	2.96 (1)	3.76 (5)	3.72 (2)	2.96 (	2,95 (1	3.72 (7)	3.06 (1)	3.41 (6)	3.50 (3
Saves	28 (12)	40 (8)	27 (11)	36 (8)	25 (12)	32 (11T)				40 (7T)	29 (12)	36 (10
Double Plays	131 (9)	132 (8)	146 (6)	131 (11)	118 (11)	144 (6)				126 (8)	136 (5)	141 (9T)
Fielding Percentage	.979 (5T)	.974 (11)	.975 (10T)	.974 (12)	.971 (12)	.975 (12)	.977 (10	.981 (3	i) .979 (6T)	.980 (7)	.972 (12)	.979 (7T)
Games	<b>1994</b> 114	<b>1995</b>	<b>1996</b> 162	<b>1997</b> 162	<b>1998</b> 162	<b>1999</b> 162	<b>2000</b>	<b>2001</b>	<b>2002</b> 0 162	<b>2003</b> 162	<b>2004</b> 162	<b>2005</b>
Runs	532 (7)	634 (10)	703 (12)	742 (7)	669 (12)	793 (11)				574 (16)	761 (9)	685 (12)
Hits			1396 (13)	1488 (4)	1374 (14)	1480 (9)				1328 (15)	1450 (9)	1374 (15)
TIILO	1055 (6)	1303 (7)	1390 [13]							1320 [13]	1400 (0)	
	1055 (6) 74 (8)	127 (5)	124 (6)	131 (7)3	137 (3)	167 (2)				80 (6)	102 (5)58	
Stolen Bases Average	1055 (6) 74 (8) .270 (6)	127 (5) .264 (7)	124 (6) .252 (13)	.268 (4)	.252 (13)	.266 (10)	.257 (1	2) .255 (11	.264 (5)	80 (6) .243 (16)	102 (5)58 .262 (10)	.253 (15
Stolen Bases Average Opponent Runs	1055 (6) 74 (8) .270 (6) 509 (7)	127 (5) .264 (7) 609 (2)	124 (6) .252 (13) 652 (2)	.268 (4) 645 (2)	.252 (13) 678 (5)	.266 (10) 787 (8)	.257 (1: 729 (:	2) .255 (11 2) 744 (7	.264 (5) 643 (3)	80 (6) .243 (16) 556 (1)	102 (5)58 .262 (10) 684 (4)	.253 (15 755 (12
Stolen Bases Average Opponent Runs Los Angeles HR	1055 (6) 74 (8) .270 (6) 509 (7) 115 (7)	127 (5) .264 (7) 609 (2) 140 (7)	124 (6) .252 (13) 652 (2) 150 (6)	.268 (4) 645 (2) 174 (2T)	.252 (13) 678 (5) 159 (8T)	.266 (10) 787 (8) 187 (8)	.257 (1: 729 (: 211 (-	2) .255 (11 2) 744 (7 4) 206 (6	.264 (5) 643 (3) 155 (11)	80 (6) .243 (16) 556 (1) 124 (15)	102 (5)58 .262 (10) 684 (4) 203 (4)	.253 (15 755 (12 149 (11
Stolen Bases Average Opponent Runs Los Angeles HR Opponent HR	1055 (6) 74 (8) .270 (6) 509 (7) 115 (7) 90 (2)	127 (5) .264 (7) 609 (2) 140 (7) 125 (3)	124 (6) .252 (13) 652 (2) 150 (6) 125 (3)	.268 (4) 645 (2) 174 (2T) 163 (9)	.252 (13) 678 (5) 159 (8T) 135 (2)	.266 (10) 787 (8) 187 (8) 192 (10)	.257 (1: 729 (: 211 (- 176 (	2) .255 (11 2) 744 (7 4) 206 (6 7) 184 (7	.264 (5) 643 (3) 155 (11) 165 (9)	80 (6) .243 (16) 556 (1) 124 (15) 127 (1)	102 (5)58 .262 (10) 684 (4) 203 (4) 178 (10)	.253 (15 755 (12 149 (11 182 (12
Stolen Bases Average Opponent Runs Los Angeles HR Opponent HR Staff ERA	1055 (6) 74 (8) .270 (6) 509 (7) 115 (7) 90 (2) 4.17 (9)	127 (5) .264 (7) 609 (2) 140 (7) 125 (3) 3.66 (2)	124 (6) .252 (13) 652 (2) 150 (6) 125 (3) 3.46 (1)	.268 (4) 645 (2) 174 (2T) 163 (9) 3.62 (4T)	.252 (13) 678 (5) 159 (8T) 135 (2) 3.81 (5)	.266 (10) 787 (8) 187 (8) 192 (10) 4.45 (7)	.257 (1: 729 (: 211 (- 176 ( 4.10 (:	2) .255 (11 2) 744 (7 4) 206 (6 7) 184 (7 2) 4.25 (8	.264 (5) 643 (3) 155 (11) 165 (9) 3.69 (3)	80 (6) .243 (16) 556 (1) 124 (15) 127 (1) 3.16 (1)	102 (5)58 .262 (10) 684 (4) 203 (4) 178 (10) 4.01 (4)	.253 (15 755 (12 149 (11 182 (12 4.38 (12
Stolen Bases Average Opponent Runs Los Angeles HR Opponent HR Staff ERA Saves	1055 (6) 74 (8) .270 (6) 509 (7) 115 (7) 90 (2) 4.17 (9) 20 (14)	127 (5) .264 (7) 609 (2) 140 (7) 125 (3) 3.66 (2) 37 (7)	124 (6) .252 (13) .652 (2) 150 (6) 125 (3) 3.46 (1) 50 (2)	.268 (4) 645 (2) 174 (2T) 163 (9) 3.62 (4T) 45 (3T)	.252 (13) 678 (5) 159 (8T) 135 (2) 3.81 (5) 47 (3)	.266 (10) 787 (8) 187 (8) 192 (10) 4.45 (7) 37 (11)	.257 (1: 729 (: 211 (- 176 ( 4.10 (: 36 (1	2) .255 (11 2) 744 (7 4) 206 (6 7) 184 (7 2) 4.25 (8 1) 46 (5T	.264 (5) 643 (3) 155 (11) 165 (9) 3.69 (3) 56 (2)	80 (6) .243 (16) .556 (1) .124 (15) .127 (1) .3.16 (1) .58 (1)	102 (5)58 .262 (10) 684 (4) 203 (4) 178 (10) 4.01 (4) 51 (3)	.253 (15 755 (12 149 (11 182 (12 4.38 (12 40 (9
Stolen Bases Average Opponent Runs Los Angeles HR Opponent HR Staff ERA Saves Double Plays	1055 (6) 74 (8) .270 (6) 509 (7) 115 (7) 90 (2) 4.17 (9)	127 (5) .264 (7) 609 (2) 140 (7) 125 (3) 3.66 (2)	124 (6) .252 (13) 652 (2) 150 (6) 125 (3) 3.46 (1)	.268 (4) 645 (2) 174 (2T) 163 (9) 3.62 (4T)	.252 (13) 678 (5) 159 (8T) 135 (2) 3.81 (5)	.266 (10) 787 (8) 187 (8) 192 (10) 4.45 (7)	.257 (1: 729 (: 211 (- 176 (: 4.10 (: 36 (1 151 (7	2) .255 (11 2) .744 (7 4) .206 (6 7) .184 (7 2) .4.25 (8 1) .46 (5T T) .138 (9T	.264 (5) 643 (3) 155 (11) 165 (9) 3.69 (3) 56 (2) 134 (15)	80 (6) .243 (16) 556 (1) 124 (15) 127 (1) 3.16 (1)	102 (5)58 .262 (10) 684 (4) 203 (4) 178 (10) 4.01 (4)	.253 (15 755 (12 149 (11 182 (12 4.38 (12 40 (9 141 (11
Stolen Bases Average Opponent Runs Los Angeles HR Opponent HR Staff ERA Saves Double Plays	1055 (6) 74 (8) .270 (6) 509 (7) 115 (7) 90 (2) 4.17 (9) 20 (14) 104 (9) .980 (8T)	127 (5) .264 (7) 609 (2) 140 (7) 125 (3) 3.66 (2) 37 (7) 120 (10T) .976 (14)	124 (6) .252 (13) .652 (2) 150 (6) 125 (3) 3.46 (1) 50 (2) 143 (12T) .980 (5T)	.268 (4) 645 (2) 174 (2T) 163 (9) 3.62 (4T) 45 (3T) 104 (14) .981 (8)	.252 (13) 678 (5) 159 (8T) 135 (2) 3.81 (5) 47 (3) 154 (8) .978 (13)	.266 (10) 787 (8) 187 (8) 192 (10) 4.45 (7) 37 (11) 137 (12) .978 (12T)	.257 (1: 729 (: 211 (- 176 (: 4.10 (: 36 (1: 151 (7: .978 (13:	2) .255 (11 2) .744 (7 4) .206 (6 7) .184 (7 2) .4.25 (8 1) .46 (5T T) .38 (9T	.264 (5) 643 (3) 155 (11) 7 165 (9) 1 3.69 (3) 56 (2) 7 134 (15) 7 .985 (3T)	80 (6) .243 (16) .556 (1) .124 (15) .127 (1) .3.16 (1) .58 (1) .164 (2) .981 (10T)	102 (5)58 .262 (10) .684 (4) .203 (4) .178 (10) .4.01 (4) .51 (3) .145 (8) .988 (1)	.253 (15 755 (12 149 (11 182 (12 4.38 (12 40 (9 141 (11 .983 (10
Stolen Bases Average Opponent Runs Los Angeles HR Opponent HR Staff EPA Saves Double Plays Fielding Percentage	1055 (6) 74 (8) .270 (6) 509 (7) 115 (7) 90 (2) 4.17 (9) 20 (14) 104 (9) .980 (8T) 2006	127 (5) .264 (7) 609 (2) 140 (7) 125 (3) 3.66 (2) 37 (7) 120 (10T) .976 (14) 2007	124 (6) .252 (13) .652 (2) 150 (6) 125 (3) 3.46 (1) 50 (2) 143 (12T) .980 (5T)	.268 (4) 645 (2) 174 (2T) 163 (9) 3.62 (4T) 45 (3T) 104 (14) .981 (8) 2009	.252 (13) 678 (5) 159 (8T) 135 (2) 3.81 (5) 47 (3) 154 (8) .978 (13)	.266 (10) 787 (8) 187 (8) 192 (10) 4.45 (7) 37 (11) 137 (12) .978 (12T)	.257 (1) 729 (2) 211 (4) 176 (1) 4.10 (2) 36 (1) 151 (7) .978 (13)	2) .255 (11 2) .744 (7 4) .206 (6 7) .184 (7 2) .4.25 (8 11) .46 (5T 17) .981 (12T	.264 (5) .264 (5) .264 (3) .264 (3) .265 (11) .265 (12) .266 (2) .266	80 (6) .243 (16) .556 (1) .124 (15) .127 (1) .3.16 (1) .58 (1) .64 (2) .981 (10T) .981 (10T)	102 (5)58 .262 (10) .684 (4) .203 (4) .178 (10) .4.01 (4) .51 (3) .145 (8) .988 (1) .2017	.253 (15 755 (12 149 (11 182 (12 4.38 (12 40 (9 141 (11 .983 (10 <b>2018</b>
Stolen Bases Average Opponent Runs Los Angeles HR Opponent HR Staff ERA Saves Double Plays Fielding Percentage  Games Runs	1055 (6) 74 (8) .270 (6) 509 (7) 115 (7) 90 (2) 4.17 (9) 20 (14) 104 (9) .980 (8T) 2006 162 820 (4)	127 (5) .264 (7) 609 (2) 140 (7) 125 (3) 3.66 (2) 37 (7) 120 (10T) .976 (14)  2007 162 735 (10)	124 (6) .252 (13) 652 (2) 150 (6) 125 (3) 3.46 (1) 50 (2) 143 (12T) .980 (ST)  2008 162 700 (13)	.268 (4) 645 (2) 174 (2T) 163 (9) 3.62 (4T) 45 (3T) 104 (14) .981 (8) 2009 162 780 (4)	.252 (13) 678 (5) 159 (8T) 135 (2) 3.81 (5) 47 (3) 154 (8) .978 (13) 2010 162 667 (11)	.266 (10) 787 (8) 187 (8) 192 (10) 4.45 (7) 37 (11) 137 (12) .978 (12T)  2011 161 644 (9)	.257 (1) 729 (2) 211 (4) 176 (1) 4.10 (2) 36 (1) 151 (7) .978 (13) 2012 162 637 (13)	2) .255 (11 2) .744 (7 4) .206 (6 7) .184 (7 2) .4.25 (8 1) .46 (5T 1) .981 (12T 2013 162 649 (7)		80 (6) .243 (16) 556 (1) 124 (15) 127 (1) 3.16 (1) 58 (1) 164 (2) .981 (10T) 2016 162 8) 725 (7)	102 (5)58 262 (10) 684 (4) 203 (4) 178 (10) 4.01 (4) 51 (3) 145 (8) .988 (1) 2017 162 770 (6)	.253 (15 755 (12 149 (11 182 (12 4.38 (12 40 (9 141 (11 .983 (10 <b>2018</b>
Stolen Bases Average Dpponent Runs Los Angeles HR Dpponent HR Staff ERA Saves Double Plays Fielding Percentage  Sames Runs Hits	1055 (6) 74 (8) .270 (6) 509 (7) 115 (7) 90 (2) 417 (9) 20 (14) 104 (9) .980 (8T) <b>2006</b> 162 820 (4) 1552 (1)	127 (5) .264 (7) 609 (2) 140 (7) 125 (3) 3.66 (2) 37 (7) 120 (10T) .976 (14)  2007 162 735 (10) 1544 (4)	124 (6) .252 (13) 652 (2) 150 (6) 125 (3) 3.46 (1) 50 (2) 143 (12T) .980 (5T)  2008 162 700 (13) 1455 (6)	.268 (4) 645 (2) 174 (2T) 163 (9) 3.62 (4T) 45 (3T) 104 (14) .981 (8) 2009 162 780 (4) 1511 (1)	.252 (13) 678 (5) 159 (8T) 135 (2) 3.81 (5) 47 (3) 154 (8) .978 (13) 2010 162 667 (11) 1368 (10)	.266 (10) 787 (8) 187 (8) 192 (10) 4.45 (7) 37 (11) 137 (12) .978 (12T)  2011 161 644 (9) 1395 (9)	.257 (1) 729 (2) 211 (4) 176 (1) 4.10 (2) 36 (1) 151 (7) .978 (13) 2012 162 637 (13) 1369 (9)	2) .255 (11 2) .744 (7 4) .206 (6 77) .184 (7 7) .425 (8 1) .46 (5T T) .38 (9T T) .981 (12T 2013 162 649 (7) 1447 (4) .1	264 (5) 264 (5) 264 (5) 265 (9) 266 (9) 266 (9) 266 (9) 266 (9) 276 (10) 287 (20) 288 (31) 298 (31) 298 (31) 2014 2015 2016 2016 2017	80 (6) .243 (16) .556 (1) 124 (15) 127 (1) 3.16 (1) 58 (1) 164 (2) .981 (10T) 2016 162 8) 725 (7) 33 1376 (11)	102 (5)58 262 (10) 684 (4) 203 (4) 178 (10) 4.01 (4) 51 (3) 145 (8) .988 (1)  2017 162 770 (6) 1347 (13)	.253 (15 755 (12 149 (11 182 (12 4.38 (12 40 (9 141 (11 .983 (10 <b>2018</b> 163 804 (1
Stolen Bases Average Opponent Runs Los Angeles HR Opponent HR Staff EPA Saves Double Plays Fielding Percentage  Games Runs Stolen Bases	1055 (6) 74 (8) .270 (6) 509 (7) 115 (7) 90 (2) 4.17 (9) 20 (14) 104 (9) .980 (81) 2006 162 820 (4) 1552 (1) 128 (2)	127 (5) .264 (7) 609 (2) 140 (7) 125 (3) 3.66 (2) 37 (7) 120 (10T) .976 (14)  2007 162 735 (10) 1544 (4) 137 (3)	124 (6) .252 (13) .652 (2) .150 (6) .125 (3) .3.46 (1) .50 (2) .143 (12T) .980 (5T) .980 (5T) .980 (13) .1455 (6) .126 (4)	.268 (4) 645 (2) 174 (2T) 163 (9) 3.62 (4T) 104 (14) .981 (8) 2009 162 780 (4) 1511 (1) 116 (3)	.252 (13) 678 (5) 159 (8T) 135 (2) 3.81 (5) 47 (3) 154 (8) .978 (13) 2010 162 667 (11) 1368 (10) 92 (8T)	.266 (10) 787 (8) 187 (8) 192 (10) 4.45 (7) 37 (11) 137 (12) .978 (12T)  2011 611 644 (9) 1395 (9) 126 (4)	.257 (1) 729 (2) 211 (4) 176 (2) 4.10 (3) 36 (1) 151 (7) .978 (13) 2012 162 637 (13) 1369 (9) 104 (8)	2) 255 (11 2) 744 (7 4) 206 (6 7) 184 (7 22) 4.25 (8 1) 46 (51 1) 38 (91 1) .981 (121 2013 162 649 (7) 1447 (4) 1 78 (71)	)	80 (6) 243 (16) 556 (1) 124 (15) 127 (1) 3.16 (1) 58 (1) 164 (2) .981 (10T) 2016 162 8) 725 (7) 3) 1376 (11) 3) 45 (13)	102 (5)58 262 (10) 684 (4) 203 (4) 178 (10) 4.01 (4) 51 (3) 145 (8) .988 (1)  2017 162 770 (6) 1347 (13) 77 (81)	.253 (15 755 (12 149 (11 182 (12 4.38 (12 40 (9 141 (11 .983 (10 <b>2018</b> 163 804 (1 1394 (7 75 (9
Stolen Bases Average Opponent Runs Los Angeles HR Opponent HR Staff ERA Saves Double Plays Fielding Percentage  Games Runs Hits Stolen Bases Batting Average	1055 (6) 74 (8) .270 (6) 509 (7) 115 (7) 90 (2) 417 (9) 20 (14) 104 (9) .980 (8T) 2006 162 820 (4) 1552 (1) 128 (2) .276 (1)	127 (5) .264 (7) .609 (2) .140 (7) .125 (3) .3.66 (2) .37 (7) .20 (101) .976 (14) .735 (10) .1544 (4) .137 (3) .275 (21)	124 (6) 252 (13) 652 (2) 150 (6) 125 (3) 3.46 (1) 50 (2) 143 (12T) .980 (5T) 2008 162 700 (13) 1455 (6) 126 (4) .264 (5)	.268 (4) 645 (2) 174 (2T) 163 (9) 3.62 (4T) 45 (3T) 104 (14) .981 (8) 2009 162 780 (4) 1511 (1) 116 (3) .270 (1)	.252 (13) 678 (5) 159 (8T) 135 (2) 3.81 (5) 47 (3) 154 (8) .978 (13) 2010 162 667 (11) 1368 (10) 92 (8T) .252 (10)	.266 (10) 787 (8) 187 (8) 192 (10) 4.45 (7) 37 (11) 137 (12) .978 (12T)  2011 161 644 (9) 1395 (9) 126 (4) .257 (6)	.257 (i. 729 (	2) 255 (11 2) 744 (7 4) 206 (6 7) 184 (7 2) 4.25 (8 1) 46 (5T 1) 138 (9T 1) .981 (12T 2013 162 649 (7) 1447 (4) 1 78 (7T) 264 (3)	) .264 (5) (643 (3) (643 (3) (1) (155 (11) (1) (155 (11) (1) (155 (11) (1) (155 (11) (	80 (6) .243 (16) .243 (16) .556 (1) .124 (15) .127 (1) .3.16 (1) .58 (1) .64 (2) .981 (10T) .162 .81 .725 (7) .31 .1376 (11) .33 .45 (13) .01 .249 (11)	102 (5)58 262 (10) 684 (4) 203 (4) 178 (10) 4.01 (4) 51 (3) 145 (8) 988 (1) 2017 162 770 (6) 1347 (13) 77 (8T) 249 (11T)	.253 (15 755 (12 149 (11 182 (12 4.38 (12 40 (9 141 (11 .983 (10 <b>2018</b> 163 804 (1 1394 (7 75 (9 .250 (8
Stolen Bases Average Opponent Runs Los Angeles HR Opponent HR Staff ERA Saves Double Plays Fielding Percentage  Games Runs Hits Stolen Bases Batting Average Opponent Runs	1055 (6) 74 (8) .270 (6) 509 (7) 115 (7) 190 (2) 417 (9) 20 (14) 104 (9) .980 (8T) 2006 162 820 (4) 1552 (1) 128 (2) .276 (1) 751 (4)	127 (5) .264 (7) .609 (2) .140 (7) .125 (3) .3.66 (2) .70 (107) .976 (14) .976 (14) .975 (10) .975 (17) .975 (17) .975 (17) .977 (17) .977 (4)	124 (6) 252 (13) 652 (2) 150 (6) 125 (3) 3.46 (1) 50 (2) 143 (127) .980 (5T) 2008 162 700 (13) 1455 (6) 126 (4) 264 (5) 648 (1)	.268 (4) 645 (2) 174 (2T) 163 (9) 3.62 (4T) 45 (3T) 104 (14) .981 (8) <b>2009</b> 162 780 (4) 1511 (1) 116 (3) .270 (1) 611 (1T)	.252 (13) 678 (5) 159 (8T) 135 (2) 3.81 (5) 47 (3) 154 (8) .978 (13) 2010 162 667 (11) 1368 (10) 92 (8T) .252 (10) 692 (8)	.266 (10) 787 (8) 187 (8) 187 (8) 192 (10) 4.45 (7) 37 (11) 137 (12) .978 (12T) 2011 161 644 (9) 1395 (9) 126 (4) 257 (6) 612 (5)	.257 (T. 729 () 211 () 176 ()	2) .255 (11 2) .744 (7 4) .206 (6 7) .184 (7 2) .4.25 (8 1) .46 (5T 1) .38 (19 1) .981 (12T 2013 162 649 (7) 1447 (4) .1 78 (7T) 264 (3) 582 (3)	)	80 (6) .243 (16) .243 (16) .556 (1) .124 (15) .127 (1) .3.16 (1) .58 (1) .981 (10T) .981 (10T) .981 (37) .	102 (5)58 .262 (10) .684 (4) .178 (10) .4.01 (4) .51 (3) .145 (8) .988 (1) .988 (1) .987 (13) .77 (81) .249 (117) .580 (1)	.253 (15 755 (12 149 (11 182 (12 4.38 (12) 40 (9) 141 (11 .983 (10) <b>2018</b> 163 804 (1 1394 (7 75 (9) .250 (8 610 (1
Stolen Bases Average Opponent Runs Los Angeles HR Opponent HR Staff ERA Saves Double Plays Fielding Percentage  Games Runs Stolen Bases Batting Average Opponent Runs Los Angeles HR	1055 (6) 74 (8) .270 (6) 509 (7) 115 (7) 90 (2) 417 (9) 20 (14) 104 (9) .980 (8T) 2006 162 820 (4) 1552 (1) 128 (2) .276 (1)	127 (5) .264 (7) .609 (2) .140 (7) .125 (3) .3.66 (2) .37 (7) .20 (101) .976 (14) .735 (10) .1544 (4) .137 (3) .275 (21)	124 (6) 252 (13) 652 (2) 150 (6) 125 (3) 3.46 (1) 50 (2) 143 (12T) .980 (5T) 2008 162 700 (13) 1455 (6) 126 (4) .264 (5)	.268 (4) 645 (2) 174 (2T) 163 (9) 3.62 (4T) 45 (3T) 104 (14) .981 (8) 2009 162 780 (4) 1511 (1) 116 (3) .270 (1)	.252 (13) 678 (5) 159 (8T) 135 (2) 3.81 (5) 47 (3) 154 (8) .978 (13) 2010 162 667 (11) 1368 (10) 92 (8T) .252 (10)	.266 (10) 787 (8) 187 (8) 192 (10) 4.45 (7) 37 (11) 137 (12) .978 (12T)  2011 161 644 (9) 1395 (9) 126 (4) .257 (6)	.257 (i. 729 (	2) .255 (11 2) .255 (11 4) .206 (6 7) .184 (7 2) .4.25 (8 11) .46 (51 17) .38 (91 17) .981 (121 2013 162 649 (7) 1447 (4) .1 78 (71) .264 (3) 582 (3) 138 (10)	) .264 (5) (643 (3) (643 (3) (1) (155 (11) (1) (155 (11) (1) (155 (11) (1) (155 (11) (	80 (6) .243 (16) .243 (16) .124 (15) .127 (1) .3.16 (1) .58 (1) .164 (2) .981 (10T)  .981 (10T)  .162 .891 (2249 (11) .301 (33) .45 (33) .45 (33) .249 (11) .301 (34)	102 (5)58 262 (10) 684 (4) 203 (4) 178 (10) 4.01 (4) 51 (3) 145 (8) 988 (1) 2017 162 770 (6) 1347 (13) 77 (8T) 249 (11T)	.253 (15 755 (12 149 (11 182 (12 4.0 (9) 141 (11 .983 (10 <b>2018</b> 163 804 (1 1394 (7 75 (9) .250 (8 610 (1)
Stolen Bases Average Opponent Runs Los Angeles HR Opponent HR Staff ERA Saves Double Plays Fielding Percentage  Games Runs Stolen Bases Batting Average Opponent Runs Los Angeles HR Opponent HR Staff ERA	1055 (6) 74 (8) 270 (6) 509 (7) 115 (7) 90 (2) 417 (9) 20 (14) 980 (8T)  2006 162 820 (4) 1552 (1) 128 (2) 276 (1) 153 (15) 152 (1) 4.23 (4)	127 (5) 2.64 (7) 609 (2) 140 (7) 125 (3) 3.66 (2) 37 (7) 120 (10T) .976 (14) 2007 162 275 (2T) 727 (4) 129 (15) 146 (5) 4.20 (6)	124 (6) .252 (13) 652 (2) 150 (6) 125 (3) 3.46 (1) 50 (2) 143 (12T) .980 (5T) 2008 162 .264 (5) 648 (1) 137 (13) 125 (1) 3.68 (1)	268 (4) 645 (2) 174 (27) 163 (9) 3.62 (47) 104 (14) .981 (8) 2009 162 780 (4) 1511 (1) 116 (3) .270 (1) 145 (1) 127 (3) 3.41 (1)	252 (13) 678 (5) 159 (81) 135 (2) 3.81 (5) 47 (3) 154 (8) 978 (13)  2010 162 267 (11) 1368 (10) 92 (81) 2252 (10) 692 (8) 120 (15) 134 (37) 4.01 (8)	.266 (10) 787 (8) 187 (8) 187 (8) 192 (10) 4.45 (7) 37 (11) 137 (12) .978 (12T)  2011 161 644 (9) 1395 (9) 126 (4) 257 (6) 612 (5) 117 (12) 132 (6) 3.54 (5)	.257 (T. 729 (; 729 (; 729 (; 729 (; 729 (; 720 (;	22) .255 (ii) .744 (r) .744 (r) .744 (r) .745 (e) .77 (s) .745 (r) .745 (e) .75 (s) .745 (e) .75 (e) .	) 264 (5) 643 (3) 1) 155 (11) 1) 155 (11) 1) 165 (9) 1) 165 (9) 1) 36 (3) 1) 36 (3) 1) 34 (15) 1) 985 (31) 162 162 162 162 178 (2) 667 (2) 162 162 163 (1) 346 (1) 138 (1) 59 (1) 137 (1) 595 (1) 147 (1) 145 (5) 147 (1) 145 (5) 147 (1) 145 (5) 148 (1) 145 (5)	80 (6) 243 (16) 243 (16) 556 (1) 124 (15) 127 (1) 58 (1) 164 (2) 981 (107)  2016  162 99 (2249 (11) 3) (45 (13) 3) (45 (13) 3) (45 (13) 2) (638 (5) (10) 189 (8) (10) 189 (8) (10) 189 (8) (10) 189 (8) (10) 189 (8) (10) 189 (8) (10) 189 (8) (10) 189 (8) (10) 189 (8) (10) 189 (8) (10) 189 (8) (10)	102 (5)58 .262 (10) 684 (4) 203 (4) 178 (10) 4.01 (4) 51 (3) 145 (8) .988 (1) 2017 162 .770 (6) 1347 (13) 77 (8T) 249 (11T) 580 (1) 221 (4) 184 (5) 3.38 (1)	.253 (15 755 (12 149 (11 182 (12 4.38 (12 4.38 (12 4.38 (10 .983 (10 .983 (10 .983 (10 .2018 .1394 (7 .75 (9 .250 (8 .610 (1 .235 (1 .179 (9 .3.38 (1)
Stolen Bases Average Opponent Runs Los Angeles HR Opponent HR Staff ERA Saves Double Plays Fielding Percentage  Games Runs Hilts Stolen Bases Batting Average Opponent Runs Los Angeles HR Opponent HR Staff ERA Saves	1055 (6) 74 (8) 270 (6) 509 (7) 115 (7) 90 (2) 417 (9) 20 (14) 104 (9) 980 (81)  2006 162 820 (4) 1582 (1) 128 (2) 276 (1) 751 (4) 153 (15) 152 (1) 423 (4) 40 (7)	127 (5) 2.64 (7) 609 (2) 140 (7) 125 (3) 3.66 (2) 37 (7) 120 (101) 976 (14) 2007 162 735 (10) 1544 (4) 137 (3) 2275 (21) 727 (4) 146 (3) 4.20 (6) 4.5 (5)	124 (6) 252 (13) 652 (2) 150 (6) 125 (3) 3.46 (1) 50 (2) 143 (121) 980 (51) 455 (6) 48 (1) 1455 (6) 48 (1) 177 (13) 123 (1) 33 (1) 35 (1) 35 (1) 35 (1)	268 (4) 645 (2) 174 (27) 163 (9) 3.62 (41) 45 (31) 104 (14) 981 (8) 2009 162 780 (4) 1511 (1) 116 (3) .270 (1) 145 (11) 127 (3) 3.41 (1) 44 (4)	252 (13) 678 (5) 159 (8T) 135 (2) 3.81 (5) 47 (3) 154 (8) 978 (13) 2010 162 667 (11) 1368 (10) 92 (8T) 252 (10) 92 (8T) 4.01 (8) 4.01 (8) 4.01 (8) 4.01 (8)	.266 (10) 787 (8) 187 (8) 192 (10) 4.45 (7) 37 (11) 137 (12) 978 (12T)  2011 161 644 (9) 126 (4) 257 (6) 612 (5) 117 (12) 132 (6) 135 (5) 40 (12T)	.257 (i) 729 (i) 729 (i) 729 (i) 729 (i) 721 (i) 736 (i) 736 (i) 736 (i) 736 (i) 737 (i3) 737 (i3) 737 (i3) 736 (i) 737 (i3) 737	2) 255 (ii 74 (i	264 (5) (43 (3) (643 (3) (643 (3) (643 (3) (643 (3) (4) (4) (4) (4) (4) (4) (4) (4) (4) (4	80 (6) 243 (16) 243 (16) 124 (15) 127 (16) 137 (1) 158 (1) 164 (2) 981 (107) 162 81 725 (7) 31 1376 (11) 33 145 (13) 30 249 (11) 31 (45) 31 (4	102 (5)58 .262 (10) .684 (4) .203 (4) .178 (10) .401 (4) .51 (3) .145 (8) .988 (1) .988 (1) .988 (1) .2017 .162 .770 (6) .1347 (13) .77 (8T) .580 (1) .221 (4) .184 (5) .3.38 (1) .51 (2)	.253 (15 755 (12 149 (11 182 (12) 4.38 (12 4.38 (12 4.0 (9) 141 (11) .983 (10) <b>2018</b> 163 804 (1 1394 (7 75 (9) .250 (8 610 (1 235 (1 179 (9) 3.38 (1) 48 (3
Stolen Bases Average Opponent Runs Los Angeles HR Opponent HR Staff ERA Saves Double Plays Fielding Percentage  Games Runs Hitis Stolen Bases Batting Average Opponent Runs Los Angeles HR Staff ERA Saves Opponent HR Staff ERA Saves Souble Plays	1055 (6) 74 (8) 270 (6) 509 (7) 115 (7) 90 (2) 417 (9) 20 (14) 104 (9) .980 (8T)  2006 162 820 (4) 1552 (1) 128 (2) .276 (1) .751 (4) 153 (16) 152 (1) 4.23 (4) 40 (7) 174 (2)	127 (5) 2.64 (7) 609 (2) 140 (7) 125 (3) 3.66 (2) 37 (7) 120 (10T) 9.76 (14) 2007 162 735 (10) 1544 (4) 132 (15) 146 (3) 4.20 (6) 43 (5) 160 (4)	124 (6) 252 (13) 652 (2) 150 (6) 125 (3) 3.46 (1) 50 (2) 143 (121) 9.80 (51) 2008 162 700 (13) 1455 (6) 2.264 (5) 648 (1) 137 (13) 123 (1) 3.68 (1) 35 (1) 124 (8)	268 (4) 645 (2) 174 (27) 163 (9) 3.62 (4T) 45 (3T) 104 (14) 981 (8) 2009 162 780 (4) 1511 (1) 116 (3) 270 (1) 611 (17) 127 (3) 3.41 (1) 144 (4) 134 (12T)	252 (13) 678 (5) 159 (8T) 135 (2) 3.81 (5) 47 (3) 154 (8) .978 (13) 2010 162 667 (11) 1368 (10) 92 (8T) 92 (8T) 120 (15) 4.01 (8) 41 (5T) 4.01 (8) 41 (5T)	.266 (IO) 787 (8) 187 (8) 187 (8) 192 (10) 445 (7) 37 (11) 157 (12) .978 (127) 2011 161 644 (9) 1395 (9) 126 (4) 2.57 (6) 612 (5) 117 (12) 132 (6) 3.54 (5) 40 (127) [1] (16)	.257 (f) 729 (c) 729 (c) 729 (c) 729 (c) 721 (c) 721 (c) 721 (c) 721 (c) 725 (	22) .255 (ii 7 744 (7 744 (7 744 (7 745 (7 7 8 7 7 8 7 7 8 7 7 8 7 7 8 7 7 8 7 7 8	)	80 (6) 243 (16) 243 (16) 556 (1) 124 (15) 127 (1) 127 (1) 158 (1) 164 (2) .981 (10T) 162 (2) 157 (1) 157 (1) 157 (1) 157 (1) 157 (1) 157 (1) 157 (1) 157 (1) 165 (7) 1	102 (5)58 .262 (10) 684 (4) 203 (4) 178 (10) 4.01 (4) 51 (3) 145 (8) .988 (1) 2017 162 770 (6) 1347 (87) 7 (87) 7 (87) 7 (87) 158 (1) 164 (5) 3.38 (1) 51 (2) 131 (13)	.253 (15) 755 (12) 149 (11) 182 (12) 4.38 (12) 4.0 (9) 141 (11) .983 (10)  2018 163 804 (1) 1394 (7) 75 (9) .250 (8) 610 (1) 179 (9) 3.38 (1) 48 (3) 111 (15)
Stolen Bases Average Opponent Runs Los Angeles HR Opponent HR Staff ERA Saves Double Plays Fielding Percentage  Games Runs Hits Stolen Bases Batting Average Opponent Runs Los Angeles HR Staff ERA Saves Dopponent HR Staff ERA Saves Souble Plays	1055 (6) 74 (8) 270 (6) 509 (7) 115 (7) 90 (2) 417 (9) 20 (14) 104 (9) .980 (8T) 2006 162 820 (4) 1552 (1) 128 (2) 276 (1) 751 (4) 153 (15) 152 (1) 423 (4) 40 (7) 174 (2) .982 (10T)	127 (5) 264 (7) 609 (2) 140 (7) 125 (3) 3.66 (2) 37 (7) 120 (107) .976 (14) 2007 162 .275 (21) 727 (4) 129 (15) 146 (3) 420 (6) 45 (5) 160 (4) .981 (14)	124 (6) 252 (13) 652 (2) 150 (6) 125 (3) 3.46 (1) 50 (2) 143 (121) 980 (51) 455 (6) 48 (1) 1455 (6) 48 (1) 177 (13) 123 (1) 33 (1) 35 (1) 35 (1) 35 (1)	268 (4) 645 (2) 174 (27) 163 (9) 3.62 (41) 45 (31) 104 (14) 981 (8) 2009 162 780 (4) 1511 (1) 116 (3) .270 (1) 145 (11) 127 (3) 3.41 (1) 44 (4)	252 (13) 678 (5) 159 (8T) 135 (2) 3.81 (5) 47 (3) 154 (8) 978 (13) 2010 162 667 (11) 1368 (10) 92 (8T) 252 (10) 92 (8T) 4.01 (8) 4.01 (8) 4.01 (8) 4.01 (8)	.266 (IO) 787 (8) 187 (8) 187 (8) 192 (10) 445 (7) 37 (11) 157 (12) .978 (127) 2011 161 644 (9) 1395 (9) 126 (4) 2.57 (6) 612 (5) 117 (12) 132 (6) 3.54 (5) 40 (127) [1] (16)	.257 (f) 729 (c) 729 (c) 729 (c) 729 (c) 721 (c) 721 (c) 721 (c) 721 (c) 725 (	22) .255 (ii 7 744 (7 744 (7 744 (7 745 (7 7 8 7 7 8 7 7 8 7 7 8 7 7 8 7 7 8 7 7 8	264 (5) (43 (3) (643 (3) (643 (3) (643 (3) (643 (3) (4) (4) (4) (4) (4) (4) (4) (4) (4) (4	80 (6) 243 (16) 243 (16) 556 (1) 124 (15) 127 (1) 127 (1) 158 (1) 164 (2) .981 (10T) 162 (2) 157 (1) 157 (1) 157 (1) 157 (1) 157 (1) 157 (1) 157 (1) 157 (1) 165 (7) 1	102 (5)58 .262 (10) .684 (4) .203 (4) .178 (10) .401 (4) .51 (3) .145 (8) .988 (1) .988 (1) .988 (1) .2017 .162 .770 (6) .1347 (13) .77 (8T) .580 (1) .221 (4) .184 (5) .3.38 (1) .51 (2)	.253 (15 755 (12 149 (11) 182 (12 4.38 (12 40 (9) 141 (11) .983 (10) <b>2018</b> 163 804 (1) 1394 (7 75 (9) .250 (8) 610 (1) 235 (1) 179 (9) 3.38 (14) 48 (3) 111 (15)
Stolen Bases Average Opponent Runs Los Angeles HR Opponent HR Staff ERA Saves Double Plays Fielding Percentage  Games Runs Stolen Bases Batting Average Opponent Runs Los Angeles HR Opponent HR Staff ERA Saves Double Plays Fielding Percentage	1055 (6) 74 (8) 270 (6) 509 (7) 115 (7) 90 (2) 417 (9) 20 (14) 104 (9) .980 (8T)  2006 162 820 (4) 1552 (1) 128 (2) .276 (1) .751 (4) 153 (5) 152 (1) 4.23 (4) 40 (7) 174 (2) .982 (10T)	127 (5) 2.64 (7) 609 (2) 140 (7) 125 (3) 3.66 (2) 37 (7) 120 (1017) .976 (14) 2007 162 735 (10) 1544 (4) 137 (3) 2275 (21) 727 (4) 129 (15) 146 (3) 4.20 (6) 45 (5) 160 (4) .981 (14) 2020	124 (6) 252 (13) 652 (2) 150 (6) 125 (3) 3.46 (1) 50 (2) 143 (121) 9.80 (51) 2008 162 700 (13) 1455 (6) 2.264 (5) 648 (1) 137 (13) 123 (1) 3.68 (1) 35 (1) 124 (8)	268 (4) 645 (2) 174 (27) 163 (9) 3.62 (4T) 45 (3T) 104 (14) 981 (8) 2009 162 780 (4) 1511 (1) 116 (3) 270 (1) 611 (17) 127 (3) 3.41 (1) 144 (4) 134 (12T)	252 (13) 678 (5) 159 (8T) 135 (2) 3.81 (5) 47 (3) 154 (8) .978 (13) 2010 162 667 (11) 1368 (10) 92 (8T) 92 (8T) 120 (15) 4.01 (8) 41 (5T) 4.01 (8) 41 (5T)	.266 (IO) 787 (8) 187 (8) 187 (8) 192 (10) 445 (7) 37 (11) 157 (12) .978 (127) 2011 161 644 (9) 1395 (9) 126 (4) 2.57 (6) 612 (5) 117 (12) 132 (6) 3.54 (5) 40 (127) [1] (16)	.257 (f) 729 (c) 729 (c) 729 (c) 729 (c) 721 (c) 721 (c) 721 (c) 721 (c) 725 (	22) .255 (ii 7 744 (7 744 (7 744 (7 745 (7 7 8 7 7 8 7 7 8 7 7 8 7 7 8 7 7 8 7 7 8	)	80 (6) 243 (16) 243 (16) 556 (1) 124 (15) 127 (1) 127 (1) 158 (1) 164 (2) .981 (10T) 162 (2) 157 (1) 157 (1) 157 (1) 157 (1) 157 (1) 157 (1) 157 (1) 157 (1) 165 (7) 1	102 (5)58 .262 (10) 684 (4) 203 (4) 178 (10) 4.01 (4) 51 (3) 145 (8) .988 (1) 2017 162 770 (6) 1347 (87) 7 (87) 7 (87) 7 (87) 158 (1) 164 (5) 3.38 (1) 51 (2) 131 (13)	.253 (15 755 (12 149 (11) 182 (12 4.38 (12 40 (9) 141 (11) .983 (10) <b>2018</b> 163 804 (1) 1394 (7 75 (9) .250 (8) 610 (1) 235 (1) 179 (9) 3.38 (14) 48 (3) 111 (15)
Stolen Bases Average Opponent Runs Los Angeles HR Opponent HR Staff ERA Saves Double Plays Fielding Percentage  Games Runs Stolen Bases Batting Average Opponent HR Stolen Bases Batting Average Opponent HR Staff ERA Saves Double Plays Fielding Percentage	1055 (6) 74 (8) 270 (6) 509 (7) 115 (7) 90 (2) 417 (9) 20 (14) 104 (9) 980 (87) 206 162 820 (4) 1552 (1) 158 (2) 276 (1) 751 (4) 40 (7) 174 (2) 982 (107)	127 (5) 2.64 (7) 609 (2) 140 (7) 125 (3) 3.66 (2) 37 (7) 120 (107) 120 (107) 162 (735 (10) 1544 (4) 137 (3) 275 (21) 772 (4) 129 (15) 146 (3) 4.20 (6) 43 (5) 160 (4) 981 (14) 2020 60	124 (6) 252 (13) 652 (2) 150 (6) 125 (3) 3.46 (1) 50 (2) 143 (121) 9.80 (51) 2008 162 700 (13) 1455 (6) 2.264 (5) 648 (1) 137 (13) 123 (1) 3.68 (1) 35 (1) 124 (8)	268 (4) 645 (2) 174 (27) 163 (9) 3.62 (4T) 45 (3T) 104 (14) 981 (8) 2009 162 780 (4) 1511 (1) 116 (3) 270 (1) 611 (17) 127 (3) 3.41 (1) 144 (4) 134 (12T)	252 (13) 678 (5) 159 (8T) 135 (2) 3.81 (5) 47 (3) 154 (8) .978 (13) 2010 162 667 (11) 1368 (10) 92 (8T) 92 (8T) 120 (15) 4.01 (8) 41 (5T) 4.01 (8) 41 (5T)	.266 (IO) 787 (8) 187 (8) 187 (8) 192 (10) 445 (7) 37 (11) 157 (12) .978 (127) 2011 161 644 (9) 1395 (9) 126 (4) 2.57 (6) 612 (5) 117 (12) 132 (6) 3.54 (5) 40 (127) [1] (16)	.257 (f) 729 (c) 729 (c) 729 (c) 729 (c) 721 (c) 721 (c) 721 (c) 721 (c) 725 (	22) .255 (ii 7 744 (7 744 (7 744 (7 745 (7 7 8 7 7 8 7 7 8 7 7 8 7 7 8 7 7 8 7 7 8	)	80 (6) 243 (16) 243 (16) 556 (1) 124 (15) 127 (1) 127 (1) 158 (1) 164 (2) .981 (10T) 162 (2) 157 (1) 157 (1) 157 (1) 157 (1) 157 (1) 157 (1) 157 (1) 157 (1) 165 (7) 1	102 (5)58 .262 (10) 684 (4) 203 (4) 178 (10) 4.01 (4) 51 (3) 145 (8) .988 (1) 2017 162 770 (6) 1347 (87) 7 (87) 7 (87) 7 (87) 158 (1) 164 (5) 3.38 (1) 51 (2) 131 (13)	.253 (15 755 (12 149 (ii) 182 (12 4.38 (12 4.0 (9 141 (ii) .983 (10 <b>2018</b> 163 804 (i 1394 (7 75 (9 .250 (8 610 (i 179 (9 3.38 (ii) 48 (3) 111 (15
Stolen Bases Average Opponent Runs Los Angeles HR Opponent HR Staff ERA Saves Double Plays Fielding Percentage  Games Runs Hits Stolen Bases Batting Average Opponent Runs Los Angeles HR Opponent HR Staff ERA Saves Double Plays Fielding Percentage	1055 (6) 74 (8) 270 (6) 509 (7) 115 (7) 90 (2) 417 (9) 20 (14) 104 (9) .980 (8T)  2006 162 820 (4) 1552 (1) 128 (2) .276 (1) .751 (4) 153 (5) 152 (1) 4.23 (4) 40 (7) 174 (2) .982 (10T)	127 (5) 264 (7) 609 (2) 140 (7) 125 (3) 3.66 (2) 37 (7) 120 (107) .976 (14) 2007 162 275 (21) 727 (4) 129 (15) 420 (6) 43 (5) 160 (4) .981 (14) 2020 60 349 (1)	124 (6) 252 (13) 652 (2) 150 (6) 125 (3) 3.46 (1) 50 (2) 143 (121) 9.80 (51) 2008 162 700 (13) 1455 (6) 2.264 (5) 648 (1) 137 (13) 123 (1) 3.68 (1) 35 (1) 124 (8)	268 (4) 645 (2) 174 (27) 163 (9) 3.62 (4T) 45 (3T) 104 (14) 981 (8) 2009 162 780 (4) 1511 (1) 116 (3) 270 (1) 611 (17) 127 (3) 3.41 (1) 144 (4) 134 (12T)	252 (13) 678 (5) 159 (8T) 135 (2) 3.81 (5) 47 (3) 154 (8) .978 (13) 2010 162 667 (11) 1368 (10) 92 (8T) 92 (8T) 120 (15) 4.01 (8) 41 (5T) 4.01 (8) 41 (5T)	.266 (IO) 787 (8) 187 (8) 187 (8) 192 (10) 445 (7) 37 (11) 157 (12) .978 (127) 2011 161 644 (9) 1395 (9) 126 (4) 2.57 (6) 612 (5) 117 (12) 132 (6) 3.54 (5) 40 (127) [1] (16)	.257 (f) 729 (c) 729 (c) 729 (c) 729 (c) 721 (c) 721 (c) 721 (c) 721 (c) 725 (	22) .255 (ii 7 744 (7 744 (7 744 (7 745 (7 7 8 7 7 8 7 7 8 7 7 8 7 7 8 7 7 8 7 7 8	) 264 (5) (43 (3) (43 (3) (44 (4) (4) (4) (4) (47 (4) 4) (45 (5) (13 (	80 (6) 243 (16) 243 (16) 556 (1) 124 (15) 127 (1) 127 (1) 158 (1) 164 (2) .981 (10T) 162 (2) 157 (1) 157 (1) 157 (1) 157 (1) 157 (1) 157 (1) 157 (1) 157 (1) 165 (7) 1	102 (5)58 .262 (10) 684 (4) 203 (4) 178 (10) 4.01 (4) 51 (3) 145 (8) .988 (1) 2017 162 770 (6) 1347 (87) 7 (87) 7 (87) 7 (87) 158 (1) 164 (5) 3.38 (1) 51 (2) 131 (13)	.253 (15 755 (12 149 (ii) 182 (12 4.38 (12 4.0 (9 141 (ii) .983 (10 <b>2018</b> 163 804 (i 1394 (7 75 (9 .250 (8 610 (i 179 (9 3.38 (ii) 48 (3) 111 (15
Stolen Bases Average Opponent Runs Los Angeles HR Opponent HR Staff ERA Saves Double Plays Fielding Percentage  Games Runs Stolen Bases Batting Average Opponent Runs Los Angeles HR Opponent HR Staff ERA Saves Dopponent Runs Los Angeles HR Opponent HR Staff ERA Saves Double Plays Fielding Percentage	1055 (6) 74 (8) 270 (6) 509 (7) 115 (7) 90 (2) 417 (9) 20 (14) 104 (9) .980 (81)  2006 162 820 (4) 1552 (1) 128 (2) 276 (1) 751 (4) 153 (15) 152 (1) 423 (4) 40 (7) 174 (2) .982 (101) 2019 162 888 (1)	127 (5) 2.64 (7) 609 (2) 140 (7) 125 (3) 3.66 (2) 37 (7) 120 (107) 120 (107) 162 (735 (10) 1544 (4) 137 (3) 275 (21) 772 (4) 129 (15) 146 (3) 4.20 (6) 43 (5) 160 (4) 981 (14) 2020 60	124 (6) 252 (13) 652 (2) 150 (6) 125 (3) 3.46 (1) 50 (2) 143 (121) 9.80 (51) 2008 162 700 (13) 1455 (6) 2.264 (5) 648 (1) 137 (13) 123 (1) 3.68 (1) 35 (1) 124 (8)	268 (4) 645 (2) 174 (27) 163 (9) 3.62 (4T) 45 (3T) 104 (14) 981 (8) 2009 162 780 (4) 1511 (1) 116 (3) 270 (1) 611 (17) 127 (3) 3.41 (1) 144 (4) 134 (12T)	252 (13) 678 (5) 159 (8T) 135 (2) 3.81 (5) 47 (3) 154 (8) .978 (13) 2010 162 667 (11) 1368 (10) 92 (8T) 92 (8T) 120 (15) 4.01 (8) 41 (5T) 4.01 (8) 41 (5T)	.266 (IO) 787 (8) 187 (8) 187 (8) 192 (10) 445 (7) 37 (11) 157 (12) .978 (127) 2011 161 644 (9) 1395 (9) 126 (4) 2.57 (6) 612 (5) 117 (12) 132 (6) 3.54 (5) 40 (127) [1] (16)	.257 (f) 729 (c) 729 (c) 729 (c) 729 (c) 721 (c) 721 (c) 721 (c) 721 (c) 725 (	22) .255 (ii 7 744 (7 744 (7 744 (7 745 (7 7 8 7 7 8 7 7 8 7 7 8 7 7 8 7 7 8 7 7 8	) 264 (5) (43 (3) (43 (3) (44 (4) (4) (4) (4) (47 (4) 4) (45 (5) (13 (	80 (6) 243 (16) 243 (16) 556 (1) 124 (15) 127 (1) 127 (1) 158 (1) 164 (2) .981 (10T) 162 (2) 157 (1) 157 (1) 157 (1) 157 (1) 157 (1) 157 (1) 157 (1) 157 (1) 165 (7) 1	102 (5)58 .262 (10) 684 (4) 203 (4) 178 (10) 4.01 (4) 51 (3) 145 (8) .988 (1) 2017 162 770 (6) 1347 (87) 7 (87) 7 (87) 7 (87) 158 (1) 164 (5) 3.38 (1) 51 (2) 131 (13)	.253 (15 755 (12 149 (ii) 182 (12 4.38 (12 4.0 (9 141 (ii) .983 (10 <b>2018</b> 163 804 (i 1394 (7 75 (9 .250 (8 610 (i 179 (9 3.38 (ii) 48 (3) 111 (15
Stolen Bases Average Opponent Runs Los Angeles HR Opponent HR Staff ERA Saves Double Plays Fielding Percentage  Games Runs Hitis Stolen Bases Batting Average Opponent Runs Cos Angeles HR Opponent HR Staff ERA Saves Double Plays Fielding Percentage	1055 (6) 74 (8) 270 (6) 509 (7) 115 (7) 90 (2) 417 (9) 20 (14) 104 (9) .980 (81)  2006 152 820 (4) 1552 (1) 128 (2) 276 (1) 751 (4) 153 (5) (107) 174 (2) .982 (101) 2019 162 888 (1) 1414 (7) 57 (1) 527 (1)	127 (5) 2.64 (7) 609 (2) 140 (7) 125 (3) 3.66 (2) 37 (7) 120 (107) .976 (14) 2007 162 275 (21) 1544 (4) 137 (3) 2275 (21) 146 (3) 4.20 (6) 43 (5) 160 (4) .981 (14) 2020 60 349 (1) 523 (5) 29 (5) 85 (8) 25 (6) (8)	124 (6) 252 (13) 652 (2) 150 (6) 125 (3) 3.46 (1) 50 (2) 143 (121) 9.80 (51) 2008 162 700 (13) 1455 (6) 2.264 (5) 648 (1) 137 (13) 123 (1) 3.68 (1) 35 (1) 124 (8)	268 (4) 645 (2) 174 (27) 163 (9) 3.62 (4T) 45 (3T) 104 (14) 981 (8) 2009 162 780 (4) 1511 (1) 116 (3) 270 (1) 611 (17) 127 (3) 3.41 (1) 144 (4) 134 (12T)	252 (13) 678 (5) 159 (8T) 135 (2) 3.81 (5) 47 (3) 154 (8) .978 (13) 2010 162 667 (11) 1368 (10) 92 (8T) 92 (8T) 120 (15) 4.01 (8) 41 (5T) 4.01 (8) 41 (5T)	.266 (IO) 787 (8) 187 (8) 187 (8) 192 (10) 445 (7) 37 (11) 157 (12) .978 (127) 2011 161 644 (9) 1395 (9) 126 (4) 2.57 (6) 612 (5) 117 (12) 132 (6) 3.54 (5) 40 (127) [1] (16)	.257 (f) 729 (c) 729 (c) 729 (c) 729 (c) 721 (c) 721 (c) 721 (c) 721 (c) 725 (	22) 255 (ii 744 [7 44] 206 (ic 7) 184 [7 425 (ic 11) 144 [25 425 (ic 11) 146 [5] 17 138 [9] 17 1 138 [9] 17 1 142 [44 12] 1447 [44 17 78 [7T] 12.264 [3] 138 [10] 127 [4T] 13.25 [2] 3 46 [4]	) 264 (5) (43 (3) (43 (3) (44 (4) (4) (4) (4) (47 (4) 4) (45 (5) (13 (	80 (6) 243 (16) 243 (16) 556 (1) 124 (15) 127 (1) 127 (1) 158 (1) 164 (2) .981 (10T) 162 (2) 157 (1) 157 (1) 157 (1) 157 (1) 157 (1) 157 (1) 157 (1) 157 (1) 165 (7) 1	102 (5)58 .262 (10) 684 (4) 203 (4) 178 (10) 4.01 (4) 51 (3) 145 (8) .988 (1) 2017 162 770 (6) 1347 (87) 7 (87) 7 (87) 7 (87) 158 (1) 164 (5) 3.38 (1) 51 (2) 131 (13)	.253 (15 755 (12 149 (ii) 182 (12 4.38 (12 4.0 (9 141 (ii) .983 (10 <b>2018</b> 163 804 (i 1394 (7 75 (9 .250 (8 610 (i 179 (9 3.38 (ii) 48 (3) 111 (15
Stolen Bases Average Opponent Runs Los Angeles HR Opponent HR Staff ERA Saves Double Plays Fielding Percentage  Games Runs Hitls Stolen Bases Batting Average Opponent HR Staff ERA Saves Deponent HR Staff ERA Saves Deponent HR Staff ERA Saves Cos Angeles HR Opponent HR Staff ERA Saves Bouble Plays Fielding Percentage  Games Runs Hitls Stolen Bases Batting Average Opponent HR Staff ERA Saves Deponent HR Staff ERA Saves Deponent HR Staff ERA Saves Batting Average Opponent Runs Stolen Bases Batting Average Opponent Runs	1055 (6) 74 (8) 270 (6) 509 (7) 115 (7) 90 (2) 417 (9) 90 (2) 417 (9) 980 (8T) 162 820 (4) 1522 (1) 128 (2) 276 (1) 751 (4) 40 (7) 774 (2) 982 (01) 162 886 (1) 162 886 (1) 163 (5) 165 (1) 165 (1) 165 (1) 161 (1) 161 (1)	127 (5) 2.64 (7) 609 (2) 140 (7) 125 (3) 3.66 (2) 37 (7) 120 (1017) .976 (14) 2007 162 735 (10) 1544 (4) 137 (5) 2.75 (21) 146 (3) 4.20 (6) 43 (5) 4.20 (6) 43 (5) 4.20 (6) 43 (5) 29 (76) 29	124 (6) 252 (13) 652 (2) 150 (6) 125 (3) 3.46 (1) 50 (2) 143 (121) 9.80 (51) 2008 162 700 (13) 1455 (6) 2.264 (5) 648 (1) 137 (13) 123 (1) 3.68 (1) 35 (1) 124 (8)	268 (4) 645 (2) 174 (27) 163 (9) 3.62 (4T) 45 (3T) 104 (14) 981 (8) 2009 162 780 (4) 1511 (1) 116 (3) 270 (1) 611 (17) 127 (3) 3.41 (1) 144 (4) 134 (12T)	252 (13) 678 (5) 159 (8T) 135 (2) 3.81 (5) 47 (3) 154 (8) .978 (13) 2010 162 667 (11) 1368 (10) 92 (8T) 92 (8T) 120 (15) 4.01 (8) 41 (5T) 4.01 (8) 41 (5T)	.266 (IO) 787 (8) 187 (8) 187 (8) 192 (10) 445 (7) 37 (11) 157 (12) .978 (127) 2011 161 644 (9) 1395 (9) 126 (4) 2.57 (6) 612 (5) 117 (12) 132 (6) 3.54 (5) 40 (127) [1] (16)	.257 (f) 729 (c) 729 (c) 729 (c) 729 (c) 721 (c) 721 (c) 721 (c) 721 (c) 725 (	22) 255 (ii 744 [7 44] 206 (ic 7) 184 [7 425 (ic 11) 144 [25 425 (ic 11) 146 [5] 17 138 [9] 17 1 138 [9] 17 1 142 [44 12] 1447 [44 17 78 [7T] 12.264 [3] 138 [10] 127 [4T] 13.25 [2] 3 46 [4]	) 264 (5) (43 (3) (43 (3) (44 (4) (4) (4) (4) (47 (4) 4) (45 (5) (13 (	80 (6) 243 (16) 243 (16) 556 (1) 124 (15) 127 (1) 127 (1) 158 (1) 164 (2) .981 (10T) 162 (2) 157 (1) 157 (1) 157 (1) 157 (1) 157 (1) 157 (1) 157 (1) 157 (1) 165 (7) 1	102 (5)58 .262 (10) 684 (4) 203 (4) 178 (10) 4.01 (4) 51 (3) 145 (8) .988 (1) 2017 162 770 (6) 1347 (87) 7 (87) 7 (87) 7 (87) 158 (1) 164 (5) 3.38 (1) 51 (2) 131 (13)	.253 (15 755 (12 149 (11) 182 (12 4.38 (12 4.0 (6) 141 (11) .983 (10) <b>2018</b> 163 804 (1) 1394 (7 75 (6) 610 (1) 235 (1) 48 (3) 48 (3) 111 (15
Stolen Bases Average Deponent Runs Los Angeles HR Deponent HR Staff ERA Saves Double Plays Fielding Percentage  Cames Runs Hits Stolen Bases Batting Average Deponent Runs Las Angeles HR Deponent HR Staff ERA Saves Double Plays Fielding Percentage  Cames Came	1055 (6) 74 (8) 270 (6) 509 (7) 115 (7) 90 (2) 417 (9) 20 (14) 104 (9) 980 (81) 206 162 820 (4) 1532 (1) 128 (2) 276 (1) 175 (4) 153 (5) 152 (1) 174 (2) 982 (107) 174 (2) 982 (107) 575 (1) 175 (1) 175 (2) 185 (1) 186 (1) 181 (7) 187 (1) 187 (1) 188 (1) 181 (7) 181 (1) 182 (1) 183 (1) 184 (1) 184 (1) 184 (1) 184 (1) 185 (1) 184 (1) 184 (1) 184 (1) 184 (1) 184 (1) 185 (1) 184 (1) 185 (1) 184 (1) 184 (1) 185 (1) 185 (1) 186 (1) 187 (1) 1	127 (5) 264 (7) 609 (2) 140 (7) 125 (3) 3.66 (2) 37 (7) 120 (107) .976 (14) 2007 162 .275 (21) 727 (4) 137 (3) 140 (15) 146 (3) 4.20 (6) 45 (5) 160 (4) .981 (14) 2020 60 349 (1) 523 (5) 29 (76) 256 (8) 213 (1) 18 (1)	124 (6) 252 (13) 652 (2) 150 (6) 125 (3) 3.46 (1) 50 (2) 143 (121) 9.80 (51) 2008 162 700 (13) 1455 (6) 2.264 (5) 648 (1) 137 (13) 123 (1) 3.68 (1) 35 (1) 124 (8)	268 (4) 645 (2) 174 (27) 163 (9) 3.62 (4T) 45 (3T) 104 (14) 981 (8) 2009 162 780 (4) 1511 (1) 116 (3) 270 (1) 611 (17) 127 (3) 3.41 (1) 144 (4) 134 (12T)	252 (13) 678 (5) 159 (8T) 135 (2) 3.81 (5) 47 (3) 154 (8) .978 (13) 2010 162 667 (11) 1368 (10) 92 (8T) 92 (8T) 120 (15) 4.01 (8) 41 (5T) 4.01 (8) 41 (5T)	.266 (IO) 787 (8) 187 (8) 187 (8) 192 (10) 445 (7) 37 (11) 157 (12) .978 (127) 2011 161 644 (9) 1395 (9) 126 (4) 2.57 (6) 612 (5) 117 (12) 132 (6) 3.54 (5) 40 (127) [1] (16)	.257 (f) 729 (c) 729 (c) 729 (c) 729 (c) 721 (c) 721 (c) 721 (c) 721 (c) 725 (	22) 255 (ii 744 [7 44] 206 (ic 7) 184 [7 425 (ic 11) 144 [25 425 (ic 11) 146 [5] 17 138 [9] 17 1 138 [9] 17 1 142 [44 12] 1447 [44 17 78 [7T] 12.264 [3] 138 [10] 127 [4T] 13.25 [2] 3 46 [4]	) 264 (5) (43 (3) (43 (3) (44 (4) (4) (4) (4) (47 (4) 4) (45 (5) (13 (	80 (6) 243 (16) 243 (16) 556 (1) 124 (15) 127 (1) 127 (1) 158 (1) 164 (2) .981 (10T) 162 (2) 157 (1) 157 (1) 157 (1) 157 (1) 157 (1) 157 (1) 157 (1) 157 (1) 165 (7) 1	102 (5)58 .262 (10) 684 (4) 203 (4) 178 (10) 4.01 (4) 51 (3) 145 (8) .988 (1) 2017 162 770 (6) 1347 (87) 7 (87) 7 (87) 7 (87) 158 (1) 164 (5) 3.38 (1) 51 (2) 131 (13)	.253 (15 755 (12 149 (11) 182 (12 4.38 (12 4.0 (6) 141 (11) .983 (10) <b>2018</b> 163 804 (1) 1394 (7 75 (6) 610 (1) 235 (1) 48 (3) 48 (3) 111 (15
Stolen Bases Average Opponent Runs Los Angeles HR Opponent HR Staff ERA Saves Double Plays Fielding Percentage  Games Runs Hits Stolen Bases Batting Average Opponent HR Staff ERA Saves Condition Saves Condition Stolen Bases Batting Average Opponent Runs Los Angeles HR Opponent HR Staff ERA Saves Saves Bouble Plays Fielding Percentage  Games Runs Hits Stolen Bases Batting Average Opponent Runs Los Angeles HR Opponent Runs Los Angeles HR Opponent Runs Los Angeles HR Opponent Runs	1055 (6) 74 (8) 270 (6) 509 (7) 115 (7) 90 (2) 417 (9) 20 (14) 104 (9) .980 (81)  2006 162 820 (4) 1552 (1) 128 (2) .276 (1) 751 (4) 153 (15) 152 (1) 744 (2) .982 (101)  2019 162 886 (1) 1414 (7) 57 (1) 613 (1) 279 (1) 615 (1) 155 (1)	127 (5) 2.64 (7) 609 (2) 140 (7) 125 (3) 3.66 (2) 37 (7) 120 (1017) .976 (14) 2007 162 735 (10) 1544 (4) 137 (3) 2275 (21) 146 (5) 4.20 (6) 43 (5) 160 (4) .981 (14) 2020 60 2349 (1) 256 (8) 225 (6) 23 (1) 118 (1) 66 (1) 66 (1)	124 (6) 252 (13) 652 (2) 150 (6) 125 (3) 3.46 (1) 50 (2) 143 (121) 9.80 (51) 2008 162 700 (13) 1455 (6) 2.264 (5) 648 (1) 137 (13) 123 (1) 3.68 (1) 35 (1) 124 (8)	268 (4) 645 (2) 174 (27) 163 (9) 3.62 (4T) 45 (3T) 104 (14) 981 (8) 2009 162 780 (4) 1511 (1) 116 (3) 270 (1) 611 (17) 127 (3) 3.41 (1) 144 (4) 134 (12T)	252 (13) 678 (5) 159 (8T) 135 (2) 3.81 (5) 47 (3) 154 (8) .978 (13) 2010 162 667 (11) 1368 (10) 92 (8T) 92 (8T) 120 (15) 4.01 (8) 41 (5T) 4.01 (8) 41 (5T)	.266 (IO) 787 (8) 187 (8) 187 (8) 192 (10) 445 (7) 37 (11) 157 (12) .978 (127) 2011 161 644 (9) 1395 (9) 126 (4) 2.57 (6) 612 (5) 117 (12) 132 (6) 3.54 (5) 40 (127) [1] (16)	.257 (f) 729 (c) 729 (c) 729 (c) 729 (c) 721 (c) 721 (c) 721 (c) 721 (c) 725 (	22) 255 (ii 744 [7 44] 206 (ic 7) 184 [7 425 (ic 11) 144 [25 425 (ic 11) 146 [5] 17 138 [9] 17 1 138 [9] 17 1 142 [44 12] 1447 [44 17 78 [7T] 12.264 [3] 138 [10] 127 [4T] 13.25 [2] 3 46 [4]	) 264 (5) (43 (3) (43 (3) (44 (4) (4) (4) (4) (47 (4) 4) (45 (5) (13 (	80 (6) 243 (16) 243 (16) 556 (1) 124 (15) 127 (1) 127 (1) 158 (1) 164 (2) .981 (10T) 162 (2) 157 (1) 157 (1) 157 (1) 157 (1) 157 (1) 157 (1) 157 (1) 157 (1) 165 (7) 1	102 (5)58 .262 (10) 684 (4) 203 (4) 178 (10) 4.01 (4) 51 (3) 145 (8) .988 (1) 2017 162 770 (6) 1347 (87) 7 (87) 7 (87) 7 (87) 158 (1) 164 (5) 3.38 (1) 51 (2) 131 (13)	.253 (15 755 (12 149 (11) 182 (12 4.38 (12 40 (9) 141 (11) .983 (10) <b>2018</b> 163 804 (1) 1394 (7 75 (9) .250 (8) 610 (1) 235 (1) 179 (9) 3.38 (14) 48 (3) 111 (15)
Stolen Bases Average Opponent Runs Los Angeles HR Opponent HR Staff ERA Saves Double Plays Fielding Percentage  Games Runs Stolen Bases Batting Average Opponent HR Stolen Bases Batting Average Opponent HR Stolen Bases Batting Average Opponent Bases Batting Average Opponent HR Stolen Bases Batting Average Opponent HR Stolen Bases Batting Average Opponent HR Stolen Bases Batting Average Opponent Runs Los Angeles HR Opponent Runs Los Angeles HR Opponent Runs Los Angeles HR Opponent HR Stolen Bases Batting Average Opponent Runs Los Angeles HR Opponent HR Stoff ERA	1055 (6) 74 (8) 270 (6) 509 (7) 115 (7) 90 (2) 417 (9) 20 (14) 104 (9) 980 (87)  206 162 820 (4) 1532 (1) 128 (2) 276 (1) 751 (4) 40 (7) 174 (2) 982 (07) 184 (7) 527 (1) 185 (1) 279 (1) 185 (3)	127 (5) 2.64 (7) 609 (2) 140 (7) 125 (3) 3.66 (2) 37 (7) 120 (1017) 1976 (14) 2007 162 735 (10) 1544 (4) 137 (5) 2.75 (21) 727 (4) 129 (15) 146 (3) 4.20 (6) 4.5 (5) 160 (4) 981 (14) 2020 60 3.49 (1) 2.525 (8) 29 (T6) 2.56 (8) 213 (1) 18 (1) 66 (1) 3.02 (1) 3.02 (1)	124 (6) 252 (13) 652 (2) 150 (6) 125 (3) 3.46 (1) 50 (2) 143 (121) 9.80 (51) 2008 162 700 (13) 1455 (6) 2.264 (5) 648 (1) 137 (13) 123 (1) 3.68 (1) 35 (1) 124 (8)	268 (4) 645 (2) 174 (27) 163 (9) 3.62 (4T) 45 (3T) 104 (14) 981 (8) 2009 162 780 (4) 1511 (1) 116 (3) 270 (1) 611 (17) 127 (3) 3.41 (1) 144 (4) 134 (12T)	252 (13) 678 (5) 159 (8T) 135 (2) 3.81 (5) 47 (3) 154 (8) .978 (13) 2010 162 667 (11) 1368 (10) 92 (8T) 92 (8T) 120 (15) 4.01 (8) 41 (5T) 4.01 (8) 41 (5T)	.266 (IO) 787 (8) 187 (8) 187 (8) 192 (10) 445 (7) 37 (11) 157 (12) .978 (127) 2011 161 644 (9) 1395 (9) 126 (4) 2.57 (6) 612 (5) 117 (12) 132 (6) 3.54 (5) 40 (127) [1] (16)	.257 (f) 729 (c) 729 (c) 729 (c) 729 (c) 721 (c) 721 (c) 721 (c) 721 (c) 725 (	22) 255 (ii 744 [7 44] 206 (ic 7) 184 [7 425 (ic 11) 144 [25 425 (ic 11) 146 [5] 17 138 [9] 17 1 138 [9] 17 1 142 [44 12] 1447 [44 17 78 [7T] 12.264 [3] 138 [10] 127 [4T] 13.25 [2] 3 46 [4]	) 264 (5) (43 (3) (43 (3) (44 (4) (4) (4) (4) (47 (4) 4) (45 (5) (13 (	80 (6) 243 (16) 243 (16) 556 (1) 124 (15) 127 (1) 127 (1) 158 (1) 164 (2) .981 (10T) 162 (2) 157 (1) 157 (1) 157 (1) 157 (1) 157 (1) 157 (1) 157 (1) 157 (1) 165 (7) 1	102 (5)58 .262 (10) 684 (4) 203 (4) 178 (10) 4.01 (4) 51 (3) 145 (8) .988 (1) 2017 162 770 (6) 1347 (87) 7 (87) 7 (87) 7 (87) 158 (1) 164 (5) 3.38 (1) 51 (2) 131 (13)	.253 (15) 755 (12) 149 (11) 182 (12) 4.38 (12) 4.0 (9) 141 (11) .983 (10) 2018 163 804 (1) 1394 (7) 75 (9) .250 (8) 610 (1) 235 (1) 179 (9) 3.38 (1) 48 (3) 111 (15)
Stolen Bases Average Opponent Runs Los Angeles HR Opponent HR Staff ERA Saves Games Runs Hits Stolen Bases Batting Average Opponent Runs Los Angeles HR Opponent HR Staff ERA Saves	1055 (6) 74 (8) 270 (6) 509 (7) 115 (7) 90 (2) 417 (9) 20 (14) 104 (9) .980 (8T) 2006 162 820 (4) 1552 (1) 128 (2) .276 (1) .751 (4) .153 (5) .152 (1) .423 (4) .40 (7) .74 (2) .982 (107) .527 (1) .527 (1) .527 (1) .527 (1) .53 (5) .527 (1) .548 (1) .549 (1) .557 (1) .557 (1) .557 (1) .557 (1) .557 (1) .557 (1) .557 (1) .557 (1) .557 (1) .558 (1) .557 (	127 (5) 264 (7) 609 (2) 140 (7) 125 (3) 3.66 (2) 37 (7) 120 (107) .976 (14) 2007 162 275 (21) 727 (4) 129 (15) 420 (6) 43 (5) 160 (4) .981 (14) 2020 (60 256 (8) 215 (1) 18 (1) 18 (1) 18 (1) 33 (5) 29 (76 (8) 256 (8) 215 (1) 16 (1) 16 (1) 16 (1) 15 (4) 16 (1) 15 (4) 16 (1) 15 (4) 16 (1) 16 (1) 16 (1) 16 (1) 16 (1) 16 (1) 15 (4) 17 (10) 17 (1	124 (6) 252 (13) 652 (2) 150 (6) 125 (3) 3.46 (1) 50 (2) 143 (121) 9.80 (51) 2008 162 700 (13) 1455 (6) 2.264 (5) 648 (1) 137 (13) 123 (1) 3.68 (1) 35 (1) 124 (8)	268 (4) 645 (2) 174 (27) 163 (9) 3.62 (4T) 45 (3T) 104 (14) 981 (8) 2009 162 780 (4) 1511 (1) 116 (3) 270 (1) 611 (17) 127 (3) 3.41 (1) 144 (4) 134 (12T)	252 (13) 678 (5) 159 (8T) 135 (2) 3.81 (5) 47 (3) 154 (8) .978 (13) 2010 162 667 (11) 1368 (10) 92 (8T) 92 (8T) 120 (15) 4.01 (8) 41 (5T) 4.01 (8) 41 (5T)	.266 (IO) 787 (8) 187 (8) 187 (8) 192 (10) 445 (7) 37 (11) 157 (12) .978 (127) 2011 161 644 (9) 1395 (9) 126 (4) 2.57 (6) 612 (5) 117 (12) 132 (6) 3.54 (5) 40 (127) [1] (16)	.257 (f) 729 (c) 729 (c) 729 (c) 729 (c) 721 (c) 721 (c) 721 (c) 721 (c) 725 (	22) 255 (ii 744 [7 44] 206 (ic 7) 184 [7 425 (ic 11) 144 [25 425 (ic 11) 146 [5] 17 138 [9] 17 1 138 [9] 17 1 142 [44 12] 1447 [44 17 78 [7T] 12.264 [3] 138 [10] 127 [4T] 13.25 [2] 3 46 [4]	) 264 (5) (43 (3) (43 (3) (44 (4) (4) (4) (4) (47 (4) 4) (45 (5) (13 (	80 (6) 243 (16) 243 (16) 556 (1) 124 (15) 127 (1) 127 (1) 158 (1) 164 (2) .981 (10T) 162 (2) 157 (1) 157 (1) 157 (1) 157 (1) 157 (1) 157 (1) 157 (1) 157 (1) 165 (7) 1	102 (5)58 .262 (10) 684 (4) 203 (4) 178 (10) 4.01 (4) 51 (3) 145 (8) .988 (1) 2017 162 770 (6) 1347 (87) 7 (87) 7 (87) 7 (87) 158 (1) 164 (5) 3.38 (1) 51 (2) 131 (13)	
Stolen Bases Average Opponent Runs Los Angeles HR Opponent HR Staff ERA Saves Double Plays Fielding Percentage  Games Runs Hits Stolen Bases Batting Average Opponent HR Staff ERA Saves Double Plays Fielding Percentage  Games Runs Hits Stolen Bases Batting Average Opponent HR Staff ERA Saves Double Plays Fielding Percentage  Games Runs Hits Stolen Bases Batting Average Opponent HR Staff ERA Saves Double Plays Fielding Percentage  Games Runs Los Angeles HR Opponent Runs Los Angeles HR Opponent HR Staff ERA Stolen Bases Batting Average Opponent Runs Los Angeles HR Opponent HR Staff ERA	1055 (6) 74 (8) 270 (6) 509 (7) 115 (7) 90 (2) 417 (9) 20 (14) 104 (9) 980 (87)  206 162 820 (4) 1532 (1) 128 (2) 276 (1) 751 (4) 40 (7) 174 (2) 982 (07) 184 (7) 527 (1) 185 (1) 279 (1) 185 (3)	127 (5) 2.64 (7) 609 (2) 140 (7) 125 (3) 3.66 (2) 37 (7) 120 (1017) 1976 (14) 2007 162 735 (10) 1544 (4) 137 (5) 2.75 (21) 727 (4) 129 (15) 146 (3) 4.20 (6) 4.5 (5) 160 (4) 981 (14) 2020 60 3.49 (1) 2.525 (8) 29 (T6) 2.56 (8) 213 (1) 18 (1) 66 (1) 3.02 (1) 3.02 (1)	124 (6) 252 (13) 652 (2) 150 (6) 125 (3) 3.46 (1) 50 (2) 143 (121) 9.80 (51) 2008 162 700 (13) 1455 (6) 2.264 (5) 648 (1) 137 (13) 123 (1) 3.68 (1) 35 (1) 124 (8)	268 (4) 645 (2) 174 (27) 163 (9) 3.62 (4T) 45 (3T) 104 (14) 981 (8) 2009 162 780 (4) 1511 (1) 116 (3) 270 (1) 611 (17) 127 (3) 3.41 (1) 144 (4) 134 (12T)	252 (13) 678 (5) 159 (8T) 135 (2) 3.81 (5) 47 (3) 154 (8) .978 (13) 2010 162 667 (11) 1368 (10) 92 (8T) 92 (8T) 120 (15) 4.01 (8) 41 (5T) 4.01 (8) 41 (5T)	.266 (IO) 787 (8) 187 (8) 187 (8) 192 (10) 445 (7) 37 (11) 157 (12) .978 (127) 2011 161 644 (9) 1395 (9) 126 (4) 2.57 (6) 612 (5) 117 (12) 132 (6) 3.54 (5) 40 (127) [1] (16)	.257 (f) 729 (c) 729 (c) 729 (c) 729 (c) 721 (c) 721 (c) 721 (c) 721 (c) 725 (	22) 255 (ii 744 [7 44] 206 (ic 7) 184 [7 425 (ic 11) 144 [25 425 (ic 11) 146 [5] 17 138 [9] 17 1 138 [9] 17 1 142 [44 12] 1447 [44 17 78 [7T] 12.264 [3] 138 [10] 127 [4T] 13.25 [2] 3 46 [4]	) 264 (5) (43 (3) (43 (3) (44 (4) (4) (4) (4) (47 (4) 4) (45 (5) (13 (	80 (6) 243 (16) 243 (16) 556 (1) 124 (15) 127 (1) 127 (1) 158 (1) 164 (2) .981 (10T) 162 (2) 157 (1) 157 (1) 157 (1) 157 (1) 157 (1) 157 (1) 157 (1) 157 (1) 165 (7) 1	102 (5)58 .262 (10) 684 (4) 203 (4) 178 (10) 4.01 (4) 51 (3) 145 (8) .988 (1) 2017 162 770 (6) 1347 (87) 7 (87) 7 (87) 7 (87) 158 (1) 164 (5) 3.38 (1) 51 (2) 131 (13)	.253 (15) 755 (12) 149 (11) 182 (12) 4.38 (12) 4.0 (9) 141 (11) .983 (10)  2018 163 804 (1) 1394 (7) 75 (9) .250 (8) 610 (1) 179 (9) 3.38 (1) 48 (3) 111 (15)

		Los Ang	eles Battin	g Leaders 195	8-2020	
Year	Games	Runs	Hits	Singles	Doubles	Triples
1958	Gilliam (147)	Neal (87)	Gilliam (145)	Gilliam (113)	Gilliam (25)	Roseboro (9)
1959	Neal (151)	Neal (103)	Neal (177)	Gilliam (131)	Neal (30)	Moon, Neal (11)
1960	Gilliam (151)	Gilliam (96)	Wills (152) Wills (173)	Wills (135) Wills (150)	Larker (26)	Moon (6)
1961	Wills (148)	Wills (105)		Wills (150)	Gilliam (26)	Wills (10)
1962	Wills (165) ***	Wills (130)	T. Davis (230)*	Wills (179)*	T. Davis (27)	Wills, W. Davis (10)
1963	W. Davis (156)	Wills (83)	T. Davis (181)	T. Davis (143)	Gilliam (27)	W. Davis (8)
1964	Wills (158)	W. Davis (91)	W. Davis (180)	Wills (151)	Roseboro (24)	W. Davis (7)
1965	Wills, Fairly (158)	Wills (92)	Wills (186)	Wills (165)*	Fairly (28)	Wills, Parker (7)
1966	Parker (156)	W. Davis (74)	W. Davis (177)	Wills (145)	W. Davis (31)	W. Davis (6)
1967	Fairly (153)	W. Davis (65)	W. Davis (146)	W. Davis (102)	Fairly (19)	W. Davis (9)
1968	W. Davis (160)	W. Davis (86)	W. Davis (161)	W. Davis (120)	Haller (27)	W. Davis (10)
1969	Sizemore (159)	Parker (76)	Sizemore (160)	Sizemore (131)	Davis, Parker (23)	W. Davis, Wills (8)
1970	Parker (161)*	W. Davis, Grabarkewitz (92)	Parker (196)	Parker (135)	Parker (47)*	W. Davis (16)*
1971	W. Davis (158)	W. Davis (84)	W. Davis (198)	Wills (149)	W. Davis (33)	W. Davis (10)
1972	W. Davis (149)	W. Davis (81)	W. Davis (178)	W. Davis (130)	W. Davis (22)	W. Davis (7)
1973	Russell (162)†	Ferguson (84)	W. Davis (170) W. Davis (171)	Buckner,	W. Davis (22) W. Davis (29)	W. Davis (7)
1813	Russell (102)1	reigusoir (04)	vv. Davis (1/1)	Russell (130)	W. Davis (28)	W. Davis (9)
1974	Russell (160)	Wynn (104)	Garvey (200)	Garvey (144)	Garvey (32)	Paciorek, Russell (6)
1975	Garvey (160)	Lopes (108)	Garvey (210)	Garvey (144)	Garvey (38)	Garvey (6)
1976	Garvey (162)	Garvey (85)	Garvey (200)	Buckner (154)	Garvey (37)	Lopes (7)
1977	Garvey (162)*	Smith (104)	Garvey (192)	Russell (138)	Russell (28)	Russell (6)
1978	Garvey (162) *	Lopes (93)	Garvey (202)*	Russell (140)	Garvey (36)	Garvey (9)
1979	Garvey (162)	Lopes (109)	Garvey (204)	Garvey (143)	Garvey (32)	Lopes (6)
1980	Garvey (163)*	Cey (81)	Garvey (200)*	Garvey (146)	Garvey (27)	Baker, Law (4)
1981	Garvey (110) *	Garvey (63)	Baker (128)	Baker (99)	Garvey (23)	Landreaux (4)
1982	Garvey (162) *	Sax (88)	Sax (180)	Sax (146)	Garvey (35)	Sax, Landreaux (7)
1983	Guerréro (160)	Sax (94)	Sax (175)	Sax (147)	Guerrero (28)	Guerrero,Thomas (6)
1984	Sax (145) ` ´	Guerrero (85)	Guerrero (162)	Guerrero (113)	Guerrero (29)	Landreaux (5)
1985	Landreaux (147)	Guerrero (99)	Guerrero (156)	Sax (123)	Marshall (27)	Duncan (6)
1986	Sax (157)	Sax (91)	Sax (210)	Sax (157)	Sax (43)	Sax (4)
1987	Sax (157)	Guerrero (89)	Guerrero (184)	Sax (136)	Scioscia, Shelby (26)	Sax (7)
1988	Sax (160)	Gibson (106)	Sax (175)	Sax (147)*	Gibson (28)	Shelby (6)
1989	Murray (160)	Murray (66)	Randolph (155)	Randolph (136)	Hamilton (35)	Gibson, Gonzalez,
						Griffin, Hatcher (2)
1990	Murray (155)	Murray (96)	Murray (184)	Murray (133)	Brooks (28)	Harris (4)
1991	Butler (161)*	Butler (112)*	Butler (182)	Butler (162)*	Murray (23)	Samuel (6)
1992	Butler (157)	Butler (86)	Butler (171)	Butler (143)*	Karros (30)	Butler (11)
1993	Karros,	Piazza (81)	Butler (181)	Butler (149)*	Snyder (33)	Butler (10)
1004	Offerman (157)	D. H (70)	Maria de el (177)	D. H (101)	Mara da al (07)	D. H (0)
1994	Wallach (113)	Butler (79)	Mondesi (133)	Butler (101)	Mondesi (27)	Butler (9)
1995	Karros (143)	Mondesi (91)	Karros (164)	Piazza (101)	Karros (29)	Mondesi,
1996	Mondesi (157)	Mondesi (98)	Mondesi (188)	Piazza (132)	Mondesi (40)	Offerman (6) DeShields (8)
1997	Karros (162)*	Piazza (104)	Piazza (201)	Piazza (128)	Mondesi (42)	Guerrero (9)
1998	Mondesi (148)	Mondesi (85)	Mondesi (162)	Karros (106)	Mondesi (26)	Mondesi (5)
1999	Mondesi (159)	Sheffield (103)	Karros (176)	Grudzielanek (124)	Karros (40)	Beltre, Mondesi
1000	Worldest (166)	Orienticia (100)	narros (iro)	Gradziolarion (12-1)	Grudzielanek (5)	Boltre, Morideor
2000	Green (162)*	Sheffield (105)	Grudzielanek (172)	Grudzielanek (124)	Green (44)	Grudzielanek,
	,	(/				Cora (6)
2001	Green (161)	Green (124)	Green (184)	Green (100)	Green (31)	Goodwin (5)
2002	Beltre (159)	Green (110)	Green (166)	Lo Duca (114)	Lo Duca (38)	Roberts (7)
2003	Green (160)	Green (84)	Green (171)	Izturis,	Green (49)	Izturis (6)
		` ^		Lo Duca (112)	<del>/</del>	
2004	Izturis (159)	Beltre (104)	Beltre (200)	Izturis (148)	Izturis, Beltre (32)	Izturis (9)
2005	Kent (149)	Kent (100)	Kent (160)	Kent (95)	Kent (36)	Repko (3)
2006	Furcal (159)	Furcal (113)	Furcal (196)	Furcal (140)	Drew (34)	Lofton (12)
2007	Pierre (162)	Pierre (96)	Pierre (196)	Pierre (164)	Kent (36)	Pierre (8)
2008	Loney (161)	Kemp (93)	Kemp (176)	Loney (118)	Ethier, Kemp (38)	Loney (6)
2009	Ethier (160)	Kemp (97)	Kemp (180)	Furcal (123)	Ethier (42)	Pierre (8)
2010	Kemp (162)	Kemp (82)	Loney (157)	Loney (104)	Loney (41)	Furcal (7)
2011	Kemp (161)	Kemp (115)	Kemp (195)	Kemp (119)	Kemp (33)	Carroll, Gwynn (6)
2012 2013	Ethier (149) Gonzalez (157)	Ethier (79) Gonzalez (69)	Ethier (158) Gonzalez (171)	Ethier (101) Gonzalez (117)	Ethier (36) Ethier (33)	Gwynn (4) Crawford (3)
2013					Gonzalez (41)	
2014	Gonzalez (159)	Gordon/Puig (92) Gonzalez (76)	Gordon (176)	Gordon (138) Kendrick (104)	Gonzalez (41) Gonzalez (33)	Gordon (12) Ethier (7)
2016	Gonzalez (156)	Seager (105)	Gonzalez (157) Seager (193)	Seager (122)	Seager (40)	Seager (5)
	Seager (157)			Seager (122) Seager (104)	Sedger (40)	
2017 2018	Puig (152) Bellinger (162)	Bellinger (87)	Seager (159) Bellinger (145)	Kemp (88)	Taylor (34) Taylor (35)	Taylor (5) Taylor (8)
2019	Bellinger (156)	Taylor (85) Bellinger (121)	Bellinger (170)	Turner (88)	Seager (44)+	Taylor (4)
2019	Muncy (58)	Betts (47)	Seager (65)	Betts (38)	Seager (44)+ Seager (12)	Taylor (4)
L.A.	Wills (165)	Wills (130)	T. Davis (230)	Wills (179)	Green (49)	W. Davis (16)
Record		· · · · · · · · · · · · · · · · · · ·	Davis (200)	(173)	516611 ( <del>-3</del> )	11. Davis (10)
RECORD	!					

## Los Angeles Batting Leaders 1958-2020 (Continued)

ear	Home Runs	Total Bases	RBI	Base on Balls	Hit by Pitch	Strikeouts
1958	Neal, Hodges (22)	Neal (207)	Furillo (83)	Gilliam (78)	Neal (5)	Zimmer (92)
1959	Hodges (25)	Neal (286)	Snider (88)	Gilliam (96)*	Demeter (6)	Hodges (92)
1960	Howard (23)	Moon (212)	Larker (78)	Gilliam (96)	Roseboro (4)	Howard (108)
1961	Roseboro (18)	Moon (234)	Moon (88)	Moon (89)	W. Davis (5)	Moon (79)
1962	Howard (31) Howard (28)	T. Davis (356) T. Davis (254)	T. Davis (153) * T. Davis (88)	Gilliam (93)	Roseboro (7)	Howard (108)
1963 1964				Gilliam (60)	T. Davis, Howard (4)	Howard (116)
1904	Howard (24)	W. Davis (253)	T. Davis (86)	Fairly (65)	Roseboro,	Howard (113)
1965	Lefebvre,	Wills (214)	Fairly (70)	Fairly (76)	T. Davis (4) Johnson (16)	Parker (95)
1000	Johnson (12)			D 1 (00)		D   (07)
1966	Lefebvre (24)	W. Davis (253)	Lefebvre (74)	Parker (69)	Johnson (14)	Parker (83)
1967	Ferrara (16)	W. Davis (209)	Fairly (55)	Parker (65)	Hunt (10)	Parker (83)
1968	Gabrielson (10)	W. Davis (226)	Haller (53)	Parker (49)	Fairly (4)	W. Davis (88)
1969	Kosco (19)	W. Davis (227)	Kosco (74)	Parker (56)	Sizemore (5)	Sudakis (94)
1970	Grabarkewitz (17)	Parker (281)	Parker (111)	Grabarkewitz (95)	Grabarkewitz (6)	Grabarkewitz (149)
1971	Allen (23)	W. Davis (281)	Allen (90)	Allen (93)	Buckner (5)	Allen (113)
1972	W. Davis,	W. Davis (271)	W. Davis (79)	Parker (62)	Mota (5)	Robinson (76)
	Robinson (19)			_ \		
1973	Ferguson (25)	W. Davis (266)	Ferguson (88)	Ferguson (87)	W. Davis,	Crawford (91)
			A		Lopes (5)	
1974	Wynn (32)	Garvey (301)	Garvey (111)	Wynn (108)	Cey (7)	Wynn (104)
1975	Cey (25)	Garvey (314)	Cey (101)	Wynn (110)	Yeager (8)	Lopes (93)
1976	Cey (23)	Garvey (284)	Cey, Garvey (80)	Cey (89)	Yeager (7)	Yeager (84)
1977	Garvey (33)	Garvey (322)	Garvey (115)	Smith (104)	Baker (6)	Monday (109)
1978	Smith (29)	Garvey (319)	Garvey (113)	Cey (96)	Cey (7)	Monday (100)
1979	Cey, Garvey, Lopes (28)	Garvey (322) Garvey (307)	Garvey (110)	Lopes (97)	Lopes (4)	Lopes (88)
1980	Baker (29)		Garvey (106)	Cey (69)	Cey (5)	Cey (92)
1981	Cey (13)	Baker (178)	Garvey (64)	Cey (40)	Scioscia (4)	Guerrero (57)
1982 1983	Guerrero (32)	Guerrero (308)	Guerrero (100) Guerrero (103)	Guerrero (65) Brock (83)	Guerrero (5)	Cey (99)
1983	Guerrero (32) Marshall (21)	Guerrero (310)		Scioscia (52)	Marshall (5) Marshall (3)	Marshall (127) Guerrero (105)
1985	Guerrero (33)	Guerrero (247) Guerrero (281)	Guerrero (72) Marshall (95)	Guerrero (83)	Guerrero (6)	Marshall (137)
1986	Stubbs (23)	Sax (279)	Madlock (60)	Scioscia (62)	Madlock (5)	Stubbs (107)
1987	Guerrero (27)	Guerrero (294)	Guerrero (89)	Guerrero (74)	Guerrero, Trevino,	Shelby (97)
1001	Cucificio (21)	00011010 (204)	00011010 (00)	odoricio (14)	Marshall (4)	Grielby (Gr)
1988	Gibson (25)	Gibson (262)	Marshall (82)	Gibson (73)	Gibson,	Shelby (128)
1000	GIDGOTT (20)	GIDGG11 (202)	Marorian (02)	Olbooti (roj	Marshall (7)	Griciby (120)
1989	Murray (20)	Murray (238)	Murray (88)	Murray (87)	Marshall (5)	Shelby (92)
1990	Daniels (27)	Murray (290)	Murray (95)	Murray (82)	Brooks (6)	Samuel (126)
1991	Strawberry (28)	Strawberry (234)	Strawberry (99)	Butler (108)*	Carter (7)	Samuel (133)
1992	Karros (20)	Karros (232)	Karros (88)	Butler (95)	Hernandez (4)	Karros (103)
1993	Piazza (35)	Piazza (307)	Piazza (112)	Butler (86)	Hernandez (5)	Snyder (147)
1994	Piazza (24)	Mondesi (224)	Piazza (92)	Butler (68)	Wallach (4)	Wallach (80)
1995	Karros, Piazza (32)	Karros (295)	Karros (105)	Offerman (69)	4 tied with 4	Karros (115)
1996	Piazza (36)	Mondesi (314)	Karros (111)	Piazza (81)	Mondesi (5)	DeShields (124)
1997	Piazza (40)	Piazza (355)	Piazza (124)	Zeile (85)	Zeile, Mondesi (6)	Gagne (120)
1998	Mondesi (30)	Mondesi (288)	Mondesi (90)	Sheffield (69)	Sheffield (6)	Mondesi (112)
1999	Karros, Sheffield (34)	Karros (318)	Karros (112)	Sheffield (101)	Grudzielanek (10)	Mondesi (134)
2000	Sheffield (43)	Sheffield (322)	Sheffield (109)	Sheffield (101)	Grudzielanek (9)	Karros (122)
2001	Green (49)	Green (370)	Green (125)	Sheffield (94)	Grudzielanek (11)	Green, Grissom (107)
2002	Green (42)	Green (320)	Green (114)	Green (93)	Lo Duca (10)	Green (112)
2003 2004	Beltre (23)	Green (281) Beltre (376)	Green (85)	Green (68)	Kinkade (16)	Green (112)
2004	Beltre (48)* Kent (29)	Kent (213)	Beltre (121) Kent (105)	Bradley, Green (71) Kent (72)	Cora (18) Kent/Choi (8)	Bradley (123) Werth (114)
2005	Drew/Garciaparra (20)	Furcal (291)	Drew (100)	Drew (89)	Kent/Garciaparra (8)	Drew (106)
2007	Kent (20)	Martin (253)	Martin (87)	Martin (67)	Martin (7)	Martin (89)
2008	Ethier (20)	Komn (278)	Loney (90)	Martin (67) Martin (90)	Kent (7)	Kemp (153)
2009	Ethier (31)	Kemp (278) Ethier (303)	Ethier (106)	Ethier (72)	Ethier (13)	Kemp (139)
2010	Kemp (28)	Kemp (271)	Kemp (89)	Ethier (59)	Blake (8)	Kemp (170)
2011	Kemp (39)	Kemp (353)	Kemp (126)	Kemp (74)	Kemp, Uribe (6)	Kemp (159)
2012	Kemp (23)	Ethier (256)	Ethier (89)	A. Ellis (65)	Ethier (9)	Ethier (124)
2013	Gonzalez (22)	Gonzalez (269)	Gonzalez (100)	Ethier (61)	Puig (11)	Gonzalez (98)
2014	Gonzalez (27)	Gonzalez (285)	Gonzalez (116)	Puig (67)	Puig (12)	Kemp (145)
2015	Gonzalez (28)	Gonzalez (274)	Gonzalez (90)	Pederson (92)	Turner (13)	Pederson (170)
2016	Grandal/Turner (27)	Seager (321)	Gonzalez/Turner (9		Grandal (64)	Utley (11) Seager (133)
2017	Bellinger (39)	Bellinger (279)	Bellinger (97)	Forsythe (69)	Turner (19)	Bellinger (146)
2018	Muncy (35)	Bellinger (262)	Kemp (85)	Muncy (79)	Turner (12)	Taylor (178)
2019	Bellinger (47)	Bellinger (351)*	Bellinger (115)	Bellinger (95)	Turner (14)	Muncy (149)
2020	Pollock/Betts (16)	Seager (124)	Seager (41)	Muncy (39)	Turner (6)	Muncy (60)
L.A.	Green (49)	Beltre (376)	T. Davis (153)	Wynn (110)	Turner (19)	Taylor (178)

## Los Angeles Batting Leaders 1958-2020 (Continued)

Year Stolen Bases		Sacrifice Hits	Slugging Pct.	Batting Average	
1958 Gilliam (18) 1959 Gilliam (23)	Furillo (7) Demeter (5)	Zimmer (9) Neal (21)*	Snider (.505) Snider (.535)	Snider (.312) Snider (.308)	
1960 Wills (50)*	Larker (9)	Neal (14)	Howard (.464)	Larker (.323)	
1961 Wills (35)* 1962 Wills (104) *	Roseboro (6) T. Davis, W. Davis (8)	Wills (13)* Gilliam (15)*	Snider (.562) Howard (.560)	Moon (.328) T. Davis (.346)*	
1963 Wills (40)*	T. Davis, Roseboro (7		Howard (.518)	T. Davis (.326)*	
1964 Wills (53)*	Howard (7)	Drysdale (14)	Howard (.432)	W. Davis (.294)	
1965 Wills (94)* 1966 Wills (38)	W. Davis (7) W. Davis, Lefebvre (5	Parker (19)*  Wills (13)	Johnson (.391) Fairly (.464)	Wills (.286) W. Davis (.284)	
1967 W. Davis (20)	Fairly (8)	Parker (10)	Ferrara (.467)	Ferrara (.277)	
1968 W. Davis (36) 1969 Wills (25)	Haller (9) Parker (6)	Parker (12) Mota (12)	Gabrielson (.428) W. Davis (.455)	Haller (.285) Mota (.322)	
1970 W. Davis (38)	Parker (8)	Mota (12)	Parker (.457)	Parker (.319)	
1971 W. Davis (20)	Parker (8)	Mota (9)	Allen (.468)	W. Davis (.309)	
1972 W. Davis (20) 1973 Lopes (36)	W. Davis (7) Ferguson (10)	Sutton (11) Russell (9)	W. Davis (.441) McMullen (.482)	Mota (.323) Mota (.314)	
1974 Lopes (59)	Wynn (11) ` ´	Russell (11)	Wynn (.497)	Buckner (.314)	
1975 Lopes (77)* 1976 Lopes (63)*	Cey (8) Garvey (9)	Lopes (13) Hooton (13)	Garvey (.476) Cey (.462)	Garvey (.319) Garvey (.317)	
1977 Lopes (47)	Cey, Smith (7)	Hooton (14)	Smith (.576)	Smith (.307)	
1978 Lopes (45)	Smith (13)*	Hooton (18)	Smith (.559)	Garvey (.316)	
1979 Lopes (44) 1980 Law (40)	Garvey (6) Baker (12)	Russell (14) Hooton (14)	Cey (.499) Smith (.508)	Garvey (.315) Garvey (.304)	
1981 Lopes (20)	Baker (5)	Hooton, Reuss,	Cey (.474)	Baker (.320)	
1982 Sax (49)	Garvey, Baker (9)	Thomas, Welch (7) Reuss (16)	Guerrero (.536)	Guerrero (.304)	
1983 Sax (56)	Baker (7)	Russell, Valenzuela (12)	Guerrero (.531)	Guerrero (.298)	
1984 Sax (34)	Guerrero (8)	Russell, Honeycutt, Valenzuela (8)	Guerrero (.462)	Guerrero (.303)	
1985 Duncan (38)	Landreaux (8)	Duncan (13)	Guerrero (.577)*	Guerrero (.320)	
1986 Duncan (48) 1987 Sax (37)	Madlock (6)	Hershiser (10) Hershiser (10)	Guerrero (.541)	Sax (.332)	
1988 Sax (42)	Shelby (9) Gibson (7)	Hershiser (19)	Guerrero (.539) Gibson (.483) Marshall (.408)	Guerrero (.338) Gibson (.290)	
1989 Gibsòn (12) 1990 Samuel (38)	Murray (7) Brooks (11)	Griffin (11) Sharperson (8)	Daniels (.531)	Murray (.330)	
1990 Samuel (38) 1991 Butler (38) 1992 Butler (41)	Murray (8)	Sharpèrśon (8) Harris (12) Butler (24)	Strawberry (.491) Karros (.426)	Randolph (.282) Murray (.330) Butler (.296) Butler (.309)	
	Benzinger, Karros, Webster (5)				
1994 Butler, DeSh	Wallach (9) ields (27) Karros (11)	Offerman (25) Butler (7)	Piazza (.561) Piazza (.541)	Piazza (.318) Piazza (.319) Piazza (.346)	
1995 DeShields (3 1996 DeShields (4	(7) Kelly, Mondesi	Offerman (10) Castro, Gagne (4)	Piazza (.606) Piazza (.563)	Piazza (.346) Piazza (.336)	
1997 Mondesi (32	8 Karros (8) Karros (9) Karros, Sheffield (7	Butler (15) 7) Vizcaino (10) Brown (13)	Piazza (.638) Sheffield (.535)	Piazza (.362)	
1999 Young (51)	Sheffield (9)	Brown (1.5)	Karros (.550) Sheffield (.643)	Sheffield (.316) Grudzielanek (.326) Sheffield (.325)	
2000 Green (24) 2001 Goodwin (22	Karros (12) Lo Duca (9)	Brown (14)	Sheffield (.643) Green (.598)	Sheffield (.325) Lo Duca (.320)	
2001 Goodwin (22 2002 Roberts (45) 2003 Roberts (40)	Beltre (6) Beltre, Green (6)	Park, Prokopec (7) Izturis, Perez (10) Cora (11)	Green (.598) Green (.558) Green (.460)	Green, Jordan (.285)	
2004 Roberts (33) 2005 Werth/A. Pe	Ross (5)	Cora, Izturis (12)	Beltre (.629) Kent (.512)	Cabrera (.282) Beltre (.334) A. Perez (.297)	
2005 Werth/A. Pe 2006 Furcal (37)	rez (11) Ledee (6) Drew/Ethier (6)	Penny/Lowe (9) Lowe (10)	Kent (.512) Garciaparra (.505)	A. Perez (.297) Ethier (.308)	
2006 Furcal (37) 2007 Pierre (64) 2008 Pierre (40) 2009 Kemp (34) 2010 Furcal (22)	Ethier (8) Ethier, Loney (7)	Lowe (10) Pierre (20) Kershaw (9)	Garciaparra (.505) Kent (.500) Ethier (.510) Ethier (.508) Ethier (.493)	A. Perez (1.297) Ethier (308) Kent (302) Ethier (305) Kemp (1.297) Ethier (1.292) Kemp (1.294) Ethier (1.294) Gonzalez (1.293)	
2008 Field (40) 2009 Kemp (34) 2010 Furcal (22)	Blake (10)	4 tied with 9	Ethier (.508)	Kemp (.297)	
2010 Furcal (22) 2011 Kemp (40)	Kemn (4)	Kershaw (18) Kershaw (11)	Ethier (.493) Kemp (.586)	Etnier (.292) Kemp (.324)	
2011 Kemp (40) 2012 Gordon (32) 2013 Crawford (15	Rivera (6)	Kershaw (14) Kershaw (9)	Kemp (.586) Ethier (.460) Gonzalez (.461)	Ethier (.284)	
2014 Gordon (64)		Ryu (8) Anderson (9)	Kemp (.506) Gonzalez (.480)	Puig (.296)	
2016 Kendrick (10	Turner (4) ) Turner (8) Turner (7)	Ańderson (9) Maeda (8)	Seager (.512)	Puig (.296) Kendrick (.295) Seager (.308) Turner (.322) Turner (.312)	
2017 Taylor (17)	Turner (7)	Kershaw (6)	Bellinger (.581) Muncy (.582)	Turner (.322)	
2019 Bellinger (15	Kemp (7) Verdugo (6)	Maeda (8) Kershaw (15)*	Bellinger (.629)	Beilinger (.305)	
2020 Betts (10)	Muncy, Pollock, Seager (2)	Barnes (2)	Rios (.645)	Turneř (.307)	
L.A. Wills (104)	Smith (13)	Offerman (25)	Sheffield (.643)	Piazza (.362)	

<sup>\*</sup>League Leader \*\*\*Major League Record †Tied for League Lead ‡All-Time Dodger Record

ear	Games	Los Angelo Games Started	Complete Games	Innings Ditched	Strikeouts	Base on Balls
58	Labine (52) Labine (56)	Podres (31) Drysdale (36) Drysdale (36) Drysdale (37)	Podres (10)	Drysdale (212) Drysdale (271) Drysdale (269)	Podres (143)	Koufax (105)
59	Labine (56)	Drysdale (36)	Drysdale (15) Drysdale (15)	Drysdale (271)	Drysdale (242)* Drysdale (246)*	Drysdale (93)
60	Roebuck (58)	Drysdale (36)	Drysdale (15)	Drysdale (269)	Drysdale (246)*	Koufax (100)
61	Perranoski, Sherry (53)	Drysdale (37)	Koufax (15)	Koufax (256)	Koufax (269)*	Williams (108)
62	Perranoski (70)*	Dryedale (41)*	Drysdale (19)	Dryedale (3141)*	Drysdale (232)*	Williams (98)
63	Perrandali (CO)*	Drysdale (41)* Drysdale (42) *		Drysdale (314.1)* Drysdale (315.1) Drysdale (321.1)*	Di ysuale (232)	Miller (65)
	Perranoski (69)*	Drysdale (42)	Koufax (20)	Drysdale (315.1)	Koufax (306)*	
64	R. Miller (74)*	Drysdale (40)*	Drysdale (21)	Drysdale (521.1)	Drysdale (237)	Drysdale (68)
65	Miller (61)	Drysdale (42) *	Koufax (27)* Koufax (27)*	Koufax (335.2)* Koufax (323)*	Koufax (382) Koufax (317)*	Osteen (78)
66	Regan (65)	Koufax (41)	Koufax (27)*	Koufax (323)*	Koufax (317)	Koufax (77)
67	Perranoski (70)	Osteen (39)	Osteen (14)	Osteen (288)	Drysdale (196)	Singer (61)
86	Brewer (54)	Osteen, Singer (36)	Drysdale, Singer (12)	Singer (256)	Singer (227) Singer (247)	Singer (78)
69	Mikkelsen (48)	Osteen, Sutton (41)	Singer, Osteen (16)	Osteen (321)	Singer (247)	Sutton (91)
70	Brewer (58)	Sutton (38)	Osteen (11)	Sutton (260)	Sutton (201)	Foster (81)
71	Brewer (55)	Osteen (38)	Downing, Sutton (12)	Sutton (265) Sutton (273)	Sutton (194)	Downing (84)
72	Brewer (51)	Osteen, Sutton (33)	Sutton (18)	Sutton (273)	Sutton (207)	Osteen (69)
73	Brewer (56)	Messersmith, Osteen,	Sutton (14)	Sutton (256.1)	Sutton (200)	Messersmith (7
10	Biewei (50)	Sutton (33)	Gattori (i-i)	Outtor (250.1)	04(1011 (200)	Wicoocioiiiiii (i
74	Marshall (106) ***	Sutton (40)	Messersmith (13)	Messersmith (292.1)	Messersmith (221)	Messersmith (9
75	Marshall (57)	Messersmith (40)*	Messersmith (19)*	Messersmith (322)*	Messersmith (213)	Messersmith (9
				0. Han (0070)		(00)
76	Hough (77)	Sutton (34)	Sutton (15)	Sutton (267.2) Sutton (240.1)	Sutton (161)	Sutton (82) Hough (70)
77	Hough (70)	Sutton (33)	John (11)	Sutton (240.1)	Hooton (153)	Hough (/U)
78	Hough (55)	Sutton (34)	Sutton (12)	Sutton (238.1)	Sutton (154)	Rau (68)
79	Hough (42)	Sutton (32)	Hooton (12)	Sutcliffe (242)	Sutton (146)	Sutcliffe (97)
30	Castillo (61)	Hooton (33)	Reuss (10)	Reuss (229)	Welch (141)	Welch (79)
81	Howe (41)	Valenzuela (25)	Valenzuela (11)*	Valenzuela (192)*	Valenzuela (180)*	Valenzuela (61)
82	Howe (66)	Valenzuela, Reuss (37)	Valenzuela (18)	Valenzuela (285)	Valenzuela (199)	Valenzuela (83)
33	Niedenfuér (66)	Valenzuela (35)	Valenzuela (9)	Valenzuela (257)	Valenzuela (189)	Valenzuela (99)
34	Zachry (58)	Valenzuela (34)	Valenzuela (12)	Valenzuela (261)	Valenzuela (240)	Valenzuela (106
85	Niedenfuer (64)	Valenzuela (35)	Valenzuela (14)	Valenzuela (272.1)	Valenzuela (208)	Valenzuela (101)
86	Howell (62)	Hershiser (35)	Valenzuela (20)*	Valenzuela (269.1)	Valenzuela (242)	Hershiser (86)
87	Holton (53)	Hershiser, Welch (35)	Valenzuela (12)	Hershiser (264.2)	Welch (196)	Valenzuela (124)
88	Peña (60)	Hershiser, Leary (34)	Hershiser (15)	Hershiser (267)*	Leary (180)	Hershiser (73)
89	Howell (56)	Hershiser (33)	Belcher (10)	Hershiser (256.2)	Belcher (200)	Valenzuela (98)
190	Crews (66)	R. Martinez, Morgan,	R. Martinez (12)*	R. Martinez (234.1)	R. Martinez (223)	Valenzuela (77)
90	Ciews (00)	Valenzuela (33)	R. Iviai tii lez (12)	R. IVIal til lez (254.1)	R. Iviai tii lez (223)	valetizuela (77)
91	Crews (60)	Belcher, R. Martinez,	R. Martinez (6)	Morgan (236.1)	Belcher (156)	Belcher (75)
91	Ciews (60)	Morgan (33)	R. Iviai tii lez (0)	Widigan (230.1)	Beichel (130)	Delcrier (73)
92	0.014 (0.01)	Harabiaar (77)	Condicts (C)	Harabians (210.0)	Orece (150)	Oinda (01)
92	Gott (68)	Hershiser (33) Hershiser (33)	Candiotti (6)	Hershiser (210.2) Hershiser (215.2)	Gross (158) Gross (150)	Ojeda (81)
93	P. Martinez (65)	Hersniser (55)	Hershiser (5)	Hersniser (215.2)	Gross (150)	R. Martinez (104
94	Worrell (38)	R. Martinez (24)	Candiotti (5)	R. Martinez (170.0)	Gross (124)	R. Martinez (56)
95	Worrell (59)	Candiotti,	Valdes (6)	R. Martinez (206.1)	Nomo (236)	R. Martinez (81)
	0 (997)	R. Martinez (30)		11 (0001)	(07.4)	D 1 1 1 1001
96	Osuna (73)	Nomo, Valdes (33)	Nomo (3)	Nomo (228.1)	Nomo (234)	R. Martinez (86)
97	Radinsky (75)	Nomo (33)	Park (2)	Nomo (2071)	Nomo (233)	Nomo (92)
98	Radinsky (62) Borbon (70)	Park (34)	Perez (4)	Park (220.2)	Park (191)	Park (97)
99	Borbon (70)	Brown (35)	Brown (5)	Brown (252.1)	Brown (221)	Park (100)
00	Adams (66)	Park (34)	Brown (5)	Brown (230.0)	Park (217)	Park (124)
01	Shaw (77)	Park (34) Park (35)	Park (2)	Brown (230.0) Park (234.0)	Park (217) Park (218)	Park (124) Park (91)
02	Shaw (77) Quantrill (86)	Nomo (34)	Perez (4)	Perez (222.1)	Nomo (193)	Ishii (106)
03	Quantrill (89)*	Nomo (33)	Nomo (2)	Nomo (218.1)	Brown (185)	Ishii (101)
04	Gagné (70)	Meaver (3/1)	Ishii (2)	Weaver (220.0)	Weaver (153)	Ishii (95)
105	Sanchez (79)	Lowe (35)	Weaver (3)	Weaver (220.0) Weaver (224.0)	Weaver (153) Weaver (157)	Lowe (55)
06	Coito (72)	Lowe (35) Lowe (34)	Lowe (1)	Louis (219.0)	Donny (140)	
	Saito (72) Beimel, Broxton (83)	LUWE (34)	Lowe (1) Lowe (3)	Lowe (218.0)	Penny (148) Lowe (147)	Billingsley (58)
07	Deime al (71)	Penny (33) Lowe (34)	LOWE (3)	Penny (208.0) Lowe (211.0)	Dilliameles (201)	Penny (73)
08	Beimel (71) Broxton, Troncoso (73) Sherrill (65)	Lowe (34)	Kuroda (2)	LOWE (211.U)	Billingsley (201)	Billingsley (80)
09	Broxton, Troncoso (73)	Wolf (54)	Stults (1)	Wolf (214.1)	Kershaw (185)	Kershaw (91)
10	Sherrill (65)	Kershaw (32) Kershaw, Lilly (33)	4 tied with 1	Kershaw (204.1) Kershaw (233.1)	Kershaw (212)	Kershaw (81)
11	Guerrier (70)	Kershaw, Lilly (33)	Kershaw (5)	Kershaw (233.1)	Kershaw (248)	Billingsley (84)
12	Belisario (68) Belisario (77)	Capuano/Kershaw (33)	Kershaw (2) Kershaw (3)	Kershaw (227.2)	Kershaw (229)	Harang (85)
13	Belisario (77)	Kershaw (33) Greinke/Haren (32)	Kershaw (3)	Kershaw (236.0)	Kershaw (232)	Kershaw (52)
114	Howell/Jansen (68)	Greinke/Haren (32)	Kershaw (6)	Greinke (202.1)	Kershaw (239)	Greinke (43)
15	Howell (65)	Kershaw (33)	Kershaw (4)	Kershaw (232.2)	Kershaw (301)	Anderson (46)
116	Blanton (75)	Maeda (32)	Kershaw (3)	Maeda (175.2)	Maeda (179)	Kazmir (52)
117	Baez (66)	Kershaw (27)	Hill/Kershaw (1)	Kershaw (175.0)	Kershaw (202)	Hill (49)
	Alexander (77)	No od (07)				
118	Alexander (73)	Wood (27)	None	Kershaw (161.1)	Kershaw (155)	Maeda (43)
19	Baez (71)	Buehler (30)	Buehler (2)	Ryu 9182.2)	Buehler (215)	Maeda (51)
20	Jansen/Treinen (27)	Kershaw, May, Urias (10)	None	Kershaw (58.1)	Kershaw (62)	Urias (18)
A.	Marshall (106)	Drysdale 42 (Twice)	Koufax 27 (Twice)	Koufax (335.2)	Koufax (382)	Valenzuela/Park

Los Angeles Pitching Leaders 1958-2020										
Voor	Chutouto		Wins		Winning Pct.	ERA (90+ IP)				
Year 1958 1959 1960	Podres, Williams (2) Craig, Drysdale (4) Drysdale (5)	Saves Labine (14) Labine (8) Roebuck (8)	Podres (13) Drysdale (17) Drysdale (15)	Podres (15) Drysdale (13) Drysdale (14)	Williams (.563) Craig (.688) Sherry,	Podres (3.73) Drysdale (3.45) Drysdale (2.84)				
1961 1962 1963 1964 1965 1966 1967 1968 1969 1970 (3.13)	Drysdale (3) Drysdale, Koufax (2) Koufax (11)* Koufax (7)* Koufax (8) Koufax (5) Osteen (5) Drysdale (8) Osteen (7) Osteen, Sutton (4)	L Sherry (15) Perranoski (19) Perranoski (21) Perranoski (10) Perranoski (11) Regan (21)* Perranoski (12) Brewer (14) Brewer (20) Brewer (24)	Koufax, Podres (18) Drysdale (25)* Koufax (25) Koufax (19) Koufax (26)* Koufax (27)* Osteen (17) Drysdale (14) Singer, Osteen (20) Osteen (16)	Koufax (13) Podres (13) Drysdale (17) Drysdale (16) Osteen (15) Drysdale (16) Osteen (17) Osteen (18) Sutton (18) Osteen (14)	Williams (583) Podres (783)* Drysdale (.735)* Perranoski (.842)* Koufax (.782)* Koufax (.765)* Regan (.933)* Singer (.800) Drysdale (.538) Singer (.825) Sutton (.536)	Koufax (3.52) Koufax (2.54)* Koufax (1.88)* Koufax (1.74)* Koufax (2.04)* Koufax (1.73)* Perranoski (2.45) Drysdale (2.15) Singer (2.34) Brewer, Vance				
1971 1972 1973	Downing (5) Sutton (9)* Messersmith, Osteen, Sutton (3)	Brewer (22) Brewer (17) Brewer (20)	Downing (20) Osteen (20) Sutton (18)	Singer (17) Singer (16) Osteen (11)	Downing (.690) John (.688) John (.696)*	Brewer (1.89) Sutton (2.08) Sutton (2.42)				
1974 1975 (2.29)	Sutton (5) Sutton (5) Messersmith (7)*	Marshall (21) Marshall (13)	Messersmith (20) Messersmith (19)	Marshall (12) Marshall,	John (.813)* Hooton (.720)	Marshall (2.42) Messersmith				
1976 1977 1978	Hooton, Sutton (4) John, Sutton (3) Hooton, Rhoden, Welch (3)	Hough (18) Hough (22) Forster (22)	Sutton (21) John (20) Hooton (19)	Messersmith (14) Hooton (15) Hough (12) Sutton (11)	Rhoden (.800)* John (.741) Hooton (.655)	Hough (2.20) Hooton (2.62) Welch (2.03)				
1979	Hooton, Rau, Reuss, Sutcliffe, Sutton (1)	Castillo (7)	Sutcliffe (17)	Sutton (15)	Sutcliffe (.630)	Hooton (2.97)				
1980 1981 1982 1983 1984 1985	Reuss (6)* Valenzuela (8)* Reuss, Valenzuela (4) Valenzuela (4) Peña, Hershiser (4) Hershiser, Valenzuela (5)	Howe (17) Howe (8) Howe (13) Howe (18) Niedenfuer (11) Niedenfuer (19)	Reuss (18) Valenzuela (13) Valenzuela (19) Valenzuela, Welch (15) Welch (13) Hershiser (19)	Goltz (11) Goltz, Valenzuela (7) Valenzuela (13) Welch (12) Valenzuela (17) Honeycutt (12)	Reuss (.750) Reuss (.714) Reuss (.621) Valenzuela (.600) Peña (.667) Hershiser (.864)	Sutton (2.21)* Hooton (2.28) Howe (2.08) Welch (2.65) Peña (2.48)* Hershiser (2.03)				
1986 1987 1988 1989 1990 1991 1992	Valenzuela, Welch (3) Welch (4) Hershiser (8)* Belcher (8)* Morgan (4) R. Martinez (4) Astacio (4)	Howell (12) Peña, Young (11) J. Howell (21) J. Howell (28) J. Howell (16) J. Howell (16) Mcdowell (14)	Valenzuela (21)* Hershiser (16) Hershiser (23) Belcher, Hershiser (15) R. Martinez (20) R. Martinez (17) Candiotti (11)	Hershiser (14) Hershiser (16) Leary (11) Hershiser (15) Morgan (15) R. Martinez (13) Candiotti, Hershiser (15)	Valenzuela (.656) Welch (.625) Hershiser (.742) Hershiser (.555) R. Martinez (.769) Morgan (.583) Candiotti (.423)	Valenzuela (3.14) Hershiser (3.06) Peña (1.91) Hershiser (2.31) Crews (2.77) Belcher (2.62) Candiotti (3.00)				
1993 1994 1995 1996 1997 1998 1999	R. Martinez (3) R. Martinez (3) Nomo (3) R. Martinez, Nomo (2) Astacio (1) Perez, Valdes (2) Brown, Dreifort,	Gott (25) Worrell (11) Worrell (32) Worrell (44) Worrell (35) Shaw (25) Shaw (34)	Astacio (14) R. Martinez (12) R. Martinez (17) Nomo (16) Nomo, Park (14) Park (15) Brown (18)	Hershiser (14) Astacio (8) Candiotti (14) Candiotti, Nomo (11) Nomo (12) Dreifort (12) Dreifort (13)	P. Martinez (.667) R. Martinez (.631) R. Martinez (.708) R. Martinez (.714) R. Martinez (.667) Park (.625) Brown (.667)	P. Martinez (2.61) Gross (3.60) Nomo (2.54) Nomo (3.19) Valdes (2.65) R. Martinez (2.83) Brown (3.00)				
2000 2001 2002 2003 2004 2005 2006 2007 2008 2009 2010 2011 2012 2013 2014 2015 2016 2017 2018 2019 2019 2010 2010 2010 2010 2010 2011 2015 2016 2017 2018 2019 2018 2019 2019 2019 2019 2019 2019 2019 2019	Valdes (1) Brown, Park, Dreifort (1) Park (1) Perez (2) Nomo (2) Ishii (2) Lowe/Weaver (2) None None Kuroda (2) Stults (1) 4 Tied With 1 Kershaw (2) Kershaw (2) Kershaw (2) Kershaw (2) Kershaw (3) Kershaw (3) None None Ryu (1) None Koufax (11) **League Leader ***Mar	Shaw (27) Shaw (43) Gagné (52) Gagné (55) Gagné (45) Brazoban (21) Saito (24) Saito (39) Saito (18) Broxton (36) Broxton (22) Guerra (21) Jansen (25) Jansen (26) Jansen (41) Jansen (47) Jansen (47) Jansen (48) Jansen (38) Jansen (38) Jansen (33) Jansen (31) Gagné (55)	Park (18) Park (15) Perez (15) Nomo (16) Ishii, Lima. Weaver (13) Weaver (14) Lowe/Penny (16) Billingsley (12) Kershaw (13) Kershaw (13) Kershaw (14) Kershaw (14) Kershaw (16) Koufax (27)	Park (10) Park (11) Ashby (13) Nomo (13) Weaver (13) Lowe (15) Penny (9) Lowe (14) Lowe (11) Billingsley (11) Kuroda (13) Kuroda (16) Capuano (12) Kershaw (9) Haren (11) Andreson (9) Meeda (11) Ryu (9) Maeda (10)		Brown (2.58)* Brown (2.65) Perez (3.00) Mota (1.97) Perez (3.25) Lowe (3.61) Lowe (3.63) Penny (3.03) Billingsley (5.14) Kershaw (2.79) Kershaw (2.91) Kershaw (2.81) Kershaw (2.83) Kershaw (1.83) Kershaw (1.83) Kershaw (1.84) Kershaw (1.85) Kershaw (1.86) Kershaw (1.87) Buehler (2.62) Ryu (2.32)* None  Greinke (1.66)				

	Los Angeles Career Game Leaders By Position											
First Base		Third Base:		Catcher:		Pitcher:						
1. Eric Karros	1579	1. Ron Cey	1468	1. Mike Scioscia	1395	1. Kenley Jansen	620					
2. Steve Garvey	1470	2. Adrian Beltre	957	2. John Roseboro	1199	2. Don Sutton	550					
3. Wes Parker	1108	3. Jim Gilliam	761	<ol><li>Steve Yeager</li></ol>	1181	3. Jim Brewer	474					
4. James Loney	860	4. Justin Turner	676	4. Russell Martin	701	4. Don Drysdale	459					
5. Adrián González	704	5. Jeff Hamilton	390	5. Mike Piazza	700	5. Ron Perranoski	457					
Second Base:		Shortstop:		Outfield:								
1. Davey Lopes	1150	1. Bill Russell	1746	1. Willie Davis	1906							
2. Steve Sax	1070	<ol><li>Maury Wills</li></ol>	1497	2. Andre Ethier	1322							
3. Jim Lefebvre	613	<ol><li>Rafael Furcal</li></ol>	608	<ol><li>Matt Kemp</li></ol>	1201							
4. Charlie Neal	523	4. Jose Offerman	571	4. Dusty Baker	1092							
5. Jeff Kent	497	5. Cesar Izturis	553	5. Raul Mondesi	899							

	Los Angeles Team Home Run Totals												
		Dodger	rs		Opponer	its	Dodger	s				Opponen	ts
Year	At LA	Away	Totals	At LA	Home	Totals	Year	At LA	Away	Totals	At LA	Home	<b>Totals</b>
1958	92	80	172	101	72	173	1989	37	52	89	46	49	95
1959	82	66	148	90	67	157	1990	54	75	129	73	64	137
1960	89	37	126	97	57	154	1991	57	51	108	46	50	96
1961	83	74	157	109	58	167	1992	26	46	72	33	49	82
1962	47	93	140	39	76	115	1993	66	64	130	48	55	103
1963	42	68	110	43	68	111	1994	47	68	115	49	41	90
1964	26	53	79	38	50	88	1995	62	78	140	48	77	125
1965	26	52	78	41	86	127	1996	62	88	150	49	76	125
1966	43	65	108	36	48	84	1997	85	89	174	76	87	163
1967	36	46	82	35	58	93	1998	78	81	159	65	70	135
1968	25	42	67	24	41	65	1999	92	95	187	102	90	192
1969	40	57	97	55	67	122	2000	108	103	211	85	91	176
1970	34	53	87	82	82	164	2001	94	112	206	95	89	184
1971	43	52	95	56	54	110	2002	73	82	155	86	79	165
1972	46	52	98	37	46	83	2003	68	56	124	72	55	127
1973	63	47	110	62	67	129	2004	100	103	203	87	86	173
1974	68	71	139	51	61	112	2005	80	69	149	90	92	182
1975	64	54	118	52	52	104	2006	88	65	153	78	74	152
1976	42	49	91	48	49	97	2007	69	60	129	72	74	146
1977	96	95	191	65	54	119	2008	71	66	137	49	74	123
1978	78	71	149	59	48	107	2009	70	75	145	57	70	127
1979	106	77	183	55	46	101	2010	61	59	120	67	67	134
1980	82	66	148	58	47	105	2011	53	64	117	67	65	132
1981	38	44	82	33	21	54	2012	59	57	116	67	55	122
1982	57	81	138	35	46	81	2013	65	73	138	65	62	125
1983	74	72	146	49	48	97	2014	71	63	134	81	61	142
1984	49	53	102	40	36	76	2015	97	90	187	69	76	145
1985	47	82	129	54	48	102	2016	101	88	189	68	97	165
1986	57	73	130	46	69	115	2017	115	106	221	88	96	184
1987	52	73	125	56	74	130	2018	119	116	235	95	84	179
1988	49	50	99	38	46	84	2019	143	136	279	103	82	185
							2020	64	54	118	35	31	66
							Totals	4099	4211	8410	3761	3890	7651

Pitcher		Catcher		First Base		Seco	nd Base		<b>Third Base</b>	)
Don Drysdale	28	Roy Campanella	239	Gil Hodges	326	Dave	y Lopes	98	Ron Cey	228
Don Newcombe	11	Mike Piazza	176	Eric Karros	269	Jacki	e Robinson	80	Adrian Beltı	re 145
Fernando Valenzu	ela 8	Steve Yeager	92	Steve Garvey	195	Jeff K	ent	73	Justin Turne	er 107
Claude Osteen	6	John Roseboro	89	Dolph Camili	139	Charl	ie Neal	59	Pedro Guer	rero 49
Dazzy Vance	6	Yasmani Grandal	89	Adrián Gonzále	ez 101	Jim L	efebvre	53	Casey Blake	e 48
Darren Dreifort	6	Mike Scioscia	68	Jack Fournier	82	Jim G	illiam	38	Tim Wallac	h 47
Shortstop		Left Field		Center Field		Righ	t Field			
Pee Wee Reese	122	Dusty Baker	139	Duke Snider	355	Carl F	urillo	175		
Corey Seager	84	Zack Wheat	130	Willie Davis	154	Shaw	n Green	140		
Glenn Wright	44	Gary Sheffield	113	Matt Kemp	137	Raul	Mondesi	129		
Rafael Furcal	43	Tommy Davis	49	Joc Pederson	70	Andre	e Ethier	128		
Hanley Ramirez	41	Kal Daniels	48	Johnny Frederi	ick 67	Frank	Howard	106		
Bill Russell	39	Pedro Guerrero	48	Jimmy Wynn	50	Mike	Marshall	101		
						Yasie	l Puig	101		
		Dodger Sing	le-S	Season Hom	ne Run	Lead	ers By F	Positio	on	
Pitcher	HR	Year		cher	HR	Year	First		HR	Year
Don Drysdale	7	1958	,	Campanella	40	1953	Gil Ho	0	42	1954
Don Drysdale	7	1965		e Piazza	40	1997	Gil Ho		40	1951
Don Newcombe	7	1955		e Piazza	36	1996	,	Bellinge		2017
Don Drysdale	5	1961		e Piazza	35	1993		Camilli	34	1941
Don Drysdale	4	1959	,	Campanella	32	1951	Eric K		34	1996
Eight Players	3		,	Campanella	32	1955	Eric K		34	1999
Second Base				rd Base			Short			
Jeff Kent	29	2005		an Beltre	48	2004		/ Seager		2016
Davey Lopes	28	1979		ro Guerrero	32	1983		/ Seager		2017
Charlie Neal	20	1958		d Zeile	31	1997		Wright	22	1930
Jeff Kent	20	2007		Cey	30	1977		y Ramire:		2013
Jackie Robinson	19	1951, <b>'</b> 52		Cey	28	1979		/ Seager		2019
Charlie Neal	19	1959		Cey	28	1980		immer	17	1958
Left Field			Cer	iter Field			Right	Field		
Gary Sheffield	43	2000	Duk	e Snider	42	1955	Shaw	n Green	49	2001
Gary Sheffield	36	2001	Duk	e Snider	42	1956	Shaw	n Green	42	2002
Gary Sheffield	34	1999	Duk	e Snider	41	1953	Babe	Herman	35	1930
Dusty Baker	30	1977	Duk	e Snider	40	1954	Cody	Bellinge	r 35	2019
Dusty Baker	29	1980	Duk	e Snider	40	1955	Raul N	Mondesi	33	1990
Kal Daniels	27	1990		t Kemp	39	2011		e Smith	32	1977

#### Brooklyn/Los Angeles Home Run Records

#### Most Home Runs, Team, Game

- 8 May 23, 2002 At MIL
- March 28, 2019 vs. ARI 8 August 23, 2020 vs. COL
- May 5, 1976 At CHC (NL)
- May 25, 1979 Vs. CIN
- June 29, 1996 At COL
- Sept. 18, 2006 Vs. SD
- Aug. 22, 2016 At CIN
- June 24, 2018 At NYM Aug. 2, 2018 Vs. MIL
- Sept. 2, 2019 vs. COL

#### Most Home Runs, Team, Season

- 279 2019 235
- 2018 221 2017
- 211 2000

#### Most Homers, Team, Home, Season

- 143 2019
- 119 1955 2018 119
- 115 2017

#### Most Homers, Team, Road, Season

- 136 2019
- 116 2018
- 112 2001 106 2017

#### Most Leadoff Homers, Team, Season

- 12 2018
- 12 2019
- 7 1951
- 7 1979 7 2000
- 7 2001
- 7 2015

#### Most Extra-Inning Homers, Season

- 1957 7
- 7 1979 2013
- 6 2014
- 6 1973
- 6 1980

#### Most Grand Slams, Team, Season

- 2004 10
- 2000 9 2017
- 8 1952

8

2003

2002

2001

2000

Adrian Beltre, 13

Shawn Green, 18

Shawn Green, 19

Gary Sheffield, 23

#### Most Pinch-Hit Homers, Season

- 13 2019
- 12 2000
- 2004 9
- 9 2018
- 8 1983
- 8 1992 8 2015
- 8 2017

#### Most Home Runs At Home, Season

#### Cody Bellinger, 2019 27

- 25 Gil Hodges, 1954
- 25 Duke Snider, 1956
- 23 Gary Sheffield, 2000
- 23 Duke Snider, 1953
- 23 Duke Snider, 1954
- 23 Duke Snider, 1955
- 23 Duke Snider, 1957
- 23 Adrian Beltre 2004

#### Most Homers On The Road, Season

- 30 Shawn Green, 2001
- 25 Adrian Beltre, 2004 24
- Gil Hodges, 1951 24
- Shawn Green, 2002 23 Mike Piazza, 1995

#### Most Home Runs In A Month

- Pedro Guerrero, June 1985 15
- Duke Snider, August 1953 13 Adrian Beltre, August 2004
- Cody Bellinger, June 2017

#### **Most Grand Slams In Season**

- 3 Kal Daniels, 1990
- 3 Matt Kemp 2009
- 3 Mike Piazza, 1998
- Adrian Beltre, 2004 3 Chris Taylor, 2017

- Most Pinch-Hit Homers, Career 1.3 Dave Hansen
  - 8 Johnny Frederick
  - Я Lee Lacv
- Olmedo Saenz 8

#### **Most Pinch-Hit Homers, Season**

- Dave Hansen, 2000 6 Johnny Frederick, 1932
- 6 Lee Lacy, 1978

#### Most Leadoff Home Runs, Career

Davey Lopes

21

- Joc Pederson Rafael Furcal 14
- Johnny Frederick
- 9 Jim Gilliam

#### **Most Leadoff Home Runs, Season**

- 9 Joc Pederson, 2019 8
- Joc Pederson, 2018 7 Davey Lopes, 1979
- 6 Davey Lopes, 1980
- 6 Todd Hollandsworth, 2000
- Rafael Furcal, 2006

#### Most Walk-Off Home Runs, Career (Los Angeles Only)

- Andre Fthier
- 6 Matt Kemp 5 Davey Lopes
- 5
- Joe Ferguson 5 Ron Cev
- 5 **Dusty Baker**
- Δ Pedro Guerrero
- 4 Tommy Davis

#### Most Walk-Off Home Runs, Season (Los Angeles Only)

- 4 Andre Ethier, 2009
- Joe Ferguson, 1980 3 Matt Kemp, 2011
- 2 Tommy Davis, 1961
- 2 Frank Howard, 1963
- 2 Jimmy Wynn, 1974
- 2 Ron Cey, 1976
- 2 Davey Lopes, 1979 2 Pedro Guerrero 1982
- 2 Darryl Strawberry, 1992
- 2 Mike Piazza, 1996
- 2 Kevin Elster 2000
- 2 Adrian Beltre, 2004
- 2 Nomar Garciaparra, 2006
- 2 Matt Kemp, 2012 2 Travce Thompson, 2016
- Will Smith, 2019

#### Most Homers As A DH, Season

3 Corer Seager, 2020

#### **Dodger Stadium Home Run Leaders By Season**

2020 2019 2018 2017	Mookie Betts, 11 Cody Bellinger, 27 Max Muncy, 20 Cody Bellinger, 19
2016	Yasmani Grandal, 20
2015	Adrián González, 17
2014	Matt Kemp, 17
2013	Adrián González, 11
2012	Andre Ethier, 14
2011	Matt Kemp, 19
2010	Matt Kemp, 15
2009	Andre Ethier, 22
2008	Matt Kemp, 14
2007	Matt Kemp And Jeff Kent, 9
2006	J.d. Drew And Rafael Furcal, 12
2005	Jeff Kent, 15
2004	Adrian Beltre, 23

1999 Raul Mondesi, 18 1998 Raul Mondesi, 13 1997 Mike Piazza, 22 1996 Fric Karros 16 1995 Eric Karros, 19 Mike Piazza, 13 100/ Mike Piazza, 21 1993 1992 Fric Karros 6 1991 Darryl Strawberry, 14 1990 Jeff Hamilton, 8 1989 1988 Kirk Gibson 14 1987 Pedro Guerrero, 12 1986 Mike Marshall 13 1985 Mike Marshall, 15 1984 Mike Marshall 11

Kal Daniels And Eddie Murray, 12 1983 Greg Brock, 14 Pedro Guerrero, 15 1982 1981 Ron Cey, 9 1980 Steve Garvev/Ron Cev. 16 1979 Steve Garvey, 20

1978 Steve Garvey 18 1977 Dusty Baker, 18 1976 Ron Cev. 12 1975 Ron Cey, 18 1974 Jimmy Wynn, 18 1973 Joe Ferguson, 13 1972 Frank Robinson, 12 1971 Dick Allen, 11 1970 Bill Grabarkewitz, 8 1969 Andy Kosco 10 1968 Willie Davis And Ken Boyer, 4

1967 Al Ferrara 9 1966 Jim Lefebvre. 11 1965 Lou Johnson 6 1964 Frank Howard, 11 1963 Frank Howard 13 1962 Tommy Davis, 14

Player	First Pitcher (Inning)	Second Pitcher (Inning)	Date And Opponent
Jim Russell	Harry Brecheen (1)	Red Munger (5)	July 26, 1950 vs. St. Louis
Maury Wills	Bob Moorhead (5)	Vinegar Bend Mizell (9)	May 30, 1962 At New York (NI)
Jim Lefebvre	Sammy Ellis (1)	Gerry Arrigo (4)	May 7, 1966 At Cincinnai
Wes Parker	Gordie Richardson (7)	Jack Hamilton (9)	June 5, 1966 At New York (NI)
Eddie Murray	Eric Gunderson (3)	Randy O'neal (7)	April 18, 1990 At San Francisco
Eddie Murray	Bruce Hurst (2)	Eric Show (11)	June 9, 1990 At San Diego
Milton Bradley	Chris Capuano (3)	Ricky Bottalico (9)	April 18, 2005 At Milwaukee
Milton Bradley	Horacio Ramirez (4)	Chris Reitsma (9)	May 13, 2005 vs. Atlanta
Jose Cruz Jr.	Jason Schmidt (1)	Scott Eyre (8)	Sept. 7, 2005 vs. San Francisco
Orlando Hudson	Chris Smith (6)	Mitch Stetter (8)	July 12, 2009 At Milwaukee
Yasmani Grandal	Tyler Chatwood (2)	Boone Logan (7, Gs)	Sept. 22, 2016 vs. Colorado
Yasmani Grandal	Jhoulys Chacin (3)	Jose M. Torres (8)	April 3, 2017 vs. San Diego
Yasmani Grandal	Aaron Nola (4)	Adam Morgan (6)	July 24, 2018 At Philadelphia

#### Dodgers With Three Or Four Homers In A Game

4	Gil Hodges	Aug. 31, 1950 Vs. Boston
4	Shawn Green	May, 23, 2002 At Milwaukee
3	Jack Fournier	July 13, 1926 At St. Louis
3	Gene Hermanski	Aug. 5, 1948 Vs. Chicago (NI)
3	Duke Snider	May 30, 1950 Vs. Philadelphia
3	Roy Campanella	Aug. 26, 1950 At Cincinnati
3	Tommy Brown	Sept. 18, 1950 Vs. Chicago (NI)
3	Duke Snider	June 1, 1955 Vs. Milwaukee
3	Don Demeter	April 21, 1959 Vs. San Francisco
3	Jim Wynn	May 11, 1974 At San Diego
3	Davey Lopes	Aug. 20, 1974 At Chicago (NI)
3	Cory Snyder	April 17, 1994 At Pittsburgh
3	Mike Piazza	June 29, 1996 At Colorado
3	Kevin Elster	April 11, 2000 At San Francisco

3	Shawn Green
3	Hee-Seop Choi
3	Andre Ethier
3	Juan Uribe
3	Adrián González
3	Corey Seager
3	Yasmani Grandal
3	Adrián González
-	Adrián González Corey Seager
-	Corey Seager
3	Corey Seager Yasiel Puig
<b>3</b> 3 <b>3</b>	Corey Seager Yasiel Puig
3 3 3 3	Corey Seager Yasiel Puig Justin Turner
3 3 3 3	Corey Seager Yasiel Puig Justin Turner A.J. Pollock

Aug. 15, 2001 Vs. Montreal
June 12, 2005 Vs. Minnesota
June 26, 2009 Vs. Seattle
Sept. 9, 2013 Vs. Arizona
April 8, 2015 Vs. San Diego
June, 3, 2016 Vs. San Diego
June, 3, 2016 Vs. San Diego
Aug. 22, 2016 At Cincinnati
June 20, 2017 Vs. New York (NL)
Sept. 15, 2018 At St. Louis
May 7, 2019 vs. Atlanta
Sept. 6, 2019 vs. San Francisco
August 13, 2020 vs. SD

	Recent Los Angeles Regular Season Grand Slams											
Date	Player	Орр.	Pitcher Inn	ing	Date	Player	Орр.	Pitcher In	ning			
8/24/04	Adrian Beltre	at MON	Rocky Biddle	5	8/29/12	A.J. Ellis	at COL	Will Harris	8			
8/29/04	Robin Ventura	at NYM	Kris Benson	5	6/6/13	Yasiel Puig	vs. ATL	Cory Gearrin	8			
9/7/04	Robin Ventura*	vs. ARI	Chad Durbin	7	5/1/15	Joc Pederson	vs. ARI	Rubby De La Rosa	2			
9/8/04	Olmedo Saenz*	vs. ARI	Casey Fossum	5	6/2/15	Alex Guerrero	at COL	Rafael Betancourt	9			
9/27/04	Adrian Beltre	vs. COL	Shawn Estes	2	9/11/15	Justin Ruggiano	at ARI	Allen Webster	9			
10/2/04	Steve Finley	vs. SF	Wayne Franklin	9	9/24/15	Chris Heisey	vs. ARI	Andrew Chafin	5			
4/29/05	Hee-Seop Choi	vs. COL	Jason Jennings	5	5/28/16	Chase Utley	at NYM	Hansel Robles	7			
5/8/05	Jason Phillips	at CIN	Eric Milton	6	7/15/16	Chris Taylor	at ARI	Silvino Bracho	6			
5/13/05	Milton Bradley	vs. ATL	Chris Reitsma	8	7/24/16	Adrián González	at STL	Mike Mayers	1			
5/27/05	Jeff Kent	at ARI	Shawn Estes	3	8/16/16	Chase Utley	at PHI	Michael Mariot	7			
9/4/05	Jeff Kent	at COL	David Cortes	7	8/31/16	Andrew Toles	at COL	Adam Ottavino	9			
4/13/06	Cody Ross	at PIT	Oliver Perez	5	9/22/16	Yasmani Grandal	vs. COL	Boone Logan	7			
4/24/06	Nomar Garciaparra	at HOU	Brad Lidge	9	9/24/16	Josh Reddick	vs. COL	Christian Bergman	n 7			
7/28/06	J.d. Drew	vs. WAS	Roy Corcoran	4	4/3/17	Joc Pederson	vs. SD	Jhoulys Chacin	3			
9/24/06	Nomar Garciaparra	vs. ARI	Luis Vizcaino	9	5/6/17	Cody Bellinger	at SD	Miguel Diaz	9			
9/28/06	James Loney	at COL	Byung-Hyun Kim	2	5/8/17	Chris Taylor	vs. PIT	Trevor Williams	1			
4/21/07	Russell Martin	vs. PIT	Shawn Chacon	10	6/3/17	Chris Taylor	at MIL	Carlos Torres	9			
4/26/08	Matt Kemp	vs. COL	Mark Redman	1	6/11/17	Corey Seager	vs. CIN	Raisel Iglesias	8			
4/19/09	Matt Kemp	vs. COL	Matt Belisle	5	6/30/17	<b>Austin Barnes</b>	at SD	Clayton Richard	1			
5/7/09	Matt Kemp	vs. WAS	Jordan Zimmerman	1	7/1/17	Chris Taylor	at SD	Craig Stammen	7			
7/10/09	Matt Kemp	at MIL	Carlos Villanueva	10	8/21/17	Curtis Granderson	at PIT	Gerrit Cole	7			
7/22/09	Manny Ramirez*	vs. CIN	Nick Masset	6	4/16/18	Yasmani Grandal	at SD	Kasuhisa Makita	9			
8/20/09	Russell Martin	vs. CHC	Angel Guzman	6	6/22/18	Cody Bellinger	at NYM	Zack Wheeler	6			
9/19/09	Ronnie Belliard	vs. SF	Brad Penny	1	6/23/18	Matt Kemp	at NYM	Robert Gsellman	8			
4/16/10	Andre Ethier	vs. SF	Todd Wellemeyer	2	8/2/18	Cody Bellinger	vs. MIL	Jhoulys Chacin	3			
5/6/10	Andre Ethier	vs. MIL	Latroy Hawkins	9	4/2/19	Cody Bellinger	vs. SF	Madison Bumgar	ner3			
8/27/10	Casey Blake	at COL	Matt Belisle	8	5/12/19	Corey Seager	vs. WAS	Kyle Barraclough	8 1			
9/29/10	Matt Kemp	at COL	Jhoulys Chacin	3	5/24/19	David Freese	at PIT	Michael Feliz	1			
5/24/11	Jerry Sands	at HOU	J.A. Haap	3	6/18/19	Kike Hernandez	vs. SF	Trevor Gott	7			
6/4/11	Matt Kemp	at CIN	Logan Öndrusek	8	8/1/19	Will Smith	vs. SD	Trey Wingenter	6			
6/12/11	James Loney	at COL	Ubaldo Jimenez	3	9/22/19	Cody Bellinger	vs. COL	Jake McGee	5			
8/30/11	Andre Ethier	vs. SD	Anthony Bass	2	9/24/19	Max Muncy	at SD	Gerardo Reyes	4			
6/10/12	Andre Ethier	at SEA	Blake Beaven	2		•		•				

**Bold** Signifies Current Dodger

\*Pinch-Hit

		Dodgers V	Vith	30 Or More Ho	me Runs Ir	AS	eason	
HR	Player	Year	36	Joc Pederson	2019	32	Pedro Guerrero	1982
49	Shawn Green	2001	35	Babe Herman	1930	32	Pedro Guerrero	1983
48	Adrian Beltre	2004	35	Mike Piazza	1993	32	Eric Karros	1995
47	Cody Bellinger	2019	35	Max Muncy	2018	32	Mike Piazza	1995
43	Gary Sheffield	2000	35	Max Muncy	2019	31	Andre Ethier	2009
43	Duke Snider	1956	34	Dolph Camilli	1941	31	Roy Campanella	1950
42	Duke Snider	1953	34	Gary Sheffield	1999	31	Eric Karros	1997
42	Duke Snider	1955	34	Eric Karros	1996	31	Duke Snider	1950
42	Gil Hodges	1954	34	Eric Karros	1999	31	Gil Hodges	1953
42	Shawn Green	2002	33	Roy Campanella	1951	31	Frank Howard	1962
41	Roy Campanella	1953	33	Steve Garvey	1977	31	Todd Zeile	1997
40	Gil Hodges	1951	33	Raul Mondesi	1999	31	Eric Karros	2000
40	Duke Snider	1954	33	Pedro Guerrero	1985	30	Dusty Baker	1977
40	Duke Snider	1957	32	Gil Hodges	1950	30	Ron Cey	1977
40	Mike Piazza	1997	32	Gil Hodges	1952	30	Raul Mondesi	1997
39	Cody Bellinger	2017	32	Roy Campanella	1955	30	Raul Mondesi	1998
39	Matt Kemp	2011	32	Gil Hodges	1956			
36	Mike Piazza	1996	32	Jimmy Wynn	1974			
36	Gary Sheffield	2001	32	Reggie Smith	1977			

		Bro	oklyn	/Los Angeles 100	-RBI C			
<b>2019</b> 2014 2013	<b>Cody Bellinger</b> Adrián González Adrián González	<b>115</b> 116 100	1979 1978 1977	Steve Garvey Steve Garvey Steve Garvey	110 113 115	1949	Carl Furillo Jackie Robinson Gil Hodges	106 124 115
2011 2009	Matt Kemp Andre Ethier	126 106	1975	Ron Cey Ron Cey	110 101	1946	Carl Furillo Dixie Walker	106 116
2006	Matt Kemp J.d. Drew	101 100	1974	Steve Garvey Jimmy Wynn	111	1945	Dixie Walker Luis Olmo	124 110
2005	Jeff Kent	105	1970	Wes Parker	111	1943	Babe Herman	100
2004 2002	Adrian Beltre Shawn Green	121 114	1962	Tommy Davis Frank Howard	153 119	1942 1941	Dolph Camilli Dolph Camilli	109 120
2001	Shawn Green Gary Sheffield	125 100	1956 1955	Duke Snider Duke Snider	101 136	1939 1938	Dolph Camilli Dolph Camilli	104 100
2000	Gary Sheffield Eric Karros	109 106		Roy Campanella Gil Hodges	107 102	1934 1932	Sam Leslie Hack Wilson	102 123
1999	Eric Karros Gary Sheffield	112 101	1954	Gil Hodges Duke Snider	130 130	1930	Billy Herman Glenn Wright	130 126
1997	Mike Piazza Eric Karros	124 104	1953	Roy Campanella Duke Snider	142 126	1929	Del Bissonette Babe Herman	113
1996	Eric Karros Mike Piazza	111	1050	Gil Hodges	122	1928	Del Bissonette	106
1995	Eric Karros	105 105	1952 1951	Gil Hodges Roy Campanella	102 108	1925	Jack Fournier Zack Wheat	130 103
1993 1983	Mike Piazza Pedro Guerrero	112 103		Gil Hodges Duke Snider	103 101	1924 1923	Jack Fournier Jack Fournier	116 102
1982 1980	Pedro Guerrero Steve Garvey	100 106	1950	Gil Hodges Duke Snider	113 107	1922	Zack Wheat	112

## Dodger Batters With .300 AVG, 30 HR, 100 RBI

Player	Year	ВА	HR	RBI
Cody Bellinger	2019	.305	47	115
Matt Kemp	2011	.324	39	126
Adrian Beltre	2004	.334	48	121
Gary Sheffield	2001	.311	36	100
Gary Sheffield	2000	.325	43	109
Gary Sheffield	1999	.301	34	101
Eric Karros	1999	.304	34	112
Mike Piazza	1997	.362	40	124
Mike Piazza	1996	.336	36	105
Mike Piazza	1993	.318	35	112
Pedro Guerrero	1982	.304	32	100
Duke Snider	1955	.309	42	136
Roy Campanella	1955	.318	32	107
Gil Hodges	1954	.304	42	130
Duke Snider	1954	.341	40	130
Gil Hodges	1953	.302	31	122
Roy Campanella	1953	.312	41	142
Duke Snider	1953	.336	42	126
Roy Campanella	1951	.325	33	108
Duke Snider	1950	.321	31	107
Babe Herman	1930	.393	35	130

# Fastest Brooklyn/Los Angeles Dodgers To Reach Milestones

Fastest Batter To Reach 30 Home Runs			Fastest Los Angeles Batter To 100 RBI		
Player	Year	Date	Player	Year	Date
Cody Bellinger	2019	July 4	Tommy Davis	1962	July 20
Gary Sheffield	2000	July 14	Shawn Green	2001	Aug. 18
Duke Snider	1955	July 16	Cody Bellinger	2019	Aug. 20
Gil Hodges	1951	July 25	Shawn Green	2002	Aug. 24
Shawn Green	2001	July 28	Eric Karros	1999	Aug. 25

Name	Club	Games	Streak
Willie Davis	Los Angeles	31	Aug. 1-Sept. 3, 1969
Andre Ethier	Los Angeles	30	April 2-May 6, 2011
Zack Wheat	Brooklyn	29	Aug. 20-Sept. 16, 1916
Joe Medwick	Brooklyn	27	May 23-June 25, 1942
Duke Snider	Brooklyn	27	Aug. 19-Sept. 13, 1953
Willie Keeler	Brooklyn	26	Aug. 8-Sept. 3, 1902
Zack Wheat	Brooklyn	26	July 11-Aug. 7, 1918
Harvey Hendrick	Brooklyn	26	April 20-May 30, 1929
Buzz Boyle	Brooklyn	25	May 1-June 5, 1934
Willie Davis	Los Angeles	25	May 5-June 2, 1971
Steve Sax	Los Angeles	25	Sept. 1-27, 1986
Paul Lo Duca	Los Angeles	25	May 17-June 18, 2003

Brooklyn/Los Angeles 200-Hit Club								
Year	Player	Hits	Year	Player	Hits	Year	Player	Hits
1900	Willie Keeler	204	1929	Babe Herman	217	1974	Steve Garvey	200
1901	Willie Keeler	202		John Frederick	206	1975	Steve Garvey	210
1921	Jim Johnston	203	1930	Babe Herman	241	1976	Steve Garvey	200
1922	Zack Wheat	201		John Frederick	206	1978	Steve Garvey	202
1923	Jim Johnston	203	1932	Lefty O'doul	219	1979	Steve Garvey	204
1924	Zack Wheat	212	1949	Jackie Robinson	203	1980	Steve Garvey	200
1925	Zack Wheat	221	1962	Tommy Davis	230	1986	Steve Sax	210
1925	Milt Stock	202		Maury Wills	208	1997	Mike Piazza	201
						2004	Adrian Beltre	200

	Los Angeles Single-Season Pinch-Hit Leaders								
Year	Player	Pinch-Hits	Year	Player		Pinch-Hits	Year	Player	Pinch-Hits
1958	Elmer Valo	9	1978	Lee Lacy		13	1999	Dave Hansen	13
1959	Norm Larker	8	1979	Manny Mota		15	2000	Dave Hansen	15
1960	Chuck Essegian	8	1980	Pedro Guerrero,		11	2001	Dave Hansen	9
1961	Frank Howard	9		Jay Johnstone, G	ary Tho	masson	2002	Alex Cora	11
1962	Lee Walls	13	1981	Jay Johnstone		11	2003	Mike Kinkade	10
1963	Lee Walls, Wally Moon	7	1982	Ron Roenicke		13	2004	Olmedo Saenz	15
1964	Wally Moon	7	1983	Jose Morales		12	2005	Ricky Ledee	11
1965	Wally Moon	5	1984	Candy Maldonac	do	9	2006	Olmedo Saenz	15
1966	Tommy Davis, Al Ferrara	a 5	1985	Terry Whitfield		14	2007	Olmedo Saenz	14
1967	Wes Parker, Lou Johnson	n 5	1986	Bill Russell		10	2008	Delwyn Young	14
	John Roseboro, Jimmy	Campanis	1987	Ken Landreaux		10	2009	Mark Loretta, Juan F	erre 14
	Len Gabrielson, Al Ferra	ira	1988	Mickey Hatcher		12	2010	Garret Anderson	12
1968	Jim Fairey	8	1989	Lenny Harris, Mic	ckey Hat	cher,	2011	Tony Gwynn, Jr.	8
1969	Len Gabrielson	13		Franklin Stubbs		6	2012	Bobby Abreu	9
1970	Len Gabrielson	8	1990	Mickey Hatcher		14	2013	Jerry Hairston, Jr.	7
1971	Willie Crawford	8	1991	Chris Gwynn		13	2014	Justin Turner	12
1972	Manny Mota	10	1992	Mitch Webster		17	2015	Alex Guerrero	13
1973	Steve Garvey	12	1993	Dave Hansen		18	2016	Andrew Toles	8
1974	Manny Mota	15	1994	Jeff Treadway		13	2017	Kiké Hernández	10
1975	Manny Mota, Leron Lee	10	1995	Dave Hansen		11	2018	Chase Utley	13
1976	Ed Goodson	15	1996	Dave Hansen		13	2019	David Freese	12
1977	Manny Mota	14	1997	Nelson Liriano		7	2020	AJ Pollock	`3
1977	Manny Mota	14	1998	Roger Cedeno		8			

#### Los Angeles Top RBI Months

41	Frank Howard	August 1962	27	Wes Parker	May 1972	26	Mike Piazza	April 1998
37	Mike Marshall	Sept./Oct. 1985	27	Mike Piazza	Sept./Oct. 1993	26	Adrian Beltre	August 2003
33	Tommy Davis	June 1962	27	Mike Piazza	August 1997	26	Hanley Ramirez	August 2012
32	James Loney	Sept. 2007	27	Mike Piazza	Sept/Oct. 1997	26	Corey Seager	September 2019
31	Kal Daniels	Sept./Oct. 1990	27	Eric Karros	July 1997	25	Tommy Davis	July 1962
30	Ron Fairly	July 1964	27	Raul Mondesi	May 1998	25	Steve Garvey	May 1974
30	Steve Garvey	June 1977	27	Eric Karros	June 1998	25	Raul Mondesi	August 1995
30	Gary Sheffield	June 2000	27	Raul Mondesi	May 1999	25	Mike Piazza	August 1995
30	Brian Jordan	Sept. 2002	27	Eric Karros	July 1999	25	Mike Piazza	June 1997
29	Ron Cey	April 1977	27	Gary Sheffield	August 2001	25	Eric Karros	June 1997
29	Shawn Green	August 2002	27	Matt Kemp	August 2009	25	Shawn Green	August 2001
29	Cody Bellinger	April 2019	27	Cody Bellinger	May 2017	25	Steve Finley	August 2004
28	Darryl Strawberry	August 1991	27	Cody Bellinger	June 2017	25	Manny Ramirez	August 2008
28	Darryl Strawberry	Sept./Oct. 1991	26	Willie Davis	August 1972	25	Matt Kemp	April 2012
28	Mike Piazza	June 1994	26	Joe Ferguson	May 1973	25	Yasiel Puig	May 2014
28	Eric Karros	May 2000	26	Dusty Baker	August 1979	25	Adrián González	Sept. 2014
28	Nomar Garciaparra	May 2006	26	Dusty Baker	June 1980	25	Matt Kemp	Sept. 2014
28	Manny Ramirez	Sept. 2008	26	Pedro Guerrero	June 1985			

## **Dodger Franchise Winning And Losing Streaks**

Longest Overall Winning Str	ak	Longest Ove	erall Losing Streaks
15 Aug. 25-Sept. 6	1), 1924	16	June 28 (1) - July 16, 1944
13 July 21 (1) - 31, 19	17	14	Sept. 16 (2) - 30 (2), 1937
Aug. 7-20, 1953		12	April 20 - May 8, 1907
May 21-June 1 (2	, 1962	12	Sept. 13 (2) - 25, 1925
Sept. 16-30, 196	5	11	Aug. 7 - 21, 1906
12 Aug. 16 (2) - 29, 1	895	11	Sept. 2-12, 2017
May 28 - June 9	1899	10	Nine Times (Twice In L.a.)
April 24-May 5,	976		Aug. 14-24, 1961
11 Eight Times (Th	ee In L.a.)		June 10-21, 1992
May 17-29, 1993			
July 28-Aug. 8, 2	006	Longest Ho	me Losing Streaks
July 4-19, 2017		10	July 3 - 12, 1913
10 12 Times (Four I	ı L.a.)		Aug. 17 - 30, 1923
April 20-30, 198	)		May 21 - June 17 (2), 1938
May 14-25, 2003		9	June 13 - July 26, 1906
Aug. 7-17, 2013			Aug. 2 - Aug. 10, 1926

Aug. 13 - Sept. 5, 1987 Aug. 26-Sept. 10, 2017

June 18 (2) - July 16 (1), 1944

June 8 - July 27 (2), 1909 Sept. 16 (2) - Sept. 30 (2), 1937

Sept. 1 (1) - 29, 1908

Sept. 14 - 25, 1925 June 2 - 21, 1992

June 4 (2) - 14, 1919 May 15 - 27 (1), 1926

Aug. 9-29, 2008

**Longest Road Losing Streaks** 

16

14 12

11

10

#### Lor

June 16-25, 2017

ngest Ho	me Winning Streaks	
22	May 5 - July 8, 1899	
15	June 12 - July 14, 1890	
14	April 21 - May 12, 1921	
13	May 4 - June 5, 1993	
13	April 13 - May 7, 2009*	
12	Aug. 5 - Sept. 15, 1930	
11	Five Times (Once In LA)	
	June 6-25, 2017	

#### **Longest Road Winning Streaks**

COLINO	au willing ou caks
15	July 7-Aug. 5, 2013
12	Aug. 25 - Sept. 6 (1), 1924
11	July 22 - 31, 1947
	April 14 - May 10, 1955
10	July 6 - 31, 1951
	May 29 - June 7, 1954
9	June 10 - July 6, 1940
	Aug. 17 (1) - 26, 1950
	June 23 - July 14, 1963
	June 22 - July 8, 1970
	June 26 - July 17, 2001
	July 3-26, 2004

<sup>\*</sup>Modern-Day MLB Record For Home Wins To Start Season

Angel		

First Batter
First Dodger Batter
Walk
Hit
Run
Ground Double Play
Double
Triple
Home Run
Grand Slam
First Dodger Grand Slam
RBI
Sacrifice Fly
Sacrifice Hit
Stolen Base
Caught Stealing
Start
Complete Game
Shutout - One Pitcher
Wild Pitch
Win
Loss

Save

Jim Davenport	
Gino Cimoli	
Duke Snider	
Charlie Neal	
Charlie Neal	
Rube Walker	
Pee Wee Reese	
Pee Wee Reese	
Dick Gray	
Willie Mays	
Gil Hodges	
Dick Gray	
Charlie Neal	
Johnny Podres	
Charlie Neal	
Gil Hodges	
Don Drysdale	
Johnny Podres	
Carl Erskine	
Carl Erskine	
Johnny Podres	
Don Drysdale	
Clem Labine	

April 15, 1958 At San Francisco (Single) April 15, 1958 (Strikeout) April 15, 1958 At San Francisco April 15, 1958 At San Francisco April 16, 1958 At San Francisco April 15, 1958 At San Francisco April 16, 1958 At San Francisco April 17, 1958 At San Francisco April 16, 1958 At San Francisco May 12, 1958 Vs. San Francisco Aug. 23, 1958 Vs. Milwaukee April 16, 1958 At San Francisco April 16, 1958 At San Francisco April 22, 1958 Vs. Chicago April 18, 1958 Vs. San Francisco April 16, 1958 At San Francisco April 15, 1958 At San Francisco April 16, 1958 At San Francisco May 18, 1958 (Game 2) April 18, 1958 Vs. San Francisco April 16, 1958 At San Francisco April 15, 1958 At San Francisco April 18, 1958 Vs. San Francisco

## Longest Scoreless Inning Streaks In Los Angeles History

Pitcher	Scoreless Innings	Dates
Orel Hershiser	59	8-30 To 9-28-1988
Don Drysdale	58	5-14 To 6-08-1968
Zack Greinke	45.2	6-18 To 7-26-2015
Clayton Kershaw	41	6-13 To 7-10-2014
Clayton Kershaw	37	7-03 To 8-03-2015
Fernando Valenzuela	35	4-14 To 5-03-1981
Don Sutton	35	9-10 To 10-03-1972
Orel Hershiser	33	6-29 To 7-24-1984
Sandy Koufax	33	7-03 To 7-16-1963
Hyun-Jin Ryu	32	5-1 to 5-25-2019
Fernando Valenzuela	31	9-19-80 To 4-14-1981
Bob Miller	31	5-23 To 6-26-1964
Don Sutton	29	4-25 To 5-12-1972
Alex Wood	27	5-2 To 6-10-2017
Don Sutton	27	4-23 To 5-06-1969
Sandy Koufax	26	6-13 To 6-21-1963
Don Drysdale	26	9-01 To 9-16-1960
Wilson Alvarez	25	9-07 To 9-23-2003
Chan Ho Park	25	9-19 To 9-29-2000
Rick Honeycutt	25	6-05 To 6-20-1986
Fernando Valenzuela	25	4-09 To 4-23-1985
Andy Messersmith	25	5-31 To 6-13-1975
Don Drysdale	25	5-14 To 5-27-1967
Don Drysdale	25	9-19 To 10-02-1966

	Brooklyn/Los Angeles 20-Game Winners (Since 1900)											
Wins	Pitcher	Year	Wins	Pitcher	Year	Wins	Pitcher	Year				
29	Joseph Mcginnity	1900	22	Nap Rucker	1911	21	Clayton Kershaw	2011				
28	Dazzy Vance	1924	22	Burleigh Grimes	1921	21	Clayton Kershaw	2014				
27	Don Newcombe	1956	22	Burleigh Grimes	1924	20	William Clark	1932				
27	Sandy Koufax	1966	22	Dazzy Vance	1925	20	Luke Hamlin	1939				
26	Sandy Koufax	1965	22	Dazzy Vance	1928	20	Don Newcombe	1951				
25	William Donovan	1901	22	Kirby Higbe	1941	20	Carl Erskine	1953				
25	Jeff Pfeffer	1916	22	Whit Wyatt	1941	20	Don Newcombe	1955				
25	Don Drysdale	1962	22	Preacher Roe	1951	20	Claude Osteen	1969				
25	Sandy Koufax	1963	21	Henry Schmidt	1903	20	Bill Singer	1969				
23	Jeff Pfeffer	1914	21	Dutch Reuther	1922	20	Al Downing	1971				
23	Burleigh Grimes	1920	21	Burleigh Grimes	1923	20	Claude Osteen	1972				
23	Don Drysdale	1965	21	Ralph Branca	1947	20	Andy Messersmith	1974				
23	Orel Hershiser	1988	21	Don Sutton	1976	20	Tommy John	1977				
22	Brickyard Kennedy	1900	21	Fernando Valenzuela	1986	20	Ramon Martinez	1990				

New York Giants  July 31,1891 At New York  ohn Stivetts  Boston Beaneaters  Aug. 6, 1892 At Boston  Valter Thornton  Chicago Cubs  Aug. 21,1898 (2G) At Chicago  ohn Lush  Philadelphia Phillies  July 20, 1906 At Brooklyn  Valter Maddox  Pittsburgh Pirates  Sept. 20, 1907 At Pittsburgh  ven Ames*  New York Giants  April 15, 1909 At New York  Value Marquard  New York Giants  April 15, 1915 At New York  Value Dean  St. Louis Cardinals  Sept. 21, 1934 (2G) At Brooklyn  ohnny Vander Meer  Cincinnati Reds  June 15, 1938 At Brooklyn  vernon Bickford  Boston Braves  April 27, 1944 At Boston  Vernon Bickford  Boston Braves  Aug. 11, 1950 At Boston  Oon Larsen+\$  New York Yankees  Oct. 8, 1956 At New York  on Candelaria  Pittsburgh Pirates  Aug. 9, 1976 At Pittsburgh  Volan Ryan  Houston Astros  Sept. 26, 1981 At Houston  Sept. 26, 1981 At Los Angeles  Vent Mercker  Atlanta Braves  April 82, 1994 At Los Angeles						
Pitcher	Team	Date And Location				
Amos Rusie	New York Giants	July 31,1891 At New York				
John Stivetts	Boston Beaneaters	Aug. 6, 1892 At Boston				
Walter Thornton	Chicago Cubs	Aug. 21,1898 (2G) At Chicago				
John Lush	Philadelphia Phillies	July 20, 1906 At Brooklyn				
Nicholas Maddox	Pittsburgh Pirates	Sept. 20, 1907 At Pittsburgh				
Leon Ames*	New York Giants	April 15, 1909 At New York				
Rube Marquard	New York Giants	April 15, 1915 At New York				
Paul Dean	St. Louis Cardinals	Sept. 21, 1934 (2G) At Brooklyn				
Johnny Vander Meer	Cincinnati Reds	June 15, 1938 At Brooklyn				
James Tobin	Boston Braves	April 27, 1944 At Boston				
Vernon Bickford	Boston Braves	Aug. 11, 1950 At Boston				
Don Larsen+\$	New York Yankees	Oct. 8, 1956 At New York				
John Candelaria	Pittsburgh Pirates	Aug. 9, 1976 At Pittsburgh				
Nolan Ryan	Houston Astros	Sept. 26, 1981 At Houston				
Tom Browning+	Cincinnati Reds	Sept. 16, 1988 At Cincinnati				
Mark Gardner#	Montreal Expos	July 26, 1991 At Los Angeles				
Dennis Martinez+	Montreal Expos	July 28, 1991 At Los Angeles				
Kent Mercker	Atlanta Braves	April 8, 1994 At Los Angeles				
Jered Weaver/Jose Arredondo <sup>^</sup>	LA Angels	June 28, 2008 At Los Angeles				
Kevin Milwood/Charlie Furbush/Stephen Pryor	Seattle Mariners	June 8, 2012 At Seattle				
Lucas Luetge/Brandon League/Tom Wilhelmsen						
Mike Fiers	Houston Astros	Aug. 21, 2015 At Houston				
Jake Arrieta	Chicago Cubs	Aug. 30, 2015 Vs. Chicago				

<sup>+</sup> Perfect Game \$1956 World Series - Game 5; \*Pitched A No-Hitter For 91/3 Innings But Lost Game In The 13Th Inning, 3-0. #Pitched Hitless Ball For Nine Innings; Gave Up Hit In 10Th And Lost Game, 1-0; \*The Dodgers Won 1-0 And Were No-Hit For Eight Innings.

Brooklyn No-Hitters									
Date	Pitcher	Opponent	Score	Catcher					
June 22, 1891	Thomas Lovett	New York	4-0						
July 20, 1906	Malcolm Eason	At St. Louis	2-0	Bill Bergen					
Sept. 5, 1908 (2Nd Game)	Nap Rucker	Boston	6-0	Bill Bergen					
Sept. 13, 1925 (1St Game)	Dazzy Vance	Philadelphia	10-1	Hank Deberry					
April 30, 1940	James (Tex) Carleton	At Cincinnati	3-0	Herman Franks					
April 23, 1946	Ed Head	Boston	5-0	Farrell Anderson					
Sept. 9, 1948	Rex Barney	At New York	2-0	Bruce Edwards					
June 19, 1952	Carl Erskine	Chicago	5-0	Roy Campanella					
May 12, 1956	Carl Erskine	New York	3-0	Roy Campanella					
Sept. 25, 1956	Sal Maglie	Philadelphia	5-0	Roy Campanella					

Los Angeles No-Hitters								
Date	Pitcher	Opponent	Score	Catcher				
June 30, 1962	Sandy Koufax	New York	5-0	John Roseboro				
May 11, 1963	Sandy Koufax	San Francisco	8-0	John Roseboro				
June 4, 1964	Sandy Koufax	At Philadelphia	3-0	Doug Camilli				
Sept. 9, 1965	Sandy Koufax	Chicago	1-0*	Jeff Torborg				
July 20, 1970	Bill Singer	Philadelphia	5-0	Jeff Torborg				
June 27, 1980	Jerry Reuss	At San Francisco	8-0	Steve Yeager				
June 29, 1990	Fernando Valenzuela	St. Louis	6-0	Mike Scioscia				
Aug. 17, 1992	Kevin Gross	San Francisco	2-0	Mike Scioscia				
July 14, 1995	Ramon Martinez	Florida	7-0	Mike Piazza				
Sept. 17, 1996	Hideo Nomo	At Colorado	9-0	Mike Piazza				
May 25, 2014	Josh Beckett	At Philadelphia	6-0	Drew Butera				
June 18, 2014	Clayton Kershaw	Colorado	8-0	A.J. Ellis				
May 4, 2018	Walker Buehler/Tony Cingrani Yimi Garcia/Adam Liberatore	At San Diego (Mexico)	4-0	Yasmani Grandal				
*Perfect Game								

	Los Angeles One-Hitters										
Date	Pitcher	Club	Score	Hit By	Date	Pitcher	Club	Score	Hit By		
5/23/60	Sandy Koufax	At PIT	1-0	Daniels, 1B In 2nd	4/26/85	Orel Hershiser	SD	2-0	Gwynn, 1B In 4th		
5/25/65	Don Drysdale	STL	2-0	Flood, 1B In 1st	7/23/85	Orel Hershiser	PIT	6-0	Thompson, 1B In 2nd		
6/17/65	Claude Osteen	SF	3-0	Hiatt, 1B In 2nd	10/1/87	Bob Welch	SF	7-0	Aldrete, 1B In 6th		
6/20/65	Sandy Koufax	NYM	2-1	Hickman, HR In 5th	5/25/88	Tim Leary	At PHI	4-0	Daulton, 1B In 3rd		
8/4/68	Mike Kekich	NYM	2-0	Swoboda, 1B In 7th	7/21/90	Tim Belcher	At PIT	6-0	Bell, 1B In 4th		
5/1/69	Don Sutton	At SF	5-0	Davenport, 2B In 8th	7/21/90	Tim Belcher	At PIT	6-0	Bell, 1B In 4th		
6/19/71	Don Sutton	HOU	4-0	Wynn, 2B In 6th	8/5/95	Hideo Nomo	At SF	3-0	Clayton, 1B In 7th		
5/9/74	Don Sutton	At SD	6-0	Grubb, 1B In 2nd	6/27/98	Ismael Valdes	PIT	2-0	K. Young, 1B In 8th		
4/15/75	Don Sutton	CIN	3-1	Bench, HR In 7th	7/19/00	Kevin Brown	COL	9-1	L. Walker, HR In 1st		
8/18/77	Don Sutton	SF	7-0	Hill, 1B In 8th	4/26/02	Odalis Perez	At CHC	10-0	Patterson, 1B In 7th		
5/11/79	Doug Rau	MON	7-0	Speier, 1B In 8th	6/25/02	Odalis Perez	COL	4-0	Estalella, 1B In 6th		
5/29/80	Bob Welch	ATL	3-0	Blanks, 1B In 4th	7/7/04	Kazuhisa Ishii	ARI	11-0	Hillenbrand, 1B In 5th		
4/21/82	Jerry Reuss	HOU	6-0	A. Howe, 2B In 1st	8/31/05	Derek Lowe	At CHC	7-0	Hairston, 1B In 1st		
4/29/82	Burt Hooton	PHI	4-0	Dejesus, 1B In 4th	7/7/08	Hiroki Kuroda	ATL	3-0	Teixeira, 2B In 8th		
6/11/82	Jerry Reuss	CIN	11-1	Milner, 2B In 1st	9/29/15	Clayton Kershaw	At SF	8-0	Frandsen,1B In 3rd		
6/1/83	Bob Welch	PHI	1-0	Hayes, 1B In 4th	8/23/17	Rich Hill	At PIT	0-1	Harrison, HR In 10th		
4/27/84	Rick Honeycutt	At SD	1-0	Salazar, 1B In 4th							

	Recent Two-Hitters By Dodger Pitchers										
Date	Pitcher	Club	Score	Hit By	Date	Pitcher	Club	Score	Hit By		
9/23/00	Brown	Vs. SD	2-1	D. Jackson, Klesko	5/29/11	Kershaw	Vs. FLA	8-0	Morrison, Infante		
9/29/00	Park	At SD	3-0	Nevin, Larocca	6/20/11	Kershaw	Vs. DET	4-0	Wells, Raburn		
7/18/01	Park	Vs. MIL	5-0	Loretta, Sexson	5/28/13	Ryu	Vs. LAA	3-0	Kendrick, lannetta		
5/24/03	Nomo	At MIL	6-0	Vander Wal, Helms	7/13/13	Greinke	Vs. COL	1-0	Helton, Herrera		
8/4/10	Padilla	Vs. SD	9-0	Ludwick, Headley	9/16/13	Ryu	At ARI	1-2	Goldschmidt, Hill		
8/19/10	Lilly	Vs. COL	2-0	Fowler, Tulowitzki	5/23/16	Kershaw	Vs. CIN	1-0	Cozart, Barnhart		

	Longest Games In	Dodger History (18 (	Or More Innings)
Innings	Date	Location	Result
26*	May 1, 1920	Boston	Brooklyn 1, Boston 1
23	June 27, 1939	Boston	Brooklyn 2, Boston 2
22	Aug. 22, 1917	Brooklyn	Brooklyn 6, Pittsburgh 5
22	June 3, 1989	Houston	Houston 5, Los Angeles 4
22	Aug. 23, 1989	Montreal	Los Angeles 1, Montreal 0
21	Aug. 17, 1982	Chicago	Los Angeles 2, Chicago 1
20	April 30, 1919	Philadelphia	Brooklyn 9, Philadelphia 9
20	July 5, 1940	Boston	Brooklyn 6, Boston 2
20	July 7, 1993	Philadelphia	Philadelphia 7, Los Angeles 6
19	June 17, 1915	Chicago	Chicago 4, Brooklyn 2
19	May 3, 1920	Boston	Boston 2, Brooklyn 1
19	May 17, 1939	Chicago	Brooklyn 9, Chicago 9
19**	Sept. 11, 1946	Brooklyn	Cincinnati O, Brooklyn O
19	Aug. 8, 1972	Cincinnati	Cincinnati 2, Los Angeles 1
19	May 24, 1973	Los Angeles	New York 7, Los Angeles 3
18	Aug. 17, 1902	Brooklyn	Brooklyn 7, St. Louis 7
18	June 1, 1919	Brooklyn	Philadelphia 10, Brooklyn 9
18	Sept. 6, 1984	Los Angeles	Atlanta 3, Los Angeles 2
18	Aug. 3, 1996	Los Angeles	Atlanta 5, Los Angeles 3

<sup>\*</sup>Longest Game And Longest Tied Game In Major League History \*\*Longest Scoreless Game In Major League History

ime	Innings	Date	Location	Result
14*	22	June 3, 1989	Houston	Houston 5, Los Angeles 4
3:14	22	Aug. 23, 1989	Montreal	Los Angeles 1, Montreal 0
3:10	21	Aug. 17-18, 1982	Chicago	Los Angeles 2, Chicago 1
3:10	20	July 7, 1993	Philadelphia	Philadelphia 7, Los Angeles 6
3:05	13	March 29, 2019	Los Angeles	Arizona 5, Los Angeles 4
5:55	16	July 24, 2018	Philadelphia	Philadelphia 7, Los Angeles 4
5:47	17	May 22, 2016	San Diego	Los Angeles 9, San Diego 5
5:46	15	April 2, 2018	Arizona	Arizona 8, Los Angeles 7
5:45	16	Sept. 28, 1986	San Francisco	San Francisco 6, Los Angeles 5
5:42	19	May 24, 1973	Los Angeles	New York 7, Los Angeles 3
5:40	12	July 14, 2019	Boston	Los Angeles 7, Boston 4
5:35	17	April 12, 1980	Houston	Los Angeles 6, Houston 5
5:34	14	Sept. 3, 2014	Los Angeles	Washington 8, Los Angeles 5
5:29	14	Aug. 31, 2015	Los Angeles	Los Angeles 5, San Francisco 4
5:26	14	July 6, 2016	Los Angeles	Baltimore 6, Los Angeles 4
5:20	16	Sept. 13, 1982	Los Angeles	Los Angeles 4, San Diego 3
5:19	20	July 5, 1940	Boston	Brooklyn 6, Boston 2
5:19	16	May 7, 2002	Atlanta	Los Angeles 6, Atlanta 5
5:16	16	Sept. 6, 1987	Los Angeles	Los Angeles 3, New York 2
5:16	15	May 2, 1995	San Francisco	San Francisco 4, Los Angeles 3
5:16	14	April 7, 2018	San Francisco	San Francisco 7, Los Angeles 5
5:15	23	June 23, 1939	Boston	Brooklyn 2, Boston 2
5:14	16	April 13, 1999	Arizona	Arizona 7, Los Angeles 6
5:14	14	July 10, 2013	Arizona	Los Angeles 7, Arizona 5
5:11	12	May 1, 2014 (2)	Minnesota	Los Angeles 4, Minnesota 3
5:10	16	July 22, 2016	St. Louis	St. Louis 4, Los Angeles 3
5:07	13	Aug. 20, 2011	Colorado	Colorado 7, Los Angeles 6
5:06	15	Aug. 25, 2006	Arizona	Arizona 9, Los Angeles 7
5:06	14	Aug. 18, 2007	Los Angeles	Colorado 7, Los Angeles 4

 $<sup>\</sup>hbox{$^*$Longest Night Game In National League History} \quad \hbox{$^*$Longest Extra-Inning 1-0 Game In Major League History}$ 

		Bes	t Ar	nd W	orst S	tart	s In F	ranch	ise	Hist	ory (No	otin	cludi	ng 20:	20)		
G	Year	w	L	т	Pct	G	Year	w	L	т	Pct	G	Year	w	L	т	Pct
10	1955	10	0	0	1.000	63	1955	47	16	0	.746	126	2017	90	36	0	.714
11	1940	10	1	0	.909	64	1955	48	16	0	.750	127	2017	91	36	0	.717
11 12	1955 1940	10 11	1 1	0	.909 .917	65 66	1955 1955	49 49	16 17	0	.754 .742	128 129	2017 2017	91 91	37 38	0	.711 .705
12	1955	11	1	0	.917	67	1955	50	17	0	.742	130	2017	91	39	0	.700
13	1940	11	2	0	.846	68	1955	50	18	0	.735	131	2017	91	40	0	.695
13	1955	11	2	0	.846	69	1955	51	18	0	.739	132	1942	91	40	1	.695
13	1981	11	2	0	.846	70	1955	51	19	0	.729	132	1953	91	40	1	.695
14	2005	12	2	0	.857	71	1955	52	19	0	.732	133	2017	92	41	0	.692
14	1940	12	2	0	.857	72	1955	52	20	0	.722	134	1899	91	40	3	.695
14 15	1955 1955	12 13	2	0	.857 .867	73 73	1942 1955	52 52	21 21	0	.712 .712	135 136	1899 1899	92 92	40 41	3 3	.697 .692
16	1955	14	2	0	.875	73 74	1942	53	21	0	.712	137	1953	94	42	1	.691
17	1955	15	2	0	.882	75	1942	53	22	0	.707	138	1953	95	42	1	.693
18	1955	16	2	Ō	.889	75	1955	53	22	Ō	.707	139	1953	96	42	1	.696
19	1955	17	2	0	.895	76	1942	54	22	0	.711	140	1953	97	42	1	.698
20	1955	18	2	0	.900	76	1955	54	22	0	.711	141	1953	97	43	1	.693
21	1955	19	2	0	.905	77	1942	55	22	0	.714	142	1953	97	44	1	.688
22	1955	20	2	0	.909	77	1955	55	22	0	.714	143	1953	98	44	1	.690
23 24	1955 1955	21 22	2	0	.913 .917	78 79	1942 1952	56 56	22 22	0	.718 .718	144 145	1953 1953	98 98	45 46	1 1	.685 .681
25	1955	22	3	0	.880	80	1952	57	22	1	.722	146	1953	99	46	1	.683
26	1955	22	4	0	.846	81	1952	58	22	1	.725	147	1899	98	46	3	.681
26	1977	22	4	0	.846	82	1952	59	22	1	.728	148	1953	100	47	1	.680
27	1955	23	4	0	.852	83	1952	60	22	1	.732	149	1953	101	47	1	.682
28	1955	24	4	0	.857	84	1952	60	23	1	.723	150	1953	102	47	1	.685
29	1955	25	4	0	.862	85	1952	60	24	1	.714	151	1953	102	48	1	.680
30	1955	25	5	0	.833	86	1952	61	24	1	.718	152	1953	103	48	1	.682
31 32	1955 1955	25 25	6 7	0	.806 .781	87 88	1952 1952	61 61	25 26	1	.709 .701	153 154	1953 1953	104 104	48 49	1 1	.684 .680
32	1977	25	7	0	.781	89	1942	62	27	O	.697	155	1953	105	49	1	.682
33	1977	26	7	0	.788	89	1955	62	27	0	.697	156	1941	99	54	3	.647
34	1955	26	8	0	.765	90	1942	63	27	0	.700	157	1941	100	54	3	.649
34	1977	26	8	0	.765	91	1942	64	27	0	.703	158	2019	102	56	0	.646
35	1955	27	8	0	.771	92	1942	65	27	0	.707	159	2019	103	56	0	.648
35	1977	27	8	0	.771	93	1942	65	28	0	.699	160	2019	104	56	0	.650
36 37	1977 1955	28 28	8	0	.778 .757	94 95	1942 1942	66 67	28 28	0	.702 .705	161 162	2019 2019	105 106	56 56	0	.652 .654
37	1977	28	9	0	.757	96	1942	68	28	0	.703	102	2019	100	30	U	.034
38	1977	29	9	0	.763	97	1942	68	29	0	.701						
39	1977	30	9	0	.769	98	1942	69	29	Ō	.704						
40	1955	30	10	0	.750	99	1942	70	29	0	.707						
40	1977	30	10	0	.750	100	1942	71	29	0	.710						
41	1955	31	10	0	.756	101	1942	72	29	0	.713						
41	1977	31	10	0	.756	102	1942	72	30	0	.706			LA Hi	stor	y	
42 43	1955 1955	32 32	10 11	0	.762 .744	103 104	1942 1942	73 73	30 30	0	.709 .709						
43	1977	32	11	0	.744	105	1942	74	30	1	.712	_		t After			
44	1955	33	11	0	.750	106	2017	75	31	0	.708		Games				1 (1981)
44	1977	33	11	0	.750	107	2017	75	32	0	.701		Games				3 (1977)
45	1955	34	11	0	.756	108	2017	76	32	0	.704		Games				6 (1977)
46	1955	35	11	0	.761	109	2017	77	32	0	.706		Games Games		55-0		4 (1974) 1, 2019)
47	1955	36	11	0	.766	110	2017	78	32	0	.709		Oarries O Games		JJ-2	,	1 (2017)
48 49	1899 1955	36 37	11 12	1	.766 .755	111 112	2017 2017	79 79	32 33	0	.712 .705	101	Joanne	,		00 0	1 (2011)
50	1955	38	12	0	.760	113	2017	80	33	0	.708	w	orst Sta	rt After			
51	1955	39	12	0	.765	114	2017	81	33	0	.711	_	Games			2-8	3 (1976)
52	1955	40	12	0	.769	115	2017	81	34	0	.704		Games				Times)
53	1955	41	12	0	.774	116	2017	82	34	0	.707		Games				(1958)
54	1955	42	12	0	.778	117	2017	83	34	0	.709		Games		21		58, 67)
55	1899	41	12	2	.774	118	2017	84	34	0	.712	81	Games		34	4-47 (19	967, 79)
56 57	1899	42	12	2	.778	119	2017	85	34	0	.714 -717	10	O Games	3		41-59	(1992)
57 58	1899 1899	43 43	12 13	2	.782 .768	120 121	2017 2017	86 87	34 34	0	.717 .719						
59	1899	43	14	2	.754	122	2017	87	35	0	.713						
60	1899	44	14	2	.759	123	2017	88	35	0	.715						
61	1899	44	15	2	.746	124	2017	89	35	0	.718						
62	1955	46	16	0	.742	125	2017	89	36	0	.712						

			Los	Angel	es Open	ers			
Date	Opp, Loc	Starter	Result	Att	Date	Opp, Loc	Starter	Result	Att
4/15/58	At SF	Drysdale	LA Lost, 8-0	23,448	4/3/89	At CIN	Belcher	LA Lost, 6-4	55,385
4/18/58	SF At LA	Erskine	LA Won, 6-5	78,672	4/13/89	HOU At LA	Belcher	LA Lost, 4-2	47,136
4/11/59	At Chi	Drysdale	LA Lost, 6-1	12,288	4/9/90	SD At LA	Hershiser	LA Won, 4-2	48,686
4/14/59	STL At LA	Podres	LA Lost, 6-2	61,552	4/10/91	At ATL	Belcher	LA Won, 6-4	18,527
4/12/60	Chi At LA	Drysdale	LA Won, 3-2 (11)	67,550	4/12/91	SD At LA	Ojeda	LA Lost, 4-2	49,976
4/11/61	PHI At LA	Drysdale	LA Won, 6-2	50,927	4/6/92	SF At LA	Martinez	LA Lost, 8-1	49,018
4/10/62	CIN At LA	Podres	LA Lost, 6-3	52,564	4/5/93	At FLA	Hershiser	LA Lost, 6-3	42,334
4/9/63	At CHC	Drysdale	LA Won, 5-1	18,589	4/13/93	STL At LA	Ke. Gross	LA Lost, 9-7	53,529
4/16/63	CHC At LA	Podres	LA Lost, 2-1	33,758	4/5/94	FLA At LA	Hershiser	LA Won, 4-3	53,757
4/14/64	STL At LA	Koufax	LA Won, 4-0	50,451	4/25/95	At FLA	R. Martinez	LA Won, 8-7	42,125
4/12/65	At NYY	Drysdale	LA Won, 6-1	37,999	4/28/95	ATL At LA	Astacio	LA Won, 9-1	51,181
4/20/65	NYY At LA	Osteen	LA Lost, 3-2	36,161	4/1/96	At HOU	R. Martinez	LA Won, 4-3	34,375
4/12/66	HOU At LA	Osteen	LA Won, 3-2	34,520	4/8/96 4/1/97	ATL At LA	Nomo	LA Won, 1-0	53,180
4/10/67	At CIN	Miller	LA Lost, 6-1	28,422		PHI At LA	R. Martinez	LA Lost, 3-0	53,079
4/18/67 4/10/68	CIN At LA PHI At LA	Osteen	LA Won, 7-2	17,947 28,138	3/31/98 4/7/98	At STL	R. Martinez Park	LA Lost, 6-0 LA Won, 9-1	47,972
4/7/69	At CIN	Osteen Drysdale	LA Lost, 2-0 LA Won, 3-2	30,111	4/7/98	Ari At LA Ari At LA	Brown	LA Won, 8-6 (11)	52,424 53.109
4/15/69	SD At LA	Osteen	LA Won, 14-0	22,200	4/3/99	At MON	Brown	LA Won, 10-4	51,249
4/15/69	Cin At LA	Osteen	LA VVOII, 14-0 LA Lost, 4-0	30.457	4/14/00	Cin At LA	Hershiser	LA Won, 8-1	53,223
4/1/70	At HOU	Singer	LA Lost, 4-0 LA Lost, 5-2	22.421	4/2/01	Mil At LA	Park	LA Won, 1-0	53,154
4/9/71	SD At LA	Singer	LA Lost, 6-3	31.413	4/2/02	SF At LA	Brown	LA Von, 1-0 LA Lost, 9-2	53.356
4/9/71	At CIN	Sutton	LA Won, 3-1	37.895	3/31/03	LA At ARI	Nomo	LA Won, 8-0	47.356
4/21/72	SD At LA	Downing	LA Won, 12-2	30.320	4/7/03	ARI At LA	Brown	LA Lost, 6-4 (12)	53.819
4/6/73	At SD	Sutton	LA Lost, 4-2	32,019	4/5/04	SD At LA	Nomo	LA Lost, 8-2	53.850
4/11/73	CIN At LA	Sutton	LA Lost, 4-1	24.755	4/5/05	LA At SF	Lowe	LA Lost, 4-2	42,788
4/5/74	SD At LA	Sutton	LA Won, 8-0	31,566	4/12/05	SF At LA	Weaver	LA Won, 9-8	55,891
4/7/75	At CIN	Sutton	LA Lost, 2-1 (14)	52.526	4/3/06	ATL At LA	Lowe	LA Lost, 11-10	56,000
4/14/75	CIN At LA	Rau	LA Won, 5-2	45,502	4/2/07	LA At MIL	Lowe	LA Lost, 7-1	45,341
4/9/76	At SF	Sutton	LA Lost, 4-2	37,261	4/9/07	Col At LA	Schmidt	LA Lost, 6-3	56.000
4/13/76	SD At LA	Hooton	LA Lost, 8-5	52.703	3/31/08	SF At LA	Penny	LA Won, 5-0	56,000
4/7/77	SF At LA	Sutton	LA Won, 5-1	51.022	4/6/09	LA At SD	Kuroda	LA Won, 4-1	45.496
4/7/78	At ATL	Sutton	LA Won, 13-4	42,866	4/13/09	SF At LA	Billingsley	LA Won, 11-1	57,099
4/14/78	ATL At LA	John	LA Won, 5-1	38,397	4/5/10	LA At PIT	Padilla	LA Lost, 11-5	39,024
4/5/79	SD At LA	Hooton	LA Lost, 4-3	46,536	4/13/10	Ari At LA	Kershaw	LA Won, 9-5	56,000
4/10/80	At HOU	Hooton	LA Lost, 3-2	33,270	3/31/11	SF At LA	Kershaw	LA Won, 2-1	56,432
4/17/80	HOU At LA	Sutton	LA Won, 6-4	45,476	4/5/12	LA At SD	Lindblom	LA Won, 5-3	42,941
4/9/81	HOU At LA	Valenzuela	LA Won, 2-0	50,511	4/10/12	PIT At LA	Jansen	LA Won, 2-1	56,000
4/6/82	SF At LA	Reuss	LA Won, 4-3	49,662	4/1/13	SF At LA	Kershaw	LA Won, 4-0	53,136
4/5/83	At HOU	Valenzuela	LA Won, 16-7	27,343	3/22/14	LA At ARI (Aus)	Kershaw	LA Won, 3-1	38,266
4/8/83	MON At LA	Hooton	LA Lost, 8-3	45,369	4/4/14	SF At LA ` ´	Ryu	LA Lost, 8-4	53,493
4/3/84	STL At LA	Valenzuela	LA Lost, 11-7	50,103	4/6/15	SD At LA	Kershaw	LA Won, 6-3	53,518
4/9/85	At HOU	Valenzuela	LA Lost, 2-1	42,876	4/4/16	LA At SD	Kershaw	LA Won, 15-0	44,317
4/12/85	SF At LA	Honeycutt	LA Lost, 4-1	46,910	4/12/16	ARI At LA	Maeda	LA Lost, 4-2	53,279
4/7/86	SD At LA	Valenzuela	LA Won, 2-1	49,444	4/3/17	SD At LA	Kershaw	LA Won, 14-3	53,701
4/6/87	At HOU	Hershiser	LA Lost, 4-3	44,585	3/29/18	SF At LA	Kershaw	LA Lost, 1-0	53,595
4/9/87	SF At LA	Welch	LA Lost, 8-1	46,289	3/28/19	ARI at LA	Ryu	LA Won, 12-5	53,086
4/4/88	SF At LA	Valenzuela	LA Lost, 5-1	48,484	7/23/20	SF at LA	May	LA Won, 8-1	

		1945-2	2020	Dodger 0	penin	g Day Line	eups	(Continue	ed)		
1945 Bordagaray Olmo Galan Walker Hart Owen Sandlock Durocher Davis	LF CF 1B RF 3B C SS 2B P	1954 Gilliam Reese Snider Robinson Campanella Hodges Furillo Cox Erskine	2B SS CF LF C 1B RF 3B	1963 Wills Oliver W. Davis T. Davis Skowron Roseboro Fairly Mcmullen Drysdale	SS 2B CF LF 1B C RF 3B P	1972 Wills Buckner W. Davis Robinson Lefebvre Crawford Sims Grabarkewitz Sutton	SS 1B CF RF 2B LF C 3B	1981 Lopes Landreaux Baker Garvey Cey Guerrero Scioscia Russell Valenzuela	2B CF LF 1B 3B RF C SS P	Samuel Randolph Brooks Murray Daniels Hamilton Scioscia Griffin Hershiser	CF 2B RF 1B LF 3B C SS P
1946 Reese Herman Whitman Hermanski Graham Furillo Riggs Anderson Gregg	SS 2B LF RF 1B CF 3B C	1955 Gilliam Reese Snider Hodges Amoros Robinson Furillo Campanella Erskine	2B SS CF 1B LF 3B RF C	1964 Wills Gilliam W. Davis T. Davis Fairly Howard Roseboro Werhas Koufax	SS 2B CF LF 1B RF C 3B	1973 Lacy Mota Buckner W. Davis Crawford Ferguson Mcmullen Russell Sutton	2B LF 1B CF RF C 3B SS	1982 Sax Landreaux Baker Garvey Cey Guerrero Yeager Russell Reuss	2B CF LF 1B 3B RF C SS	1991 Butler Samuel Strawberry Murray Daniels Harris Scioscia Griffin Belcher	CF 2B RF 1B LF 3B C SS P
1947 Stanky Robinson Reiser Walker Hermanski Edwards Jorgensen Reese Hatten	2B 1B CF RF LF C 3B SS	1956 Gilliam Reese Snider Campanella Hodges Robinson Furillo Neal Newcombe	LF SS CF C 1B 3B RF 2B	1965 Wills Parker W. Davis T. Davis Roseboro Lefebvre Fairly Kennedy Drysdale	SS 1B CF LF C 2B RF 3B P	1974 Lopes Buckner Wynn Ferguson Crawford Cey Joshua Russell Sutton	2B 1B CF C RF 3B LF SS	1983 Sax Landreaux Baker Guerrero Brock Marshall Russell Yeager Valenzuela	2B CF LF 3B 1B RF SS C	Butler Harris Daniels Strawberry Davis Samuel Scioscia Offerman R. Martinez	CF 3B 1B RF LF 2B C SS P
1948 Robinson Vaughan Ward Furillo Reese Whitman Cox Hodges Barney	2B LF 1B CF SS RF 3B C	Gilliam Cimoli Snider Furillo Hodges Jackson Campanella Zimmer Newcombe	2B LF CF RF 1B 3B C SS	1966 Wills Parker W. Davis Fairly Lefebvre Johnson Roseboro Oliver Osteen	SS 1B CF RF 3B LF C 2B	1975 Lopes Buckner Wynn Ferguson Garvey Cey Yeager Russell Sutton	2B LF CF RF 1B 3B C SS	1984 Sax Russell Landreaux Guerrero Marshall Maldonado Rivera Scioscia Valenzuela	2B SS CF 1B LF RF 3B C	1993 Offerman Butler Strawberry Davis Wallach Karros Piazza Reed Hershiser	SS CF RF LF 3B 1B C 2B P
1949 Abrams Reese Snider Robinson Furillo Cox Hodges Campanella Hatten	LF SS CF 2B RF 3B 1B C	1958 Cimoli Reese Snider Hodges Neal Gray Furillo Walker Drysdale	CF SS LF 1B 2B 3B RF C	1967 Parker Hunt Johnson Fairly Lefebvre Roseboro Bailey Michael Miller	CF 2B RF 1B 3B C LF SS P	1976 Buckner Sizemore Baker Garvey Cey Ferguson Yeager Russell Sutton	LF 2B CF 1B 3B RF C SS P	1985 Duncan Landreaux Oliver Guerrero Marshall Scioscia Bream Anderson Valenzuela	2B CF LF 3B RF C 1B SS	1994 Deshields Butler Piazza Karros Wallach Rodriguez Mondesi Offerman Hershiser	2B CF C 1B 3B LF RF SS P
1950 Reese Shuba Snider Robinson Furillo Hodges Morgan Campanella Newcombe	SS LF CF 2B RF 1B 3B C	1959 Fairly Moon Roseboro Snider Neal Hodges Zimmer Baxes Drysdale	RF LF C CF 2B 1B SS 3B P	1968 W. Davis Versalles Parker Ferrara Bailey Fairly Popovich Haller Osteen	CF SS 1B LF 3B RF 2B C	1977 Lopes Russell Smith Cey Garvey Monday Baker Yeager Sutton	2B SS RF 3B 1B CF LF C	1986 Duncan Landreaux Madlock Brock Marshall Stubbs Scioscia Sax Valenzuela	SS CF 3B 1B RF LF C 2B	1995 Deshields Offerman Mondesi Piazza Karros Rodriguez Ashley Hansen R. Martinez	2B SS CF C 1B RF LF 3B
1951 Thompson Furillo Snider Robinson Hodges Campanella Reese Bridges Erskine	LF RF CF 2B 1B C SS 3B P	1960 Gilliam Neal Moon Snider Hodges Roseboro Demeter Wills Drysdale	3B 2B LF RF 1B C CF SS	Crawford Gabrielson Sudakis Fairly Kosco Haller Lefebvre Sizemore Drysdale	CF RF 3B 1B LF C 2B SS P	1978 Lopes Russell Smith Cey Garvey Baker Monday Yeager Sutton	2B SS RF 3B 1B LF CF	Sax Duncan Madlock Marshall Stubbs Landreaux Scioscia Ramsey Hershiser	2B SS 3B RF 1B LF C CF	1996 Deshields Butler Piazza Karros Mondesi Blowers Hollandsworth Gagne R. Martinez	2B CF C 1B RF 3B LF SS P
1952 Reese Cox Robinson Campanella Pafko Snider Hodges Furillo Roe	SS 3B 2B C LF CF 1B RF P	1961 Wills W. Davis T. Davis Snider Moon Larker Neal Roseboro Drysdale	SS CF 3B RF LF 1B 2B C	1970 Wills Buckner W. Davis Crawford Parker Garvey Haller Sizemore Osteen	SS LF CF RF 1B 3B C 2B	1979 Lopes Russell Smith Garvey Cey Baker Monday Yeager Hooton	2B SS RF 1B 3B LF CF	1988 Sax Griffin Gibson Guerrero Marshall Shelby Davis Scioscia Valenzuela	2B SS LF 3B 1B CF RF C	1997 Butler Guerrero Mondesi Piazza Karros Zeile Hollandsworth Gagne R. Martinez	CF 2B RF C 1B 3B LF SS P
1953 Gilliam Reese Snider Robinson Campanella Thompson Hodges Furillo Erskine	2B SS CF 3B C LF 1B RF	1962 Wills Gilliam Moon Snider Roseboro Fairly Spencer W. Davis Podres	SS 2B LF RF C 1B 3B CF	1971 Wills Buckner W. Davis Parker Allen Sims Garvey Russell Singer	SS RF CF 1B LF C 3B 2B	1980 Lopes Law Smith Garvey Baker Cey Thomas Yeager Hooton	2B CF RF 1B LF 3B SS C	1989 Randolph Griffin Gibson Murray Marshall Shelby Hamilton Scioscia Belcher	2B SS LF 1B RF CF 3B C	1998 Young Vizcaino Piazza Zeile Mondesi Konerko Hollandsworth Hubbard R. Martinez	2B SS C 3B RF 1B LF CF P

## D

		1945	-2020
Young Grudzielanek Sheffield Mondesi White Karros Hundley Beltre Brown	2B SS LF RF CF 1B C	Pierre Martin Garciaparra Kent Gonzalez Betemit Ethier Martinez Lowe	CF C 1B 2B LF 3B RF SS P
2000 White Grudzielanek Sheffield Green Karros Hundley Beltre Elster Brown	CF 2B LF RF 1B C 3B SS	2008 Furcal Ethier Kemp Kent Jones Martin Loney Dewitt Penny	SS LF RF 2B CF C 1B 3B
2001 Goodwin Grudzielanek Sheffield Green Karros Donnels Kreuter Cora Park	CF 2B LF RF 1B 3B C SS P	2009 Furcal Hudson Ramirez Ethier Martin Loney Kemp Blake Kuroda	SS 2B LF RF C 1B CF 3B P
2002		2010	
Roberts Izturis Lo Duca Green Jordan Beltre Karros Grudzielanek Brown	CF SS C RF LF 3B 1B 2B	Furcal Martin Ethier Ramirez Kemp Loney Blake Dewitt Padilla	SS C RF LF CF 1B 3B 2B
2003 Roberts Lo Duca Green Jordan Mcgriff Beltre Cabrera Izturis Nomo	CF C RF LF 1B 3B 2B SS P	2011 Furcal Gwynn Ethier Kemp Loney Uribe Barajas Carroll Kershaw	SS LF RF CF 1B 3B C 2B P
2004 Roberts Izturis Bradley Green Lo Duca Encarnacion Beltre Cora Nomo	LF SS CF 1B C RF 3B 2B	Gordon M. Ellis Kemp Ethier Rivera Loney Uribe A. Ellis Kershaw	SS 2B CF RF LF 1B 3B C
2005		2013	
Izturis Choi Drew Kent Bradley Valentin Ledee Phillips Lowe	SS 1B RF 2B CF 3B LF C	Crawford M. Ellis Kemp González Ethier Cruz A. Ellis Sellers Kershaw	LF 2B CF 1B RF 3B C SS P
2006 Furcal Cruz Drew Kent Saenz Mueller Alomar Jr. Repko Lowe	SS LF RF 2B 1B 3B C CF	2014 Puig Turner Ramirez González Van Slyke Uribe Ethier Ellis Kershaw	RF 2B SS 1B LF 3B CF C P

2020 Muncy Betts Bellinger Turner Seager Hernandez Pederson Pollock Barnes May

1B RF CF 3B SS 2B LF DH C

Dodger	Opening	Day	Lineuns	(Cont	inued)
2015 Rollins Puig González Kendrick Crawford Uribe Pederson Ellis Kershaw	SS RF 1B 2B 2LF 3B CF C	Day	Lineups	(oone	macay
2016 Utley Seager Turner González Puig Crawford Pederson Ellis Kershaw	2B SS 3B RF LF CC P				
2017 Toles Seager Turner González Forsythe Pederson Grandal Puig Kershaw	LF SS BBBCF CFF P				
2018 Taylor Seager Puig Hernandez Bellinger Kemp Grandal Forsythe Kershaw	CF SS RF 2B 1B LF C 3B				
2019 Pederson Seager Turner Muncy Pollock Bellinger Hernandez Barnes Ryu	RF SSB 1B CF 2B CP				

1B 2B 3B SS CF RF LF P

L.A. Opening Day Facts And Figures

L.A. Dodgers Win/Loss Record: 35-28

Record In Extra-Inning Games: 2-1

Most Victories Drysdale Kershaw Sutton Valenzuela R.Martinez 554222 Brown

Highest Home Attendance 57,099 2009

## MLB Postseason Appearances And Championships

Most Postseason Ap	pearances	Most World Series Appearances			
Team	Appearances	Team	Appearances		
BAL/NY Yankees	56	BAL/NY Yankees	40		
BRK/LA Dodgers	34	BRK/LA Dodgers	21		
BOS/MIL/ATL Braves	33	NY/SF Giants	20		
STL Cardinals	30	STL Cardinals	19		
PHI/KC/OAK Athletics	29	BOS/MIL/ATL Braves	17		
NY/SF Giants	26	PHI/KC/OAK Athletics	14		

## **Most World Series Titles**

Team	Titles
Baltimore/New York Yankees	27
St Louis Cardinals	11
Phi/Kc/Oakland Athletics	9
New York/San Francisco Giants	8
Boston Red Sox	8

## Wild Card Series Results

Year	Game	Date	W/L, Score	Winner	Loser	Att.
2020	1	9-30 vs. MIL	W, 4-2	Urias	Suter	
	2	10-1 vs. MIL	W, 3-0	Kershaw	Woodruff	

\*Neutral Site @ Globe Life Field

				C	hampio	nship	Seri	es F	Results				
Year	Game	Date	W/L, Score	Winner	Loser	Att.	Year	Game	Date	W/L, Score	Winner	Loser	Att.
1974	1 2 3 4	10-5 At PIT 10-6 At PIT 10-8 At LA 10-9 At LA	W, 3-0 W, 5-2 L, 0-7 W, 12-1	Sutton Messersmith Kison Sutton	Reuss Giusti Rau Reuss	40,638 49,247 55,953 54,424	2009	1 2 3 4	10-15 At LA 10-16 At LA 10-18 At PHI 10-19 At PHI	L, 6-8 W, 3-2 L, 0-11 L, 4-5	Hamels Kuo Lee Lidge	Kershaw Park Kuroda Broxton	56,000 56,000 45,721 46,157
1977	1 2 3 4	10-4 At LA 10-5 At LA 10-7 At PHI 10-8 At PHI	L, 5-7 W, 7-1 W, 6-5 W, 4-1	Garber Sutton Rautzhan John	Sosa Lonborg Garber Carlton	55,968 55,973 63,719 64,924	2013	5 1 2 3	10-21 At PHI 10-11 At STL 10-12 At STL 10-14 Vs. STL	L, 4-10 L, 2-3 L, 0-1 W, 3-0	Durbin Lynn Wacha Ryu	Padilla Withrow Kershaw Wainwright	46,214 46,691 46,872 53,940
1978	1 2 3 4	10-4 At Phi 10-5 At Phi 10-6 At LA 10-7 At LA	W, 9-5 W, 4-0 L, 4-9 W, 4-3 (10)	Welch John Carlton Forster	Christenson Ruthven Sutton Mcgraw	63,460 60,642 55,043 55,124	2016	4 5 6	10-15 Vs. STL 10-16 Vs. STL 10-18 At STL 10-15 At CHC	L, 2-4 W, 6-4 L, 0-9 L, 4-8	Lynn Greinke Wacha Chapman	Nolasco Kelly Kershaw Blanton	53,992 53,183 46,899 42,376
1981	1 2 3 4 5	10-13 At LA 10-14 At LA 10-16 At MON 10-17 At MON	W, 5-1 L, 0-3 L, 1-4 W, 7-1 W, 2-1	Hooton Burris Rogers Hooton Valenzuela	Gullickson Valenzuela Reuss Gullickson	51,273 53,463 54,372 54,499 36,491		2 3 4 5	10-16 At CHC 10-18 Vs.CHC 10-19 Vs. CHC 10-20 Vs. CHC 10-22 At CHC	W, 1-0 W, 6-0 L, 2-10 L, 4-8 L, 0-5	Kershaw Hill Montgomery Lester Hendricks	Hendricks Arrieta Urias Blanton Kershaw	42,384 54,269 54,449 54,449 42,386
1983	1 2 3 4	10-19 At MON 10-4 At LA 10-5 At LA 10-7 At PHI 10-8 At PHI	V, 2-1 L, 0-1 W, 4-1 L, 2-7 L, 2-7	Carlton Valenzuela Hudson Carlton	Rogers Reuss Denny Welch Reuss	55,254 55,967 53,490 64,494	2017	1 2 3 4	10-12 At CHC 10-14 Vs. CHC 10-15 Vs. CHC 10-17 At CHC 10-18 At CHC	W, 5-2 W, 4-1 W, 6-1 L, 2-3	Maeda Jansen Darvish Arrieta	Rondon Duensing Hendricks Wood	54,289 54,479 41,871 42,195
1985	1 2 3 4 5	10-9 At LA 10-10 At LA 10-12 At STL 10-13 At STL 10-14 At STL 10-16 At LA	W, 4-1 W, 8-2 L, 2-4 L, 2-12 L, 2-3 L. 5-7	Valenzuela Hershiser Cox Tudor Lahti Worrell	Tudor Andujar Welch Reuss Niedenfuer Niedenfuer	55,270 55,222 53,708 53,708 53,708 55,208	2018	5 1 2 3 4 5	10-19 At CHC 10-12 At MIL 10-13 At MIL 10-15 Vs. MIL 10-16 Vs. MIL 10-17 Vs. MIL	W, 11-1 L, 5-6 W, 4-3 L, 0-4 W, 2-1 W, 5-2	Kershaw Woodruff Baez Chacin Urias Kershaw	Quintana Kershaw Jeffress Buehler Guerra Woodruff	42,735 43,615 43,905 52,793 53,764 54,502
988	1 2 3 4 5	10-4 At LA 10-5 At LA 10-8 At NYM 10-9 At NYM 10-10 At NYM 10-11 At LA	L, 2-3 W, 6-3 L, 4-8 W, 5-4 (12) W, 7-4 L, 1-5	Myers Belcher Myers Peña Belcher Cone	J. Howell Cone Peña Mcdowell Fernandez Leary	55,582 55,780 44,672 54,014 52,069 55,885	2020	6 7 1 2 3 4	10-19 At MIL 10-20 At MIL 10-12 vs. ATL* 10-13 vs. ATL* 10-14 at ATL* 10-15 at ATL*	L, 2-7 W, 5-1 L, 1-5 L, 7-8 W, 15-3 L, 2-10	Knebel Madson Smith Matzek Urias Wilson	Ryu Chacin Treinen Gonsolin Wright Kershaw	43,619 44,09 10,700 10,624 10,664 11,044
2008	7 1 2 3 4 5	10-12 At LA 10-9 At PHI 10-10 At PHI 10-12 At LA 10-13 At LA 10-15 At LA	W, 6-0 L, 2-3 L, 5-8 W, 7-2 L, 5-7 L, 1-5	Hershiser Hamels Myers Kuroda Madson Hamels	Darling Lowe Billingsley Moyer Wade Billingsley	55,693 45,839 45,883 56,800 56,800		5 6 7	10-16 at ATL* 10-17 vs. ATL* 10-18 vs. ATL*	W, 7-3 W, 3-1 W, 4-3	Treinen Buehler Urias	Smith Fried Martin	11,119 10,772 10,920

\*Neutral Site @ Globe Life Field

Wor		

Year	Game	Date	W/L, Score	Winner	Loser	Att.	Year	Game	Date	W/L, Score	Winner	Loser	Att.
1916	1	10-7 At BOS	L, 5-6	Shore	Marquard	36,117	1963	1	10-2 At NYY	W, 5-2	Koufax	Ford	69,000
	2	10-9 At BOS	L, 1-2 (14)	Ruth	Smith	41,373		2	10-3 At NYY	W, 4-1	Podres	Downing	66,455
	3	10-10 At BRK	W, 4-3	Coombs	Mays	21,087		3	10-5 At LA	W, 1-0	Drysdale	Bouton	55,912
	4	10-11 At BRK	L, 2-6	Leonard	Marquard	21,662		4	10-6 At LA	W, 2-1	Koufax	Ford	55,912
	5	10-12 At BOS	L, 1-4	Shore	Pfeffer	42,620	1965	1	10-6 At MIN	L, 2-8	Grant	Drysdale	47,797
1920	1	10-5 At BRK	L,1-3	Coveleski	Marquard	23,573		2	10-7 At MIN	L, 1-5	Kaat	Koufax	48,700
	2	10-6 At BRK	W, 3-0 W. 2-1	Grimes C. Conith	Bagby	22,559		3 4	10-9 At LA	W, 4-0	Osteen	Pascual	55,934
	4	10-7 At BRK 10-9 At CLE	vv, 2-1 L, 1-5	S. Smith Coveleski	Caldwell Cadore	25,088 25,734		5	10-10 At LA 10-11 At LA	W, 7-2 W, 7-0	Drysdale Koufax	Grant Kaat	55,920 55,801
	5	10-10 At CLE	L, 1-3 L, 1-8	Bagby	Grimes	26,884		6	10-13 At MIN	vv, 7-0 L, 1-5	Grant	Osteen	49,578
	6	10-11 At CLE	L, 0-1	Mails	S. Smith	27,194		7	10-14 At MIN	W, 2-0	Koufax	Kaat	50,596
	7	10-12 At CLE	L, 0-3,	Coveleski	Grimes	27,525	1966	1	10-5 At LA	L, 2-5	Drabowsky	Drysdale	55,941
1941	1	10-1 At NYY	L, 2-3	Ruffing	Davis	68,540	.000	2	10-6 At LA	L, 0-6	Palmer	Koufax	55,947
	2	10-2 At NYY	W, 3-2	Wyatt	Chandler	66,248		3	10-8 At BAL	L, 0-1	Bunker	Osteen	54,445
	3	10-4 At BRK	L, 1-2	Russo	Casey	33,100		4	10-9 At BAL	L, 0-1	Mcnally	Drysdale	54,458
	4	10-5 At BRK	L, 4-7	Murphy	Casey	33,813	1974	1	10-12 At LA	L, 2-3	Fingers	Messersmith	55,974
	5	10-6 At BRK	L, 1-3	Banham	Wyatt	34,072		2	10-13 At LA	W, 3-2	Sutton	Blue	55,989
1947	1	9-30 At NYY	L, 3-5	Shea	Branca	73,365		3	10-15 At OAK	L, 2-3	Hunter	Downing	49,347
	2	10-1 At NYY	L, 3-10	Reynolds	Lombardi	69,865		4	10-16 At OAK	L, 2-5	Holtzman	Messersmith	
	3	10-2 At BRK	W, 9-8	Casey	Newsom	33,098	1077	5	10-17 At OAK	L, 2-3	Odom	Marshall	49,347
	4	10-3 At BRK	W, 3-2	Casey	Bevens	33,443	1977	1	10-11 At NYY	L, 3-4 (12)	Lyle	Rhoden	56,668
	5 6	10-4 At BRK 10-5 At NYY	L, 1-2 W, 8-6	Shea Branca	Barney	34,379 74,065		2	10-12 At NYY 10-14 At LA	W, 6-1 L, 3-5	Hooton Torrez	Hunter John	56,691 55,992
	7	10-5 AUNTY	vv, 6-0 L, 2-5	Page	Page Gregg	71,548		4	10-14 At LA	L, 2-4	Guidry	Rau	55,995
1949	1	10-5 At NYY	L, 2-3 L, 0-1	Reynolds	Newcombe	66,230		5	10-16 At LA	W, 10-4	Sutton	Gullett	55,955
10-10	2	10-6 At NYY	W, 1-0	Roe	Raschi	70,053		6	10-18 At NYY	L, 4-8	Torrez	Hooton	56,407
	3	10-7 At BRK	L, 3-4	Page	Branca	32,788	1978	1	10-10 At LA	W, 11-5	John	Figueroa	55,997
	4	10-8 At BRK	L, 4-6	Lopat	Newcombe	33,934		2	10-11 At L.A	W, 4-3	Hooton	Hunter	55,982
	5	10-9 At BRK	L, 6-10	Raschi	Barney	33,711		3	10-13 At NYY	L, 1-5,	Guidry	Sutton	56,447
1952	1	10-1 At BRK	W, 4-2	Black	Reynolds	34,861		4	10-14 At NYY	L, 3-4 (10)	Gossage	Welch	56,445
	2	10-2 At BRK	L, 1-7	Raschi	Erskine	33,792		5	10-15 At NYY	L, 2-12	Beattie	Hooton	56,448
	3	10-3 At NYY	W, 5-3	Roe	Lopat	66,698		6	10-17 At LA	L, 2-7	Hunter	Sutton	55,985
	4	10-4 At NYY	L, 0-2	Reynolds	Black	71,787	1981	1	10-20 At NYY	L, 3-5	Guidry	Reuss	56,470
	5 6	10-5 At NYY	W, 6-5 (11) L. 2-3	Erskine Raschi	Sain	70,536 33,195		2	10-21 At NYY 10-23 At LA	L, 0-3 W, 5-4	John Valenzuela	Hooton	56,505 56,236
	7	10-6 At BRK 10-7 At BRK	L, 2-3 L. 2-4	Reynolds	Loes Black	33,195		4	10-23 At LA 10-24 At LA	W. 8-7	Howe	Frazier Frazier	56,242
1953	1	9-30 At NYY	L, 5-9	Sain	Labine	69,374		5	10-25 At LA	W, 2-1	Reuss	Guidry	56,115
1000	2	10-1 At NYY	L, 2-4	Lopat	Roe	66,786		6	10-28 At NYY	W, 9-2	Hooton	Frazier	56,513
	3	10-2 At BRK	W. 3-2	Erskine	Raschi	35,270	1988	1	10-15 At LA	W, 5-4	Peña	Eckersley	55,983
	4	10-3 At BRK	W, 7-3	Loes	Ford	36,775		2	10-16 At LA	W, 6-0	Hershiser	Davis	56,051
	5	10-4 At BRK	L, 7-11	Mcdonald	Podres	36,775		3	10-18 At OAK	L, 1-2	Honeycutt	Howell	49,316
	6	10-5 At NYY	L, 3-4	Reynolds	Labine	62,370		4	10-19 At OAK	W, 4-3	Belcher	Stewart	49,317
1955	1	9-28 At NYY	L, 5-6	Ford	Newcombe	63,869		5	10-20 At OAK	W, 5-2	Hershiser	Davis	49,317
	2	9-29 At NYY	L, 2-4	Byrne	Loes	64,707	2017	1	10-24 At LA	W, 3-1	Kershaw	Keuchel	54,253
	3	9-30 At BRK	W, 8-3	Podres	Turley	34,209		2	10-25 At LA	L, 6-7 (11)	Devenski	Mccarthy	54,293
	4	10-1 At BRK	W, 8-5	Labine	Larsen	36,242		3	10-27 At HOU	L, 3-5	Mccullers Jr.	Darvish	43,282
	5	10-2 At BRK	W, 5-3	Craig	Grim	36,796		4	10-28 At HOU	W, 6-2	Watson	Giles	43,322
	6 7	10-3 At NYY 10-4 At NYY	L, 1-5 W, 2-0	Ford Podres	Spooner	64,022 62,465		5 6	10-29 At HOU 10-31 At LA	L, 12-13 (10) W, 3-1	Musgrove Watson	Jansen Verlander	43,300 54,128
1956	1	10-4 AUNTY 10-3 At BRK	W, 6-3	Maglie	Byrne Ford	34,479		7	11-1 At LA	L, 1-5	Morton	Darvish	54,124
1830	2	10-5 At BRK	W, 13-8	Bessent	Morgan	36,217	2018	1	10-23 At BOS	L, 4-8	Barnes	Kershaw	38,454
	3	10-6 At NYY	L, 3-5	Ford	Craig	73,977	2010	2	10-24 At BOS	L, 2-4	Price	Ryu	38,644
	4	10-7 At NYY	L, 2-6	Sturdivant	Erskine	69,705		3	10-26 At LA	W, 3-2 (18)	Wood	Eovaldi	53,114
	5	10-8 At NYY	L, 0-2	Larsen	Maglie	64,519		4	10-27 At LA	L, 6-9	Kelly	Floro	54,400
	6	10-9 At BRK	W, 1-0 (10)	Labine	Turley	33,224		5	10-28 At LA	L, 1-5	Price	Kershaw	54,367
	7	10-10 At BRK	L, 0-9	Kucks	Newcombe	33,782	2020	1	10-20 vs. TB*	W, 8-3	Kershaw	Glasnow	11,388
1959	1	10-1 At CWS	L, 0-11	Wynn	Craig	48,013		2	10-21 vs. TB*	L, 4-6	Anderson	Gonsolin	11,472
	2	10-2 At CWS	W, 4-3	Podres	Shaw	47,368		3	10-23 at TB	W. 6-2	Buehler	Morton	11,447
	3	10-4 At LA	W, 3-1	Drysdale	Donovan	92,394		4	10-24 at TB*	L, 7-8	Curtiss	Jansen	11,441
	4	10-5 At LA	W, 5-4	Sherry	Staley	92,650		5	10-25 at TB*	W, 4-2	Kershaw	Glasnow	11,437
	5	10-6 At LA	L, 0-1	Shaw	Koufax	92,706	*No.+	6 ral Sita	10-26 vs. TB*	W, 3-1	Gonzalez	Anderson	11,437
	6	10-8 At CWS	W, 9-3	Sherry	Wynn	47,653	Medi	ı aı Sile	@ Globe Life Fie	iu			

## **Award-Winning Dodgers**

Most Valuable Playe	r: (13)	Cy Young Award: (12)	
Jake Daubert	1913	Don Newcombe	1956
Dazzy Vance	1924	Don Drysdale	1962
Dolph Camilli	1941	Sandy Koufax	1963
Jackie Robinson	1949	Sandy Koufax	1965
Roy Campanella	1951	Sandy Koufax	1966
Roy Campanella	1953	Mike Marshall	1974
Roy Campanella	1955	Fernando Valenzuela	1981
Don Newcombe	1956	Orel Hershiser	1988
Maury Wills	1962	Eric Gagné	2003
Sandy Koufax	1963	Clayton Kershaw	2011
Steve Garvey	1974	Clayton Kershaw	2013
Kirk Gibson	1988	Clayton Kershaw	2014
Clayton Kershaw	2014	•	
Cody Bellinger	2019	Rookie Of The Year: (1	8)
. •		Jackie Debineen	10.47

1955

1959

1963

1965

1981

1988 2020

World Series MVP: (7) Johnny Podres

Ron Cey, Pedro Guerrero,

Larry Sherry

Sandy Koufax

Sandy Koufax

Steve Yeager Orel Hershiser

**Corey Seager** 

Jackie Robinson	1947
Don Newcombe	1949
Joe Black	1952
Jim Gilliam	1953
Frank Howard	1960
Jim Lefebvre	1965
Ted Sizemore	1969
Rick Sutcliffe	1979
Steve Howe	1980
Fernando Valenzuela	1981

#### Steve Sax 1982 1992 Eric Karros Mike Piazza 1993 Raul Mondesi 1994 Hideo Nomo 1995 Todd Hollandsworth 1996 **Corey Seager** 2016 Cody Bellinger 2017

LCS MVP: (7)	
Dusty Baker	1977
Steve Garvey	1978
Burt Hooton	198
Orel Hershiser	1988
Chris Taylor, Justin Turner	2017
Cody Bellinger	2018
Corey Seager	2020

## All-Star Game MVP: (5)

Maury Wills (Game 1)	1962
Steve Garvey	1974
Don Sutton	1977
Steve Garvey	1978
Mike Piazza	1996

### Comeback Player: (9)

OUTHEDUCK Flayer. (3)	
Phil Regan	1966
Al Downing	1971
Jimmy Wynn	1974
Tommy John	1976
Jerry Reuss	1980
Pedro Guerrero	1987
Tim Leary	1988
Orel Hershiser	1991
Tim Wallach	1994
Nomar Garciaparra	2006

## **Roberto Clemente Award**

Steve Garvey	1981
Clayton Kershaw	2012

## **Dodger Rawlings Gold Glove Award Winners**

1957	Gil Hodges, 1B	1970	Wes Parker, 1B	1978	Davey
1958	Gil Hodges, 1B	1971	Wes Parker, 1B	1981	Dusty
1959	Gil Hodges, 1B		Willie Davis, OF	1986	Fernar
	Charlie Neal, 2B	1972	Willie Davis, OF	1988	Orel H
1960	Wally Moon, OF		Wes Parker, 1B	1995	Raul N
1961	John Roseboro, C	1973	Willie Davis, OF	1997	Raul N
	Maury Wills, SS	1974	Steve Garvey, 1B	1998	Charle
1962	Maury Wills, SS		Andy MeSSersmith, P	2004	Cesar
1966	John Roseboro, C	1975	Steve Garvey, 1B		Steve
1967	Wes Parker, 1B		Andy MeSSersmith, P	2006	Greg N
1968	Wes Parker, 1B	1976	Steve Garvey, 1B	2007	Russe
1969	Wes Parker, 1B	1977	Steve Garvey, 1B	2008	Greg N

### y Lopes, 2B Baker, Of ando Valenzuela, P Hershiser, P Mondesi, OF Mondesi, OF les Johnson, C r Izturis, SS Finley, Of Maddux, P Sell Martin, C Maddux, P

2009	Orlando Hudson, 2B
2000	Matt Kemp, OF
2011	Andre Ethier, OF
	Matt Kemp, OF
	Clayton Kershaw, P
2014	Adrián González 1B

2020	Mookie Betts, OF
	Cody Bellinger, OF
2015	Zack Greinke, P
	Zack Greinke, P
2014	Adrian Gonzalez, 1B

## **Dodger Silver Slugger Award Winne**

Dusty Baker, Outfield	1980	Orel Hershiser, Pitcher	1993
Dusty Baker, Outfield	1981	Mike Piazza, Catcher	1994
Fernando Valenzuela, Pitcher	1981	Mike Piazza, Catcher	1995
Pedro Guerrero, Outfield	1982	Eric Karros, First Base	1995
Fernando Valenzuela, Pitcher	1983	Mike Piazza, Catcher	1996
Steve Sax, Second Base	1986	Mike Piazza, Catcher	1997
Kirk Gibson, Outfield	1988	Adrian Beltre, Third Base	2004
Tim Leary, Pitcher	1988	Jeff Kent, Second Base	2005
Eddie Murray, First Base	1990	Russell Martin, Catcher	2007
Mike Piazza, Catcher	1993	Andre Ethier, Outfield	2009

Adrián González, First Base Corey Seager, Shortstop Corey Seager, Shortstop	2014 <b>2016</b> <b>2017</b>
Adrián González, First Base	
	2014
Zack Greinke, Pitcher	2013
Matt Kemp, Outfield	2011
Matt Kemp, Outfield	2009

## **Dodgers With Longest Service To The Club**

Player	Years Of Service	Player	Years Of Service
Zack Wheat	1909-1926 (18)	Carl Furillo	1946-1960 (15)
Bill Russell	1969-1986 (18)	Steve Yeager	1972-1985 (14)
Don Sutton	1966-1980, 1988 (16)	Jim Gilliam	1953-1966 (14)
Duke Snider	1947-1962 (16)	Steve Garvey	1969-1982 (14)
Pee Wee Reese	1940-1942, 1946-1958 (16)	Don Drysdale	1956-1969 (14)
Gil Hodges	1943, 1947-1961 (16)	Willie Davis	1960-1973 (14)
-			

## **Hitting For The Cycle**

Babe Herman Holds The Dodger Record And Is Tied For The Major League Record After Hitting For The Cycle Three Times During His Career, Accomplishing The Feat Twice In 1931 For The Dodgers And In 1933 For The Chicago Cubs. He Shares The Big League Record With Bob Meusel (1921, 22, 28) And John Reilly (1883 (2), 90). Following Are Dodgers Who Have Hit For The Cycle, Including 2017 Rookie Of The Year Cody Bellinger Last Year:

Player	Date	Player	Date	Player	Date
Tom P. Burns	Aug. 1, 1890 (G2)	Dixie Walker	Sept. 2, 1944	Wes Parker	May 7, 1970
James Johnston	May 25, 1922 (G1)	Jackie Robinson	Aug. 29, 1948 (G1)	Orlando Hudson	April 13, 2009
Babe Herman	May 18, 1931	Gil Hodges	June 25, 1949	Cody Bellinger	July 15, 2017
Babe Herman	July 24, 1931				

	Dodge	r Singl	e-Season Nati	onal Lea	igue Ba	tting Leaders		
Batting: (10)			Doubles: (4)			Total Bases: (8)		
Jake Daubert	1913	.350	Red Smith	1913	40	Zack Wheat	1916	262
Jake Daubert	1914	.329	John Frederick	1929	52	Hy Myers	1919	223
Zack Wheat	1918	.335	Pete Reiser	1941	39**	Pete Reiser	1941	299
Lefty O'doul	1932	.368	Wes Parker	1970	47	Duke Snider	1949	343
Pete Reiser	1941	.343				Duke Snider	1953	370
Dixie Walker	1944	.357	Triples: (16)			Duke Snider	1954	378
Jackie Robinson	1949	.342	Jimmy Sheckard	1901	21	Matt Kemp	2011	353
Carl Furillo	1953	.344	Harry Lumley	1904	18	Cody Bellinger	2019	351
Tommy Davis	1962	.346	Whitey Alperman	1904	16**	3.		
Tommy Davis	1963	.326				Stolen Bases: (16)		
, –			Jake Daubert	1918	15		1007	07**
Runs: (9)			Hy Myers	1919	14**	Jimmy Sheckard	1903	67**
			Hy Myers	1920	22	Pete Reiser	1942	20
Pete Reiser	1941	117	Pete Reiser	1941	17	Arky Vaughan	1943	20
Arky Vaughan	1943	112	Luis Olmo	1945	13	Pete Reiser	1946	34
Eddie Stanky	1945	128	Jim Gilliam	1953	17	Jackie Robinson	1947	29
Pee Wee Reese	1949	132	Wally Moon	1959	11**	Jackie Robinson	1949	37
Duke Snider	1953	132	Charlie Neal	1959	11**	Pee Wee Reese	1952	30
Duke Snider	1954	120**	Willie Davis	1962	10**	Maury Wills	1960	50
Duke Snider	1955	126	Maury Wills	1962	10**	Maury Wills	1961	35
Brett Butler	1991	112	Willie Davis	1970	16	Maury Wills	1962	104
Matt Kemp	2011	115	Brett Butler	1994	9**	Maury Wills	1963	40
			Dee Gordon	2014	12	Maury Wills	1964	53
Hits: (6)						Maury Wills	1965	94
Wee Willie Keeler	1900	208	Home Runs: (9)			Davey Lopes	1975	77
Ivy Olson	1919	164	Jimmy Sheckard	1903	9	Davey Lopes	1976	63
Duke Snider	1950	199	,		9	Dee Gordon	2014	64
	1962	230	Harry Lumley	1904				-
Tommy Davis			Tim Jordan	1906	12	Walks: (11)		
Steve Garvey	1978	202	Tim Jordan	1908	12		1005	
Steve Garvey	1980	200	Jack Fournier	1924	27	Jack Fournier	1925	86
			Dolph Camilli	1941	34	Dolph Camilli	1938	119
Singles: (16)			Duke Snider	1956	43	Dolph Camilli	1939	110
Wee Willie Keeler	1900	179	Adrian Beltre	2004	48	Aug <mark>ie</mark> Galan	1943	103
Jake Daubert	1911	146**	Matt Kemp	2011	39	Augie Galan	1944	101
Jake Daubert	1913	152				Eddie Stanky	1945	148
Ivy Olson	1919	140	RBI: (8)			Eddie Stanky	1946	137
Zack Wheat	1924	149	Hy Myers	1919	73	Pee Wee Reese	1947	104**
Milt Stock	1925	164	Dolph Camilli	1941	120	Duke Snider	1956	99
Lefty O'doul	1932	158**	Dixie Walker	1945	124	Jim Gilliam	1959	96
Maury Wills	1961	150**	Roy Campanella	1953	142	Brett Butler	1991	108
Maury Wills	1962	179	Duke Snider	1955	136			
Maury Wills	1965	165	Tommy Davis	1962	153	Slugging Percenta	ge: (8)	
Steve Sax	1986	157**	Matt Kemp	2011	126	Jimmy Sheckard	1901	.536
Steve Sax	1988	147	Adrián González	2011	116	Harry Lumley	1906	.556
	1991	162	Auridi i Gurizalez	2014	110			
Brett Butler						Zack Wheat	1916	.461
Brett Butler	1992	143				Hy Myers	1919	.436
Brett Butler	1993	149				Pete Reiser	1941	.558
Juan Pierre	2007	164				Duke Snider	1953	.627
						Duke Snider	1956	.598
						Pedro Guerrero	1985	.577

## **Top Dodger Batting Duos And Trios**

## Home Runs:

## Duos:

2001 (85) - Shawn Green (49), Gary Sheffield (36) 2019 (83) - **Cody Bellinger (47), Joc Pederson (36)** 2004 (76) - Adrian Beltre (48), Shawn Green (28) 2000 (74) - Gary Sheffield (43), Eric Karros (31)

#### Trios:

2019 (118) - Cody Bellinger (47), Joc Pederson (36), Max Muncy (35)

2001 (110) - Shawn Green(49), Gary Sheffield (36),

Paul Lo Duca (25)

1997 (102) - Mike Piazza (40), Todd Zeile (31),

Eric Karros (31)

### **Runs Batted In**

### Duos:

1962 (272) - Tommy Davis (153), Frank Howard (119) 1997 (228) - Mike Piazza (124), Eric Karros (104) 2001 (225) - Shawn Green (125), Gary Sheffield (100) 1977 (225) - Steve Garvey (115), Ron Cey (110)

#### Trios:

1962 (357) - Tommy Davis (153), Frank Howard (119), Willie Davis (85)

1997 (318) - Mike Piazza (124), Eric Karros (104),

Todd Zeile (90)

1974 (316) - Steve Garvey (111), Jimmy Wynn (108), Ron Cey (97)

	Dod	ger S	ingle	e-Season Natio	nal L	eague Pite	ching Leaders		
Wins: (18)				Saves: (14)			Earned Run Averag	je: (17)	
Burleigh Grimes	1921		22	Johnny Morrison	1929	8**	Dazzy Vance	1924	2.16
Dazzy Vance	1924		28	Jack Quinn	1931	15	Dazzy Vance	1928	2.09
Dazzy Vance	1925		22	Jack Quinn	1932	8	Dazzy Vance	1930	2.61
Kirby Higbe	1941	22**		Dutch Leonard	1935	8	Johnny Podres	1957	2.66
Whit Wyatt	1941		22**	Hugh Casey	1942	13	Sandy Koufax	1962	2.54
Don Newcombe	1956		27	Les Webber	1943	10	Sandy Koufax	1963	1.88
Don Drysdale	1962		25	Hugh Casey	1947	18	Sandy Koufax	1964	1.74
Sandy Koufax	1963		25	Jim Hughes	1954	24	Sandy Koufax	1965	2.04
Sandy Koufax	1965		26	Clem Labine	1956	19	Sandy Koufax	1966	1.73
Sandy Koufax	1966		27	Clem Labine	1957	17	Don Sutton	1980	2.21
Andy Messersmith	1974		20	Phil Regan	1966	21	Alejandro Peña	1984	2.48
Fernando Valenzuela	1986		21**	Mike Marshall	1974	21	Kevin Brown	2000	2.58
Orel Hershiser	1988		23	Todd Worrell	1996	44**	Clayton Kershaw	2011	2.28
Brad Penny	2006		16**	Eric Gagné	2003	55	Clayton Kershaw	2012	2.53
Derek Lowe	2006		16**	Kenley Jansen	2017	41**	Clayton Kershaw	2013	1.83
Clayton Kershaw	2011		21**				Clayton Kershaw	2014	1.77
Clayton Kershaw	2014		21	Shutouts: (32)			Zack Greinke	2015	1.66
Clayton Kershaw	2017		18	Nap Rucker	1912	6	Clayton Kershaw	2017	2.31
Winning Percentag	ie: (22)*			Clarence Mitchell	1921 1922	3** 5**	Strikeouts: (22)		
	1900	707	20.0	Dazzy Vance		4		1001	136
Joe Mcginnity	1920	.763 .676	29-9 23-11	Dazzy Vance Dazzy Vance	1925 1928	4**	Burleigh Grimes	1921 1922	134
Burleigh Grimes			16-2			4**	Dazzy Vance		
Freddie Fitzsimmons		.889 .789	15-4	Douglas Mcweeny	1928	4**	Dazzy Vance	1923	197
Larry French	1942			Dazzy Vance	1930	4**	Dazzy Vance	1924	262
Preacher Roe	1949	.714	15-6	Van Lingle Mungo	1935	5**	Dazzy Vance	1925	221
Preacher Roe	1951	.880	22-3	Whit Wyatt	1940	-	Dazzy Vance	1926	140
Carl Erskine	1953	.769	20-6	Whit Wyatt	1941	7 5**	Dazzy Vance	1927	184 200
Don Newcombe	1955	.800	20-5	Don Newcombe	1949	-	Dazzy Vance	1928	
Don Newcombe	1956	.794	27-7	Johnny Podres	1957	6** 4**	Van Lingle Mungo	1936	238
Johnny Podres	1961	.783	18-5	Roger Craig	1959	4**	Don Newcombe	1951	164**
Ron Perranoski	1963	.842	16-3 19-5	Don Drysdale	1959		Don Drysdale	1959	242 246
Sandy Koufax	1964	.765	26-8	Sandy Koufax	1963	11 7	Don Drysdale	1960	246
Sandy Koufax	1965			Sandy Koufax	1964	5**	Sandy Koufax	1961	
Phil Regan	1966	.933	14-1	Sandy Koufax	1966	5 5**	Don Drysdale	1962	232 306
Tommy John	1973		16-7	Al Downing	1971	9	Sandy Koufax	1963	
Tommy John	1974 1976	.813	13-3	Don Sutton	1972 1975		Sandy Koufax	1965 1966	382
Rick Rhoden		.800	12-3	Andy Messersmith		7	Sandy Koufax		317
Orel Hershiser	1985 2007	.864	19-3 16-4	Jerry Reuss	1980 1981	8	Fernando Valenzuela	1995	180 236
Brad Penny Zack Greinke	2007	.800	15-4	Fernando Valenzuela Orel Hershiser	1984	4**	Hideo Nomo	2011	248
	2013	.875	21-3	Alejandro Peña	1984	4 4**	Clayton Kershaw Clayton Kershaw	2013	232
Clayton Kershaw Zack Greinke	2014	.864	19-3	Bob Welch	1987	4**	Clayton Kershaw	2015	301
Alex Wood	2013	.842	16-3	Orel Hershiser	1988	8	Ciayton Kershaw	2015	301
Alex Wood	2017	.042	10-3	Tim Belcher	1989	8	*Among Pitchers Wi	th 15-Dlue F	locicione
				Mike Morgan	1990	4**	Among Pitchers Wi	ui io-Pius L	JECISIONS
				Ramon Martinez	1994	3**	**Tied For League Le	hei	
				Hideo Nomo	1995	3**	All NL Champions Si		
				Clayton Kershaw	2013	2**	ve oriai ripiorio oi		
				Clayton Kershaw	2015	3**			
				Clayton Kershaw	2016	3			

## Top Dodger Pitching Duos And Trios

#### Strikeouts

#### Duos:

1965 (592) - Sandy Koufax (382), Don Drysdale (210) 1963 (557) - Sandy Koufax (306), Don Drysdale (251) 1966 (526) - Sandy Koufax (317), Don Sutton (209)

## Trios:

1965 (754) - Sandy Koufax (382), Don Drysdale (210),

Claude Osteen (162)

1966 (703) - Sandy Koufax (317), Don Sutton (209),

Don Drysdale (177)

1963 (691) - Sandy Koufax (306), Don Drysdale (251),

Johnny Podres (134)

## Brooklyn/Los Angeles All-Stars

1933: Max Carey, Cch.; Tony Cuccinello, 2B 1934: Casey Stengel, Cch.; Al Lopez, C;

Van Lingle Mungo, P 1936: Van Lingle Mungo, P

1937: Van Lingle Mungo, P

**1938:** Leo Durocher, SS; Cookie Lavagetto, 3B; Babe Phelps, C (Phelps Was Selected But Was Replaced By Harry Danning OF New York)

**1939:** Dolph Camilli, 1B; Cookie Lavagetto, 3B; Babe Phelps, C; Whit Wyatt, P

1940: Pete Coscarart, 2B; Leo Durocher, SS; Cookie Lavagetto, 3B; Joe Medwick, OF; Babe Phelps, C; Whit Wyatt, P

1941: Dolph Camilli, 1B (Camilli Was Selected But Was Replaced By Frank Mccormick OF Cincinnati); Billy Herman, 2B; Cookie Lavagetto, 3B; Joe Medwick, OF (Medwick Replaced Hank Leiber OF Chicago); Mickey Owen, C; Pete Reiser, OF; Whit Wyatt, P

1942: Leo Durocher, Mgr.; Billy Herman, 2B; Joe Medwick, OF; Mickey Owen, C; Pee Wee Reese, SS; Pete Reiser, OF; Arky Vaughan, 3B; Whit Wyatt, P

**1943:** Augie Galan, OF; Billy Herman, 2B; Mickey Owen, C; Dixie Walker, OF

1944: Augie Galan, OF; Mickey Owen, C; Dixie Walker, OF

1945: Goody Rosen OF

1946: Kirby Higbe, P; Pee Wee Reese, SS (Reese Was Selected But Was Replaced By Frank Mccormick OF Philadelphia); Pete Reiser, OF; Dixie Walker, OF

1947: Ralph Branca, P; Bruce Edwards, C; Pee Wee Reese, SS (Reese Replaced Eddie Miller OF Cincinnati); Eddie Stanky, 2B; Dixie Walker, OF

Cincinnati); Eddie Stanky, 2B; Dixie Walker, OF **1948:** Leo Durocher, Mgr.; Ralph Branca, P; Pee Wee Reese. SS

1949: Burt Shotton, Cch.; Ralph Branca, P; Roy Campanella, C; Gil Hodges, 1B; Don Newcombe, P; Pee Wee Reese, SS; Jackie Robinson, 2B; Preacher Roe, P

1950: Burt Shotton, Mgr.; Roy Campanella, C; Gil Hodges, 1B; Don Newcombe, P; Pee Wee Reese, SS; Jackie Robinson, 2B; Preacher Roe, P; Duke Spidor, OE

1951: Roy Campanella, C; Gil Hodges, 1B; Don Newcombe, P; Pee Wee Reese, SS; Jackie Robinson, 2B; Preacher Roe, P; Duke Snider, OF

1952: Roy Campanella, C; Carl Furillo, OF, Gil Hodges, 1B; Pee Wee Reese, SS; Jackie Robinson, 2B; Preacher Roe, P (Roe Was Selected But Was Replaced By Jim Hearn OF New York); Duke Snider, OF

1953: Charles Dressen, Mgr.; Roy Campanella, C; Carl Furillo, OF; Gil Hodges, 1B; Pee Wee Reese, SS; Jackie Robinson, 3B; Duke Snider, OF

1954: Walter Alston, Mgr.; Roy Campanella, C; Carl Erskine, P; Gil Hodges, 1B; Pee Wee Reese, SS; Jackie Robinson, OF; Duke Snider, OF

1955: Roy Campanella, C (Campanella Was Selected But Was Replaced By Stan Lopata OF Philadelphia); Gil Hodges, 1B; Don Newcombe, P; Duke Snider, OF

1956: Walter Alston, Mgr.; Roy Campanella, C; Jim Gilliam, 2B; Clem Labine, P; Duke Snider, OF 1957: Walter Alston, Mgr.; Gino Cimoli, OF; Gil Hodges, 1B; Clem Labine, P

1958: Johnny Podres, P; John Roseboro, C 1959: (Game 1) Don Drysdale, P; Wally Moon, OF (Game 2) Don Drysdale, P; Jim Gilliam, 3B; Wally Moon, OF: Charlie Neal, 2B **1960:** (Game 1 And 2) Walter Alston, Mgr.; Norm Larker, 1B; Charlie Neal, 2B; Johnny Podres, P; Stan Williams, P

1961: (Game 1) Sandy Koufax, P; John Roseboro, C; Maury Wills, SS (Game 2) Don Drysdale, P; Sandy Koufax, P; John Roseboro, C; Maury Wills, SS

1962: (Game 1) Tommy Davis, OF; Don Drysdale, P; Sandy Koufax, P; John Roseboro, C; Maury Wills, SS (Game 2) Tommy Davis, OF; Johnny Podres, P; John Roseboro, C; Maury Wills, SS

1963: Tommy Davis, OF; Don Drysdale, P; Sandy Koufax, P; Maury Wills, SS

**1964:** Walter Alston, Mgr.; Don Drysdale, P; Sandy Koufax, P **1965:** Don Drysdale, P; Sandy Koufax, P; Maury

Wills, SS

**1966:** Walter Alston, Mgr.; Sandy Koufax, P; Jim Lefebvre, 2B; Phil Regan, P; **Maury Wills, SS** 

**1967:** Walter Alston, Mgr.; Don Drysdale, P; Claude Osteen, P

1968: Don Drysdale, P; Tom Haller, C

**1969:** Bill Singer, P

1970: Bill Grabarkewitz, SS; Claude Osteen, P 1971: Walter Alston, Cch.; Willie Davis, OF

1972: Don Sutton, P

1973: Jim Brewer, P; Willie Davis, OF; Manny Mota, OF; Claude Osteen, P; Bill Russell, SS (Russell Replaced Dave Concepcion OF Cincinnati); Don Sutton, P

**1974: Ron Cey, 3B; Steve Garvey, 1B**; Mike Marshall, P; Andy Messersmith, P; **Jimmy Wynn, 0F** 

1975: Walter Alston, Mgr.; Ron Cey, 3B; Steve Garvey, 1B; Mike Marshall, P; Andy Messersmith,

P; Don Sutton, P; **Jimmy Wynn, OF 1976:** Ron Cey, 3B; Steve Garvey, 1B; Rick Rhoden, P; Bill Russell, SS

1977: Tommy Lasorda, Cch.; Ron Cey, 3B; Steve Garvey, 1B; Don Sutton, P; Reggie Smith, OF

1978: Tommy Lasorda, Mgr; Ron Cey, 3B; Steve Garvey, 1B; Tommy John, P; Davey Lopes, 2B; Rick Monday, 0F; Reggie Smith, OF

1979: Tommy Lasorda, Mgr.; Ron Cey, 3B; Steve Garvey, 1B; Davey Lopes, 2B

1980: Steve Garvey, 1B; Davey Lopes, 2B; Jerry Reuss, P; Bill Russell, SS; Reggie Smith, OF; Bob Welch, P

1981: Dusty Baker, OF; Steve Garvey, 1B; Pedro Guerrero, OF; Burt Hooton, P; Davey Lopes, 2B; Fernando Valenzuela, P

**1982:** Tommy Lasorda, Mgr.; Dusty Baker, OF; Steve Howe, P; Steve Sax, 2B; Fernando Valenzuela, P

**1983:** Tommy Lasorda, Cch.; Pedro Guerrero, 3B; **Steve Sax, 2B**; Fernando Valenzuela, P

**1984:** Tommy Lasorda, Cch.; Mike Marshall, OF; Fernando Valenzuela, P

1985: Pedro Guerrero, OF Fernando Valenzuela, P 1986: Tommy Lasorda, Cch.; Steve Sax, 2B; Fernando Valenzuela, P

1987: Pedro Guerrero, 3B; Orel Hershiser, P

1988: Orel Hershiser, P

1989: Tommy Lasorda, Mgr.; Orel Hershiser, P; Jay Howell, P; Willie Randolph, 2B; Mike Scioscia, C 1990: Ramon Martinez, P; Mike Scioscia, C

**1991:** Brett Butler, OF; Ramon Martinez, P; Mike Morgan, P; Eddie Murray, 1B; Juan Samuel, 2B;

**Darryl Strawberry, OF 1992:** Mike Sharperson, 3B

1993: Mike Piazza, C; Tommy Lasorda, Cch.

1994: Mike Piazza, C

1995: Raul Mondesi, OF; Hideo Nomo, P; Jose Offerman, SS; Mike Piazza, C; Todd Worrell, P

1996: Mike Piazza, C; Todd Worrell, P

1997: Mike Piazza, C

1998: Gary Sheffield, OF; Jeff Shaw, P 1999: Gary Sheffield, OF

2000: Kevin Brown, P; Gary Sheffield, OF 2001: Chan Ho Park, P; Jeff Shaw, P 2002: Eric Gagné , P; Shawn Green, OF;

Odalis Perez, P; Jim Tracy, Cch. **2003:** Kevin Brown, P; Eric Gagné, P;
Paul Lo Duca C

2004: Eric Gagné, P, Paul Lo Duca, C 2005: Jeff Kent, 2B, Cesar Izturis, SS

**2006:** Brad Penny, P;

Nomar Garciaparra, 1B (Final Vote)

**2007: Russell Martin, C**; Brad Penny, P; Takashi Saito, P

2008: Russell Martin, C

**2009:** Chad Billingsley, P; Jonathan Broxton, P; Orlando Hudson, 2B; Joe Torre, Cch.

2010: Andre Ethier, OF; Jonathan Broxton, P; Rafael Furcal, SS; Hong-Chih Kuo, P

**2011: Matt Kemp, OF**; Andre Ethier, OF; Clayton Kershaw, P

2012: Matt Kemp, OF; Clayton Kershaw, P 2013: Clayton Kershaw, P

2014: Clayton Kershaw, P; Zack Greinke, P; Dee Gordon, 2B; Yasiel Puig, 0F

2015: Clayton Kershaw, P; Zack Greinke, P; Adrian Gonzalez, 1B; Yasmani Grandal, C; Joc Pederson, OF

**2016:** Clayton Kershaw, P; Kenley Jansen, P; Corey Seager, SS;

2017: Clayton Kershaw, P; Kenley Jansen, P; Alex Wood, P; Cody Bellinger, 1B; Corey Seager, SS; Justin Turner, 3B (Final Vote)

**2018:** Kenley Jansen, P; **Matt Kemp, OF**; Ross Stripling, P;

**2019:** Hyun-Jin Ryu, P; Clayton Kershaw, P; Walker Buehler, P; Max Muncy, IF; **Cody Bellinger, OF**;

**Bold Indicates Winner OF Fan Balloting.** 

## All-Star Game MVP (5)

Maury Wills (Game 1)	1962
Steve Garvey	1974
Don Sutton	1977
Steve Garvey	1978
Mike Piazza	1996

## Dodger All-Star Home Runs (11)

Batter	Year	Inn.	MOB
Mickey Owen	1942	8	0
Gil Hodges	1951	6	1
Jackie Robinson	1952	1	0
Jim Gilliam	1959	7	0
John Roseboro	1962	9	0
Willie Davis	1973	6	1
Steve Garvey	1975	2	0
Jimmy Wynn	1975	2	0
Steve Garvey	1977	3	0
Mike Piazza	1995	7	0
Mike Piazza	1996	2	0

		The Sporting News A	wards		
NL Most Valuable Player		Major League Manager Of The		Steve Garvey, 1st Base	1975
Dolph Camilli	1941	Leo Durocher	1939	Don Sutton, Pitcher	1976
Boipir Garriiii	1041	Walter Alston	1955	Steve Garvey, 1st Base	1977
NL Player Of The Year		Walter Alston	1959	Steve Garvey, 1st Base	1978
		Walter Alston	1963	Davey Lopes, 2nd Base	1978
Roy Campanella	1953	Walter Alstori	1300	Davey Lopes, 2nd Base	1979
Duke Snider	1955	NL Manager Of The Year		Dusty Baker, Outfield	1980
Maury Wills	1962	Dave Roberts	2016	Pedro Guerrero, Outfield	1981
NL Pitcher Of The Year		Dave Roberts	2016	Fernando Valenzuela, Pitcher Pedro Guerrero, Outfield	1981 1982
Preacher Roe	1951	Major League Executive Of The	Year	Steve Sax, 2nd Base	1986
Don Newcombe	1956	Larry Macphail	1939	Fernando Valenzuela, Pitcher	1986
Don Drysdale	1962	Branch Rickey	1947	Orel Hershiser, Pitcher	1988
Sandy Koufax	1963	Walter O Malley	1955	Eddie Murray, 1st Base	1990
Sandy Koufax	1964	Buzzie Bavasi	1959	Mike Scioscia, Catcher	1990
Sandy Koufax	1965	Fred Claire	1988	Mike Piazza, Catcher	1993
Sandy Koufax	1966			Mike Piazza, Catcher	1994
Mike Marshall	1974	Major League All-Star Teams		Mike Piazza, Catcher	1995
Fernando Valenzuela	1981		1925	Eric Karros, First Base	1995
Orel Hershiser	1988	Dazzy Vance, Pitcher Lefty O Doul, Outfield	1932	Mike Piazza, Catcher	1996
Eric Gagné	2003	Dolph Camilli, 1st Base	1932	Mike Piazza, Catcher	1997
Clayton Kershaw	2011		1941	Eric Gagné , Pitcher	2003
Clayton Kershaw	2013	Pete Reiser, Outfield Whit Wyatt, Pitcher	1941	Russell Martin, Catcher	2007
Clayton Kershaw	2014	Mickey Owen, Catcher	1941	Matt Kemp, Outfield	2009
Zack Greinke	2015	Billy Herman, 2nd Base	1942	Matt Kemp, Outfield	2011
		Dixie Walker, Outfield	1943	Clayton Kershaw, Pitcher	2011
NL Reliever Of The Year		Goody Rosen, Outfield	1945	Clayton Kershaw, Pitcher	2013
Phil Regan	1966	Ralph Branca, Pitcher	1947	Clayton Kershaw, Pitcher	2014
Phil Regan	1968	Jackie Robinson, 2nd Base	1949	Dee Gordon, 2nd Base	2014
Mike Marshall	1974	Roy Campanella, Catcher	1949	Zack Greinke, Pitcher	2015
Eric Gagné	2003	Jackie Robinson, 2nd Base	1950	Kenley Jansen, Pitcher	2016
Eric Gagné	2003	Jackie Robinson, 2nd Base	1951	Corey Seager, Shortstop	2016
Kenley Jansen	2016	Roy Campanella, Catcher	1951	Kenley Jansen, Pitcher	2017
Kenley Jansen	2017	Preacher Roe, Pitcher	1951	Corey Seager, Shortstop	2017
Noney surfaces	20.7	Jackie Robinson, 2nd Base	1952	*A NL And AL Team Were Selected	
NL Rookie Of The Year		Pee Wee Reese, Shortstop	1953	Beginning In 1961.	
	10.47	Duke Snider, Outfield	1953	0 0	
Jackie Robinson	1947	Carl Furillo, Outfield	1953		
Don Newcombe	1949	Roy Campanella, Catcher	1953		
Joe Black	1952	Duke Snider, Outfield	1954		
Jim Gilliam Frank Howard	1953	Duke Snider, Outfield	1955		
Eric Karros	1960 1992	Roy Campanella, Catcher	1955		
Mike Piazza	1992	Don Newcombe, Pitcher	1955		
		Don Newcombe, Pitcher	1956		
Raul Mondesi	1994 <b>2016</b>				
Corey Seager Cody Bellinger	2017	National League All-Star*			
		Maury Wills, Shortstop	1961		
NL Rookie Pitcher Of The Year		Maury Wills, Shortstop	1962		
Don Sutton	1966	Tommy Davis, Outfield	1962		
Rick Sutcliffe	1979	Don Drysdale, Pitcher	1962		
Fernando Valenzuela	1981	Jim Gilliam, 2nd Base	1963		
Tim Belcher	1988	Tommy Davis, Outfield	1963		
Hideo Nomo	1995	Sandy Koufax, Pitcher	1963		
		Sandy Koufax, Pitcher	1964		
Major League Player Of The Year		Maury Wills, Shortstop	1965		
Duke Snider	1955	Sandy Koufax, Pitcher	1965		
Dave Ollingi	1900	Sandy Koufay Ditcher	1066		

Sandy Koufax

Sandy Koufax

Orel Hershiser

Fernando Valenzuela

**Clayton Kershaw** 

Maury Wills And Don Drysdale

1962

1963

1965

1981

1988

2014

Sandy Koufax, Pitcher

Willie Davis, Outfield

Bill Russell, Shortstop

Steve Garvey, 1st Base

Jimmy Wynn, Outfield

Andy Messersmith, Pitcher

1966

1971

1973

1974

1974

1974

## Major League Baseball Awards

May 14-20, 1973

#### **NL Pitcher Of The Month**

Don Sutton April 1975 Don Sutton May 1975 Burt Hooton August 1975 **Burt Hooton** September 1975 Don Sutton September 1976 Jerry Reuss June 1980 April 1981 Fernando Valenzuela Steve Howe June 1982 **Burt Hooton** June 1983 Rick Honeycutt April 1984 Orel Hershiser July 1984 Fernando Valenzuela April 1985 July 1985 Fernando Valenzuela Orel Hershiser June 1987 Orel Hershiser April 1988 Orel Hershiser September 1988 Tim Belcher September 1989 Ramon Martinez June 1990 Hideo Nomo June 1995 Hideo Nomo September 1996 July 1998 Chan Ho Park Eric Gagné June 2002 Kevin Brown May 2003 Derek Lowe August 2006 July 2011 July 2013 Clayton Kershaw Clayton Kershaw Zack Greinke August 2013 Clayton Kershaw June 2014 Clayton Kershaw July 2014 Clayton Kershaw July 2015 Clayton Kershaw May 2016 May 2017 Alex Wood July 2017 Rich Hill Hyun-Jin Ryu May 2019

#### NL Rookie Player Of The Month

James Loney	September 2007
Blake Dewitt	May 2008
Dee Gordon	September 2011
Yasiel Puig	June 2013
Alex Guerrero	April 2015
Corey Seager	June 2016
Cody Bellinger	May 2017
Cody Bellinger	June 2017

## **NL Player Of The Month**

Don Drysdale July 1959 Don Drysdale July 1960 Sandy Koufax June 1962 Frank Howard July 1962 Don Drysdale May 1968 August 1969 Willie Davis Bill Singer July 1970 Don Sutton April 1972 Willie Crawford May 1973 Tommy John April 1974 Steve Garvey September 1976 Ron Cey April 1977 Rick Monday April 1978 Dusty Baker June 198∩ **Dusty Baker** July 1983 Pedro Guerrero June 1985 Steve Sax September 1986 September 1990 Kal Daniels Brett Butler July 1992 Mike Piazza\* May 1994 Mike Piazza August 1995 Mike Piazza July 1997 Mike Piazza August 1997 Brian Jordan September 2002 September 2004 Adrian Beltre August 2008 Manny Ramirez Matt Kemp April 2012 Yasiel Puig June 2013 Yasiel Puig May 2014 Matt Kemp September 2014 April 2015 Adrian Gonzalez Justin Turner August 2018 **Cody Bellinger** April 2019

#### NL Player Of The Week

Ron Cey

Willie Crawford May 21-27, 1973 Willie Davis July 9-15, 1973 Tommy John\* April 22-28, 1974 May 6-12, 1974 Jimmy Wynn June 17-23, 1974 Mike Marshall Aug. 19-25, 1974 Davey Lopes Andy Messersmith Sept. 16-22, 1974 Burt Hooton Aug. 4-10, 1975 And Don Sutton Andy Messersmith Sept. 8-14, 1975 May 17-23, 1976 Steve Garvey July 5-11, 1976 Reggie Smith Doug Rau July 19-25, 1976 Don Sutton Sept. 20-26, 1976 Ron Cey April 18-24, 1977 Steve Garvey June 20-26, 1977 Aug. 8-14, 1977 Tommy John April 17-23, 1978 Rick Monday Aug. 14-20, 1978 Steve Garvey **Dusty Baker** May 22-28, 1979 Aug. 27-Sept. 3, 1979 Manny Mota Don Sutton April 21-27, 1980 Bob Welch May 12-18, 1980 Jerry Reuss June 23-29, 1980 F. Valenzuela April 6-12, 1981 Ron Cev May 11-17, 1981 F. Valenzuela Aug. 31-Sep. 6, 1981 Jerry Reuss June 14-20, 1982 Pedro Guerrero\* Aug. 23-29, 1982 **Dusty Baker** Sept. 6-12, 1982 Dusty Baker July 11-17, 1983 Mike Marshall Sept. 5-11, 1983 April 16-22, 1984 Candy Maldonado Orel Hershiser July 9-15, 1984 Pedro Guerrero June 10-16, 1985 Pedro Guerrero July 22-28, 1985 Mike Marshall Sept. 9-15, 1985 F. Valenzuela April 28-May 4, 1986 F. Valenzuela May 19-25, 1986 Franklin Stubbs July 14-20, 1986 Orel Hershiser July 28-Aug. 3, 1986 Orel Hershiser June 8-14, 1987 Alejandro Peña Sept. 28-Oct. 4, 1987 Kal Daniels April 4-10, 1988 Tim Leary July 18-24, 1988 Orel Hershiser Sept. 26-Oct. 2, 1988 Jose Gonzalez June 26-July 2, 1989 Jay Howell July 31-Aug. 6, 1989 Tim Belcher Aug. 21-27, 1989 Darryl Strawberry June 4-10, 1990 F. Valenzuela June 25-July 1, 1990 Mike Morgan June 17-23, 1991 Aug. 19-25, 1991 Darryl Strawberry Tom Candiotti April 13-19, 1992 Brett Butler July 20-26, 1992 July 27-Aug. 2, 1992 Aug. 17-23, 1992 April 26-May 2, 1993 Eric Karros Kevin Gross Mike Piazza Mike Piazza June 14-20, 1993 Mike Piazza Sept.-Oct. 3, 1993 Mike Piazza May 16-22, 1994 Raul Mondesi April 25-30, 1995 Mike Piazza May 1-7, 1995 Hideo Nomo June 19-25, 1995 Ramon Martinez July 10-16, 1995 Fric Karros July 24-30, 1995 Aug. 7-13, 1995 Fric Karros Mike Piazza Aug. 21-27, 1995 Hideo Nomo April 8-14, 1996 Hideo Nomo Sept. 16-22, 1996 Mike Piazza Aug. 25-31, 1997 April 6-12, 1998 Mike Piazza Mike Piazza April 20-26, 1998 Raul Mondesi June 29-July 5, 1998 Raul Mondesi April 5-11, 1999 Eric Karros Sept. 20-26, 1999 Gary Sheffield June 12-18, 2000 Gary Sheffield July 9-16, 2000 Adrian Beltre Aug. 21-27, 2000 Chan Ho Park Gary Sheffield Odalis Perez Shawn Green Eric Gagné Steve Finley Nomar Garciaparra\* Andre Ethier Matt Kemp Andre Ethier Andre Ethier Andre Ethier Rafael Furcal Clayton Kershaw Matt Kemp Matt Kemp Matt Kemp Clayton Kershaw Clayton Kershaw Yasiel Puig Yasiel Puig Josh Beckett\* Clayton Kershaw Matt Kemp Clayton Kershaw Adrián González Clayton Kershaw Clayton Kershaw Zack Greinke Cody Bellinger Alex Wood Cody Bellinger Clayton Kershaw Matt Kemp Vasiel Puig **Cody Bellinger** Hyun-Jin Ryu **Corey Seager** \*Co-Winner

Sept. 18-24, 2000 April 9-15, 2001 April 15-21, 2002 May 20-26, 2002 Aug. 4-10, 2003 Sept. 6-12, 2004 May 8-14, 2006 July 3-9, 2006 April 28-May 4, 2008 Sept. 1-7, 2008 April 13-19, 2009 July 20-26, 2009 June 28-July 4, 2010 June 20-26, 2011 Sept. 19-25, 2011 April 4-8, 2012 April 9-15, 2012 May 14-20, 2012 April 1-7, 2013 June 3-9 2013 May 12-18, 2014 May 19-25, 2014 June 16-22, 2014 July 28-Aug. 3, 2014 Sept. 8-14, 2014 April 6-12, 2015 June 1-7, 2015 July 13-19, 2015 July 13-19, 2015 May 1-7, 2017 May 8-14, 2017 June 19-25, 2017 July 3-9, 2017 May 28-June 3, 2018 Sept. 10-16, 2018 April 1-7, 2019 May 6-12, 2019 Sept. 16-22, 2019

### **MLB Clutch Player Of The Year**

Andre Ethier 2009

# Hank Aaron Award (Best Hitter In The NL)

Matt Kemp 2011

#### **Rolaids Relief Man Of The Year**

Eric Gagné 2003 Eric Gagné 2004

# Trevor Hoffman NL Reliever Of The Year Kenley Jansen 2016 Kenley Jansen 2017

### Baseball Digest Rookie All-Stars (1971-04)

Ron Cey 1973 Davey Lopes 1973 Rick Sutcliffe 1979 Steve Howe 1980 Fernando Valenzuela 1981 Dave Stewart 1981 Steve Sax 1982 Tim Belcher 1988 Eric Karros 1992 Pedro Martinez 1993 Mike Piazza 1993 Raul Mondesi 1994 1995 Hideo Nomo Todd Hollandsworth 1996 Kazuhisa Ishii 2002

## Mel Ott Award (NL HR Leader)

Adrian Beltre 2004 Matt Kemp 2011

### **NL Rookie Pitcher Of The Month**

Kazuhisa Ishii April 2002

### Brooklyn And Los Angeles All-Time Roste

Α	Barnes,
Aase, Don1990	Barnes,
Abbey, Bert1895-96	Barnes,
Abrams, Cal1949-52	Barney,
Abrou Pobby 2012	Barney,
Abreu, Bobby	Barr, Bo
Adama Tarry 2000 01	Barrett,
Adams, Terry2000-01	Barrios,
Aderholt, Morrie 1944-45	Bartley,
Aguirre, Hank	Bashan
Ainsmith, Eddie 1923	
Aitchison, Raleigh 1911,14-15	Basinsk
Albosta, Ed	Batch, E
Alcaraz, Luis 1967-68	Baxes, J
Alexander, Doyle1971	Baxter, I
Alexander, Scott 2018-	Beachy,
Allen, Dick1971	Bean, B
Allen, Frank1912-14	Beaty,
Allen, Horace 1919	Beck, B
Allen, Johnny1941-43	Beck, Er
Allen, Luke	Beckett
Almada Mal 1030	Beckwit
Almada, Mel	Behrma
Alparman Whiter I 1000 00	Beimel,
Albertian, Writey J 1906-09	Beirne,
Alvarez, Orlando1973-75	Belange
Alvarez, Victor2002-03	Belardi,
Alvarez, Victor	
Amelung, Ed	Belcher
Amoros, Sandy 1952, 54-57,	Belisari
59-60	Bell, Ge
Anderson, Brett2015-16 Anderson, Dave1983-89, 92	Belliard,
Anderson, Dave 1983-89, 92	Belling
Anderson, Ferrell1946	Beltre, A
Anderson, John 1894-99	Benge,
Anderson, Garret2010	Bennett
Anderson, Marlon2006-07	Benzing
Androwo Cton 1044 45	Berg, M
Andrews, Stan 1944-45	Bergen,
Ankenman, Pat 1943-44	Bernadi
Anthony, Eric1997	Berres,
Antonello, Bill	Berroa,
Appleton, Ed 1915-16	Derroe
Archer, Jimmy1918	Berroa, Betemit
Ardoin, Danny	Betemit
Arnold, Jamie	Betts, I
Arruebarrena, Erisbel 2014	Bessen
Ashby, Andy2001-03	Bilko, St
	Billingh
Ashley, Billy	Billingsl
Astacio, Pedro 1992-97	Birkofer
Auerbach, Rick 1974-76	Birrer, B
Ausmus, Brad2009-10	Bissone
Aven, Bruce2000-01	Black, Jo
Avilán, Luis2015-17	Blake, C
Axford, John2018	Blanco,
Aubor Willy 2005 06	Blanton
Aybar, Willy 2005-06	Blethen
В	Blowers
	Blue, Lu
Babb, Charlie	Bocach
Babich, Johnny 1934-35	Bochtle
Baez, Danys	Boehler
Báez, Pedro	
Bailey, Bob1967-68	Bogar, T
Bailey, Gene1923-24	Bohano
Bailey, Sweetbreads1921	Bohne,
Bailey, Sweetbreads	Bolling,
Baird, Doug1919-20	Bolsing
Baker, Dusty 1976-83	Bonilla,
Baker, Scott	Bonner,
Baker, Tom1935-37	Boone,
Bako, Paul	Borbon,
Baldwin, James2001	Bordaga
Baldwin, Lady1890	Ü
Ballou, Win	Borkow
Bancroft Dave 1928-20	Bournig
Bancroft, Dave1928-29 Bankhead, Dan1947, 50-51	Boyer, K
Ranke Willia 1005	Boyle, B
Banks, Willie	Brack, C
Banta, Jack	Bradley
Barajas, Rod	Bradley
Barber, Turner	Bradsha
Barbieri, Jim	
Barger, Cy	Bragan,
Barkley, Red1943	Branca,
Barnes, Austin 2015-	Brandt,

roo	ΚI	y	n	A	n	a	L	.0	S	A
arnes.	Bri	an	١						.19	94
arnes, arnes,	Jes	SSE	· · · ·					.19	26	-27
arnes, arnes, arney, arney,	Lar	rv							20	03
arnev.	Da	rw	in .					.20	014	-15
arnev	Re	κ				19	94	3 4	16-	50
arr. Bo	b							-,	.19	35
arrett.	Bol	b						.19	25.	27
arrios.	Ma	inu	uel.						.19	98
artley,	Bo	٧d.							. 19	43
arney, arney, arr, Bo arrett, arrios, artley, ashan asinsk	q, A	ί							19	918
asinsk	i, E	dd	ie .					19	44-	45
atch, E	mil	l						19	04-	-07
axes, J	im								.19	59
axter, 1	Иik	е.							. 20	214
eachy,	Bra	an	do	n					. 20	015
axes, J axter, 1 eachy, ean, B eaty, I eck, Br eck, Er	illy.								.19	89
eaty, I	Vla	tt			٠.	٠.	٠.	:	201	19-
eck, B	oor	n-l	Boo	om	١.			19	33	-34
eck, Er	ve							٠.,	.18	99
eckett	, Jo:	sh				٠.,		. 20	012	-14
eck, Ei eckett, eckwit ehrma eimel, eirne, I	n, J	oe	٠,٠	• • •		. 1	97	9-8	33,	86
enrma	n, i	Hai	nĸ.				٠.,	194	46-	48
eimei,	JOE			• • •		• • •	4	200	76-	UB
eirne, i	vev	'IN	 	• • •				• • •	10	102
elange	۱۲, ۱۱ ۱۸۷۵	/ld	IK.		10		0	 E1	. IE	10Z
elatui, olobor	VVC	iyri m	ie.	• • •	13	90	U-	٦١,: ١٢	00°	01
elcher, olioori	, III	II.	ole	4				. IE	101 00	17
oll Cor	ט, דל מימי	UII n	Idil	١				20	DU.	7_11
eirne, i elange elardi, elcher, elisario ell, Geo elliard,	Do	o	 nia					2N	na	-10
ellina	ar	Co	nd.	,				20	วก	17-
eltre 4	dri.	an	ш,	•••	• •	٠.,	100	 28.	-20	<u></u>
enae l	Qa.	u					101	10	20 33.	35
ennett	Gá	arv	,					10	20	08
enzina	er.	Tο	dd.					• • •	10	192
era. M	oe.								. 19	23
eraen.	Bil	i						. 19	904	1-11
ernadi	na.	Ro	oae	er.					. 20	014
erres,	Ray	<i>.</i>						19.	34,	36
erroa,	Ang	qel	١						20	08
erroa,	Ger	or	nim	0					20	00
elliard, ellinge eltre, A enge, I ennett enzing erg, M ergen, ernadi erres, I erroa, etemit etts, N	, W	ils	on					20	06	-07
etts, N	Λo	oki	ie .	٠	٠.	٠.	٠.	. 2	202	20-
etts, Nessentilko, Stillingha	t, D	on						19	55-	58
ilko, St	eve	٠.,							.19	58
illingha	am,	Ja	ick						.19	68
illingsl	ey,	Ch	ad					20	06	-14
irkoter	, Ra	пр	n						. 10	35/
irrer, B	abe	€				٠٠,			. 18	58
Issone	tte,	, D	eı.	• • •		• •	19.	28°	OI,	33
lack, Jo	Je.			• • •		• • •		19	22-	22
lake, U	ase	βy.	,	• • •	• • •			10	)Uč	0-11
lanton	ne Io	nii y	y				20	ายา	31°	716
lothon	) (I)	o	nno				- 20	J12	10	20
lowore	NA	ilvo	יווכ זווכ	,c .				• • •	10	06
lua Lu	, 101	irc						• • •	10	33
ncach	ica	Н	irai	m				 201	າດ-	.02
ochtle	r. D	OU	a						.19	99
oehler	Ge	or	ae						.19	26
ogar. T	im		J-						.20	001
ohano	n, E	3ria	an.						.19	98
ohne, S	Sar	nn	ny.						.19	26
olling,	Joh	n.							. 19	944
illings! irkofer, irkofer, Bissone lack, Jo lake, Clanco, lanton lethen lowers lue, Lu oohlood look lake, Colons, Sue, Lu oohlood look lethen look lue, Lu oohlood look lethen	er, N	Λik	ке.					.20	)15	-16
onilla,	Bol	ob	y						.19	98
onner,	Fra	ınk	(						.18	96
oone, I	ke.							19	30	-32
orbon,	Pe	dro	٥						.19	99
onner, oone, I orbon, ordaga	aray	/, F	rei	nch	٦y				193	35-
							Ĵ	Ю,	42-	45
orkow	SKI,	BO	. ac					10	. 19	55
orkow: ournig oyer, K	aı, l	ка	rae	el				199	42-	95
oyer, K	en.							196	フマ- コマ-	09
oyle, B	uZZ							19	კე. კე.	CC
radlav	. CIII	orle						.19	ار اΩ1	ეგ ე
rack, G radley, radley,	IVI6	ark Ita					٠.,	. Iઇ	ימו.	05
radak.	IVII	IC.	11			• • •		اں∠	-44 10	20
radsha ragan,	۷۷, ۵۲	hh	ت ۱۱/	• • •	10		 Z . /	 1/1	. 12 /17	129
ranca,	R۵	Int	, y 1		. 10	1	۷. 94	.⊣, ⊿-	-71° 53	56
randt,	Ed	٠٠.							.10	36

Branson, Jeff Brazoban, Yhency Bream, Sid	
Brazoban, Yhency	2000-01
Brazoban, Ynency	2000 01
	2004-08
Bream, Sid	1983-85
Breeding, Marv	1063
breeding, Ivial v	1805
Brennan, Tom	1985
Brennan, William	1988
Propolar Duba	1000 71
DIESSIEI, RUDE	1920-31
Brett. Ken	1979
Brewer, Jim	1064-75
DICWGI, 31111	1004 70
Brewer, Iony	1984
Bridges Rocky	1951-52
Drael Cree	1000 00
Brock, Greg	1982-80
Brock, Greg	1903
Brohawn, Troy	2003
Bronawn, noy	4000
Brooks, Hubie	1990
Brooks, Jerry	1993
Describer of Description	1000.07
Broutners, Dan	1892-93
Brown. Eddie	1924-25
Prouse Elmor	1017 15
DIOWII, EIIIIEI	1915-15
Brown, Elmer Brown, John Brown, Kevin	1897
Brown Kevin	1999-2003
Dievin, Novin	1077
Brown, Lindsay	1937
Brown, Lloyd	1925
Proum Mooo	10.41
DIOWII, Mace	1941
Brown, Tommy 194	44-45,47-51
Brown, Mace	1011
Diowiic, Ocoige	
Browning, Pete	1894
Browning, Pete Broxton, Jonathan	2005-11
Druhelser Drues	1007
Brubaker, Bruce	1907
Brumfield, Jacob	1999
Brunson, Will	1008
Didition, will	
Bruske, Jim 19	195-96, 98
Bryant Ralph	1985-87
Bruske, Jim 19 Bryant, Ralph	1074 77
Bucher, Jim	1934-37
Buckner, Bill	1969-76
Buehler, Walker Buker, Cy	2017-
Ducinici, walker	1045
Buker, Cy	1945
Bunning, Jim	1969
Durch Al	1007 11
Burch, Al	1907-11
Burdock, Jack,	1891
Burdock, Jack Burk, Sandy	1010-12
Durk, Suriay	1070 70
Burke, Glenn	19/6-/8
Burnitz, Jeromy Burns, Oyster	2003
During Overter	1000 05
Burns, Oyster	1890-95
Burrell, Buster Burright, Larry Busch, Mike.	1895-97
Rurright Larry	1062
Darright, Larry	1005.07
Busch, Mike	1995-97
Bushona, Doc	1890
Ruce Nick	
	2013
DUSS, INICK	2013
Butcher, Max	2013 1936-38
Butcher, Max	2013
Butcher, Max	2013
Butcher, Max	2013 1936-38 2013-14 1991-97
Bushong, Doc	2013 1936-38 2013-14 1991-97 1906-07
Butler, John	1906-07
Butcher, Max Butera, Drew. Butler, Brett. Butler, John Butler, Johnny.	1906-07
Butler, Johnny	1906-07
Butler, Johnny	1926-27
Butler, Johnny.  C Cabell, Enos Cadore, Leon Cabrera, Jolbert.	1926-27
Butler, Johnny.  C Cabell, Enos Cadore, Leon Cabrera, Jolbert.	1926-27
Butler, Johnny	1926-27 1926-27 1985-86 1915-23 2002-03 1932
C Cabell, Enos Cadore, Leon Caldwell, Bruce Caldwell, Bruce Caldwell, Bruce Callahan, Leo	1906-07 1926-27 1985-86 1915-23 2002-03 1932
C Cabell, Enos Cadore, Leon Caldwell, Bruce Caldwell, Bruce Caldwell, Bruce Callahan, Leo	1906-07 1926-27 1985-86 1915-23 2002-03 1932
Butler, John Butler, Johnny.  C Cabell, Enos Cadore, Leon Cabrera, Jolbert Callowell, Bruce Callahan, Leo Callaspo, Alberto	1906-07 1926-27 1985-86 1915-23 2002-03 1932 1913
C Cabell, Enos	1906-07 1926-27 1985-86 1915-23 2002-03 1913 2015
Butler, John M.  C Cabell, Enos	1906-07 1926-27 1985-86 1915-23 2002-03 1932 1913 2015 1963 1938-43
Butler, John M.  C Cabell, Enos	1906-07 1926-27 1985-86 1915-23 2002-03 1932 1913 2015 1963 1938-43
Butler, Johnny.  C Cabell, Enos Cadore, Leon Cabrera, Jolbert. Caldwell, Bruce Callahan, Leo Callaspo, Alberto Calmus, Dick Camilli, Dolph Camilli, Doug	1906-07 1926-27 1985-86 1915-23 2002-03 1913 2015 1963 1963 1966-64
Cabell, Enos	
Cabell, Enos	
Cabell, Enos	
C Cabell, Enos Cadore, Leon Caltrea, Johny. Cabrera, Jolbert Caldwell, Bruce Caldwell, Bruce Callaspo, Alberto Callaspo, Alberto Camilli, Dough Camilli, Doug Campanella, Roy Campanis, Alex Campanis, Jim	
Cabell, Enos	
Cabell, Enos Cadore, Leon Caldwell, Enuc Caldwell, Bruce Callahan, Leo Callaspo, Alberto Camalli, Dolph Camilli, Doug Campanella, Roy Campanis, Alex Campaell, Gilly Canayan, Jim Canayan, Jim Canayan, Jim Canayan, Jim Canayan, Jim	
Cabell, Enos Cadore, Leon Caldwell, Enuc Caldwell, Bruce Callahan, Leo Callaspo, Alberto Camalli, Dolph Camilli, Doug Campanella, Roy Campanis, Alex Campaell, Gilly Canayan, Jim Canayan, Jim Canayan, Jim Canayan, Jim Canayan, Jim	
C Cabell, Enos	
Cabell, Enos	
Cabell, Enos	
Cabell, Enos Cadore, Leon Caldrel, Funce Caldwell, Fruce Callahan, Leo Callaspo, Alberto Calluspo, Alberto Camus, Dick Camilli, Dolph Camilli, Doug Campanis, Alex Campanis, Jim Campanis, Jim Candelaria, John Candiditi, Tom Candiotti, Tom Candiotti, Tom Cannizzoro, Chris	
Butler, Johnny.  C Cabell, Enos	
Cabell, Enos Cadore, Leon Cabrera, Johnny.  Cabrera, Johert. Caldwell, Bruce. Callahan, Leo Callahan, Leo Callaspo, Alberto Calmus, Dick Camilli, Doug Campanili, Doug Campanis, Alex Campanis, Jim Candelaria, John Candelaria, John Candiotli, Tom Cannizzaro, Chris Cantvell, Guy Cantvell, Guy Cantvell, Guy Cantvell, Guy Cantvell, Guy Cantvell, Guy	
Cabell, Enos Cadore, Leon Cabrera, Johnny.  Cabrera, Johert. Caldwell, Bruce. Callahan, Leo Callahan, Leo Callaspo, Alberto Calmus, Dick Camilli, Doug Campanili, Doug Campanis, Alex Campanis, Jim Candelaria, John Candelaria, John Candiotli, Tom Cannizzaro, Chris Cantvell, Guy Cantvell, Guy Cantvell, Guy Cantvell, Guy Cantvell, Guy Cantvell, Guy	
Cabell, Enos	
Butler, Johnny.  C Cabell, Enos	
Cabell, Enos	
Cabell, Enos	
Cabell, Enos	
Cabell, Enos	
Butler, Johnny.  C Cabell, Enos Cadore, Leon Cabrera, Jolhert Callaspa, Johny. Callaspa, Alberto Callaspa, Alberto Callaspa, Alberto Camlili, Dough Camlili, Dough Campanis, Jim Cantelli, Gilly Canavan, Jimmy Candelaria, John Candiotti, Tom Cannizzaro, Chris Cannizzaro, Chris Carey, Andy Carey, Andy Carey, Max Carleton, Tex Carlye, Buddy Carrara (Giovanni 2001)	
Cabell, Enos	

Carroll, Ownie	1933-34
Careau Kid	100
Ourooy, rad	100
Carsey, Kid Carter, Gary	199
Carter Lance	2006
O	1000
Carumers, Bob	1890-9
Carter, Lance	399-1900
	06-07
0 1070	40 40 40
Casey, Hugh1939-	42, 46-48
Cassidy, Pete	1899
Castollanos Aloy	2012-17
Castellarios, Alex	2012-10
Castillo, Bobby	977-81, 85
Castillo, Fabio	2017
0	0 0000 1
Castro, Juan1995-9	9, 2009-1
Catterson, Tom	1908-09
Cedeno, Cesar	1086
0000010, 00001	1005.00
Cedeno, Roger	1995-98
Cev Ron	1971-82
Cey, Ron	10.4
Grianulei, Eu	1941
Chapman, Ben	1944-45
Chapman, Glenn	103/
Ohapirian, dicini	2010 0010
Chargois, J.I	2018-2018
Chavez, Jesse	2016
Chavez, Jesse	1000
OHOOO, RUDHIBUH	1888
unen, Unin-Feng	. 2002-05
Changinka Paul	1077 70
CHEIVITIKO, Paul	1937-38
Chervinko, Paul Chipman, Bob	1941-44
Choate, Randy Choi, Hee-Seop	2010
Ciluate, Railuy	2012
Choi, Hee-Seop	2004
Christensen McKay	200
Christopher Mile	100
Christensen, McKay Christopher, Mike Churn, Chuck Cimoli, Gino	199
Churn, Chuck	1959
Cimoli Gino	1056-58
0	. 1000 00
Cingrani, Tony	2017-18
Cisar, George	1937
Cisar, George Clabaugh, Moose Clancy, Bud	1026
Olabaugii, Woose	1070
Clancy, Bud	1932
Clark, Bob	1890
Clark, Brady	200
Olark, Braay	1000
Clark, Dave	1996
Clark, Dave	1927-37
Clement, Wally	1900
Clontz Brod	1000
Clontz, Brad	1990
Correy, Toda	2012
Cohen, Alta	1931-32
Colavito, Rocky	1968
Coleman, Louis	2016
O-III Dill	1017
Collins, Bill	1913
Collins, Hub	1890-92
Collum, Jackie	1957-58
Calver Ctave	2007
Colyer, Steve	2003
Connors, Chuck	1949
Cook, Dennis	1990-9
OI	1000
Cookson, Brent	1995
Coomps Jack	1915-18
Coomer Pon	2003
00011101,11011	77 47 4
Coomer, Ron 1935	-51, 45-44
Corbitt, Claude	10/15
Our bitt, Oldado	0040
Corcino, Daniel	2018
Corcoran, Tommy	1892-96
Corey, Bryan	2000
Corey, bryan	2002
Corgan, Chuck	1925, 27
Corkhill, Pop	1890
Cormier Lence	201
Cormier, Lance Corriden, John Correia, Kevin	201
Corriden, John	1940
Correia, Kevin	2014
Coscarart, Pete	1938-4
O	0014 15
Coulombe, Daniel	2014-15
Coulson, Bob	1910-1
Counsell, Craig	1990
Covington, Wes	1066
One Bills	10.40 5
Cox, Billy	. 1948-54
Cox, Billy	1925-26
Crable, George	1,910
Crable, George Craig, Roger	1055 0
Crane, Cannonball	1893
Crane, Sam	1922
Crawford Carl	2013-16
Crane, Cannonball Crane, Sam Crawford, Carl	1004 7
Cidwidiu, willie	1904-73
Crews, Tim	1987-92
Crocker, Claude	. 1944-45

romor Tripp	1007.00	Dominguez Jose 2017 14	Former Kule 2017 19	Coting Fronk
Cromer, Tripp		Dominguez, Jose 2013-14 Donnels, Chris 2000-01	Farmer, Kyle	Gatins, Frank
Crosby, Bubba		Donovan, Patsy 1890,1906-07	Farrell, Duke1899-1902	Gentile, Jim 1957-
Cross, Lave		Donovan, Wild Bill1899-1902	Faulkner, Jim1930	George, Greek19
Crouch, Bill		Doolan, Mickey1918	Federowicz, Tim2011-14	Geraghty, Ben19
Crow, Don		Doscher, Jack1903-06	Felix, Gus	Gessler, Doc1903-
Cruz, Henry		Dotel, Octavio2010	Ferguson, Alex1929	Getz, Gus
Cruz, Jose Jr		Douglas, John1945	Ferguson, Caleb2018-	Giallombardo, Bob
Cruz, Luis		Douglas, Phil	Ferguson, Joe1970-76, 78-81	Gibbons, Jay 2010
Cuccinello, Tony		Dowd, Snooks1926	Fernandez, Chico1956	Gibson, Kirk1988-
Culberson, Charlie		Downey, Red1909	Fernandez, Sid1983	Gilbert, Charlie19
Cullenbine, Roy		Downing, Al1971-77	Ferrara, Al1963, 65-68	Gilbert, Pete18
Cullop, Nick		Downs, Red1912	Ferrell, Wes1940	Gilbert, Shawn20
Culver, George		Doyle, Carl	Fette, Lou1940	Gilbert, Wally1928
Cummings, John		Doyle, Jack1903-04	Fetters, Mike	Gillenwater, Carden19
Curtis, Chad		Dozier, Brian	Fewster, Chick1926-27	Gilliam, Jim1953-
Curtis, Cliff		Drake, Solly1959	Fields, Josh2016-2018	Gimenez, Hector
Cutshaw, George		Drake, Tom1941	Fien, Casey	Gionfriddo, Al
Cuyler, Kiki	1938	Dreifort, Darren1994-05	Fife, Stephen	Giuliani, Tony1940
D		Drew, J.D	Figgins, Chone2014	Gleason, Roy19
		Drysdale, Don	Fimple, Jack 1983-84, 86	Glossop, Al19
l'Arnaud, Travis		Dudley, Clise	Finlayson, Pembroke1908-09	Gochnaur, John
Daal, Omar1993-9		Duffie, John	Finley, Steve 2004	Goeddel, Eric20
Dahlen, Bill 1899-19		Duncan, Mariano1985-87, 89	Finn, Mickey 1930-32	Golden, Jim1960
Oahlgren, Babe		Dunn, Jack1897-1900	Fischer, Bill1913-14	Goltz, Dave1980-
aily, Con		Dunn, Joe1908-09	Fischer, Jeff1989-90	Gonsolin, Tony201
aley, Jud	1911-12	Durham, Bull1904	Fisher, Bob1912-13	González, Adrián2012
alton, Jack		Durning, Dick	Fisher, Chauncey1897	Gonzalez, Alfredo20
aly, Tom 1890-96,		Durocher, Leo 1938-41,	Fitzsimmons, Freddie1937-43	Gonzalez, Jose
aniel, Jake		43, 45	Fitzsimmons, Tom 1919	Gonzalez, Luis20
aniels, Kal		Durrett, Red 1944-45	Fletcher, Darrin1989-90	Gonzalez, Victor 202
antonio, Fats			Fletcher, Sam1909	Gooch, Johnny
apper, Cliff		E	Flood, Tim	Goodson, Ed1976
arnell, Bob		Earle, Billy	Flores, Jose	Goodwin, Tom 1991-
arvish, Yu		Earnshaw, George 1935-36		2000
arwin, Bob		Eason, Mal1905-06	Floro, Dylan	
			Flowers, Jake1927-31, 33	Gordon, Dee
)aub, Dan		Eayrs, Eddie	Flowers, Wes	Gordonier, Ray 1921-
laubert, Jake		Eckhardt, Ox	Font, Wilmer 2017-18	Gore, Terrance
avalillo, Vic		Edwards, Bruce1946-51	Fonville, Chad 1995-97	Gorecki, Rick19
Davidson, Bill		Edwards, Hank1951	Ford, Hod	Gott, Jim1990-
avis, Butch		Edwards, Mike	Forster, Terry1978-82	Grabarkewitz, Bill 1969
oavis, Curt		Egan, Dick J	Forsythe, Logan 2017-18	Grabowski, Jason 2004-
Davis, Eric		Egan, Dick W 1967	Foster, Alan1967-70	Graham, Jack
Oavis, Lefty		Ehrhardt, Rube1924-28	Fournier, Jack 1923-26	Grandal, Yasmani2015
avis, Mike		Eibner, Brett	Foutz, Dave1890-96	Granderson, Curtis 2
Oavis, Otis		Eischen, Joey1995-96	Fowler, Art1959	Grant, Jim
Davis, Ron	1987	Eisenreich, Jim1998	Frankhouse, Fred 1936-38	Graterol, Brusdar 202
Davis, Tommy	1959-66	Eisenstat, Harry1935-37	Franklin, Jack	Gray, Dick
lavis, Willie	1960-73	Elberfeld, Kid1914	Franks, Herman1940-41	Green, Harvey19
ay, Pea Ridge	1931	Elbert, Scott2008-14	Frederick, Johnny 1929-34	Green, Nick20
ayton, Grant		Ellingsen, Bruce 1972	Freeman, Mike	Green, Shawn 2000-
eal, Lindsay		Elliott, Jumbo	Freese, David	Greene, Nelson
ean, Tommy		Elliott, Rowdy	Freigau, Howard1928	Greenfield, Kent19
DeBerry, Hank		Ellis, A.J2008-16	French, Larry1941-42	Gregg, Hal1943
ecatur, Art		Ellis, Mark2012-13	French, Ray	Greinke, Zack2013
ede, Artie		Ellis, Robert 2002	Frey, Lonny	Griffin, Alfredo1988
edeaux, Raoul		Elster, Kevin	Frias, Carlos2014-16	Griffin, Mike
le Leon, Jose		Elston, Don	Frias, Pepe	Griffith, Bart1922
eisel, Pat		Ely, Bones		
ielsei, Pat ieJesus, Ivan		Ely, John2010-12	Fuchs, Charlie	Griffith, Derrell1963
		Encarnacion, Juan2004	Fuller, Nig	Griffith, Tommy1919
eJesus Jr., Ivan			Furcal, Rafael	Grim, John
le La Rosa, Rubby		English, Gil	Furillo, Carl1946-60	Grimes, Burleigh1918
ell, Wheezer		English, Woody	G	Griner, Dan1
elmas, Bert		Enzmann, Johnny1914		Grissom, Lee1940
emeter, Don195		Eovaldi, Nathan2011-12	Gabrielson, Len1967-70	Grissom, Marquis2001
eMontreville, Gene		Epperly, Al	Gaddy, John1938	Gross, Kevin1991
empsey, Rick		Erickson, Scott2005	Gagné , Eric 1999-2006	Gross, Kip1992
ent, Eddie19		Erskine, Carl1948-59	Gagne, Greg1996-97	Grote, Jerry1977-78
	1994-96	Erwin, Tex 1910-14	Galan, Augie1941-46	Grudzielanek, Mark 1998-20
eShields, Delino		Espy, Cecil1983	Gale, Rocky2018-2019	Guerra, Javy
eShields, Delino	1993		Gallagher, Joe1940	
eShields, Delino eSilva, John		Essegian, Chuck1959-60	Guilagrici, Joc	Guerrero, Alex
eShields, Delino eSilva, John essau, Rube	1910	Essegian, Chuck1959-60 Esterbrook, Dude1891	Gallivan, Phil1931	Guerrero, Alex
eShields, DelinoeSilva, Johnessau, Rubeessens, Elmer	1910 2004-06	Esterbrook, Dude1891	Gallivan, Phil1931	Guerrero, Pedro 1978
eShields, DelinoeSilva, Johnessau, Rubeessens, Elmer	1910 2004-06 7-88, 98	Esterbrook, Dude	Gallivan, Phil	Guerrero, Pedro1978 Guerrero, Wilton1996
eShields, DelinoeSilva, Johnessau, Rubeessens, Elmer	1910 2004-06 7-88, 98 2008-10	Esterbrook, Dude	Gallivan, Phil	Guerrero, Pedro 1978 Guerrero, Wilton
leShields, DelinoeSilva, John essau, Rubeessens, Elmer	1910 2004-06 17-88, 98 2008-10 1984-86	Esterbrook, Dude	Gallivan, Phil       .1931         Galvez, Balvino       .1986         Garcia, Karim       .1995-97         García, Yimi       .2014-2019	Guerrero, Pedro
leShields, Delino. leSilva, John lessau, Rube. lessens, Elmer. levereaux, Mike. 198 loeWitt, Blake liaz, Carlos	1910 2004-06 7-88, 98 2008-10 1984-86 2006	Esterbrook, Dude	Gallivan, Phil	Guerrero, Pedro. 1978 Guerrero, Wilton 1996 Guerrier, Matt. 201 Gulden, Brad. 1! Gumbert, Ad 1895
eShields, Delino eSilva, John essau, Rube essaus, Elmer evereaux, Mike 198 eWitt, Blake iiaz, Carlos iiaz, Einar ickerman, Leo	1910 2004-06 7-88, 98 2008-10 1984-86 2006 .1923-24	Esterbrook, Dude	Gallivan, Phil	Guerrero, Pedro. 1978 Guerrero, Wilton 1996 Guerrier, Matt 201 Gulden, Brad 1! Gumbert, Ad 1895 Guthrie, Mark 1995
JeShields, Delino. JeSilva, John Jessau, Rube. Jessens, Elmer	1910 2004-06 77-88, 98 2008-10 1984-86 2006 .1923-24 2017	Esterbrook, Dude 1891 Ethier, Andre 2006-17 Evans, Red 1933 Evans, Roy 1902-03 Eveland, Dana 2011	Gallivan, Phil	Guerrero, Pedro         1978           Guerrero, Wilton         1996           Guerrier, Matt         201           Gulden, Brad         1           Gumbert, Ad         1895           Guthrie, Mark         1995           Guterrez, Franklin         2
JeShields, Delino. JeSsau, Rube. Jessau, Rube. Jessaus, Rube. Jessens, Elmer. Jewereaux, Mike. Jewertaux, Mike. Jeweitt, Blake. Jiaz, Carlos. Jiaz, Einar. Jickerman, Leo. Jickson, O'Koyea. Jietz, Dick.	1910 2004-06 77-88, 98 2008-10 1984-86 2006 .1923-24 2017 1972	Esterbrook, Dude	Gallivan, Phil	Guerrero, Pedro. 1978- Guerrero, Wilton 1996- Guerrier, Matt 2011 Gulden, Brad. 15 Gumbert, Ad. 1895- Guthrie, Mark 1995- Gutierrez, Franklin 2 Guzman, Joel 20
JeShields, Delino.  JeSsilva, John  Jessens, Elmer.  Jiaz, Carlos.  Jiaz, Einar.  Jickserman, Leo.  Jickson, O'Koyea  Jillon, Pop.	1910 2004-06 7-88, 98 2008-10 1984-86 2006 .1923-24 2017 1972	Esterbrook, Dude 1891 Ethier, Andre 2006-17 Evans, Red 1939 Evans, Roy 1902-03 Eveland, Dana 2011  Fabrique, Bunny 1916-17 Fairey, Jim 1968, 73	Gallivan, Phil	Guerrero, Pedro. 1978: Guerrero, Wilton 1996: Guerrier, Matt 2011 Gulden, Brad. 15 Gumbert, Ad. 1895: Guthrie, Mark 1995: Gutterrez, Franklin 2 Guzman, Joel 20 Gwynn, Chris. 1987-91, 94
eShields, Delino.  eSilva, John  essau, Rube.  essens, Elmer	1910 2004-06 7-88, 98 2008-10 1984-86 2006 .1923-24 2017 1972 1904 24, 27-28	Esterbrook, Dude 1891 Ethier, Andre 2006-17 Evans, Red 1933 Evans, Roy 1902-03 Eveland, Dana 2011  F Pabrique, Bunny 1916-17 Fairey, Jim 1968, 73 Fairly, Ron 1956-69	Gallivan, Phil	Guerrero, Pedro. 1978 Guerrero, Wilton 1996 Guerrier, Matt 201 Gulden, Brad 15 Gumbert, Ad 1895 Guthrie, Mark 1995 Gutierrez, Franklin 2 Guzman, Joel 2 Gwynn, Chris. 1987-91, 94 Gwynn Jr, Tony 201
leShields, Delino. lessau, Rube. lessau, Rube. lessens, Elmer. levereaux, Mike. leswitt, Blake. liaz, Carlos. liaz, Einar. lickerman, Leo. lickson, O'Koyea. lietz, Dick.	1910 2004-06 7-88, 98 2008-10 1984-86 2006 .1923-24 2017 1972 1904 24, 27-28 1903-05	Esterbrook, Dude 1891 Ethier, Andre 2006-17 Evans, Red 1939 Evans, Roy 1902-03 Eveland, Dana 2011  Fabrique, Bunny 1916-17 Fairey, Jim 1968, 73	Gallivan, Phil	Guerrero, Alex 2014 Guerrero, Pedro. 1978- Guerrero, Wilton 1996- Guerrier, Matt 2011 Gulden, Brad 15 Gumbert, Ad 1895- Guthrie, Mark 1995- Gutterrez, Franklin 2 Guzman, Joel 20 Gwynn, Chris. 1987-91, 94- Gwynn Jr., Tony 2011 Gyorko, Jedd 20

Haas, Bert Haddock, George	
Haddock, George	
Haddock, George	1937-38
riaddock, dedrye	
	1092-93
Haeger, Charlie	
Hairston Jr., Jerry	2012-13
Hale, Chip	
Hale, John	
nale, Julii	1914-11
Hall, Bill	1913
Hall, Bob Hall, Darren	1905
Hall Darren	1996-98
Hall Johanu	10/10
Hall, Johnny Hall, Toby	1940
Hall, Toby	2006
Haller, Tom	1968-71
Hallman Bill	1898
Hallman, Bill Hamilton, Jeff	1096-01
110111111111111111111111111111111111111	1900-91
Hamlin, Luke	1937-41
Hamric, Bert	1955
Hamulack, Tim	
Hanifin Dat	1907
Hanifin, Pat Hannahs, Gerald	1070.70
Hannahs, Gerald	1978-79
Hansell, Greg	1995
Hansen, Dave	
	1999-2002
Hansford, F. C	1898
Harang, Aaron	2012-13
Haren, Dan Hargreaves, Charlie	1007.00
nargreaves, Charlie	1925-28
Harkey, Mike	1997
Harkey, Mike Harkness, Tim	1961-62
Harner Coorge	1006
Harper, George	
Harper, Harry	1923
Harris, Bill	1957, 59
Harris, Joe	1928
Harris, Lenny	1090-03
Harris, Leriny	1000
Hart, Bill F	1892
Hart, Bill W	1943-45
Hart, Bill F	2019
Hartfield, Gil	1903
Hartje, Chris	1939
Hartley, Mike Hassett, Buddy Hatcher, Mickey	1989-91
Hassett, Buddy	1936-38
Hatcher Mickey	1979-80
riatorior, mionoy mini	97.00
	87-90
Hatcher, Chris	2015-17
Hathaway, Ray	1945
Hatten, Joe	1946-51
Haughey, Chris	
Haugiley, Ollis	17 40 10 51
Haugstad, Phil19 Havens, Brad	347-48,1951
Havens, Brad	1987-88
Hawksworth, Blake	2011-12
Hayworth, Ray	1938-39
riaywordi, nay	44-45
	44-45
Head, Ed1940	), 42-44, 46
	1901-03
Hearne, Hugh	1013
Hearne, Hugh	
Hechinger, Mike	1007 00
Hechinger, Mike Heep, Danny	1987-88
Heep, Danny Hehl, Jake	1987-88
Heep, Danny Hehl, Jake	1987-88
Hechinger, Mike Heep, Danny Hehl, Jake Heimach, Fred	1987-88 1918 1930-33
Hechinger, Mike	1987-88 1918 1930-33 2015
Hechinger, Mike	1987-88 1918 1930-33 2015 1918
Hechinger, Mike Heep, Danny Hehl, Jake Heimach, Fred Heisey, Chris Heitmann, Henry Hemming George	1987-88 1918 1930-33 2015 1918
Hechinger, Mike Heep, Danny Hehl, Jake Heimach, Fred Heisey, Chris Heitmann, Henry Hemming George	1987-88 1918 1930-33 2015 1918
Hechinger, Mike Heep, Danny Hehl, Jake Heimach, Fred Heisey, Chris Heitmann, Henry Hemming George	1987-88 1918 1930-33 2015 1918
Hechinger, Mike Heep, Danny Hehl, Jake Heimach, Fred Heisey, Chris Heitmann, Henry Hemming, George Henderson, Rickey Hendrick, Harvey	1987-88 1918 1930-33 2015 1918 1891 2003 1927-31
Hechinger, Mike Heep, Danny Hehl, Jake Heimach, Fred Heisey, Chris Heitmann, Henry Hemming, George Henderson, Rickey Hendrick, Harvey Hendrickson, Mark	1987-88 1918 1930-33 2015 1918 1891 2003 1927-31 2006-07
Hechinger, Mike Heep, Danny Helm Jake Heimach, Fred Heisey, Chris Heitmann, Henry Hemming, George Henderson, Rickey Hendrick, Harvey Hendrickson, Mark Henion, Lafavette	1987-88 1918 1930-33 2015 1918 1891 2003 1927-31 2006-07
Hechinger, Mike Heep, Danny Helm Jake Heimach, Fred Heisey, Chris Heitmann, Henry Hemming, George Henderson, Rickey Hendrick, Harvey Hendrickson, Mark Henion, Lafavette	1987-88 1918 1930-33 2015 1918 1891 2003 1927-31 2006-07
Hechinger, Mike Heep, Danny Helm Jake Heimach, Fred Heisey, Chris Heitmann, Henry Hemming, George Henderson, Rickey Hendrick, Harvey Hendrickson, Mark Henion, Lafavette	1987-88 1918 1930-33 2015 1918 1891 2003 1927-31 2006-07
Hechinger, Mike Heep, Danny Hehl, Jake Heimach, Fred Heisey, Chris Heitmann, Henry Hemming, George Henderson, Rickey Hendrick, Harvey Hendrick, Harvey Hendrick, Bayette Henley, Weldon Henline, Butch	1987-88 1918 1930-33 2015 1918 1891 2003 1927-31 2006-07 1919 1907 1927-29
Hechinger, Mike Heep, Danny, Hehl, Jake Heimach, Fred Heisey, Chris Heitmann, Henry Henming, George Hendrick, Harvey Hendrickson, Mark Henion, Lafayette Henley, Weldon Henline, Butch Henry Dutch	1987-88 1918 1930-33 2015 1918 1891 2003 1927-31 2006-07 1919 1927-29 1927-29
Hechinger, Mike Heep, Danny, Hehl, Jake Heimach, Fred Heisey, Chris Heitmann, Henry Henming, George Hendrick, Harvey Hendrickson, Mark Henion, Lafayette Henley, Weldon Henline, Butch Henry Dutch	1987-88 1918 1930-33 2015 1918 1891 2003 1927-31 2006-07 1919 1927-29 1927-29
Hechinger, Mike Heep, Danny, Hehl, Jake Heimach, Fred Heisey, Chris Heitmann, Henry Henming, George Hendrick, Harvey Hendrickson, Mark Henion, Lafayette Henley, Weldon Henline, Butch Henry Dutch	1987-88 1918 1930-33 2015 1918 1891 2003 1927-31 2006-07 1919 1927-29 1927-29
Hechinger, Mike Heep, Danny, Hehl, Jake Heimach, Fred Heisey, Chris Heitmann, Henry Henming, George Hendrick, Harvey Hendrick, Harvey Hendrickson, Mark Henion, Lafayette Henley, Weldon Henline, Butch Henry Dutch	1987-88 1918 1930-33 2015 1918 1891 2003 1927-31 2006-07 1919 1927-29 1927-29
Hechinger, Mike Heep, Danny, Hehl, Jake Heimach, Fred Heisey, Chris Heitmann, Henry Henming, George Hendrick, Harvey Hendrick, Harvey Hendrickson, Mark Henion, Lafayette Henley, Weldon Henline, Butch Henry Dutch	1987-88 1918 1930-33 2015 1918 1891 2003 1927-31 2006-07 1919 1927-29 1927-29
Hechinger, Mike Heep, Danny, Hehl, Jake Heimach, Fred Heisey, Chris Heitmann, Henry Hendrisch, Rickey Hendrisch, Harvey Hendrick, Harvey Hendrickson, Mark Henion, Lafayette Henley, Weldon Henline, Butch Henry, Dutch Henshaw, Roy Herges, Matt Herman, Babe Herman, Billy	1987-88 1918 1930-33 2015 1918 1891 2006-07 1907-39 1907-29 1923-24 1923-24 1999-2001 1999-2001 1999-201 1999-31, 45
Hechinger, Mike Heep, Danny, Hehl, Jake Heimach, Fred Heisey, Chris Heitmann, Henry Hendrisch, Rickey Hendrisch, Harvey Hendrick, Harvey Hendrickson, Mark Henion, Lafayette Henley, Weldon Henline, Butch Henry, Dutch Henshaw, Roy Herges, Matt Herman, Babe Herman, Billy	1987-88 1918 1930-33 2015 1918 1891 2006-07 1907-39 1907-29 1923-24 1923-24 1999-2001 1999-2001 1999-201 1999-31, 45
Hechinger, Mike Heep, Danny Hehl, Jake Heimach, Fred Heisey, Chris Heitmann, Henry Henderson, Rickey Henderson, Rickey Hendrickson, Mark Henion, Lafayette Henley, Weldon Henline, Butch Henshaw, Roy Herges, Matt Herman, Babe Herman, Billy Herrmann, Marty Herrmann, Marty	. 1987-88 . 1918 . 1930-33 
Hechinger, Mike Heep, Danny, Hehl, Jake Heimach, Fred Heisey, Chris Heitmann, Henry Hendming, George Henderson, Rickey Hendrick, Harvey Hendrickson, Mark Henion, Lafayette Henley, Weldon Henline, Butch Henry, Dutch Henshaw, Roy Herges, Matt Herman, Billy Hermann, Marty Hermann, Marty Hermann, Marty Hermann, Chad	. 1987-88 . 1918 . 1918 . 2015 . 2015 . 1918 . 2003 . 1927-31 . 2006-07 . 1919 . 1927-29 . 1927-29 . 1923-24 . 1925-24 . 1929-2001 . 1926-31, 45 . 1941-43, 46 
Hechinger, Mike Heep, Danny Hehl, Jake Heimach, Fred Heisey, Chris Heitmann, Henry Henderson, Rickey Henderson, Rickey Hendrickson, Mark Henion, Lafayette Henley, Weldon Henline, Butch Henshaw, Roy Herges, Matt Herman, Babe Herman, Billy Herrmann, Marty Herrmann, Marty	. 1987-88 . 1918-3. . 2015 . 2015 . 1918 . 1891 . 2003 . 1927-31 . 2006-07 . 1917 . 1927-29 . 1937-29 . 1937-29 . 1925-31, 45 . 1944-43, 46 . 1918 . 2003 . 1943, 46
Hechinger, Mike Heep, Danny, Hehl, Jake Heimach, Fred Heisey, Chris Heitmann, Henry Hendming, George Henderson, Rickey Hendrick, Harvey Hendrickson, Mark Henion, Lafayette Henley, Weldon Henline, Butch Henry, Dutch Henshaw, Roy Herges, Matt Herman, Billy Hermann, Marty Hermann, Marty Hermann, Marty Hermann, Chad	. 1987-88 . 1918 . 1918 . 2015 . 2015 . 1918 . 2003 . 1927-31 . 2006-07 . 1919 . 1927-29 . 1927-29 . 1923-24 . 1925-24 . 1929-2001 . 1926-31, 45 . 1941-43, 46 
Hechinger, Mike Heep, Danny Hehl, Jake Heimach, Fred Heisey, Chris Heitmann, Henry Hemming, George Henderson, Rickey Hendrick, Harvey Hendrick, Harvey Hendrick, Harvey Hendirckson, Mark Henion, Lafayette Henley, Weldon Henline, Butch Henry, Dutch Henshaw, Roy Herges, Matt Herman, Biby Hermann, Marty Hermansen, Chad Hermanski, Gene	. 1987-88 . 1918 . 1918 . 2015 . 2015 . 2015 . 2003 . 1889 . 2003 . 1927-31 . 2006-07 . 1997-9 . 1927-9 . 1923-24 . 1937-9 . 1999-2001 . 1999-2001 . 1918 . 2003 . 1918 . 2003 . 1918 . 2003 . 1918 . 2003 . 2004 . 3004 . 3004
Hechinger, Mike Heep, Danny, Hehl, Jake Heimach, Fred Heisey, Chris Heitmann, Henry Hendring, George Henderson, Rickey Hendrick, Harvey Hendrickson, Mark Henion, Lafayette Henley, Weldon Henline, Butch Henry, Dutch Henshaw, Roy Herges, Matt Hermann, Babe Hermann, Billy Herrmann, Marty Hermannki, Gene Hernandez, Carlos	. 1987-88 . 1918-30-33 . 2015 . 1918-30-33 . 2015 . 1918-30-33 . 2006-07 . 1919 . 1907 . 1927-29 . 1923-24 . 1937-29 . 1924-34, 46 . 1918 . 2003 . 1943, 46-51 . 1990-96
Hechinger, Mike Heep, Danny Hehl, Jake Heimach, Fred Heisey, Chris Heitmann, Henry Hendrickson, Mark Hendrickson, Mark Henion, Lafayette Henley, Weldon Henline, Butch Henry, Dutch Henshaw, Roy Herges, Matt Herman, Babe Herman, Billy Herrmann, Chad Hermanski, Gene Hernandez, Carlos Hernandez, Carlos Hernandez, Enrique	1987-88 
Hechinger, Mike Heep, Danny Hehl, Jake Heimach, Fred Heisey, Chris Heitmann, Henry Hendrickson, Mark Hendrickson, Mark Henion, Lafayette Henley, Weldon Henline, Butch Henry, Dutch Henshaw, Roy Herges, Matt Herman, Babe Herman, Billy Herrmann, Chad Hermanski, Gene Hernandez, Carlos Hernandez, Carlos Hernandez, Enrique	1987-88 
Hechinger, Mike Heep, Danny Hehl, Jake Heimach, Fred Heisey, Chris Heitmann, Henry Hendrickson, Mark Hendrickson, Mark Henion, Lafayette Henley, Weldon Henline, Butch Henry, Dutch Henshaw, Roy Herges, Matt Herman, Babe Herman, Billy Herrmann, Chad Hermanski, Gene Hernandez, Carlos Hernandez, Carlos Hernandez, Enrique	1987-88 
Hechinger, Mike Heep, Danny Hehl, Jake Heimach, Fred Heisey, Chris Heitmann, Henry Hendming, George Henderson, Rickey Hendrick, Harvey Hendrick, Harvey Hendrickson, Mark Henion, Lafayette Henley, Weldon Henline, Butch Henry, Dutch Henshaw, Roy Herges, Matt Herman, Billy Hermann, Marty Hermann, Marty Hermannsen, Chad Hermandez, Carlos Hernandez, Carlos Hernandez, Enrique Hernandez, Lose Hernandez, Jose Hernandez, Jose	. 1987-88 . 1918-30-33 . 2015 . 1918-30-33 . 2015 . 1918-30-30 . 1927-31 . 2006-07 . 1919 . 1927-29 . 1923-24 . 1937-29 . 1925-24 . 1938 . 1943, 46-51 . 1990-96 . 2015-20 . 1978
Hechinger, Mike Heep, Danny, Hehl, Jake Heimach, Fred Heisey, Chris Heitmann, Henry Hendrisch, Fred Hendreson, Rickey Hendrick, Harvey Hendrickson, Mark Henion, Lafayette Henley, Weldon Henline, Butch Henry, Dutch Henshaw, Roy Herges, Matt Herman, Billy Herrmann, Marty Hermansen, Chad Hermanez, Carlos Hernandez, Carlos Hernandez, Enzo Hernandez, Enzo Hernandez, Enzo Hernandez, Jose Hernandez, Jose Hernandez, Jose Hernandez, Ramon.	1987-88 
Hechinger, Mike Heep, Danny Hehl, Jake Heimach, Fred Heisey, Chris Heitmann, Henry Hendrick, Herd Henderson, Rickey Hendrick, Harvey Hendrick, Harvey Hendrick, Harvey Hendrick, Harvey Hendrick, Harvey Hendrick, Hender, Weldon Henline, Butch Henline, Butch Henry, Dutch Henshaw, Roy Herman, Balb Herman, Billy Hermann, Marty Hermansen, Chad Hermandez, Carlos Hernandez, Carlos Hernandez, Enrique Hernandez, Jose Hernandez, Jose Hernandez, Jose Hernandez, Ramon Hernandez, Ramon	. 1987-88 . 1918 . 1918 . 2015 
Hechinger, Mike Heep, Danny, Hehl, Jake Heimach, Fred Heisey, Chris Heitmann, Henry Hendrickson, Mark Hendrickson, Mark Hendrickson, Mark Henley, Weldon Henline, Butch Henry, Dutch Henshaw, Roy Herman, Billy Herrmann, Marty Hermann, Marty Hermann, Marty Hermannez, Carlos Hermandez, Enzo Hernandez, Enzo Hernandez, Ramon Hernandez, Ramon Hernandez, Ramon Hernandez, Ramon Hernandez, Roberto Hernandez, Roberto	1987-88 
Hechinger, Mike Heep, Danny Hehl, Jake Heimach, Fred Heisey, Chris Heitmann, Henry Hendrick, Herd Henderson, Rickey Hendrick, Harvey Hendrick, Harvey Hendrick, Harvey Hendrick, Harvey Hendrick, Harvey Hendrick, Hender, Weldon Henline, Butch Henline, Butch Henry, Dutch Henshaw, Roy Herman, Balb Herman, Billy Hermann, Marty Hermansen, Chad Hermandez, Carlos Hernandez, Carlos Hernandez, Enrique Hernandez, Jose Hernandez, Jose Hernandez, Jose Hernandez, Ramon Hernandez, Ramon	. 1987-88 . 1918 . 1918 . 1918 . 1918 . 1918 . 1919 . 1919 . 1919 . 1919 . 1917 . 1919 . 1919 . 1917 . 1919 . 1917 . 1919 . 1917 . 1919 . 1917 . 1919 . 1918 . 2003 . 1941 . 43, 46-51 . 1918 . 2005 . 1919 . 1918 . 2015-20 . 2015-20 . 2015-20 . 2015-20 . 2015-20 . 2014 . 2012-13

Hershiser, Orel	.1983-94, 00
High Dhil	1973 2001
Heydeman, Greg Hiatt, Phil Hickman, Dave J Hickman, Jim Higbe, Kirby	1916-19
Hickman lim	1967
Higbe, Kirby	1941-43,
0 . ,	46-47
Higgins, Bob High, Andy Hildebrand, George . Hill, Koyle	1911-12
High, Andy	1922-25
Hildebrand, George .	1902
Hill, Koyie	2003
HIII. RICH	2016-19
Hill, Still Bill Hillegas, Shawn	1899
Hillenbrand, Shea	2007
Hines, Hunkey	1895
Hoak, Don	1954-55
Hodgoo Cil	1047 47 61
Hoffman Clonn	1097
Hillenbrand, Shea Hines, Hunkey Hoak, Don. Hockett, Oris. Hodges, Gil. Hoffman, Glenn. Hofmann, Jamie. Hogg, Bert Holllandsworth, Todd	2009 2011
Hoga Rert	1934
Hollandsworth, Todd	1995-00
Hollingsworth, Al Hollingsworth, Bonnie Hollins, Damon	1939
Hollingsworth, Bonnie	e 1924
Hollins, Damon	1998
Holmes, Darren	1990
Holmes, Jim. Holmes, Tommy Holton, Brian Honeycutt, Rick. Hood, Wally Hooton, Burt Hopkins, Gail Hopp, Johnny Hopper, Lefty	1952
Holton, Brian	1985-88
Honeycutt, Rick	1983-87
Hood, Wally	1920-22
Hooton, Burt	1975-84
Hopkins, Gail	1974
Hopp, Johnny	1949
Hopper, Letty	1898
Hopper, Lefty Horton, Elmer Horton, Ricky Hough, Charlie Houlton, D.J.	1000.00
Hough Charlie	1070 00
Houlton D.I.	2005 2007
Householder Ed	1003
Householder, Ed Houston, Tyler Howard, Frank Howard, Thomas	2002
Howard Frank	1958-64
Howard, Thomas	1998
Howe. Steve	1980-85
Howerd, Inomas Howe, Steve Howell, Dixie Howell, Harry Howell, Jay Howell, J.P Howell, Ken Hoyt, Waite Hubbard Trepidad	. 1953, 55-56
Howell, Harry	1898, 1900
Howell, Jay	1988-92
Howell, J.P	2013-16
Howell, Ken	1984-88
Hoyt, Waite Hubbard, Trenidad Hubbell, Bill Huckaby, Ken Hudson, Daniel Hudson, Johnny Hudson, Orlando Hudson, Rex Huff, David Huff, Mike Hug, Ed. Hughes, Jim J. Hughes, Jim R. Hughes, Mickey Hu, Chin-lung Hull, Eric. Hummel, John	1932, 37-38
Hubbard, Trenidad	1998-99
Hubbell, Bill	1925
Huckaby, Ken	1996-97
Hudson, Daniel	2018
Hudson, Orlando	2000
Hudenn Pov	107/
Huff David	2015
Huff Mike	1989
Hua Fd	1903
Hughes lim I 1	899 1901-02
Hughes, Jim R	1952-56
Hughes, Mickey	1890
Hu. Chin-lung	2007-10
Hull, Eric	2007
Hummel, John	1905-15
Humphrey, Al199	1911
Hundley, Todd199	99-00, 03-04
Hungling, Bernie	1922-23
Hunt, Ron	1967
Hunter George	1909-10
Hunter, Willard Hurley, Pat	1962
Hurley, Pat	1907
Hutcheson, Joe	1933
	40
Liuteen De	1939
Hutson, Roy	1939
Hutson, Roy Hutton, Tom	1939
Hutson, Roy	1939
Hutson, Roy Hutton, Tom	1939 1925 1966, 69

Ishii, Kazuhisa ......2002-04

Izturis, Cesar........... 2002-06

Jacklitsch, Fred Jackson, Edwin Jackson, Randy	1903-04
Jackson, Edwin	2003-05
lackson Randy	1956-58
Jacobson Marwin	1006 07
Jacobson, Merwin.	1920-27
James, Cleo  Jansen, Kenley  Janvrin, Hal	1968
Jansen, Kenley	2010-
lanyrin Hal	1021-22
Janvini, Halling	1044
Javier, Stan Jeffcoat, George Jenkins, Jack Jennings, Hughie	1990-92
Infferent Coorgo	1036-37 30
Jenebat, debige	1000
Jenkins, Jack	1969
Jennings, Hughie	1899-1900,
John, Tommy	03
Indian Transport	1070 70
John, Tommy	19/2-/8
JUHINSUH, DHAH	
Inhnenn Charlee	1008
Johnson, Granco	0000
Johnson, Jason	2008
Johnson, Jim	2015
Johnson, Jason Johnson, Jim Johnson, Lou Johnson, Micah	1965-67
Indiana and Adianah	0010
Johnson, Mican	2016
Johnson, Reed	2010
Johnston Fred IVV	102/
Johnston, Fredity .	1010.05
Johnston, Jimmy	1916-25
Johnstone, Jay	1980-82, 85
Innes Andruw	2008
Jones Art	1070
Jones, Art	1932
Jones, Binky	1924
Innes Fielder	1896-1900
JOHCS, FICIGOT	
Jones, Mitch	2009
Jones, Oscar	1903-05
Jordan Brian	2002-03
Joidan, Brian	2002-03
Jordan, Dutch	1903-04
Jordan, Jimmy	1933-36
Jordan Tim	1006-10
Jordan, min	10.00 10
Johnson, Micah. Johnson, Red. Johnston, Fred Ivy Johnston, Fred Ivy Johnston, Jimmy. Johnstone, Jay. Jones, Andruw Jones, Andruw Jones, Fielder Jones, Mitch Jones, Oscar Jordan, Brian Jordan, Dutch Jordan, Jimmy Jordan, Jimmy Jorgensen, Spider Joshua, Von. Ji Joyce, Bill Judd, Mike	1947-50
Joshua, Von19	969-71,73-74,79
lovce Bill	1802
Joyce, Dill	1007.0000
Juda, Mike	1997-2000
Judge, Joe	1933
0 .	
K	
Kampauria Alay	10/11 //2
Maripouris, AICX	
Karros, Eric	1991-2002
Karros, Eric	1991-2002
Karros, Eric Karst, John	1991-2002
Karros, Eric Karst, John Kazmir, Scott	1991-2002
Karros, Eric Karst, John Kazmir, Scott Keeler, Wee Willie	1991-2002 1915 2016-17 1893,
Karros, Eric Karst, John Kazmir, Scott Keeler, Wee Willie	1991-2002 1915 2016-17 1893,
Karros, Eric Karst, John Kazmir, Scott Keeler, Wee Willie	1991-2002 1915 2016-17 1893, 1899-1902
Karros, Eric. Karst, John. Kazmir, Scott. Keeler, Wee Willie	1991-2002 1915 2016-17 1893, 1899-1902
Kampouris, Alex Karros, Eric Karst, John Kazmir, Scott. Keeler, Wee Willie Kehn, Chet Kekich, Mike	1991-2002 1915 2016-17 1893, 1899-1902 1942 1965, 68
Kelleher, John	1916
Kelleher, John	1916
Kelleher, John Kellert, Frank	1916
Kelleher, John Kellert, Frank Kelley, Joe. Kelly, Joe. Kelly, George. Kelly, Roberto. Kemp, Matt Kendrick, Howie Kennedy, Adam. Kennedy, Bob.	
Kelleher, John Kellert, Frank Kelley, Joe. Kelly, Joe. Kelly, George Kelly, Roberto. Kemp, Matt Kendrick, Howie Kennedy, Adam. Kennedy, Brickward	
Kelleher, John Kellert, Frank Kelley, Joe. Kelly, Joe. Kelly, George Kelly, Roberto. Kemp, Matt Kendrick, Howie Kennedy, Adam. Kennedy, Brickward	
Kelleher, John Kellert, Frank Kelley, Joe. Kelly, Joe. Kelly, George Kelly, Roberto. Kemp, Matt Kendrick, Howie Kennedy, Adam. Kennedy, Brickward	
Kelleher, John Kellert, Frank Kelley, Joe. Kelly, Joe. Kelly, George Kelly, Roberto. Kemp, Matt Kendrick, Howie Kennedy, Adam. Kennedy, Brickward	
Kelleher, John Kellert, Frank Kelley, Joe. Kelly, Joe. Kelly, George Kelly, Roberto. Kemp, Matt Kendrick, Howie Kennedy, Adam. Kennedy, Brickward	
Kelleher, John. Kellert, Frank Kellert, Frank Kelley, Joe. Kelly, Joe. Kelly, George Kelly, George Kelly, Roberto Kemp, Matt Kendrick, Howie Kennedy, Adam. Kennedy, Bob. Kennedy, Brickyard Kennedy, John Kent, Jeff Kert, Maury. Kershaw Clayton	
Kelleher, John. Kellert, Frank Kellert, Frank Kelley, Joe. Kelly, Joe. Kelly, George Kelly, George Kelly, Roberto Kemp, Matt Kendrick, Howie Kennedy, Adam. Kennedy, Bob. Kennedy, Brickyard Kennedy, John Kent, Jeff Kert, Maury. Kershaw Clayton	
Kelleher, John. Kellert, Frank Kellert, Frank Kelley, Joe. Kelly, Joe. Kelly, George Kelly, George Kelly, Roberto Kemp, Matt Kendrick, Howie Kennedy, Adam. Kennedy, Bob. Kennedy, Brickyard Kennedy, John Kent, Jeff Kert, Maury. Kershaw Clayton	
Kelleher, John. Kellert, Frank Kellert, Frank Kelley, Joe. Kelly, Joe. Kelly, George Kelly, George Kelly, Roberto Kemp, Matt Kendrick, Howie Kennedy, Adam. Kennedy, Bob. Kennedy, Brickyard Kennedy, John Kent, Jeff Kert, Maury. Kershaw Clayton	
Kelleher, John. Kellert, Frank Kellert, Frank Kelley, Joe. Kelly, Joe. Kelly, George Kelly, George Kelly, Roberto Kemp, Matt Kendrick, Howie Kennedy, Adam. Kennedy, Bob. Kennedy, Brickyard Kennedy, John Kent, Jeff Kert, Maury. Kershaw Clayton	
Kelleher, John. Kellett, Frank Kellett, Frank Kellety, Joe. Kelly, Joe. Kelly, Joe. Kelly, George Kelly, George Kelly, George Kennedy, Matt Kenndrick, Howie Kennedy, Adam. Kennedy, Bob. Kennedy, Brickyard Kennedy, John Kent, Jeff Kent, Maury. Kershaw, Clayton Kida, Masao Kilduff, Pete Kimball, Newt	
Kelleher, John Kellett, Frank Kellett, Frank Kelley, Joe. Kelly, Joe. Kelly, Joe. Kelly, George Kelly, Roberto Kemp, Matt Kendrick, Howie Kennedy, Adam. Kennedy, Bob. Kennedy, Brickyard Kennedy, John Kent, Jeff Kent, Maury. Kershaw, Clayton Kida, Masao Kilduff, Pete Kimball, Newt Kinkade, Mike.	
Kelleher, John Kellett, Frank Kellett, Frank Kelley, Joe. Kelly, Joe. Kelly, Joe. Kelly, George Kelly, Roberto Kemp, Matt Kendrick, Howie Kennedy, Adam. Kennedy, Bob. Kennedy, Brickyard Kennedy, John Kent, Jeff Kent, Maury. Kershaw, Clayton Kida, Masao Kilduff, Pete Kimball, Newt Kinkade, Mike.	
Kelleher, John. Kellett, Frank Kellett, Frank Kellety, Joe. Kelly, Joe. Kelly, Joe. Kelly, George Kelly, George Kelly, George Kennedy, Matt Kenndrick, Howie Kennedy, Adam. Kennedy, Bob. Kennedy, Brickyard Kennedy, John Kent, Jeff Kent, Maury. Kershaw, Clayton Kida, Masao Kilduff, Pete Kimball, Newt	
Kelleher, John. Kellett, Frank Kellett, Frank Kellett, Joe. Kelly, Joe. Kelly, Joe. Kelly, George Kelly, George Kelly, George Kennedy, Matt Kendrick, Howie Kennedy, Bob. Kennedy, Bob. Kennedy, Brickyard Kennedy, John Kent, Jeff Kent, Maury. Kershaw, Clayton Kida, Masao Kilduff, Pete Kimball, Newt Kinkade, Mike King, Clyde	
Kelleher, John Kellett, Frank Kellett, Frank Kellett, Joe Kelly, Joe Kelly, Joe Kelly, George Kelly, Roberto Kemp, Matt Kendrick, Howie Kennedy, Adam Kennedy, Bob Kennedy, Bob Kennedy, Bob Kennedy, Boh Kennedy, John Kent, Jeff Kent, Maury. Kershaw, Clayton Kida, Masao Kilduff, Pete Kimball, Newt Kinkade, Mike King, Clyde Kinslow. Tom	
Kelleher, John Kellett, Frank Kellett, Frank Kellett, Joe Kelly, Joe Kelly, Joe Kelly, George Kelly, Roberto Kemp, Matt Kendrick, Howie Kennedy, Adam Kennedy, Bob Kennedy, Bob Kennedy, Bob Kennedy, Boh Kennedy, John Kent, Jeff Kent, Maury. Kershaw, Clayton Kida, Masao Kilduff, Pete Kimball, Newt Kinkade, Mike King, Clyde Kinslow. Tom	
Kelleher, John. Kellett, Frank Kellett, Frank Kellett, Joe. Kelly, Joe. Kelly, Joe. Kelly, George Kelly, George Kelly, George Kennedy, Matt. Kendrick, Howie Kennedy, Bob. Kennedy, Brickyard Kennedy, John Kent, Jeff Kent, Maury. Kershaw, Clayton Kida, Masao Kilduff, Pete Kimball, Newt Kinkade, Mike. King, Clyde Kinslow, Tom Kipp, Fred Kirby, Wayre	
Kelleher, John. Kellett, Frank Kellett, Frank Kellett, Joe. Kelly, Joe. Kelly, Joe. Kelly, George Kelly, George Kelly, George Kennedy, Matt. Kendrick, Howie Kennedy, Bob. Kennedy, Brickyard Kennedy, John Kent, Jeff Kent, Maury. Kershaw, Clayton Kida, Masao Kilduff, Pete Kimball, Newt Kinkade, Mike. King, Clyde Kinslow, Tom Kipp, Fred Kirby, Wayre	
Kelleher, John. Kellett, Frank Kellett, Frank Kellett, Joe. Kelly, Joe. Kelly, Joe. Kelly, George Kelly, George Kelly, George Kennedy, Matt. Kendrick, Howie Kennedy, Bob. Kennedy, Brickyard Kennedy, John Kent, Jeff Kent, Maury. Kershaw, Clayton Kida, Masao Kilduff, Pete Kimball, Newt Kinkade, Mike. King, Clyde Kinslow, Tom Kipp, Fred Kirby, Wayre	
Kelleher, John Kellether, John Kellett, Frank. Kellett, Frank. Kellety, Joe Kelly, George. Kelly, George. Kelly, George. Kelly, Roberto. Kemp, Matt. Kendrick, Howie Kennedy, Bob Kennedy, Bob Kennedy, Brickyard Kennedy, Brickyard Kennedy, John Kent, Maury Kershaw, Clayton Kida, Masao Kilduff, Pete. Kimball, Newt Kinkade, Milke King, Clyde Kinslow, Tom Kinslow, Tom Kipp, Fred Kirby, Wayne. Kirkpatrick, Enos. Kitson, Frank	
Kelleher, John. Kellett, Frank Kellett, Frank Kellett, Joe. Kelly, Joe. Kelly, Joe. Kelly, George Kelly, George Kelly, George Kennedy, Matt. Kendrick, Howie Kennedy, Bob. Kennedy, Brickyard Kennedy, John Kent, Jeff Kent, Maury. Kershaw, Clayton Kida, Masao Kilduff, Pete Kimball, Newt Kinkade, Mike. King, Clyde Kinslow, Tom Kipp, Fred Kirby, Wayre	
Kelleher, John. Kelleth, Frank Kelleth, Frank Kelleth, Joe. Kelly, Joe. Kelly, Joe. Kelly, George Kelly, George Kelly, George Kennedy, Bob. Kennedy, Bob. Kennedy, Bob. Kennedy, Brickyard Kennedy, John Kent, Jeff Kent, Maury. Kershaw, Clayton Kida, Masao Kilduff, Pete Kimball, Newt Kinkade, Mike King, Clyde Kinslow, Tom Kipp, Fred Kirby, Wayne Kirkpatrick, Enos Kitson, Frank Kilpoptein, John.	
Kelleher, John. Kelleth, Frank Kelleth, Frank Kelleth, Joe. Kelly, Joe. Kelly, Joe. Kelly, George Kelly, George Kelly, George Kennedy, Bob. Kennedy, Bob. Kennedy, Bob. Kennedy, Brickyard Kennedy, John Kent, Jeff Kent, Maury. Kershaw, Clayton Kida, Masao Kilduff, Pete Kimball, Newt Kinkade, Mike King, Clyde Kinslow, Tom Kipp, Fred Kirby, Wayne Kirkpatrick, Enos Kitson, Frank Kilpoptein, John.	
Kelleher, John. Kelleth, Frank Kelleth, Frank Kelleth, Joe. Kelly, Joe. Kelly, Joe. Kelly, George Kelly, George Kelly, George Kennedy, Matt Kenndrick, Howie Kennedy, Adam. Kennedy, Bob. Kennedy, Brickyard Kennedy, John Kent, Jeff Kent, Maury. Kershaw, Clayton Kida, Masao Kilduff, Pete Kimball, Newt Kinkade, Mike. King, Clyde Kinslow, Tom Kirsphyred K	
Kelleher, John. Kellett, Frank Kellett, Frank Kellet, Joe. Kelly, Joe. Kelly, Joe. Kelly, George Kelly, Roberto Kennedy, Roberto Kennedy, Adam. Kennedy, Bob. Kennedy, Brickyard Kennedy, Brickyard Kennedy, John Kent, Jeff Kent, Maury. Kershaw, Clayton Kirda, Masao Kilduff, Pete Kirnball, Newt Kinkade, Mike. King, Clyde Kinslow, Tom Kipp, Fred Kirby, Wayne Kirkyatrick, Enos Kitson, Frank Klippstein, John Klugman, Joe Klumpp, Elmer	
Kelleher, John. Kellett, Frank Kellett, Frank Kellet, Joe. Kelly, Joe. Kelly, Joe. Kelly, George Kelly, Roberto Kennedy, Roberto Kennedy, Adam. Kennedy, Bob. Kennedy, Brickyard Kennedy, Brickyard Kennedy, John Kent, Jeff Kent, Maury. Kershaw, Clayton Kirda, Masao Kilduff, Pete Kirnball, Newt Kinkade, Mike. King, Clyde Kinslow, Tom Kipp, Fred Kirby, Wayne Kirkyatrick, Enos Kitson, Frank Klippstein, John Klugman, Joe Klumpp, Elmer	
Kelleher, John Kellett, Frank Kellett, Frank Kellett, Frank Kelley, Joe. Kelly, Joe. Kelly, Joe. Kelly, George Kelly, Roberto Kemp, Matt Kendrick, Howie Kennedy, Bob. Kennedy, Brickyard Kennedy, Brickyard Kennedy, Brickyard Kennedy, John Kent, Jeff Kent, Maury, Kershaw, Clayton Kida, Masao Kilduff, Pete Kimball, Newt Kinkade, Mike. King, Clyde Kinslow, Tom Kipp, Fred Kirky, Wayne Kirkyatrick, Enos Kitson, Frank Klippstein, John Klugman, Joe Klumpp, Elmer Knetzer, Elmer Knellet, John Klelletter, Elmer Knelter, Elmer Knellet, John Klelletter, Elmer Knelletter, Elmer Knelletter, Elmer Knelletter, Elmer Knelletter, Limer Knelletter, Elmer Knelletter, Elmer Knelletter, Limer Knelletter, Elmer Knelletter, Limer Knelletter, Elmer Knelletter, Elmer Knelletter, Limer	
Kelleher, John. Kelleth, John. Kelleth, Frank Kelley, Joe. Kelly, Joe. Kelly, Joe. Kelly, George. Kelly, George. Kelly, George. Kennedy, Boberto. Kennedy, Bob. Kennedy, Bob. Kennedy, Bob. Kennedy, Brickyard Kennedy, John Kent, Jeff. Kent, Maury. Kershaw, Clayton Kida, Masao Kilduff, Pete. Kimball, Newt Kinkade, Mike. King, Clyde Kinslow, Tom Kipp, Fred. Kirby, Wayne. Kirkpatrick, Enos Kitson, Frank Klippstein, John. Klugman, Joe Klumpp, Elmer Knelzer, Elmer Knolls, Hub.	
Kelleher, John. Kelleth, John. Kelleth, Frank Kelley, Joe. Kelly, Joe. Kelly, Joe. Kelly, George. Kelly, George. Kelly, George. Kennedy, Boberto. Kennedy, Bob. Kennedy, Bob. Kennedy, Bob. Kennedy, Brickyard Kennedy, John Kent, Jeff. Kent, Maury. Kershaw, Clayton Kida, Masao Kilduff, Pete. Kimball, Newt Kinkade, Mike. King, Clyde Kinslow, Tom Kipp, Fred. Kirby, Wayne. Kirkpatrick, Enos Kitson, Frank Klippstein, John. Klugman, Joe Klumpp, Elmer Knelzer, Elmer Knolls, Hub.	
Kelleher, John. Kelleth, John. Kelleth, Frank Kelley, Joe. Kelly, Joe. Kelly, Joe. Kelly, George. Kelly, George. Kelly, George. Kennedy, Boberto. Kennedy, Bob. Kennedy, Bob. Kennedy, Bob. Kennedy, Brickyard Kennedy, John Kent, Jeff. Kent, Maury. Kershaw, Clayton Kida, Masao Kilduff, Pete. Kimball, Newt Kinkade, Mike. King, Clyde Kinslow, Tom Kipp, Fred. Kirby, Wayne. Kirkpatrick, Enos Kitson, Frank Klippstein, John. Klugman, Joe Klumpp, Elmer Knelzer, Elmer Knolls, Hub.	
Kelleher, John Kellett, Frank Kellett, Frank Kellett, Frank Kelley, Joe. Kelly, Joe. Kelly, Joe. Kelly, George Kelly, Roberto Kemp, Matt Kendrick, Howie Kennedy, Bob. Kennedy, Brickyard Kennedy, Brickyard Kennedy, Brickyard Kennedy, John Kent, Jeff Kent, Maury, Kershaw, Clayton Kida, Masao Kilduff, Pete Kimball, Newt Kinkade, Mike. King, Clyde Kinslow, Tom Kipp, Fred Kirky, Wayne Kirkyatrick, Enos Kitson, Frank Klippstein, John Klugman, Joe Klumpp, Elmer Knetzer, Elmer Knellet, John Klelletter, Elmer Knelter, Elmer Knellet, John Klelletter, Elmer Knelletter, Elmer Knelletter, Elmer Knelletter, Elmer Knelletter, Limer Knelletter, Elmer Knelletter, Elmer Knelletter, Limer Knelletter, Elmer Knelletter, Limer Knelletter, Elmer Knelletter, Elmer Knelletter, Limer	

Konetchy, Ed	1010-21
Korwan, Jim	1894
Kosco, Andy	. 1969-70
Koufax, Sandy	. 1955-66
Kounal Lou	1028-20
Koukalik, Joe Koupal, Lou Koy, Ernie	. 1938-40
Kress, Charlie	1954
Krueger, Bill	. 1987-88
Krueger, Ernie Kreuter, Chad	2000-02
Kruger, Abe	1908
Kruger, Abe Kubenka, Jeff Kuo, Hong-Chih	1998-99
Kuo, Hong-Chih	.2005-11
Kuroda, Hiroki Kustus, Joe	1909
L Labina Olam	1050.00
Labine, Clem LaChance, Candy	1893-98
Lacy, Lee	1972-78
LaGrow, Lerrin	1979
Lamanske, Frank Lamar, Bill.	1935
LaMaster, Wayne	1938
Lamb, Ray	1969-70
Lamb, Ray	77, 83-84
Landreaux, Ken Landrum, Joe	.1981-8/
Landrum, Tito	1987
Lankford, Frank	1998
Larker, NormLaRoche, Andy	.1958-61
Lary, Lyn	1030
Lasorda, Tommy	. 1954-55
Latimer, Tacks	1902
Latos, Mat Lavagetto, Cookie	2015
Lavagetto, Cookie	46-47
Law, Rudy	. 1978, 80
Lazzeri, Tony Leach, Brent	1939
League, Brandon	2012-15
Leard, Bill	1917
Leary, Tim Ledee, Ricky	. 1987-89
Ledee, Ricky Lee, Bob	1067
Lee. Hal	1930
Lee, Leron	.1975-76
Lee, Leron Lee, Zach Lefebvre, Jim	1065-72
Lehman, Ken19	52, 56-57
LeJeune, Larry	1911
LeJohn, Don	1965
Lembo, Steve	1900, 52
Lennox, Ed Leonard, Dutch	. 1933-36
Leonard, Jeffrey Leslie, Sam	1977
Leslie, Sam Lewallyn, Dennis	1075-70
Lewis, Darren	1997
Lewis, Phil	1905-08
Leyritz, Jim	2000
Liberatore, Adam	2007
Lillis, Bob	.1958-61
Lilly, Ted	2010-13
Lima, Jose	2004
Lindblom, Josh Lindsey, Jim	1937
Lindsey, John	2010
Lindstrom, Fred	1936
Link, Jon	2010
Liriano, Nelson Livingston, Mickey Lo Duca, Paul	1951
Lo Duca, Paul	1998-04
Loaiza, Esteban	.2007-08
Loes, Billy 195	2017-18
Lotton Konny	200, 52-56

Loftus, Dick ......1924-25

 Logan, Bob.
 1935

 Lohrman, Bill.
 1943-44

 Lombardi, Ernie
 1931

Lombardi, Vic......1945-47

oney lames	2006-12	McCreedie, Judge1903	Moon, Wally1959-65	Ojeda, Bob1991
oney, James			Moore, Cy	Oliver, Al
.ong, Tom .opes, Davey		McCreery, Tom1901-03	Moore, Dee	
opes, Daveyopes, Al		McDermott, Terry	Moore, Eddie1929-30	Oliver, Nate
opez, Luis		McDonald, James2008-10	Moore, Gary	Olmo, Luis
oretta, Mark		McDougal, John	Moore, Gene	Olson, Gregg2000
oudenslager, Charli		McDowell, Roger1991-94	Moore, Randy 1936-37	Olson, Ivy
ovett, Tom		McElveen, Pryor 1909-11	Moore, Ray 1952-53	O'Mara, Ollie1914
owe, Derek		McFarlan, Dan	Morales, Jose 1982-84	18
ucas, Ray		McFarland, Chappie1906	Moran, Herbie1912-13	O'Neil, Mickey19
ucid, Con	1894-95	McGann, Dan	Morgan, Bobby 1950, 52-53	Onis, Curly19
ugo, Julio	2006	McGee, Jake 2020	Morgan, Eddie	Orengo, Joe
uke, Matt	1998	McGinnity, Joe	Morgan, Mike1989-91	Orosco, Jesse1988, 2001
umley, Harry	1904-10	McGlothin, Pat1949-50	Morrison, Johnny 1929-30	O'Rourke, Frank1917
und, Ďon		McGraw, Bob 1925-27	Morrow, Brandon 2017	Orta, Jorge
uque, Dolf		McGriff, Fred	Moryn, Walt1954-55	Ortega, Phil1960
ux, Gavin		McGuire, Deacon 1899-1901	Moss, Ray1926-31	Ortiz, Ramon2
yons, Barry		McIntyre, Harry1905-09	Mossor, Earl1951	Ortiz, Russ
yttle, Jim	1970	McJames, Doc	Mota, Guillermo2002-04, 2009	Osborne, Tiny
М		McKenna, Kit	Mota, Manny1969-80, 82	Osgood, Charlie1
		McKinstry, Zach 2020-	Moulder, Glen1946	Osoria, Franquelis 2005
AacDougal, Mike		McLane, Ed1907	Mowe, Ray1913	Osteen, Claude 1965
lacGamwell, Ed	1905	McLish, Cal 1944, 46	Mowrey, Mike1916-17	Ostermueller, Fritz 1943
lachado, Manny		McMahon, Sadie 1897	Moylan, Peter2013	Osuna, Al19
lacon, Max		McMakin, John1902	Mueller, Bill2006	Osuna, Antonio 1995-20
laddux, Greg		McManus, Frank1903	Mulholland, Terry2001-02	Outen, Chick1
laddux, Mike		McMichael, Greg1998	Mullen, Billy1923	Owen, Mickey1941
fadlock, Bill	1005 07			
		McMillan, Tommy1908-10	Mullen, Scott	Owens, Red
Madson, Ryan		McMullen, Ken	Mulvey, Joe1895	Ozuna, Pablo20
laeda, Kenta		73-75	Muncy, Max2018-	Р
lagee, Lee		McWeeny, Doug1926-29	Mungo, Van Lingle1931-41	
/lagill, Matt		Medwick, Joe 1940-43, 46	Munns, Les 1934-35	Paciorek, Tom1970
laglie, Sal		Melhuse, Adam2000	Munoz, Mike	Padgett, Don19
lagoon, George		Meloan, Jonathan2007	Munoz, Noe1995	Padilla, Vicente
laholm, Paul		Melton, Rube 1943-44, 46-47	Murch, Simmy1908	Pafko, Andy1951
fails, Duster		Mercado, Orlando 1987	Murphy, Rob1995	Page, Phil
Malay, Charlie		Merkle, Fred1916-17		Palica, Erv1945, 47
			Murray, Eddie	
Maldonado, Candy .		Messersmith, Andy	Murray, Jim	53
falinosky, Tony		1973-75, 79	Myers, Hy1909, 11, 14-22	Palmquist, Ed1960
/lallette, Mal		Metcalfe, Mike1998, 2000	Myers, Rodney2003	Paredes, Edward 201
/lalone, Lew		Meusel, Irish1927	Myrow, Brian2005	Park, Chan Ho1994-2001, 20
Naloney, Billy		Meyer, Benny		Parker, Rick1995
/laloney, Sean		Meyer, Lee	N	Parker, Wes1964
lamaux, Al		Meyer, Russ1953-55	Nahem, Sam1938	Parks, Art
Mancuso, Gus		Meyers, Chief1916-17	Nakamura, Norihiro 2005	Parra, Jose19
Manuel, Charlie		Michael, Gene	Navarro, Dioner2005-06, 2011	Partridge, Jay1927
Manush, Heinie		Mickens, Glenn1953	Naylor, Earl	Pascual, Camilo
/laranville, Rabbit		Mientkiewicz, Doug2009	Neal, Charlie1956-61	Pasley, Kevin1974, 76
Aarichal, Juan		Mikkelsen, Pete 1969-72	Neal, Zach2018	Pastorius, Jim1906
//arquard, Rube		Miksis, Eddie1944, 46-51	Negray, Ron1952, 58	Pattee, Harry19
Marrero, Oreste	1996	Miles, Aaron2011	Negrón, Kristopher 2019	Patterson, Dave1
Marriott, Bill	1926-27	Miles, Don1958	Neidlinger, Jim1990	Patterson, Red2
Marrow, Buck		Miljus, Johnny1917, 20-21	Neis, Bernie 1920-24	Pattison, Jimmy1
Marshall, Doc		Miller, Bob	Nelson, Rocky1952, 56	Paul, Xavier200
Marshall, Mike A				
		Miller, Fred	Nen, Dick	Payne, Harley1896
Aarshall, Mike G		Miller, Hack	Newcombe, Don 1949-51,	Peacock, Johnny1
Martin, Morrie		Miller, John1969	54-58	Peck, Hal1
Martin, Russell		Miller, Justin2010	Newsom, Bobo 1929-30, 42-43	Pederson, Joc 2014
Martin, Tom		Miller, Larry1964	Newton, Doc1901-02	Pederson, Stu19
Martinez, Jesus		Miller, Lemmie	Nicasio, Juan2015	Peña, Alejandro1981
lartinez, Pedro	1992-93	Miller, Otto1910-22	Nichols, Rod	Peña, Angel1998-20
lartinez, Ramon		Miller, Ralph1898	Niedenfuer, Tom1981-87	Peña, Jose1970
lartinez, Ramon E		Miller, Rod	Nitcholas, Otho	Penny, Brad2004
fartinez, Ramon L			Nixon, Al1915-16,18	Peralta, Joel
		Miller, Trever		Peraza, Jose
lasaoka, Onan		Miller, Walt	Nixon, Otis	
lattingly, Earl		Millies, Wally1934	Nomo, Hideo 1995-98, 2002-04	Perconte, Jack
latuszek, Len		Milliken, Bob 1953-54	Nops, Jerry1900	Perez, Antonio 2004
lauch, Gene		Mills, Alan1999-00	Noren, Irv1960	Perez, Carlos1998-20
1aul, Al	1899	Mills, Buster1935	Norman, Fred1970	Perez, Chris2
lauriello, Ralph		Milton, Eric2009	Norris, Bud2016	Perez, Odalis 2002
lauro, Carmen		Minner, Paul 1946, 48-49	North, Bill	Perkins, Charlie1
lay, Dustin		Mitchell, Bobby	Northen, Hub 1911-12	Perranoski, Ron 1961-67
layne, Brent		Mitchell, Clarence 1918-22	Nunez, Jose A2001	Perry, Pat19
			140/102, JUSU A2001	Peterson, Jim1
laza, Luis		Mitchell, Dale1956	0	
1cBean, Alvin		Mitchell, Fred1904-05		Petty, Jesse 1925
1cCabe, Bill		Mitchell, Johnny1924-25	Oates, Johnny1977-79	Pfeffer, Jeff191
AcCann, Gene		Mitchell, Russ 2010-11	O'Brien, Bob1971	Pfister, George
AcCarren, Bill		Mlicki, Dave1998-99	O'Brien, Darby 1890-92	Pfund, Lee1
Carthy, Brandon.		Moeller, Chad2007	O'Brien, John	Phelps, Babe193
Carthy, Jack			Ock, Whitey1935	Phelps, Ed1912
		Moeller, Joe1962, 64,		
	1934-35	66-71	O'Doul, Lefty	Phelps, Ray 1930
		Mohart, George1920-21	Oeltjen, Trent2010-12	Phillips, Jason 20
AcCarthy, Tommy .			Oeschger, Joe	Diagram Miles 1000
AcCarthy, Tommy . AcCarty, Lew	1913-16	Monasterios, Carlos2010		Piazza, Mike1992
AcCarthy, Tommy AcCarty, Lew AcCormick, Mike J.	1913-16	Monasterios, Carlos2010 Monday, Rick1977-84 Mondesi, Raul1993-99	Offerman, Jose1990-95 Ohman, Will2009	Picinich, Val

Pignatano, Joe 1957-60	)
Pinckney, George1890-9	11
Dinarca Ed 107	n
Pipgras, Ed	
Plitt, Norman	7
Podbielan, Bud	2
1 0dblcld11, bdd 1040 0.	_
Podres, Johnny1953-55	ο,
57-66	ร
Podsednik, Scott2010	J
Poffenberger, Boots1939	a
D-III- AI	_
Pollock, AJ2019	-
Polly, Nick193	7
Doolo Ed 100	,
Poole, Ed1904	
Poole, Jim1990	)
Popovich, Paul1968-69	2
ropovicii, raui1800-08	9
Posedel, Bill1938	В
Post, Sam192	
Potter, Dykes1938	В
Pounds, Bill	3
D	_
Powell, Boog	/
Powell Dennis 1985-86	ร
Dowell Doul Dou	_
Powell, Paul Ray	0
Power, Ted	2
Power, Ted       .1981-8:         Pressnell, Tot       .1938-40         Prince, Tom       .1994-98	- -
P165511611, 10t 1936-40	J
Prince, Tom1994-98	В
Proctor, Scott	2
Prokopec, Luke	1
Puig Vasiel 2013-18	8
Dunta Niek	7
Punto, Nick	3
Purdin, John1964-65, 68-69	9
Due Eddie 1004 O	_
Pye, Eddie1994-9	J
Q	
Quantrill, Paul2002-03	z
Quinn, Jack1931-32	2
R	
	_
Rachunok, Steve1940	J
Rackley, Marv1947-49	2
D1:1 0 1000 00	2
Radinsky, Scott1996-98	5
Radtke, Jack	ີ
Radtke, Jack	_
Rayari, Fat	_
Rakow, Ed1960	)
Rakow, Ed	2
D	4
Ramirez, Hanley 2012-14	4
	-
Ramirez Manny 2008-10	ì
Ramirez, Manny	)
Ramirez, Manny2008-10 Ramsdell, Willie1947-48, 50	) )
Ramirez, Manny2008-10 Ramsdell, Willie1947-48, 50	) )
Ramirez, Manny	) ) 5
Ramirez, Manny	) ) 5 7
Ramirez, Manny	0 5 7 0
Ramirez, Manny	5 7 8
Ramirez, Manny	5 7 8
Ramirez, Manny	5 7 8 9
Ramirez, Manny	5 7 8 9
Ramirez, Manny       2008-16         Ramsdell, Willie       1947-48, 56         Ramsey, Mike Jaffrey       198         Ransey, Mike James       198         Randolph, Willie       1989-96         Rath, Gary       1997         Rau, Doug       1972-75         Ravin, Josh       2015-1	0 5 7 0 8 9
Ramirez, Manny.       2008-16         Ramsdell, Willie	0 5 7 0 8 9 7
Ramirez, Manny.       2008-16         Ramsdell, Willie	0 5 7 0 8 9 7
Ramirez, Manny.       2008-16         Ramsdell, Willie	0 5 7 0 8 9 7
Ramirez, Manny       2008-16         Ramsdell, Willie       .1947-48, 50         Ramsey, Mike Jeffrey       .198         Ramsey, Mike James       .198         Randolph, Willie       .1989-90         Rath, Gary       .1927-78         Rau, Doug       .1972-78         Ravin, Josh       .2015-17         Rautzhan, Lance       .1977-78         Reardon, Phil       .1900         Reboulet, Jeff       .2001-03	0 5 7 0 8 9 7 9
Ramirez, Manny.       2008-16         Ramsdell, Willie       1947-48, 50         Ramsey, Mike Jeffrey       198         Ramsey, Mike James       198         Randolph, Willie       1989-90         Rath, Gary.       1999         Rau, Doug.       1972-7         Ravin, Josh.       2015-1         Rautzhan, Lance.       1977-78         Reardon, Phil       1900         Reboulet, Jeff       2001-02         Reddick, Josh.       2016	5 7 5 8 9 7 9 6 2 6
Ramirez, Manny.       2008-16         Ramsdell, Willie       1947-48, 50         Ramsey, Mike Jaffrey       198         Ransey, Mike James       198         Randolph, Willie       1989-90         Rath, Gary.       1999         Rau, Doug.       1972-78         Ravin, Josh.       2015-1         Rautzhan, Lance.       1977-78         Reardon, Phil       900         Reboulet, Jeff       2001-0         Reddick, Josh       2016         Redmond, Harry.       1908	5 7 0 8 9 7 9 6 2 6 9
Ramirez, Manny.       2008-16         Ramsdell, Willie       1947-48, 50         Ramsey, Mike Jaffrey       198         Ransey, Mike James       198         Randolph, Willie       1989-90         Rath, Gary.       1999         Rau, Doug.       1972-78         Ravin, Josh.       2015-1         Rautzhan, Lance.       1977-78         Reardon, Phil       900         Reboulet, Jeff       2001-0         Reddick, Josh       2016         Redmond, Harry.       1908	5 7 0 8 9 7 9 6 2 6 9
Ramirez, Manny.     2008-16       Ramsdell, Willie     1947-48, 50       Ramsey, Mike Jeffrey     1981       Ramsey, Mike Jeffrey     1982       Randolph, Willie     1989-90       Rath, Gary.     1992       Rau, Doug.     1972-78       Ravin, Josh     2015-1       Rautzhan, Lance.     1977-78       Reardon, Phil     900       Reboulet, Jeff     2001-0       Reddick, Josh     2016       Redmond, Harry     1908       Reed, Howie     1964-8	7 7 8 9 7 9 6 2 6 9 6
Ramirez, Manny.     2008-16       Ramsdell, Willie     1947-48, 50       Ramsey, Mike Jeffrey     1981       Ramsey, Mike Jeffrey     1982       Randolph, Willie     1989-90       Rath, Gary.     1992       Rau, Doug.     1972-78       Ravin, Josh     2015-1       Rautzhan, Lance.     1977-78       Reardon, Phil     900       Reboulet, Jeff     2001-0       Reddick, Josh     2016       Redmond, Harry     1908       Reed, Howie     1964-8	7 7 8 9 7 9 6 2 6 9 6
Ramirez, Manny.     2008-16       Ramsdell, Willie     1947-48, 50       Ramsey, Mike Jeffrey     1981       Ramsey, Mike Jeffrey     1982       Randolph, Willie     1989-90       Rath, Gary.     1992       Rau, Doug.     1972-78       Ravin, Josh     2015-1       Rautzhan, Lance.     1977-78       Reardon, Phil     900       Reboulet, Jeff     2001-0       Reddick, Josh     2016       Redmond, Harry     1908       Reed, Howie     1964-8	7 7 8 9 7 9 6 2 6 9 6
Ramirez, Manny.       2008-16         Ramsdell, Willie       1947-48, 50         Ramsey, Mike Jaffrey       1988         Randolph, Willie       1989-90         Rath, Gary.       1999         Rau, Doug.       1972-78         Ravin, Josh.       2015-1         Rautzhan, Lance.       1977-78         Reardon, Phil       1907-78         Reddick, Josh.       2016         Reddick, Josh.       2010         Redmond, Harry.       1908-90         Reed, Howie       1964-64         Reed, Jody.       1993         Reese, Pee Wee       1940-78	0 5 7 7 8 9 7 9 8 9 8 9 8 9 8 9 8 9 8 9 8 9
Ramirez, Manny.       2008-16         Ramsdell, Willie       1947-48, 50         Ramsey, Mike Jeffrey       198         Ramsey, Mike Jeffrey       198         Randolph, Willie       1989-90         Rath, Gary.       199         Rau, Doug.       1972-78         Ravin, Josh       2015-17         Rautzhan, Lance.       1977-78         Reardon, Phil       1900         Reboulet, Jeff       2001-02         Reddick, Josh       2016         Reddick, Josh       2016         Read, Howie       1904         Reed, Jody       198         Reese, Pee Wee       1940-42         46-51       46-51	0 0 5 7 0 8 9 7 9 6 2 6 9 6 3 2 8
Ramirez, Manny.       2008-16         Ramsdell, Willie       1947-48, 50         Ramsey, Mike Jeffrey       198         Ramsey, Mike Jeffrey       198         Randolph, Willie       1989-90         Rath, Gary.       199         Rau, Doug.       1972-78         Ravin, Josh       2015-17         Rautzhan, Lance.       1977-78         Reardon, Phil       1900         Reboulet, Jeff       2001-02         Reddick, Josh       2016         Reddick, Josh       2016         Read, Howie       1904         Reed, Jody       198         Reese, Pee Wee       1940-42         46-51       46-51	0 0 5 7 0 8 9 7 9 6 2 6 9 6 3 2 8
Ramirez, Manny. 2008-16 Ramsdell, Willie 1947-48, 50 Ramsey, Mike Jeffrey 1981 Ramsey, Mike James 1988 Ramdolph, Willie 1989-96 Rath, Gary 1992 Rau, Doug 1972-76 Ravin, Josh 2015-17 Rautzhan, Lance 1977-76 Reardon, Phil 1900 Redoulet, Jeff 2001-07 Reddick, Josh 2016 Redmond, Harry 1908 Reed, Howie 1964-66 Reed, Jody 1993 Reese, Pee Wee 1940-42 46-55 Regan, Phil 1996-66 Regain, Phil 1996-66	0057089796269632,8884
Ramirez, Manny. 2008-16 Ramsdell, Willie 1947-48, 50 Ramsey, Mike Jeffrey 1981 Ramsey, Mike James 1988 Ramdolph, Willie 1989-96 Rath, Gary 1992 Rau, Doug 1972-76 Ravin, Josh 2015-17 Rautzhan, Lance 1977-76 Reardon, Phil 1900 Redoulet, Jeff 2001-07 Reddick, Josh 2016 Redmond, Harry 1908 Reed, Howie 1964-66 Reed, Jody 1993 Reese, Pee Wee 1940-42 46-55 Regan, Phil 1996-66 Regain, Phil 1996-66	0057089796269632,8884
Ramirez, Manny. 2008-16 Ramsdell, Willie 1947-48, 50 Ramsey, Mike Jeffrey 1981 Ramsey, Mike Jeffrey 1988 Ramdolph, Willie 1989-96 Rath, Gary 1998 Rau, Doug 1972-78 Ravin, Josh 2015-17 Rautzhan, Lance 1977-78 Reardon, Phil 1900 Reboullet, Jeff 2001-00. Reddick, Josh 2016 Reddick, Josh 2016 Reddmond, Harry 1905 Reed, Howie 1964-66 Reed, Jody 1999 Reese, Pee Wee 1940-42 46-56 Regan, Phil 1966-66 Reidy, Bill 1899, 1903-0	0057089796269632,8845
Ramirez, Manny. 2008-16 Ramsdell, Willie 1947-48, 50 Ramsey, Mike Jeffrey 1988 Randolph, Willie 1989-90 Rath, Gary 1999 Rau, Doug 1972-78 Ravin, Josh 2015-17 Raviran, Lance 1977-77 Reardon, Phil 1900 Reboulet, Jeff 2001-07 Reddick, Josh 2016 Reddick, Josh 2016 Reddick, Josh 2016 Redd, Howie 1964-66 Redd, Jody 1993 Reese, Pee Wee 1940-42 Regan, Phil 1966-66 Reidy, Bill 1899, 1903-0-0 Reis, Bobby 1931-32, 33 Reiser, Pete 1940-42, 46-44	0057089796269632688458
Ramirez, Manny. 2008-16 Ramsdell, Willie 1947-48, 50 Ramsey, Mike Jeffrey 1981 Ramsey, Mike James 1988 Ramdolph, Willie 1989-96 Rath, Gary 1992 Rau, Doug 1972-78 Ravin, Josh 2015-1 Rautzhan, Lance 1977-78 Reardon, Phil 1900 Reboulet, Jeff 2001-00 Reddick, Josh 2016 Redmond, Harry 1908 Reed, Howie 1964-66 Reed, Jody 1994 Rese, Pee Wee 1940-42 A6-55 Regan, Phil 1899, 1903-00 Reid, Bill 1899, 1903-00 Reis, Bobby 1931-32, 38 Reiser, Pete 1940-42, 46-48 Reisling, Doc 19040-42, 46-48	0057089796269632884585
Ramirez, Manny. 2008-16 Ramsdell, Willie 1947-48, 50 Ramsey, Mike Jeffrey 1981 Ramsey, Mike James 1988 Ramdolph, Willie 1989-96 Rath, Gary 1992 Rau, Doug 1972-78 Ravin, Josh 2015-1 Rautzhan, Lance 1977-78 Reardon, Phil 1900 Reboulet, Jeff 2001-00 Reddick, Josh 2016 Redmond, Harry 1908 Reed, Howie 1964-66 Reed, Jody 1994 Rese, Pee Wee 1940-42 A6-55 Regan, Phil 1899, 1903-00 Reid, Bill 1899, 1903-00 Reis, Bobby 1931-32, 38 Reiser, Pete 1940-42, 46-48 Reisling, Doc 19040-42, 46-48	0057089796269632884585
Ramirez, Manny. 2008-16 Ramsdell, Willie 1947-48, 50 Ramsey, Mike Jeffrey 1981 Ramsey, Mike Jeffrey 1982 Ramsey, Mike James 1988 Randolph, Willie 1989-91 Rath, Gary 1993 Rau, Doug 1972-78 Ravin, Josh 2015-17 Rautzhan, Lance 1977-78 Reardon, Phil 1900 Reboullet, Jeff 2001-02 Reddick, Josh 2016 Reddick, Josh 2016 Reddmond, Harry 1905 Reed, Howie 1964-64 Reed, Jody 1993 Reese, Pee Wee 1940-42 46-55 Regan, Phil 1966-66 Reidy, Bill 1899, 1903-0 Reis, Bobby 1931-32, 33 Reiser, Pete 1940-42, 46-44 Reisling, Doc 1904-01 Repko, Jason 2005-0	0057089796269632,8845859
Ramirez, Manny. 2008-16 Ramsdell, Willie 1947-48, 50 Ramsey, Mike Jeffrey 1981 Ramsey, Mike Jeffrey 1982 Ramsey, Mike James 1988 Randolph, Willie 1989-91 Rath, Gary 1993 Rau, Doug 1972-78 Ravin, Josh 2015-17 Rautzhan, Lance 1977-78 Reardon, Phil 1900 Reboullet, Jeff 2001-02 Reddick, Josh 2016 Reddick, Josh 2016 Reddmond, Harry 1905 Reed, Howie 1964-64 Reed, Jody 1993 Reese, Pee Wee 1940-42 46-55 Regan, Phil 1966-66 Reidy, Bill 1899, 1903-0 Reis, Bobby 1931-32, 33 Reiser, Pete 1940-42, 46-44 Reisling, Doc 1904-01 Repko, Jason 2005-0	0057089796269632,8845859
Ramirez, Manny. 2008-16 Ramsdell, Willie 1947-48, 50 Ramsey, Mike Jeffrey 1988 Randolph, Willie 1989-90 Rath, Gary 1999 Rau, Doug 1972-78 Ravin, Josh 2015-17 Raviran, Lance 1977-77 Reardon, Phil 1900 Reboulet, Jeff 2001-07 Reddick, Josh 2016 Reddick, Josh 2016 Reddick, Josh 2016 Redd, Harry 1900 Reed, Howie 1964-66 Reidy, Bill 1899, 1903-08 Regan, Phil 1966-66 Reidy, Bill 1899, 1903-08 Reise, Pete 1940-42, 46-44 Reisling, Doc 1904-04 Republik, Rip 1905-06 Repoly, Jason 2005-06 Republik, Rip 1950-66	0057089796269632,88458590
Ramirez, Manny. 2008-16 Ramsdell, Willie 1947-48, 50 Ramsey, Mike Jeffrey 1983 Ramsey, Mike Jeffrey 1984 Ramsey, Mike James 1989-06 Rath, Gary 1994 Rau, Doug 1972-78 Ravin, Josh 2015-17 Rautzhan, Lance 1977-78 Reardon, Phil 1900 Redoulet, Jeff 2001-07 Reddick, Josh 2016 Redmond, Harry 1900 Redd, Howie 1964-66 Reed, Jody 1994 Reese, Pee Wee 1940-42, 46-45 Regan, Phil 1966-61 Reidy, Bill 1899, 1903-0-0, Reis, Bobby 1931-32, 33 Reiser, Pete 1940-42, 46-48 Reisling, Doc 1904-0 Repko, Jason 2005-05 Repulski, Rip 1959-60 Repulski, Rip 1959-60 Repulski, Rip 1959-60	0057089796269632,884585904
Ramirez, Manny. 2008-16 Ramsdell, Willie 1947-48, 50 Ramsey, Mike Jeffrey 1981 Ramsey, Mike Jeffrey 1988 Randolph, Willie 1989-90 Raut, Gary 1998 Raut, Doug 1972-78 Ravin, Josh 2015-17 Rautzhan, Lance 1977-78 Reardon, Phil 1900 Reboullet, Jeff 2001-07 Reddick, Josh 2016 Reddmond, Harry 1900 Redd, Howie 1964-64 Reed, Jody 1993 Reese, Pee Wee 1940-42 Regan, Phil 1899 1903-00 Reis, Bobby 1931-32, 33 Reiser, Pete 1940-42, 46-44 Reisling, Doc 1904-01 Repko, Jason 2005-06 Repulski, Rip 1959-66 Reulbach, Ed 1913-1-1 Reuss, Jerry 1979-8	0057089796269632,8845859047
Ramirez, Manny. 2008-16 Ramsdell, Willie 1947-48, 50 Ramsey, Mike Jeffrey 1988 Randolph, Willie 1989-90 Rath, Gary 1998 Rau, Doug 1972-78 Revin, Josh 2015-17 Revin, Josh 2015-17 Reardon, Phil 1906 Reboulet, Jeff 2001-07 Reddick, Josh 2011 Redmond, Harry 1908 Reed, Howie 1964-66 Reed, Jody 1999 Reese, Pee Wee 1940-42 Repulski, Bill 1899, 1903-0-07 Reise, Bobby 1951-52, 31 Reiser, Pete 1940-42, 46-44 Reisling, Doc 1940-42, 46-44 Reisling, Doc 1940-42, 46-44 Reisling, Doc 1940-40, 1940-60 Repulski, Rip 1959-66 Reulbach, Ed 1913-1- Reuss, Jerry 1979-8 Reves, Al 2000-0	0057089796269632,88458590471
Ramirez, Manny. 2008-16 Ramsdell, Willie 1947-48, 50 Ramsey, Mike Jeffrey 1988 Randolph, Willie 1989-90 Rath, Gary 1998 Rau, Doug 1972-78 Revin, Josh 2015-17 Revin, Josh 2015-17 Reardon, Phil 1906 Reboulet, Jeff 2001-07 Reddick, Josh 2011 Redmond, Harry 1908 Reed, Howie 1964-66 Reed, Jody 1999 Reese, Pee Wee 1940-42 Repulski, Bill 1899, 1903-0-07 Reise, Bobby 1951-52, 31 Reiser, Pete 1940-42, 46-44 Reisling, Doc 1940-42, 46-44 Reisling, Doc 1940-42, 46-44 Reisling, Doc 1940-40, 1940-60 Repulski, Rip 1959-66 Reulbach, Ed 1913-1- Reuss, Jerry 1979-8 Reves, Al 2000-0	0057089796269632,88458590471
Ramirez, Manny. 2008-16 Ramsdell, Willie 1947-48, 50 Ramsey, Mike Jeffrey 1983 Ramsey, Mike Jeffrey 1988 Ramdolph, Willie 1989-96 Rath, Gary 1998 Rau, Doug 1972-78 Ravin, Josh 2015-17 Rautzhan, Lance 1977-78 Reardon, Phil 1900 Reboulet, Jeff 2001-07 Reddick, Josh 2016 Redmond, Harry 1908 Reed, Howie 1964-66 Reed, Jody 1998 Reese, Pee Wee 1940-42 A6-55 Regan, Phil 1966-68 Reidy, Bill 1899, 1903-0-0 Reis, Bobby 1931-32, 33 Reiser, Pete 1940-42, 46-44 Reisling, Doc 1904-0-0 Repulski, Rip 1959-66 Repulski, Rip 1959-66 Reulbach, Ed 1913-1-1 Reuss, Jerry 1979-8 Reyes, Al 2000-0 Reyes, Dennis 1997-8	0057089796269632,884585904718
Ramirez, Manny. 2008-16 Ramsdell, Willie 1947-48, 50 Ramsey, Mike Jeffrey 1983 Ramsey, Mike Jeffrey 1988 Ramdolph, Willie 1989-96 Rath, Gary 1998 Rau, Doug 1972-78 Ravin, Josh 2015-17 Rautzhan, Lance 1977-78 Reardon, Phil 1900 Reboulet, Jeff 2001-07 Reddick, Josh 2016 Redmond, Harry 1908 Reed, Howie 1964-66 Reed, Jody 1998 Reese, Pee Wee 1940-42 A6-55 Regan, Phil 1966-68 Reidy, Bill 1899, 1903-0-0 Reis, Bobby 1931-32, 33 Reiser, Pete 1940-42, 46-44 Reisling, Doc 1904-0-0 Repulski, Rip 1959-66 Repulski, Rip 1959-66 Reulbach, Ed 1913-1-1 Reuss, Jerry 1979-8 Reyes, Al 2000-0 Reyes, Dennis 1997-8	0057089796269632,884585904718
Ramirez, Manny. 2008-16 Ramsdell, Willie 1947-48, 50 Ramsey, Mike Jeffrey 1981 Ramsey, Mike Jeffrey 1982 Randolph, Willie 1989-90 Raut, Gary 1999 Rau, Doug 1972-78 Ravin, Josh 2015-17 Rautzhan, Lance 1977-78 Reardon, Phil 1900 Reboulet, Jeff 2001-07 Reddick, Josh 2016 Reddick, Josh 2016 Reddick, Josh 2016 Reddick, Josh 2018 Rede, Jody 1993 Rese, Pee Wee 1940-42 Rese, Pee Wee 1940-42 Rese, Pee Wee 1940-42 Rese, Pee Wee 1940-42 Reis, Bobby 1963-66 Reidy, Bill 1899, 1903-0 Reis, Bobby 1931-32 Reiser, Pete 1940-42, 46-44 Reisling, Doc 1904-01 Repko, Jason 2005-06 Repulski, Rip 1959-66 Reulbach, Ed 1913-1 Reuss, Jerry 1979-8 Reyes, Al 2000-0 Reyes, Dennis 1997-98 Reyes, Gilberto 1983-8	0057089796269632,8845859047185,
Ramirez, Manny. 2008-16 Ramsdell, Willie 1947-48, 50 Ramsey, Mike Jeffrey 1988 Randolph, Willie 1989-90 Rath, Gary 1999 Rau, Doug 1972-78 Ravin, Josh 2015-17 Raviran, Lance 1977-77 Reardon, Phil 1900 Reboulet, Jeff 2001-07 Reddick, Josh 2016 Redmond, Harry 1900 Reed, Howie 1964-60 Reed, Jody 1993 Reese, Pee Wee 1940-42 Regan, Phil 1968-66 Reidy, Bill 1899, 1903-00 Reis, Bobby 1931-32, 33 Reiser, Pete 1940-42, 46-44 Reisling, Doc 1904-01 Repko, Jason 2005-05 Repulski, Rip 1959-66 Reulbach, Ed 1913-14 Reuss, Jerry 1979-8 Reyes, Al 2000-0 Reyes, Dennis 1997-98 Reyes, Gilberto 1983-85	0057089796269632,8845859047185,8
Ramirez, Manny. 2008-16 Ramsdell, Willie 1947-48, 50 Ramsey, Mike Jeffrey 1981 Ramsey, Mike Jeffrey 1988 Ramdolph, Willie 1989-96 Rath, Gary 1998 Rau, Doug 1972-78 Ravin, Josh 2015-17 Rautzhan, Lance 1977-78 Reardon, Phil 1900 Reboulet, Jeff 2001-07 Reddick, Josh 2016 Redmond, Harry 1908 Red, Howie 1964-66 Red, Jody 1998 Reese, Pee Wee 1940-42 Af6-55 Regan, Phil 1966-68 Reddy, Bill 1899, 1903-0-0 Reis, Bobby 1931-32, 33 Reiser, Pete 1940-42, 46-48 Reisling, Doc 1904-0-0 Repulski, Rip 1959-66 Repulski, Rip 1959-66 Reulbach, Ed 1913-1. Reuss, Jerry 1979-8 Reyes, Al 2000-0 Reyes, Dennis 1997-9 Reyes, Gilberto 1983-86 Reynolds, R.J 1983-86 Reynolds, R.J 1983-86	00570897962696328845859047185855
Ramirez, Manny. 2008-16 Ramsdell, Willie 1947-48, 50 Ramsey, Mike Jeffrey 1988 Randolph, Willie 1989-90 Rath, Gary 1999 Rau, Doug 1972-78 Ravin, Josh 2015-17 Raviran, Lance 1977-77 Reardon, Phil 1900 Reboulet, Jeff 2001-01 Reddick, Josh 2016 Reddick, Josh 2017 Read, Howie 1964-66 Redd, Jody 1990 Reese, Pee Wee 1940-42 Regan, Phil 1969-66 Reidy, Bill 1899, 1903-00 Reis, Bobby 1931-32 Reiser, Pete 1940-42, 46-46 Reisling, Doc 1904-04 Rejson, Jason 2005-06 Repulski, Rip 1959-66 Reulbach, Ed 1913-14 Reuss, Jerry 1979-86 Reyes, Al 2000-0 Reyes, Bennis 1997-98 Reyes, Gilberto 1983-88 Reynolds, R.J 1983-88 Reynolds, R.J 1983-88 Reynolds, R.J 1983-88 Relynolds, R.J 1983-88	0057089796269632884585904711858859
Ramirez, Manny. 2008-16 Ramsdell, Willie 1947-48, 50 Ramsey, Mike Jeffrey 1988 Randolph, Willie 1989-90 Rath, Gary 1999 Rau, Doug 1972-78 Ravin, Josh 2015-17 Raviran, Lance 1977-77 Reardon, Phil 1900 Reboulet, Jeff 2001-01 Reddick, Josh 2016 Reddick, Josh 2017 Read, Howie 1964-66 Redd, Jody 1990 Reese, Pee Wee 1940-42 Regan, Phil 1969-66 Reidy, Bill 1899, 1903-00 Reis, Bobby 1931-32 Reiser, Pete 1940-42, 46-46 Reisling, Doc 1904-04 Rejson, Jason 2005-06 Repulski, Rip 1959-66 Reulbach, Ed 1913-14 Reuss, Jerry 1979-86 Reyes, Al 2000-0 Reyes, Bennis 1997-98 Reyes, Gilberto 1983-88 Reynolds, R.J 1983-88 Reynolds, R.J 1983-88 Reynolds, R.J 1983-88 Relynolds, R.J 1983-88	0057089796269632884585904711858859
Ramirez, Manny. 2008-16 Ramsdell, Willie 1947-48, 50 Ramsey, Mike Jeffrey 1988 Randolph, Willie 1989-90 Rath, Gary 1999 Rau, Doug 1972-78 Ravin, Josh 2015-17 Raviran, Lance 1977-77 Reardon, Phil 1900 Reboulet, Jeff 2001-07 Reddick, Josh 2016 Reddick, Josh 2016 Reddick, Josh 2016 Reddick, Josh 2016 Redd, Howie 1964-66 Reidy, Bill 1899, 1903-08 Reese, Pee Wee 1940-42 Rejan, Phil 1966-66 Reidy, Bill 1899, 1903-08 Reiser, Pete 1940-42, 46-44 Reisling, Doc 1904-04 Repko, Jason 2005-05 Repulski, Rip 1959-66 Reulbach, Ed 1913-14 Reuss, Jerry 1979-8 Reyes, Al 2000-0 Reyes, Dennis 1997-98 Reyes, Gilberto 1983-88 Reynolds, R.J 1983-88 Reynolds, R.J 1983-88 Reynolds, R.J 1983-81 Rhiel, Billy 1925 Rhoden, Rick 1974-78	00570897962696328845859047185,8598
Ramirez, Manny. 2008-16 Ramsdell, Willie 1947-48, 50 Ramsey, Mike Jeffrey 1981 Ramsey, Mike Jeffrey 1982 Ramsey, Mike Jeffrey 1989-96 Rath, Gary 1989-97 Rau, Doug 1972-78 Ravin, Josh 2015-17 Rautzhan, Lance 1977-78 Reardon, Phil 1900 Reboulet, Jeff 2001-07 Reddick, Josh 2016 Reddick, Josh 1966 Red, Jody 1968 Red, Jody 1968 Regan, Phil 1966-68 Reidy, Bill 1899, 1903-0 Rejs, Bobby 1931-32, 33 Reiser, Pete 1940-42, 46-44 Reisling, Doc 1904-01 Repko, Jason 2005-00 Repulski, Rip 1959-68 Reyes, Al 2000-0 Reyes, Dennis 1997-8 Reyes, Al 2000-0 Reyes, Gilberto 1983-85 87-81 Reynolds, R.J 1983-85 Reynolds, RJ 1983-85 Reynolds, RJ 1983-85 Reichards, Paul 1974-77 Richards, Paul 1931-1933	0057089796269632884585904718585982
Ramirez, Manny. 2008-16 Ramsdell, Willie 1947-48, 50 Ramsey, Mike Jeffrey 1981 Ramsey, Mike Jeffrey 1982 Ramsey, Mike Jeffrey 1989-96 Rath, Gary 1989-97 Rau, Doug 1972-78 Ravin, Josh 2015-17 Rautzhan, Lance 1977-78 Reardon, Phil 1900 Reboulet, Jeff 2001-07 Reddick, Josh 2016 Reddick, Josh 1966 Red, Jody 1968 Red, Jody 1968 Regan, Phil 1966-68 Reidy, Bill 1899, 1903-0 Rejs, Bobby 1931-32, 33 Reiser, Pete 1940-42, 46-44 Reisling, Doc 1904-01 Repko, Jason 2005-00 Repulski, Rip 1959-68 Reyes, Al 2000-0 Reyes, Dennis 1997-8 Reyes, Al 2000-0 Reyes, Gilberto 1983-85 87-81 Reynolds, R.J 1983-85 Reynolds, RJ 1983-85 Reynolds, RJ 1983-85 Reichards, Paul 1974-77 Richards, Paul 1931-1933	0057089796269632884585904718585982
Ramirez, Manny. 2008-16 Ramsdell, Willie 1947-48, 50 Ramsey, Mike Jeffrey 1981 Ramsey, Mike Jeffrey 1982 Ramsey, Mike Jeffrey 1989-96 Rath, Gary 1989-97 Rau, Doug 1972-78 Ravin, Josh 2015-17 Rautzhan, Lance 1977-78 Reardon, Phil 1900 Reboulet, Jeff 2001-07 Reddick, Josh 2016 Reddick, Josh 1966 Red, Jody 1968 Red, Jody 1968 Regan, Phil 1966-68 Reidy, Bill 1899, 1903-0 Rejs, Bobby 1931-32, 33 Reiser, Pete 1940-42, 46-44 Reisling, Doc 1904-01 Repko, Jason 2005-00 Repulski, Rip 1959-68 Reyes, Al 2000-0 Reyes, Dennis 1997-8 Reyes, Al 2000-0 Reyes, Gilberto 1983-85 87-81 Reynolds, R.J 1983-85 Reynolds, RJ 1983-85 Reynolds, RJ 1983-85 Reichards, Paul 1974-77 Richards, Paul 1931-1933	0057089796269632884585904718585982
Ramirez, Manny. 2008-16 Ramsdell, Willie 1947-48, 50 Ramsey, Mike Jeffrey 1981 Ramsey, Mike Jeffrey 1982 Ramsey, Mike James 1989 Randolph, Willie 1989-90 Rath, Gary 1998 Rau, Doug 1972-78 Ravin, Josh 2015-17 Rautzhan, Lance 1977-78 Reardon, Phil 1900 Redoulet, Jeff 2001-07 Reddick, Josh 2016 Redmond, Harry 1900 Redd, Howie 1964-66 Reed, Jody 1993 Reese, Pee Wee 1940-42 Regan, Phil 1966-66 Reed, Jody 1989 Reise, Pete 1940-42, 46-48 Reisling, Doc 1994-04 Repko, Jason 2005-06 Repulski, Rip 1959-66 Repulski, Rip 1959-66 Reyes, Al 2000-0 Reyes, Dennis 1997-8 Reyes, Gilberto 1983-86 Reynolds, R.J 1983-86 Rhoden, Rick 1974-77 Richards, Paul 1933 Richert, Pete 1962-64, 72-77 Richardson, Danny 1893 Richert, Pete 1962-64, 72-77 Richards, Paul 196	005708979626963288458590471858598233
Ramirez, Manny. 2008-16 Ramsdell, Willie 1947-48, 50 Ramsey, Mike Jeffrey 1981 Ramsey, Mike Jeffrey 1982 Ramsey, Mike James 1989 Randolph, Willie 1989-90 Rath, Gary 1998 Rau, Doug 1972-78 Ravin, Josh 2015-17 Rautzhan, Lance 1977-78 Reardon, Phil 1900 Redoulet, Jeff 2001-07 Reddick, Josh 2016 Redmond, Harry 1900 Redd, Howie 1964-66 Reed, Jody 1993 Reese, Pee Wee 1940-42 Regan, Phil 1966-66 Reed, Jody 1989 Reise, Pete 1940-42, 46-48 Reisling, Doc 1994-04 Repko, Jason 2005-06 Repulski, Rip 1959-66 Repulski, Rip 1959-66 Reyes, Al 2000-0 Reyes, Dennis 1997-8 Reyes, Gilberto 1983-86 Reynolds, R.J 1983-86 Rhoden, Rick 1974-77 Richards, Paul 1933 Richert, Pete 1962-64, 72-77 Richardson, Danny 1893 Richert, Pete 1962-64, 72-77 Richards, Paul 196	005708979626963288458590471858598233
Ramirez, Manny. 2008-16 Ramsdell, Willie 1947-48, 50 Ramsey, Mike Jeffrey 1981 Ramsey, Mike Jeffrey 1982 Ramsey, Mike James 1989 Randolph, Willie 1989-90 Rath, Gary 1998 Rau, Doug 1972-78 Ravin, Josh 2015-17 Rautzhan, Lance 1977-78 Reardon, Phil 1900 Redoulet, Jeff 2001-07 Reddick, Josh 2016 Redmond, Harry 1900 Redd, Howie 1964-66 Reed, Jody 1993 Reese, Pee Wee 1940-42 Regan, Phil 1966-66 Reed, Jody 1989 Reise, Pete 1940-42, 46-48 Reisling, Doc 1994-04 Repko, Jason 2005-06 Repulski, Rip 1959-66 Repulski, Rip 1959-66 Reyes, Al 2000-0 Reyes, Dennis 1997-8 Reyes, Gilberto 1983-86 Reynolds, R.J 1983-86 Rhoden, Rick 1974-77 Richards, Paul 1933 Richert, Pete 1962-64, 72-77 Richardson, Danny 1893 Richert, Pete 1962-64, 72-77 Richards, Paul 196	005708979626963288458590471858598233
Ramirez, Manny. 2008-16 Ramsdell, Willie 1947-48, 50 Ramsey, Mike Jeffrey 1988 Ramdolph, Willie 1989-90 Rath, Gary 1999 Rau, Doug 1972-78 Ravin, Josh 2015-17 Rautzhan, Lance 1977-77 Reardon, Phil 1900 Reboulet, Jeff 2001-07 Reddick, Josh 2016 Reddick, Josh 1990 Rese, Pee Wee 1940-42 Rese, Pee Wee 1940-42 Rese, Pee Wee 1940-42 Reis, Bobby 1931-32, 32 Reiser, Pete 1940-42, 46-48 Reisling, Doc 1904-01 Repko, Jason 2005-05 Repulski, Rip 1959-66 Reulbach, Ed 1913-1- Reuss, Jerry 1979-8 Reyes, Gilberto 1983-8 Reyes, Gilberto 1983-8 Reynolds, R.J 1983-8 Rhiel, Billy 1983-8 Rhiel, Billy 1922 Rhoden, Rick 1974-7 Richardson, Danny 193 Richardson, Danny 193 Richert, Pete 1962-64, 72-7 Riconda, Harry 1921 Riggert, Joe 1911	005570897796269632,8884558590471185,855982233884
Ramirez, Manny. 2008-16 Ramsdell, Willie 1947-48, 50 Ramsey, Mike Jeffrey 1988 Ramdolph, Willie 1989-90 Rath, Gary 1999 Rau, Doug 1972-78 Ravin, Josh 2015-17 Rautzhan, Lance 1977-77 Reardon, Phil 1900 Reboulet, Jeff 2001-07 Reddick, Josh 2016 Reddick, Josh 1990 Rese, Pee Wee 1940-42 Rese, Pee Wee 1940-42 Rese, Pee Wee 1940-42 Reis, Bobby 1931-32, 32 Reiser, Pete 1940-42, 46-48 Reisling, Doc 1904-01 Repko, Jason 2005-05 Repulski, Rip 1959-66 Reulbach, Ed 1913-1- Reuss, Jerry 1979-8 Reyes, Gilberto 1983-8 Reyes, Gilberto 1983-8 Reynolds, R.J 1983-8 Rhiel, Billy 1983-8 Rhiel, Billy 1922 Rhoden, Rick 1974-7 Richardson, Danny 193 Richardson, Danny 193 Richert, Pete 1962-64, 72-7 Riconda, Harry 1921 Riggert, Joe 1911	005570897796269632,8884558590471185,855982233884
Ramirez, Manny. 2008-16 Ramsdell, Willie 1947-48, 50 Ramsey, Mike Jeffrey 1988 Ramdolph, Willie 1989-90 Rath, Gary 1999 Rau, Doug 1972-78 Ravin, Josh 2015-17 Rautzhan, Lance 1977-77 Reardon, Phil 1900 Reboulet, Jeff 2001-07 Reddick, Josh 2016 Reddick, Josh 1990 Rese, Pee Wee 1940-42 Rese, Pee Wee 1940-42 Rese, Pee Wee 1940-42 Reis, Bobby 1931-32, 32 Reiser, Pete 1940-42, 46-48 Reisling, Doc 1904-01 Repko, Jason 2005-05 Repulski, Rip 1959-66 Reulbach, Ed 1913-1- Reuss, Jerry 1979-8 Reyes, Gilberto 1983-8 Reyes, Gilberto 1983-8 Reynolds, R.J 1983-8 Rhiel, Billy 1983-8 Rhiel, Billy 1922 Rhoden, Rick 1974-7 Richardson, Danny 193 Richardson, Danny 193 Richert, Pete 1962-64, 72-7 Riconda, Harry 1921 Riggert, Joe 1911	005570897796269632,8884558590471185,855982233884
Ramirez, Manny. 2008-16 Ramsdell, Willie 1947-48, 50 Ramsey, Mike Jeffrey 1981 Ramsey, Mike Jeffrey 1982 Ramsey, Mike James 1988 Randolph, Willie 1989-90 Rau, Doug 1972-78 Ravin, Josh 2015-17 Rautzhan, Lance 1977-77 Reardon, Phil 1900 Reboulet, Jeff 2001-07 Reddick, Josh 2016 Reddick, Josh 1904 Rese, Pee Wee 1940-42 46-55 Regan, Phil 1966-66 Reidy, Bill 1899, 1903-0 Reis, Bobby 1931-32 Reiser, Pete 1940-42, 46-44 Reisling, Doc 1904-01 Repko, Jason 2005-00 Repulski, Rip 1959-66 Reulbach, Ed 1913-1- Reuss, Jerry 1979-86 Reyes, Al 2000-0 Reyes, Dennis 1997-96 Reyes, Ciliberto 1983-86 Reynolds, R.J 1983-86 Reynolds, R.J.	005570897796269632,8884588590471185,855982233384776
Ramirez, Manny. 2008-16 Ramsdell, Willie 1947-48, 50 Ramsey, Mike Jeffrey 1981 Ramsey, Mike Jeffrey 1982 Ramsey, Mike James 1988 Randolph, Willie 1989-90 Rau, Doug 1972-78 Ravin, Josh 2015-17 Rautzhan, Lance 1977-77 Reardon, Phil 1900 Reboulet, Jeff 2001-07 Reddick, Josh 2016 Reddick, Josh 1904 Rese, Pee Wee 1940-42 46-55 Regan, Phil 1966-66 Reidy, Bill 1899, 1903-0 Reis, Bobby 1931-32 Reiser, Pete 1940-42, 46-44 Reisling, Doc 1904-01 Repko, Jason 2005-00 Repulski, Rip 1959-66 Reulbach, Ed 1913-1- Reuss, Jerry 1979-86 Reyes, Al 2000-0 Reyes, Dennis 1997-96 Reyes, Ciliberto 1983-86 Reynolds, R.J 1983-86 Reynolds, R.J.	005570897796269632,8884588590471185,855982233384776
Ramirez, Manny. 2008-16 Ramsdell, Willie 1947-48, 50 Ramsey, Mike Jeffrey 1988 Ramdolph, Willie 1989-90 Rath, Gary 1999 Rau, Doug 1972-78 Ravin, Josh 2015-17 Rautzhan, Lance 1977-77 Reardon, Phil 1900 Reboulet, Jeff 2001-07 Reddick, Josh 2016 Reddick, Josh 1990 Rese, Pee Wee 1940-42 Rese, Pee Wee 1940-42 Rese, Pee Wee 1940-42 Reis, Bobby 1931-32, 32 Reiser, Pete 1940-42, 46-48 Reisling, Doc 1904-01 Repko, Jason 2005-05 Repulski, Rip 1959-66 Reulbach, Ed 1913-1- Reuss, Jerry 1979-8 Reyes, Gilberto 1983-8 Reyes, Gilberto 1983-8 Reynolds, R.J 1983-8 Rhiel, Billy 1983-8 Rhiel, Billy 1922 Rhoden, Rick 1974-7 Richardson, Danny 193 Richardson, Danny 193 Richert, Pete 1962-64, 72-7 Riconda, Harry 1921 Riggert, Joe 1911	005570897796269632,8884588590471185,855982233384776
Ramirez, Manny. 2008-16 Ramsdell, Willie 1947-48, 50 Ramsey, Mike Jeffrey 1981 Ramsey, Mike Jeffrey 1982 Ramsey, Mike James 1988 Randolph, Willie 1989-90 Rau, Doug 1972-78 Ravin, Josh 2015-17 Rautzhan, Lance 1977-77 Reardon, Phil 1900 Reboulet, Jeff 2001-07 Reddick, Josh 2016 Reddick, Josh 1904 Rese, Pee Wee 1940-42 46-55 Regan, Phil 1966-66 Reidy, Bill 1899, 1903-0 Reis, Bobby 1931-32 Reiser, Pete 1940-42, 46-44 Reisling, Doc 1904-01 Repko, Jason 2005-00 Repulski, Rip 1959-66 Reulbach, Ed 1913-1- Reuss, Jerry 1979-86 Reyes, Al 2000-0 Reyes, Dennis 1997-96 Reyes, Ciliberto 1983-86 Reynolds, R.J 1983-86 Reynolds, R.J.	005570897796269632,8884588590471185,855982233384776

DiI- Ii 1070 40	
Ripple, Jimmy1939-40 Ritter, Lou1902-08	
Rivera, German	
Rivera, Juan	
Rizzo, Johnny	
Pohorto lim 1024.25	
Roberts, Jim	
Robinson, Clint2014	
Robinson, Earl1958	
Pohinoon Fronk 1072	
Robinson, Frank	
Robinson, Jackie1947-56 Robles, Oscar2005-06	
Robles, Sergio	
Rochelli, Lou	
Rodas, Rich	
Rodriguez, Ellie	
Rodriguez, Henry1992-95	
Rodriguez, Paco 2012-15	
Roe, Preacher 1948-54	
Roebuck, Ed1955-58,	
60-63	
Roenicke, Ron1981-83 Roettger, Oscar1927	
Rogers, Lee	
Rogers, Packy1938	
Rojas, Mel1999	
Rojas Miguel 2014	
Rojas, Miguel	
Rollins, Jimmy2015	
Romak, Jamie2014	
Romano, Jason 2003	
Romano, Jim1950	
Romo, Sergio	
Romo, Vicente1968, 82	
Rose, Mike	
Rosehoro Johnny 1957-67	
Roseboro, Johnny1957-67 Rosen, Goody1937-39, 44-46	
Rosenfeld, Max1931-33	
Poss Cody 2005-06	
Ross, Cody	
Ross Don 1940	
Ross, Don1940 Rosscup, Zac2018-19	
Rowe, Ken1963	
Rowe, Schoolboy1942	
Rowe, Schoolboy1942 Roy, Jean Pierre1946	
Rowe, Schoolboy       1942         Roy, Jean Pierre       1946         Roy, Luther       1929         Royster, Jerry       1973-75	
Rowe, Schoolboy       1942         Roy, Jean Pierre       1946         Roy, Luther       1929         Royster, Jerry       1973-75	
Rowe, Schoolboy.       1942         Roy, Jean Pierre.       1946         Roy, Luther.       1929         Royster, Jerry.       1973-75         Ruan, Wilkin       2002-03	
Rowe, Schoolboy.     1942       Roy, Jean Pierre.     1946       Roy, Luther.     1929       Royster, Jerry.     1973-75       Ruan, Wilkin.     2002-03       Rucker, Nap.     1907-16	
Rowe, Schoolboy         1942           Roy, Jean Pierre         1946           Roy, Luther         1929           Royster, Jerry         1973-75           Ruan, Wilkin         2002-03           Rucker, Nap         1907-16           Rudolph, Ernie         1945	
Rowe, Schoolboy         1942           Roy, Jean Pierre         1946           Roy, Luther         1929           Royster, Jerry         1973-75           Ruan, Wilkin         2002-03           Rucker, Nap         1907-16           Rudolph, Ernie         1945           Ruether, Dutch         1921-24           Ruggiano, Justin         2015	
Rowe, Schoolboy.         1942           Roy, Jean Pierre.         1946           Roy, Luther.         1929           Royster, Jerry.         1973-75           Ruan, Wilkin.         2002-03           Rucker, Nap.         1907-16           Rudolph, Ernie.         1945           Ruether, Dutch         1921-24           Ruggiano, Justin.         2015           Ruiz, Carlos         2016	
Rowe, Schoolboy.         1942           Roy, Jean Pierre.         1946           Roy, Luther.         1929           Royster, Jerry.         1973-75           Ruan, Wilkin.         2002-03           Rucker, Nap.         1907-16           Rudolph, Ernie.         1945           Ruether, Dutch         1921-24           Ruggiano, Justin.         2015           Ruiz, Carlos         2016	
Rowe, Schoolboy         1942           Roy, Jean Pierre         1946           Roy, Luther         1929           Royster, Jerry         1973-75           Ruan, Wilkin         2002-03           Rucker, Nap         1907-16           Rudolph, Ernie         1945           Ruether, Dutch         1921-24           Ruggiano, Justin         2015           Ruiz, Carlos         2016           Rush, Andy         1925           Russell, Bill         1969-86	
Rowe, Schoolboy         1942           Roy, Jean Pierre         1946           Roy, Luther         1929           Royster, Jerry         1973-75           Ruan, Wilkin         2002-03           Rucker, Nap.         1907-16           Rudolph, Ernie         1945           Ruether, Dutch         1921-24           Ruggiano, Justin         2015           Ruiz, Carlos         2016           Rush, Andy         1925           Russell, Bill.         1969-86           Russell, Jim         1950-51	
Rowe, Schoolboy         1942           Roy, Jean Pierre         1946           Roy, Luther         1929           Royster, Jerry         1973-75           Ruan, Wilkin         2002-03           Rucker, Nap         1907-16           Rudolph, Ernie         1945           Ruether, Dutch         1921-24           Ruggiano, Justin         2015           Ruiz, Carlos         2016           Rush, Andy         1925           Russell, Jill         1969-86           Russell, Jim         1950-51           Russell, John         1917-18	
Rowe, Schoolboy         1942           Roy, Jean Pierre         1946           Roy, Luther         1929           Royster, Jerry         1973-75           Ruan, Wilkin         2002-03           Rucker, Nap         1907-16           Rudolph, Ernie         1945           Ruether, Dutch         1921-24           Ruggiano, Justin         2015           Rush, Andy         1925           Russell, Bill         1969-86           Russell, Jim         1950-51           Russell, John         1917-18           Rutherford, Johnny         1952	
Rowe, Schoolboy         1942           Roy, Jean Pierre         1946           Roy, Luther         1929           Royster, Jerry         1973-75           Ruan, Wilkin         2002-03           Rucker, Nap.         1907-16           Rudolph, Ernie         1945           Ruether, Dutch         1921-24           Ruggiano, Justin         2015           Rusz, Carlos         2016           Rush, Andy         1925           Russell, Bill         1969-86           Russell, Jim         1950-51           Russell, John         1917-18           Rutherford, Johnny         1952           Ryan, Jack         1911	
Rowe, Schoolboy         1942           Roy, Jean Pierre         1946           Roy, Luther         1929           Royster, Jerry         1973-75           Ruan, Wilkin         2002-03           Rucker, Nap.         1907-16           Rudolph, Ernie         1945           Ruether, Dutch         1921-24           Ruggiano, Justin         2015           Ruiz, Carlos         2016           Rush, Andy         1925           Russell, Jilm         1960-86           Russell, Jim         1950-51           Russell, John         1971-18           Rutherford, Johnny         1952           Ryan, Jack         1911           Ryan, John         1898	
Rowe, Schoolboy         1942           Roy, Jean Pierre         1946           Roy, Luther         1929           Royster, Jerry         1973-75           Ruan, Wilkin         2002-03           Rucker, Nap         1907-16           Rudolph, Ernie         1945           Ruether, Dutch         1921-24           Ruggiano, Justin         2015           Rus, Andy         1925           Russell, Bill         1969-86           Russell, Jim         1950-51           Russell, John         1917-18           Rutherford, Johnny         1952           Ryan, Jack         1911           Ryan, John         1898           Ryan, Rosy         1933	
Rowe, Schoolboy         1942           Roy, Jean Pierre         1946           Roy, Luther         1929           Royster, Jerry         1973-75           Ruan, Wilkin         2002-03           Rucker, Nap.         1907-16           Rudolph, Ernie         1945           Ruether, Dutch         1921-24           Ruggiano, Justin         2015           Ruiz, Carlos         2016           Rush, Andy         1925           Russell, Jilm         1960-86           Russell, Jim         1950-51           Russell, John         1971-18           Rutherford, Johnny         1952           Ryan, Jack         1911           Ryan, John         1898	
Rowe, Schoolboy         1942           Roy, Jean Pierre         1946           Roy, Luther         1929           Royster, Jerry         1973-75           Ruan, Wilkin         2002-03           Rucker, Nap         1907-16           Rudolph, Ernie         1945           Ruether, Dutch         1921-24           Ruggiano, Justin         2015           Rus, Andy         1925           Russell, Bill         1969-86           Russell, Jim         1950-51           Russell, John         1917-18           Rutherford, Johnny         1952           Ryan, Jack         1911           Ryan, John         1898           Ryan, Rosy         1933	
Rowe, Schoolboy         1942           Roy, Jean Pierre         1946           Roy, Luther         1929           Royster, Jerry         1973-75           Ruan, Wilkin         2002-03           Rucker, Nap         1907-16           Rudolph, Ernie         1945           Ruether, Dutch         1921-24           Ruggiano, Justin         2015           Rus, Carlos         2016           Rush, Andy         1925           Russell, Bill         1969-86           Russell, Jim         1950-51           Russell, John         1917-18           Rutherford, Johnny         1952           Ryan, Jack         1911           Ryan, John         1898           Ryan, Rosy         1933           Ryan, Rosy         1933           Ryu, Hyun-Jin         2013-19	
Rowe, Schoolboy         1942           Roy, Jean Pierre         1946           Roy, Luther         1929           Royster, Jerry         1973-75           Ruan, Wilkin         2002-03           Rucker, Nap.         1907-16           Rudolph, Ernie         1945           Ruether, Dutch         1921-24           Ruggiano, Justin         2015           Ruis, Carlos         2016           Rush, Andy         1925           Russell, Jim         1960-86           Russell, Jim         1950-51           Russell, John         1917-18           Rutherford, Johnny         1952           Ryan, Jack         1911           Ryan, John         1898           Ryan, Rosy         1933           Ryu, Hyun-Jin         2013-19	
Rowe, Schoolboy         1942           Roy, Jean Pierre         1946           Roy, Luther         1929           Royster, Jerry         1973-75           Ruan, Wilkin         2002-03           Rucker, Nap.         1907-16           Rudolph, Ernie         1945           Ruether, Dutch         1921-24           Ruggiano, Justin         2015           Rus, Carlos         2016           Rush, Andy         1925           Russell, Jill         1969-86           Russell, Jill         1950-51           Russell, John         119718           Rutherford, Johnny         1952           Ryan, Jack         1911           Ryan, Jack         1911           Ryan, Rosy         1933           Ryu, Hyun-Jin         2013-19           S           Sadler, Casey         2019           Searz, Olmedo         2004-07	
Rowe, Schoolboy         1942           Roy, Jean Pierre         1946           Roy, Luther         1929           Royster, Jerry         1973-75           Ruan, Wilkin         2002-03           Rucker, Nap         1907-16           Rudolph, Ernie         1945           Ruether, Dutch         1921-24           Ruggiano, Justin         2015           Rus, Carlos         2016           Rush, Andy         1925           Russell, Jim         1950-51           Russell, Jim         1950-51           Russell, John         1917-18           Rutherford, Johnny         1952           Ryan, Jack         1911           Ryan, John         1898           Ryan, Rosy         1933           Ryu, Hyun-Jin         2013-19           S         Sadler, Casey         2019           Saenz, Olmedo         2004-07           Sands, Jerry         2011-12	
Rowe, Schoolboy         1942           Roy, Jean Pierre         1946           Roy, Luther         1929           Royster, Jerry         1973-75           Ruan, Wilkin         2002-03           Rucker, Nap.         1907-16           Rudolph, Ernie         1945           Ruether, Dutch         1921-24           Ruggiano, Justin         2015           Ruiz, Carlos         2016           Rush, Andy         1925           Russell, Jim         1950-51           Russell, Jim         1950-51           Russell, John         1971-18           Rutherford, Johnny         1952           Ryan, Jack         1911           Ryan, John         1898           Ryan, Rosy         1933           Ryu, Hyun-Jin         2013-19           S         Sadler, Casey         2019           Saenz, Olmedo         2004-07           Sands, Jerry         2011-12           Santos, Sergio         2015	
Rowe, Schoolboy         1942           Roy, Jean Pierre         1946           Roy, Luther         1929           Royster, Jerry         1973-75           Ruan, Wilkin         2002-03           Rucker, Nap.         1907-16           Rudolph, Ernie         1945           Ruether, Dutch         1921-24           Ruggiano, Justin         2015           Rus, Carlos         2016           Rush, Andy         1925           Russell, Jill         1969-86           Russell, Jim         1950-51           Russell, Jihn         1971-18           Rutherford, Johnny         1952           Ryan, Jack         1911           Ryan, Jack         1911           Ryan, John         1898           Ryan, Rosy         1933           Ryu, Hyun-Jin         2013-19           S         2019           Saenz, Olmedo         2004-07           Santos, Jerry         2011-12           Santos, Sergio         2015           Saito, Takashi         2006-08	
Rowe, Schoolboy         1942           Roy, Jean Pierre         1946           Roy, Luther         1929           Royster, Jerry         1973-75           Ruan, Wilkin         2002-03           Rucker, Nap         1907-16           Rudolph, Ernie         1945           Ruether, Dutch         1921-24           Ruggjano, Justin         2015           Rusz, Carlos         2016           Rush, Andy         1925           Russell, Jim         1950-51           Russell, Jim         1950-51           Russell, John         1917-18           Rutherford, Johnny         1952           Ryan, Jack         1911           Ryan, John         1898           Ryan, Rosy         1933           Ryan, Fosy         1933           Ryan, Fosy         2013-19           S         Sadler, Casey         2019           Saenz, Olmedo         2004-07           Sands, Jerry         2011-12           Samuel, Juan         1990-92	
Rowe, Schoolboy         1942           Roy, Jean Pierre         1946           Roy, Luther         1929           Royster, Jerry         1973-75           Ruan, Wilkin         2002-03           Rucker, Nap         1907-16           Rudolph, Ernie         1945           Ruether, Dutch         1921-24           Ruggjano, Justin         2015           Rusz, Carlos         2016           Rush, Andy         1925           Russell, Jim         1950-51           Russell, Jim         1950-51           Russell, John         1917-18           Rutherford, Johnny         1952           Ryan, Jack         1911           Ryan, John         1898           Ryan, Rosy         1933           Ryan, Fosy         1933           Ryan, Fosy         2013-19           S         Sadler, Casey         2019           Saenz, Olmedo         2004-07           Sands, Jerry         2011-12           Samuel, Juan         1990-92	
Rowe, Schoolboy         1942           Roy, Jean Pierre         1946           Roy, Luther         1929           Royster, Jerry         1973-75           Ruan, Wilkin         2002-03           Rucker, Nap.         1907-16           Rudolph, Ernie         1945           Ruether, Dutch         1921-24           Ruggiano, Justin         2015           Rus, Carlos         2016           Rush, Andy         1925           Russell, Jill         1969-86           Russell, Jill         1950-51           Russell, John         1917-18           Rutherford, Johnny         1952           Ryan, Jack         1911           Ryan, John         1898           Ryan, Rosy         1933           Ryu, Hyun-Jin         2013-19           S           Sadler, Casey         2019           Saenz, Olmedo         2004-07           Sands, Jerry         2011-12           Santos, Sergio         2015           Saito, Takashi         2006-08           Samuel, Juan         1990-92           Sanchez, Duaner         2004-05           Sandlock, Mike         1945-46 <td></td>	
Rowe, Schoolboy         1942           Roy, Jean Pierre         1946           Roy, Luther         1929           Royster, Jerry         1973-75           Ruan, Wilkin         2002-03           Rucker, Nap         1907-16           Rudolph, Ernie         1945           Ruether, Dutch         1921-24           Ruggiano, Justin         2015           Rus, Carlos         2016           Rush, Andy         1925           Russell, Jil         1969-86           Russell, Jil         1969-86           Russell, Jim         1950-51           Russell, Jim         1950-51           Russell, John         1917-18           Rutherford, Johnny         1952           Ryan, Jack         1911           Ryan, John         1898           Ryan, John         1898           Ryan, Rosy         1933           Ryu, Hyun-Jin         2013-19           S         Sadler, Casey           Saenz, Olmedo         2004-07           Sands, Jerry         2011-           Santo, Takashi         2006-08           Samuel, Juan         1990-92           Sandlock, Milke         194-46 <td></td>	
Rowe, Schoolboy         1942           Roy, Jean Pierre         1946           Roy, Luther         1929           Royster, Jerry         1973-75           Ruan, Wilkin         2002-03           Rucker, Nap.         1907-16           Rudolph, Ernie         1945           Ruether, Dutch         1921-24           Ruggiano, Justin         2015           Rus, Carlos         2016           Rush, Andy         1925           Russell, Bill         1969-86           Russell, Jim         1950-51           Russell, John         1971-18           Rutherford, Johnny         1952           Ryan, Jack         1911           Ryan, John         1898           Ryan, Rosy         1933           Ryu, Hyun-Jin         2013-19           S         Sadler, Casey         2019           Saenz, Olmedo         2004-07           Santos, Sergio         2015           Saito, Takashi         2006-08           Samchez, Duaner         2004-05           Sanchez, Duaner         2004-05           Sanchez, Duaner         2004-05           Sanford, Chance         1999           Santana, Denni	
Rowe, Schoolboy, 1942 Roy, Jean Pierre 1946 Roy, Luther. 1929 Royster, Jerry 1973-75 Ruan, Wilkin 2002-03 Rucker, Nap. 1907-16 Rudolph, Ernie. 1945 Ruether, Dutch 1921-24 Ruggiano, Justin. 2015 Ruiz, Carlos 2016 Rush, Andy 1925 Russell, Jill 1969-86 Russell, Jill 1969-86 Russell, Jim 1950-51 Russell, John. 1971-18 Rutherford, Johnny 1952 Ryan, Jack 1911 Ryan, John 1898 Ryan, Rosy 1933 Ryu, Hyun-Jin 2013-19  S Sadler, Casey 2019 Saenz, Olmedo 2004-07 Sands, Jerry 2011-12 Santos, Sergio 2015 Saito, Takashi 2006-08 Samuel, Juan 1990-92 Sanchez, Duaner 2004-05 Sandlock, Milke 1945-46 Santord, Chance. 1999 Santana, Dennis 2018-Santanapelo, F.P. 2000	
Rowe, Schoolboy, 1942 Roy, Jean Pierre 1946 Roy, Luther. 1929 Royster, Jerry 1973-75 Ruan, Wilkin 2002-03 Rucker, Nap. 1907-16 Rudolph, Ernie. 1945 Ruether, Dutch 1921-24 Ruggiano, Justin. 2015 Ruiz, Carlos 2016 Rush, Andy 1925 Russell, Jill 1969-86 Russell, Jill 1969-86 Russell, Jim 1950-51 Russell, John. 1971-18 Rutherford, Johnny 1952 Ryan, Jack 1911 Ryan, John 1898 Ryan, Rosy 1933 Ryu, Hyun-Jin 2013-19  S Sadler, Casey 2019 Saenz, Olmedo 2004-07 Sands, Jerry 2011-12 Santos, Sergio 2015 Saito, Takashi 2006-08 Samuel, Juan 1990-92 Sanchez, Duaner 2004-05 Sandlock, Milke 1945-46 Santord, Chance. 1999 Santana, Dennis 2018-Santanapelo, F.P. 2000	
Rowe, Schoolboy         1942           Roy, Jean Pierre         1946           Roy, Luther         1929           Royster, Jerry         1973-75           Ruan, Wilkin         2002-03           Rucker, Nap.         1907-16           Rudolph, Ernie         1945           Ruether, Dutch         1921-24           Ruggiano, Justin         2015           Rus, Carlos         2016           Rush, Andy         1925           Russell, Bill         1969-86           Russell, Jim         1950-51           Russell, John         1917-18           Rutherford, Johnny         1952           Ryan, Jack         1911           Ryan, John         1898           Ryan, Rosy         1933           Ryu, Hyun-Jin         2013-19           S         Sadler, Casey         2019           Saenz, Olmedo         2004-07           Santos, Jerry         2011-12           Santos, Sergio         2015           Saito, Takashi         2006-08           Samuel, Juan         1990-92           Sanchez, Duaner         2004-05           Sanford, Chance         1999           Santana, Dennis <td></td>	
Rowe, Schoolboy         1942           Roy, Jean Pierre         1946           Roy, Luther         1929           Royster, Jerry         1973-75           Ruan, Wilkin         2002-03           Rucker, Nap.         1907-16           Rudolph, Ernie         1945           Ruether, Dutch         1921-24           Ruggiano, Justin         2015           Rus, Carlos         2016           Rush, Andy         1925           Russell, Bill         1969-86           Russell, Jim         1950-51           Russell, John         1917-18           Rutherford, Johnny         1952           Ryan, Jack         1911           Ryan, Jack         1911           Ryan, John         1898           Ryan, Rosy         1933           Ryu, Hyun-Jin         2013-19           S         Sadler, Casey         2019           Saenz, Olmedo         2004-07           Sands, Jerry         2011-12           Santos, Sergio         2015           Saito, Takashi         2006-08           Samuel, Juan         1990-92           Sandlock, Mike         1945-46           Santangelo, F.P.	
Rowe, Schoolboy         1942           Roy, Jean Pierre         1946           Roy, Luther         1929           Royster, Jerry         1973-75           Ruan, Wilkin         2002-03           Rucker, Nap.         1907-16           Rudolph, Ernie         1945           Ruether, Dutch         1921-24           Ruggiano, Justin         2015           Rus, Andy         1925           Russell, Jim         1969-86           Russell, Jill         1969-86           Russell, John         1917-18           Rutherford, Johnny         1952           Ryan, Jack         1911           Ryan, Jack         1911           Ryan, John         1898           Ryan, Rosy         1933           Ryu, Hyun-Jin         2013-19           S         Sadler, Casey         2019           Searc, Olmedo         2004-07           Santos, Sergio         2015           Saito, Takashi         2006-08           Samuel, Juan         1990-92           Sanchez, Duaner         2004-05           Sandock, Mike         1945-46           Santana, Dennis         2018-           Santana, Dennis	
Rowe, Schoolboy         1942           Roy, Jean Pierre         1946           Roy, Luther         1929           Royster, Jerry         1973-75           Ruan, Wilkin         2002-03           Rucker, Nap.         1907-16           Rudolph, Ernie         1945           Ruether, Dutch         1921-24           Ruggiano, Justin         2015           Rus, Andy         1925           Russell, Jim         1969-86           Russell, Jill         1969-86           Russell, John         1917-18           Rutherford, Johnny         1952           Ryan, Jack         1911           Ryan, Jack         1911           Ryan, John         1898           Ryan, Rosy         1933           Ryu, Hyun-Jin         2013-19           S         Sadler, Casey         2019           Searc, Olmedo         2004-07           Santos, Sergio         2015           Saito, Takashi         2006-08           Samuel, Juan         1990-92           Sanchez, Duaner         2004-05           Sandock, Mike         1945-46           Santana, Dennis         2018-           Santana, Dennis	
Rowe, Schoolboy         1942           Roy, Jean Pierre         1946           Roy, Luther         1929           Royster, Jerry         1973-75           Ruan, Wilkin         2002-03           Rucker, Nap         1907-16           Rudolph, Ernie         1945           Ruether, Dutch         1921-24           Ruggiano, Justin         2015           Rus, Andy         1925           Russell, Jim         1950-86           Russell, Jim         1950-51           Russell, Jim         1950-51           Russell, John         1917-18           Rutherford, Johnny         1952           Ryan, Jack         1911           Ryan, John         1898           Ryan, Rosy         1933           Ryu, Hyun-Jin         2013-19           S         Sadler, Casey         2019           Saenz, Olmedo         2004-07           Sands, Jerry         2011-12           Santos, Sergio         2015           Saito, Takashi         2006-08           Samuel, Juan         1990-92           Sandlock, Milke         1945-46           Santongelo, F.P         2000           Savage, Jack	
Rowe, Schoolboy         1942           Roy, Jean Pierre         1946           Roy, Luther         1929           Royster, Jerry         1973-75           Ruan, Wilkin         2002-03           Rucker, Nap.         1907-16           Rudolph, Ernie         1945           Ruether, Dutch         1921-24           Ruggiano, Justin         2015           Rus, Andy         1925           Russell, Jim         1969-86           Russell, Jill         1969-86           Russell, John         1917-18           Rutherford, Johnny         1952           Ryan, Jack         1911           Ryan, Jack         1911           Ryan, John         1898           Ryan, Rosy         1933           Ryu, Hyun-Jin         2013-19           S         Sadler, Casey         2019           Searc, Olmedo         2004-07           Santos, Sergio         2015           Saito, Takashi         2006-08           Samuel, Juan         1990-92           Sanchez, Duaner         2004-05           Sandock, Mike         1945-46           Santana, Dennis         2018-           Santana, Dennis	

Schebler, Scott	
	2015
Scheer, Al	1913
Schlichting Travic	2000-10
Schebler, Scott Scheer, Al Scheer, Al Schliebner, Dutch Schmidt, Ray Schmidt, Henry Schmidt, Henry Schmidt, Johnny Schmidt, Johnny Schmidt, Johnny Schmolt, Steve Schmutz, Oharlie Schneiberg, Frank Schofield Jick Schofield Jr., Dick Schott, Gene Schreiber, Paul Schultz, Howie	1007
Schliebher, Dutch	1923
Schmandt, Ray	1918-22
Schmidt, Henry	1903
Schmidt Jason	2007-09
O-lit- I-l	1051 50
Schmitz, Johnny	1951-52
Schmoll. Steve	2005
Schmutz Charlie	101/1-15
O-landia Containe	1010
Schneiberg, Frank	1910
Schofield, Dick	. 1966-67
Schofield Ir Dick	1995
0-1	1070
Schott, Gene	1939
Schreiber, Paul	1922-23
Schultz Howie	10/13-/17
O-llt I	0010
Schultz, Jaime	2019
Schultz, Joe	
Schumaker Skin	2013
Cohuma Fordio	1001
Scriupp, Ferale	1921
Scioscia, Mike	. 1980-92
Scott Dick	1963
Coorey Covers	2015
Schreiber, Paul Schultz, Howie Schultz, Jaime Schultz, Joe Schumaker, Skip Schupp, Ferdie Scioscia, Milke Scott, Dick Seager, Corey Seañez, Rudy . 1994 Searage, Ray	2015-
Seañez, Rudy 1994 Searage, Ray Seats, Tom Sebring, Jimmy See, Larry Segedin, Rob Sellers, Justin Sellers, Justin Sells, Dave Sexauer, Elmer Shanahan, Greg Sharrott, George Sharutt, Joe	-95, 2007
Searage Ray	1989-90
Costo Torre	1045
Seats, rom	1945
Sebring, Jimmy	1909
See Larry	1986
Connedia Dob	2016 10
Segedin, Rob	2010-18
Sele, Aaron	2006
Sellers Justin	2011-13
Calla Dava	1075
Sells, Dave	1975
Seo, Jae	2006
Sexauer Elmer	1948
Chanahan Crag	1077 74
Silailailail, Gley	1975-14
Sharperson, Mike	. 1987-93
Sharrott, George	.1893-94
Chauta loo	1071 77
Silaule, Jue	1931-33
Shaw, Jeff	1998-01
Shea Mery	1938
Chookerd limmy	1007 00
	. 1097-90.
	1000 05
	1900-05
Sheehan, Jack	1900-05
Sheehan, Jack	1900-05 1920-21
Sheehan, Jack	1900-05 1920-21 1908
Sheehan, Jack	1900-05 1920-21 1908 998-2001
Sharrott, George. Shaute, Joe Shaut, Joeff. Shea, Merv Sheckard, Jimmy Sheehan, Jack Sheehan, Tommy. Sheffleld, Gary. Shelby, John	1900-05 1920-21 1908 998-2001 .1987-90
Sheehan, Jack	1900-05 1920-21 1908 998-2001 .1987-90
Sheehan, Jack	1900-05 1920-21 1908 998-2001 .1987-90 1918, 20
Sheehan, Jack	1900-05 1920-21 1908 998-2001 .1987-90 1918, 20 1935
Sheridan, Red	1918, 20
Sheridan, Red Sheridock, Vince. Sherrill, George. Sherry, Larry. Sherry, Norm Shindle, Bill. Shipley, Craig. Shirley, Bart. 196 Shirley, Steve. Shoch, George. Shuha, George. 1948-	
Sheridan, Red Sheridock, Vince. Sherrill, George. Sherry, Larry. Sherry, Norm Shindle, Bill. Shipley, Craig. Shirley, Bart. 196 Shirley, Steve. Shoch, George. Shuha, George. 1948-	
Sheridan, Red Sheridock, Vince. Sherrill, George. Sherry, Larry. Sherry, Norm Shindle, Bill. Shipley, Craig. Shirley, Bart. 196 Shirley, Steve. Shoch, George. Shuha, George. 1948-	
Sheridan, Red Sherlock, Vince Sherrill, George Sherry, Larry Sherry, Norm Shindle, Bill Shipley, Craig Shirley, Bart Shoch, George Shriver, Harry Shuba, George Shriver, Harry Shuba, George Siebert, Dick	. 1918, 20 
Sheridan, Red Sherlock, Vince Sherrill, George Sherry, Larry Sherry, Norm Shindle, Bill Shipley, Craig Shirley, Bart Shoch, George Shriver, Harry Shuba, George Shriver, Harry Shuba, George Siebert, Dick	. 1918, 20 
Sheridan, Red Sheridan, Red Sheridan, Red Sheridl, George. Sherril, George. Sherry, Larry. Sherry, Norm Shindle, Bill Shipley, Craig Shirley, Bart. 196 Shirley, Steve Shoch, George. Shriver, Harry Shuba, George. 1948 Shuey, Paul. 20 Siebert, Dick. Simpson, Joe	. 1918, 20 1918, 20 1935 . 2009-10 . 1958-63 . 1959-62 . 1894-98 . 1986-87 64, 66, 68 1982 . 1893-97 
Sheridan, Red Sheridan, Red Sheridan, Red Sheridl, George. Sherril, George. Sherry, Larry. Sherry, Norm Shindle, Bill Shipley, Craig Shirley, Bart. 196 Shirley, Steve Shoch, George. Shriver, Harry Shuba, George. 1948 Shuey, Paul. 20 Siebert, Dick. Simpson, Joe	. 1918, 20 1918, 20 1935 . 2009-10 . 1958-63 . 1959-62 . 1894-98 . 1986-87 64, 66, 68 1982 . 1893-97 
Sheridan, Red Sheridan, Red Sheridan, Red Sheridl, George. Sherril, George. Sherry, Larry. Sherry, Norm Shindle, Bill Shipley, Craig Shirley, Bart. 196 Shirley, Steve Shoch, George. Shriver, Harry Shuba, George. 1948 Shuey, Paul. 20 Siebert, Dick. Simpson, Joe	. 1918, 20 1918, 20 1935 . 2009-10 . 1958-63 . 1959-62 . 1894-98 . 1986-87 64, 66, 68 1982 . 1893-97 
Sheridan, Red Sheridan, Red Sheridan, Red Sheridl, George. Sherril, George. Sherry, Larry. Sherry, Norm Shindle, Bill Shipley, Craig Shirley, Bart. 196 Shirley, Steve Shoch, George. Shriver, Harry Shuba, George. 1948 Shuey, Paul. 20 Siebert, Dick. Simpson, Joe	. 1918, 20 1918, 20 1935 . 2009-10 . 1958-63 . 1959-62 . 1894-98 . 1986-87 64, 66, 68 1982 . 1893-97 
Sheridan, Red Sheridan, Red Sheridan, Red Sheridl, George. Sherril, George. Sherry, Larry. Sherry, Norm Shindle, Bill Shipley, Craig Shirley, Bart. 196 Shirley, Steve Shoch, George. Shriver, Harry Shuba, George. 1948 Shuey, Paul. 20 Siebert, Dick. Simpson, Joe	. 1918, 20 1918, 20 1935 . 2009-10 . 1958-63 . 1959-62 . 1894-98 . 1986-87 64, 66, 68 1982 . 1893-97 
Sheridan, Red Sheridan, Red Sheridan, Red Sheridl, George. Sherril, George. Sherry, Larry. Sherry, Norm Shindle, Bill Shipley, Craig Shirley, Bart. 196 Shirley, Steve Shoch, George. Shriver, Harry Shuba, George. 1948 Shuey, Paul. 20 Siebert, Dick. Simpson, Joe	. 1918, 20 1918, 20 1935 . 2009-10 . 1958-63 . 1959-62 . 1894-98 . 1986-87 64, 66, 68 1982 . 1893-97 
Sheridan, Red Sheridan, Red Sheridan, Red Sheridan, Red Sherill, George Sherry, Larry Sherry, Norm Shindle, Bill Shipley, Craig Shirley, Bart Shirley, Steve Shoch, George Shriver, Harry Shuba, George Shriver, Harry Shuba, George Simpson, Joe Simpson, Joe Simpson, Joe Simger, Bill Sington, Fred Sizemore, Ted Skaff, Frank	
Sheridan, Red Sheridan, Red Sheridan, Red Sheridan, Red Sheridlan, Red Sherill, George Sherry, Larry Sherry, Norm Shindle, Bill Shipley, Craig Shirley, Bart Shuba, George Shriver, Harry Shuba, George Shuba, George Shuba, George Shuba, George Shirley, Flat Simpson, Joe Simps, Duke Sington, Fred Sizemore, Ted Skaff, Frank Skaff, Frank	
Sheridan, Red Sheridan, Red Sheridan, Red Sheridock, Vince. Sherrill, George. Sherry, Larry Sherry, Norm Shindle, Bill Shipley, Craig Shirley, Bart. 196 Shirley, Steve Shoch, George. Shriver, Harry Shuba, George. 1948 Shuey, Paul 20 Siebert, Dick Simpson, Joe Sims, Duke. Singer, Bill. Sington, Fred Sizemore, Ted. 19 Skaff, Frank Skowron, Bill. Slade, Gordon	
Sheridan, Red Sheridan, Red Sheridan, Red Sheridock, Vince. Sherrill, George. Sherry, Larry Sherry, Norm Shindle, Bill Shipley, Craig Shirley, Bart. 196 Shirley, Steve Shoch, George. Shriver, Harry Shuba, George. 1948 Shuey, Paul 20 Siebert, Dick Simpson, Joe Sims, Duke. Singer, Bill. Sington, Fred Sizemore, Ted. 19 Skaff, Frank Skowron, Bill. Slade, Gordon	
Sheridan, Red Sheridan, Red Sheridan, Red Sheridock, Vince. Sherrill, George. Sherry, Larry Sherry, Norm Shindle, Bill Shipley, Craig Shirley, Bart. 196 Shirley, Steve Shoch, George. Shriver, Harry Shuba, George. 1948 Shuey, Paul 20 Siebert, Dick Simpson, Joe Sims, Duke. Singer, Bill. Sington, Fred Sizemore, Ted. 19 Skaff, Frank Skowron, Bill. Slade, Gordon	
Sheridan, Red Sheridan, Red Sheridan, Red Sheridock, Vince. Sherrill, George. Sherry, Larry Sherry, Norm Shindle, Bill Shipley, Craig Shirley, Bart. 196 Shirley, Steve Shoch, George. Shriver, Harry Shuba, George. 1948 Shuey, Paul 20 Siebert, Dick Simpson, Joe Sims, Duke. Singer, Bill. Sington, Fred Sizemore, Ted. 19 Skaff, Frank Skowron, Bill. Slade, Gordon	
Sheridan, Red Sheridan, Red Sheridan, Red Sherlock, Vince. Sherrill, George. Sherry, Larry Sherry, Norm Shindle, Bill Shipley, Craig Shirley, Bart. 196 Shirley, Steve Shoch, George. Shriver, Harry Shuba, George. 1948 Shuey, Paul 20 Siebert, Dick Simpson, Joe Sims, Duke. Singer, Bill. Sington, Fred Sizemore, Ted 19 Skaff, Frank Skowron, Bill. Slade, Gordon Slade, Gordon Slade, Dwain Smith, Broadway Smith, Charley	
Sheridan, Red Sheridan, Red Sheridan, Red Sherlock, Vince. Sherrill, George. Sherry, Larry Sherry, Norm Shindle, Bill Shipley, Craig Shirley, Bart. 196 Shirley, Steve Shoch, George. Shriver, Harry Shuba, George. 1948 Shuey, Paul 20 Siebert, Dick Simpson, Joe Sims, Duke. Singer, Bill. Sington, Fred Sizemore, Ted 19 Skaff, Frank Skowron, Bill. Slade, Gordon Slade, Gordon Slade, Dwain Smith, Broadway Smith, Charley	
Sheridan, Red Sheridan, Red Sheridan, Red Sherlock, Vince. Sherrill, George. Sherry, Larry Sherry, Norm Shindle, Bill Shipley, Craig Shirley, Bart. 196 Shirley, Steve Shoch, George. Shriver, Harry Shuba, George. 1948 Shuey, Paul 20 Siebert, Dick Simpson, Joe Sims, Duke. Singer, Bill. Sington, Fred Sizemore, Ted 19 Skaff, Frank Skowron, Bill. Slade, Gordon Slade, Gordon Slade, Dwain Smith, Broadway Smith, Charley	
Sheridan, Red Sheridan, Red Sheridan, Red Sherlock, Vince. Sherrill, George. Sherry, Larry Sherry, Norm Shindle, Bill Shipley, Craig Shirley, Bart. 196 Shirley, Steve Shoch, George. Shriver, Harry Shuba, George. 1948 Shuey, Paul 20 Siebert, Dick Simpson, Joe Sims, Duke. Singer, Bill. Sington, Fred Sizemore, Ted 19 Skaff, Frank Skowron, Bill. Slade, Gordon Slade, Gordon Slade, Dwain Smith, Broadway Smith, Charley	
Sheridan, Red Sheridan, Red Sheridan, Red Sherlock, Vince. Sherrill, George. Sherry, Larry. Sherry, Norm Shindle, Bill Shipley, Craig Shirley, Bart. 196 Shirley, Steve Shoch, George. Shriver, Harry Shuey, Paul 20 Siebert, Dick Simpson, Joe Simpson, Joe Simpson, Joe Simpson, Joe Simpson, Fred Sizemore, Ted Slade, Gordon Slade, Gordon Slade, Dwain Smith, Broadway Smith, Charley Smith, Ceorge. Smith, George. Smith, George. Smith, George.	
Sheridan, Red Sheridan, Red Sheridan, Red Sherlock, Vince. Sherrill, George. Sherry, Larry. Sherry, Norm Shindle, Bill Shipley, Craig Shirley, Bart. 196 Shirley, Steve Shoch, George. Shriver, Harry Shuey, Paul 20 Siebert, Dick Simpson, Joe Simpson, Joe Simpson, Joe Simpson, Joe Simpson, Fred Sizemore, Ted Slade, Gordon Slade, Gordon Slade, Dwain Smith, Broadway Smith, Charley Smith, Ceorge. Smith, George. Smith, George. Smith, George.	
Sheridan, Red Sheridan, Red Sheridan, Red Sherlock, Vince. Sherrill, George. Sherry, Larry. Sherry, Norm Shindle, Bill Shipley, Craig Shirley, Bart. 196 Shirley, Steve Shoch, George. Shriver, Harry Shuey, Paul 20 Siebert, Dick Simpson, Joe Simpson, Joe Simpson, Joe Simpson, Joe Simpson, Fred Sizemore, Ted Slade, Gordon Slade, Gordon Slade, Dwain Smith, Broadway Smith, Charley Smith, Ceorge. Smith, George. Smith, George. Smith, George.	
Sheridan, Red Sheridan, Red Sheridan, Red Sheridock, Vince. Sherrill, George Sherry, Larry Sherry, Norm Shindle, Bill Shipley, Craig Shirley, Bart Simpson, Joe Simps	
Sheridan, Red Sheridan, Red Sheridan, Red Sherlock, Vince. Sherrill, George. Sherry, Larry. Sherry, Norm Shindle, Bill Shipley, Craig Shirley, Bart. 196 Shirley, Steve. Shoch, George. Shvie, George. Shuba, George. 1948-Shuey, Paul. 26 Siebert, Dick. Simpson, Joe Simpson, Joe Simpson, Joe Simpson, Fred Sizemore, Ted. 198 Skaff, Frank Skowron, Bill. Slade, Gordon Sloat, Dwain Smith, Broadway Smith, Charley Smith, Charley Smith, George Smith, Germany Smith, George Smith, Germany Smith, Greg Smith, Germany Smith, Greg Smith, George Smith, Jack.	
Sheridan, Red Sheridan, Red Sheridan, Red Sheridock, Vince. Sherrill, George Sherry, Larry Sherry, Norm Shindle, Bill Shipley, Craig Shirley, Bart Simpson, Joe Simps	
Sheridan, Red Sheridan, Red Sheridan, Red Sheridock, Vince. Sherill, George Sherry, Larry Sherry, Norm Shindle, Bill Shipley, Craig Shirley, Steve Shoch, George. Shriver, Harry Shuba, George. Simpson, Joe Simpson, Joe Simpson, Joe Simpson, Joe Simpson, Joe Simpson, Bill Slade, Gordon Sloat, Dwain Showton, Bill Slade, Gordon Sloat, Dwain Smith, Broadway Smith, Charley Smith, Dick. Smith, George Smith, George Smith, Hap Smith, Jack. Smith, Nate Smith, Nate	
Sheridan, Red Sheridan, Red Sheridan, Red Sheridock, Vince. Sherill, George Sherry, Larry Sherry, Norm Shindle, Bill Shipley, Craig Shirley, Steve Shoch, George. Shriver, Harry Shuba, George. Simpson, Joe Simpson, Joe Simpson, Joe Simpson, Joe Simpson, Joe Simpson, Bill Slade, Gordon Sloat, Dwain Showton, Bill Slade, Gordon Sloat, Dwain Smith, Broadway Smith, Charley Smith, Dick. Smith, George Smith, George Smith, Hap Smith, Jack. Smith, Nate Smith, Nate	
Sheridan, Red Sheridan, Red Sheridan, Red Sheridock, Vince. Sherill, George Sherry, Larry Sherry, Norm Shindle, Bill Shipley, Craig Shirley, Steve Shoch, George. Shriver, Harry Shuba, George. Simpson, Joe Simpson, Joe Simpson, Joe Simpson, Joe Simpson, Joe Simpson, Bill Slade, Gordon Sloat, Dwain Showton, Bill Slade, Gordon Sloat, Dwain Smith, Broadway Smith, Charley Smith, Dick. Smith, George Smith, George Smith, Hap Smith, Jack. Smith, Nate Smith, Nate	
Sheridan, Red Sheridan, Red Sheridan, Red Sheridock, Vince. Sherill, George Sherry, Larry Sherry, Norm Shindle, Bill Shipley, Craig Shirley, Steve Shoch, George. Shriver, Harry Shuba, George. Simpson, Joe Simpson, Joe Simpson, Joe Simpson, Joe Simpson, Joe Simpson, Bill Slade, Gordon Sloat, Dwain Showton, Bill Slade, Gordon Sloat, Dwain Smith, Broadway Smith, Charley Smith, Dick. Smith, George Smith, George Smith, Hap Smith, Jack. Smith, Nate Smith, Nate	
Sheridan, Red Sheridan, Red Sheridan, Red Sheridock, Vince. Sherill, George Sherry, Larry Sherry, Norm Shindle, Bill Shipley, Craig Shirley, Steve Shoch, George. Shriver, Harry Shuba, George. Simpson, Joe Simpson, Joe Simpson, Joe Simpson, Joe Simpson, Joe Simpson, Bill Slade, Gordon Sloat, Dwain Showton, Bill Slade, Gordon Sloat, Dwain Smith, Broadway Smith, Charley Smith, Dick. Smith, George Smith, George Smith, Hap Smith, Jack. Smith, Nate Smith, Nate	
Sheridan, Red Sheridan, Red Sheridan, Red Sheridock, Vince. Sherill, George Sherry, Larry Sherry, Norm Shindle, Bill Shipley, Craig Shirley, Steve Shoch, George. Shriver, Harry Shuba, George. Simpson, Joe Simpson, Joe Simpson, Joe Simpson, Joe Simpson, Joe Simpson, Bill Slade, Gordon Sloat, Dwain Showton, Bill Slade, Gordon Sloat, Dwain Smith, Broadway Smith, Charley Smith, Dick. Smith, George Smith, George Smith, Hap Smith, Jack. Smith, Nate Smith, Nate	
Sheridan, Red Sheridan, Red Sheridan, Red Sheridan, Red Sheridan, Red Sherill, George Sherry, Larry Sherry, Norm Shindle, Bill Shipley, Craig Shirley, Bart Sizemore, Ted	
Sheridan, Red Sheridan, Red Sheridan, Red Sheridock, Vince. Sherrill, George Sherry, Larry Sherry, Norm Shindle, Bill Shipley, Craig Shirley, Steve Shoch, George. Shriver, Harry Shuba, George. 1948-Shuey, Paul 20 Siebert, Dick. Simpson, Joe Simpson, Jo	
Sheridan, Red Sheridan, Red Sheridan, Red Sheridan, Red Sheridan, Red Sherill, George Sherry, Larry Sherry, Norm Shindle, Bill Shipley, Craig Shirley, Bart Sizemore, Ted	

Smythe, Harry, Snider, Duke Snyder, Cory, Snyder, Gene Snyder, Gene Snyder, Jack Solomon, Eddie Sommerville, Andy Sosa, Elias Sothern, Denny Spencer, Daryl, Spencer, Roy Spencer, Roy Spooner, Karl Springer, Dennis Stack, Eddie Stainback, Tuck Stallings, George Standaert, Jerry Stanhouse, Don Stanky, Eddie Stark, Dolly, Statz, Jigger Steele, Bill Steele, Bill Steele, Elmer Steelenan, Farmer Steelman, Farmer Steelenson, Jerry Stevens, Ed Stewart, Brock Stewart, Brock Stewart, Bore Stewart, Dave	
Smythe, Harry	1934
Snider, Duke	1947-62
Snyder, Cory	1993-94
Snyder, Gene	1959
Snyder, Jack	1917
Solomon, Eddie	1973-75
Sommerville, Andy	1894
Sosa, Elias	1976-77
Sothern, Denny	1931
Spencer, Daryl	1961-63
Spencer, Roy	1937-38
Spooner, Karl	1954-55
Springer, Dennis	2001-02
Stack, Eddie	1912-13
Stainback, Tuck	1938-39
Stallings, George	1890
Standaert, Jerry	1925-26
Stanhouse, Don	1980
Stanky, Eddie	1944-47
Stark, Dolly	1910-12
Statz, Jigger	1927-28
Steele, Bill	1914
Steele, Elmer	1911
Steelman, Farmer	1900-01
Stein, Ed18	392-96, 98
Stengel, Casey	1912-17
Stephenson, Jerry	1970
Stevens, Ed	1945-47
Stewart, Brock	2016-19
Stewart, Dave	1978, 81-83
Stewart, Scott Stewart, Stuffy	2004
Stewart, Stuffy	1923
Stinson, Bob	1969-70
Stock, Milt	1924-26
Stovey, Harry	1893
Strahler, Mike	1970-72
Strang, Sammy	1903-04
Strawberry, Darryl	1991-93
Stricklett, Elmer	1905-07
Stripling, Ross	2016-20
Stripp, Joe	1932-37
Stryker, Dutch	1926
Stuart, Dick	1966
Stubbs, Franklin	1984-89
Ctulto Erio	
oluito, etit	. 2006-09
Stinson, Bob.  Stock, Milt.  Stovey, Harry  Strahler, Mike.  Strang, Sammy.  Strawberry, Darryl.  Stricklett, Elmer.  Stripling, Ross.  Stripp, Joe.  Stryker, Dutch.  Stuart, Dick.  Stubbs, Franklin.  Stults, Eric.  Sturtze, Tanyon.	.2006-09
Sturtze, Tanyon	. 2006-09 2008 1968-71
Sturtze, Tanyon Sudakis, Bill. Sukeforth, Clyde1	.2006-09 2008 1968-71 932-34, 45
Sturtze, Tanyon Sudakis, Bill. Sukeforth, Clyde1 Sullivan, Billy	. 2006-09 2008 1968-71 932-34, 45 1942
Sturtze, Tanyon Sudakis, Bill Sukeforth, Clyde Sullivan, Billy Sunkel, Tom.	. 2006-09 2008 1968-71 932-34, 45 1942 1944
Sturtze, Tanyon Sudakis, Bill Sukeforth, Clyde	. 2006-09 2008 1968-71 932-34, 45 1942 1944 2015
Sturtze, Tanyon Sudakis, Bill Sukeforth, Clyde	. 2006-09 2008 1968-71 932-34, 45 1942 1944 2015 1976, 78-81
Sulis, Elic Surakis, Bill Sukeforth, Clyde1 Sullivan, Billy. Sunkel, Tom. Surkamp, Eric Sutcliffe, Rick Sutton, Don.	. 2006-09 2008 1968-71 932-34, 45 1942 1944 2015 1976, 78-81 966-80, 88
Sudakis, Bill. Sukeforth, Clyde	1968-71 932-34, 45 1942 2015 1976, 78-81 966-80, 88 2007-08
Sudakis, Bill. Sukeforth, Clyde	1968-71 932-34, 45 1942 2015 1976, 78-81 966-80, 88 2007-08
Sudakis, Bill. Sukeforth, Clyde	1968-71 932-34, 45 1942 1944 2015 1976, 78-81 966-80, 88 2007-08
Sudakis, Bill. Sukeforth, Clyde	1968-71 932-34, 45 1942 1944 2015 1976, 78-81 966-80, 88 2007-08
Sudakis, Bill.  Sukeforth, Clyde	1968-71 932-34, 45 1942 1944 2015 1976, 78-81 1966-80, 88 2007-08 1941
Sudakis, Bill.  Sukeforth, Clyde	1968-71 932-34, 45 1942 2015 1976, 78-81 966-80, 88 2007-08 1941
Sudakis, Bill.  Sukeforth, Clyde	1968-71 932-34, 45 1942 2015 1976, 78-81 966-80, 88 2007-08 1941
Sudakis, Bill.  Sukeforth, Clyde	1968-71 932-34, 45 1942 1944 2015 1976, 78-81 966-80, 88 2007-08 1941 2010 1938-41 1995 1941, 47
Sudakis, Bill.  Sukeforth, Clyde	1968-71 932-34, 45 1942 1944 2015 1976, 78-81 966-80, 88 2007-08 1941 2010 1938-41 1995 1941, 47
Sudakis, Bill.  Sukeforth, Clyde	1968-71 932-34, 45 1942 1944 2015 1976, 78-81 9066-80, 88 2007-08 1941 1938-41 1995 1941, 47 1982-83

Tascille, Jack	
Tamulis, Vito	1938-41
Tapani, Kevin	1995
Tatum, Tommy	
Taveras, Alex	
Taylor, Chris	
Taylor, Danny	
Taylor, Harry	
Taylor, Zack	
Teed, Dick	
Templeton, Chuck	1955-56
Tepesch, Nick	
Tepsic, Joe	
Terry, Adonis	1890-91
Terwilliger, Wayne	1951
Thames, Marcus	
Thatcher, Grant	
Theriot, Ryan	
Thielman, Henry	
Thomas, Derrel	
Thomas, Fay	
Thomas, lan	
Thomas, Ray	
Thomasson, Gary	
Thome, Jim	
Thompson, Derek	
Thompson, Don	
Thompson, Fresco	

homonon * 4:14	1000	Wellach Time 1007 00	Missht Olarana -	10.47 50 1050
hompson, Milt		Wallach, Tim1993-96	Wright, Clarence 1901	1943-56, 1958
hompson, Tim		Walsh, Dave1990	Wright, Glenn1929-33	Duncan, Mariano2006
hompson, Trayce	2016-18	Walters, Zach2016	Wright, Jamey2012, 14	Durocher, Leo196
hormahlen, Hank	1925	Walton, Danny	Wright, Ricky 1982-83	Easler, Mike
hurston, Joe		Waner, Lloyd1944	Wrigley, Zeké1899	Ebel, Dino
hurston, Sloppy		Waner, Paul1941, 1943-44	Wunsch, Kelly 2005	Egan, Ben1
ierney, Cotton		Ward, Chuck1918-22	Wurm, Frank1944	Ferguson, Joe1988
iffee, Terry		Ward, Daryle	Wyatt, Whit 1939-44	Fitzsimmons, Freddie 1
ischinski, Tom		Ward, John Monte1891-92	Wynn, Jimmy 1974-75	Geren, Bob
odd, Al	1939	Ward, Preston1948		Gilliam, Jim1965
oles, Andrew	2016-18	Ward, Rube1902	Υ	Gimenez, Chris
olleson, Shawn	2012-13	Warner, Jack1929-31	Yale, Ad1905	Gomez, Preston1965
omko, Brett		Warren, Tommy1944	Yarrison, Rube	197
		Warwick, Carl1961	Yeager, Joe1898-1900	Gregson, Glenn
ooley, Bert				
orborg, Jeff		Wasdell, Jimmy1940-41	Yeager, Steve	Haines, Jesse
orreyes, Ronald		Washington, Ron1977	Yingling, Earl1912-13	Hansen, Dave20
acewski, Dick		Watkins, George1936	Young, Eric 1992, 97-99	Hartsfield, Roy
axler, Brian	1990	Watson, Tony 2017	Young, Delwyn2006-09	Hayworth, Ray1
eadway, George	1894-95	Wayne, Gary1994	Young, Matt1987	Hendrick, George2
eadway, Jeff		Weaver, Eric1998	Young, Michael 2013	High, Andy
			Tourig, Wildridgi2013	
eanor, Matt		Weaver, Jeff 2004-05, 2009-10	Z	Hillman, Trey20
reinen, Blake	2019-	Webb, Hank1977		Hines, Ben 1985-86, 1988
emark, Nick	1934-36	Webber, Les 1942-46	Zachary, Chink1944	Hoffman, Glenn 1999-2
emper, Overton		Webster, Mitch	Zachary, Tom 1934-36	Honeycutt, Rick 2006-2
evino, Alex		Weiss, Gary1980-81	Zachry, Pat1983-84	Hough, Charlie1998
			Zahn, Geoff1973-75	
iunfel, Carlos		Welch, Bob		Howell, Ken
licek, Rick		Wellman, Brad1987	Zeile, Todd	Hyers, Tim
ombley, Mike		Wells, David2007	Zimmer, Don 1954-59, 63	Jauss, Dave
oncoso, Ramon		Wells, John1944	Zimmerman, Bill1915	Johnston, Jimmy
sao, Chin-hui 20		Wells, Terry1990	Zimmerman, Eddie 1911	Kelley, Joe
ucker, Tommy		Werhas, John 1964-65, 67	MANAGERS	Killefer, Bill
udor, John		Werth, Jayson 2004-06		Lasorda, Tommy197
ırner, Justin	2014-20	West, Matt	Alston, Walter1954-76	Lavagetto, Cookie195
rson, Ty	1928	West, Max 1928-29	Barnie, Billy	Lefebvre, Jim197
		Wetteland, John	Carey, Max 1932-33	Lehmann, Danny 2018, 2
U			Dahlen, Bill	
	1004	Weyhing, Gus1900		Lett, Jim200
nderwood, Fred		Wheat, Mack 1915-19	Donovan, Patsy1906-08	Lombard, George2016-2
rías, Julio	2016-	Wheat, Zack1909-26	Dressen, Chuck1951-53	Lopes, Davey20
ribe, Juan	2011-15	Wheeler, Ed1902	Durocher, Leo 1939-46, 48	Lyons, Ted
tley, Chase		White, Barney1945	Ebbets, Charles1898	Mattingly, Don 200
doy, oridoo	2010 10		Foutz, Dave1893-96	
V		White, Bill		McGinnity, Joe
		White, Devon1999-2000	Griffin, Mike1898	McGuiness, Connor 20
ail, Mike		White, Larry1983-84	Grimes, Burleigh1937-38	McGwire, Mark 201
aldes, Ismael	1994-2000	White, Mitch 2020-	Hanlon, Ned1899-1905	Miller, Otto 192
aldes, Rene		White, Myron 1978	Hoffman, Glenn1998	Mota, Manny1980-
aldez, Wilson			Johnson, Davey1999-00	
		White, Tyler	Lasorda, Tommy1977-96	Mulleavy, Greg1958
alentin, Jose		Whitfield, Terry1984-86		196
alentine, Bobby		Whiting, Jesse 1906-07	Little, Grady2006-07	Mueller, Bill
alenzuela, Fernando .		Whitman, Dick1946-49	Lumley, Harry1909	Murray, Eddie200
alera, Breyvic	2018	Whitted, Possum 1922	Mattingly, Don	Olson, Ivy
alle, Hector		Wicker, Kemp1941	McGunnigle, Bill1890	Ortiz, Luis
alo, Elmer			Roberts, Dave 2016-	Osteen, Claude1999
		Wieland, Joe	Robinson, Wilbert1914-31	
an Buren, Deacon		Wilhelm, Hoyt		Ozark, Danny196
ance, Dazzy	1922-32, 35	Wilhelm, Kaiser1908-10	Russell, Bill1996-98	198
ance, Sandy	1970-71	Wilkins, Rick	Shotton, Burt 1947-50	Pentland, Jeff200
an Cuyk, Chris	1950-52	Willhite, Nick1963-66	Stengel, Casey 1934-36	Perranoski, Ron
an Cuyk, Johnny			Sukeforth, Clyde 1947	
		Williams, Dick1951-54, 56	Torre, Joe2008-10	Phillips, Lefty196
ande Berg, Ed		Williams, Eddie 1997		Pitler, Jake194
an Slyke, Scott		Williams, Jeff1999-2002	Tracy, Jim2001-05	Prior, Mark2
argas, Claudio	2009	Williams, Leon	Ward, John "Monte"1891-92	Reese, Pee Wee
aughan, Arky 194		Williams, Reggie D 1985-87		Reiser, Pete196
elez, Eugenio		Williams, Reggie B1995	COACHES	Riggleman, Jim 200
enable, Will			Adams, Red1969-80	
		Williams, Stan	Amalfitano, Joey1983-98	Roenicke, Ron
enafro, Mike		Williams, Todd1995	Pard look	Russell, Bill1987-91, 1994
enditte, Pat		Williams, Woody1938	Bard, Josh 2016-17, 2020	Ruth, Babe
entura, Robin	2003-04	Wills, Maury 1959-66,	Basgall, Monty1973-86	Schaefer, Bob
erdugo, Alex		69-72	Bates, Aaron	Scioscia, Mike199
ersalles, Zoilo		Wilson, Brian	Becker, Joe1958-64	
ckers, Rube			Beringer, Carroll1967-72	Shelby, John
uncis, Rubë		Wilson, Eddie 1936-37		Smith, Reggie199
-ti Ol-		Wilson, Hack	Blades, Ray	Stengel, Casey1932-33, 1949
		Wilson, Robert1958	Bowa, Larry 2008-10	Sukeforth, Clyde 1949
zcaino, Jose		Wilson, Steve	Bragan, Bobby1960	Taylor, Zack
zcaino, Jose	98-00		Brown, Brant2018-	Tincup, Ben
zcaino, Jose			Bundy, Lorenzo	
zcaino, Jose		Wilson, Tex		
zcaino, Jose osmik, Joe		Wilson, Tom		
zcaino, Joseosmik, Joe	1940-41		Bryant, Clay1961	
zcaino, Joseosmik, Joe	1940-41	Wilson, Tom	Bryant, Clay1961 Castro, Juan2016-17	Van Scoyoc, Robert2
osmik, Joe	1940-41	Wilson, Tom	Bryant, Clay1961 Castro, Juan2016-17	Van Scoyoc, Robert2 Valentin, John20
zcaino, Jose	1940-41	Wilson, Tom	Bryant, Clay	Van Scoyoc, Robert
zcaino, Jose	1940-41	Wilson, Tom         2004           Windhorn, Gordon         .1961           Winford, Jim         .1938           Winham, Lave         .1902           Winsett, Tom         .1936-38	Bryant, Clay.       .1961         Castro, Juan.       .2016-17         Clark, Jack       .2001-03         Colborn, Jim.       .2001-05	Van Scoyoc, Robert         2           Valentin, John         20'           Walker, Dixie         197           Walker, Rube         197
zcaino, Jose	1940-41 1917 1952-54 2008-09 1898	Wilson, Tom	Bryant, Clay	Van Scoyoc, Robert
zcaino, Jose	1940-41 1917 1952-54 2008-09 1898	Wilson, Tom         2004           Windhorn, Gordon         .1961           Winford, Jim         .1938           Winham, Lave         .1902           Winsett, Tom         .1936-38	Bryant, Clay. 1961 Castro, Juan. 2016-17 Clark, Jack. 2001-03 Colborn, Jim. 2001-05 Corriden, Red 1941-46 Cresse, Mark. 1974-98	Van Scoyoc, Robert
zcaino, Jose	1940-41 1917 1952-54 2008-09 1898 1939-47	Wilson, Tom	Bryant, Clay. 1961 Castro, Juan. 2016-17 Clark, Jack. 2001-03 Colborn, Jim. 2001-05 Corriden, Red 1941-46 Cresse, Mark. 1974-98	Van Scoyoc, Robert
zcaino, Jose	1940-41 1917 1952-54 2008-09 1898 1939-47 1913	Wilson, Tom     2004       Windhorn, Gordon     .1961       Winford, Jim     .1938       Winham, Lave     .1902       Winsett, Tom     .1936-38       Winston, Hank     .1936       Withrow, Chris     .2013-15       Witt, Whitey     .1926	Bryant, Clay.         .1961           Castro, Juan.         .2016-17           Clark, Jack.         .2001-03           Colborn, Jim.         .2001-05           Corriden, Red.         .1941-46           Cresse, Mark.         .1974-98           Crim, Chuck.         .2013-15	Van Scoyoc, Robert         .2           Valentin, John         .201           Walker, Dixie         .197           Walker, Rube         .198           Wallace, Dave         .199           Wallach, Tim         .2004-05, 20           Ward, Turner         .201
zcaino, Jose	1940-41 1917 1952-54 2008-09 1898 1939-47 1913 1951-58	Wilson, Tom. 2004 Windhorn, Gordon. 1961 Winford, Jim. 1938 Winham, Lave. 1902 Winsett, Tom. 1936-38 Winston, Hank. 1936 Withrow, Chris. 2013-15 Witt, Whitey. 1926 Wojey, Pete. 1954	Bryant, Clay         .1961           Castro, Juan         .2016-17           Clark, Jack         .2001-03           Colborn, Jim         .2001-05           Corriden, Red         .1941-46           Cresse, Mark         .1974-98           Crim, Chuck         .2013-15           Debus, Jon         .2005	Van Scoyoc, Robert         .2           Valentin, John         .201           Walker, Dixie         .197           Walker, Rube         .199           Wallace, Dave         .199           Wallach, Tirm         .2004-05, 20           Warther, Dan         .201           Warther, Dan         .200
zcaino, Jose	1940-41 1917 1952-54 2008-09 1898 1939-47 1913 1951-58 1902	Wilson, Tom     2004       Windhorn, Gordon     .1961       Winford, Jim     .1938       Winham, Lave     .1902       Winsett, Tom     .1936-38       Winston, Hank     .1936       Withrow, Chris     .2013-15       Witt, Whitey     .1926	Bryant, Clay. 1961 Castro, Juan. 2016-17 Clark, Jack. 2001-03 Colborn, Jim. 2001-05 Corriden, Red 1941-46 Cresse, Mark. 1974-98 Crim, Chuck. 2013-15 Debus, Jon. 2005 Dempsey, Rick. 1999-00	Van Scoyoc, Robert         .2           Valentin, John         .201           Walker, Dixie         .197           Walker, Rube         .199           Wallace, Dave         .199           Wallach, Tirm         .2004-05, 20           Warther, Dan         .201           Warther, Dan         .200
zcaino, Jose	1940-41 1917 1952-54 2008-09 1898 1939-47 1913 1951-58 1902	Wilson, Tom	Bryant, Clay.         .1961           Castro, Juan.         .2016-17           Clark, Jack.         .2001-03           Colborn, Jim.         .2001-05           Corriden, Red.         .1941-46           Cresse, Mark.         .1974-98           Crim, Chuck.         .2013-15           Debus, Jon.         .2005           Dempsey, Rick.         1999-00           Donnelly, Rich.         .2006-07	Van Scoyoc, Robert         .2           Valentin, John         .20           Walker, Dixie         .19           Walker, Rube         .1           Wallace, Dave         .199           Wallach, Tim.         .2004-05, 20           Ward, Turner         .201           Warthen, Dan         .200           Woodward, Chris         .201
ictorino, Shane	1940-4119171952-542008-0918981939-4719131951-5819022012-13	Wilson, Tom. 2004 Windhorn, Gordon. 1961 Winford, Jim. 1938 Winham, Lave. 1902 Winsett, Tom. 1936-38 Winston, Hank. 1936 Withrow, Chris. 2013-15 Witt, Whitey. 1926 Wojey, Pete. 1954	Bryant, Clay. 1961 Castro, Juan. 2016-17 Clark, Jack. 2001-03 Colborn, Jim. 2001-05 Corriden, Red 1941-46 Cresse, Mark. 1974-98 Crim, Chuck. 2013-15 Debus, Jon. 2005 Dempsey, Rick. 1999-00	Tracy, Jim 1999-2  Van Scoyoc, Robert

## **Uniform Numbers In Dodger History**

Since 1932, hundreds of players and coaches have put on a Dodger uniform, wearing every single number from 1 to 77 as well as 0, 00, 97 and 99. On April 15, from 2007-19 the Dodgers all wore No. 42 to celebrate the 60th-72nd anniversaries of Jackie Robinson breaking the color barrier. Pitcher Joe Beimel's No. 97 was the highest number ever worn by a player during a regular-season game until Manny Ramirez donned No. 99 in 2008. In 2014, Brian Wilson became the first Dodger to wear 00. Pee Wee Reese's No.1 was officially retired on July 4, 1984, one of nine numbers that have been retired. Below is a list of the different numbers worn by Dodgers since 1932 and the years in which they were worn.

00	
Brian Wilson	2013-14
0 Al Olivor	1005
Al Oliver Danny Lehmann	2018
1	
Johnny Frederick	1932-34
Buzz Boyle	1935
Freddie Lindstrom Woody English	1027 20
Packy Rogers	1937-36
Gene Moore	1939
Charlie Gilbert Pee Wee Reese	1940
Pee wee Reese	. 1940-42, 1946-52
Paul Waner	1943-44
Mike Sandlock	1945
Billy Grabarkewitz	1969-72
Rick Auerbach Derrel Thomas	1070
Gary Weiss	1980-81
2	
Mickey Finn Joe Judge Jim Bucher	1933
Jim Bucher	1934-37
Leo Durocher 19	938-46, 48,
Bobby Morgan195	1961-64
Randy Jackson	1956-58
Don Demeter	1958-60
Dick Schofield	1966-67
Tommy Dean	1967
Bart Shirley	1968
Bobby Valentine	1969,
Tommy Lacorda	1971-72
	. 1977-96
Tommy Lasorda	. 1977-96
Joe Stripp	1977-96
Joe Stripp	1977-96
Joe Stripp Pete Coscarart Alex Kampouris Stan Rojek 194	1977-96 1932-37 1938-41 1942-43
Joe Stripp Pete Coscarart Alex Kampouris Stan Rojek 194 Red Barkley	1977-96 1932-37 1938-41 1942-43 12, 1946-47
Joe Stripp	1977-96 1932-37 1938-41 1942-43 12, 1946-47 1943
Joe Stripp	1977-96 1932-37 1938-41 1942-43 12, 1946-43 1944 1944 1944
Joe Stripp	1977-96 1932-37 1938-41 1942-43 12, 1946-43 1944 1944 1944
Joe Stripp	1977-96 1932-37 1938-41 1942-43 42, 1946-47 1944 1944 1945 1948-54
Joe Stripp	1977-96 1932-37 1938-41 1942-43 1943 1944 1944 1945 1948-54 1956
Joe Stripp	. 1977-96 . 1932-37 . 1938-41 . 1942-43 12, 1946-47 . 1944 . 1944 . 1945 . 1948-54 . 1956 . 1957-58
Joe Stripp	. 1977-96 . 1932-37 . 1938-41 . 1942-43 12, 1946-47 . 1943 . 1944 . 1945 . 1945 . 1956-78 . 1967-78
Joe Stripp	1977-96 1932-37 1938-41 1942-43 1944-43 1945 1945 1945 1948-54 1961-73 1961-73 1976-78
Joe Stripp	. 1977-96 . 1932-37 . 1938-41 . 1942-43 12, 1946-43 . 1943 . 1944 . 1945 . 1948-54 . 1961-73 . 1976-78 1976-78
Joe Stripp	1932-37. 1932-37. 1938-41. 1942-43. 1944-47. 1944. 1945. 1956. 1957-58. 1967-78. 1976-78. 1983-88. 1983-88.
Joe Stripp	. 1932-37 . 1938-41 . 1938-41 . 1942-43 . 12, 1946-47 . 1944 . 1944 . 1948-54 . 1966-73 . 1976-78 . 1976-78 . 1983-88 . 1989-91 . 1999-91
Joe Stripp	1932-37 1932-37 1938-41 1942-43 1944-47 1943 1944 1945 1956 1957-58 1967-78 1976-78 1983-88 1983-88 1983-88 1983-88 1995-91.
Joe Stripp	1932-37 1932-37 1938-41 1942-43 1944-47 1943 1944 1945 1956 1957-58 1967-78 1976-78 1983-88 1983-88 1983-88 1983-88 1995-91.
Joe Stripp Pete Coscarart Alex Kempouris. Stan Rojek. 194 Red Barkley. Eddie Basinski Gene Mauch. Fats Dantonio. Babe Herman. Billy Cox. Chico Fernandez Elmer Valo Willie Davis Glenn Burke Rudy Law Steve Sax. Jeff Hamilton. Jody Reed. Eddie Pye. Chad Forville Alex Cora. Cessar Izturis. 22	. 1932-37 . 1938-41 . 1948-43 . 1948-43 . 1948-47 . 1948 . 1948-54 . 1956-8 . 1961-73 . 1976-78 . 1983-88 . 1983-88 . 1985-91 . 1995-97 . 1995-97
Joe Stripp Pete Coscarart Alex Kampouris Stan Rojek 194 Red Barkley Eddie Basinski Gene Mauch Fats Dantonio. Babe Herman Billy Cox Chico Fernandez Elmer Valo Willie Davis Glenn Burke Rudy Law Steve Sax Jeff Hamilton Jody Reed Eddie Pye Chad Fonville Alex Cora Cesar Izturis 2 Julio Lugo	1932-373-38-41 1932-373-38-41 1942-43 12, 1946-47 1943-312, 1944-41 1944-1945-1946-1957-58 1957-58 1957-58 1957-58 1957-58 1958-91 1993-91 1993-97 1995-97 1995-97 1998-2001 2006
Joe Stripp	. 1932-37 . 1938-41 . 1938-41 . 1948-47 . 1948-47 . 1944 . 1944 . 1948-54 . 1948-54 . 1956-57 . 1976-78 . 1976-78 . 1978-1980 . 1993-91 . 1993-97 . 1995-97 . 1998-2001 . 1998-2006 . 2006
Joe Stripp	1932-37 1932-37 1938-41 1942-33 12, 1946-47 1944 1944 1945 1956 1957-58 1976-78 1976-78 1976-78 1989-91 1993-91 1995-91 19
Joe Stripp	. 1977-96 . 1932-37 . 1938-41 . 1942-43 . 1944-47 . 1943 . 1944 . 1944 . 1945 . 1946-73 . 1976-78 . 1976-78 . 1976-78 . 1976-78 . 1976-79 . 1976-79 . 1995-97 . 1995-97 . 1995-97 . 1995-2006 . 2006 . 2007 . 2007 . 2008 . 2008 . 2009 . 2010
Joe Stripp Pete Coscarart Alex Kampouris. Stan Rojek	. 1977-96 . 1932-37 . 1938-41 . 1942-43 . 1946-47 . 1943 . 1944 . 1944 . 1948-54 . 1956-58 . 1961-73 . 1976-78 . 1983-88 . 1989-91 . 1995-97 . 1995-97 . 1995-97 . 2007 . 2007 . 2007 . 2009 . 2009-201 . 2009-101 . 2009-101
Joe Stripp Pete Coscarart Alex Kampouris. Stan Rojek. 194 Red Barkley Eddie Basinski Gene Mauch. Fats Dantonio. Babe Herman. Billy Cox. Chico Fernandez Elico Fernandez Elico Fernandez Steve Sax Jeff Hamilton. Jody Reed. Eddie Pye Chad Fonville Alex Cora. Cesar Izturis 2 Julio Lugo. Brady Clark Bill Mueller. Delwyn Young. Kavier Paul. Ronnie Belliard Juan Castro.	1932-373-38-41 1932-373-41 1942-43 12, 1946-47 1944 1945 1945 1966 1957-58 1957-58 1957-58 1958-98 1993-97 1993-97 1995-97 1995-97 2006 2007 2007 2008 2009-10
Joe Stripp	. 1977-96 . 1932-37 . 1938-41 . 1948-47 . 1948-47 . 1948-54 . 1948-54 . 1956-68 . 1961-73 . 1976-78 . 1976-78 . 1983-88 . 1985-97 . 1995-97 . 1995-97 . 2006 . 2006 . 2007 . 2007 . 2007 . 2007 . 2011 . 2011 . 2011

gers all wore No. 42 to celebrate th nighest number ever worn by a play the first Dodger to wear 00. Pee We	9
of the different numbers worn by	D
Carl Crawford2014-16 Chris Taylor2016-	
4	
Hack Wilson       1932-34         Frenchy Bordagaray       1935-36         Tony Malinosky       1937         Dolph Camilli       1938-43         Gil Hodges       1943         Gil English       1944         Babe Herman       1945         Mike Sandlock       1946 <b>Duke Snider 1947-62</b>	
Tom Hutton 1966, 1969 Kevin Pasley 1974, 76-77	
5	
Tony Cuccinello1932-34,	
Johnny Cooney 1935 Ben Geraghty 1936 Jack Radtke 1936 Cookie Lavagetto 1937-41,	
1946-48 Arky Vaughan 1942-43 Clancy Smyres1944	
Ben Chapman 1944-45	
Johnny Peacock	
Tommy Brown	
Charlie Kress1954 Norm Larker1958-61	
Dick Nen	
Johnny Oates	
Dave Hansen       1993-96         Chip Hale       1997         José Vizciano       1998-99	
Gary Sheffield	
Jim Riggleman2001-02 Tyler Houston2002	
Jason Romano2003 Hee-Seop Choi2004-05	
Nomar Garciaparra2006-08 Mark Loretta2009	
Reed Johnson2010 Juan Uribe2011-15	
Alberto Callaspo2015 Corey Seager2015-	
6	
Lefty O'Doul. 1932-33 Sam Leslie. 1933-35 Buddy Hassett. 1936-37 Johnny Hudson. 1938-40 Tony Giuliani 1941 Joe Medwick. 1940, 1942 Carden Gillenwater 1943 Charlie Dressen 1943 Charlie Dressen 1944 Bill Hart 1944-4 Bill Hart 1946-60 Ron Fairly 1960-69 Steve Garvey 1969-82 Jolbert Cabrera 2003 Brent Mayne. 2004 Jason Grabowski 2005	
20011 G10D0W3N12003	

-	
Kenny Lofton.         20           Tony Abreu.         20           Joe Torre.         2008           Aaron Miles.         2           Jerry Hairston Jr.         2012           Darwin Barney.         2C           Charlie Culberson         2C           Curtis Granderson         2C           Danny Lehmann         2C           Brian Dozier         2C           Robert Van Scoyoc         2C	011 -13 015 016 017 018 018
7	
Glen Wright 1932- Johnny McCarthy 19 George Earnshaw 1935- Johnny Hudson 1936- Lindsay Brown 19 Packy Rogers 19 Ray Thomas 19 Charlie Dressen 1939 1951-53, 19 Joe Medwick 19 Pete Reiser 1947- Mike McCormick 19 Don Demeter 15 Daryl Spencer 15 Lee Walls 1962- Dick Stuart 19 Tommy Dean 19 Bob Bailey 19 Roy Hartsfield 1969- Steve Yeager 1973- Tracy Woodson 19 Alfredo Griffin 1989- Billy Ashley 1992- Greg Gagne 1996- Paul Konerko 19 Tripp Cromer 1998- José Vizciano 2000- Mike Kinkade 2002-	33 34 36 37 37 38
Charlie Dressen 1939	16
1951-53, 19 Joe Medwick	58 43 48
Mike McCormick 10	10
Don Demeter 10	คา
Daryl Spencer 19	161
Lee Walls1962-	64
Dick Stuart19	66
Tommy Dean19	67
Bob Bailey19	68
Roy Hartsfield 1969-	72
Steve Yeager 1973-	85
Tracy Woodson19	87
Alfredo Griffin 1989-	91
Billy Ashley1992-	95
Greg Gagne1996-	9/
Paul Konerko	98
Iripp Cromer1998-	99
Jeff Branson2000-	JU .∩1
Mike Kinkade 2002- Tom Wilson 20 JD. Drew 2005- James Loney 2007 Nick Punto 2012 Alex Guerrero 2014	01 03
Tom Wilson20	04 04
J.D. Drew 2005-	06
James Loney 2007	-12
Nick Punto2012	-13
Alex Guerrero2014	-15
Julio Urías201	6-
8	
Gordon Slade	70
loke Flowers 10	JZ ZZ
Jake Flowers	JJ 36
Paul Chervinko 1937-	38
Sid Gautreaux   1937	37
Gilly Campbell	38
Art Parks19	39
Joe Vosmik1940	-41
Jimmy Wasdell 19	941
Bobo Newsom1942-	43
Howie Schultz 1943- Ed Stevens	47
Ed Stevens19	45
Hai Gregg	47
Hal Gregg       19         Don Lund       19         George Shuba       1948-6	40 50
1952-	50, 55
Dale Mitchell. 10	56
Rocky Nelson	56
Dale Mitchell19 Rocky Nelson19 Johnny Roseboro 1957-58	3,
1960-	67
Ron Fairly19	59
Danny Ozark	68
Ron Fairly19 Danny Ozark19 Bob Stinson1969-	70
Duko Simo 10	271

N	lly 4, 1984, one of nine nu n they were worn.	
	Dick Dietz Jerry Royster Reggie Smith Mark Belanger Gary Carter Joey Arnalfitano Mark Grudzielanek .19 Ron Coomer Olmedo Saenz Shane Victorino Don Mattingly Bob Geren Manny Machado Bob Geren Zach McKinstry	1972 .1973-75 .1977-81 1982 1991 1983-98 99-2002 2003 2004-07 2012 2008-15 2018 2018 2020
	9	1070.70
	Danny Taylor	1936
	Babe Phelps Billy Sullivan Bill Hart Lloyd Waner Tommy Brown Bill White Jack Graham Arky Vaughan. Bob Ramazzotti. Rocky Bridges Dixle Howell. Gino Cimoli Wally Moon. Al Ferrara Andy Kosco. Terry McDermott	1943
	Tommy Brown	1944-45 1945
	Jack Graham Arky Vaughan	1946 1947-48
	Rocky Bridges	1949
	Gino Cimoli	1956-58 1959-65
	Al Ferrara Andy Kosco	1966-68 1969-70
	Terry McDermott Ellie Rodriguez	1972
	Gary Thomasson	7-78, 1981 1979-80
	Don Crow	1982 1984-86
	Mickey Hatcher1 Todd Hundley1	1987-90 1999-00, 2003-04
	Marquis Grissom Jason Phillips	2001-02
	Juan Pierre	2006 2007-09
	Russ Mitchell	2010
	Dee Gordon Yasmani Grandal	. 2011-14 .2015-18
	Marquis Grissom Jason Phillips Grady Little Juan Pierre Garret Anderson Russ Mitchell Hector Gimenez Dee Gordon Yasmani Grandal Kristopher Negrón Gavin Lux	2019
	10	
	Al Lopez Ray Berres	1932-35
	Freddie Fitzsimmons	1936
	Bert Haas	1937-38
	Carl Doyle	1939
	Ray Berres. Freddie Fitzsimmons. Randy Moore. Bert Haas. Roy Spencer. Carl Doyle. Ray Hayworth Gus Mancuso. Mickey Owen Ernie Rudolph Bruce Edwards Earl Naylor Lew Riggs.	1940 .1941-45
	Ernie Rudolph Bruce Edwards	1945 .1946-51
	Lew Riggs	1946

Rube Walker..........1951-58 Bobby Bragan .......1960

Clay Bryant . . . . . . . . . . 1961

-# T 1004 70	hartis Callaga 2011 10	Tara Dualia 10.41	Fally Dadwinson 1005
eff Torborg 1964-70	Justin Sellers 2011-12	Tom Drake	Felix Rodriguez
Ron Cey	Bobby Abreu2012	Kirby Higby	Dave Wallace1995
Dave Anderson 1983-89, 92	Mark McGwire2013	Bobby Bragan 1943-44	Juan Castro
uan Samuel1990-92	John Valentin2014	Stan Andrews 1944-45	Geronimo Berroa20
Chris Gwynn	Juan Nicasio2015	Lew Riggs1946	Jim Lett
Chad Curtis 1996	Turner Ward 2016-18	Dick Whitman1946	Kazuhisa Ishii 2002-
(en Huckaby1996-97	Dino Ebel2019	Clyde Sukeforth1949-50	Mitch Jones20
Otis Nixon1997		Johnny Rutherford1952	Jason Repko2005-
osé Vizciano 1998	13	Sandy Amoros1954-57	A.J. Ellis
Sary Sheffield 1998-01	Burleigh Grimes1938	Irv Noren1960	Micah Johnson20
Hideo Nomo 2002-04	Kirby Higbe 1941-43,	Ed Rakow 1960	Brandon Morrow 2
ose Valentin2005	1946-47	Tim Harkness 1961-62	Kyle Farmer20
Danys Baez2006	Ralph Branca1944-45,	Bob Miller1963-67	Joe Kelly20
Vilson Betemit 2006-07	1947-51, 1953	Tom Haller	
	Tommy Warren	Richie Allen1971	18
Andy LaRoche	John Douglas	Davey Lopes 1972-81, 2011-	Fred Heimach1930
arry Bowa2008-10	Joe Ferguson	Gil Reyes 1983-85, 1987-88	Bert Delmas19
Tony Gwynn Jr 2011-12	1978-81, 1988-94	Chris Gwynn	Len Koenecke1934
Michael Young2013	Antonio Osuna1995-00	Dave Hansen	Dick Siebert19
ustin Turner2014-	Jim Leyritz2000	Tom Prince1994-98	Harry Eisenstat 1936
11	Alex Cora	Davey Johnson 1999	Tot Pressnell1938-
11	Oscar Robles 2005-06	Shawn Green 2000-04	Steve Rachunok19
Clyde Sukeforth 1932-34		Scott Erickson2005	Lew Riggs1941
onny Frey1933	Wilson Valdez	Rafael Furcal 2006-11	Johnny Cooney 1943
Nick Tremark 1934-36	Terry Tiffee2008		Clyde King19
George Watkins1936	Angel Berroa2008	Austin Barnes2016-	Vic Lombardi1945
red Frankhouse 1937-38	Orlando Hudson2009	16	Dick Whitman1948
ony Lazzeri1939	Ryan Theriot		
Dixie Walker 1939-47	Ivan DeJesus Jr 2011-12	Van Lingle Mungo1932-41	Wayne Belardi 1950
	Hanley Ramirez2012-14	Billy Herman 1941-43, 1946	Jim Hughes
ack Banta1947-50	Juan Castro2016-17	Pat Ankenman	Solly Drake
Carl Erskine	Max Muncy2018-	Barney Koch1944	Sandy Amoros19
Dick Gray1958-59	14	Eddie Miksis1944	Charley Smith 1960
3ob Lillis 1960-61	14	Art Herring1944-46	Carroll Beringer1962
arry Burright1962	Bud Clancy1932	Joe Medwick1946	Preston Gomez1965
(en McMullen 1963-64	George Kelly	Ray Blades1947	Bill Russell 1969-91, 1994-
Bart Shirley 1964, 1966, 1968	Del Bissonette1933	Clyde King 1947-48	Jim Leyritz20
ohn Kennedy1965-66	Joe Hutcheson1933	Morrie Martin1949	Tim Bogar20
ommy Dean1967	Wally Millies	Earl Mossor	Jim Lett2002
Manny Mota 1969-13	Frank Lamanske1935	Ken Lehman 1952, 1956-57	José Hernandez20
risbel Arruebarrena2014	Frank Skaff1935	Danny McDevitt1957-60	Paul Bako20
immy Rollins2015	Ox Eckhardt1936	Ron Perranoski	Ramon E. Martinez 2006
	Roy Spencer1937	Rocky Colavito 1968	Hiroki Kuroda 2008
Micah Johnson2016	Freddie Fitzsimmons1938-43	Bill Sudakis	Matt Treanor2
osh Reddick2016	Chris Haughey1943	Rick Monday 1977-84	Tim Federowicz2
ogan Forsythe	Rube Melton1944	Ron Perranoski	Chone Figgins 2
A.J. Pollock2019-	Lee Pfund1945	Hideo Nomo1995-98	Roger Bernadina2
12	Ferrell Anderson1946	Mark Grudzielanek 1998	Jose Peraza2
	Dick Whitman1947	Paul Lo Duca1999-04	Kenta Maeda 2016
/al Picinich 1932-33	Gil Hodges1947-61	Steve Finley2004	
immy Jordan1934-36	Ken McMullen1962	Jim Tracy2004-05	19
uke Hamlin	Bill Skowron1963	Andre Ethier2006-17	Ray Phelps1930
3ob Chipman1941-1942, 44	John Werhas1964-65, 1967	Bob Geren2018	Chick Outen
Babe Dahlgren1942	Len Gabrielson 1967-70	Will Smith2019-	Babe Phelps1935
Rex Barney1943		Will Striid12019-	Ralph Birkofer1
Rube Melton1943	Von Joshua	17	Jim Lindsey1
ddie Stanky1944-47	1973-74, 1979	Watty Clark	Ira Hutchinson19
	Tom Haller1971		
rv Palica 1948-51, 1954	Chris Cannizzaro1972-73	1935-37 Buzz Boyle	Herman Franks1940
Ralph Branca1952	Ivan DeJesus1974-76	Max Butcher1933-34	Cliff Dapper1 George Washburn1
rank Kellert	Mike Scioscia1980-92		
abe Birrer1958	1997-98	Jimmy Ripple	Charlie Fuchs1
ommy Davis 1960-66	Delino DeShields1994-96	Whitlow Wyatt	Ed Head1
lob Bailey1967	F.P. Santangelo2000	Tom Seats	Morrie Aderholt19
m Fairey 1968	Jeff Reboulet2001-02	Don Lund	Joe Hatten
'on Joshua1969-70	Larry Barnes2003	Tommy Tatum	Joe Landrum
ousty Baker1976-83	Jim Lett2004-05	Bob Ramazzotti1948	Johnny Schmitz195
ay Johnstone1985	Bill Mueller2006	Carl Erskine	Jim Gilliam1953
ill Madlock1985-87	Mike Lieberthal 2007	1950-59	20
anny Heep1987-88	Pablo Ozuna2008	Phil Ortega1960-64	•
Villie Randolph 1989-90	Juan Castro2009	Hector Valle	Sloppy Thurston1932
uis Lopez1990	Jamey Carroll 2010-11	Jim Barbieri	Glenn Chapman1
Gary Carter1991	Mark Ellis2012-13	Nate Oliver1967	Harry Eisenstat
	Dan Haren	Hank Aguirre1968	Zack Taylor1935
Dave Anderson	Enrique Hernández2015-20	Jim Bunning 1969	Tom Baker
eff Treadway1994-95		Camilo Pascual1970	Ernie Koy1938
Brett Butler1995	15	Tom Paciorek1971-75	Wes Flowers19
(arim Garcia1995-97	Dazzy Vance	Joe Simpson	Larry French
im Eisenreich 1998	Ownie Carroll	Greg Brock1983	Kemp Wicker
1111 E130111010111		Rafael Landestoy1983-84	Al Glossop
	Inm Baker 1036		
Mike Devereaux 1998	Tom Baker	Len Matuszek 1095-97	Tommy Warren 10
Mike Devereaux 1998 im Tracy2001-04	Bob Logan	Len Matuszek1985-87	Tommy Warren
Mike Devereaux	Bob Logan	Rick Dempsey 1989-90	Ralph Branca1946
Mike Devereaux 1998 im Tracy2001-04	Bob Logan		Tommy Warren

Millard Humber   1962   Unicksyp Deal   1939   Okt Sport   1962   Okt Sport   1962   Okt Sport   1964   Ok				
Dary   Spencer   1962   Fed Evans   1959   Joe Gellighre   1940   Joe Colleghre   1940   Darb (Scott   1968)   Spencer   1940   Darb (Scott   1968)   Spencer   1940   Darb (Scott   1940)   Spencer   1940   Spencer   1940   Darb (Scott   1940)   Spenc	Dick Farrell1961	Buddy Hassett1938	Bill Crouch	Hiram Bocachica2002
Dick Scott.   1963   36 en Tincup.   1941   34   Jes Seo   1941   34   Ferrara   1963   36   36   36   36   36   36   36	Willard Hunter1962		Al Hollingsworth1939	Wilkin Ruan 2002-03
Dens	Daryl Spencer	Red Evans	Joe Gallagher	Antonio Perez2004-05
Don Sutton 1966-80, 1968   Seol Chipman	Dick Scott1963	Ben Tincup1940	Tommy Tatum 1941	Jae Seo2006
Candy Maldonado	Al Ferrara 1963, 1965	Johnny Allen	Paul Waner 1941	Toby Hall2006
Candy Meldonedo 1982-95 Ed Amelung 1984. 1986 Larry See	Don Sutton1966-80, 1988	Bob Chipman1943	Augie Galan1941-46	Einar Diaz2006
Larry See	Candy Maldonado1982-85			Luis Gonzalez 2007
Larry See	Ed Amelung 1984, 1986			Gary Bennett2008
Mile Blowis   1989   Billy Herman   1952-97   Billy Herman   1952-97   Mile Blowers   1990   Billy Herman   1952-97   Billy Copen   19	Larry See1986			Doug Mientkiewicz 2009
Brian Traider   1990   Darren Hofmes   1990   Darren Young   1997   Darren Hofmes   1990	Mike Davis		0.5	Octavio Dotel2010
Darren Helmes   1990   Johnnyn Podres   1956-66   Max Rosenfeld   1932   Max Rosenfeld	Brian Traxler 1990		25	Tim Wallach 2011-13
Mich Webster . 1991-95 Darren Lewis . 1997 Darren Lewis . 1998 Darren Lewis . 1997 Darren Lewis . 1998 Darren Lewis . 1998 Darren Lewis . 1999 Dar	Darren Holmes 1990		Max Rosenfeld1932	Alex Castellanos2013
Mile Biowers   1996   Darren Lewis   1997   Paul Popovich   1998   Johnny Cooney   1357   Chase Utiley   2   Johnny Cooney   1367   Mark Bradley   1998-82   Johnny Cooney   1367   Johnny Lewis   1368   Johnny Cooney   1367   Johnny Lewis   Johnny Cooney   1367   Johnny Mark Bradley   1368   J	Mitch Webster 1991-95			Tim Federowicz2014
Darrent Lewis.   1997   Paul Popovich.   1969   Bill Buckner.   1977   Jeff Leonard.   1978   Jeff Leonard.   1988   Jeff Leonard.   1989   Jeff Leonard.   19			Ed Brandt	Sergio Santos2015
Bill Buckner   197-76   Jught Leonard   197-76   Jught Case   193-8   Jught Case   193-9   Jught Leonard   193-8   Jught Case   193-9   Jught Leonard   193-8   Jught Case   193-9   Jught Case   193-9   Jught Leonard   193-9   Jught Case	Darren Lewis1997		Johnny Cooney1937	Chase Utley2015-18
Jeff Leonard			Kiki Cuyler1938	Jedd Gyorko2019
Joe Shaute. 1992-33	•			27
Phil Page   934   Dave Sax   1985   Dat Lind   1945   Date North Real State Mills   1935   Date Variety   1946   Page   1946   Eddic Morgan   1946   Edd	Joe Shaute1932-33		Wes Flowers1944	
Buster Mills	Phil Page1934		Don Lund1945	
Dazzy Vance   1935   Sici Gaudreaux   1936   Sici Gaudreaux   1936   Sici Gaudreaux   1936   Sici Gaudreaux   1938   Chad Forville   1991   Oracle of Chad Forville   1995   Chad Forville   1995   Oracle of Chad Forville   1995   Oracle of Chad Forville   1995   Oracle of Chad Forville   1996	Buster Mills1935		Otho Nitcholas1945	
Sid Gautreaux   1936   Brett Buller   1990-97   Ched Fornulle   1995   Shot Milliken   1955-52   Goody Rosen   1984   Markey Farrell   1940   Lou Fette   1940   Lo			Hugh Casey1946-48	Eddie Morgan1937
Delity   Company   Compa			Chris Van Cuyk1950-52	
Al Todd   1959   Wes Ferrell   1940   Lou Fette				Tony Guiliani1940
Wes Covington   1966   Dee Moore   199			Frank Howard1958-64	Pete Reiser 1941-42, 1946
Lou Fette   1940   Lee Grissom   1940   Jec Grissom   1941   Jec Grissom   1944   Jec Grissom   1945   Jec Grissom   1944   Jec Grissom   1945   Jec Griss				1960-64
Lee Ortsoom				Dee Moore1943
Newt Kimball   1941-45   Secorge Hendrick   2001-75   Tommy John   1977-75   Edicide Basinski   Section   1947-75   Secorge Hendrick   2001-75   Secorge Hendrick   2001-75   Secorge Hendrick   2001-75   Secorge Hendrick   2001-75   Secorge Hendrick   2005-75   Secorge Hendri				Fritz Ostermueller 1943-44
Luis Olmo				Claude Crocker 1944-45
Art Herring				Eddie Basinski1945
Spide   Jongensen   1947-50   Clyde King   1947   Toly Hell   2006   Clyde King   1947   Toly Hell   2006   Clyde King   1947   Tim Thompson   1954   Toly Hell   2007   Mark Sweeney   2008   Darren Fletcher   1988-90   Darren Fletcher   1989-90   Darren Fletcher   1989   Darren Fletc				Ray Blades 1947-48
Cyde King   1947   1948   19				Milt Stock1949-50
Daren Fletcher   1988-90   Demis Cook   1990-90   Deficio Cook   1990-90   Deficio Cook   1990-90   Deficio Cook   1990-90   Deficio Cook   1990-90   Demis Cook   1990-90   Deficio Cook   1990-90   Demis Cook   19		Toby Hall2006		Cookie Lavagetto1951-53
Rocky Nelson   1965   Bill Harris   1957   1959   Clayton Kershaw   2008   Clayton Kershaw   2008   Tim Wallach   1963   23   Tim Wallach   1963   23   Tim Wallach   1963   2004   Tim Wallach   1963   Tim Wallach   1965   Tim Wallach   19		Grady Little		Tommy Lasorda1954-55
Clayton Kershaw   2008   Ed Rakow   1960   Policy   1962   Policy   1962   Policy   1962   Policy   1962   Policy   1963   Policy   1963   Policy   1965   P		Mark Sweeney2008		Pete Wojey1954
Bill Harins		Clayton Kershaw2008-		Bob Borkowski1955
Andy Carey				Don Demeter 1956, 1958
Nate Smith   1962   Johnny McCarthy   1935   John Brewer   1964-75   Ed Goodson   1976-77   Wayne LeMaster   1938   Bobby Bonilla   1999-02   2011-12   Jan Brewer   1946   Secretary   1946   Secretary   1946   Secretary   1947   Secretary   1948   Secretary   1948   Secretary   1947   Secretary   1948   Secretary   1947   Secretary   1947   Secretary   1947   Secretary   1947   Secretary   1947   Secretary   1948   Secretary   1947   Secretary   1947   Secretary   1947   Secretary   1948   Secretary   1947   Secretary   1948   Secretary   1947   Secretary   1948   Secretary   1947   Secretary   1948   Secretary		23		Jim Gentile
Jülm Brewer. 1964-75 George Jeffcoat. 1985-87 George Jeffcoat. 1985-87 George Jeffcoat. 1985-87 George Jeffcoat. 1985-87 George Jeffcoat. 1986-87 George Jeffcoat. 1986-87 George Jeffcoat. 1986-87 Jeps July Johnstone. 1980-82, 1985 his Hartje. 1939 July Johnstone. 1986-83 His Hartje. 1939 July July July July July July July July		Charlie Perkins1934		Phil Regan
Ed Goodson   1976-77		Johnny McCarthy1935		Willie Crawford 1969-75
Jay Johnstone	Jim Brewer1964-75	George Jeffcoat1936-37		Elias Sosa1976-77
Ricky Wright   1982-83	Ed Goodson1976-77	Wayne LeMaster1938		Joe Beckwith 1979-83
Torry Brewer 1984 Bob Bailor 1984-85 Cy Buker 1945 Bob Bailor 1987 Ban Bankhead 1947 Ban Bankhead 1947 Benggie Williams 1987 George Dockins 1947 Fracy Woodson 1988-89 Johnny Hall 1948 Johnny Hall 2948 Mariano Duncan 2008-07 Todd Zeile 1989-99 Pat McGlothin 1949-50 Clyde King 1951-52 Johnny Hall 2948 Mariano Duncan 2009-10 Clyde King 1961-52 Sandy Alomar, Jr. 2006 Mariano Duncan 2008-107 Manuel Barrios. Wein Brown 1990 Pat McGlothin 1949-50 Clyde King 1951-52 Sandy Alomar, Jr. 2008 Mariano Duncan 2009-10 Clyde King 1961-52 Sandy Alomar, Jr. 2008 Mariano Duncan 2009-10 Clyde King 1961-52 Sandy Alomar, Jr. 2008 Mariano Duncan 2009-10 Clyde King 1961-52 Sandy Alomar, Jr. 2008 Mariano Duncan 2009-10 Clyde King 1961-52 Sandy Alomar, Jr. 2009-10 Clyde King 1961-52 Sandy Alomar, Jr. 2009 Mariano Duncan 2009-10 Clyde King 1961-52 Sandy Alomar, Jr. 2009-10 Clyde King 1961-52 Sandy Sand	Jay Johnstone 1980-82, 1985	Chris Hartje1939		Carlos Diaz1984-86
Tony Brewer   1984   1946   Sandy Alomar, Jr.   2006   Jerry Brooks   Sandy Alomar, Jr.   2006   Jerry Brooks   Sandy Alomar, Jr.   2006   Mariano Duncan   2008-07   Sateban Loiaza   2007   Andruw Jones   2008   Jerry Brooks   1987   Todd Zeile   1988-89   Jerry Brooks   1947   Andruw Jones   2008   Jerry Brooks   1987   Todd Zeile   1988-89   Jerry Brooks   1948   Jerry Brooks   1940   Jerry Brooks Brook Bro	Ricky Wright 1982-83	Ed Head1940, 1942-43,		Mike Sharperson 1987-93
Bob Bailor   1984-85   Cy Buker   1947   Tito Landrum   1987   Reggie Williams   1987   George Dockins   1947   Arrival Johanny Hall   1948   Johnny Hall	Tony Brewer1984			Jerry Brooks1993
Tito Landrum   1987	Bob Bailor1984-85	Cv Buker1945		Roger Cedeño 1995-96
Reggie Williams   1987   George Dockins   1947   Johnny Hall   1948   Andrew Jones   2008   Manuel Barrios.   Manuel B				Todd Zeile1997-98
Tracy Woodson   1988-89				Manuel Barrios
Hubie Brooks   1990   Greg Smith.   1991   Clyde King   1991-52   Eric Young   1992-1998-99   Eric Young   1992-195   Don Zimmer   1951-52   Eric Young   1992-195   Don Zimmer   1954-59, 1963   Mark McGwire   2014-15   Mark McGwire   2014-15   Mark McGwire   2014-15   Mark McGwire   2016-18   Gorgle Windhorn   1961   Gorgle Windhorn   1961   Gorgle Windhorn   1961   Marv Breeding   1963-73   Mark McGwire   2016-18   George Lombard   2.2   Jeromy Burnitz   2000-02   Jeromy Burnitz   2000-02   Jeromy Burnitz   2000-02   Jeromy Burnitz   2001-05   Dave Sax   1982   Free Frankhouse   1934-35   Mark McGwire   2016-18   George Lombard   2.2   Jeromy Burnitz   2001-05   Marv Breeding   1963-73   Mark McGwire   2016-18   George Lombard   2.2   Jeromy Burnitz   2000-02   Jeromy Burnitz   2000-02   Jeromy Burnitz   2000-02   Jeromy Burnitz   2004-05   Dave Sax   1982   Free Frankhouse   1934-35   Mark Sweepe   2006-05   Marlon Anderson   2006-07   R.J. Reynolds   1983-85   Heinie Manush   1937-38   Merv Shea   1938   Fred Sington   Mark Sweepe   2007-08   Kirk Gibson   1988-90   Lyn Lary   1939   Mace Brown   1946-50   Preacher Roe   1940-46   Max Macon				Kevin Brown1999-03
Creg Smith   1991				Jose Lima2004
Eric Young				D.J. Houlton
Rafael Bournigal.   1992-95   Roberto Kelly   .1995   Ed Palmquist   .1960-61   Rob Segedin.   .2016   Rob Segedin.   .2018   Rob Seged				James Loney2006
Roberto Kelly   1995				Matt Kemp2006-14, 2018
Billy Ashley   1996-97   Gordie Windhorn   1961   David Freese.   2018-19   Alex Verdugo   Terrance Gore   Claude Osteen   1965-73   Light Verdugo   Terrance Gore   Light Verdugo   Terrance Gore   Claude Osteen   1966-80   Light Verdugo   Terrance Gore   Light Verdugo   Terrance Core   Lig			Will Venable2016	Justin Ruggiano2015
Mary Breeding   1963   Mary Breeding   1963   Claude Osteen   1965-73   Claude Osteen   1965-73   Claude Osteen   1965-73   Merry Blanco   1998   Claude Osteen   1965-73   Meibert Ruiz   2020   Terrance Gore   28			Rob Segedin2016-18	George Lombard2016-17
Henry Blanco.			David Freese2018-19	Alex Verdugo2019
Chad Kreuter   2000-02   Jeromy Burnitz   2003   Teddy Martinez   1977-79   Johnny Babich   1934-35   Ray Benge   19   Jeromy Burnitz   2003   Teddy Martinez   1977-79   Johnny Babich   1934-35   Ray Benge   19   Jeromy Burnitz   2004-05   Steve Sax   1982   Ray Lucas   1934   Eddie Wilson   Ray Benge   19   Jeromy Burnitz   2006-07   Ray Lucas   1934   Eddie Wilson   Ray Benge   19   Jeromy Benard   1934-35   Ray Benge   19   Jeromy Sender   1935-36   Ray Lucas   1934-35   Ray Benge   19   Jeromy Benard   1935-36   Ray Lucas   1934-35   Ray Benge   19   Jeromy Sender   1935-36   Ray Lucas   1934-35   Ray Benge   1934-35   Ray Benge   19   Jeromy Sender   1935-36   Ray Lucas   1934-35   Ray Benge   1934-36   Ray Lucas   1934-35   Ray Benge   1934-36   Ray Lucas   1934-35   Ray Benge   1934-36   Ray Lucas   1934-36   Ra			Keibert Ruiz2020	Terrance Gore2020
Jeromy Burnitz.   2003			26	
Milton Bradley         . 2004-05         Dave Sax         . 1982         Ray Lucas         . 1934         Eddie Wilson           Ricky Ledee         . 2006         Steve Sax         . 1982         Fred Frankhouse         . 1934         Bert Haas           Marlon Anderson         . 2006         RJ. Reynolds         . 1985-86         Heinie Manush         . 1937-38         Mer V Shea           Esteban Loaiza         . 2008         Mark Sweeney         . 2007-08         Tim Leary         . 1985-86         Merv Shea         . 1938         Fred Sington         . 1938         Fred Sington         . 1936         Fred Sington         . 1936         . 1936         Fred Sington         . 1936         Mac Brown         . 1939         Tex Carleton         . 1936         . 1940-46         Max Macon         . 19         . 1939         . 1930         . 1930         . 1930         Mac Brown         . 1930         . 1930         . 1930         . 1940-46         Max Macon         . 19         . 1930         . 1930         Mac Brown         . 1930         . 1930         . 1930         . 1940-46         Max Macon         . 19         . 1930         . 1940-46         Max Macon         . 19         . 1930         . 1940-46         Max Macon         . 19         . 1930         . 1940-46         Max				
Ricky Ledee.   2006				Ray Benge 1933-35
Marlon Anderson         . 2006-07         R.J. Reynolds         . 1983-85         Heinie Manush         . 1937-38         Merv Shea           Esteban Loaiza         . 2008         Enos Cabell         . 1985-86         Merv Shea         . 1938         Fred Sington           Mark Sweeney         . 2007-08         Kirk Gibson         . 1988-90         Lyn Lary         . 1939         Tex Carleton           Randy Wolf         . 2009         Kirk Gibson         . 1988-90         Lyn Lary         . 1939         Mace Brown         . 1939           Jon Garland         . 2009, 2011         Robin Ventura         . 2003-04         Carl Doyle         . 1940-46         Max Macon         . 18           Jon Garland         . 2009, 2011         Robin Ventura         . 2005-08         Rex Barney         . 1946-50         Preacher Re         . 19           Nick Green         . 2010         Derek Lowe         . 2005-08         Rex Barney         . 1946-50         Preacher Re         . 19           Scott Podsednik         . 2010         Casey Blake         . 2009-11         Fred Kipp         . 1957-59         Ralph Branca         . 19           Juan Rivera         . 2012         Adrián González         . 2012-17         Willie Davis         . 1963-66         Bob Aspromonte </td <td></td> <td></td> <td></td> <td>Eddie Wilson1937</td>				Eddie Wilson1937
Esteban Loaiza   2008				Bert Haas
Mark Sweeney.         2007-08         Tim Leary         1987         Bill Crouch         1939         Tex Carleton           Randy Wolf         2009         Kirk Gibson         1988-90         Lyn Lary         1939         Mace Brown           Tony Abreu         2009         Eric Karros         1991-02         Curt Davis         1940-46         Max Macon         18           Jon Garland         2009, 2011         Robin Ventura         2003-04         Carl Doyle         1940-46         Hal Gregg         18           Scott Podsednik         2010         Derek Lowe         2005-08         Rex Barney         1946-50         Preacher Roe         19           Scott Podsednik         2010         Casey Blake         2009-11         Fred Kipp         1957-59         Preacher Roe         19           Juan Rivera         2012         Adrián González         2012-17         Willie Davis         1960         Chuck Templeton         Bob Aspromonte         Bob Aspromonte         Bob Aspromonte         Bob Aspromonte         Bob Aspromonte         Bob Aspromonte         196         Nick Willihite         Nick Will				Merv Shea
Randy Wolf   2009				Fred Sington1939
Tony Abreu.         2009         Eric Karros.         1991-02         Curt Davis.         1940-46         Max Macon.         12           Jon Garland.         2009, 2011         Robin Ventura.         2003-04         Carl Doyle.         1940-46         Hal Gregg.         18           Nick Green.         . 2010         Derek Lowe.         2005-08         Rex Barney.         1946-50         Preacher Roe.         19           Scott Podsednik.         . 2010         Casey Blake.         2009-11         Fred Kipp.         1957-59         Ralph Branca.         Chuck Templeton.         Zalph Branca.         Chruck Templeton.         Zalph Branca.         Mark Prior         2018-19         Derrell Griffith.         196-8         Bob Aspromonte.         Bob Aspromonte.         Mark Prior         193         Art Jones.         1935. <t< td=""><td></td><td></td><td></td><td>Tex Carleton1940</td></t<>				Tex Carleton1940
Don Garland.   2009, 2011   Robin Ventura   2003-04   Robin Ventura   2003-05   Robin Ventura   2005-08   Robin Ventura   2008-09   Robin Ventura   2018-19   Robin Ventura				Mace Brown
All Gregg   15   15   15   15   15   15   15			Curt Davis1940-46	Max Macon1942-43
Casey Blake   2009-11				Hal Gregg 1943-47
Juan Rivera   2012   Adrián González   2012-17   Millie Davis   1960   Chuck Templeton   Bob Aspromonte   Trayce Thompson   2016-17   Yu Darvish   2017   Yu Darvish   2017   Walker Buehler   2018-19   Za				Preacher Roe1948-54
Juan Rivera   2012   Adrián González   2012-17   Millie Davis   1960   Chuck Templeton   Bob Aspromonte   Trayce Thompson   2016-17   Yu Darvish   2017   Walker Buehler   2018-19   Z4   Z2   Z2   Z2   Z2   Z3   Z4   Z4   Z4   Z4   Z4   Z4   Z4	Scott Podsednik2010			Ralph Branca1956
Mark Prior   2018-19   Derrell Griffith   1963-66   Gene Michael   1967   You Darvish   2017   Walker Buehler   2018-19   Mark Prior   2018-19   Paul Popovich   1968   Mike G. Marshall   15   Mike G. Marshall   16   Mike G. Marshall   18   Mike				Chuck Templeton1956
24				Bob Aspromonte 1956
Yu Darvish   2017   24   Paul Popovich   1968   Nick Willinite   1968   Nick				1960-6
Walker Buehler         2018-         Cy Moore         1932 Art Jones         Red Adams         1969-80 Mike G. Marshall         Mike G. Marshall         15           Jack Quinn         1932 Jimmy Jordan         1933 Pet Perry         1990 Petro Guerrer         195 Pedro Guerrer         195 Dave Hansen         195 Pedro Guerrer		24		Nick Willhite1963
22         Art Jones         1932         Alejandro Peña         1981-89         Wes Parker         15           Jack Quinn         1932         Watty Clark         1934         Henry Rodriguez         1992-93         Dave Hansen         1986         Dave Hansen         1986         Lenny Harris         Lenny Harris         Lenny Harris         Lenny Harris         Kal Daniels         19         Yore Sherlock         1935         Jake Daniel         1937         Edie Williams         1997         Rafael Bournigal         19         Rafael Bournigal         19           Yone Sherlock         1935         Buck Marrow         1937-38         Charles Johnson         1998         Cory Snyder         19           Tom Baker         1936         John Chambers         1938         Rick Dempsey         1999-00         Todd Hollandsworth		Cy Moore1932		Mike G. Marshall1974-76
Jimmy Jordan   1933				Wes Parker 1964-72
Jack Quinn         1932         Watty Clark         1934         Henry Rodriguez         1992-93         Dave Hansen           Rosy Ryan         1933         Bobby Reis         1935         Carlos Hernandez         1994-96         Lenny Harris         Lenny Harris         Lenny Harris         Lenny Harris         Mal Daniels         19         19         Yale Daniels         19         Fric Young         1997         Kal Daniels         19         Rafael Bournigal         19         Yarios         Narios         Cory Snyder         19         Yarios         Yarios         19         Yarios         <	22			Pedro Guerrero 1980-88
Rosy Ryan         1933         Bobby Reis         1935         Carlos Hernandez         1994-96         Lenny Harris           Ray Berres         1934         Randy Moore         1936         Eric Young         1997         Kal Daniels         19           Curly Onis         1935         Jake Daniel         1937         Eddie Williams         1997         Rafael Bournigal         19           Vince Sherlock         1935         Buck Marrow         1937-38         Charles Johnson         1998         Cory Snyder         19           Tom Baker         1936         John Chambers         1938         Rick Dempsey         1999-00         Todd Hollandsworth	Jack Quinn1932			Dave Hansen
Ray Berres     .1934     Randy Moore     .1936     Eric Young     .1997     Kal Daniels     .19       Curly Onis     .1935     Jake Daniel     .1937     Eddie Williams     .1997     Rafael Bournigal     .19       Vince Sherlock     .1935     Buck Marrow     .1937-38     Charles Johnson     .1998     Cory Snyder     .19       Tom Baker     .1936     John Chambers     .1938     Rick Dempsey     .1999-00     Todd Hollandsworth				Lenny Harris
Curly Onis.         1935         Jake Daniel.         1937         Eddie Williams.         1997         Rafael Bournigal.         19           Vince Sherlock         1935         Buck Marrow.         1937-38         Charles Johnson.         1998         Cory Snyder         19           Tom Baker.         1936         John Chambers.         1938         Rick Dempsey.         1999-00         Todd Hollandsworth.				Kal Daniels1989-92
Vince Sherlock         .1935         Buck Marrow         .1937-38         Charles Johnson         .1998         Cory Snyder         .19           Tom Baker         .1936         John Chambers         .1938         Rick Dempsey         .1999-00         Todd Hollandsworth				Rafael Bournigal1992-95
Tom Baker				Cory Snyder1993-94
1005 Hick Dempsey 1999-00				Todd Hollandsworth
				1995-2000
	1.0y 1 10113114W193/	Lee Rogers1938	Brian Johnson2001	Tom Goodwin2000-01

Jim Riggleman2002	Mark Grudzielanek 1998	Ernie Koy	Doug Camilli1960-
Tyler Houston2002	Craig Counsell	Newt Kimball	John Purdin 1965, 1968-
red McGriff2003	Brent Cookson1999	Don Ross1940	Jim Hickman19
layson Werth 2004-06	Gregg Olson2000-01	Mace Brown1941	Fred Norman19
andy LaRoche 2007	James Baldwin	Chet Kehn1942	Bobby Darwin1
Shea Hillenbrand 2007	Dave Roberts 2002-04	Pat Ankenman1943	Bruce Ellingsen19
Andy LaRoche2008	Brad Penny2004	Frenchy Bordagaray1944-45	Dennis Lewallyn 1975
Danny Ardoin	John Shelby2005	Don Padgett1946	Bob Welch 1978
Eric Milton2009	Dioner Navarro 2006, 2011	Tommy Brown	Glenn Hoffman 1987, 1998-
Rod Barajas2010-11	Mark Hendrickson 2006-07	Roy Campanella1948	William Brennan19
lamey Wright2012, 2014	Casey Blake2008	Willie Ramsdell 1950	Ben Hines1988-
lustin Sellers2013			
Chris Heisey2015	Jamie Hoffmann2009	Jim Romano	Jim Gott1990-
	Xavier Paul2010	Ted Lyons	Dave Clark 19
Bud Norris2016	Jerry Sands2012	Joe Becker1958-64	Rick Gorecki19
Franklin Gutierrez2017	Edinson Volguez2013	Steve Bilko	Wayne Kirby19
uis Ortiz2018	Miguel Olivo2014	Danny Ozark 1965-66,	Greg McMichael19
yler White2019	Darwin Barney2014	1969-71, 1980-82	Brett Tomko2006
29	Scott Baker	Ron Hunt1967	Mariano Duncan2007, 20
	Scott Schebler2015	Vic Davalillo1977-80	Ramon Ortiz20
Art Herring1934	Dave Roberts	Sid Bream1983-85	Jack Taschner2
Harvey Green	24101102011011111111112010		
om Winsett 1937-38	31	Jeff Hamilton 1986-1988	John Lindsey2
Mel Almada1939		Eddie Murray 1989-91, 1997,	Jamie Hoffmann
	Casey Stengel1932-36,	2006-	Chris Capuano2012
immy Wasdell1940-41	1949-50	Eric Davis	Jamie Romak
Ed Albosta 1941	Eddie Wilson1936		
Clyde King1945		Garey Ingram	Kevin Correia2
Hank Behrman1946-48	Andy High1937-38	Glenn Gregson 1998	Brett Anderson
	Bill Killefer1939	Carlos Perez 1998-00	Cody Bellinger20
Carl Furillo1946	Gene Moore1940	Hiram Bocachica2001	
Gene Mauch1948	Alex Kampouris1941		36
Oon Thompson1951,		Brian Jordan 2002-03	
1953-54	Les Webber1942-45	Jason Grabowski2004	Casey Stengel19
	Eddie Basinski1945	Ricky Ledee2005-06	Dykes Potter
Tommy Holmes1952	Dick Whitman1946	David Wells 2007	Max Macon19
Fommy Lasorda1954	Jake Pitler1947-57		
Pete Wojey1955		Blake DeWitt2008-10	Frenchy Bordagaray19
Ralph Mauriello1958	Greg Mulleavy 1958-60,	Juan Castro	Ed Stevens1946
	1962-64	Marcus Thames 2011	Preston Ward19
Stan Williams1958-62	Don LeJohn	Juan Rivera 2011	Chuck Connors19
lim Baxes1959	Jim Campanis 1966		Don Newcombe 1949
Chuck Essegian1959-60		Ramon Hernandez2013	
Nate Oliver1963-66	Ted Savage 1968	Scott Van Slyke2012-17	1954
	Bill Sudakis 1968	Tony Watson2017	Steve Bilko19
lohn Duffie1967	Al McBean1969-70	Breyvic Valera2018	Roy Gleason
lack Jenkins 1969	Gary Moore1970	Dieyvic valera2010	
lose Peña1970-72		34	Lefty Phillips1965
	Hoyt Wilhelm 1971-72	54	Gary Moore
Greg Heydeman1973	Doug Rau	Tom Zachary1934-36	Frank Robinson1
Mike Garman	Jorge Orta1982	Hank Winston1936	Rick Rhoden
Gerald Hannahs 1978-79	Jack Fimple 1983-84, 1986		
Oon Stanhouse1980		Waite Hoyt1937	Pepe Frias 1980
	Ed Vande Berg1986	Elmer Klumpp1937	Steve Shirley19
Ron Perranoski 1981-84	Jim Poole 1990	Charlie Gilbert1940	Jose Gonzalez 1985, 19
Alex Trevino1986-87	John Shelby 1987-1990,	Pete Reiser1940	Matt Young19
Ricky Horton1988-89	1998-04		
enny Harris		Roy Jarvis1944	Jim Gott
	Jim Neidlinger 1990	Cal McLish1944	Mike Morgan 1989
Fim Wallach	Roger McDowell 1991-92	Fats Dantonio1944-45	Todd Benzinger19
Milt Thompson 1996	Mike Piazza1993-98	Clyde Sukeforth1945	Ricky Trlicek
ric Anthony1997			
Matt Luke 1998	Brad Penny2005-08	Hank Behrman1946	Todd Williams19
	James McDonald2009-10	Eddie Miksis	Noe Munoz
Adrian Beltre1998-2004	Jay Gibbons2010-11	Jean Pierre Roy1946	Scott Radinsky 1996
im Wallach2005	Tim Federowicz2011		
Mariano Duncan2006		Wayne Terwilliger 1951	Robinson Checo 19
ames Loney2006	Brandon League2012-13	Russ Meyer1953-55	Angel Peña 1999, 2
	Drew Butera	Bob Aspromonte1956	Omar Daal
ason Schmidt 2007-09	Joc Pederson 2015-20	Norm Sherry1959-62	Daryle Ward20
Геd Lilly			Edwin Jackson20
im Wallach2013-15	32	Dick Calmus	
Scott Kazmir	Otto Miller1932-36	Tom Hutton 1966, 1969	Jeff Weaver 2004
		Luis Alcaraz1968	Lance Carter20
George Lombard 2018-19	Jesse Haines1938	Bobby Darwin 1969	Greg Maddux 2006, 20
	Art Parks1939		
30	Boots Poffenberger1939	Ray Lamb	Roberto Hernandez 20
Boom Boom Beck1933-34	Lee Grissom1940	Lee Lacy1972-78	Danny Ardoin
Bob Barr1935		Lance Rautzhan 1977-79	Jeff Weaver2009
	Jimmy Ripple1940	Ken Brett1979	Blake Hawksworth
Max Butcher1936	Lee Grissom 1941	Fernando Valenzuela1980-90	Matt Magill2013
Gib Brack1937-38	Johnny Rizzo		
uck Stainback	Ray Hayworth1944-45	35	Adam Liberatore2015
Roy Cullenbine			
	Rube Melton1943	Rosy Ryan1933	37
Red Corriden1941-46	Babe Herman1945	Babe Ruth1938	Frenchy Bordagaray19
Al Gionfriddo1947	Les Webber1945-46		
Owain Sloat1948		Don Ross 1941	Rube Melton1946
	Joe Tepsic1946	Clyde Sukeforth 1943-44	Johnny Van Cuyk 1948
Billy Loes1952-56	Willie Ramsdell1948	Goody Rosen 1945-46	Jim Russell1950
3ob Lillis	Cal Abrams 1949-52		
Maury Wills1959-66,		Cal McLish1946	Ed Roebuck1955-58, 1960
1969-72	Rocky Nelson1952	Marv Rackley 1947-49	Babe Birrer19
	Bill Antonello1953-55	Mal Mallette 1950	Gene Snyder19
Cleo James 1968	Sandy Koufax 1955-66		
2000 Thomas 1000 07		Pete Wojey	Nick Willhite19
Jerrei momas		Sal Maglie1956-57	Mike Kekich1965, 19
Derrel Thomas1980-83	3.3		
ohn Tudor1988-89	33	Larry Sherry1958	Dick Egan
John Tudor	33 Max Carey		Dick Egan

Henry Cruz1975-76 Hank Webb1977			
Hank Webb 1977	Mike Trombley2001-02	Darryl Strawberry 1991-93	Russ Mitchell 2011
Hank Webb1977			
	David Ross	Mark Guthrie1996-98	Josh Wall2012-13
Bobby Castillo 1980-81, 1985	Steve Schmoll2005	Rick Down 1999-00	Mike Bolsinger2015-16
Ben Hines1985-86, 1990-93	Rick Honeycutt2006-19	Phil Hiatt	Josh Fields2016-18
Mike Davis		Paul Shuey 2002-04	Tony Gonsolin2019-
Darren Dreifort1994-2005	41	Jon Debus2005	,
Rich Donnelly 2006-07	Harry Taylor 1947-48	Takashi Saito 2006-08	47
			•
Tanyon Sturtze2008	Clem Labine	A.J. Ellis2009	George Pfister
Charlie Haeger2009	Jim Golden1960-61	Vicente Padilla 2009-11	Vicente Romo1968
Carlos Monasterios2010	Jack Smith	Aaron Harang2012-13	Andy Messersmith 1973-75
Lance Cormier 2011	Larry Miller1964	Chris Withrow2013-15	1979
Dana Eveland 2011	Lou Johnson	Chin-hui Tsao2015	Candy Maldonado198
Elian Herrera2012-13	Ted Sizemore	Rich Hill2016-19	Greg Brock1982
Mike Baxter2014	Steve Yeager1972		Larry White1983-84
Brandon Beachy2015	Greg Shanahan1973-74	45	Jose Gonzalez1985-87
Mike Freeman2017	Bobby Castillo 1977-79	Johnny Hall1948	Jesse Orosco 1988, 2001-02
	Jerry Reuss 1979-87	Ray Moore1952	Tom Goodwin 1991-93
Charlie Culberson2017			
Brant Brown	Brad Havens1987-88	Johnny Podres1953-55,	Gary Wayne1994
	Carlos Hernandez 1990-94	1957	Jesus Martinez1996
38	Reggie Williams	Don Miles1958	Trenidad Hubbard 1998-99
Tony Giuliani 1941	John Cummings1995-96	Art Fowler1959	Shawn Gilbert2000
Chink Zachary1944		Pete Richert1962-63	Bruce Aven2000-0
	Tripp Cromer1997-98		
Bob Ramazzotti1946	Jeff Shaw 1998-01	Nick Willhite1965-66	Wilson Alvarez2003-05
Paul Minner1946, 1948-49	Odalis Perez2002	Ken Boyer1968-69	Tim Hamulack2006
Billy Loes1950	Joe Thurston2002	Jerry Stephenson1970	Chad Moeller 2007
Dick Williams 1951-54, 1956	Chad Hermansen 2003	Stan Wall1974-77	Cory Wade2008-09
Bob Darnell 1954, 1956	Brad Penny2004	Jim Lefebvre 1978-79	Jerry Sands 201
Jim Gentile1956	Mike Venafro2004	Jack Perconte 1980-81	Luis Cruz2012-13
Ron Negray	Dioner Navarro 2005-06	Terry Whitfield 1984-86	Ricky Nolasco2013
Roger Craig 1959-61	Aaron Sele2006	Chris Gwynn	Paul Maholm
Joe Moeller 1962, 1964,	Chin-hui Tsao	Mike Huff1989	Howie Kendrick2015-16
1966-68	Jeff Pentland 2008-11	Kevin Gross	Trayce Thompson 2017
Jack Billingham1968	Rubby De La Rosa 2011-12	Pedro Martinez 1992-93	J.T. Chargois
Bill Buckner1969	Peter Moylan2013	Al Osuna1994	
Sandy Vance1970-71	Clint Robinson	Jose Parra1995	48
Geoff Zahn1973-75	Chris Hatcher2015-17	Jim Bruske1995-96	Andy Pafko1952
Lance Rautzhan 1978-79	Daniel Hudson2018	Roger Cedeño 1997-98	Ray Moore
Dave Goltz1980-82	Kyle Garlick2019	Jeff Kubenka1999	Carmen Mauro1953
Pat Zachry	Jake McGee2020	Adam Melhuse2000	Glen Mickens
Michael J. Ramsey1985		Mike Metcalfe2000	Karl Spooner1955
	42	Jeff Branson2000	Jim Fairey 1973
Craig Shipley1986-87			
Jose Gonzalez 1989-91	George Jeffcoat1939	Jose Nuñez2001	Doyle Alexander
Steve Wilson1991-92	Jackie Robinson1947-56	Dennis Springer	Rick Sutcliffe1976
Todd Worrell1993-97	Ray Lamb	Terry Mulholland2001-02	Dave Stewart 1978, 1981-83
Dave Mlicki1998-99	'	Odalis Perez 2002-06	Dennis Powell1985-86
	43		Ramon Martinez1988-98
Claude Osteen 1999-00		Elmer Dessens2006	
Eric Gagné	Johnny Van Cuyk1947	Scott Proctor 2007-08	Jacob Brumfield
Rudy Seanez 2007	Dan Bankhead 1950-51	Brent Leach2009	Eric Gagné 1999-00
Ramon Troncoso 2008-11	Don Hoak	Justin Miller2010	Jim Colborn
	Charlie Neal 1956-61		Dan Warthen 2006-07
Shawn Tolleson2012-13		Trey Hillman 2011-13	
Brandon McCarthy 2015-17	Willie Crawford1964-66, 1968	Carlos Triunfel	Ken Howell2008-09
	Tom Hutton 1966, 1969	Joe Wieland2015	Russ Ortiz2010
39	John Miller	Chris Woodward2016-18	John Ely
John Corriden1946	John Hale1974-77	Matt Beaty2019-	Javy Guerra2013
Ed Chandler1947	Rick Sutcliffe1978-81	Watt Boaty2019	Nick Buss2013
		46	
Roy Campanella 1948-57	Jose Morales 1982-84		Nick Tepesch
Ken Rowe	Ken Howell1984-88	Ben Wade1952-54	Zach Walters2016
Howie Reed1964-66	Dave Hansen 1990-91	Don Bessent1955-58	Brock Stewart2016-19
	Raul Mondesi1993-99	Pete Mikkelsen 1969-72	Gavin Lux2019
40	Kevin Elster2000		557111 Ed.X
		Juan Marichal1975	49
	Andy Ashby2001-03	Burt Hooton 1975-84	•
George Dockins1947			
George Dockins1947 Don Lund1947	Juan Encarnacion2004	Ralph Bryant1985-87	
George Dockins1947			
George Dockins	Juan Encarnacion 2004 Yhency Brazoban 2004-08	Ralph Bryant1985-87 Jim Gott1990	Joe Black1952-55
George Dockins 1947 Don Lund 1947 Clyde Sukeforth 1947 Erv Palica 1948	Juan Encarnacion 2004 Yhency Brazoban 2004-08 Will Ohman 2009	Ralph Bryant 1985-87 Jim Gott	Joe Black1952-55 Chuck Templeton1956
George Dockins     1947       Don Lund     1947       Clyde Sukeforth     1947       Erv Palica     1948       Bud Podbielan     1949-52	Juan Encarnacion       2004         Yhency Brazoban       2004-08         Will Ohman       2009         Randy Wolf       2009	Ralph Bryant.       1985-87         Jim Gott       1990         Mike Hartley       1989-91         Kevin Gross       1992-94	Joe Black
George Dockins         1947           Don Lund         1947           Clyde Sukeforth         1947           Erv Palica         1948           Bud Podbielan         1949-52           Walt Moryn         1954-55	Juan Encarnacion       .2004         Yhency Brazoban       .2004-08         Will Ohman       .2009         Randy Wolf       .2009         Ken Howell       .2010-13	Ralph Bryant.       1985-87         Jim Gott       1990         Mike Hartley       1989-91         Kevin Gross       1992-94         Rick Parker       1995	Joe Black
George Dockins         1947           Don Lund         1947           Clyde Sukeforth         1947           Erv Palica         1948           Bud Podbielan         1949-52           Walt Moryn         1954-55           Roger Craig         1955-58	Juan Encarnacion       2004         Yhency Brazoban       2004-08         Will Ohman       2009         Randy Wolf       2009         Ken Howell       2010-13         Brandon League       2013-15	Ralph Bryant.       1985-87         Jim Gott       1990         Mike Hartley       1989-91         Kevin Gross       1992-94	Joe Black       1952-55         Chuck Templeton       1956         Bob Kennedy       1957         Rene Valdes       1959         Jose Peña       1970
George Dockins         1947           Don Lund         1947           Clyde Sukeforth         1947           Erv Palica         1948           Bud Podbielan         1949-52           Walt Moryn         1954-55	Juan Encarnacion       .2004         Yhency Brazoban       .2004-08         Will Ohman       .2009         Randy Wolf       .2009         Ken Howell       .2010-13	Ralph Bryant.       1985-87         Jim Gott       1990         Mike Hartley       1989-91         Kevin Gross       1992-94         Rick Parker       1995         Kevin Tapani       1995	Joe Black       1952-55         Chuck Templeton       1956         Bob Kennedy       1957         Rene Valdes       1959         Jose Peña       1970
George Dockins         1947           Don Lund         1947           Clyde Sukeforth         1947           Erv Palica         1948           Bud Podbielan         1949-52           Walt Moryn         1954-55           Roger Craig         1955-58           Stan Williams         1958-62	Juan Encarnacion         2004           Yhency Brazoban         2004-08           Will Ohman         2009           Randy Wolf         2009           Ken Howell         2010-13           Brandon League         2013-15           Luis Avilán         2015-17	Ralph Bryant.     1985-87       Jim Gott.     1990       Mike Hartley     1989-91       Kevin Gross     1992-94       Rick Parker     1995       Kevin Tapani     1995       Rob Murphy     1995	Joe Black.       1952-58         Chuck Templeton.       1956         Bob Kennedy       1957         Rene Valdes       1957         Jose Peña       1977         Charles Hough       1970-80
George Dockins         1947           Don Lund         1947           Clyde Sukeforth         1947           Erv Palica         1948           Bud Podbielan         1949-52           Walt Moryn         1954-55           Roger Craig         1955-58           Stan Williams         1958-62           Bill Singer         1964-71	Juan Encarnacion         2004           Yhency Brazoban         2004-08           Will Ohman         2009           Randy Wolf         2009           Ken Howell         2010-13           Brandon League         2013-15           Luis Avilán         2015-17           Pat Venditte         2018	Ralph Bryant.     1985-87       Jim Gott.     1990       Mike Hartley.     1989-91       Kevin Gross.     1992-94       Rick Parker.     1995       Kevin Tapani.     1995       Rob Murphy.     1995       Jim Bruske.     1995-96	Joe Black       1952-58         Chuck Templeton       .1956         Bob Kennedy       .1957         Rene Valdes       .1957         Jose Peña       .1970-80         Charles Hough       .1970-80         1998-98       .1988-98
George Dockins         1947           Don Lund         1947           Clyde Sukeforth         1947           Erv Palica         1948           Bud Podbielan         1949-52           Walt Moryn         1954-55           Roger Craig         1955-58           Stan Williams         1958-62           Bill Singer         1964-71           Rex Hudson         1974	Juan Encarnacion         2004           Yhency Brazoban         2004-08           Will Ohman         2009           Randy Wolf         2009           Ken Howell         2010-13           Brandon League         2013-15           Luis Avilán         2015-17	Ralph Bryant.     1985-87       Jim Gott     1990       Mike Hartley     1989-91       Kevin Gross     1992-94       Rick Parker     1995       Kevin Tapani     1995       Rob Murphy     1995       Jim Bruske     1995-96       Nelson Liriano     1997	Joe Black.       1952-58         Chuck Templeton.       1956         Bob Kennedy.       195         Rene Valdes.       195         Jose Peña.       1970         Charles Hough       1970-80         1998-98       1908-98         Tom Niedenfuer.       1981-8
George Dockins         1947           Don Lund         1947           Clyde Sukeforth         1947           Erv Palica         1948           Bud Podbielan         1949-52           Walt Moryn         1954-55           Roger Craig         1955-58           Stan Williams         1958-62           Bill Singer         1964-71           Rex Hudson         1974           Brad Gulden         1978	Juan Encarnacion         2004           Yhency Brazoban         2004-08           Will Ohman         2009           Randy Wolf         2009           Ken Howell         2010-13           Brandon League         2013-15           Luis Avilán         2015-17           Pat Venditte         2018           Edwin Rios         2019-	Ralph Bryant.     1985-87       Jim Gott.     1990       Mike Hartley.     1989-91       Kevin Gross.     1992-94       Rick Parker.     1995       Kevin Tapani.     1995       Rob Murphy.     1995       Jim Bruske.     1995-96	Joe Black.       1952-53         Chuck Templeton.       1956         Bob Kennedy.       195         Rene Valdes.       195'         Jose Peña.       1970-80         Charles Hough       1970-80         1998-93       1981-88         Tom Niedenfuer       1987-9         Tim Belcher.       1987-9
George Dockins         1947           Don Lund         1947           Clyde Sukeforth         1947           Erv Palica         1948           Bud Podbielan         1949-52           Walt Moryn         1954-55           Roger Craig         1955-58           Stan Williams         1958-62           Bill Singer         1964-71           Rex Hudson         1974	Juan Encarnacion         2004           Yhency Brazoban         2004-08           Will Ohman         2009           Randy Wolf         2009           Ken Howell         2010-13           Brandon League         2013-15           Luis Avilán         2015-17           Pat Venditte         2018           Edwin Ríos         2019-	Ralph Bryant.     1985-87       Jim Gott     1990       Mike Hartley     1989-91       Kevin Gross     1992-94       Rick Parker     1995       Kevin Tapani     1995       Rob Murphy     1995       Jim Bruske     1995-96       Nelson Liriano     1997	Joe Black.       1952-58         Chuck Templeton.       1956         Bob Kennedy.       1957         Rene Valdes.       1957         Jose Peña.       1970-80         Charles Hough.       1970-80         Tom Niedenfuer.       1981-81         Tim Belcher.       1987-9
George Dockins         1947           Don Lund         1947           Clyde Sukeforth         1947           Erv Palica         1948           Bud Podbielan         1949-52           Walt Moryn         1954-55           Roger Craig         1955-58           Stan Williams         1958-62           Bill Singer         1964-71           Rex Hudson         1974           Brad Gulden         1978           Ron Roenicke         1982-83	Juan Encarnacion         2004           Yhency Brazoban         2004-08           Will Ohman         2009           Randy Wolf         2009           Ken Howell         2010-13           Brandon League         2013-15           Luis Avilán         2015-17           Pat Venditte         2018           Edwin Ríos         2019-	Ralph Bryant.     1985-87       Jim Gott.     1990       Mike Hartley     1989-91       Kevin Gross.     1992-94       Rick Parker     1995       Kevin Tapani     1995       Rob Murphy     1995       Jim Bruske     1995-96       Nelson Liriano     1997       Jim Bruske     1998       Gary Rath     1998	Joe Black.       1952-5t         Chuck Templeton.       1956         Bob Kennedy.       1957         Rene Valdes.       1957         Jose Peña.       1970-80         Charles Hough.       1981-98         Tom Niedenfuer.       1981-8         Tim Belcher.       1987-9         Tom Candiotti.       1992-9
George Dockins         1947           Don Lund         1947           Clyde Sukeforth         1947           Erv Palica         1948           Bud Podbielan         1949-52           Walt Moryn         1954-55           Roger Craig         1955-58           Stan Williams         1958-62           Bill Singer         1964-71           Rex Hudson         1974           Brad Gulden         1978           Ron Roenicke         1982-83           Rick Honeycutt         1983-87	Juan Encarnacion         2004           Yhency Brazoban         2004-08           Will Ohman         2009           Randy Wolf         2009           Ken Howell         2010-13           Brandon League         2013-15           Luis Avilán         2015-17           Pat Venditte         2018           Edwin Ríos         2019-           44         Gene Mauch         1948	Ralph Bryant.     1985-87       Jim Gott.     1990       Mike Hartley.     1989-91       Kevin Gross.     1992-94       Rick Parker.     1995       Kevin Tapani.     1995       Rob Murphy.     1995       Jim Bruske.     1995-96       Nelson Liriano.     1997       Jim Bruske.     1998       Gary Rath.     1998       Rick Wilkins.     1999	Joe Black.       1952-58         Chuck Templeton       .1956         Bob Kennedy       .1957         Rene Valdes       .1957         Jose Peña       .1970-80         1970-80       .1970-80         Tom Niedenfuer       .1981-87         Tim Belcher       .1987-9         Tom Candiotti       .1992-99         Frank Lankford       .1992-91
George Dockins 1947 Don Lund 1947 Clyde Sukeforth 1947 Erv Palica 1948 Bud Podbielan 1949-52 Walt Moryn 1954-55 Roger Craig 1955-58 Stan Williams 1958-62 Bill Singer 1964-71 Rex Hudson 1974 Brad Gulden 1978 Ron Roenicke 1982-83 Rick Honeycutt 1983-87 Mike Devereaux 1987-88,	Juan Encarnacion         2004           Yhency Brazoban         2004-08           Will Ohman         2009           Randy Wolf         2009           Ken Howell         2010-13           Brandon League         2013-15           Luis Avilán         2015-17           Pat Venditte         2018           Edwin Ríos         2019-           44         Gene Mauch         1948           Sam Narron         1950	Ralph Bryant.     1985-87       Jim Gott.     1990       Mike Hartley     1989-91       Kevin Gross     1992-94       Rick Parker     1995       Kevin Tapani     1995       Jim Bruske     1995-96       Nelson Liriano     1997       Jim Bruske     1998       Gary Rath     1998       Rick Wilkins     1999       Doug Bochtler     1999	Joe Black.         1952-53           Chuck Templeton         1956           Bob Kennedy         195           Rene Valdes         195           Jose Peña         1970-80           Charles Hough         1970-80           Tom Niedenfuer         1981-8           Tim Belcher         1987-9           Tom Candiotti         1992-9           Frank Lankford         1998           Gary Rath         1998
George Dockins         1947           Don Lund         1947           Clyde Sukeforth         1947           Erv Palica         1948           Bud Podbielan         1949-52           Walt Moryn         1954-55           Roger Craig         1955-58           Stan Williams         1958-62           Bill Singer         1964-71           Rex Hudson         1974           Brad Gulden         1978           Ron Roenicke         1982-83           Rick Honeycutt         1983-87           Mike Devereaux         1987-88           1998	Juan Encarnacion         2004           Yhency Brazoban         2004-08           Will Ohman         2009           Randy Wolf         2009           Ken Howell         2010-13           Brandon League         2013-15           Luis Avilán         2015-17           Pat Venditte         2018           Edwin Ríos         2019-           44           Gene Mauch         .1948           Sam Narron         .1950           Johnny Roseboro         .1959	Ralph Bryant.     1985-87       Jim Gott.     1990       Mike Hartley     1989-91       Kevin Gross.     1992-94       Rick Parker     1995       Kevin Tapani     1995       Rob Murphy     1995       Jim Bruske     1995-96       Nelson Liriano     1997       Jim Bruske     1998       Gary Rath     1998       Rick Wilkins     1999       Doug Bochtler     1999       Trever Miller     2000	Joe Black. 1952-5: Chuck Templeton. 1956 Bob Kennedy 1955 Rene Valdes 195 Jose Peña 1970 Charles Hough 1970-86 Tom Niedenfuer 1981-8 Tim Belcher. 1987-9 Tom Candiotti. 1992-9 Frank Lankford. 1998 Gary Rath 1996 Matt Herges 1999-0
George Dockins 1947 Don Lund 1947 Clyde Sukeforth 1947 Erv Palica 1948 Bud Podbielan 1949-52 Walt Moryn 1954-55 Roger Craig 1955-58 Stan Williams 1958-62 Bill Singer 1964-71 Rex Hudson 1974 Brad Gulden 1978 Ron Roenicke 1982-83 Rick Honeycutt 1983-87 Mike Devereaux 1987-88,	Juan Encarnacion         2004           Yhency Brazoban         2004-08           Will Ohman         2009           Randy Wolf         2009           Ken Howell         2010-13           Brandon League         2013-15           Luis Avilán         2015-17           Pat Venditte         2018           Edwin Ríos         2019-           44         Gene Mauch         1948           Sam Narron         1950           Johnny Roseboro         1959           Dick Tracewski         1962-65	Ralph Bryant.     1985-87       Jim Gott.     1990       Mike Hartley     1989-91       Kevin Gross     1992-94       Rick Parker     1995       Kevin Tapani     1995       Jim Bruske     1995-96       Nelson Liriano     1997       Jim Bruske     1998       Gary Rath     1998       Rick Wilkins     1999       Doug Bochtler     1999	Joe Black.         1952-53           Chuck Templeton         .1956           Bob Kennedy         .1955           Rene Valdes         .195           Jose Peña         .1970-80           1998-89         .1970-80           Tom Niedenfuer         .1981-8           Tim Belcher         .1987-9           Tom Candiotti         .1992-9           Frank Lankford         .1996           Gary Rath         .1998           Matt Herges         .1999-0           Bryan Corey         .2000
George Dockins         1947           Don Lund         1947           Clyde Sukeforth         1947           Erv Palica         1948           Bud Podbielan         1949-52           Walt Moryn         1954-55           Roger Craig         1955-58           Stan Williams         1958-62           Bill Singer         1964-71           Rex Hudson         1974           Brad Gulden         1978           Ron Roenicke         1982-83           Rick Honeycutt         1983-87           Mike Devereaux         1987-88           1998         1989           Billy Bean         1989	Juan Encarnacion         2004           Yhency Brazoban         2004-08           Will Ohman         2009           Randy Wolf         2009           Ken Howell         2010-13           Brandon League         2013-15           Luis Avilán         2015-17           Pat Venditte         2018           Edwin Ríos         2019-           44         Gene Mauch         1948           Sam Narron         1950           Johnny Roseboro         1959           Dick Tracewski         1962-65	Ralph Bryant.     1985-87       Jim Gott.     1990       Mike Hartley     1989-91       Kevin Gross     1992-94       Rick Parker     1995       Kevin Tapani     1995       Jim Bruske     1995-96       Nelson Liriano     1997       Jim Bruske     1998       Gary Rath     1998       Rick Wilkins     1999       Doug Bochtler     1999       Trever Miller     2000       Hiram Bocachica     2000-01	Joe Black.         1952-53           Chuck Templeton         .1956           Bob Kennedy         .1955           Rene Valdes         .195           Jose Peña         .1970-80           1998-89         .1970-80           Tom Niedenfuer         .1981-8           Tim Belcher         .1987-9           Tom Candiotti         .1992-9           Frank Lankford         .1996           Gary Rath         .1998           Matt Herges         .1999-0           Bryan Corey         .2000
George Dockins         1947           Don Lund         1947           Clyde Sukeforth         1947           Erv Palica         1948           Bud Podbielan         1949-52           Walt Moryn         1954-55           Roger Craig         1955-58           Stan Williams         1958-62           Bill Singer         1964-71           Rex Hudson         1978           Ron Roenicke         1982-83           Rick Honeycutt         1983-87           Mike Devereaux         1987-88,           1998         1998           Billy Bean         1980-91	Juan Encarnacion         2004           Yhency Brazoban         2004-08           Will Ohman         2009           Randy Wolf         2009           Ken Howell         2010-13           Brandon League         2013-15           Luis Avilán         2015-17           Pat Venditte         .2018           Edwin Ríos         2019-           44         Gene Mauch         .1948           Sam Narron         .1950           Johnny Roseboro         .1959           Dick Tracewski         .1962-65           Alan Foster         .1967-70	Ralph Bryant.     1985-87       Jim Gott.     1990       Mike Hartley.     1989-91       Kevin Gross.     1992-94       Rick Parker     1995-96       Kevin Tapani     1995       Rob Murphy     1995-96       Jim Bruske.     1997-96       Nelson Liriano     1997       Jim Bruske.     1998       Gary Rath     1998       Rick Wilkins.     1999       Doug Bochtler     1999       Trever Miller     2000       Hiram Bocachica.     2000-01       Bruce Aven     2001	Joe Black.         1952-58           Chuck Templeton         .1956           Bob Kennedy         .195           Rene Valdes         .195           Jose Peña         .1970-80           Lose Peña         .1970-80           1998-99         .1981-87           Tom Niedenfuer         .1981-87           Tim Belcher         .1987-9           Tom Candiotti         .1992-9           Frank Lankford         .1998           Gary Rath         .1996           Matt Herges         .1999-0           Bryan Corey         .2000           Luke Allen         .2000
George Dockins 1947 Don Lund 1947 Clyde Sukeforth 1947 Erv Palica 1948 Bud Podbielan 1949-52 Walt Moryn 1954-55 Roger Craig 1955-58 Stan Williams 1958-62 Bill Singer 1964-71 Rex Hudson 1974 Brad Gulden 1978 Ron Roenicke 1982-83 Rick Honeycutt 1983-87 Mike Devereaux 1987-88 Billy Bean 1988 Barry Lyons 1990-91 Henry Rodriguez 1994-95	Juan Encarnacion         2004           Yhency Brazoban         2004-08           Will Ohman         2009           Randy Wolf         2009           Ken Howell         2010-13           Brandon League         2013-15           Luis Avilán         2015-17           Pat Venditte         2018           Edwin Ríos         2019-           44           Gene Mauch         1948           Sam Narron         1950           Johnny Roseboro         1959           Dick Tracewski         1962-65           Alan Foster         1967-70           Al Downing         1971-77	Ralph Bryant.     1985-87       Jim Gott.     1990       Mike Hartley     1989-91       Kevin Gross.     1992-94       Rick Parker     1995       Kevin Tapani     1995       Rob Murphy     1995       Jim Bruske     1995-96       Nelson Liriano     1997       Jim Bruske     1998       Gary Rath     1998       Rick Wilkins     1999       Doug Bochtler     1999       Trever Miller     2000       Hiram Bocachica     2000-01       Paul Quantrill     2002-03	Joe Black         1952-55           Chuck Templeton         .1956           Bob Kennedy         .1957           Rene Valdes         .1957           Jose Peña         .1970-80           Jose Peña         .1970-80           Tom Niedenfuer         .1981-8           Tim Belcher         .1981-8           Tim Belcher         .1987-9           Tom Candiotti         .1992-9           Frank Lankford         .1998           Gary Rath         .1998           Matt Herges         .1999-0           Bryan Corey         .2002           Luke Allen         .2002           Bubba Crosby         .2003
George Dockins 1947 Don Lund 1947 Clyde Sukeforth 1947 Erv Palica 1948 Bud Podbielan 1949-52 Walt Moryn 1954-55 Roger Craig 1955-58 Stan Williams 1958-62 Bill Singer 1964-71 Rex Hudson 1974 Brad Gulden 1978 Ron Roenicke 1982-83 Rick Honeycutt 1983-87 Mike Devereaux 1987-88, 1998 Billy Bean 1989 Barry Lyons 1990-91 Henry Rodriguez 1994-95 Willie Banks 1994	Juan Encarnacion         2004           Yhency Brazoban         2004-08           Will Ohman         2009           Randy Wolf         2009           Ken Howell         2010-13           Brandon League         2013-15           Luis Avilán         2015-17           Pat Venditte         2018           Edwin Ríos         2019-           44         Gene Mauch         1948           Sam Narron         1950           Johnny Roseboro         1959           Dick Tracewski         1962-65           Alan Foster         1967-70           Al Downing         1971-77           Ron Washington         1977	Ralph Bryant.     1985-87       Jim Gott.     1990       Mike Hartley     1989-91       Kevin Gross.     1992-94       Rick Parker     1995       Kevin Tapani     1995       Jim Bruske     1995-96       Nelson Liriano     1997       Jim Bruske     1998       Gary Rath     1998       Rick Wilkins     1999       Doug Bochtler     1999       Trever Miller     2000       Hiram Bocachica     2000-01       Paul Quantrill     2002-03       Rodney Myers     2004	Joe Black.         1952-56           Chuck Templeton         .1956           Bob Kennedy         .1957           Rene Valdes         .1957           Rene Valdes         .1957           Jose Peña         .1970-80           1998-99         Tom Niedenfuer         .1981-87           Tim Belcher         .1987-9           Tom Candiotti         .1992-99           Frank Lankford         .1998-99           Gary Rath         .1998           Matt Herges         .1999-0           Bryan Corey         .2002           Luke Allen         .2002           Bubba Crosby         .2003           Scott Mullen         .2003
George Dockins 1947 Don Lund 1947 Clyde Sukeforth 1947 Erv Palica 1948 Bud Podbielan 1949-52 Walt Moryn 1954-55 Roger Craig 1955-58 Stan Williams 1958-62 Bill Singer 1964-71 Rex Hudson 1974 Brad Gulden 1978 Ron Roenicke 1982-83 Rick Honeycutt 1983-87 Mike Devereaux 1987-88 Billy Bean 1988 Barry Lyons 1990-91 Henry Rodriguez 1994-95	Juan Encarnacion   2004	Ralph Bryant.     1985-87       Jim Gott.     1990       Mike Hartley     1989-91       Kevin Gross.     1992-94       Rick Parker     1995       Kevin Tapani     1995       Rob Murphy     1995       Jim Bruske     1995-96       Nelson Liriano     1997       Jim Bruske     1998       Gary Rath     1998       Rick Wilkins     1999       Doug Bochtler     1999       Trever Miller     2000       Hiram Bocachica     2000-01       Paul Quantrill     2002-03	Joe Black.         1952-55           Chuck Templeton         1956           Bob Kennedy         1957           Rene Valdes         1957           Jose Peña         1970           Charles Hough         1970-80           1998-92         Tom Niedenfuer         1981-87           Tim Belcher         1987-9           Tom Candiotti         1992-99           Frank Lankford         1995-99           Frank Lankford         1998-80           Matt Herges         1990-0           Bryan Corey         2002           Luke Allen         2002           Bubba Crosby         2003           Scott Mullen         2003
George Dockins 1947 Don Lund 1947 Clyde Sukeforth 1947 Erv Palica 1948 Bud Podbielan 1949-52 Walt Moryn 1954-55 Roger Craig 1955-58 Stan Williams 1958-62 Bill Singer 1964-71 Rex Hudson 1974 Brad Gulden 1978 Ron Roenicke 1982-83 Rick Honeycutt 1983-87 Mike Devereaux 1987-88, 1998 Billy Bean 1989 Barry Lyons 1990-91 Henry Rodriguez 1994-95 Willie Banks 1994	Juan Encarnacion         2004           Yhency Brazoban         2004-08           Will Ohman         2009           Randy Wolf         2009           Ken Howell         2010-13           Brandon League         2013-15           Luis Avilán         2015-17           Pat Venditte         2018           Edwin Ríos         2019-           44         Gene Mauch         1948           Sam Narron         1950           Johnny Roseboro         1959           Dick Tracewski         1962-65           Alan Foster         1967-70           Al Downing         1971-77           Ron Washington         1977	Ralph Bryant.     1985-87       Jim Gott.     1990       Mike Hartley.     1989-91       Kevin Gross.     1992-94       Rick Parker     1995-96       Kevin Tapani     1995       Rob Murphy     1995       Jim Bruske.     1995-96       Nelson Liriano     1997       Jim Bruske.     1998       Gary Rath     1998       Rick Wilkins.     1999       Doug Bochtler     1999       Trever Miller     2000       Hiram Bocachica     2000-01       Paul Quantrill     2002-03       Rodney Myers     2004       Elmer Dessens     2004-05	John Corriden 1946 Joe Black. 1952-55 Chuck Templeton 1956 Bob Kennedy 1957 Rene Valdes 1957 Jose Peña 1970 Charles Hough 1970-80 Tom Niedenfuer 1981-87 Tim Belcher 1987-97 Tom Candiotti 1992-97 Frank Lankford 1998 Matt Herges 1999-01 Bryan Corey 2002 Luke Allen 2003 Scott Mullen 2003 Joe Thurston 2003-04 Cody Ross 2005
George Dockins 1947 Don Lund 1947 Clyde Sukeforth 1947 Erv Palica 1948 Bud Podbielan 1949-52 Walt Moryn 1954-55 Roger Craig 1955-58 Stan Williams 1958-62 Bill Singer 1964-71 Rex Hudson 1978 Ron Roenicke 1982-83 Rick Honeyutt 1983-87 Mike Devereaux 1987-88, 1998 Billy Bean 1989 Barry Lyons 1990-91 Henry Rodriguez 1994-95 Willie Banks 1995-96 Rick Parker 1995-96	Juan Encarnacion   2004	Ralph Bryant.     1985-87       Jim Gott.     1990       Mike Hartley     1989-91       Kevin Gross.     1992-94       Rick Parker     1995       Kevin Tapani     1995       Jim Bruske     1995-96       Nelson Liriano     1997       Jim Bruske     1998       Gary Rath     1998       Rick Wilkins     1999       Doug Bochtler     1999       Trever Miller     2000       Hiram Bocachica     2000-01       Paul Quantrill     2002-03       Rodney Myers     2004	Joe Black.         1952-55           Chuck Templeton         1956           Bob Kennedy         1957           Rene Valdes         1957           Jose Peña         1970           Charles Hough         1970-80           1998-95         1981-87           Tim Belcher         1981-87           Tom Candiotti         1992-97           Frank Lankford         1992-97           Frank Lankford         1998-80           Matt Herges         1990-07           Bryan Corey         2002           Luke Allen         2002           Bubba Crosby         2003           Scott Mullen         2003

Delwyn Young2006	Greg Hansell1995	Mike Fetters2000-01	Wilmer Font
Brian Falkenborg2008	Mark Guthrie1995	Dennis Springer2001-02	Eric Goeddel
			Enc docador
Claudio Vargas2009	Darren Hall	Jim Riggleman2003-04	63
Travis Schlichting2009	Adam Riggs	Derek Thompson2005	
A.J. Ellis2008-09	Jamie Arnold 1999-00	Hong-Chih Kuo 2005-11	Angel Peña
Charlie Haeger2010	Al Reyes2000-01	Michael Antonini2012	Jonathan Meloan2007
Travis Schlichting2010	Chin-Feng Chen 2002-04	Joe Blanton	Yimi Garcia2014-19
Trent Oeltjen	Brian Myrow2005	J.P. Howell2013-16	
Alex Castellanos2012-13	Randy Wolf 2007	Josh Bard	0.4
Carlos Marmol2013	James McDonald2008-09	Daniel Corcino2018	64
Tim Hyers2016-17	George Sherrill2009-10	Adam Kolarek2019-	Jerry Brooks1993
Zach Neal2018	Josh Lindblom 2011-12		Paul Lo Duca1998
Blake Treinen 2020-	Tim Federowicz2012	57	Brian Falkenborg2004
Diane Trefficit2020	John Valentin2013	Rafael Landestoy1977	Daniel Coulombe 2014-15
50		Pedro Guerrero1978-80	Walker Buehler2017
	Pedro Báez2014-20		
Don Elston	53	Steve Howe1980-85	Caleb Ferguson2018-
Dick Smith1965		Stu Pederson	65
Bob O'Brien	Don Drysdale 1956-69	Shawn Hillegas1987-88	
Eddie Solomon	Tom Paciorek1970	John Wetteland1989-91	Jose Parra
Ron Roenicke1981		Kip Gross1992-93	Joc Pederson2014
Jay Howell1988-92	54	Rod Nichols1993	Austin Barnes2015-16
Steve Wilson1993	Dixie Howell1955-56	Rudy Seanez1994-95	Kyle Farmer2017
Felix Rodriguez1995	Bob Giallombardo 1958	Dennis Reyes1997-98	Casey Sadler2019
Antonio Osuna1995	Carl Warwick1961	Brian Bohanon 1998	Aaron Bates 2020-
Mike Harkey	Bart Shirley 1964, 1968	Luke Prokopec2000-01	66
Brad Clontz 1998	Monty Basgall 1973-86	Victor Alvarez2002-03	Todd Williams1995
Will Brunson1998	Tim Leary1988-89	Scott Stewart2004	
Pedro Borbon1999	Mike Maddux1990	Franquelis Osoria2005-06	Paul Konerko1997
Chris Donnels2000-01	Jim Poole 1990	Eric Hull	Norihiro Nakamura2005
Jolbert Cabrera2002	John Candelaria 1991-92	Luis Maza2008	Mike MacDougal 2011-12
Steve Colyer2003	Omar Daal1993-95	Scott Elbert2008-14	Yasiel Puig2013-18
	Henry Blanco1997		Mitch White2020-
Duaner Sanchez 2004-05		Alex Wood2015-18, 2020	WIREST WITHER.
Joel Guzman2006	Chance Sanford 1999	58	67
Eric Stults2006-09	Jeff Williams		
Jon Link	Troy Brohawn2003	Joe Pignatano1957-60	Will Brunson
Nathan Eovaldi 2011-12	Jose Flores2004	Mark Cresse 1974-98	Jeff Kubenka1998-99
Randy Choate2012	Mike Rose2005	Sean Maloney 1998	Louis Coleman2016
Chuck Crim2013-15	Cody Ross2006	Kevin Beirne 2002	O'Koyea Dickson2017
Casey Fien2016	Giovanni Carrara2006	Rodney Myers2003	
Brett Eibner	D.J. Houlton		68
		Brian Falkenborg2004	D D ' 1 1000 07
			Ron Roenicke1992-93
Ryan Madson2018	Clayton Kershaw2008	Edwin Jackson2005	Ross Stripling 2016-
	Clayton Kershaw2008 Jason Johnson2008	Edwin Jackson2005 Chad Billingsley2006-14	Ross Stripling2016-
Ryan Madson	Clayton Kershaw2008	Edwin Jackson2005	Ross Stripling2016-
Ryan Madson	Clayton Kershaw2008 Jason Johnson2008	Edwin Jackson2005 Chad Billingsley2006-14	Ross Stripling2016-
Ryan Madson	Clayton Kershaw	Edwin Jackson	70           Damon Hollins         1998
Ryan Madson.       .2018         Jaime Schultz.       .2019         Mookie Betts       .2020-         51	Clayton Kershaw       2008         Jason Johnson       2008         Ronald Belisario       2009-10, '13         Javy Guerra       2011-12         Chris Perez       2014	Edwin Jackson. 2005 Chad Billingsley 2006-14 Ian Thomas 2015 Jesse Chavez 2016 Edward Paredes 2017-18	Ross Stripling.       .2016-         70
Ryan Madson.       2018         Jaime Schultz.       2019         Mookie Betts       2020-         51         Bert Hamric.       1955	Clayton Kershaw     .2008       Jason Johnson     .2008       Ronald Belisario     .2009-10, "3       Javy Guerra     .2011-12       Chris Perez     .2014       David Huff     .2015	Edwin Jackson	70           Damon Hollins         1998
Ryan Madson.       2018         Jaime Schultz.       2019         Mookie Betts       2020-         51       Bert Hamric.       1955         Larry Sherry       1958-63	Clayton Kershaw     .2008       Jason Johnson     .2008       Ronald Belisario     .209-10, '13       Javy Guerra     .2011-12       Chris Perez     .2014       David Huff     .2015       Jim Johnson     .2015	Edwin Jackson.     2005       Chad Billingsley.     2006-14       Ian Thomas.     2015       Jesse Chavez.     2016       Edward Paredes.     2017-18       Rocky Gale.     2018-19	Ross Stripling         .2016-           70
Ryan Madson.     2018       Jaime Schultz.     2019       Mookie Betts     2020-       51       Bert Hamric.     1955       Larry Sherry     1958-63       Jeff Leonard.     1977	Clayton Kershaw         .2008           Jason Johnson         .2008           Ronald Belisario         .2009-10, '13           Javy Guerra         .2011-12           Chris Perez         .2014           David Huff         .2015           Jim Johnson         .2015           Josh Bard         .2016	Edwin Jackson.       .2005         Chad Billingsley       .2006-14         Ian Thomas       .2015         Jesse Chavez       .2016         Edward Paredes       .2017-18         Rocky Gale       .2018-19	Ross Stripling.       .2016-         70
Ryan Madson.       2018         Jaime Schultz.       2019         Mookie Betts       2020-         51         Bert Hamric.       1955         Larry Sherry       1958-63         Jeff Leonard       1977         Terry Forster       1978-82	Clayton Kershaw         .2008           Jason Johnson         .2008           Ronald Belisario         .2009-10, '13           Javy Guerra         .2011-12           Chris Perez         .2014           David Huff         .2015           Jim Johnson         .2015           Josh Bard         .2016           Sergio Romo         .2017	Edwin Jackson.       2005         Chad Billingsley       2006-14         Ian Thomas       2015         Jesse Chavez       2016         Edward Paredes       2017-18         Rocky Gale       2018-19         59         Steve Shirley       1982	Ross Stripling         .2016-           70
Ryan Madson.     2018       Jaime Schultz.     2019       Mookie Betts     2020-       51       Bert Hamric.     .1955       Larry Sherry     .1958-63       Jeff Leonard.     .1977       Terry Forster     .1978-82       Lemmie Miller     .1984-85	Clayton Kershaw         .2008           Jason Johnson         .2008           Ronald Belisario         .2009-10, '13           Javy Guerra         .2011-12           Chris Perez         .2014           David Huff         .2015           Jim Johnson         .2015           Josh Bard         .2016           Sergio Romo         .2017           Tony Cingrani         .2017-19	Edwin Jackson	Ross Stripling
Ryan Madson.       2018         Jaime Schultz.       2019         Mookie Betts       2020-         51         Bert Hamric.       1955         Larry Sherry       1958-63         Jeff Leonard       1977         Terry Forster       1978-82	Clayton Kershaw         .2008           Jason Johnson         .2008           Ronald Belisario         .2009-10, '13           Javy Guerra         .2011-12           Chris Perez         .2014           David Huff         .2015           Jim Johnson         .2015           Josh Bard         .2016           Sergio Romo         .2017	Edwin Jackson	Ross Stripling
Ryan Madson.     2018       Jaime Schultz.     2019       Mookie Betts     2020-       51       Bert Hamric.     .1955       Larry Sherry     .1958-63       Jeff Leonard.     .1977       Terry Forster     .1978-82       Lemmie Miller     .1984-85	Clayton Kershaw         .2008           Jason Johnson.         .2008           Ronald Belisario.         .2009-10, '13           Javy Guerra         .2011-12           Chris Perez.         .2014           David Huff         .2015           Jim Johnson         .2015           Josh Bard         .2016           Sergio Romo.         .2017           Tony Cingrani         .2017-19           Josh Bard         .2020-	Edwin Jackson	Ross Stripling       2016-         70       20         Damon Hollins       1998         Onan Masaoka       1999         Tim Locastro       2017-18         71       Josh Ravin       2015-17         72
Ryan Madson.     2018       Jaime Schultz.     2019       Mookie Betts     2020-       51       Bert Hamric.     .1955       Larry Sherry     .1958-63       Jeff Leonard.     .1977       Terry Forster     .1978-82       Lemmie Miller     .1984-85       Reggie Williams     .1985-86       Brian Holton     .1985-88	Clayton Kershaw         .2008           Jason Johnson         .2008           Ronald Belisario         .2009-10, '13           Javy Guerra         .2011-12           Chris Perez         .2014           David Huff         .2015           Jim Johnson         .2015           Josh Bard         .2016           Sergio Romo         .2017           Tony Cingrani         .2017-19	Edwin Jackson	Ross Stripling
Ryan Madson.     2018       Jaime Schultz.     2019       Mookie Betts     2020-       51       Bert Hamric.     1955       Larry Sherry.     1958-63       Jeff Leonard.     1977       Terry Forster.     1978-82       Lemmie Miller.     1984-85       Reggie Williams.     1985-88       Jeff Fischer.     1985	Clayton Kershaw         .2008           Jason Johnson.         .2008           Ronald Belisario.         .2009-10, '13           Javy Guerra         .2011-12           Chris Perez.         .2014           David Huff         .2015           Jim Johnson         .2015           Josh Bard         .2016           Sergio Romo.         .2017           Tony Cingrani         .2017-19           Josh Bard         .2020-	Edwin Jackson	Ross Stripling
Ryan Madson.     2018       Jaime Schultz.     2019       Mookie Betts     2020-       51     Bert Hamric.     1955       Larry Sherry     1958-63     Jeff Leonard.     1977       Terry Forster     1978-82     Lemmie Miller     1984-85       Reggie Williams     1985-86     Brian Holton     1985-88       Jeff Fischer     1989       Dave Walsh.     1990	Clayton Kershaw 2008 Jason Johnson 2008 Ronald Belisario 2009-10, '13 Javy Guerra 2011-12 Chris Perez 2014 David Huff 2015 Jim Johnson 2015 Jim Johnson 2016 Sergio Romo 2017 Tony Cingrani 2017-19 Josh Bard 2020-	Edwin Jackson	Ross Stripling
Ryan Madson.     2018       Jaime Schultz.     2019       Mookie Betts     2020-       51     Bert Hamric.       1958-63     1958-63       Jeff Leonard.     1977       Terry Forster     1978-82       Lemmie Miller     1984-85       Reggie Williams     1985-88       Brian Holton     1985-88       Jeff Fischer     1989       Dave Walsh     1990       Terry Wells     1990	Clayton Kershaw 2008 Jason Johnson 2008 Ronald Belisario 2009-10, '13 Javy Guerra 2011-12 Chris Perez 2014 David Huff 2015 Jim Johnson 2015 Jim Johnson 2017 Josh Bard 2017 Tony Cingrani 2017-19 Josh Bard 2020-  55 Jackie Collum 1957-58 Ron Fairly 1958	Edwin Jackson	Ross Stripling         .2016-           70         .2016-           Damon Hollins         .1998           Onan Masaoka         .1999           Tim Locastro         .2017-18           Josh Ravin         .2015-17           72           Miguel Rojas         .2014           Travis d'Arneud         .2019           Rob Von Scoyoc         .2020
Ryan Madson     .2018       Jaime Schultz     .2019       Mookie Betts     .2020-       51       Bert Hamric     .1955       Larry Sherry     .1958-63       Jeff Leonard     .1977       Terry Forster     .1978-82       Lemmie Miller     .1984-85       Reggie Williams     .1985-88       Brian Holton     .1985-88       Brian Holton     .1985-88       Jeff Fischer     .1989       Dave Walsh     .1990       Joey Eischen     .1995-96	Clayton Kershaw	Edwin Jackson	Ross Stripling.       .2016-         70
Ryan Madson.     2018       Jaime Schultz.     2019       Mookie Betts     2020-       51       Bert Hamric.     .1955       Larry Sherry     .1958-63       Jeff Leonard     .1977       Terry Forster     .1978-82       Lemmie Miller     .1984-85       Reggie Williams     .1985-88       Brian Holton     .1985-88       Jeff Fischer     .1989       Dave Walsh     .1990       Joey Eischen     .1995-96       Adam Riggs     .1997	Clayton Kershaw 2008 Jason Johnson 2008 Ronald Belisario 2009-10, '13 Javy Guerra 2011-12 Chris Perez 2014 David Huff 2015 Jim Johnson 2015 Josh Bard 2016 Sergio Romo 2017 Tony Cingrani 2017-19 Josh Bard 2020-  55 Jackie Collum 1957-58 Ron Fairly 1958 Sergio Robles 1976 Orel Hershiser 1983-94, 2000	Edwin Jackson	Ross Stripling         .2016-           70         .2016-           Damon Hollins         .1998           Onan Masaoka         .1999           Tim Locastro         .2017-18           Josh Ravin         .2015-17           72           Miguel Rojas         .2014           Travis d'Arneud         .2019           Rob Von Scoyoc         .2020
Ryan Madson.     2018       Jaime Schultz.     2019       Mookie Betts     2020-       51       Bert Hamric.     .1955       Larry Sherry     .1958-63       Jeff Leonard.     .1977       Terry Forster     .1978-82       Lemmie Miller     .1984-85       Reggie Williams     .1985-86       Brian Holton     .1985-88       Jeff Fischer     .1989       Dave Walsh     .1990       Terry Wells     .1990       Joey Eischen     .1995-96       Adam Riggs     .1997       Mel Rojas     .1999	Clayton Kershaw 2008 Jason Johnson 2008 Ronald Belisario 2009-10, '13 Javy Guerra 2011-12 Chris Perez 2014 David Huff 2015 Jim Johnson 2015 Jim Johnson 2016 Sergio Romo 2017 Tony Cingrani 2017-19 Josh Bard 2020-  55 Jackie Collum 1957-58 Ron Fairly 1958 Sergio Robles 1976 Orel Hershiser 1983-94, 2000 Wayne Kirby 1996	Edwin Jackson	Ross Stripling         .2016-           70         .2016-           Damon Hollins         .1998           Onan Masaoka         .1999           Tim Locastro         .2017-18           71           Josh Ravin         .2015-17           72         Miguel Rojas         .2014           Travis d'Arneud         .2019           Rob Von Scoyoc         .2020           73         Brant Brown         .2020-
Ryan Madson.         2018           Jaime Schultz.         2019           Mookie Betts         2020-           51           Bert Hamric.         1955           Larry Sherry         1958-63           Jeff Leonard.         1977           Terry Forster         1978-82           Lemmie Miller         1984-85           Reggie Williams         1985-88           Brian Holton         1985-88           Jeff Fischer         1985-88           Jeff Fischer         1989           Dave Walsh         1990           Terry Wells         1990           Joey Eischen         1995-96           Adam Riggs         1997           Mel Rojas         1999           Mike Maddux         1999	Clayton Kershaw	Edwin Jackson	Ross Stripling         .2016-           70         .2016-           Damon Hollins         .1998           Onan Masaoka         .1999           Tim Locastro         .2017-18           71         Josh Ravin         .2015-17           72
Ryan Madson.     2018       Jaime Schultz.     2019       Mookie Betts     2020-       51       Bert Hamric.     .1955       Larry Sherry     .1958-63       Jeff Leonard.     .1977       Terry Forster     .1978-82       Lemmie Miller     .1984-85       Reggie Williams     .1985-86       Brian Holton     .1985-88       Jeff Fischer     .1989       Dave Walsh     .1990       Terry Wells     .1990       Joey Eischen     .1995-96       Adam Riggs     .1997       Mel Rojas     .1999	Clayton Kershaw 2008 Jason Johnson 2008 Ronald Belisario 2009-10, '13 Javy Guerra 2011-12 Chris Perez 2014 David Huff 2015 Jim Johnson 2015 Josh Bard 2016 Sergio Romo 2017 Tony Cingrani 2017-19 Josh Bard 2020-  55 Jackie Collum 1957-58 Ron Fairly 1958 Sergio Robles 1976 Orel Hershiser 1983-94, 2000 Wayne Kirby 1996 Rick Gorecki 1997 Onan Masaoka 1999	Edwin Jackson	Ross Stripling         .2016-           70         .2016-           Damon Hollins         .1998           Onan Masaoka         .1999           Tim Locastro         .2017-18           71           Josh Ravin         .2015-17           72         Miguel Rojas         .2014           Travis d'Arneud         .2019           Rob Von Scoyoc         .2020           73         Brant Brown         .2020-
Ryan Madson.         2018           Jaime Schultz.         2019           Mookie Betts         2020-           51           Bert Hamric.         1955           Larry Sherry         1958-63           Jeff Leonard.         1977           Terry Forster         1978-82           Lemmie Miller         1984-85           Reggie Williams         1985-88           Brian Holton         1985-88           Jeff Fischer         1985-88           Jeff Fischer         1989           Dave Walsh         1990           Terry Wells         1990           Joey Eischen         1995-96           Adam Riggs         1997           Mel Rojas         1999           Mike Maddux         1999	Clayton Kershaw	Edwin Jackson	Ross Stripling
Ryan Madson.         2018           Jaime Schultz.         2019           Mookie Betts         2020-           51           Bert Hamric.         1955           Larry Sherry         1958-63           Jeff Leonard.         1977           Terry Forster         1978-82           Lemmie Miller         1984-85           Reggie Williams         1985-86           Brian Holton         1985-88           Jeff Fischer         1989           Dave Walsh         1990           Terry Wells.         1990           Joey Eischen         1995-96           Adam Riggs         1997           Mel Rojas         1999           Mike Maddux         1999           Terry Adams         2000-01           Robert Ellis         2002	Clayton Kershaw 2008 Jason Johnson 2008 Ronald Belisario 2009-10, '13 Javy Guerra 2011-12 Chris Perez 2014 David Huff 2015 Jim Johnson 2015 Josh Bard 2016 Sergio Romo 2017 Tony Cingrani 2017-19 Josh Bard 2020-  55 Jackie Collum 1957-58 Ron Fairly 1958 Sergio Robles 1976 Orel Hershiser 1983-94, 2000 Wayne Kirby 1996 Rick Gorecki 1997 Onan Masaoka 1999	Edwin Jackson	Ross Stripling         .2016-           70         .2016-           Damon Hollins         .1998           Onan Masaoka         .1999           Tim Locastro         .2017-18           71         Josh Ravin         .2015-17           72
Ryan Madson.         2018           Jaime Schultz.         2019           Mookie Betts         2020-           51           Bert Hamric.         1955           Larry Sherry         1958-63           Jeff Leonard.         1977           Terry Forster         1978-82           Lemmie Miller         1984-85           Reggie Williams         1985-88           Brian Holton         1985-88           Jeff Fischer         1989           Dave Walsh         1990           Terry Wells         1990           Joey Eischen         1995-96           Adam Riggs         1997           Mel Rojas         1999           Mike Maddux         1999           Terry Adams         2000-01           Robert Ellis         2002           Tom Martin         2003-04	Clayton Kershaw	Edwin Jackson	Ross Stripling
Ryan Madson.         .2018           Jaime Schultz.         .2019           Mookie Betts         .2020-           51           Bert Hamric.         .1955           Larry Sherry         .1958-63           Jeft Leonard.         .1977           Terry Forster         .1978-82           Lemmie Miller         .1984-85           Reggie Williams         .1985-86           Bran Holton         .1985-88           Jeff Fischer         .1989           Dave Walsh         .1990           Joey Eischen         .1995-96           Adam Riggs         .1997           Mel Rojas         .1999           Milke Maddux         .1999           Terry Adams         .2000-01           Robert Ellis         .2002           Tom Martin         .2003-04           Jonathan Broxton         .2005-1	Clayton Kershaw	Edwin Jackson	Ross Stripling
Ryan Madson.         2018           Jaime Schultz.         2019           Mookie Betts         2020-           51           Bert Hamric.         1955           Larry Sherry         1958-63           Jeff Leonard         1977           Terry Forster         1978-82           Lemmie Miller         1984-85           Reggie Williams         1985-86           Brian Holton         1985-88           Jeff Fischer         1989           Dave Walsh         1990           Joey Eischen         1995-96           Adam Riggs         1997           Mike Rojas         1999           Mike Maddux         1999           Terry Adams         2000-01           Robert Ellis         2002           Tom Martin         2005-04           Jonathan Broxton         2005-11           Ronald Belisario         2012-13	Clayton Kershaw	Edwin Jackson	Ross Stripling
Ryan Madson.         2018           Jaime Schultz.         2019           Mookie Betts         2020-           51           Bert Hamric.         1955           Larry Sherry         1958-63           Jeff Leonard.         1977           Terry Forster         1978-82           Lemmie Miller         1984-85           Reggie Williams         1985-88           Brian Holton         1985-88           Jeff Fischer         1989           Dave Walsh         1990           Terry Wells         1990           Joey Eischen         1995-96           Adam Riggs         1997           Mel Rojas         1999           Mike Maddux         1999           Terry Adams         2000-01           Robert Ellis         2002           Tom Martin         2003-04           Jonathan Broxton         2005-11           Ronald Belisario         2012-13           Red Patterson         2014	Clayton Kershaw	Edwin Jackson	Ross Stripling
Ryan Madson.         2018           Jaime Schultz.         2019           Mookie Betts         2020-           51           Bert Hamric.         .1955           Larry Sherry.         .1958-63           Jeft Leonard.         .1977           Terry Forster         .1978-82           Lemmie Miller         .1984-85           Reggie Williams         .1985-86           Bran Holton         .1985-88           Jeff Fischer         .1989           Dave Walsh         .1990           Joey Eischen         .1995-96           Adam Riggs         .1997           Mel Rojas         .1999           Milke Maddux         .1999           Terry Adams         .2000-01           Robert Ellis         .2002           Tom Martin         .2003-04           Jonathan Broxton         .2005-11           Red Patterson         .2014           Zach Lee         .2015	Clayton Kershaw	Edwin Jackson	Ross Stripling
Ryan Madson.         2018           Jaime Schultz.         2019           Mookie Betts         2020-           51           Bert Hamric.         .1955           Larry Sherry         .1958-63           Jeff Leonard         .1977           Terry Forster         .1978-82           Lemmie Miller         .1984-85           Reggie Williams         .1985-86           Brian Holton         .1985-88           Jeff Fischer         .1989           Jave Walsh         .1990           Joey Eischen         .1995-96           Adam Riggs         .1997           Mel Rojas         .1999           Mike Maddux         .1999           Terry Adams         .2000-01           Robert Ellis         .2002           Tom Martin         .2003-04           Jonathan Broxton         .2015-13           Red Patterson         .2014           Zach Lee         .2015           Brock Stewart         .2016	Clayton Kershaw 2008 Jason Johnson 2008 Ronald Belisario 2009-10, '13 Javy Guerra 2011-12 Chris Perez 2014 David Huff 2015 Jim Johnson 2015 Jim Johnson 2017 Tony Cingrani 2017-19 Josh Bard 2020-  55 Jackie Collum 1957-58 Ron Fairly 1958 Sergio Robles 1976 Orel Hershiser 1983-94, 2000 Wayne Kirby 1996 Rick Gorecki 1997 Onan Masaoka 1999 Giovanni Carrara 2001-02, 2004-05 Alfredo Gonzalez 2003 Russell Martin 2006-10, 19 Matt Guerrier 2011-13 Skip Schumaker 2013	Edwin Jackson	Ross Stripling
Ryan Madson.         2018           Jaime Schultz.         2019           Mookie Betts         2020-           51           Bert Hamric.         .1955           Larry Sherry         .1958-63           Jeft Leonard.         .1977           Terry Forster         .1978-82           Lemmie Miller         .1984-85           Regigie Williams         .1985-86           Brain Holton         .1985-88           Jeff Fischer         .1989           Dave Walsh         .1990           Joey Eischen         .1995-96           Adam Riggs         .1997           Mel Rojas         .1999           Milke Maddux         .1999           Terry Adams         .2000-01           Robert Ellis         .2002           Tom Martin         .2003-04           Jonathan Broxton         .2005-11           Roed Patterson         .2014           Zach Lee         .2015	Clayton Kershaw	Edwin Jackson	Ross Stripling
Ryan Madson.         2018           Jaime Schultz.         2019           Mookie Betts         2020-           51           Bert Hamric.         .1955           Larry Sherry         .1958-63           Jeff Leonard.         .1977           Terry Forster         .1978-82           Lemmie Miller         .1984-85           Reggie Williams         .1985-88           Brian Holton         .1985-88           Jeff Fischer         .1989           Dave Walsh         .1990           Jorey Eischen         .1995-96           Adam Riggs         .1997           Mel Rojas         .1999           Mike Maddux         .1999           Terry Adams         .2000-01           Robert Ellis         .2002-2           Tom Martin         .2003-04           Jonathan Broxton         .2005-11           Ronald Belisario         .2012-13           Red Patterson         .2014           Zach Lee         .2015           Brock Stewart         .2016           Carlos Ruiz         .2016	Clayton Kershaw 2008 Jason Johnson 2008 Ronald Belisario 2009-10, '13 Javy Guerra 2011-12 Chris Perez 2014 David Huff 2015 Jim Johnson 2015 Jim Johnson 2017 Tony Cingrani 2017-19 Josh Bard 2020-  55 Jackie Collum 1957-58 Ron Fairly 1958 Sergio Robles 1976 Orel Hershiser 1983-94, 2000 Wayne Kirby 1996 Rick Gorecki 1997 Onan Masaoka 1999 Giovanni Carrara 2001-02, 2004-05 Alfredo Gonzalez 2003 Russell Martin 2006-10, 19 Matt Guerrier 2011-13 Skip Schumaker 2013	Edwin Jackson	Ross Stripling
Ryan Madson.         2018           Jaime Schultz.         2019           Mookie Betts         2020-           51           Bert Hamric.         1955           Larry Sherry         1958-63           Jeff Leonard.         1977           Terry Forster         1978-82           Lemmie Miller         1984-85           Reggie Williams         1985-88           Brian Holton         1985-88           Brian Holton         1985-88           Jeff Fischer         1989           Dave Walsh         1990           Terry Wells         1990           Joey Eischen         1995-96           Adam Riggs         1997           Mel Rojas         1999           Mike Maddux         1999           Terry Adams         2000-01           Robert Ellis         2000-01           Robert Ellis         2000-01           Ronald Belisario         2012-13           Red Patterson         2014           Zach Lee         2015           Brock Stewart         2016           Dylan Floro         2018-	Clayton Kershaw	Edwin Jackson	Ross Stripling
Ryan Madson.         2018           Jaime Schultz.         2019           Mookie Betts         2020-           51           Bert Hamric.         .1955           Larry Sherry         .1958-63           Jeff Leonard.         .1977           Terry Forster         .1978-82           Lemmie Miller         .1984-85           Reggie Williams         .1985-88           Brian Holton         .1985-88           Jeff Fischer         .1989           Dave Walsh         .1990           Jorey Eischen         .1995-96           Adam Riggs         .1997           Mel Rojas         .1999           Mike Maddux         .1999           Terry Adams         .2000-01           Robert Ellis         .2002-2           Tom Martin         .2003-04           Jonathan Broxton         .2005-11           Ronald Belisario         .2012-13           Red Patterson         .2014           Zach Lee         .2015           Brock Stewart         .2016           Carlos Ruiz         .2016	Clayton Kershaw	Edwin Jackson	Ross Stripling
Ryan Madson.         2018           Jaime Schultz.         2019           Mookie Betts         2020-           51           Bert Hamric.         .1955           Larry Sherry         .1958-63           Jeff Leonard.         .1977           Terry Forster         .1978-82           Lemmie Miller         .1984-85           Reggie Williams         .1985-88           Brian Holton         .1985-88           Jeff Fischer         .1989           Dave Walsh         .1990           Jorerry Wells         .1990           Joey Eischen         .1995-96           Adam Riggs         .1997           Mike Maddux         .1999           Terry Adams         .2000-01           Robert Ellis         .2002           Tom Martin         .2003-04           Jonathan Broxton         .2005-11           Ronald Belisario         .2012-13           Red Patterson         .2014           Zach Lee         .2015           Brock Stewart         .2016           Carlos Ruiz         .2018-           52	Clayton Kershaw	Edwin Jackson	Ross Stripling
Ryan Madson.         2018           Jaime Schultz.         2019           Mookie Betts         2020-           51           Bert Hamric.         1955           Larry Sherry         1958-63           Jeft Leonard.         1977           Terry Forster         1978-82           Lemmie Miller         1984-85           Reggie Williams         1985-88           Brian Holton         1985-88           Jerin Holton         1985-88           Jerry Wells         1990           Joey Eischen         1995-96           Adam Riggs         1997           Mick Maddux         1999           Mike Maddux         1999           Mike Maddux         1999           Tom Martin         2000-01           Robert Ellis         2002           Tom Martin         2005-11           Roel Patterson         2014           Zach Lee         2015           Brock Stewart         2016           Oylan Floro         2018-           Earlos Ruiz         2018-           Preston Ward         1948	Clayton Kershaw	Edwin Jackson	Ross Stripling
Ryan Madson.         2018           Jaime Schultz.         2019           Mookie Betts         2020-           51         Bert Hamric.         1955           Larry Sherry         1958-63         Jeff Leonard.         1977           Jeff Leonard.         1978-82         Lemmie Miller         1988-63           Jeff Leonard.         1978-82         Lemmie Miller         1984-85           Reggie Williams         1985-88         Brian Holton         1985-88           Brian Holton         1985-88         Jeg Power Walsh         1990           Dave Walsh         1990         Terry Wells         1990           Derry Wells         1995-96         Adam Riggs         1997           Mel Rojas         1999         Mike Maddux         1999           Terry Adams         2000-01         Robert Ellis         2002-02           Tom Martin         2005-04         Jonathan Broxton         2015-18           Ronald Belisario         2014-2015         Rorck Stewart         2016           Brock Stewart         2016         Carlos Ruiz         2018           Preston Ward         1948         Carroll Beringer         1965-72	Clayton Kershaw	Edwin Jackson	Ross Stripling
Ryan Madson.         2018           Jaime Schultz.         2019           Mookie Betts         2020-           51           Bert Hamric.         1955           Larry Sherry         1958-63           Jeff Leonard.         1977           Terry Forster         1978-82           Lemmie Miller         1984-85           Reggie Williams         1985-88           Brian Holton         1985-88           Jeff Fischer         1989           Dave Walsh         1990           Terry Wells         1990           Joey Eischen         1995-96           Adam Riggs         1997           Mick Maddux         1999           Mick Maddux         1999           Tery Adams         2000-01           Robert Ellis         2000-01           Robert Ellis         2003-04           Jonathan Broxton         2005-11           Ronald Belisario         2012-13           Red Patterson         2014-213           Red Patterson         2014           Zach Lee         2015           Brock Stewart         2016           Carlos Ruiz         2016           Dylan Floro<	Clayton Kershaw	Edwin Jackson	Ross Stripling
Ryan Madson.         2018           Jaime Schultz.         2019           Mookie Betts         2020-           51           Bert Hamric.         1955           Larry Sherry         1958-63           Jeft Leonard.         1977           Terry Forster         1978-82           Lemmie Miller         1984-85           Reggie Williams         1985-88           Brian Holton         1985-88           Jerin Holton         1985-88           Jerry Wells         1990           Joey Eischen         1995-96           Adam Riggs         1997           Mick Maddux         1999           Mike Maddux         1999           Mike Maddux         1999           Tom Martin         2000-01           Robert Ellis         2000           Tom Martin         2005-11           Roed Patterson         2014           Zach Lee         2015           Brock Stewart         2016           Carlos Ruiz         2016           Dylan Floro         2018           Carlos Ruiz         2016           Dylan Floro         2018           Carroll Beringer	Clayton Kershaw	Edwin Jackson	Ross Stripling
Ryan Madson.         2018           Jaime Schultz.         2019           Mookie Betts         2020-           51         Bert Hamric.         1955           Bert Hamric.         1958-63           Jeff Leonard.         1977           Terry Forster         1978-82           Lemmie Miller         1984-85           Reggie Williams         1985-86           Brian Holton         1985-88           Brian Holton         1985-88           Jewick Heisen         1990           Jerry Wells         1990           Jerry Wells         1990           Jerry Wells         1997           Mel Rojas         1999           Mie Maddux         1999           Terry Adams         2000-01           Robert Ellis         2002-02           Tom Martin         2005-04           Jonathan Broxton         2005-11           Ronald Belisario         2015-201-1           Brock Stewart         2016           Carlos Ruiz         2016           Dylan Floro         2018-1           Freston Ward         1948           Carroll Beringer         1965-72           Tommy Lasorda         1973	Clayton Kershaw	Edwin Jackson	Ross Stripling
Ryan Madson.         2018           Jaime Schultz.         2019           Mookie Betts         2020-           51           Bert Hamric.         1955           Larry Sherry         1958-63           Jeft Leonard.         1977           Terry Forster         1978-82           Lemmie Miller         1984-85           Reggie Williams         1985-88           Brian Holton         1985-88           Jerin Holton         1985-88           Jerry Wells         1990           Joey Eischen         1995-96           Adam Riggs         1997           Mick Maddux         1999           Mike Maddux         1999           Mike Maddux         1999           Tom Martin         2000-01           Robert Ellis         2000           Tom Martin         2005-11           Roed Patterson         2014           Zach Lee         2015           Brock Stewart         2016           Carlos Ruiz         2016           Dylan Floro         2018           Carlos Ruiz         2016           Dylan Floro         2018           Carroll Beringer	Clayton Kershaw	Edwin Jackson	Ross Stripling
Ryan Madson.         2018           Jaime Schultz.         2019           Mookie Betts         2020-           51         Bert Hamric.         1955           Larry Sherry         1958-63         Jeff Leonard.         1977           Terry Forster         1978-82         Lemmie Miller         1984-85           Reggie Williams         1985-88         Brian Holton         1985-88           Brian Holton         1985-88         Jeff Fischer         1989           Dave Walsh         1990         Joey Eischen         1995-96           Adam Riggs         1997         Mel Rojas         1999           Mike Maddux         1999         Jery Adams         2000-01           Robert Ellis         2002-02         Tom Martin         2003-04           Jonathan Broxton         2005-11         Ronald Belisario         2015-13           Red Patterson         2014         Zach Lee         2015           Brock Stewart         2016         Carlos Ruiz         2016           Dylan Floro         2018-           Forston Ward         1948         1948         1978         1965-72         1977-76           Myron White         1978         1983         1981 <td>Clayton Kershaw</td> <td>Edwin Jackson</td> <td>Ross Stripling</td>	Clayton Kershaw	Edwin Jackson	Ross Stripling
Ryan Madson.         2018           Jaime Schultz.         2019           Mookie Betts         2020-           51           Bert Hamric.         1955           Larry Sherry         1958-63           Jeff Leonard.         1977           Terry Forster         1978-82           Lemmie Miller         1984-85           Reggie Williams         1985-86           Brian Holton         1985-88           Jeff Fischer         1989           Dave Walsh         1990           Joey Eischen         1995-96           Adam Riggs         1997           Mick Maddux         1999           Mick Maddux         1999           Mick Maddux         1999           Tery Adams         2000-1           Robert Ellis         2002           Tom Martin         2003-04           Jonathan Broxton         2005-11           Roel Patterson         2014           Zach Lee         2015           Brock Stewart         2016           Carlos Ruiz         2016           Carlos Ruiz         2016           Carlos Ruiz         2016           Carlos Ruiz         20	Clayton Kershaw	Edwin Jackson	Ross Stripling
Ryan Madson.         2018           Jaime Schultz.         2019           Mookie Betts         2020-           51         Bert Hamric.         1955           Larry Sherry         1958-63         Jeff Leonard.         1977           Jeff Leonard.         1978-82         Lemmie Miller         1988-63           Jeff Leonard.         1978-82         Lemmie Miller         1984-85           Reggie Williams         1985-86         Brian Holton         1985-88           Brian Holton         1985-88         Jeff Fischer         1980           Dave Walsh         1990         1990         Terry Wells         1990           Jerry Wells         1990         Jey Fischen         1995-96         Adam Riggs         1997           Mel Rojas         1999         Jey Mel Rojas         1999         Mike Maddux         1999         Jey Mel Rojas         1997           Mel Rojas         1999         Mike Maddux         1999         Jey Mel Rojas         2000-01         Robert Ellis         2000-01           Robert Ellis         2000-01         Robert Ellis         2005-04         Jonald Belisario         2015-1         Robert Ellis         2005-04         Jonald Belisario         2015-1         Robert Ellis	Clayton Kershaw	Edwin Jackson	Ross Stripling
Ryan Madson.         2018           Jaime Schultz.         2019           Mookie Betts         2020-           51         Bert Hamric.         1955           Larry Sherry         1958-63         Jeff Leonard.         1977           Terry Forster         1978-82         Lemmie Miller         1984-85           Reggie Williams         1985-88         Brian Holton         1985-88           Brian Holton         1985-88         Jeff Fischer         1989           Dave Walsh         1990         Joey Eischen.         1995-96           Adam Riggs         1997         Mel Rojas         1999           Mike Maddux         1999         Jery Adams         2000-01           Robert Ellis         2002-02         2003-04         Jonathan Broxton         2005-11           Ronald Belisario         2012-13         Red Patterson         2014         Zach Lee         2015           Brock Stewart         2016         Carlos Ruiz         2016         Dylan Floro         2018-           Forston Ward         1948         1948         1973-76         Myron White         1978           Steve Sax         1981         1985         1981         Geoli Espy         1983	Clayton Kershaw	Edwin Jackson	Ross Stripling
Ryan Madson.         2018           Jaime Schultz.         2019           Mookie Betts         2020-           51           Bert Hamric.         1955           Larry Sherry         1958-63           Jeft Leonard.         1977           Terry Forster         1978-82           Lemmie Miller         1984-85           Reggie Williams         1985-88           Brian Holton         1985-88           Jeff Fischer         1989           Dave Walsh         1990           Joey Eischen         1995-96           Adam Riggs         1997           Mick Maddux         1999           Mick Maddux         1999           Tery Adams         2000-10           Robert Ellis         2002           Tom Martin         2003-04           Jonathan Broxton         2005-11           Roel Patterson         2016-21-13           Red Patterson         2016           Carlos Ruiz         2016           Carlos Ruiz         2016           Carlos Ruiz         2016           Carlos Ruiz         2016           Dylan Floro         2018-2018           52 </td <td>Clayton Kershaw</td> <td>Edwin Jackson</td> <td>Ross Stripling</td>	Clayton Kershaw	Edwin Jackson	Ross Stripling
Ryan Madson.         2018           Jaime Schultz.         2019           Mookie Betts         2020-           51         Bert Hamric.         1955           Larry Sherry         1958-63         Jeff Leonard.         1977           Terry Forster         1978-82         Lemmie Miller         1984-85           Reggie Williams         1985-88         Brian Holton         1985-88           Brian Holton         1985-88         Jeff Fischer         1989           Dave Walsh         1990         Joey Eischen.         1995-96           Adam Riggs         1997         Mel Rojas         1999           Mike Maddux         1999         Jery Adams         2000-01           Robert Ellis         2002-02         2003-04         Jonathan Broxton         2005-11           Ronald Belisario         2012-13         Red Patterson         2014         Zach Lee         2015           Brock Stewart         2016         Carlos Ruiz         2016         Dylan Floro         2018-           Forston Ward         1948         1948         1973-76         Myron White         1978           Steve Sax         1981         1985         1981         Geoli Espy         1983	Clayton Kershaw	Edwin Jackson	Ross Stripling

87	88	97	99
Jose De Leon2016 <b>87</b>	John Axford2018 Bob Geren2020	Joe Beimel2006-08	Manny Ramirez2008-10 Hyun-Jin Ryu2013-19 Mark Prior2020
Connor McGuinness 2020	91 Dino Ebel	Onelki Garcia2013	Walki Not

	George Lombard 2020
	All-Time Los Angeles Dodger Trades
1958	
June 15	Acquired Steve Bilko (1B) and Johnny Klippstein (P) from the Cincinnati Reds for Don Newcombe (P)
Aug 4	Sold Randy Jackson (3B) to the Cleveland Indians
Dec 4	Acquired Wally Moon (0F) and Phil Paine (P) from the St. Louis Cardinals for Gino Cimoli (0F)
Dec 23	Acquired Rip Repulski (0F), Jim Golden (P) and Gene Snyder (P) from the Philadelphia Phillies for Sparky Anderson (2B)
1959	
June 15	Acquired Chuck Essegian (OF) and Lloyd Merritt (P) from St. Louis Cardinals for Dick Gray (3B)
1960	
April 5	Acquired Gordie Windhorn (OF) and Dick Sanders (IB) from the New York Yankees for Fred Kipp (P)
April 8 April 11	Acquired Ron Perranoski (P), John Goryl (3B), Lee Handley (OF) and cash from the Chicago Cubs for Don Zimmer (3B) Sold Johnny Klippstein (P) to the Cleveland Indians
May 6	Acquired Nels Chittum (P) from the Boston Red Sox for Rip Repulski (OF)
May 7	Acquired Gail Harris (1B) from the Detroit Tigers for Sandy Amoros (0F)
June 15	Acquired Jim Donohue (P) from the St Louis Cardinals for John Glenn (OF)
June 15	Acquired Ray Semproch (P) and cash from the Detroit Tigers
Dec 15	for Clem Labine (P) Sold Earl Robinson (OF) to the Baltimore Orioles
Dec 16	Sold Danny McDevitt (P) to the New York Yankees
1961	
Jan 31	Sold Joe Pignatano (P) to the Kansas City Athletics
March 30	Acquired Howie Reed (P) and cash from the Kansas City Athletics for Ed Rakow (P)
May 4	Acquired Dick Farrell (P) and Joe Koppe (SS) from the Philadelphia Phillies for Don Demeter
May ZO	(OF) and Charley Smith (3B) Apriliand Dead (Consensus (CC) from the Ct. Levis Conditions for Pub Lillie (CC) and Conf Manufally
May 30	Acquired Daryl Spencer (SS) from the St. Louis Cardinals for Bob Lillis (SS) and Carl Warwick (OF)
Dec 15	Acquired Lee Walls (OF) and cash from the New York Mets for Charlie Neal (2B)
1962	
March 24	Acquired Andy Carey (3B) from the Chicago White Sox for Ramon Conde (IF) and Jim Koranda
	(IB)
Oct 11	Sold Norm Sherry (C) to the New York Mets "Sweet" Lou Johnson
Oct 11 Nov 26	Sold Dick Smith (OF) to the New York Mets Acquired Bill Skowron (IB) from the New York Yankees for Stan Williams (P)
Nov 30	Acquired Bob Miller (P) from the New York Mets for Tim Harkness (IB) and Larry Burright (2B)
1963	
Jan 24	Acquired Don Zimmer (3B) from the Cincinnati Reds for Scott Breeden (P)
April 1	Sold Duke Snider (OF) to the New York Mets
June 24	Sold Don Zimmer (3B) to the Washington Senators
July 20 Oct 14	Acquired Marve Breeding (2B) from the Washington Senators for Ed Roebuck (P) Sold Mike Brumley (C) to the Washington Senators
Dec 6	Sold Bill Skowron (IB) to the Washington Senators
Dec 13	Acquired Jim Brewer (P) and Cuno Barragan (C) from the Chicago Cubs for Dick Scott (P)
1964	
April 9	Acquired Lou Johnson (OF) and cash from the Detroit Tigers for Larry Sherry (P)
Sept 10	Sold Ken Rowe (P) to the Baltimore Orioles
Oct 15 Oct 15	Sold Nick Willhite (P) to the Washington Senators  Acquired Dick Smith (OF) from the New York Mets for Larry Miller (P)
Nov 30	Sold Doug Camilli (C) to the Washington Senators
Dec 4	Acquired Claude Osteen (P), John Kennedy (SS) and cash from the Washington Senators for Frank Howard (OF), Phil Ortega (P), Pete Richert (P) and Dick
	Nen (1B)
1965	
May 11	Acquired Nick Willhite (P) from the Washington Senators for cash Acquired Nick Willhite (P) From the Detail Transfer Diel Transporti
May 15	Acquired Phil Regan (P) from the Detroit Tigers for Dick Tracewski (SS)
<b>1966</b> May 10	Sold Johnny Podres (P) to the Detroit Tigers
May 27	Acquired Dick Egan (P) from the California Angels for Howie Reed (P)
Sept 10	Acquired Dick Schofield (SS) from the New York Yankees for Thad Tillotson (P) and cash
Nov 29	Acquired Ron Hunt (2B) and Jim Hickman (OF) from the New York Mets for Tommy Davis (OF) and Derrell Griffith (IF)
Dec 1	Acquired Bob Bailey (3B-0F) and Gene Michael (SS) from the Pittsburgh Pirates for Maury Wills (SS)
Dec 15	Acquired Bob Lee (P) from the California Angels for Nick Willhite (P)
1967	
April 3	Acquired Jack Cullen (P), John Miller (OF) and cash from the New York Yankees for John Kennedy (3B)  Acquired Len Gabrielson (1B) from the California Angels for Johnny Werhas (IF)
May 10 May 31	Sold Bob Lee (P) to the Cincinnati Reds
Nov 28	Acquired Mudcat Grant (P) and Zoilo Versalles (SS) from the Minnesota Twins for John Roseboro (C),
=-	Ron Perranoski (P) and Bob Miller (P)
Nov 30	Sold Gene Michael (SS) to the New York Yankees
Nov 30	Acquired Paul Popovich (2B) from the Chicago Cubs for Lou Johnson (0F)
<b>1968</b> Feb 13	Acquired Tom Haller (C) and Frank Kasmeta (P) from the San Francisco Giants for Ron Hunt (2B) and Nate Oliver (2B)
March 26	Acquired from Haller (c) and Frank Rasmeta (F) from the San Francisco Giants for Ron Hunt (2B) and Nate Uliver (2B)  Acquired Rocky Colavito (0F) from the Chicago White Sox for cash
April 3	Acquired Hank Aguirre (P) from the Detroit Tigers for cash
April 23	Acquired Ted Savage (OF) and Jim Ellis (P) from the Chicago Cubs for Jim Hickman (OF) and Phil Regan (P)
Oct 21	Sold Bob Bailey (3B) to the Montreal Expos

Oct 21 Acquired Pete Mikkelsen (P) from the St. Louis Cardinals for cash Acquired Andy Kosco (OF) from the New York Yankees for Mike Kekich (P) Dec 4 Dec 5 Acquired two minor leaguers from the Kansas City Royals for Jim Campanis (C)

1969

March 30 Acquired Jimmie Schaffer (C) from the Cincinnati Reds for Ted Savage (OF)

April 17 Acquired Al McBean (P) from the San Diego Padres for Tommy Dean (SS) and Leon Everitt (P) Acquired Maury Wills (SS) and Manny Mota (OF) from the Montreal Expos for Ron Fairly (OF-1B) and Paul Popovich (IF) June 11

Acquired Jim Bunning (P) from the Pittsburgh Pirates for Ron Mitchell (OF), Chuck Coggin (IF) and cash Aug 15

Sept 1 Acquired Jack Jenkins (P) from the Washington Senators for cash

1970 Sept 28

Sold Fred Norman (P) to the St. Louis Cardinals

Acquired Richie Allen (1B) from the St. Louis Cardinals for Ted Sizemore (2B) and Bob Stinson (C) Oct 5 Dec 11 Acquired Duke Sims (C) from the Cleveland Indians for Alan Foster (P) and Ray Lamb (P)

1971

Feb 10 Acquired Al Downing (P) from the Milwaukee Brewers for Andy Kosco (OF)

Sold Jeff Torborg (C) to the California Angels March 13 Oct 21

Acquired Larry Hisle (OF) from the Philadelphia Phillies for Tom Hutton (1B) Oct 22 Acquired Paul Powell (OF) from the Minnesota Twins for Bobby Darwin (OF)

Dec 2 Acquired Frank Robinson (OF) and Pete Richert (P) from the Baltimore Orioles for Doyle Alexander (P), Bob O'Brien (P), Sergio Robles (C) and Royle

Stillman (1B)

Dec 2 Acquired Tommy John (P) and Steve Huntz (IF) from the Chicago White Sox for Richie Allen (1B)

Dec 2 Acquired Bernie Beckman (P) and cash from the Detroit Tigers for Tom Haller (C)

Dec 17 Acquired Chris Cannizzaro (C) from the Chicago Cubs for cash

1972

March 27 Sold Bill Sudakis (3B) to the New York Mets

April 14 Acquired Dick Dietz (C) from the San Francisco Giants for cash

Oct 26 Acquired Rudy Arroyo (P) and Greg Milliken (P) from the St. Louis Cardinals for Larry Hisle (OF)

Nov 28 Acquired Andy Messersmith (P) and Ken McMullen (3B) from the California Angels for Frank Robinson (OF), Bill Singer (P), Mike Strahler (P), Billy Grabarkewitz (IF) and

Bobby Valentine (OF)

1973

Acquired George Culver (P) from the Houston Astros for cash March 26

Sold Dick Dietz (C) to the Atlanta Braves March 27

Sold Tim Johnson (SS) to the Milwaukee Brewers April 24 Sold George Culver (P) to the Philadelphia Phillies Aug 10

Oct 27 Acquired Rick Auerbach (SS) from the Milwaukee Brewers for cash

Dec 5 Acquired Mike Marshall (P) from the Montreal Expos for Willie Davis (OF) Acquired Tommie Agee (OF) from the St. Louis Cardinals for Pete Richert (P) Dec 5

Acquired Jimmy Wynn (OF) from the Houston Astros for Claude Osteen (P) and Dave Dec 6

Culpepper (P) 1974

Acquired Pedro Guerrero (IF) from the Cleveland Indians for Bruce Ellingsen (P) April 3

July 11 Acquired Gail Hopkins (1B) from the San Diego Padres for cash

1975

Jan 29 Sold Von Joshua (OF) to the San Francisco Giants

Acquired Burt Hooton (P) from the Chicago Cubs for Geoff Zahn (P) and Eddie Solomon May 2

July 15 Sold Jim Brewer (P) to the California Angels

Acquired Dusty Baker (OF) and Ed Goodson (1B) from the Atlanta Braves for Jimmy Wynn (OF), Tom Paciorek (OF), Lee Lacy (OF) and Jerry Royster (IF) Nov 17

**Dusty Baker** 

1976

March 2 Acquired Ted Sizemore (2B) from the St. Louis Cardinals for Willie Crawford (OF) Acquired Ellie Rodriguez (C) from the California Angels for Jesus Alvarez (OF) and cash

March 31 June 15 Acquired Reggie Smith (OF) from the St. Louis Cardinals for Joe Ferguson (C), Bob Detherage (OF) and Fred Tisdale (P)

June 23 Acquired Elias Sosa (P) and Lee Lacy (OF) from the Atlanta Braves for Mike Marshall (P)

Dec 20

Acquired Johnny Oates (C) and Quincy Hill (P) from the Philadelphia Phillies for Ted Sizemore (IF)

1977

Acquired Rick Monday (OF) and Mike Garman (P) from the Chicago Cubs for Bill Buckner (1B), Ivan DeJesus (SS) and Jan 11

Jeff Albert (P) Feb 7

Acquired Hank Webb (P) and Dick Sanders (P) from the New York Mets for Rick Auerbach (SS)

Sept 2 Sold John Hale (OF) to the Toronto Blue Jays Sept 2 Sold Henry Cruz (OF) to the Chicago White Sox

Sept 8 Sold Kevin Pasley (C) to the Seattle Mariners Nov 23 Sold Dennis Lewallyn (P) to the Minnesota Twins

1978

Jan 31 Sold Elias Sosa (P) to the Pittsburgh Pirates Acquired Billy North (OF) from the Oakland Athletics for Glenn Burke (OF) May 17

May 20 Acquired Larry Landreth (P) and Gerald Hannahs (P) from the Montreal Expos for Mike Garman (P)

Acquired Joe Ferguson (OF) and cash from the Houston July 1

Astros for Rafael Landestoy (SS) and Jeff Leonard

1979 Feb 15

Acquired Gary Thomasson (OF) from the New York Yankees for Brad Gulden (C) Acquired Jerry Reuss (P) from the Pittsburgh Pirates for Rick Rhoden (P) April 7

Sold Lance Rautzhan (P) to the Milwaukee Brewers Acquired Lerrin LaGrow (P) from the Chicago White Sox for cash May 11

May 11

Sold Von Joshua (OF) to the San Diego Padres Dec 3

1980

Sold Charlie Hough (P) to the Texas Rangers July 11

Sept 13 Acquired Dennis Lewallyn (P) from the Texas Rangers for Pepe Frias (SS)

1981

Acquired Ken Landreaux (OF) from the Minnesota Twins for Mickey Hatcher (OF) and Matt Reeves (P) March 30

Acquired Jorge Orta (OF), Larry White (P) and Jack Fimple (C) from the Cleveland Indians for Rick Sutcliffe (P) and Jack Perconte (2B) Dec 9

## All-Time Los Angeles Dodger Trades

	All-Time Los Angeles Dodger Trades
1982 Jan 6 Feb 8 March 30 April 28 Oct 15 Dec 28	Acquired Paul Voigt (P) and Scotti Madison (C) from the Minnesota Twins for Bobby Castillo (P) and Bobby Mitchell (OF) Acquired Lance Hudson (2B) from the Oakland Athletics for Davey Lopes (2B) Acquired Bert Geiger (P) and Cecil Epsy (OF) from Chicago White Sox for Rudy Law (OF) Acquired Jose Morales (C) from the Baltimore Orioles for Leo Hernandez (3B) Sold Ted Power (P) to the Cincinnati Reds Acquired Pat Zachary (P) from the New York Mets for Jorge Orta (OF)
1983 Jan 20 March 28 March 29 May 9 Aug 19 Dec 7 Dec 8	Acquired Vance Lovelace (P) and Dan Cataline (OF) from the Chicago Cubs for Ron Cey (3B) Acquired Ivan Mesa (SS) from the Minnesota Twins for Tack Wilson (OF) Acquired Steve Walkier (P), Jody Johnston (P) and cash from the New York Mets for Mark Bradley (OF) Acquired Raffael Landestoy (IF) from the Cincinnati Reds for Brett Wise (P) and John Franco (P) Acquired Rick Honeycutt (P) from the Texas Rangers for Dave Stewart (P), Ricky Wright (P) and cash Acquired Jos Szeneley (C), Jos Torres (P) and John Serritella (P) from the Kansas City Royals for Joe Beckwith (P) Acquired Carlos Diaz (P) and Bob Bailor (IF/OF) from the New York Mets for Sid Fernandez (P)
1985 Feb 4 July 9 July 10 Aug 31 Dec 11	Acquired Al Oliver (IF) from the Philadelphia Phillies for Pay Zachry (P) Acquired Len Matuszek (IF) from the Toronto Blue Jays for Al Oliver (IF) Acquired Enos Cabell (IF) from the Houston Astros for German Rivera (3B) and Rafael Montalvo (P) Acquired Bill Madlock (IF) from the Pittsburgh Pirates for R.J. Reynolds (OF), Sid Bream (IB) and Cecil Espy (IF) Acquired Alex Trevino (C) from the San Francisco Giants for Candy Maldonado (OF) Acquired Ed Vande Berg (P) from the Seattle Mariners for Steve Yeager (C)
1986 Dec 10 Dec 10	Acquired Matt Young (P) from the Seattle Mariners for Dennis Powell (P) and Mike Watters (IF) Acquired Tim Leary (P) and Tim Crews (P) from the Milwaukee Brewers for Greg Brock (IB)
1987 May 6 May 22 June 19 June 23 Aug 17 Aug 29 Sept 21 Dec 11	Acquired Orlando Mercado (C) and Brad Havens (P) from the Detroit Tigers for Balvino Galvez (P) Acquired John Shelby (OF) and Brad Havens (P) from the Baltimore Orioles for Tom Niedenfuer (P) Acquired Phil Garner (IF) from the Houston Astros for Jeff Edwards (P) Acquired Bill Krueger (P) from the Oakland A's for Tim Meeks (P) Acquired Glenn Hoffman (IF) from the Boston Red Sox for Billy Bartels (P) Acquired Tim Belcher (P) from the Oakland A's for Rick Honeycutt (P) Acquired Mike Sharperson (IF) from the Toronto Blue Jays for Juan Guzman (P) Acquired Mifredo Griffin (IF), Jay Howell (P), and Jesse Orosco (P) in a three-team deal with the Oakland A's and the New York Mets for Bob Welch (P), Jack Savage (P) and Matt Young (P)
1988 April 1 Aug 16 Aug 31 Oct 3 Dec 4	Acquired John Gibbons (C) from the New York Mets for Craig Shipley (IF) Acquired John Tudor (P) from the St. Louis Cardinals for Pedro Guerrero (OF) Acquired Ricky Horton (P) from the Chicago White Sox for Shawn Hillegas (P) Acquired Jim Neidlinger (P) from the Pittsburgh Pirates for Bill Krueger (P) Acquired Eddie Murray (B) from the Baltimore Orioles for Juan Bell (IF), Brain Holton (P), and Ken Howell (P)
1989 March 11 July 18 July 18 Nov 9 Dec 20	Acquired Mike Morgan (P) from the Baltimore Orioles for Mike Devereaux (OF) Acquired Kal Daniels (OF) and Lenny Harris (IF) from the Cincinnati Reds for Mariano Duncan (IF) and Tim Leary (P) Acquired Billy Bean (OF) from the Detroit Tigers for Domingo Michel (IB) and Steve Green (OF) Acquired Jeff Bittiger (P) from the Chicago White Sox for Tracy Woodson (IF) Acquired Juan Samuel (IF) from the New York Mets for Mike Marshall (OF) and Alejandro Peña (P)
1990 April 1 May 13 Sept 13 Oct 1 Dec 14 Dec 15 Dec 20 Dec 29	Acquired Terry Wells (P) from the Houston Astros for Franklin Stubbs (IB/OF) Acquired Stan Javier (OF) from the Oakland A's for Willie Randolph (2B) Acquired Dennis Cook (P) from the Philadelphia Phillies for Darrin Fletcher (C) Acquired Mike Wilkins (P) from the Detroit Tigers for Mike Muñoz (P) Acquired Greg Smith (IF) from the Chicago Cubs for Jose Vizcaino (IF) Acquired Bob Ojeda (P) and Greg Hansell (P) from the New York Mets for Hubie Brooks (OF) Acquired Bert Heffernan (C) from the Milwaukee Brewers for Darren Holmes (P) Acquired David Lynch (P) and Steve Allen (P) from the Texas Rangers for Jim Poole (P)
1991 July 3 July 31 Sept 6 Nov 27 Dec 11	Acquired Mitch Webster (OF) from the Pittsburgh Pirates for Jose Gonzalez (OF) Acquired Roger McDowell (P) from the Philadelphia Phillies for Mike Hartley (P) and Braulio Castillo (OF) Acquired Steve Wilson (P) from the Chicago Cubs for Jeff Hartsock (P) Acquired Eric Davis (OF) and Kip Gross (P) from the Cincinnati Reds for Tim Belcher (P) and John Wetteland (P) Acquired Rudy Seanez (P) from the Cleveland Indians for Dennis Cook (P) and Mike Christopher (P) Acquired Todd Benzinger (IF) from the Kansas City Royals for Chris Gwynn (OF) and Domingo Mota (IF)
1992 June 27 July 2 Nov 17 Dec 24	Acquired Mike Sodders (P) from the Chicago Cubs for Kal Daniels (OF) Acquired Steve Searcy (P) and Julio Peguero (OF) from the Philadelphia Phillies for Stan Javier (OF) Acquired Jody Reed (IF) from the Colorado Rockies for Rudy Seanez (P) Acquired Tim Wallach (IF) from the Montreal Expos for Tim Barker (IF)
1993 Sept 7 Nov 17 Dec 27	Acquired John DeSilva (P) from the Detroit Tigers for Eric Davis (OF) Acquired Delino DeShields (2B) from the Montreal Expos for Pedro Martinez (P) Acquired Ron Coomer (3B) from the Chicago White Sox for Isidro Marquez (P)
1994 March 28 June 16	Acquired Al Osuna (P) from the Houston Astros for James Daspit (P) Acquired Brian Barnes (P) from the Cleveland Indians for Eddie Lantigua (IF)
1995 May 23 June 9 June 19 July 31 Aug 18	Acquired Joey Eischen (P) and Roberto Kelly (OF) from the Montreal Expos for Henry Rodriguez (OF) and Jeff Treadway (IF) Acquired Kris Foster (P) from the Montreal Expos for Rafael Bournigal (IF) Acquired Willie Banks (P) from the Chicago Cubs for Dax Winslett (P) Acquired Mark Guthrie (P) and Kevin Tapani (P) from the Minnesota Twins for Greg Hansell (P) Jose Parra (P) and Ron Coomer (IF) Acquired Brett Butler (OF) from the New York Mets for Scott Hunter (OF) and Dwight Maness (OF)

## All-Time Los Angeles Dodger Trades

	All-Time Los Angeles Dodger Trades
Nov 29	Acquired Mike Blowers (3B) from the Seattle Mariners for Miguel Cairo (IF) and Willie Otanez (IF)
Dec 15	Acquired Rick Clelland (P) from the Montreal Expos for Omar Daal (P)
Dec. 17	Acquired Billy Brewer (P) from Kansas City for Jose Offerman (INF)
1996	
July 31 Aug 31	Acquired Chad Curtis (OF) from the Detroit Tigers for Joey Eischen (P) and John Cummings (P) Acquired Dave Clark (OF) from the Pittsburgh Pirates for Carl South
Dec 9	Acquired Jeff Berblinger (IF) from the Detroit Tigers for Deivi Cruz and Juan Hernaiz
1997	<u> </u>
Aug 9	Acquired Hal Garrett (P) from the Pittsburgh Pirates for Eddie Williams (IF)
Aug 12	Acquired Otis Nixon (OF) from the Toronto Blue Jays for Bobby Cripps
Aug 18	Acquired Eric Young (IF) from the Colorado Rockies for Pedro Astacio (P)  Acquired Porton Laying (IC) from the Colorado Rockies for Pedro Astacio (P)
Aug 27	Acquired Darren Lewis (0F) from the Chicago White Sox for Chad Fonville (IF)
<b>1998</b> May 15	Acquired Bobby Bonilla (IF), Jim Eisenreich (OF), Charles Johnson (C), Gary Sheffield (OF), and Manuel Barrios (RHP) from the Florida Marlins for Mike
IVIUY IO	Piazza (C), and Todd Zeile (IF).
June 4	Acquired Dave Mlicki (P) and Greg McMichael (P) from the New York Mets for Hideo Nomo (P) and Brad Clontz (P)
July 4 July 10	Acquired Jeff Shaw (P) from the Cincinnati Reds for Paul Konerko (IF) and Dennis Reyes (P) Acquired Brian Bohanon (P) from the New York Mets for Greg McMichael (P)
July 23	Acquired Widd Workman (P) from the San Diego Padres for Jim Bruske (P)
July 31	Acquired Mark Grudzielanek (IF), Carlos Perez (P), and Hiram Bocachica (IF) from the Montreal Expos for Wilton Guerrero (IF), Ted Lilly (P), Peter Bergeron
0.140	(OF) and Jonathon Tucker (IF)
Oct 12 Nov 11	Acquired Scott Prouty (P) from the Seattle Mariners for Eric Weaver (P) Acquired Mel Rojas (P) from the New York Mets for Bobby Bonilla (IF)
Dec 1	Acquired Todd Hundley (C) and Arnold Gooch (P) from the New York Mets for Charles Johnson (C) and Roger Cedeño (OF)
1999	
Jan 12	Acquired Joe Sutton (C) from the Chicago White Sox for Darren Hall (P)
April 16 May 19	Acquired Robinson Checo (P), Apostol Garcia (P) and Rick Roberts from the Detroit Tigers for Dave Mlicki (P) and Mel Rojas (P) Acquired Robinson Checo (P), Apostol Garcia (P) and Rick Roberts from the Detroit Tigers for Dave Mlicki (P) and Mel Rojas (P) Acquired Robinson Checo (P), Apostol Garcia (P) and Rick Roberts from the Detroit Tigers for Dave Mlicki (P) and Mel Rojas (P) Acquired Robinson Checo (P), Apostol Garcia (P) and Rick Roberts from the Detroit Tigers for Dave Mlicki (P) and Mel Rojas (P) Acquired Robinson Checo (P), Apostol Garcia (P) and Rick Roberts from the Detroit Tigers for Dave Mlicki (P) and Mel Rojas (P) Acquired Robinson Checo (P), Apostol Garcia (P) and Rick Roberts from the Detroit Tigers for Dave Mlicki (P) and Mel Rojas (P) Acquired Robinson Checo (P), Apostol Garcia (P) and Rick Roberts from the Detroit Tigers for Dave Mlicki (P) and Mel Rojas (P) Acquired Robinson Checo (P) Acquired
Nov 8	Acquired Doug Bochtler (P) from the Toronto Blue Jays for cash Acquired Shawn Green (OF) and Jorge Nuñez (IF) from the Toronto Blue Jays for Raul Mondesi (OF) and Pedro Borbon (P)
Dec 12	Acquired Terry Adams (P), Chad Ricketts (P) and Brian Stephenson (P) from the Chicago Cubs for Ismael Valdes (P) and Eric Young (IF)
2000	
April 1	Acquired Kenny Lutz from the Cincinnati Reds for Juan Castro (IF)
June 13 June 20	Acquired Al Reyes (P) from the Baltimore Orioles for Alan Mills (P) Acquired Jim Leyritz (C/OF) from the New York Yankees for Jose Vizcaino (IF)
July 26	Acquired Ismael Valdez (P) from the Chicago Cubs for Jamie Arnold (P) and Jorge Piedra (IF/OF)
July 31	Acquired Tom Goodwin (OF) from the Colorado Rockies for Todd Hollandsworth (OF), Randey Dorame (P) and Kevin Gibbs (OF)
Aug 6	Acquired Bruce Aven (0F) from the Pittsburgh Pirates for cash
<b>2001</b> Feb 25	Agguined Marry in Crincom (CT) and Duddy Lyra (D) from the Milyayylas Drayaya for Duran White (CT)
March 18	Acquired Marquis Grissom (OF) and Ruddy Lugo (P) from the Milwaukee Brewers for Devon White (OF) Acquired Gary Majewski (P), Andre Simpson (P), and Orlando Rodriguez (P) from the Chicago White Sox for
	Antonio Osuna (P) and Carlos Ortega (P)
March 28	Traded Mike Judd (P) to the Tampa Bay Devil Rays for a player to be named later
July 13 July 26	Acquired McKay Christensen (0F) from the Chicago White Sox for Wade Parrish (P) Acquired James Baldwin (P) and cash from the Chicago White Sox for Jeff Barry (0F), Gary Majewski (P) and Onan Masaoka (P)
July 31	Acquired Terry Mulholland (P) from the Pittsburgh Pirates for Adrian Burnside (P) and Mike Fetters (P)
July 31	Acquired Mike Trombley (P) from the Baltimore Orioles for Kris Foster (P) and Geronimo Gil (C)
Nov 9 Dec 13	Acquired Omar Daal (P) from the Philadelphia Phillies for Jesus Cordero (P) and Eric Junge (P) Acquired Cesar Izturis (IF) and Paul Quantrill (P) from the Toronto Blue Jays for Luke Prokopec (P) and Chad Ricketts (P)
Dec 21	Acquired Dave Roberts (OF) from the Cleveland Indians for Christian Bridenbaugh (P) and Nial Hughes
2002	
Jan 15	Acquired Andrew Brown (P), Odalis Perez (P) and Brian Jordan (OF) from the Atlanta Braves for Gary Sheffield (OF)
March 23	Acquired Guillermo Mota (P) and Wilkin Ruan (OF) from the Montreal Expos for Matt Herges (P) and Jorge Nuñez (IF)
July 22 July 23	Acquired Jolbert Cabrera (IF/OF) from the Cleveland Indians for Lance Caraccioli (P) Acquired Tyler Houston (IF) and Brian Mallete (P) from the Milwaukee Brewers for Ben Diggins (P) and Shane Nance (P)
July 25	Acquired Tom Farmer (P) and Jason Frasor (P) from the Detroit Tigers for Hiram Boschica (IF/OF)
July 28	Acquired Paul Shuey (P) from the Cleveland Indians for Francisco Cruceta (P), Terry Mulholland (P) and Ricardo Rodriguez (P)
Dec 4 Dec 16	Acquired Todd Hundley (C) and Chad Hermansen (OF) from the Chicago Cubs for Mark Grudzielanek (IF) and Eric Karros (IB)  Acquired Derek Thompson (P) from the Chicago Cubs for cash
2003	Acquired before montpsoff(r) from the chicago caps for easily
Jan 25	Acquired Daryle Ward (OF) from the Houston Astros for Ruddy Lugo (P)
Jan 27	Acquired Jason Romano (IF/OF) from the Colorado Rockies for Luke Allen (OF)
July 14	Acquired Jeromy Burnitz (OF) from the New York Mets for Jose S. Diaz (P), Victor Diaz (IF) and Kole Strayhorn (P)
July 31 Dec 13	Acquired Robin Ventura (IF) from the New York Yankees for Bubba Crosby (OF) and Scott Proctor (P)  Acquired Jeff Weaver (P), Yhency Brazoban (P) and Brandon Weeden (P) from the New York Yankees for Kevin Brown (P)
DCC 10	and cash
2004	
March 29	Acquired Jason Grabowski (OF) from the Oakland Athletics for cash
March 30 April 1	Acquired Jayson Werth (OF) from the Toronto Blue Jays for Jason Frasor (P) Acquired Cody Ross (OF) from the Detroit Tigers for Steve Colver (P) and cash considerations.
April 3	Acquired Coury Aoss (or) min the Detroit it gets for seeve colleger (P) and cash considerations.  Acquired Aaron Looper (P) and Ryan Ketchner (P) from the Seattle Mariners for Jollbert Cabrera (IF)
April 3	Acquired Antonio Perez (IF) from the Tampa Bay Devil Rays for Jason Romano (OF)
April 4 July 30	Acquired Milton Bradley (OF) from the Cleveland Indians for Franklin Gutierrez (OF) and Andrew Brown (P) Acquired Pend Pener (N) Hep Send Chair (Fill Murphy (I) from the Elegide Marties for Cutillearen Meth (I)). Poul Le Duce (C) and Juan Engagement
July JU	Acquired Brad Penny (P), Hee-Seop Choi (IF) and Bill Murphy (P) from the Florida Marlins for Guillermo Mota (P), Paul Lo Duca (C) and Juan Encarnacion (OF)
July 31	Acquired Matt Merricks (P) from the Atlanta Braves for Tom Martin (P)
July 31	Acquired Brent Mayne (C) and Steve Finley (OF) from the Arizona Diamondbacks for Bill Murphy (P), Koyie Kill (C) and Reggie Abercrombie (OF)
July 31 Aug 19	Acquired Henri Stanley (0F) from the Boston Red Sox for Dave Roberts (0F) Acquired Elmer Dessens (P) and cash from the Arizona Diamondbacks for Jereme Milons (0F)
2005	required Enter December [r] and dealt from the Anzonia Diamonabacka for Jefania Milionia [UF]
2005 Jan. 11	Acquired Dioner Navarro (C), William Juarez (P), Dan Muegge (P) and Beltran Perez (P) from Arizona for Shawn Green (OF) and cash
March 20	Acquired Jason Phillips (C) from the New York Mets for Kazuhisa Ishii (P)
March 30	Traded David Ross (C) to the Pittsburgh Pirates for cash considerations.  Acquired labor Cut IF (DDI form the Deptor David Say for a player to be appeared later (Tony Sabragar IE)
Aug. 9	Acquired Jose Cruz Jr. (OF) from the Boston Red Sox for a player to be named later (Tony Schrager, IF)

Dec 13 Acquired Andre Ethier (OF) from the Oakland Athletics for Milton Bradley (OF) and Antonio Perez (IF) 2006 Jan 4 Acquired Jae Seo (P) and Tim Hamulack (P) from the New York Mets for Duaner Sanchez (P) and Steve Schmoll (P) Jan 14 Acquired Danys Baez (P) and Lance Carter (P) from the Tampa Bay Devil Rays for Edwin Jackson (P) and Chuck Tiffany (P) April 24 Acquired a player to be named later from Cincinnati (Ben Kozlowski) for Cody Ross (OF) June 27 Acquired Mark Hendrickson (P), Toby Hall (C) and cash considerations from the Tampa Bay Devil Rays for Jae Seo (P), Dioner Navarro (C) and a player to be named later (Justin Ruggiano) Acquired B.J. LaMura (P) from the Chicago White Sox for Sandy Alomar Jr. (C) July 23 July 25 Acquired Elmer Dessens (P) from the Kansas City Royals for Odalis Perez (P), Blake Johnson (P), Julio Pimentel (P) and cash considerations Acquired Wilson Betemit (IF) from the Atlanta Braves for Danys Baez (P), Willy Aybar (IF) and cash considertations July 28

Acquired Greg Maddux (P) and cash considerations from the Chicago Cubs for Cesar Izturis (IF) July 31 Acquired Julio Lugo (IF) from the Tampa Bay Devil Rays for Joel Guzman (IF/OF) and Sergio Pedroza (OF)

Acquired Marlon Anderson (IF/OF) from the Washington Nationals with cash considerations for Jhonny Nuñez (P) Aug. 31 2007

March 26 Acquired Brady Clark (OF) and cash considerations from the Milwaukee Brewers for Elmer Dessens (P) March 29 Acquired Thomas Perez (IF) from the Chicago Cubs for future considerations Acquired Scott Proctor (P) from the New York Yankees for Wilson Betemit (IF) July 31 Aug 9 Acquired Mark Sweeney (IF) from the San Francisco Giants for a player to be named later (Travis Denker, IF) or cash

2008 July 26 Acquired Casey Blake (IF) and cash from the Cleveland Indians for Carlos Santana (C) and Jon Meloan (P

July 31 Acquired Manny Ramirez (OF) and cash considerations from the Boston Red Sox for Andy LaRoche (IF) and Bryan Morris (P)

Aug. 19 Acquired Greg Maddux (P) from the San Diego Padres for two players to be named later (Eduardo Perez (P) and Michael Watt (P)

Acquired George Sherrill (P) from the Baltimore Orioles in exchange for Steve Johnson (P) and July 30 Josh Bell (3B) Aug. 30 Acquired Ronnie Belliard (IF) from the Washington Nationals in exchange for Luis Garcia (P)

and a player to be named later (Victor Garate, P) Acquired Jon Garland (P) from the Arizona Diamondbacks in exchange for cash considerations Aug. 31

and a player to be named later (Tony Abreu, IF) Aug. 31 Acquired Jim Thome (1B) from the Chicago White Sox in exchange for Justin Fuller (IF)

July 28 Acquired OF Scott Podsednik from the Kansas City Royals in exchange for Lucas May and Elisaul Pimentel (P)

Acquired Ted Lilly (P) and Ryan Theriot (IF) from the Chicago Cubs for Blake DeWitt (IF), Kyle July 31 Smit (P) and Brett Wallach (P); acquired Octavio Dotel from the Pittsburgh Pirates for James McDonald (P) and Andrew Lambo (OF)

Traded Octavio Dotel (P) to the Colorado Rockies for a player to be named later (Anthony Jackson) Sept. 18 Nov. 30 Acquired Blake Hawksworth (P) from the St. Louis Cardinals for Ryan Theriot (IF)

2011 July 12 Acquired Juan Rivera (OF) from the Toronto Blue Jays in exchange for a player to be named later or cash considerations July 31 Acquired Alex Castellanos (OF) from the St. Louis Cardinals in exchange for Rafael Furcal (SS) and cash

Acquired Tim Federowicz (C), Stephen Fife (P) and Juan Rodriguez (P) from the Boston Red Sox for Trayvon Robinson (OF) July 31

Dec. 8 Acquired Tyler Henson (OF) and Jarrett Martin (P) from the Baltimore Orioles for Dana Eveland (P) 2012

July 24 Acquired Hanley Ramirez (SS) and Randy Choate (P) from the Miami Marlins in exchange for Nathan Eovaldi (P) and Scott McGough (P) July 30 Acquired Brandon League (P) from the Seattle Mariners in exchange for minor leaguers Leon Landry (OF) and Logan Bawcom (P) Acquired Shane Victorino (OF) from the Philadelphia Phillies in exchange for Josh Lindblom (P), Ethan Martin (P) and Stefan Jarrin (IF) July 31 Aug. 3 Acquired Joe Blanton (P) from the Philadelphia Phillies in exchange for a player to be named later (RHP Ryan O'Sullivan)

Aug. 25 Acquired Adrian Gonzalez (1B), Carl Crawford (OF), Josh Beckett (P), Nick Punto (IF) and cash from the Boston Red Sox in exchange for James Loney (1B), Allen Webster (P), Ivan De Jesus (IF), Rubby De La Rosa (P) and Jerry Sands (OF)

**Brett Butler** 

2013 April 6 Acquired Ramon Hernandez (C) from the Colorado Rockies in exchange for Aaron Harang (P) and cash considerations

July 2 Acquired Carlos Marmol (P) and cash considerations from the Chicago Cubs in exchange for Matt Guerrier (P) and cash considerations

July 6 Acquired Ricky Nolasco (P) from the Miami Marlins in exchange for Josh Wall (P), Steven Ames (P) and Angel Sanchez (P) July 31 Acquired Drew Butera (C) from the Minnesota Twins in exchange for a player to be named later (LHP Miguel Sulbaran) or cash Acquired Michael Young (IF) and cash considerations from the Philadelphia Phillies in exchange for Rob Rasmussen (P)

Aug. 31 2014

April 6 Acquired Colt Hynes (P) from Cleveland in exchange for Duke von Schamann. (P)

July 28 Acquired Darwin Barney (IF) from the Chicago Cubs with cash considerations in exchange for a player to be named later (Jonathan Martinez, P) Aug. 7 Acquired Roberto Hernandez (P) from Philadelpia in exchange for two players to be named later (Victor Arano, P and Jesmuel Valentin, IF) or cash considerations

Aug. 9 Acquired Kevin Correia (P) from Minnesota in exchange for a player to be named later or cash considerations

Nov. 17 Acquired Kyle Jensen (IB) from Miami in exchange for Criag Stem (P)
Acquired Joel Peralta (P) and Adam Liberatore (P) from Tampa Bay for Jose Dominguez (P) and Greg Harris (P) Nov. 20

Acquired Mike Bolsinger (P) from Arizona in exchange for cash considerations Nov. 22 Acquired Juan Nicasio (P) from Colorado in exchange for Noel Cuevas (OF) Nov 24

Traded Ryan Jackson (IF) to Kansas City for cash considerations Nov. 26

Acquired Chris Heisey (OF) from Cincinnati in exchange for Matt Magill (P) Dec. 2

Dec. 9 Traded Drew Butera (C) to the Angels for Matt Long (OF)

Acquired Austin Barnes (C), Chris Hatcher (P), Kike Hernandez (IF) and Andrew Heaney from Miami ifor Dee Gordon (IF), Dan Haren (P) and Miguel Rojas Dec. 10

Acquired Howie Kendrick (IF) from the Angeles in exchange for Andrew Heaney (P) Dec. 10

Acquired Yasmani Grandal (C), Joe Wieland (P) and Zach Eflin (P) from San Diego in exchange for Matt Kemp (OF) and Tim Federowicz (C) Dec. 18

Dec. 18 Traded Jarrett Martin (P) to Milwaukee in exchange for Shawn Zarraga (C)

Acquired Jimmy Rollins (SS) from Philadelphia in exchange for Tom Windle (P) and Zach Eflin (P) Dec 19

2015

2009

2010

April 9 Acquired Ryan Webb (P), Brian Ward (C) and a 2016 competitive balance round B pick from Baltimore in exchange for Chris

O'Brien (C) and Ben Rowen (P)

May 23 Acquired Eric Surkamp (P) from the Chicago White Sox in exchange for Blake Smith (P)

May 27 Acquired Alberto Callaspo (IF), Juan Jaime (P), Eric Stults (P) and Ian Thomas (P) from Atlanta in exchange for Juan Uribe (3B) and Chris Withrow (P) Acquired Bronson Arroyo (P), Luis Avilan (P), Jim Johnson (P), Jose Peraza (IF) and Alex Wood (P) from Atlanta and Mat Latos and Michael Morse (IF/OF) July 30 from Miami in exchange for sending Zach Bird (P), Hector Olivera (IF) and Paco Rodriguez (P) to Atlanta and Victor Araujo (P), Jeff Brigham (P) and Kevin Guzman (P) to Miami. Atlanta received a 2016 competitive balance round A pick from Miami July 31 Acquired Jose Tabata and cash considerations from Pittsburgh in exchange for Michael Morse Aug. 19 Acquired Chase Utley (IF) and cash considerations from Philadelphia or Darnell Sweeney (OF/IF) and John Richy (P) Acquired Justin Ruggiano (OF) from Seattle in exchange for a player to be named later or cash Aug. 31 Acquired Chris Heisey (OF) from Toronto in exchange for a player to be named later or cash Acquired Jack Murphy (C) from Toronto in exchange for Darwin Barney (IF) Sept. 13 Acquired Micah Johnson (IF), Frankie Montas (P) and Trayce Thompson (OF) from the Chicago White Sox for sending Brandon Dixon (IF/OF), Jose Peraza (IF) and Scott Schebler (OF) to Cincinnati. Cincinnati sent Todd Frazier (38) to Chicago Dec. 16 Dec. 18 Acquired Tyler Olson (P) fom Seattle in exchange for a player to be named later or cash 2016 Jan. 12 Acquired Erick Mejia (IF) from Seattle in in exchange for Joe Wieland (P) Acquired Rob Segedin (IF/OF) and a player to be named later or cash considerations from New York (AL) in exchange for Ronald Torreyes (INF) and Tyler Olsen (P) Jan 12 April 10 Acquired James Ramsey (OF) and Zach Walters (IF) from Cleveland in exchange for cash considerations June 19 Acquired Chris Taylor (IF) from Seattle in exchange for Zach Lee (P) June 30 Acquired Bud Norris (P), Dian Toscano (OF), Alec Grosser (P) and cash considerations from Atlanta in exchange for Philip Pfeifer (P) and Caleb Dirks (P) Acquired Josh Reddick (OF) and Rich Hill (P) from Oakland in exchange for Jharel Cotton (P), Grant Holmes (P) and Frankie Montas (P); acquired Jesse Chavez (P) and cash considerations from Toronto in exchange for Mike Bolsinger (P); acquired Josh Fields (P) from Houston in exchange for Yordan Alvarez (IF) Aug.1 Acquired Carlos Ruiz (C) and cash considerations from Philadelphia in exchange for A.J. Ellis (C), Tommy Bergjans (P) and a player to be named later or Aug. 25 cash considerations Acquired Vidal Nuno (P) from Seattle in exchange for Carlos Ruiz (C) Nov 7 Acquired Darin Ruf (OF) and Darnell Sweeney (OF) from Philadelphia for Howie Kendrick (IF/OF) Nov., 11 2017 Jan. 13 Acquired future considerations from the Atlanta Braves for Micah Johnson (IF) Jan. 23 Acquired Logan Forsythe (2B) from Tampa Bay in exchange for Jose DeLeon (P) Jan 25 Acquired Brett Eibner (OF/IF) from the Oakland Athletics in exchange for Jordan Tarsovich (3B) Acquired cash considerations from the Cleveland Indians for Carlos Frias (P) Jan. 30 Feb. 19 Acquired Ryan Moseley (P) from the Baltimore Orioles in excahnge for Vidal Nuno (P) March 1 Acquired Drew Jackson (IF) and Aneurys Zabala (P) from the Seattle Mariners in exchange for Chase DeJong (P) April 10 Acquired Joe Gunkel (P) from the Baltmore Orioles for future consideratios May 28 Acquired future considerations from the Cincinnati Reds in exchange for Darnell Sweeney (OF/IF) June 2 Acquired Jason Wheeler (P) from the Minnesota Twins in exchange for cash considerations July 2 Acquired international bonus pool money from the Baltimore Orioles in exchange for Jason Wheeler (P) July 11 Acquired Todd Cunningham (OF) from the St. Louis Cardinals in exchange for cash considerations July 22 Traded Sergio Romo (P) to the Tampa Bay Rays in exchange for future considerations Acquired Luke Farrell (P) from the Kansas City Royals in exchange for cash considerations July 28 Acquired Yu Darvish (P) from the Texas Rangers in exchange for Willie Calhoun (OF/IF), Brendon Davis (IF) and AJ Alexy (P) July 31 Acquired Tony Watson (P) from the Pittsburgh Pirates in exchange for Oneil Cruz (IF) and Angel German (P) July 31 July 31 Acquired Tony Cingrani (P) from the Cincinnati Reds in exchange for Scott Van Slyke (OF/1B) and Hendrik Clementina (C/1B) Aug. 15 Traded Chris Hatcher (P) to the Oakland Athletics for international bonus pool money Acquired Curtis Granderson (OF) and cash considerations from the New York Mets in exchange for Jacob Rhame (P) Aug. 18 Nov. 20 Traded Josh Ravin (P) to the Atlanta Braves in exchange for cash considerations Dec. 16 Acquired Matt Kemp (OF) from the Atlanta Braves in exchange for Charlie Culberson (IF), Adrian Gonzalez (1B), Scott Kazmir (P) and Brandon McCarthy (P) 2018 Jan. 2 Acquired Dylan Baker from the Milwaukee Brewers for cash considerations Jan. 4 Acquired Scott Alexander (P) and Jake Peter (IF) in exchange for Trevor Oaks (P) and Joakim Soria (P)in a three-team deal with the Royals and White Sox Acquired Brevic Valera (IF) from the St. Louis Cardinals in exchange for Johan Mises (OF) March 31 Acquired Jesus Liranzo (P) from the Baltimore Orioles for Luis Ysla (P) April 2 Acquired Ariel Hernandez (P) from the Cincinnati Reds in excahnge for Ibandel Isabel (IF) and Zach Neal (P) April 17 April 18 Acquired cash considerations from the Arizona Diamondbacks in exchange for Tyler Pill (P) April 23 Acquired Logan Salow (P) from the Oakland Athletics in exchange for Wilmer Font (P) June 1 Acquired cash considerations from the Miami Marlins in in exchange for Peter O'Brien (OF) Acquired Dylan Floro (P), Zach Neal (P) and international bonus slot money from the Cincinnati Reds in exchange for James Marinan (P) and Aneurys Zabala (P) July 4 Acquired Manny Machado (SS) from the Baltimore Orioles in exchange for Yusniel Diaz (OF), Breyvic Valera (IF), Rylan Bannon (IF), Dean Kremer (P) and Zach Pop (P) July 18 July 31 Acquired Brian Dozier (IF) from the Minnesota Twins in exchange for Logan Forsythe (IF), Devin Smeltzer (P) and Luke Raley (IF/OF) July 31 Acquired John Axford (P) from the Toronto Blue Jays in exchange for Corey Copping (P) Acquired David Freese (IF) from the Pittsburgh Pirates in exchange for Jesus Valdez (IF)

Acquired Ryan Madson (P) from the Washington Nationals in exchange for Andrew Istler (P) Acquired Justin Yurchak (IF) from the Chicago White Sox in exchange for Manny Banuelos (P)

Acquired Adam McCreery (P) from the Atlanta Braves in exchange for cash considerations

Acquired Drew Finley (P) and cash considerations from the New York Yankees in exchange for Tom Locastro (IF)

Acquired Homer Bailey (P), Jeter Downs (IF) and Josiah Gray (P) from the Cincinnati Reds in exchange for Kyle Farmer (IF/C), Matt Kemp (OF), Yasiel Puig (OF) and Alex Wood (P)

Aug. 31 Aug. 31

Nov. 1 Nov. 21

Nov. 28

Dec. 21

•	^	1	^	
4	υ	ı	ฮ	

Jan. 8	Acquired Jaime Schultz (P) rom Tampa Bay for Caleb Sampen (P)
Jan. 11	Traded for Russell Martin (C) and cash from Toronto in exchange for Ronny Brito (IF) and Andrew Sopko (P)

May 10

Traded Travis d'Arnaud (C) to Tampa Bay

May 10 The Chicago White Sox purchased Paulo Orlando (OF) from the Los Angeles Dodgers

Acquired Casey Sadler (P) from Tampa Bay for Nathan Witt (P) July 3

July 12 Traded Adam McCreery (P) to the Los Angeles Angels

July 12 Traded Josh Thole (C) to the Los Angeles Angels

July 17 Traded Justin Grimm (P) to the Cincinnati Reds

July 25 Acquired Tyler White (IF) from Houston for Andre Scrubb (P)

July 29 Acquired Zac Rosscup (P) from the Seattle Mariners

July 29 Acquired Kristopher Negron (IF) from the Seattle Mariners in exchange for Daniel Castro

July 31 Traded Rocky Gale (C) to Tampa Bay

Acquired Jedd Gyorko (IF), cash and international bonus slot money from St. Louis for Jeffry Abreu (P) and Tony Cingrani (P). July 31

July 31 Acquired Adam Kolarek (P) from Tampa Bay in exchange for Niko Hulsizer (OF).

Aug. 9 Purchased Jose Lobaton (C) from the Seattle Mariners.

2020

Feb. 10 Traded Kenta Maeda (P) and Jair Camargo (C) and cash to Minnesota for Brusdar Graterol (P) and Luke Raley (OF)

Feb. 10 Traded for Mookie Betts (OF) and David Price (P)from Boston for Alex Verdugo (OF), Connor Wong (C) and Jeter Downs (IF)

Traded Kyle Garlick (OF) to Philadelphia for Tyler Gilbert (P) Feb. 15

Aug. 31 Traded Ross Stripling (P) to Toronto for Kendall Williams (P) Dec. 2 Traded for Corey Knebel (P) from Milwaukee for Leo Crawford (P)

Acquired Garrett Cleavinger (P) from Philadelphia and traded Dillon Paulson (1B) to Tampa Bay in three-team exchange Dec. 29

Dodgers Triple Plays					
Date	Opponent	Score	Inning	Positions	
May 21, 1890	Cincinnati	W, 19-4		2B-1B	
May 29, 1890	Chicago	W, 8-4		Ss-2B-1B-C	
May 26, 1893	At Baltimore	L, 1-6		2B-C-3B-Ss	
May 29, 1897	At Pittsburgh	L, 7-9		Cf-Ss	
May 22, 1901	St. Louis	W, 5-4	2	Ss-1B-3B-C	
July 16, 1906	At Cincinnati	L, 6-7	7	2B-Ss-1B-C	
Sept. 3, 1908	At Philadelphia	L, 1-6		P-2B-1B	
April 28, 1910	At Boston	W, 10-3	7	Rf-1B-3B-C-3B	
Oct. 4, 1911	New York	L, 0-2	9	1B-2B-3B	
June 3, 1912	Cincinnati	L, 4-7	8	Ss-C-3B-2B	
Sept. 1, 1921	New York	W, 5-1	5	3B-Ss	
June 14, 1926	St. Louis	W, 8-5	7	Ss-2B	
May 18, 1929	At Philadelphia	W, 20-16	5	1B-Ss	
May 25, 1929	Philadelphia	W, 5-3	8	Ss-1B-2B	
Aug. 9, 1930	At St. Louis	L, 3-4	4	Rf-2B	
May 13, 1932	At Cincinnati	W, 5-3	3	Ss-2B-1B	
June 1, 1939	Chicago	W, 3-2 (14)	12	3B-2B-3B-C	
Aug. 6, 1944	Boston	L, 7-8	7	2B-C-1B-Ss	
April 26, 1949	Boston	W, 5-2	3	Lf-2B-1B	
June 15, 1996	At Atlanta	W, 6-2	1	Ss-2B-1B	
June 13, 1998	Colorado	L, 2-4	5	P-Ss-2B-3B	
April 15, 2012	Padres	W, 5-4	9	C-3B-Ss-1B	

## This Date In Dodger History

January 1, 2008: The Dodgers enter their first-ever float in the Rose Parade, marking the beginning of a year-long celebration of the team's 50th anniversary in Los Angeles.

January 1, 2014: Vin Scully serves as the Grand Marshal of the Rose Parade.

January 5, 1982: Dodger announcer Vin Scully is elected to the Hall of Fame.

January 10, 1984: Don Drysdale is elected to the Hall of Fame.

January 17, 1958: The Dodgers complete arrangements to play home games in the Los Angeles Memorial Coliseum for the 1958 and 1959 seasons

January 19, 1972: Sandy Koufax becomes the youngest member to be elected to the Hall of Fame at the age of 36.

January 23, 1962: Jackie Robinson is elected to the Hall of Fame just days shy of his 43rd birthday.

January 29, 1967: Former Dodger President and General Manager Branch Rickey is elected into the Hall of Fame.

January 29, 2004: Frank McCourt becomes the fourth owner of the Los Angeles Dodgers.

February 1, 1988: The Dodgers sign free agent outfielder Kirk Gibson.

March 1, 2009: The Dodgers play their first-ever game at Camelback Ranch-Glendale

March 2, 2005: Hall of Famer Jackie Robinson is honored posthumously by receiving the Congressional Gold Medal during ceremonies in the rotunda of the United States Capitol building in Washington, DC.

March 4, 1912: Groundbreaking ceremonies are held for the construction of Ebbets Field.

March 8, 1966: Casey Stengel is elected to the Hall of Fame.

March 11, 1953: Holman Stadium in Vero Beach is dedicated to Bud L. Holman. The Dodgers beat the Philadelphia Athletics, 4-2, in front of 5,532. March 15, 1970: Peter O'Malley becomes president of the Dodgers, succeeding his father, Walter, who assumes the position of chairman of the hoard

March 15, 2008: The Dodgers host the Padres at Wukesong Stadium in Beijing, in Major League Baseball's first-ever game on Chinese soil.

March 17, 2008: The Dodgers play their last Spring Training game at Holman Stadium in Vero Beach, FL. Vero Beach hosted the Dodgers during Spring Training for 60 years.

March 21, 1987: The Dodgers dedicate Campo Las Palmas in the Dominican Republic, a camp designed for young Latin players to help further the growth of baseball.

March 22, 2014: The Dodgers opened the 2014 season at the Sydney Cricket Ground in Sydney, Australia, with their first-ever regular-season games played outside of North America, defeating the Diamondbacks 3-1.

March 22, 2017: The United States wins its first World Baseball Classic, defeating Puerto Rico, 8-0, in the final held at Dodger Stadium in front of 51,565 fans

March 28, 2018: Clayton Kershaw makes his eighth consecutive Opening Day start, a Dodger franchise record

March 28, 2019: Dodgers clubbed a Major League record eight homers on Opening Day, and tied a franchise record for homers in a game (also, 5/22/2002 at MIL) and clubbed an MLB record eight homers on Opening Day, surpassing the 2018 Chicago White Sox (6) and the 1988 New York Mets (6) for most all-time in the opener.



March 29, 2008: A Guinness World Record 115,300 fans watch the Dodgers take on the Boston Red Sox in an exhibition at the Los Angeles Memorial Coliseum that raises more than \$2 million dollars for ThinkCurel, the team's official charity.

March 31, 2011: Don Mattingly picks up his first win as Dodger Manager as Los Angeles defeats San Francisco 2-1 on Opening Day at Dodger

April 2, 1962: The California Angels and Los Angeles Dodgers play their first game ever against each other, as the Angels edge the Dodgers, 6-5 and begin the Freeway Series.

April 3, 2016: Rookie manager Dave Roberts wins his first Major League game as a Dodger, 15-0, over the San Diego Padres, the largest Opening Day victory in Dodgers' history.

April 3, 2006: A Dodger Stadium regular season-record crowd of 56,000 fans sees the Dodgers face the Braves on Opening Day.

April 5, 1913: Ebbets Field opens as 25,000 fans see the Brooklyn Dodgers, behind Nap Rucker, beat New York, 3-2, in an exhibition game. Casey Stengel hits the first home run in the new ballpark.

April 6, 2005: The Dodgers are recognized by Guinness World Records Book as having registered the "Highest Cumulative Attendance for a Baseball Franchise."

April 7, 1969: Bill Singer is credited with the first official save in baseball history

April 8, 1994: Atlanta Braves' Kent Mercker no-hits the Dodgers, 6-0, becoming the fifth opposing pitcher to no-hit the Dodgers since they came to Los Angeles and is only the second no-hitter by an opponent at Dodger Stadium. Dodger rookie pitcher Chan Ho Park also makes his history Major League debut, pitching the ninth inning.

April 8, 2015: Adrian Gonzalez became the first player in Major League histroy to slug five home runs in his team's first three games of the season.

April 9, 1913: The Brooklyn Dodgers play their first regular-season game at Ebbets Field as Nap Rucker blanks Philadelphia, i-0.

April 9, 1981: Fernando Valenzuela makes his first Major League start, substituting for Jerry Reuss, on Opening Day and blanks the Astros, 2-0. April 10, 1962: Dodger Stadium opens with 52,564 fans in attendance to see the Dodgers and Reds, with Cincinnati winning, 6-3.

April 11, 2016: The Dodgers and the city of Los Angeles dedicate Vin Scully Avenue in honor of Hall of Famer Vin Scully, who completed his 67th and final season in the broadcast booth for the Dodgers in 2016.

April 11, 1947: Jackie Robinson becomes the first African-American player to sign a Major League contract as he does so with the Brooklyn

April 11, 1962: Jim Gilliam homers and Sandy Koufax goes the distance as the Dodgers beat the Reds, 6-2 in the club's first win at Dodger Stadium. April 13, 1954: Future Hall of Famer Walter Alston makes his debut as a Dodger manager, the first of 23 consecutive seasons with the club.

April 13, 2012: Aaron Harang establishes a franchise record by striking out nine consecutive Padre hitters, breaking Johnny Podres' old mark. He finished the night with 13 Ks in 6.1 innings, tying his career high for strikeouts (Sept. 29, 2007) and became the first Dodger pitcher in the last 90 seasons to have 13 or more strikeouts in a game when pitching fewer than 7.0 innings.

April 13, 2009: In the club's home opener, Orlando Hudson becomes the second L.A. Dodger to hit for the cycle and the first since Wes Parker in 1970. The contest against the Giants was Hudson's first home game as a Dodger.

April 14, 1964: Sandy Koufax tosses a 4-0 shutout over the Cardinals in the only Opening Day start of his career.

April 15, 1947: Jackie Robinson plays his first Major League game, thus becoming the first African-American player to play in the Majors. April 15, 2009: At 21 years and 27 days, left-hander Clayton Kershaw becomes the youngest pitcher in L.A. Dodger history to strike out at least 13 batters in game, when he fans 13 against the Giants.

April 15, 2017: A first-of-its-kind statue dedicated to Jackie Robinson is unveiled on the Reserve Level at Dodger Stadium, commemorating the 70th anniversary of his Major League debut.

April 16, 1983: Playing for the Padres at Dodger Stadium, former Dodger Steve Garvey appears in his 1,118th consecutive Major League game to set a NL record.

#### This Date In Dodger History

April 18, 1950: Vin Scully joins Red Barber and Connie Desmond in the broadcast booth.

April 18, 1958: Before a crowd of 78,672 at the Coliseum, the Dodgers play their first game in Los Angeles and defeat the San Francisco Giants, 6-5.

April 19, 1890: The Dodgers (a.k.a. Bridegrooms) play their first National League game at Washington Park and lose to the Boston Braves, 15-9.

April 19, 1956: In the first Dodger game played at Roosevelt Stadium in New Jersey, Roy Campanella collects his 1,000th Major League hit.

April 21, 1890: The Dodgers win their first National League game with a 7-6 decision over the Braves.

April 21, 1967: After 737 games in Los Angeles, Dodger fans experience the first rainout since the club's move West.

April 22, 1958: The first night game in Los Angeles is played at the Coliseum as the Dodgers defeat the Chicago Cubs, 4-2.

April 23, 1958: Pee Wee Reese plays in his 2,000th game and Gil Hodges hits his 300th homer.

April 24, 1962: Sandy Koufax ties his own team record by striking out 18 Cubs in a 10-2 victory.

April 25, 1976: Rick Monday of the Cubs saves the American flag as he rescues it from two dissidents who try to burn it in the Dodger Stadium outfield. The following season, Monday begins an eight-year career with the Dodgers.

April 27, 1891: The Dodgers play their first home game at Eastern Park, the second of seven ballparks they would call home in franchise history. April 27, 1929: Brooklyn Dodgers relief pitcher Clise Dudley becomes the first player to hit a home run on the first Major League pitch thrown to him.

April 28, 1985: Fernando Valenzuela sets a MLB record of 41 consecutive innings without allowing an earned run to start the season.

April 29, 2017: L.A. hits back-to-back-to-back home runs (Yasiel Puig, Cody Bellinger and Justin Turner) to tie the game in the ninth inning against the Phillies, the first time a big league team hit three consecutive home runs to tie the game since the Dodgers accomplished the same feat in 2006.

April 30, 2014: The Dodgers reached 10,000 wins with a 6-4 victory over the Twins.

April 30, 2012: Matt Kemp rips his 12th home run of the month, setting a new Dodger franchise record for homers in April

April 30, 2011: Andre Ethier goes 2-for-4 to set a Major League record for the longest all-time April hitting streak at 26 games, passing Joe Torre's old mark of 22 games set in 1971.

May 1, 1920: The Dodgers and the Boston Braves play 26 innings -- the longest in Major League history only to tie the Boston Braves, 1-1. Dodger pitcher Leon Cadore pitches all 26 innings, including 20 consecutive scoreless innings.

May 2, 2012: The new Dodger ownership group that includes Mark R. Walter as its controlling partner, as well as Earvin "Magic" Johnson, Peter Guber, Stan Kasten, Bobby Patton and Todd Boehly are introduced to the media and fans at a news conference at Dodger Stadium. On May 5 at Wrigley Field, the Dodgers 5-1 victory over the Cubs becomes the first win in the Guggenheim Baseball Management era.

May 3, 2017: Vin Scully is inducted into the Dodgers' Ring of Honor, becoming the first non-uniformed member of the organization to be recognized with an official retirement ceremony

May 4, 2018: Walker Buehler, Tony Cingrani, Yimi Garcia and Adam Liberatore combine for a no-hitter against the San Diego Padres 4-0 in a game played on foreign soil in Monterrey, Mexico

May 6, 2009: The Dodgers establish a modern-day record by winning their 13th consecutive home game to start the season and also tie a Dodger Stadium record for the club's longest home winning streak in the ballpark's 47-year history.

May 6, 2011: Andre Ethier picks up three hits at New York-NL to extend his hitting streak to 30 games, the second-longest run in franchise history. He would go 0-for-4 the next day, bringing the streak, which started on April 2, to an end.

May 7, 1959: A Major League-record 93,103 fans salute Roy Campanella as the Dodgers and Yankees play an exhibition game in the Los Angeles Coliseum.

May 7, 1970: Wes Parker becomes the first L.A. Dodger to hit for the cycle in a game against the New York Mets.

May 11, 1963: Sandy Koufax pitches a no-hitter against the San Francisco Giants and the Dodgers win, 8-0.

May 12, 1956: In the first no-hitter to be nationally televised, Carl Erskine blanks the Giants, 3-0, and records his second no-hitter.

May 13, 1958: Charlie Neal's opposite-field home run becomes the first to clear the right field fence at the Coliseum

May 13, 1991: Mike Scioscia catches his 1,219th game as a Dodger to become the all-time leader in games caught in L.A. history.

May 13, 2004: After singing the National Anthem and God Bless America prior to the game against the Cubs, Jose Lima turned in the longest relief outing of his career, posting 5.2 scoreless innings.

May 14, 1968: Don Drysdale starts his 58 consecutive scoreless inning streak with a 1-0 shutout of the Cubs.

May 17, 2008: Chan Ho Park, Hong-Chih Kuo, and Takashi Saito are the first trio of pitchers from different Asian countries to pitch all nine innings of a big league game.

May 20, 1972: In the fastest game ever at Dodger Stadium (one hour, 30 minutes), Al Downing two-hits Houston, 3-0.

May 21, 2008: Hiroki Kuroda and Takshi Saito are the first Japanese starter and reliever to record the win and the save in the same big league game.

May 23, 2002: Shawn Green becomes the 14th player in Major League history to hit four home runs in a game as the Dodgers rout Milwaukee, 16-3. Green sets a Major League record with 19 total bases and ties a Major League mark scoring six runs. The club sets a new team record with eight home runs.

May 24, 1973: Willie Davis becomes the first Los Angeles Dodger to get six hits in a 16-inning game against the New York Mets.

May 25, 2014: Josh Beckett tosses his first career no-hitter against the Phillies at Citizens Bank Park and the 21st no-hitter in franchise history

May 26, 1971: Maury Wills singles in the fifth inning vs. San Francisco for the 2.000th hit of his career.

May 27, 1957: The Dodgers and Giants are granted permission to move to the West Coast by National League club owners.

May 28, 2001: Paul Lo Duca ties a Dodger record by recording six hits against Colorado as they outlast the Rockies, 7-6, in 11 innings. Shawn Green has four hits, including the game-winner.

May 30, 1962: Maury Wills homers right-handed and left-handed in a game as the Dodgers sweep a doubleheader against the Mets.

May 31, 1968: Don Drysdale's consecutive scoreless streak continues when umpire Harry Wendelstedt rules Glants' Dick Dietz did not attempt to get out of the way of Drysdale's bases-loaded pitch (streak ends on June 8 at 58.2 innings pitched).

June 1, 1955: Duke Snider becomes the first Dodger to hit three homers in a game on two separate occasions when he does it for the second time at Ebbets Field against the Braves.

June 3, 2016: Corey Seager launches three solo home runs, becoming the first Dodger rookie to hit three in a game. Seager was the first rookie shortstop in MLB history to have a three-homer game and the sixth youngest player overall to accomplish the feat.

youngest player overall to accomplish the teal.

June 3, 1958: Voters elect to allow the Dodgers to purchase land in Chavez

The Dodgers. Ceremonies Wer
Ravine for the new stadium.



On June 4, 1972, (Left To Right) Hall Of Famers Jackie Robinson, Roy Campanella And Sandy Koufax Become The First Players To Have Their Uniform Numbers Retired By The Dodgers. Ceremonies Were Held During Oldtimers Day Festivities At Dodger Stadium.

## This Date In Dodger History

June 3, 1983: Second baseman Steve Sax and catcher Dave Sax become the first brothers to start in the same game for the Dodgers in a contest against the New York Mets.

**June 3, 1989:** The Dodgers play their longest game in team history, seven hours and 14 minutes, but lose to the Houston Astros, 5-4, in an LA.-record 22 innings. The Dodger use a team-record nine pitchers, including infielder Jeff Hamilton.

June 4, 1972: Jackie Robinson (42), Roy Campanella (39) and Sandy Koufax (32) have their uniform numbers retired at Dodger Stadium.

June 4, 1964: Sandy Koufax throws his third no-hitter, the only one on the road, by fanning 12 Philadelphia batters and winning, 3-0.

June 4, 1990: Ramon Martinez strikes out 18 Atlanta batters in a 6-0 win over the Braves to tie the Dodger record of Sandy Koufax.

June 5, 1977: Walter Alston, Dodger manager for 23 years, has his number (24) retired.

June 8, 1955: Pitcher Tommy Lasorda is optioned to the Dodgers' Triple-A affiliate Montreal to make room on the club for Sandy Koufax.

June 9, 1982: Dodger broadcaster Vin Scully has his star placed on the Hollywood Walk of Fame.

June 10, 1975: Davey Lopes steals second base against Montreal to begin his MLB-record string of 38 consecutive stolen bases.

June 12, 2005: Hee Seop Choi slugs three home runs vs. Minnesota, marking the 16th time in franchise history that a player has accomplished that feat and the first Major Leaguer of Asian descent to go deep three times in a game. He would hit three more homers over the next two games for a total of six in three games, becoming just the 12th player in Major League history to accomplish that feat.

June 13, 2014: Clayton Kershaw starts his 41.0 consecutive scoreless innings streak with a 4-3 victory over the Diamondbacks.

**June 14, 1995:** Hideo Nomo breaks a 41-year-old Dodger rookie record as he records 16 strikeouts in an 8-5 victory over the Pirates. The franchise mark was previously held by Karl Spooner, who had 15 in a 1954 game vs. the New York Giants.

June 15, 1938: A crowd of 38,748 at Ebbets Field watches the first night game in New York (Reds' Johnny Vander Meer no-hitter).

**June 18, 1997:** Hideo Nomo and Shigetoshi Hasegawa become the first Japanese players to appear in the same Major League game as the Dodgers and Angels square off in Interleague Play.

June 18, 2004: In their first-ever regular-season visit to Dodger Stadium, the Yankees fall to the Dodgers, 6-3, before the third-largest regular-season crowd in Dodger Stadium history (55,207).

June 18, 2014: Clayton Kershaw throws his first career no-hitter, becoming the 22nd Dodger to throw a no-hitter against the Colorado Rockies at Dodger Stadium. Struck out career-high 15 batters in an 8-0 victory and the 15 strike outs were the most ever for a Dodger in a no-hitter and the most by any pitcher in Major League history that did not allow a runner to reach base via hit, walk or hit by pitch.

June 19, 1938: The legendary Babe Ruth dons a Dodger uniform for the first time as a coach and takes batting practice with the team.

June 19, 1952: Carl Erskine pitches the first of his two no-hitters as he defeats Chicago, 5-0.

June 19, 1973: Willie Davis hits a home run for his 2,000th Major League hit against Atlanta.

June 20, 2016: Kenley Jansen sets the Dodger franchise save record with his 162nd career save in a 4-1 victory over the Washington Nationals.

June 20, 2008: The Dodgers receive a star on the Hollywood Walk of Fame. The star sits on Hollywood Boulevard, near Highland.

June 23, 1973: The Dodger infield of Steve Garvey, Davey Lopes, Bill Russell and Ron Cey begins its 81/2 years together as they start the second game of a doubleheader against the Reds.

June 24, 1947: Jackie Robinson steals home for the first of a Major League-record 19 times as a Dodger.

June 24, 1955: Sandy Koufax makes his Major League debut

June 25, 1984: Bill Russell becomes the L.A. Dodger leader in games played with 1,953. He went on to play in 2,181 games.

June 25, 2017: Kenley Jansen records his 51st strikeout before walking his first batter in his 31st game of the season, a Major League record of strikeouts to start a season without issuing a walk.

June 27, 1980: Pitcher Jerry Reuss no-hits the San Francisco Giants, 8-0, at Candlestick Park.

June 28, 2008: The Dodgers beat the Angeles, 1-0, despite getting no-hit for the 19th time in franchise history.

June 29, 1990: Fernando Valenzuela becomes the first Dodger in 10 years to throw a no-hitter as he blanks the Cardinals, 6-0.

June 30, 1962: Sandy Koufax throws the first of his four no-hitters, and the first in Los Angeles, blanking the New York Mets, 5-0, at Dodger Stadium.

June 30, 2013: Yasiel Puig completes his historic first month in the Majors with a four-hit game to reach 44 hits in his first calendar month in the big leagues, establishing a Dodger rookie record and placing second all-time by a player in his first career month behind only Joe DiMaggio's 48 in May 1936. Puig and DiMaggio are the only players in MLB history with at least 40 hits and four home runs in their first calendar month in the Majors.

July 1, 1990: More than 80 former Dodgers converge on Dodger Stadium to participate in the Equitable Oldtimers Game and celebrate the team's 100th Anniversary.

July 1, 2014: Clayton Kershaw's 41.0 consecutive scoreless innings streak ends with a 2-1 victory over the Padres. Tied for the fifth longest streak with Luis Tiant, who did it in 1968, during the expansion era.

July 2, 1958: A crowd of 66,485 pushes the Dodgers over the one million mark for the first time in the West as they draw 1,016,285 in just 35 games.
July 2, 2002: Eric Gagné reaches the 30-save mark faster than any other pitcher as he preserves a 4-0 victory over the Arizona Diamondbacks.
July 3, 1974: Mike Marshall extends his Major League record by appearing in his 13th consecutive game and saves his 11th in a 4-1 win over the

July 3, 2004: Eric Gagné converts his 84th consecutive save opportunity, setting the Major League record before finally having the streak snapped two days later.

July 3, 2007: Takashi Saito recorded his 47th save in his first 50 big league save opportunities, becoming the first Major League pitcher to accomplish the feat.

July 4, 1959: Maury Wills becomes the Dodger shortstop when he is called up from the minors to replace Don Zimmer, who had injured his foot.

July 4, 1980: Don Sutton sets a Dodger record by pitching his 52nd career shutout, 4-0, over the Giants.

July 5, 1991: In a 4-1 loss to the Braves, Dodger catcher Gary Carter collects his 2,000th career hit.

July 6, 1912: The cornerstone for Ebbets Field is set.

July 6, 1942: Leo Durocher becomes the first Dodger to manage in the All-Star Game.

July 6, 1955: Sandy Koufax makes his first Major League start.

July 6, 1980: Duke Snider has his uniform No. 4 retired in pregame ceremonies.

July 8, 1949: History is made as Don Newcombe, an African-American pitcher, faces Hank Thompson, an African-American batter from the Giants.

July 8, 1980: The 51st All-Star Game takes place at Dodger Stadium before 56,088 fans and Jerry Reuss gets the win in a 4-2 National League victory.

July 8, 2005: Jeff Kent registers his 2,000th career hit, a single off Roger Clemens, becoming the 66th player in Major League history to combine 300 home runs with 2,000 hits.

July 9, 1996: Mike Piazza is named MVP of the All-Star Game in Philadelphia. Before family and friends, Piazza drives in two runs with a 445-foot

home run and a double. He is the first Dodger to win MVP honors since Steve Garvey in 1978.

July 11, 1978: With a pair of hits and two RBI in the All-Star Game, Steve Garvey is named the MVP for the second time in four years.

July 13, 1954: Manager Walter Alston manages in his first of a record nine All-Star Game appearances.

July 14, 1995: Ramon Martinez tosses a no-hitter, blanking the Marlins, 7-0. Martinez strikes out eight and faces one batter over the minimum.

July 15, 2017: Rookie Cody Bellinger hits for the third cycle in Los Angeles Dodger history, joining Wes Parker (1970) and Orlando Hudson (2009).

July 15, 2017: Alex Wood becomes the first Dodger to go 14 consecutive starts without a loss to begin a season since Rick Rhoden (19) in 1976.

July 17, 1976: Hall of Famer Walter Alston wins his 2,000th game as a manager as the Dodgers edge the Chicago Cubs, 5-4.

July 18, 1978: Don Sutton picks up his 200th career win as he bests the Pirates, 7-2.

July 20, 1970: Bill Singer, recently recovered from hepatitis, throws the only Dodger no-hitter in the '70s, as he blanks the Phillies, 5-0, at Dodger

## This Date In Dodger History

Stadium

July 21, 1956: Hall of Famer Pee Wee Reese gets his 2,000th career hit

July 21, 2002: Dave Hansen breaks Manny Mota's club career pinch-hitting mark with his 107th off the bench against the San Francisco Giants.

July 23, 1962: Jackie Robinson is inducted into the Baseball Hall of Fame.

July 23, 1974: As a write-in candidate, Steve Garvey makes the NL All-Star squad and is named MVP as he gets two hits and drives in a run. July 23, 2020: At 22 years, 321 days, Dustin May became the youngest Dodger pitcher to make an Opening Day start since Fernando Valenzuela in 1983. He joined Valenzuela, Hal Gregg and Henry Schmidt as the only Dodger rookies to make an Opening Day start and first since Valenzuela in

July 25, 2014: Yasiel Puig ripped three triples against the Giants, becoming the first Dodger to accomplish this feat since Jimmy Sheckard, who did so on Opening Day in 1901.

July 26, 1985: Pedro Guerrero reaches base safely for the 14th consecutive at-bat vs. Cubs to set a Dodger record, two shy of Ted Williams' Major League mark.

July 26, 1998: Longtime Dodger pitcher Don Sutton and Dodger broadcaster Jaime Jarrín are inducted into the Hall of Fame.
July 26, 2007: Brad Penny defeats the Rockies at Coors Field, running his record to 13-1 on the year and making him the first starting pitcher in Los Angeles Dodger history to win 13 of his first 14 decisions.

July 28, 1991: Pitcher Dennis Martinez of the Montreal Expos becomes the first opponent in Dodger Stadium history and only the second hurler in stadium history to toss a perfect game as he sets down 27 straight Dodgers before a crowd of 45,560.

July 29, 1996: Tommy Lasorda announces his retirement as Dodger manager.

July 31, 1974: Ron Cey drives in a then-L.A. Dodger-record eight runs, including two three-run homers in a 15-4 win over the Padres.

July 31, 1984: The Dodgers play host to the 1984 Olympic Summer Games baseball competition. Teams from eight countries participate in the demonstration tournament with Japan defeating the USA in the finals.

July 31, 2008: The Dodgers acquire future Manny Ramirez in a trade-deadline deal. Ramirez would put together two of the best months in Dodger history, hitting .396 with 17 home runs, 53 RBI and a .743 slugging percentage

August 1, 1890: "Oyster" Burns becomes the first Dodger to hit for the cycle in a 20-1 win over Pittsburgh.

August 1, 2019: Clayton Kershaw passed Sandy Koufax with the 2,397th strikeout of his career to become the Dodgers' all-time strikeout leader as a left-handed pitcher.

August 2, 1981: Jackie Robinson becomes the first baseball player ever depicted on a United States postage stamp.

August 2, 2019: Cody Bellinger became the fastest Dodger (401 games) to reach 100 home runs on against the Padres. He surpassed Mike Piazza, who accomplished the feat in 422 games.

August 3, 1962: Don Drysdale wins his 20th game with an 8-3 victory over Chicago, making it the earliest date for a National League pitcher since 1918.

August 5, 1979: Don Sutton becomes the Dodgers' all-time strikeout leader with his 2,487th career strikeout in an 8-1 win over the San Francisco Giants

August 5, 2013: The Dodgers beat the Cardinals, 3-2, for their franchise-record 15th consecutive road victory. The streak, which ran from June 25-Aug. 5, tied for the fourth-longest single-season road winning streak in MLB history.

August 5, 1969: Pittsburgh's Willie Stargell hits what is considered the longest home run at Dodger Stadium, a blast of 506 feet and six inches over the Right Field Pavilion.

August 6, 2017: By winning 43 of 50 games, the Dodgers post the best 50-game stretch in the Major Leagues since 1912.

August 7, 1972: Sandy Koufax is inducted into Baseball's Hall of Fame.

August 7, 1979: Manny Mota ties Smokey Burgess' all-time pinch-hit record of 144 hits with a single against the Houston Astros.

August 8, 2003: Eric Gagné sets a Major League record by converting his 39th consecutive save to start a season.

August 9, 1975: Davey Lopes steals his 32nd consecutive base against the New York Mets, breaking Max Carey's Major League mark.

August 11, 1951: The first game of a doubleheader with the Braves is the first Major League contest to be broadcast in color.

August 13, 1982: Against San Francisco, Steve Sax steals his 41st base to break Rudy Law's Dodger record for stolen bases by a rookie. August 14, 1998: Don Sutton's uniform number 20 is retired against the Atlanta Braves at Dodger Stadium. He becomes the 10th player or manager in franchise history to receive this honor.

August 15, 2006: The Dodgers defeat the Florida Marlins for their 17th victory in 18 games, marking the first time they accomplished that feat since May/June 1899 when the team was still known as the Brooklyn Superbas.

August 17, 1992: Kevin Gross records the only no-hitter of the MLB season and the first one of his career blanking the Giants, 2-0. August 18, 2001: Against the New York Mets, Shawn Green drives in his 100th RBI, becoming the first L.A. Dodger left-handed hitter to reach the century mark in RBI

August 18, 2013: The Dodgers cap off a stretch of 42 wins in 50 games with a 5-0 shutout win over Philadelphia

August 20, 2020: Clayton Kershaw passed Don Drysdale for second on the Dodgers all-time strikeout list August 22, 2016: The Dodgers hit seven homers, including four in one inning in an 18-9 victory over the Cincinnati Reds

August 23, 1958: Gil Hodges cracks his 14th career grand slam and the first in Los Angeles Dodger history

August 23, 1989: In a 22-inning marathon the Dodgers defeat the Expos, 1-0, on Rick Dempsey's homer in the top of the 22nd. It was the Dodgers' second 22-inning game of the season. Dodger broadcaster Ross Porter sets a mark by calling all 22 innings on his own.

August 24, 1974: Davey Lopes steals an L.A. Dodger-record five bases against the St. Louis Cardinals. It gave him a Major League-record 38 consecutive stolen bases, though he was later caught stealing to end the streak.

August 25, 2012: The Dodgers acquire Adrian Gonzalez, Josh Beckett, Carl Crawford and Nick Punto from the Red Sox in arguably the biggest trade in franchise history. In his first game, Gonzalez belts a three-run homer at Dodger Stadium in his very first at-bat.

August 25, 2012: André Ethier breaks Ron Cey's 35-year-old Los Angeles Dodger franchise record with 10 consecutive hits from Aug. 22-25 and tiedsthe franchise record set by Brooklyn Robin Edward Konetchy on June 28-July 1, 1919

August 26, 1939: With Hall of Famer Red Barber broadcasting at Ebbets Field, the Dodgers play the Reds in the first baseball game ever to be

August 27, 2016: Corey Seager hits his 23rd homer of the season, breaking Glenn Wright's 86-year-old record for home runs by a Dodger

shortstop August 27, 1988: Tommy Lasorda gets his 1,000th victory as a Dodger skipper when the Dodgers defeat the Philadelphia Phillies, 4-2.

August 28, 1945: Dodger President Branch Rickey tells Jackie Robinson that he has been chosen as the first African-American to play in the

Major Leagues August 28, 2002: Eric Gagné sets a new single-season franchise record for saves with his 45th of the year.

August 29, 2006: For the first time in franchise history, the Dodgers start and end a game with a home run, as Rafael Furcal leads off the contest

with a homer vs. Cincinnati and Ramon Martinez's 16th-inning walk-off homer ends the game. **August 30, 2019:** Clayton Kershaw passes Sandy Koufax for victories in franchise history with his 166th career victory.

August 31, 1950: Gil Hodges hits a club-record four home runs and also gets a single against the Boston Braves.

August 31, 1959: Sandy Koufax ties a Major League record as he strikes out 18 Giants
September 1, 1890: The Dodgers and Pittsburgh play in the first-ever Major League tripleheader and the Dodgers win all three games.

September 2, 1979: Manny Mota gets his 145th career pinch-hit, breaking Smokey Burgess' all-time record. September 2, 2003: Eric Gagné sets a Major League record by recording his 55th consecutive save

September 3, 1975: Steve Garvey starts his Dodger-record consecutive games playing streak in a game at Cincinnati.

September 4, 1966: The Dodgers become the first team in the history of baseball to draw two million fans both at home and on the road in the

## This Date In Dodger History

same season as they beat the Reds, 8-6, in Cincinnati.

September 6, 1981: With his seventh shutout, Fernando Valenzuela ties an NL record for shutouts in a rookie season

September 7, 2016: For the first time in franchise history, the Dodgers have a rookie starter record the win in four consecutive games (Jose De Leon, Kenta Maeda, Ross Stripling and Brock Stewart).

September 7, 2001: Shawn Green puts himself in the record books as he belts two home runs against the St. Louis Cardinals to become the Dodgers all-time single-season leader with 44. He goes on to hit 49 that season to set the club record.

September 7, 2004: Robin Ventura hits a pinch-hit grand slam homer, the 18th grand slam of his career to move him into third place on the all-time Major League list.

September 8, 2004: One day after Robin Ventura cracked a pinch-hit grand slam, Olmedo Saenz did the same thing, marking the first time in Major League history that a team had pinch-hit grand slams in back-to-back games.

September 9, 1965: Sandy Koufax pitches a perfect game and his fourth no-hitter with a 1-0 win over the Chicago Cubs at Dodger Stadium. There is

only one hit in the game (by Lou Johnson), a Major League record. **September 11, 1947:** At age 21, Ralph Branca becomes the youngest Dodger 20-game winner as he defeats the Cardinals, 4-3.

September 12, 1947: The Sporting News names Jackie Robinson Rookie of the Year.

**September 12, 2000:** Dave Hansen hits his Major League-record seventh pinch-hit home run of the season off Arizona's Curt Schilling and breaks Johnny Frederick's 1932 mark of six.

**September 13, 1925:** Dazzy Vance throws a no-hitter against the Phillies only five days after one-hitting them.

**September 14, 1993:** Mike Piazza hits his 29th and 30th homers, setting a new Major League rookie record for catchers

September 15, 1978: The Dodgers become the first team to record over three million in attendance, as they draw 47,188 for a Don Sutton shutout against Atlanta to put them at 3,011,368 for the season.

**September 15, 2009:** Andre Ethier hits a two-run walk-off homer off Pittsburgh's Phil Dumatrait in the 13th inning to tie a Major League record with four walk-off home runs in a season.

September 15, 2015: The Dodgers were involved in a record-setting game against the Rockies, where MLB records were set for most combined players (58) and most combined pitchers (24) in a game. Los Angeles set a franchise record by using 11 pitchers and 28 total players (tied record, also: Sept. 13, 1982 vs. Padres) in the 5-4 loss in 16 innings.

September 16, 1957: In a historic move, the Los Angeles City Council agrees to a contract with the Dodgers in which the city will sell them 300 acres in Chavez Ravine.

September 17, 1996: Hideo Nomo throws his first no-hitter as he blanks the Colorado Rockies, 9-0, at Coors Field. It is the 20th no-hitter in franchise history.

## **Los Angeles Clinching Dates**

Year	Date	Opponent	Game No.	
2020	Sept. 23	Oakland	56**	
2019	Sept. 10	at Baltimore	146	
2018	Oct.1	Colorado	163	
2017	Sept. 22	San Francisco	154	
2016	Sept. 25	Colorado	156	
2015	Sept. 29	at San Francisco	157	
2014	Sept. 24	San Francisco	159	
2013	Sept. 19	at Arizona	153	
2009	Oct. 3	Colorado	161	
2008	Sept. 25	San Diego	159	
2006	Sept. 30	at San Francisco	161+	
2004	Oct. 2	San Francisco	161	
1996	Sept. 27	San Diego	160+	
1995	Sept. 30	at San Diego	143*	
1988	Sept. 26	at San Diego	157	
1985	Oct. 2	at Atlanta	158	
1983	Sept. 30	San Francisco	160	
1981	Won first half of split-season			
1978	Sept. 23	San Diego	155	
1977	Sept. 20	at San Francisco	151	
1974	Oct.1	at Houston	161	
1966	Oct. 2	at Philadelphia	162	
1965	Oct. 2	Milwaukee	161	
1963	Sept. 24	New York Mets	158	
1959	Sept. 29	Milwaukee	156	
+ NL Wild Card * 144-game season				
**60-game season				

se

September 17, 2010: Don Mattingly is announced as the ninth manager in Los Angeles Dodger history, effective at the end of the season. Mattingly also becomes the 27th skipper in franchise history.

September 18, 2006: Trailing 9-5 against San Diego in the bottom of the 9th inning, the Dodgers tie a Major League record with four consecutive homers by Jeff Kent, J.D. Drew, Russell Martin and Marlon Anderson, marking just the 4th time in history the feat had been accomplished. The four homers in an inning equaled the franchise record. After falling behind 10-9 in the 10th inning, Nomar Garciaparra hits a walk-off, two-run homer in the bottom of the frame, the team's 7th home run of the game to tie their Dodger Stadium record.

September 19, 2013: The Dodgers clinch their 12th NL West championship, their earliest clinching date since moving to LA.

September 20, 1961: The Dodgers defeat the Cubs, 3-2, in the last game played at the Coliseum, as Sandy Koufax fans 15 and and Norm Sherry hits the last home run there.

September 20, 1993: Dave Hansen sets a new Dodger single-season record with his 18th pinch-hit of the year against Cincinnati.

September 20, 2018: Matt Kemp's 20th homer of the season sets an NL record as the Dodgers boast seven players with at least 20 or more homers on the year

September 22, 1957: Duke Snider hits the final Dodger home run at Ebbets Field.

September 22, 2017: Cody Bellinger hits his 39th home run of the year, setting the National League rookie home run record.

September 22, 2018: Yasmani Grandal's homer at Dodger Stadium against the Padres sets a new club record for team home runs in single season at 222, breaking the record for the second consecutive season. LA finishes the year with a National League-leading 235 home runs September 22, 2019: The Dodgers set a new single-season attendance record, drawing 3,974,309 (49,066 average) in 81 home games

September 23, 1962: Maury Wills steals his 97th base to break Ty Cobb's Major League record.

September 23, 2008: Manny Ramirez's two-run double in the first inning makes him just the second player (Carlos Beltran, 2004) in Major League history to record 50 RBI in both leagues in the same season.

September 24, 1929: Johnny Frederick belts his Major League rookie-record 52nd double in an 8-6 loss to the Phillies. It still remains a Dodger record.

 $\textbf{September 24, 1957:} \ \ \textbf{The Dodgers play their last game ever at Ebbets Field as Danny McDevitt shuts out the Pirates, 2-0. \\$ 

September 25, 2016: Hall of Fame broadcaster Vin Scully calls his final game at Dodger Stadium, a dramatic 10th inning walk-off homer by Charlie Culberson to clinch the 2016 National League West title for a franchise record setting fourth consecutive season.

**September 24, 2009:** Matt Kemp becomes the first Dodger in franchise history with at least 25 homers, 100 RBI and 30 stolen bases in a season. **September 25, 1965:** Sandy Koufax breaks Bob Feller's Major League record of 348 strikeouts for the season and goes on to post a 2-0 shutout over St. Louis.

**September 25, 1997:** Mike Piazza collects three hits against Colorado to give him 195, breaking the Major League record for most hits in a season by a player whose normal position is catcher.

September 25, 2008: The Dodgers clinch their 10th division title when an afternoon loss by Arizona gives them the NL West championship. Los Angeles reaches the playoffs for the third time in five seasons, the fourth time they have done that in L.A. Dodger history.

September 25, 2019: Kenley Jansen recorded his 300th career save on Sept. 25 against the Padres. He became the 30th pitcher in MLB history to record 300 saves and is one of six pitchers in MLB history with 300 saves with the same team, joining Mariano Rivera (Yankees, 652), Trevor Hoffman (Padres, 552), Dennis Eckersley (A's, 320), Troy Percival (Angels, 316) and Jeff Montgomery (Royals, 304).

## This Date In Dodger History

September 27, 2004: Adrian Beltre hits a grand slam off Colorado's Shawn Estes to tie Mike Schmidt for the most home runs in a single season by a third baseman in Major League history (48).

September 27, 2013: Clayton Kershaw tosses 6.0 scoreless innings against Colorado to wrap up his third consecutive MLB ERA title (1.83). September 28, 1962: Maury Wills steals his 104th base of the season, after breaking Ty Cobb's big league record (96) on Sept. 23

September 28, 1963: Tommy Davis gets two hits and finishes with a .326 batting average and becomes the youngest player (24) to win two consecutive National League batting crowns.

**September 28, 1988:** Orel Hershiser pitches his 59th consecutive scoreless inning, as he throws 10 shutout innings against the San Diego Padres, and breaks Don Drysdale's 1968 Major League mark of 58 consecutive scoreless innings.

September 28, 2006: At Coors Field in Denver, rookie James Loney hits two home runs and has an L.A. Dodger record-setting nine RBI, which ties Gil Hodges for the franchise single-game record.

September 28, 2011: Matt Kemp slugs his 39th and final home run of the season in the club's final game, becoming the first Dodger ever to lead the NL in home runs, RBI (126) and runs scored (115).

September 29, 1976: Tommy Lasorda is named to succeed Walter Alston as manager of the Dodgers.

September 29, 2000: Gary Sheffield ties Duke Snider's club record of 43 home runs in a season with a home run in San Diego.

**September 29, 2006:** Takashi Saito registers his 23rd save of the season to set the franchise rookie record. The next day, he notches No. 24 to extend the mark for saves by a rookie to 24.

**September 29, 2015:** The Dodgers defeat San Francisco, 8-0, behind Clayton Kershaw's one-hitter, claiming its third consecutive and 14th overall NL West title, marking the first time in franchise history that the team reached the postseason in three straight seasons.

**September 29, 2019:** The Dodgers win their franchise record 106 game of the season, boasting the best record in the NL and winning their seventh straight title. The Dodgers won the Division by a 21 games, whis is the largest margin in franchise history and the largest margin in the National League West.

September 30, 1956: The Dodgers defeat Pittsburgh, 8-6, for the NL title as Don Newcombe wins his 27th game of the season.

September 30, 1984: Against San Francisco, Bill Russell plays in his 2,000th game as a Dodger.

September 30, 2007: The Dodgers set a single-season franchise record for paid attendance with 3,857,036.

October 1, 1974: The Dodgers clinch the National League West title with an 8-5 win over Houston. Don Sutton wins his 19th game, Mike Marshall appears in a record 106th game and the Dodgers reach 100 wins for the second time in Los Angeles.

October 1, 1990: Right-hander Ramon Martinez becomes the youngest Dodger to win 20 games since Ralph Branca in 1947 as he defeats the Padres, 2-1. In the process he completes his 12th game and finishes as the Major League leader.

October 1, 1993: Mike Piazza sets a new Dodger rookie record for RBI as he drives in his 107th run of the year against San Francisco breaking the mark of 106 held by Del Bisonette since 1928.

October 1, 2017: The Dodgers finish with a 104-58 regular season record, the best in the NL since 1974 and the best in Los Angeles history.

October 1, 2018: The Dodgers clinch their sixth consecutive NL West title, needing a 5-2 victory over the Rockies in Game 163 to secure the crown October 2, 1953: In a classic pitcher's duel, Carl Erskine strikes out 14 Yankees, including Mickey Mantle four times, setting a then-World Series single-game record as the Brooklyn Dodgers defeat New York, 3-2, in Game 3 of the World Series.

October 2, 1955: Duke Snider becomes the first Major Leaguer to have four homers in a World Series when he belts two in Game 5, helping the Dodgers to a 5-3 victory over the Yankees

October 2, 1963: Dodger pitcher Sandy Koufax goes the distance in Game 1 of the World Series, limiting the Yankees to six hits and striking out 15 for a then-World Series single-game record as Los Angeles defeats New York, 5-2.

October 2, 1965: Sandy Koufax strikes out 15 Milwaukee Braves on two days rest to bring his season total to 382. It is his 26th win, as the Dodgers clinch the National League flag.

October 2, 1966: Sandy Koufax gets his 27th win at Philadelphia to give the Dodgers back-to-back pennants.

October 2, 1977: With Dusty Baker's 30th homer on the final day of the season against Houston at Dodger Stadium, the Dodgers set an ML record by having four players on the same team to hit 30 or more home runs in a season. Ron Cey, Reggie Smith and Steve Garvey are the others.

October 2, 1985: The Dodgers clinch the NL West as the Dodgers beat Atlanta, 9-3, and Cincinnati loses in San Diego.

October 2, 2004: Steve Finley's walk-off grand slam clinches the NL West for the Dodgers, erasing a 3-0 deficit in the bottom of the ninth inning against the Giants. It was the Dodgers' 10th grand slam of the year, marking a new franchise single-season record.

October 3, 1916: The Dodgers clinch their first-ever World Series appearance as they beat the Giants, 9-6, for the NL pennant.

October 3, 1947: Cookie Lavagetto breaks up Yankee starting pitcher Bill Bevens' no-hitter in the ninth inning with a two-out, two-run double helping the Dodgers steal Game 4 of the World Series from New York, 3-2.

October 3, 1951: Bobby Thomson's dramatic game-winning home run gives the New York Giants a 5-4 victory over the Dodgers in the deciding playoff game for the National League pennant.

October 3, 1962: Maury Wills steals three bases against the Giants to give him a then-Major League single-season record 104.

October 3, 1999: Mark Grudzielanek finishes the season with a .326 average, the highest by a National League shortstop since Hall of Famer Arky Vaughan batted .335 for the 1936 Pittsburgh Pirates.

October 3, 2009: The Dodgers clinch their 11th NL West title with a 5-0 win over Colorado, capturing consecutive division crowns for the first time since 1977-78.

October 4, 1913: First baseman Jake Daubert is named the National League Most Valuable Player.

October 4, 1955: Johnny Podres shuts out the New York Yankees, 2-0, in Game 7 of the World Series giving the Dodgers their first-ever World Championship. Sandy Amoros makes a spectacular game-saving catch in the sixth inning, turning a Yogi Berra line drive into a double play. October 4, 1959: The Dodgers beat the Chicago White Sox, 3-1, in the first World Series game ever played in Los Angeles before the first of three straight 90,000-plus crowds at the Coliseum.

October 4, 2008: With a 3-1 victory over the Chicago Cubs in Game 3 of the NLDS, the Dodgers win their first postseason series in 20 years.

**October 4, 2015:** Clayton Kershaw strikes out seven against the Padres to record 301 strikeouts in his final start of the season, becoming the first MLB pitcher to reach 300 strikeouts since 2002 and ranking the fourth highest single-season total in franchise history.

October 4, 2018: L.A. wins Game 4 of the NLDS against the Atlanta Braves to advance to the NLCS for the third straight year, a franchise record October 5, 2001: In the longest nine-inning game in Major League history, four hours and 27 minutes, the Dodgers outlast the Giants, 11-10. Barry Bonds belts his record-breaking 71st home run off Chan Ho Park.

October 6, 1920: Burleigh Grimes tosses the first World Series shutout by a Dodger, blanking the Cleveland Indians, 3-0.

October 6, 1959: The largest World Series crowd ever, 92,706 attends Game 5 at the Los Angeles Coliseum.

October 6, 1963: The Dodgers complete a four-game sweep over the New York Yankees to win the World Series title.

October 7, 2016: Dave Roberts and Washington Nationals' Manager Dusty Baker become the first African-American managers to face each other in MLB postseason history.

October 7, 1978: Bill Russell's 10th inning single scores Ron Cey as the Dodgers clinch their second straight NL pennant with a 4-3 victory over the Phillies in Game 4 of the NLCS.

October 7, 2013: Juan Uribe's dramatic two-run, eighth inning home run gives the Dodgers a 4-3 come-from-behind win over Atlanta to clinch the NLDS. Juan Uribe became the second player in Dodger history to hit a behind-to-ahead home run in the seventh inning or later of a postseason game. October 8, 1957: Dodger President Walter O'Malley announces the club's westward move to Los Angeles.

October 8, 1959: Larry Sherry pitches five scoreless innings in relief as the Dodgers win their first World Championship in Los Angeles with a 9-3 win over Chicago.

# This Date In Dodger History

October 8, 2009: Pinch-hitter Mark Loretta hits a walk-off bases-loaded single to give the Dodgers a 3-2 win over St. Louis in Game 2 of the NLDS for the fourth game-ending hit in Los Angeles Dodger postseason history.

October 9, 1988: Mike Scioscia ties Game 4 of the NL Championship Series with a two-run homer in the ninth inning. Kirk Gibson later wins the game on a 12th-inning homer, 5-4.

October 9, 2004: Facing a 2-0 deficit in the NL Division Series, Jose Lima pitches a complete-game, five-hit shutout at Dodger Stadium, marking the only complete game of the entire 2004 postseason in Major League Baseball.

October 10, 1920: In Game 5 of the World Series against the Indians, Cleveland second baseman Billy Wambsganss converts what is still the only unassisted triple play in the World Series.

October 11, 1978: In a classic World Series confrontation, rookie Bob Welch strikes out Yankee slugger Reggie Jackson with two outs in the bottom of the ninth inning to give the Dodgers a 4-3 victory in Game 4.

October 12, 1988: Orel Hershiser continues his masterful season as he shuts out the New York Mets, 6-0, and gives the Dodgers the National League pennant before 55,693 fans at Dodger Stadium.

October 14, 1965: The Dodgers win their third World Championship in seven seasons as they best the Minnesota Twins, 2-0, in Game 7. Sandy Koufax tosses his second shutout of the series and "Sweet" Lou Johnson homers in the fourth inning.

October 15, 1988: Kirk Gibson belts a dramatic two-out ninth-inning, pinch-hit, two-run homer to give the Dodgers a 5-4 victory over Oakland in Game 1 of the World Series.

October 15, 2017: On the anniversary of Kirk Gibson's legendary home run, Justin Turner hits a three-run walk-off home run in Game 2 of the NLCS October 19, 2016: Julio Urías becomes the youngest starting pitcher in MLB postseason history at 20 years, 68 days when he takes the mound for Game 4 of the NLCS against the Cubs.

Game 4 of the NLCS against the Cubs.

October 19, 1981: Rick Monday's ninth-inning homer propels the Dodgers to a 2-1 victory in the fifth and decisive game of the NLCS in Montreal.

October 19, 2017: Los Angeles earns its first World Series berth in 29 years as they defeat the Chicago Cubs in Game 5 of the NLCS, led by Kiké

Hernández's three home runs and seven RBI...Chris Taylor and Justin Turner are named Co-MVPs of the NLCS, combining for four homers and 10 RBI.

October 20, 1988: The Dodgers defeat the Oakland A's, 5-2, in Game 5 of the World Seriesfor their sixth World Championship
October 20, 2018: The Dodgers win Game 7 of the NLCS over the Brewers, 5-1, clinching the National League Pennant for the second straight season.

October 23, 1945: Dodger President Branch Rickey announces that the Dodgers have signed Jackie Robinson to their Triple-A Montreal club.
October 24, 2017: With his seventh career playoff victory in Game 1 of the World Series, Clayton Kershaw becomes the winningest pitcher in Dodger postseason history...his 11 strikeouts also tie Don Newcombe (1949, Game 1 vs. NYY) for the most strikeouts in a World Series game without a walk.

October 26, 1950: Walter O'Malley becomes the new president and chief stockholder of the Dodgers

October 26, 2018: The Dodgers win Game 3 of the World Series over the Boston Red Sox, 3-2, in 18 innings on Max Muncy's walk-off home run. The game lasts seven hours and 20 minutes to become the longest World Series game of all-time by both time and innings October 26, 2020: Clayton Kershaw became the all-time strikeout leader in postseason history, passing Justin Verlander (201) in Game 5 of the

World Series against the Tampa Bay Rays

October 27, 2020: Los Angeles wins their seventh World Championship in franchise history, defeating Tampa Bay four games to two at Globe Life

October 27, 2020: Los Angeles wins their seventh World Championship in franchise history, defeating Tampa Bay four games to two at Globe Life Field in Arlington, Texas

October 27, 2020: Corey Seager joins Orel Hershiser (1988) as the only players in franchise history to be named NLCS and World Series MVP in the same season

October 28, 1981: Pedro Guerrero hits a homer and drives in five runs as the Dodgers defeat the Yankees, 9-2, and win their fifth World Series Championship, the first under Manager Tommy Lasorda.

October 28, 2017: Alex Wood's 5.2 hitless innings in game 4 of the World Series marks the longest no-hit bid in World Series history by a Dodger, passing Sandy Koufax's 4.2 hitless innings in Game 1 of the 1963 World Series...the Dodgers go on to win, 6-2

October 29, 2017: Andre Ethier passes Bill Russell for most postseason games played in as a Dodger, appearing in 51 games.

November 1, 1942: Branch Rickey is named the General Manager of the Dodgers.

November 1, 1951: Roy Campanella wins the first of his three National League MVPs

November 1, 2017: Brandon Morrow became the just the second pitcher to appear in all seven World Series games, joining Darold Knowles (1973).

November 5, 2007: Joe Torre becomes the 8th Manager in Los Angeles Dodger history and the 26th in franchise history

November 7, 1974: Mike Marshall becomes the first relief pitcher to win the Cy Young Award.

November 10, 1988: Orel Hershiser is unanimously named as the recipient of the National League Cy Young Award.

**November 12, 2014:** Clayton Kershaw unanimously wins his second consecutive and third care NL Cy Young Award, becoming the 14th unanimous winner of the award and the first-ever to win the honor three times before the age of 27.

**November 13, 2014:** A day after receiving his third Cy Young Award, Clayton Kershaw is named NL Most Valuable Player, becoming just the fourth Dodger pitcher to win the award and the fourth NL pitcher to be selected as MVP in the Cy Young era (since 1956).

November 13, 2003: Eric Gagné captures the NL Cy Young Award, becoming just the ninth reliever in Major League history to take home the award. November 13, 2013: Clayton Kershaw wins his second Cy Young Award, becoming just the second Dodger with multiple Cy Young Awards (Koufax). November 13, 2017: Cody Bellinger was unanimously named the NL Rookie of the Year, becoming the 18th Dodger to win the award.

November 14, 2019: Cody Bellinger wins the NL MVP Award, becoming the third Dodger in franchise history to win the Rookie of the Year and MVP, joining Jackie Robinson and Don Newcombe.

November 15, 2016: Corey Seager unanimously wins the NL Rookie of the Year, becoming the 17th Dodger to win the award

November 15, 2005: The Dodgers name Ned Colletti the 10th General Manager in Los Angeles Dodger history.

**November 17, 2011:** Clayton Kershaw wins the National League Cy Young Award with 27 out of 32 possible first-place votes, becoming the second-youngest Dodger to win the award at 23 behind only a 20-year-old Fernando Valenzuela in 1981.

November 18, 1966: Sandy Koufax retires.

November 21, 1956: Don Newcombe becomes the first National Leaguer to win MVP and Cy Young awards in the same season.

**November 23, 2015:** Dave Roberts is named the 10th manager in Los Angeles Dodger history and the 28th in franchise history. Roberts becomes the Dodger's first-ever minority manager.

**November 24, 1953:** Walter Alston is named Dodger manager. Alston goes on to manage 23 seasons for the Dodgers, winning four World Championships.

**December 8, 1955:** Roy Campanella wins his third National League MVP Award.

Dodger Hall Of Famers												
Players	Years W/Dodgers	Inducted	Players	Years W/Dodgers	Inducted							
Bancroft, Dave	1928-29	1971	Manush, Heinie	1937-38	1964							
Brouthers, Dan	1892-93	1945	Maranville, Rabbit	1926	1954							
Bunning, Jim	1969	1996	Marichal, Juan	1975	1983							
Campanella, Roy	1948-57	1969	Marquard, Rube	1915-20	1971							
Carey, Max*	1926-29	1961	Martinez, Pedro	1993	2015							
Carter, Gary	1991	2003	Mccarthy, Thomas	1896	1946							
Cuyler, Kiki	1938	1968	Mcginnity, Joe	1900	1946							
Drysdale, Don	1956-69	1984	Medwick, Joe	1940-43, 46	1968							
Durocher, Leo*	1938-41,		Murray, Eddie	1989-91; 97	2003							
	43, 45	1994	Piazza, Mike	1992-98	2016							
Grimes, Burleigh*	1918-26	1964	Reese, Pee Wee	1940-42, 46-58	1984							
Henderson, Rickey	2003	2009	Robinson, Frank	1972	1982							
Herman, Billy**	1941-43, 46	1975	Robinson, Jackie	1947-56	1962							
Hoyt, Waite	1932, 37-38	1969	Snider, Duke	1947-62	1980							
Jennings, Hughie	1899-1900,		Stengel, Casey*	1912-17	1966							
	03	1945	Sutton, Don	1966-80, 88	1998							
Keeler, Wee Willie	1893,		Vance, Dazzy	1922-32, 35	1955							
	1899-1902	1939	Vaughan, Arky	1942-43,								
Kelley, Joe	1899-1901	1971		47-48	1985							
Kelly, George	1932	1973	Waner, Lloyd	1944	1967							
Koufax, Sandy	1955-66	1972	Waner, Paul	1941, 43-44	1952							
Lazzeri, Tony	1939	1991	Ward, John M.*	1891-92	1964							
Lindstrom, Fred	1936	1976	Wheat, Zack	1909-26	1959							
Lombardi, Ernie	1931	1986	Wilhelm, Hoyt	1971-72	1985							
Lopez, Al	1928, 30-35	1977	Williams, Dick	1951-54, 1956	2008							
Maddux, Greg	2006, '08	2014	Wilson, Hack	1932-34	1979							
*Was Also A Dodger Manaç	ger **Was Also A Dodge	r Coach										
Managers/Coaches/S	couts											
Alston, Walter	1954-76	1983	Murray, Eddie	2006-07	2003							
Hanlon, Ned	1899-1905	1996	Robinson, Wilbert**	1914-31	1945							
Lasorda, Tommy	1977-96	1997	Ruth, Babe	1938	1936							
Lyons, Ted	1954	1955	Sisler, George	1943, 46-50	1939							
, , , , ,			Torre, Joe	2008-2010	2014							
**Also Served As Club Pres	ident From 1925-29											
Executives			Broadcasters									
Macphail, Larry	1938-42	1978	Barber, Red	1939-53	1978							
O'malley, Walter	1944-79	2008	Harwell, Ernie	1948-49	1981							

# Hall Of Fame List As Of Feb. 22, 2020


Jarrín, Jaime


Scully, Vin

1967



Rickey, Branch





1959-Present

1950-2016

Photos: Milo Stewart Jr./National Baseball Hall Of Fame And Museum

1942-50

1998 1982



# PEE WEE REESE

Jniform Number Retired July 1, 1984

Ш

1

Harold Pee Wee Reese played 16 seasons at shortstop for the Brooklyn and Los Angeles Dodgers (1940-42, 1946-58) and was a member of seven Brooklyn pennant-winning teams, including the World Championship club of 1955. A 10-time National League All-Star, Reese appeared in more games at shortstop (2,014) than any player in franchise history and is also the Dodgers' all-time leader in runs scored (1,338) and walks (1,210). His leadership qualities were recognized by Manager Walter Alston, who appointed "The Little Colonel" as team captain. Reese was inducted into the National Baseball Hall of Fame in 1984.

	AVG.	G	AB	R	A H	2B	3B	HR	RBI	BB	SO	SB	CS	E
Dodger Totals - 16 Years	.269	2166	8058	1338	2170	330	80	126	885	1210	890	232	45	407
Major League Totals - 16 Years	.269	2166	8058	1338	2170	330	80	126	885	1210	890	232	45	407



# **TOMMY LASORDA**

Jniform Number Retired August 15, 1997

**MGR** 

2

Tommy Lasorda had a tough act to follow when he succeeded future Hall of Famer Walter Alston as Dodger manager with four games left in the 1976 season. But like Alston, Lasorda went on to enjoy a lengthy and highly successful tenure at the helm. Piloting the Dodgers until the 1996 campaign, he racked up 1,599 victories to rank 13th on the all-time Major League managerial list, winning two World Series titles (1981 and 1988), four NL pennants and eight division titles. Prior to joining the big league staff as a coach in 1973, he had a successful eight-year stint as a minor league manager, helping the development of several future Dodger stars. The former Brooklyn Dodger pitcher was inducted into the National Baseball Hall of Fame in 1997.

	G	W	L	PCT.
Dodger Totals- 21 years	3050	1599	1439	.526
Major League Totals- 21 years	3050	1599	1439	.526
Minor League Totals - 8 years	825	478	367	.555



# **DUKE SNIDER**

Uniform Number Retired July 6, 1980

4

The Duke of Flatbush was among the game's most feared hitters during his 16 seasons with the Brooklyn and Los Angeles Dodgers (1947-62), playing on a pair of World Championship teams (1955 and 1959) and in six World Series overall. The eight-time All-Star center fielder ranks as the franchise's career leader in home runs (389) and runs batted in (1,271) and during the 1950s he topped all Major Leaguers with 326 homers and 1,031 RBI. He slugged four home runs in both the 1952 and 1955 World Series and he holds the Brooklyn Dodger single-season mark of 43 homers, which led the National League in 1956. His 136 RBI in 1955 topped the NL. Snider was inducted into the National Baseball Hall of Fame in 1980.

	AVG.	G	AB	R	н	2B	3B	HR	RBI	BB	SO	SB	CS	E
Dodger Totals-16 years	.300	1923	6640	1199	1995	343	82	389	1271	893	1123	99	49	63
Major League Totals-18 years	.295	2143	7161	1259	2116	358	85	407	1333	971	1237	99	50	66



# JIM GILLIAM

Jniform Number Retired October 10, 1978

OF/IF

19

Junior Gilliam played his entire 14-year Major League career (1953-66) in a Dodger uniform, both in Brooklyn and Los Angeles, contributing to four World Championship clubs (1955, 1959, 1963 and 1965) and seven pennant winners overall. He appeared in 1,956 games to rank fifth on the franchise's all-time games played list, seeing action at second base, third base and in the outfield. In 1953, he was selected as the National League Rookie of the Year. Following his playing career, the two-time All-Star served as a Dodger coach until his untimely death at the age of 49 prior to the start of the 1978 World Series, at which time his number was retired and the Dodgers wore a commemorative patch on their sleeve in his honor.

	AVG.	G	AB	R	A H	2B	3B	HR	RBI	BB	SO	SB	CS	E
Dodger Totals- 14 years	.265	1956	7119	1163	1889	304	71	65	558	1036	416	203	111	204
Major League Totals-14 years	.265	1956	7119	1163	1889	304	71	65	558	1036	416	203	111	204



# **DON SUTTON**


Uniform Number Retired August 14, 1998

RHP

20

The durable right-hander spent 16 of his 23 Major League seasons with the Dodgers and more than made his mark in team history, ranking as the franchise's all-time leader in wins (233), games pitched (550), innings pitched (3,816.1), strikeouts (2,696) and shutouts (52). A four-time All-Star, he pitched in three World Series (1974, 1977 and 1978) with the Dodgers, led the National League in shutouts (9) in 1972, was the NL ERA leader (2.21) in 1980 and a 21-game winner in 1976. He made his big league debut with the Dodgers in 1966 and stayed with the team through 1980, before leaving and rejoining the club in 1988. Sutton finished his career with 324 wins and 3,574 strikeouts and was enshrined in the National Baseball Hall of Fame in 1998.

	W-L	ERA	G	GS	CG	SHO	SV	IP	H	R	ER	HR	BB	S0
Dodger Totals- 16 years	233-181	3.09	550	533	156	52	5	3816.1	3291	1450	1311	309	996	2696
Major League Totals- 23 years	324-256	3.26	774	756	178	58	5	5282.1	4692	2104	1914	472	1343	3574



# **WALTER ALSTON**

Uniform Number Retired June 5, 1977

MGR

24

Walter Emmons Alston was a virtual unknown when he took over the helm of the Brooklyn Dodgers in 1954, but he became well-known in a hurry. The long-time minor league skipper guided his first Dodger team to 92 wins and followed that by piloting the 1955 Dodgers to 98 victories and their first World Championship in franchise history. He went on to lead the Dodgers to six more National League pennants and three more World Series titles (1959, 1963 and 1965) in a 23-year career in which he tallied 2,040 victories to place sixth on the all-time managerial wins list. His 3,658 total games managed rank eighth all time. Alston, who played in one Major League game, that with the St. Louis Cardinals in 1934, was inducted into the National Baseball Hall of Fame in 1983.

	G	W	L	PCT.
Dodger Totals- 23 years	3658	2040	1613	.558
Major League Totals-23 years	3658	2040	1613	.558
Minor League Totals-13 years	1735	982	753	.566



# **SANDY KOUFAX**

Jniform Number Retired June 4, 1972

LHP

32

Among the most dominating pitchers in the game's history, the left-hander won 165 games and compiled 2,396 strikeouts in 2,324.1 innings with 40 shutouts in his 12-year Dodger career (1955-66). A three-time Cy Young Award winner and the National League MVP in 1963, Koufax was also World Series MVP in both 1963 and 1965, when he hurled a pair of shutouts. He led the NL in ERA five straight seasons from 1962-66, was the strikeouts leader four times and was tops in wins on three occasions with totals of 27, 26 and 25. In addition, Koufax pitched an NL-record four no-hitters, including a perfect game in 1965, and set the National League single-season mark with 382 strikeouts in 1965. He was inducted into the Baseball Hall of Fame in 1972.

	W-L	ERA	G	GS	CG	SHO	SV	IP	Н	R	ER	HR	BB	SO
Dodger Totals- 12 years	165-87	2.76	397	314	137	40	9	2324.1	1754	806	713	204	817	2396
Major League Totals - 12 yrs	165-87	2.76	397	314	137	40	9	2324.1	1754	806	713	204	817	2396



# **ROY CAMPANELLA**


Uniform Number Retired June 4, 1972

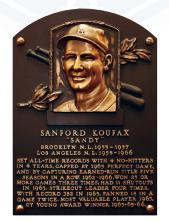
U

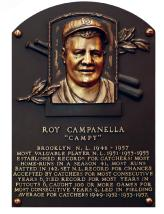
39

In 10 seasons with the Brooklyn Dodgers (1948-57), Campy was a force both at the plate and behind the plate. The catcher played on five pennant-winning clubs, including the World Champions of 1955. That season, the eight-time All-Star became a three-time National League Most Valuable Player award winner after collecting 32 home runs and 107 RBI. He also garnered MVP honors in 1951 and 1953, when he led the league with a Brooklyn-record 142 RBI to go with a career-high 41 home runs. Campanella, whose career was cut short due to a tragic automobile accident that left him paralyzed, was inducted into the Baseball Hall of Fame in 1969.

	AVG.	G	AB	R	H	2B	3B	HR	RBI	BB	SO	SB	CS	E
Dodger Totals- 10 years	.276	1215	4205	627	1161	178	18	242	856	533	501	25	15	85
Major League Totals - 10 years	.276	1215	4205	627	1161	178	18	242	856	533	501	25	15	85







Photos: Milo Stewart Jr./National Baseball Hall of Fame and Museum



# **JACKIE ROBINSON**

Uniform Number Retired JUNE 4, 1972

OF/IF

42

Jack Roosevelt Robinson made a historic entrance into Major League Baseball in 1947 as the first African-American player in the history of the game. His outstanding debut season netted him the inaugural Rookie of the Year award, which now bares his name, and spring-boarded him to a stellar 10-season career in which he was part of six Brooklyn Dodger pennant-winners, among them the World Championship club of 1955. In 1949, the six-time all-star won the National League batting title (342) en route to earning MVP honors. Robinson, a first baseman as a rookie, starred as a second baseman for the next five seasons, before moving on to play third base and the outfield. He was inducted into the National Baseball Hall of Fame in 1962.

	AVG.	G	AB	R	A H	2B	3B	HR	RBI	BB	S0	SB	CS	E
Dodger Totals- 10 years	.311	1382	4877	947	1518	273	54	137	734	740	291	197	30	117
Major League Totals - 10 years	.311	1382	4877	947	1518	273	54	137	734	740	291	197	30	117



# **DON DRYSDALE**

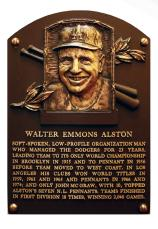
Uniform Number Retired july 1, 1984

KHH

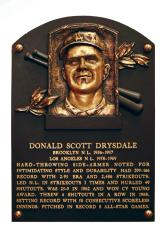
53

One of the game's fiercest competitors, the hard-throwing right-hander pitched 14 seasons (1956-69) for the Brooklyn and Los Angeles Dodgers, ranking second on the franchise career list in wins (209), games pitched (518), strikeouts (2,486), innings pitched (3,432.1) and shutouts (49). The NL strikeout leader in 1959 and 1960, Big D earned the leagues' Cy Young Award in 1962, when he won 25 and topped the league in strikeouts for a third time. A member of three World Championship clubs (1959, 1963 and 1965) and two other pennant winners (1956 and 1966), he set a then-Major League record in 1968, tossing 58.2 consecutive scoreless innings, including a record six straight shutouts. Drysdale gained induction into the Baseball Hall of Fame in 1984.

	W-L	ERA	G	GS	CG	SHO	SV	IP	H	R	ER	HR	BB	SO
Dodger Totals- 14 years	209-166	2.95	518	465	167	49	6	3432.1	3084	1292	1124	280	855	2486
Major League Totals-14 years	209-166	2.95	518	465	167	49	6	3432.1	3084	1292	1124	280	855	2486







#### **International Relations**

Throughout their history, in both Brooklyn and Los Angeles, the Dodgers have played a major role in the development of international baseball and have been at the forefront of forging relationships with countries around the world:

#### **Australia**



- The Dodgers played in the historic Opening Series in Sydney in March of 2014 against the Diamondbacks in MLB's first regular season games in Australia. The Dodgers, who also played an exhibition game against Team Australia, swept the two-game series, which was held at the historic Sydney Cricket Ground. The series marked the Dodgers' first regular-season games outside of North America.
- · In 1986, shortstop Craig Shipley became the first native-born Australian to play in the Majors

#### Canada

 The Brooklyn and Los Angeles Dodgers had a minor league affiliate in Montreal, Canada from 1939-60. Jackie Robinson made his professional baseball debut and won the International League batting title with the Triple-A Montieal Royals in 1946.

### China

- In the spring of 2008, a split-squad of Dodgers traveled to Beijing, China to play against the San Diego Padres at Beijing's Wukesong Stadium in an exhibition and the first-ever Major League games played in that country.
- · In 1986, Peter O'Malley paid for construction of a baseball stadium in Tianjin. Named Dodger Stadium, it still exists and is home to the Tianjin Lions of the Chinese Professional Baseball League founded in 2002.



Jackie Robinson as a Montreal Royal in 1946.

#### Cuba

- The Dodgers held Spring Training in Havana from 1941-42 and again in 1947.
- Clayton Kershaw and Yasiel Puig joined MLB and the Players'
   Association on a historic goodwill tour to Cuba in December 2015.

### **Dominican Republic**

• The Los Angeles Dodgers' baseball academy in the Dominican Republic, Campo Las Palmas, underwent a major renovation and re-dedication in 2017 as it celebrated its 30th year in Dodger player development, having officially opened on March 27, 1987. It was the first-of-its kind facility and has since been replicated by numerous teams throughout baseball. Campo Las Palmas is located in the town of Guerra, just east of the Dominican

Republic's capital city of Santo Domingo (more information on Campo Las Palmas can be found in the Dodger Stadium section)...the Dodgers currently have four Dominican-born players on their 40-man roster

- Fernando Valenzuela (2011) and Nomar Garciaparra (2015) have been inducted into the Latino Baseball Hall
  of Fame at Casa de Campo in La Romana, joining Tommy Lasorda who is a founding member and Goodwill
  Ambassador of the organization. Lasorda has a statue at the Paseo de los Inmortales, dedicated in 2012,
  and The Hall of Fame annually bestows an award in his name for a non-Latino who makes significant
  contributions to Latino baseball. Former Dodger President Peter O'Malley is a past recipient
- $\cdot$  The Dodgers' history in the Dominican Republic began in 1948 when they held Spring Training in Ciudad Trujillo.

### **Dodger trips abroad**

1956: Japan (Post-Season)

1964: Mexico (Pre-Season) 1966: Japan (Post-Season) 1991: Mexico (Pre-Season) 1993: Japan (Post-Season) 1993: Taiwan (Post-Season) 2003: Mexico (Pre-Season) 2008: China (Pre-Season) 2010: Taiwan (Pre-Season) 2014: Australia (Regular Season) 2018: Mexico (Regular Season)

#### Japan

- The Dodgers have held three postseason tours of Japan by Brooklyn and Los Angeles teams following the 1956, 1966 and 1993 seasons. The Tokyo Giants visited Vero Beach during Spring Training five times (1961, 1967, 1971, 1975 and 1980).
- · In 1966, the Dodgers received a two-ton, 10-foot tall, stone lantern gift from Japanese Hall of Famer Sotaro Suzuki as a token of friendship between the Dodgers and Japan and to commemorate the opening of Dodger Stadium in 1962.
- · After the 1993 season, the Dodgers played five exhibition games in Asia as part of the Friendship Series tour, three in Taipei, Taiwan and two in the Fukuoka Dome in Fukuoka, Japan.
- · In 1995, Hideo Nomo became only the second Japanese born player to appear in the Major Leagues. The Nomo signing and his success spawned Nomo-mania and opened the door for Japanese players in the United States.

#### Korea

- On Sept. 9,1990, the Dodgers became the first Major League team to have a game broadcast in the Korean language in the United States.
- · In 1994, pitcher Chan Ho Park became the first Korean to play in the Major Leagues.

#### Mexico

- Pitcher Fernando Valenzuela made his Major League debut in 1980. The native of Sonora, Mexico became an international sensation in 1981 and helped the Dodgers win the World Series.
- The Dodgers took a trip to Monterrey, Mexico during Spring Training in 1991 for a two-game exhibition against Industriales de Monterrey and the Milwaukee Brewers... in 2018, the club played three regular season games against the San Diego Padres in Monterrey from May 4-6 and tossed their very first no-hitter on international soil May 4... The Dodgers also played exhibition games in Mexico City prior to the 1964 season against the Red Devils and in 2003 against the New York Mets.



Kenley Jansen and the Dodgers exchange hats with CPBL All-Stars during the club's pre-season trip to Taiwan in 2010.

# **Taiwan**

- Following the 1993 season, the Dodgers were the first
  Major League Baseball team to play in Taiwan when they competed against the Chinese Professional League
  (CPBL) All-Stars for three games as part of the Dodgers' Friendship Baseball Series. The Dodgers also took part in
  a three-game friendship series against CPBL All-Stars a 2010 Spring Training trip to Taiwan.
- · Hong-Chih Kuo in 2000 became the first Taiwanese high school player to sign a professional baseball contract when he signed with the Dodgers.

### **World Baseball Classic**

- In 2017, the Dodgers hosted the semi-finals and championship game of the World Baseball Classsic, with the United States claiming their first WBC title in front of a sold-out Dodger Stadium crowd...in 2009, Dodger Stadium also hosted the semi-finals and final (won by Japan).
- Numerous Dodger players have appeared in the tournament, while Tommy Lasorda served as the event's Global Ambassador in both 2006 and 2009.

### Miscellaneous

- Dodger Stadium played host to the 1984 exhibition baseball tournament at the Olympic Games in Los Angeles.
- On May 19, 1993, Dodger Stadium hosted the first baseball game to be broadcast in four languages – Chinese, English, Korean and Spanish.



Pregame ceremony being held at the 2017 World Baseball Classic final at Dodger Stadium

# National Baseball Hall Of Fame And Museum



Public Relations: (007) 547-0215 E-mail address: info@baseballhall.org Website: baseballhall.org

Summer Hours: Memorial Day Weekend - Labor Day Weekend: 9 a.m. to 9 p.m. Regular Hours: 9 a.m. to 5 p.m.

Holiday Closings: Thanksgiving Day, Christmas Day, and New Year's Day.

DIRECTORY: Jane Forbes Clark (Chairman), Tim Mead (President), Jeff Jones (Senior Vice President of Finance and Administration), Sean Gahagan (Vice President, Retail Merchandising & Licensing), Erik Strohl (Vice President, Exhibitions and Collections), Ken Meifert (Vice President, Sponsorship & Development)

PR CONTACTS: Jon Shestakofsky (Vice President, Communications & Education) and Craig Muder (Comm. Director)

# HALL OF FAME INDUCTION 2021: Sunday, July 25

Class of 2020: Derek Jeter, Marvin Miller, Ted Simmons and Larry Walker

#### DODGERS IN THE HALL OF FAME

A total of 59 players, managers and executives in the Hall of Fame spent some of their professional careers with the Brooklyn/Los Angeles Dodgers, including 2018 electee Jim Thome. Seventeen spent the majority of their careers with the Dodgers, including Walter Alston, Roy Campanella, Don Drysdale, Leo Durocher, Burleigh Grimes, Sandy Koufax, Tommy Lasorda, Larry MacPhail, Walter O'Malley, Pee Wee Reese, Branch Rickey, Jackie Robinson, Wilbert Robinson, Duke Snider, Don Sutton, Dazzy Vance and Zack Wheat. For a complete list of Brooklyn/Los Angeles Dodgers in the Hall of Fame, visit the "Hall of Famers" team pages at www.baseballhall.org.

### 2020 DODGERS WORLD SERIES ARTIFACTS IN COOPERSTOWN

- Ball thrown by Clayton Kershaw in Game 1, the first neutral-site World Series game in
- •.Bat used by NLCS and World Series MVP Corey Seager in Game 6.
- · Road jersey worn by Mookie Betts in Games 3, 4 and 5
- · Batting helmet worn by Max Muncy throughout the World Series.
- Jacket worn by Dodgers manager Dave Roberts throughout the World Series.

### NOTABLE DODGERS ARTIFACTS IN COOPERSTOWN

- Game-worn jersey from Aug. 5, 2017 used by Cody Bellinger.
- Autographed Media Guide used by Vin Scully throughout his final season of 2016
- Bat used by Jimmy Rollins on Aug. 22, 2015 to record his 500th career double.
- Ball from Clayton Kershaw's no-hitter on June 18, 2014.
- Ball from Josh Beckett's no-hitter on May 25, 2014.
- Jersey worn by Andre Ethier during 2014 Opening Series in Sydney, Australia.
- Don Mattingly's locker tag from 2014 Opening Series in Sydney, Australia.
- Lineup card used by Don Mattingly during 2014 Opening Series in Sydney, Australia.
- Jersey with All-Star collar stars worn by eventual Cy Young Award winner Clayton Kershaw during his ninth win of the season on July 7, 2011.
- Matt Kemp "Kempman" bat used by Andre Ethier during his 30-game hitting streak in 2011.
- Ball signed by Jeff and Jered Weaver on June 20, 2009 during Dodgers-Angels game started by them, the 21st brother-brother matchup in history.
- Cap worn by manager Joe Torre during his team's 13-game home winning streak to open the 2009 season.
- Batting gloves worn by Orlando Hudson during his cycle on April 13, one of the record-tying eight in Major League Baseball during the 2009 season.
- No. 42 jersey worn by James Loney on April 15, 2008 for Jackie Robinson Day.
- Bat used by Marlon Anderson to hit the fourth of four consecutive home runs in the bottom of the ninth inning on Sept. 18, 2006, forcing the Dodgers-Padres game into extra innings; it was the fourth time a team managed the feat.
- Ball used on May 22, 2006 during a game between the Dodgers and Rockies that featured a pitching matchup of Jae Seo and Byung-Hung Kim; it was the first time two Korean starting pitchers faced off.
- Goggles worn by Eric Gagne while setting the consecutive saves mark at 84 on July 3, 2004.
- Bat used by Shawn Green to hit four home runs in one game (May 23, 2002) and seven home runs in a three-day span (a Major League record).
- Bat used by Dave Hansen to hit a record seventh pinch-hit home run in 1 season on Sept. 12, 2000.
- Baseball from Hideo Nomo's no-hitter on Sept. 17, 1996.
- 1996 Tom Lasorda game-worn jersey.
- Ball from Fernando Valenzuela's no-hitter on June 29, 1990.
- Balls from each of Hall of Famer Sandy Koufax' four no-hitters in (1962, 1963, 1964 and a perfect game in 1965).
- Cornerstone from Ebbets Field.

# A LOOK AHEAD TO 2022

Ballots for the 2022 Hall of Fame/BBWAA election will be distributed following the 2021 season with results from the voting scheduled to be announced in January 2022. A partial list of first-year candidates for election includes Prince Fielder, David Ortíz, Álex Rodríguez and Mark Teixeira. Historical information on past BBWAA elections and the election process can be accessed at www.baseballhall.org or by contacting the Hall of Fame Communications department.

### CONNECT TO COOPERSTOWN

- For up-to-the-minute news from Cooperstown, visit at www.baseballhall.org. Stay up-to-date on all the activity at the Hall of Fame's official site, On Twitter @baseballhall and through social networking on Facebook, Instagram and YouTube.
- If you would like to receive interesting stories and timely news items direct from the Hall of Fame and get the inside track on the latest happenings in Cooperstown, sign up for Inside Pitch. There's no cost to receive our weekly electronic newsletter in your e-mail box at home or work and it's easy to enroll: Just log on to www.baseballhall.org/media/museum-facts.
- If you have an interest in receiving Around The Horn, the Hall's monthly media newsletter, please send an e-mail to info@baseballhall.org. Be sure to include your name, name of organization and e-mail address. Or visit www.baseballhall.org/media-info.



Batting helmet worn during 2020 World Series by Max Muncy.

The	Last	Time	It Ha	ppe	ned

Home Run, Pitcher (Opponent): Inside-the-Park Homer (Dodgers): Chris Taylor. Zack Greinke Sept. 18, 2017 at Philadelphia June 24, 2019 vs. Arizona Inside-the-Park Homer (Opponent): Nick Ahmed No-Hitter (Dodgers): Walker Buehler/Tony Cingrani May 9 2018 vs. Arizona Yimi Garcia/Adam Liberatore Consec. Homers (Dodgers) Cody Bellinger May 4, 2018 at San Diego (in Mexico), won 4-0 and Corey Seager, Sept. 27, 2019 vs. San Francisco No-Hitter (Opponent): Jake Arrieta Consec. Homers (Opponent): Nolan Arenado Aug. 30, 2015 vs. Chicago Cubs Perfect Game (Dodgers): and Charlie Blackmon; Sept. 20, 2019 vs. Colorado Sandy Koufax 4 Consec. Homers (Dodgers): Jeff Kent. Sept. 9, 1965 vs. Chicago, won 1-0 J.D. Drew, Russell Martin, Marlon Anderson; Perfect Game (Opponent): Dennis Martinez Sept. 18, 2006 vs. San Diego July 28, 1991, vs. Montreal (2-0) Minimum Batters Faced (Dodgers): 3 Consec. Homers (Dodgers): Yasiel Puig, Tim Belcher Cody Bellinger, Justin Turner July 21, 1990, at Pittsburgh (one-hitter) April 29, 2017 vs. Philadelphia Minimum Batters Faced (Opponent): Dennis Martinez 3 Consec. Homers (Opponent): Bobby Abreu. July 28, 1991 vs. Montreal Pat Burrell, Jim Thome; One-Hitter (Dodgers): Rich Hill May 18, 2004 at Philadelphia (4th) Aug. 23, 2017 at Pittsburgh Pinch-Hit Homer (Dodgers): **Edwin Rios** One-Hitter (Opponent): Javier Vazquez Sept. 25, 2019 at San Diego Sept. 14, 1999 vs. Montreal **Pinch-Hit Homer (Opponent):** Sam Hilliard Stolen Base, Home (Dodgers): Austin Barnes Sept. 20, 2019 vs. Colorado July 15, 2019 at Philadelphia **Consecutive Pinch-Hit Homers:** Willie Crawford, Stolen Base, Home (Opponent): Trea Turner Lee Lacy; June 23, 1975 vs. St. Louis (9th inning) July 20, 2016 at Washington Pinch-Hit Homer (Postseason): Gavin Lux Stolen Base, Pitcher (Dodgers): Ross Stripling Oct. 3, 2019 vs. Washington June 10, 2018 vs. Atlanta Grand Slam Homer (Dodgers): Max Muncy Stolen Base, Pitcher (Opponent): Jhoulys Chacin Sept. 24, 2019 at San Diego Aug. 12, 2017 vs. San Diego **Grand Slam Homer (Opponent):** Didi Gregorius Triple Play (Dodgers): A.J. Ellis. Aug. 23, 2019 vs. New York (AL) Juan Uribe, Dee Gordon, James Loney 2 Grand Slams, Game (Dodgers): Shawn Green April 15, 2012 vs. San Diego (9th inning) Adrian Beltre; May 21, 2000 at Florida Triple Play (Opponent): Eric Campbell, Daniel Murphy, 2 Grand Slams, Game (Opponent): Fernando Tatis Lucas Duda, Travis d'Arnaud; April 23, 1999 vs. St. Louis Aug. 24, 2014 vs. New York (6th inning) Pinch-Hit Grand Slam (Dodgers): Matt Kemp 5-Hit Game (Dodgers): Justin Turner June 23, 2018 at New York (NL) May 26, 2019 at Pittsburgh Pinch-Hit Grand Slam (Opponent): Hunter Renfroe 5-Hit Game (Opponent): Tommy Pham May 5, 2019 at San Diego (9th) Sept. 18, 2019 vs. Tampa Bay 4-Homer Game (Dodgers): Shawn Green 6-Hit Game (Dodgers): Chase Utley May 23, 2002 at Milwaukee July 6, 2016 vs. Baltimore 4-Homer Game (Opponent): J.D. Martinez 6-Hit Game (Opponent): Andrew McCutchen Sept. 4, 2017 vs. Arizona April 7, 2018 at San Francisco Homers, Both Sides of Plate (Dodgers): Yasmani 7-RBI Game (Dodgers): Yasiel Puia Grandal Sept. 15, 2018 at St. Louis July 24, 2018 at Philadelphia 7-RBI Game (Opponent): Hunter Renfroe Homers, Both Sides of Plate (Opponent): Ken Caminiti Sept. 27, 2016 at San Diego July 12, 1998 vs. San Diego 8-RBI Game (Dodgers): Adrian Gonzalez Two Home Runs, One Inning: Eric Karros Aug. 22, 2016 at Cincinnati Aug. 22, 2000 vs. Montreal (6th) 8-RBI Game (Opponent): Fernando Tatis Hit for Cycle (Dodgers): Cody Bellinger April 23, 1999 vs. St. Louis July 15, 2017 at Miami 9-RBI Game (Dodgers): James Loney Hit for Cycle (Opponent): Cristian Guzman Sept. 28, 2006 at Colorado

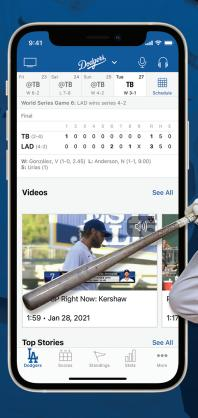
Aug. 28, 2008 at Washington

Sept. 22, 2019 vs. Colorado

Hyun-Jin Ryu

Home Run, Pitcher (Dodgers):





# OFFICIAL APP OF THE LOS ANGELES DODGERS

Get access to everything Dodgers everywhere you go. MLB is the #1 app for live Dodgers baseball. Delivering live audio broadcasts with your favorite announcers, customizable favorite team features, breaking news, video highlights and much more.







© 2021 MLB Advanced Media L.P. Major League Baseball trademarks and copyrights are used with permission of Major League Baseball. Visit MLB.com. Any other marks used herein are trademarks of their respective owners. Photos: Getty Images.

# COMMUNITY RELATIONS



In response to the COVID-19 pandemic, the Dodgers' Community Relations team partnered with the Los Angeles Dodgers Foundation to provide resources to the city's most vulnerable residents. Overall, Dodgers and Dodgers Foundation relief efforts have provided more than 470,000 meals and over \$2.1 million worth of food, water, hygiene necessities, educational items and Dodger products to the most vulnerable Angelenos during this time of crisis and economic insecurity.







# PLAY



In response to at-home learning and children in the community having limited access to play, the Dodgers donated 150 bat and ball sets along with four playhouses, constructed by Dodgers employees in January, to youth at the Dream Center during the 2020 World Series.

The Dodgers joined MLB to execute Camp MLB, a free, day-long virtual event for kids who were not able to play organized sports due to the Stay at Home order. Dodger players were included in the day's programming that included mini clinics, mindfulness and mental health discussions, and interactive games for both parents and children.

# COMMUNITY RELATIONS

On and off the field, the Dodgers are committed to serving the community of Los Angeles. With various events occurring throughout the year and across the Southland, the Dodgers' community outreach focuses on inspiring youth and adults throughout the region to PLAY, LIVE, LEARN and SERVE.

Through civic and corporate partnerships, events and community service, the Dodgers fulfill a multitude of community needs and wishes, bringing joy and respit to people of all ages, abilities, backgrounds and genders.







- During the 2020 season, Dodger players executed multiple virtual hospital visits including a special visit for patients at UCLA Mattel Children's Hospital in honor of MLB's Childhood Cancer Awareness game. Each patient received a Dodger-branded Starlight hospital gown along with a chance to interact with Cody Bellinger, Walker Buehler, AJ Pollock and Edwin Rios virtually.
- The Dodgers and LADF partnered with California Pizza Kitchen and Dunkin Brands of Southern California to provide meals, gift cards, and Dodger-themed items to support hundreds of health care workers at UCLA Health medical facilities.







# LEARN



- Prior to LA County schools re-opening, the Dodgers and LADF partnered with Kershaw's Challenge to provide school supplies and meals to 3,700 students in need.
- In 2020, LA Reads went completely digital with over 8,000 registrants reading over 1.2 million minutes. The LA Reads program was created in 2017 in partnership with the Dodgers Foundation to help address the literacy crisis in Los Angeles and get children excited about reading.

# SERVE



- The Dodgers and Dodgers
  Foundation partnered with
  Melissa's Produce to provide 250
  boxes of produce to the Bob Hope
  USO to support 250 active military
  and veteran families who were
  experiencing economic and food
  insecurity. Dodger themed shirts
  and hats were also provided to
  the families as part of the team's
  ongoing COVID relief efforts.
- The Dodgers and Major League Baseball unveiled the renovated All-Star Veterans Courtyard at the Volunteers of America Ballington Plaza Apartments at the Veterans Service Center in the Downtown Skid Row section of Los Angeles. In collaboration with veteranled organization The Mission Continues, this effort upgraded existing outdoor gathering for veterans receiving day services and those in long-term housing on site.





# IN THE COMMUNITY





Throughout the past 16 seasons, the team has distributed over 20,000 Thanksgiving turkeys and dinners to low-income families at the annual Turkey Giveaway. In 2020, the team distributed over 2,000 meals to individuals impacted by the COVID pandemic.



The Dodgers became the first team in Major League Baseball to make their stadium available for voting. In addition to hosting a five day Vote Center, the Dodgers created an online voting resource guide at Dodgers.com/Vote. The team supported voter registration and get-out-the-vote efforts with drop-ins during game broadcasts and on Dodgers social media along with public service announcements to assist team partners, local and state agencies and nonprofits with their voting initiatives.








- More than \$177,000 worth of food, water, hygiene necessities and Dodger products were deployed to support community organizations including Los Angeles Unified School District's Grab & Go Food Centers, converted homeless shelters at City of Los Angeles Department of Recreation and Parks locations, childcare centers at the City of Los Angeles Department of Recreation and Parks facilities providing childcare for parents who are essential workers, and healthcare workers at Ronald Reagan UCLA Medical Center, UCLA Santa Monica Medical Center, and affiliated UCLA Health medical facilities.
- The Community Relations department partnered with the Muslim Coalition for America to provide 100,000 face

- masks, valued at \$500,000, with the goal of providing a face mask to every person experiencing homelessness in Los Angeles County.
- Over 959,000 square feet of Dodgers parking areas have been dedicated to COVID-19 testing and public safety needs, making it the largest COVID testing site in the country.
  - The Dodgers, Dodgers Foundation, and Salvation Army distributed 40,000 meals to families in need via a drive-through food distribution at Dodger Stadium. 2,000 families in need received a "Family Food Box" containing enough groceries and canned goods for 20 meals. Families also received a \$20 gift card to buy groceries.



The Los Angeles Dodgers Foundation envisions a city where everyone regardless of ZIP code has the opportunity to thrive. LADF is tackling the most pressing problems facing Los Angeles with a mission to improve education, health care, homelessness and social justice for all Angelenos.

# **OUR WORK**

THROUGH A SOCIAL JUSTICE LENS, THE LOS ANGELES DODGERS FOUNDATION RUN AND FUND PROVEN PROGRAMS THAT LEVEL THE PLAYING FIELD AND INVEST IN SOLUTIONS DRIVEN BY THE COMMUNITIES THEY SERVE.



LADF's youth development program, Dodgers RBI, uses baseball and softball to provide kids life-changing social and emotional learning. As they develop self-confidence and empathy through sport, we unlock access to health care and educational opportunities —as well as provide a place where the kids can feel safe while they play and learn. Dodgers.com/DodgersRBI



To help address the literacy crisis in Los Angeles and get children excited about reading, LADF partners with the Los Angeles Dodgers to execute LA Reads, a literacy campaign that includes a literacy challenge, "Dodgers Reading Champions". LA Reads and the Dodgers Reading Champions are designed to motivate youth to read and help them build a lifelong love of reading.

Dodgers.com/LAreads



LADF builds Dodgers Dreamfields to give families in neighborhoods across Los Angeles safe havens and points of pride. Dodgers Dreamfields are game-changers, because revitalized green spaces help revitalize communities, boosting the safety of local parks and providing a place where neighbors can gather, exercise and play.

Dodgers.com/Dreamfields



LADF is focused on the most pressing problems facing underserved communities today and we invest in proven programs that improve education, health care, homelessness and social justice for all Angelenos. Grant applications are accepted two times a year and LADF takes applicants through a three-month review cycle.

Dodgers.com/Grants



The College & Career Accelerator (CCA) is an initiative designed to expose high school students to college and career opportunities. The goal is to use the LADF brand to make college and career pathways exciting.

Dodgers.com/Education



LADF's Science of Baseball curriculum provides hands-on Science, Technology, Engineering and Mathematics (STEM) curriculum and programming to elementary and middle school teachers and students in Los Angeles. As part of LADF's continued commitment to STEM funding, this curriculum was developed through a grant to Science of Sport, to educate young people and spark curiosity in these subjects. Dodgers.com/STEM

# WAYS TO GIVE



Through online donations or gifts of stocks to LADF, fans can make a personal donation or donated in honor of a loved one.



Fans get to enjoy an intimate breakfast at Dodger Stadium while listening to Dodger Alumni recall historic moments on a panel moderated by Team Historian Mark Langill.



A star-studded event with private benefit concert on the famous Dodger Stadium field with Dodger players, coaches, blue carpet, and pre-show party and post-show food trucks.



In partnership with the Dodger spouses, fans purchase a chance to win autographed baseballs signed by current Dodger players, coaches, alumni and broadcasters.

# RUN

A run that features a breathtaking course in and around Dodger Stadium, a cool-down lap around the Dodger Stadium warning track, and guest appearances by Dodger Alumni! All runners receive a Dodgers tech t-shirt, finisher's medal, and limited-edition hobblehead!



Enjoy an all-access pass to Dodger Stadium with on-field experiences like hitting in the Dodgers batting cage to pitching in the Dodgers bullpen and more.



LADF hosts the 50/50 Raffle at every home game where 50% of the jackpot is awarded to the winner and the remaining 50% supports local organizations.



Fans celebrate special occasions by ordering personalized Ribbon Board Messages, displayed under the Left Field Dodger Vision screen during home games.

FOR MORE INFORMATION, VISIT DODGERS.COM/LADF

# MORE WAYS TO GIVE



Powered by the Los Dodgers Daily Training Academy, youth of all skill levels receive a oncein-a-lifetime experience at Dodger Stadium as they learn from elite coaches, prospects and alumni and enjoy special player appearances. A portion of the proceeds benefit LADF.



Throughout the season, Dodger fans can bid on special memorabilia and autographed items from current Dodger players, coaches, and legends online.



During Saturday and Sunday home games and select promotional nights, LADF hosts a Silent Auction featuring over 25 autographed memorabilia items up for bid and displayed outside the Vin Scully Press Box. Dodger fans can now bid from their seats using the MLB Ballpark App.

Fans may purchase the LADF Logo T-shirts and Vintage Bobbleheads throughout the season. Visit the Silent Auction table on the Club Level outside of Vin Scully's Pressbox or our new Centerfield kiosk



Fans can visit Dodgers.com/win to donate and enter LADF's online sweepstakes for a chance to win unique and one-of-a-kind experiences.



Fans can donate their car, truck, boat, or RV to support LADF.









FOR MORE INFORMATION, VISIT DODGERS.COM/LADF







# MEDIA INFORMATION



Dodger Pitchers Julio Urias and Victor Gonzalez take a selfie on World Series Media Day

# Communications Office: (323) 224-1301 Fax: (323) 224-1459



Senior Director. Public Relations (323) 224-1549 joej@ladodgers.com



JON CHAPPER Assistant Director **Public Relations** (323) 224-1589 ionc@ladodgers.com



JUAN DORADO Manager Public Relations (323) 224-1342 juand@ladodgers.com



STEVE BRENER PR Consultant (323) 224-1344 steveb@bzapr.com



ALLY SALVAGE Coordinator **Public Relations** (323) 224-1353 allys@ladodgers.com



MARK LANGILL Team Historian (323) 224-1539 markl@ladodgers.com



JON **SOOHOO** Team Photographer (323) 224-1499 jons@ladodgers.com

# 2021 Dodger Stadium Media Rules & Regulations

In conjunction with Major League Baseball, the Los Angeles Dodgers will adhere to the following media rules and regulations for all workouts and games at Dodger Stadium during the 2021 season. Please note that due to the unique circumstances surrounding the 2020 season, MLB has placed strict rules on access and limited the number of credentialed media for each workout/game. We thank you for your patience as we navigate these unprecedented times.

Health and Safety Screening/Protocols:

For the continued health and safety of all on-site at Dodger Stadium, please be aware of the following protocols:

- · Upon arrival at Gate A (Stadium Way and Vin Scully Avenue), Dodger Stadium staff will check your identification, ask if you're feeling well or have come in contact with anyone who is sick, and take your temperature.
- · A face covering will be required at all times while on site.

Only standard face coverings are acceptable. Bandanas, scarves, and other similar coverings are not acceptable. The Dodgers reserve the right to approve all face coverings, and to prohibit or disallow any face covering that the Dodgers deem to be unacceptable or inappropriate.

- Please maintain distancing and avoid congregating.
- · Hand sanitizers have been installed throughout the ballpark, and media is encouraged to please wash/sanitize hands frequently.
- •Please restrict your movement to your assigned work location, and only use designated restrooms.

### Access:

- · Media access will begin four (4) hours prior to game time. Media must leave the ballpark no later than 90 minutes following the conclusion of postgame interviews.
- Per MLB rules, access to the clubhouses, field, warning track, dugouts and dugout photo wells is prohibited.
- Media will be assigned a workspace on the Loge Level or a Field Level photo location. Club Level/Level 5 access will be restricted to Club employees with a Tier 1, 2 or 3 designation.
- Per MLB, media will not have direct access to any player, coach, trainer or uniformed personnel. Photographers on the Field Level should also avoid coming in close proximity to any uniformed personnel that approach their location.
- · Media is not permitted to roam the ballpark, and must remain in their assigned workspace for the duration of their time at the stadium.

# **Credentials:**

- · All media must apply for daily credentials for the 2021 season, previously issued BBWAA credentials and MLB credentials will not be honored.
- · Media must apply for credentials at least 24 hours in advance at credentials.mlb.com, and include information on coverage plans in the notes section. Day of game changes will not be permitted. For any questions on the application process, please contact Ally Salvage (AllyS@ladodgers.com).
- Upon credential approval, media will be prompted to agree updated credentials terms and conditions for the 2020 season.
- When picking up their first daily credential of 2021, media will have to sign Attachment E of the 2020 Release of Liability. Please be prepared with your own pen.

# Parking:

- Media parking is available in Lot F near the Dodger Executive Offices.
- · All media must wear an appropriate face covering during the entrance screening process and while walking through the parking lot to the doors of the stadium.

# Media Will Call/Entrance:

Media Will Call will be located at a marked ticket window outside of the Dodgers' Executive Offices adjacent to Lot D.

MEDIA INFORMATION

• After credential pickup, media will enter the stadium through the Loge Terrace, adjacent to Lot D. From there, media can proceed directly to their assigned locations on the Loge Level and photographers can utilize the escalators behind home plate to reach the Field Level. Inside access beyond Levels 2 (Field) and Level 4 (Loge) is prohibited.

# **Media Materials:**

- $\bullet \ All \ media \ information \ will \ be \ available \ online \ at \ mlbpressbox.com/lad, \ and \ will \ also \ be \ emailed \ to \ credential \ holders.$
- No printed information media materials will be available.

### Media Availabilities & Player/Manager/Staff Interviews:

- Daily media availabilities and Zoom information will be sent daily. Media is encouraged to follow @DodgersPR on Twitter for last-minute changes/updates.
- Pregame

Dave Roberts will speak to the media after the Dodgers BP session One Player will be made available via Zoom prior to Dodgers BP

Postgame

Dave Roberts will speak to the media 10 minutes after the final out is recorded The Dodgers' starting pitcher will be available after the game along with key contributors to the outcome

# **Zoom information:**

- Media availabilities will be linked to Dodgers.com/PressConference. The password is LAD2020.
- Availabilities will be conducted via Webinar and media is encouraged to utilize the "raise your hand" feature in order to be called on to ask a question.
- Zooms will be recorded and available on mlbpressbox.com/lad as well as in the Dodgers ShareFile.
- Media sessions at Dodger Stadium will be available to Zoom interview sessions will be available live each day via the Switch. The connect port is TW Cable Sports-1 LA, and all networks to courtesy Spectrum SportsNet LA.

### **Writing Press Guidelines:**

- Writing press will be assigned a location at the table top seats at Loge Level sections behind home plate, which include to monitors, power and speakers for press box announcements.
- Wireless internet access is available via the Dodgers WiFi
- The Press Box will be restricted to only Club employees with Tier 1, 2 or 3 access.

# **Photography Guidelines:**

- Photographers will be permitted on-site four (4) hours prior to first pitch and must leave the ballpark no later than one hour after the conclusion of the game.
- Dugout photo wells will not be accessible. Still photographers can shoot the workouts/game from any of the designated photo positions located on the Field Level, behind sections 23, 25 and 27 on the third base side and sections 20, 22, and 24 on the first base side. Seating assignments will be given upon arrival.
- Photographers must stay in their assigned location and may not roam without prior approval.
- Photographers will be able to transmit from workstation set up across the concourse from photo positions.
- Photographers must bring their own stools.
- Robotic and remote cameras are not allowed in the stadium at this time.
- At no point should a photographer enter the playing field, clubhouse, interview room or other restricted areas.
- Restrooms will be available across from sections 16 (first base side) and 17 (third base side).

### **Television Live Shots:**

- Depending on credential availability, television stations will be permitted to do live shots from the Loge Level. Assignments will be given upon arrival. Credentialed media may remain for the game, and must relocate to ADA seats at the back of their assigned section.
- TV trucks will park in Lot F, pick up credentials at media will call and proceed to the Loge Level via the Loge Terrace.
- Loge Level restrooms are available behind section 119.

#### **Media Dining:**

- No meal service will be available. Media may bring their own meals or leave the premises prior to first pitch to pick up, but please note that you will be subject to entrance procedures again should you leave the property.
- Bottled water, canned soft drinks and coffee will be provided.
- Food deliveries will not be permitted onto the Dodger Stadium property.

#### **Wireless Access Information:**

- Network: MLB-Press Password: Hom3Run!
- The public Dodgers WiFi network is also accessible throughout the stadium.



# Jaime Jarrín Hall of Fame Broadcaster

Jaime Jarrín, "the Spanish voice of the Dodgers" and one of the most recognizable voices in all of sports broadcasting, has been calling Dodger games since 1959, entering his 63rd season with the club in 2021. In 2018, the Hall of Famer became just the 12th Dodger to be added to the club's Ring of Honor, joining other franchise icons in having his name permanently affixed to Dodger Stadium.

Jarrín has called three perfect games (Sandy Koufax in 1965, Tom Browning in 1988 and Dennis Martinez in 1991) and 22 no-hitters, 30 World Series and 30 All-Star games during his

decorated career. In 1998, he was inducted into the National Baseball Hall of Fame in Cooperstown, NY as the recipient of the Ford C. Frick Award and became only the second Spanish-language announcer to achieve that honor, joining Buck Canel. In the 2005 book "Voices of Summer," Jarrín was named as baseball's all-time best Spanish-language broadcaster.

The Quito, Ecuador native began working for HCJB in his home country when he was 16 years old and went on to become the announcer for the National Congress of Ecuador, while studying philosophy, letters, journalism and broadcasting at Central University of Ecuador in Quito. Following his graduation, Jarrin hoped to continue his broadcasting career in the United States, arriving on June 24, 1955, and at the time, he had never seen a baseball game. His first experience with baseball was watching the Dodgers on a televised broadcast of the 1955 World Series against the Yankees, and he soon began attending minor league games in Los Angeles at Gilmore Field and Wrigley Field to learn the game. Jarrin was hired as an announcer at KWKW and soon after, the Dodgers moved to Los Angeles. Jarrin was given one year to prepare to become a baseball broadcaster by William Beaton, the station manager at KWKW.

During his first six years with the Dodgers, Jarrin and his partner would recreate games in the studio while listening to the English radio broadcast. Starting in 1965, Jarrin took the Dodgers' Spanish-language radio broadcast on the road, making every stop with the Dodgers, and rose to become the club's No.1 Spanish-language broadcaster in 1973. From 1962-84, Jarrin called nearly 4,000 games - spanning 22 seasons - without missing a contest, before the streak was broken in 1984, when he took charge of all the Spanish-language radio coverage and production for the Los Angeles Olympic Games. On August 23, 2009, Jarrin once again made history and served as the play-by-play announcer in the first-ever regular season, dedicated, Spanish-language telecast of a Dodger game. From 2015-2020, Jaime called games alongside his son Jorge, with the duo forming the only father-son broadcasting team in MLB Spanish-language radio.

Jarrín also worked on international news broadcasts including the funeral of President John F. Kennedy, Pope John Paul II's visit to the U.S. and several meetings between foreign leaders and Presidents Richard Nixon and Lyndon B. Johnson. He has called more than 30 world championship boxing title bouts for radio and TV stations in Latin America including the Thrilla in Manila between Muhammad Ali and Joe Frazier.

Jarrin received a star on the Hollywood Walk of Fame - dedicated in September 1998 – and is a member of both the California Broadcasters' Association Halls of Fame and the Southern California Sports Broadcasters' Association, which awarded him the organization's Vin Scully Lifetime Achievement Award in 2019. His other major honors include La Gran Cruz al Merito en El Grado de Comendador received in Ecuador in January 1992, being honored by the American Federation of Television and Radio Artists (AFTRA) Foundation with an AFTRA Media and Entertainment Excellence Award in 2011 and earning Hall of Fame recognition by the Associated Press Television-Radio Association (APTRA) in 2011. This past January, Jarrin was featured in the 2020 Rose Parade as an honored guest of the Pasadena Tournament of Roses, embodying the theme of "The Power of Hope."

Jarrín resides in San Marino and has two sons, Mauricio and Jorge. In memory of his late wife, Blanca, who passed away in 2019, the Jarrín Family launched The Jaime and Blanca Jarrín Foundation, which serves and supports charitable, educational and athletic programs in the Los Angeles area as well as internationally.



Joe Davis
Broadcaster

Joe Davis enters his sixth year as a member of the Dodger broadcast team on SportsNet LA. Davis, 33, has been calling play-by-play on Fox Sports' national coverage of pro and college football, Major League Baseball and college basketball since 2014 and continues to do so while in his role with the Dodgers.

Davis attended Beloit (Wis.) College, where he was a four-year letter winner and two-time captain of the school's football team, as well as earning a B.A. degree in

communications with a minor in journalism. During the football off-seasons, Davis assumed play-by-play duties for the school's athletic department, announcing baseball and men's and women's basketball games on local radio and television and served as the voice of Buccaneer spring sports for his final three years on campus before graduating in 2010.

Prior to his senior year of college, Davis secured a summer job with the Schaumburg Flyers baseball team of the independent Northern League, serving as the team's play-by-play voice and media relations director. He then moved on to the Montgomery (Ala.) Biscuits, the Double-A affiliate of the Tampa Bay Rays, and was named Southern League Broadcaster of the Year in 2012. While in Montgomery, Davis also worked for the Baylor Independent Sports Properties Network and Comcast Sports Southeast, where he called play-by-play for college football, basketball and baseball.

In July 2012, Davis made the jump to national television at the age of 24, joining ESPN as an announcer for college baseball, basketball, football, hockey and softball and also appeared in spot duty for Major League Baseball on ESPN radio.

Davis resides in South Pasadena with his wife Libby, daughter Charlotte and son Blake.



# Nomar Garciaparra Broadcaster

Nomar Garciaparra begins his eighth season behind the microphone for the Dodgers, serving as an analyst for SportsNet LA's game broadcast and pre-and-post game telecasts.

A native of Whittier, CA, and a graduate of Bellflower's St. John Bosco High School, Garciaparra played 14 seasons in the Major Leagues with the Red Sox, Cubs, Dodgers and A's, posting a .313 batting average with 229 home runs and 936 RBI. He was the AL Rookie

of the Year in 1997; American League batting champion in 1999 and 2000; National League Comeback Player of the Year with the Dodgers in 2006; a six-time MLB All-Star; and won a Silver Slugger Award.

Garciaparra attended Georgia Tech and was a first-round pick of the Red Sox in 1994. He made his MLB debut in 1996 and as a rookie with the Red Sox in 1997, Garciaparra hit 30 home runs and had 98 RBI, setting a MLB record for RBI by a leadoff hitter and most homers by a rookie shortstop.

Garciaparra played three seasons with the Dodgers in 2006-08, earning an All-Star selection at first base and helping the team reach the postseason in 2006. After playing with Oakland in 2009, Garciaparra signed a one-day contract with Boston in 2010 to retire as a member of the Red Sox. In 2014, Garciaparra was inducted into both the Boston Red Sox Hall of Fame and the Latino Baseball Hall of Fame in the Dominican Republic.

Following the end of his playing career, Garciaparra worked at ESPN, appearing on Baseball Tonight, MLB game telecasts as well as the network's coverage of the College World Series and the Little League World Series from 2011-13.

Garciaparra was a member of the 1992 U.S. Olympic baseball team and his wife, Olympian and World Cup soccer champion Mia Hamm, played on the 1996, 2000 and 2004 women's Olympic soccer team. The couple married in 2003, and have twin girls, Grace and Ava, and a son, Garrett. Both Garciaparra and Hamm are among the investors in Major League Soccer's Los Angeles FC.



# Orel Hershiser Broadcaster

Dodger great and Emmy Award-winning broadcaster Orel Hershiser enters his eighth season as a color commentator and analyst for the Dodgers on SportsNet LA.

Hershiser, who has been recognized by the Southern California Sports Broadcasters Association for his work as an analyst on both the game broadcast and the Dodgers' pre and post game telecasts, previously was behind the microphone at ESPN from 2006-13 as a color analyst for their Baseball Tonight, Sunday Night Baseball, College World Series and

Little League World Series programming.

The three-time All-Star right-hander played 18 seasons in the Majors, including 13 with the Dodgers, who he helped lead to a 1988 World Championship. That year, Hershiser led the National League in wins (23), innings (267), shutouts (8) and complete games (15) en route to a Cy Young Award, and set the all-time mark with a record 59 consecutive scoreless innings (Aug. 30-Sept. 28). He established his place in Dodger lore with a dominant 1988 Postseason, when he earned both NLCS and World Series MVP honors, and became the only player in history to win those honors in addition to the Cy Young Award in the same season. He later received both The Sporting News Pitcher of the Year and Sports Illustrated Sportsman of the Year awards for his brilliant 1988 season.

Hershiser attended and played baseball at Bowling Green (OH) State University and was drafted in the 17th round by the Dodgers in the 1979 Major League First-Year Player Draft. It was during a game in his rookie year of 1984, that Hershiser was nicknamed "Bulldog" in an effort by Dodgers Hall of Fame manager Tommy Lasorda to get Hershiser to adopt a tougher attitude on the mound.

After finishing his playing career with the Dodgers in 2000 and briefly working for the team, he joined the Rangers as a special assistant to General Manager John Hart in the fall of 2001. He was named the Rangers' pitching coach in 2002 and after the 2005 season he became Executive Director of the Rangers.

He has co-authored or authored two books: Out of the Blue and Between the Lines: Nine Things Baseball Taught Me About Life. Hershiser has two sons, Quinton and Jordan, and two stepchildren, Spencer and Sloane. He and his wife Dana reside in Las Vegas.



# Rick Monday Broadcaster

Former Dodger outfielder and two-time Major League All-Star, Rick Monday is in his 28th season as a Dodger broadcaster and 36th season overall with the organization, including eight as a player.

Monday, who joined the Dodgers' broadcast team in 1993, began his broadcasting career as a sports anchor on KTTV in Los Angeles in 1985, while also calling play-by-play and hosting the pregame show for Dodger games on DodgerVision and Z Channel. He was

nominated for an Emmy as host of the Dodgers' pregame show on KTTV's "Dodger Central" in 1988 and he earned an Emmy for Live Sports Coverage in 2001. Monday has also called games for the College World Series and the Padres.

A star at Arizona State University, Monday led the Sun Devils to the 1965 College World Series Championship and earned All-American and College Player of the Year honors before the Kansas City Athletics made him the first player ever selected in the Major League First-Year Player Draft in 1965. He was inducted into the ASU Hall of Fame in 1975 and the College Baseball Hall of Fame in 2016.

Monday made his Major League debut in 1966 and, after spending six seasons with the Athletics and five seasons with the Cubs, Monday came to the Dodgers as part of a five-player trade in 1977. He played eight seasons in L.A., and propelled the Dodgers to the 1981 World Series with a dramatic, game-winning home run in the winner-take-all Game 5 of the NLCS at Montreal. Overall, Monday compiled a .264 career batting average with 241 home runs and 775 RB in 19 big-league seasons, while helping the Dodgers win a World Championship in 1981 and three NL pennants (1977, 1978, 1981).

Monday and his wife, Barbaralee, who make regular visits to various veteran's hospitals throughout the year, reside in Vero Beach during the offseason.



# Tim Neverett Broadcaster

Tim Neverett enters his third season as a member of the Dodgers' broadcast team, and will continue to handle play-by-play duties for a select number of games on both television and radio.

Neverett previously served as the radio play-by-play voice of the Boston Red Sox for three seasons (2016-18) following a seven-year stint as the radio and television play-by-play announcer for the Pittsburgh Pirates. Before joining the Pirates, Neverett spent four years working for FSN Rocky Mountain, including as a studio host for Colorado Rockies

games during the 2008 season. He also served the network as a play-by-play announcer for Rockies games, college football, basketball, hockey, lacrosse, arena football, and track and field. In addition, Neverett hosted talk shows for both the nationally syndicated Sporting News Radio Network and ESPN 560 in Denver, Colorado, where he was named the 2005 Best Radio Sports-Talk Host by Westword magazine. Prior to his time in Denver, Neverett lived in Las Vegas, calling games on radio and TV for the Padres' and Dodgers' Triple-A teams as well as Las Vegas' International Hockey League team and the UNLV baseball and football teams. Neverett, who began his broadcasting career in 1985 with Pittsburgh's Double-A affiliate Nashua, also called baseball, softball, basketball, and soccer as well as hockey and skiing during four Olympic Games from 2002-2008.

Neverett played college baseball at Emerson College in Boston, and he and his wife Jessica have three sons: Matthew, Kyle and Drew.



# Charley Steiner Broadcaster

Five-time Emmy Award-winner and National Radio Hall of Famer Charley Steiner enters his 17th season as an announcer for the Dodgers, handling play-by-play duties for the club's radio broadcast on AM 570.

Before joining the Dodgers, Steiner broadcast three years for the New York Yankees on WCBS Radio and the YES Network. Prior to his seasons with the Yankees, Steiner spent 14 years at ESPN, where his responsibilities ranged from anchoring SportsCenter to working

play-by-play for Major League Baseball and Saturday Primetime Football. He served as SportsCenter's primary boxing reporter/analyst and also contributed to the Emmy and CableACE Award-winning Outside the Lines series. Steiner also called the 2006 and 2013 World Baseball Classics for XM Radio and MLB International, respectively, and broadcast MLB games live from seven different countries.

Steiner graduated from Bradley University, where the School of Sports Communication has been named in his honor. Currently there are 120 majors at the Steiner School, in radio and television broadcasting, journalism, production, direction, ethics, media relations, digital, and sales. Steiner, who was inducted into the Bradley's Sports Hall of Fame in 1995, also established the Charles H. Steiner Endowed Scholarship, which is given annually to Bradley broadcasting majors.

He began his professional broadcasting career in 1969 at WIRL Radio in Peoria, Illinois as a newscaster, and made career stops in Davenport, New Haven, Hartford and Cleveland before returning to his native New York, where he was the morning sportscaster on WOR radio, while serving as sports director for the RKO Radio Network. In addition, Steiner called the play-by-play for the USFL New Jersey Generals and, later, for the New York Jets on WABC radio.



# KIRSTEN WATSON Broadcaster

Kirsten Watson joins the Dodger broadcast team as a reporter and host, where she will contribute to SportsNet LA's game broadcasts and studio programming as well as preand postgame coverage on both television and radio.

Watson previously spent two years as a reporter and host with Spectrum SportsNet, appearing on pre-, post- and in-game broadcasts of the Los Angeles Lakers, Los Angeles Sparks and South Bay Lakers while also co-hosting the network's Lakeshow studio

program. She also currently serves as a producer for the National Football League, creating localized content for international markets, hosting its Game Recognize Game series and organizing international trips for NFL players for content and media opportunities to help grow the game globally. Watson also hosted Monday Night Football on Channel 5 in the UK, an international broadcast in partnership with NFL Network.

Following the completion of her Master's degree in broadcast from Columbia Journalism School, Watson was awarded the Stuart Scott Internship-Scholarship from the National Association of Black Journalists and ESPN, where she produced video packages for SportsCenter and NFL Live. Watson also earned her Bachelor's degree from Columbia and was a member of the school's volleyball team.



# Pepe Yñiguez Broadcaster

Pepe Yñiguez will celebrate his 25th season as a Dodger broadcaster after joining the club in 1997, and be reunited with longtime boothmates Jaime Jarrín and Fernando Valenzuela on both Spanish radio and television.

Yñiguez also previously hosted the Dodgers' pre and post-game shows, "Hablando con los Dodgers," in 1993 and covered select Spanish-language broadcasting assignments for the club in 1997 before joining the team full-time in 1999. Additionally, Yñiguez contributes to the Dodgers' Latino marketing and radio sales efforts in recording promotional ads for

Dodger sponsors that air on Univision America KTNQ 1020 AM.

Starting in 1992, Yñiguez broadcasted numerous events for FOX Sports International, including every World Series from 1997-2005. In 1997, he called the All-Star Game at Jacobs Field in Cleveland alongside Tito Fuentes and Dennis Martinez. He has also broadcasted the annual Caribbean Series.

From 1993-95, Yñiguez served as the color commentator for Los Angeles Raiders broadcasts. During past offseasons, he also hosted "Central Deportiva," a weekly sports talk show airing Sunday afternoons, on KWKW in Los Angeles.

Yñiguez resides with his wife Rafaela in La Habra, and has four kids, Edgar, Alenrry, Karissa and Jaquely.



# Fernando Valenzuela Broadcaster

Fernando Valenzuela, legendary Dodger and 17-year Major League veteran, enters his 19th season as a Dodger broadcaster and will join Jaime Jarrín and Pepe Yñiguez on the Spanish radio and telelvision simulcast.

In 17 big league seasons, Valenzuela compiled a 173-153 record and a 3.54 ERA with the Dodgers, Angels, Orioles, Phillies, Padres and Cardinals, earning six All-Star selections and tossing a no-hitter on June 29, 1990 against the Cardinals. The Sonora, Mexico native has

been inducted to numerous Hall of Fames, including the Hispanic Heritage Baseball Museum and Caribbean Baseball Hall of Fame.

Valenzuela was a late-season call-up in 1980, but his legend grew as the Dodgers' emergency starter on Opening Day, 1981, when he hurled a 2-0 shutout over the Houston Astros. Valenzuela won his first eight starts that season, including five shutouts and a rookie-record string of 35.0 consecutive scoreless innings, with his improbable success sparking "Fernandomania," as fans flocked to see him pitch – both home and road – and baffle hitters with his signature screwball. Valenzuela, who started the 1981 All-Star Game, became the first player in MLB history to be named Rookie of the Year and win a Cy Young Award in the same season, while leading the Dodgers to a World Championship.

Valenzuela supports the club's community and Latino initiatives, and as a result of his continued community involvement, the Reviving Baseball in Innercities Program (RBI) honored him with a Lifetime Achievement in 2007.

Valenzuela and his wife Linda reside in Los Angeles and have four children, Ricky, Fernando Jr., Linda and Maria Fernanda.



John Hartung
SPORTSNET LA



**Jerry Hairston Jr.**SPORTSNET LA



Ned Colletti SPORTSNET LA



**David Vassegh** AM 570/SNLA



Tim Cates AM 570

# MEDIA INFORMATION

Dodger E	Broadcast	ters Thr	ough T	he Years

ENG	LISH BROADCASTERS	SPANISH	I BROADCASTERS
Year	Broadcasters	Year	Broadcasters
1939-41	Red Barber, Al Helfer	1954-57	Buck Canel
1942	Red Barber, Alan Hale	1958	Rene Cardenas,
			Miguel Alonzo, Milt Nava
1943-47	Red Barber, Connie Desmond	1959-61	Rene Cardenas, Jaime Jarrin,
1948-49	Red Barber, Connie Desmond,		Miguel Alonzo
	Ernie Harwell	1962-72	Jose Garcia, Jaime Jarrin
1950-53	Red Barber, Connie Desmond,	1973-81	Jaime Jarrin, Rudy Hoyos
	Vin Scully	1982-89	Jaime Jarrin, Rene Cardenas
1954-55	Vin Scully, Connie Desmond,	1990	Jaime Jarrin, Rene Cardenas,
	Andre Baruch		Tito Rondon
1956	Vin Scully, Connie Desmond,	1991-97	Jaime Jarrin, Rene Cardenas
	Al Helfer, Jerry Doggett	1998	Jaime Jarrin, Rene Cardenas,
1957	Vin Scully, Al Helfer,		Pepe Yñiguez
	Jerry Doggett	1999-2002	Jaime Jarrin, Pepe Yñiguez
1958-76	Vin Scully, Jerry Doggett	2003-2009	Jaime Jarrin, Pepe Yñiguez,
1977-87	Vin Scully, Jerry Doggett,		Fernando Valenzuela
	Ross Porter	2010-2011	Jaime Jarrin, Pepe Yñiguez,
1988-93	Vin Scully, Don Drysdale,		Fernando Valenzuela, Manny Mota
	Ross Porter	2012-2020	Jaime Jarrin, Pepe Yñiguez,
1993-2004	Vin Scully, Ross Porter,		Fernando Valenzuela, Jorge Jarrin
	Rick Monday	2021-present	Jaime Jarrin, Pepe Yñiguez,
2005	Vin Scully, Rick Monday,		Fernando Valenzuela
	Charley Steiner, Al Downing		
	Steve Lyons		
2006-2008	Vin Scully, Rick Monday,		
	Charley Steiner, Steve Lyons,		
0000 0017	Jerry Reuss		
2009-2013	Vin Scully, Rick Monday, Steve Lyons		
0014.15	Charley Steiner, Eric Collins	. Iv. da Iv	
2014-15	Vin Scully, Rick Monday, Charley Steiner		
0010	Nomar Garciaparra, Orel Hershiser, Alar		
2016	Vin Scully, Rick Monday, Charley Steiner		
0017.10	Nomar Garciaparra, Orel Hershiser, Alar		
2017-18	Rick Monday, Charley Steiner, Joe Davis Alanna Rizzo, Nomar Garciaparra, Kevin		
2019-2020			
2019-2020	Rick Monday, Charley Steiner, Joe Davis		
2021 procent	Alanna Rizzo, Nomar Garciaparra, Tim N		
2021-present	Rick Monday, Charley Steiner, Joe Davis Nomar Garciaparra, Tim Neverett	, OLEI HEISHISEI,	
	Nomai Garciaparra, minineverett		

		Dodgers Ra	dio Netwo	ork		
Station	On Dial	City	Station	On Dial		City
KLAC	570	Los Angeles	KCAL*	1410	Riverside/	San Bernardino, CA
KTNQ*	1020	Los Angeles	KXTK	1280	San Luis Obis	oo/Santa Maria, CA
KMPC#+	1540	Los Angeles	WSTA	1340		St. Thomas, VI
KQTM-FM	101.7	Albuquerque, NM	KZER*	1250		Santa Barbara, CA
KHTY	970	Bakersfield, CA	KHTS	98.1/122	D	Santa Clarita, CA
KXTT*	94.9	Bakersfield, CA	KSBQ*	1480		Santa Maria, CA
KTBW*	104.5	Barstow, CA	KVEN	1450	\	/entura/Oxnard, CA
KBOV	1230	Bishop, CA	KOXR*	910	\	/entura/Oxnard, CA
KCBL	1340	Fresno, CA				
KYVA	1230	Gallup, NM				
KIKI	990	Honolulu, HI	* Spanish +	Selected G	ames # Korean	
KAVL	610	Lancaster/Palmdale, CA				
KXST	1140	Las Vegas, NV	All games r	nay be hear	rd on the Dodge	ers' radio home, AM
KKUU	103.9	Palm Springs, CA	570 LA SPO	RTS (Englis	h), Univision Ra	dio 1020 KTNQ AM
KPWK	1350	Riverside, CA	(Spanish) a	nd the Dod	gers Radio Netv	vork.

# **Dodgers Media Partners**

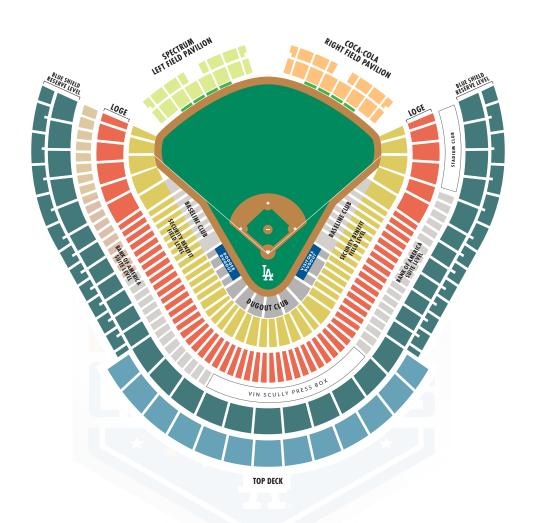








# **Dodger Stadium Seating Diagram**



# **Pre-Game Times At Dodger Stadium**

Game Time	12:10 p.m.	1:10 p.m.	6:10 p.m.	7:10 p.m.
Auto Gates Open	10:10 a.m.	11:10 a.m.	4:10 p.m.	5:10 p.m.
Stadium Gates Open	10:40 a.m.	11:40 a.m.	4:40 p.m.	5:40 p.m.
Dodger Batting Practice	9:20 a.m	10:20 a.m	3:20 p.m	4:20 p.m
	10:45 a.m.	11:45 a.m.	4:45 p.m.	5:45 p.m.
Visiting Batting Practice	10:46 a.m	11:46 a.m	4:46 p.m.	5:46 p.m
	11:25 a.m.	12:25 p.m.	5:25 p.m.	6:25 p.m.
First Pitch	12:10 p.m.	1:10 p.m.	6:10 p.m.	7:10 p.m.



# LOS ANGELES DODGERS 2021 HOME/AWAY SCHEDULE







					J	ULY
SUN	MON	TUES	WED	THUR	FRI	SAT
				WSH	WSH	WSF
WSH	MIA	MIA	MIA	MIA	ARI	AR
ARI		ALESTAR GAME 210 E 21			COL	COI
COL	SF	SF	SF	22 SF	COL	COI
COL	25	27 SF	28 SF	29 SF	30 ARI	31 AR







After the chase, after the comeback, after the celebration—they're back to do it again.

Bank of America is a proud partner of the Los Angeles Dodgers<sup>™</sup>, and as they go for another title in 2021, we're with this crew every step of the way.

