



# SAN DIEGO PADRES

» 2021 MEDIA GUIDE «

## WEVE GOTALL

# YOUR PET HEALTH BASES COVERED



NUTRITION



**VETERINARY** 



TRAINING







### **TABLE OF CONTENTS**

	ZUZI SAN DIEGO PAI	THES MEDIA GUIDE
LUB DIRECTORY	2	Reeves, James
Front Office		Rhame, Jacob
		Rivas, Webster
(ECUTIVES	5	Rosario, Eguy
Peter Seidler		Sawyer, Wynston
Ron Fowler		Snell, Blake
Erik Greupner	8	Stammen, Craig
A.J. Preller	9	Strahm, Matt
Executives		Tanielu, Nick
LACCUTIVES	10-17	Tatis Jr., Fernando
NAGER & STAFF	10	Thompson, Mason
Jayce Tingler	20.21	Valdez, Dauris
Coaching Staff	22.25	Weathers, Ryan
December Comment Ctaff	22-33	Weathers, nyari
Baseball Support Staff		Williams, Taylor
Baseball Advisors		Wilson, Steven
Baseball Operations/Research & Deve	elopment38	Wingenter, Trey
Player Health & Performance JC San Diego Health	39-40	
JC San Diego Health	41	HISTORY & RECORDS
		Padres Hall of Fame
21 SAN DIEGO PADRES	42	Padres Retired Numbers
Abrams, CJ	43	Padres in Cooperstown
Adams, Austin	44-45	Local Award Winners
Altavilla, Dan		Local Award Winners National League Award W
Avila, Pedro	48-49	Annual Standings & Home
Baez, Michel	50-51	San Diego Rainouts & Del
Burdi, Nick	52-53	Opening Day History
Burdi, Nick Camarena, Daniel	54-55	Annual Batting Totals
Campusano, Luis		Annual Batting Totals Annual Pitching Totals
Caratini, Victor		Annual Batting Leaders
Castillo, Ivan		Annual Pitching Leaders
Caetillo Iocá	62.62	Carper Ratting Leaders
Castillo, José Clevinger, Mike	UZ-U3	Career Batting Leaders Career Pitching Leaders
Crismatt, Nabil	04-0/	Single Secon Potting Leaders
		Single-Season Batting Lea
Cronenworth, Jake		Single-Season Pitching Le
Darvish, Yu	/3-//	Low-Hit Games
Diaz, Miguel Elliott, Ethan	/8-/9	Home Run History Single-Season Records
Elliott, Ethan	80	Single-Season Records
Espinoza, Anderson		Single-Game Records
Feigl, Brady	83-84	Single-Inning Records
ernandez, Juan	85	Doubleheader Records
Florimón, Pedro	86-87	Consecutive Records
ox, Mason	88	Rookie Records
Gore, MacKenzie		Batting Records by Position
Grisham, Trent	91-93	Relief Pitching Records
duerra, Javy	94-95	Last Time it Happened
lassell III, Robert	96	Padres in the Postseason.
Haynes, Jagger	97	Padres All-Time Roster
fill, Tim	98-99	
losmer, Eric		OPPONENTS
lumphreys, Jordan	106	All-Time Record vs. Oppor
ohnson, Chase	107_109	Annual Record vs. Oppon
ohnson, Pierce	100 111	
(otab Casulo		Opponents
Katoh, Gosuke	IIZ-113	SCOUTING AND DI AVED DE
Kela, Keone	114-116	SCOUTING AND PLAYER DE
(im, Ha-Seong (ivlehan, Patrick	11/-118	Player Development Staff
ivienan, Patrick	119-120	Minor League Award Winr
(nehr, Reiss		Padres Affiliate History &
amet, Dinelson		Dominican Summer Leagu
_ange, Justin		Padres Dominican Republ
_awson, Reggie	126-127	Spring Training All-Time Padres First-Rou
Leasher, AaronLeasher, Aaron	128	All-Time Padres First-Rou
Machado, Manny	129-134	2021 Padres Minor League
Marcano, Tucupita	135	
Markel, Parker	136-137	PETCO PARK
/lateo_lorge	138-139	Ground Rules
Mateo, Jorge Mears, Joshua	140	Park Information
Welancon, Mark	141_144	COVID-19 Vaccination Sup
Miller, Evan		Brown Is Back
Morejon, Adrian	140-140	Petco Park Firsts
viorejoti, Auridii	14/-148	
Musgrove, Joe	149-152	Petco Park Statues
Myers, Wil	153-158	DADDEO IN THE CO
Nix, Jacob		PADRES IN THE COMMUNIT
Nola, Austin	161-163	
Northcraft, Aaron	164-165	MEDIA
D'Grady, Brian	166-167	Padres Communications
Oña, Jorge	168	Media
Paddack, Chris	169-171	Broadcasters
Pagán, Emilio		Padres Content
Pham, Tommy	175 170	i dures content
Pomeranz, Drew	170-182	PETCO PARK SEATING CHA
Profar, Jurickson	102 106	. LIGO I AIM SEATING CHA
Ramirez, Nick		2021 REGULAR SEASON SCI
TIGITITI CZ, INICK	107-100	LUZI NEGULAN SEASUN SU

Reeves, James     189       Rhame, Jacob     190-191       Rivas, Webster     192-193       Rosario, Eguy     194       Sawyer, Wynston     195-196
Rhame, Jacob
Rosario, Eguy
Sawyer, Wynston195-196
Snell, Blake
Stammen, Craig202-205 Strahm Matt 206-208
Strahm, Matt
Tatis Jr., Fernando
Thompson, Mason
Walter, Byan.       218         Williams, Taylor.       219-220         Wilson, Steven       221
Williams, Taylor219-220
Wilson, Steven
•
HISTORY & RECORDS225
Padres Hall of Fame226-229 Padres Retired Numbers230
Local Award Winners232
National League Award Winners233-234
San Diego Rainouts & Delays238
Opening Day History238-242
Annual Batting Totals243
Annual Ratting Leaders 245-247
Padres in Cooperstown.       231         Local Award Winners.       232         National League Award Winners.       233-234         Annual Standings & Home Attendance.       235-238         San Diego Rainouts & Delays.       238         Opening Day History.       238-242         Annual Batting Totals.       243         Annual Pitching Totals       244         Annual Batting Leaders.       245-247         Annual Pitching Leaders.       248-250         Career Batting Leaders.       251
Career Batting Leaders251
Career Pitching Leaders
Single-Season Pitching Leaders254
Home Run History25/
Single-Game Records
Low-Fit Galfries         250-266           Home Run History         257           Single-Season Records         258-261           Single-Game Records         262-263           Single-Inning Records         264
Doubleheader Records
Rookie Records265-266
Rookie Records
Relief Pitching Records269
Relief Pitching Records
Padres All-Time Roster280-285
OPPONENTS 286
OPPONENTS         286           All-Time Record vs. Opponents         287           Annual Record vs. Opponents         288
Annual Record vs. Opponents288
Opponents289-292
SCOUTING AND PLAYER DEVELOPMENT293 Player Development Staff & Scouts294-300
Player Development Staff & Scouts
Minor League Award Winners
Dominican Summer League Padres305
Dominican Summer League Padres
Spring Training
307   308   309
PETCO PARK
Park Information
COVID-19 Vaccination Super Station345
Brown Is Back
Brown Is Back
PADRES IN THE COMMUNITY347-352
MEDIA353 Padres Communications354
Padres Communications
Media
Padres Content359
PETCO PARK SEATING CHART360
2021 REGULAR SEASON SCHEDULE361

### **FRONT OFFICE DIRECTORY**

# **PADRES**

PETCO PAR	K - 100 PARK BL	.VD SAN DIEGO, CA 92101	
SENIOR EXECUTIVES		BASEBALL OPERATIONS	
Executive Chairman	Peter Seidler	Vice President, Assistant General Manager	Fred Uhlman, Jr.
Vice Chairman	Ron Fowler	Vice President, Assistant General Manager  Vice President, Assistant General Manager	Josh Stein
Chief Executive Officer	Erik Greupner	Vice President, Assistant deneral Manager Vice President, Baseball Operations	Nick Ennis
President, Baseball Operations & General Manager	A.J. Preller	Senior Advisor to Baseball Operations	Trevor Hoffman
Senior Vice President, Ballpark Operations/General Manager Petco Park	Mark Guglielmo	Senior Advisor to the General Manager/Director, Player Personnel	Logan White
lenior Vice President, Business Administration & General Counsel	Caroline Perry	Special Assistant to the General Manager	Moises Alou
	,	,	
Senior Vice President, Community & Military Affairs	Tom Seidler	Special Assistant to the General Manager	James Keller
Senior Vice President, Corporate Partnerships	Sergio del Prado	Special Assistant to the General Manager	David Post
Senior Vice President, Marketing	Chris Connolly	Special Assistant, Baseball Operations	A.J. Ellis
Senior Vice President, People & Culture	Sara Greenspan	Senior Advisor, Scouting	Ron Rizzi
EXECUTIVE SUPPORT STAFF		Director, Baseball Information Services	Matt Klotsche
Executive Assistant to the Chairman	Toular Baitan	Director, Baseball Administration & Special Asst. to GM	Michaelene Courtis
Executive Assistant to the Chief Executive Officer	Taylor Peiton	Assistant Director, Baseball Operations	David Longley
xecutive Assistant to the Uniet Executive Utilicer	Virginia Schang	Advisor, Baseball Operations	Allen Craig
ACCOUNTING AND FINANCE		Advisor, Baseball Operations	Glenn Hoffman
fice President, Finance	Chris James	Advisor, Baseball Operations	Ian Kinsler
enior Financial Analyst	Kara Vermeulen	Advisor, Baseball Operations	Hideo Nomo
fanager, Accounting	Devin Carr	Advisor, Baseball Operations	Chan Ho Park
taff Accountant	Jessica Cullen		
		BASEBALL SYSTEMS AND RESEARCH & DEV	
taff Accountant, Accounts Payable	Hannah Rey	Special Assistant to the GM, Research & Development	David Cameron
taff Accountant, Accounts Receivable	Donna King	Director, Baseball Systems	Wells Oliver
oordinator, Purchasing & Diverse Business Partner	Doris Middleton	Director, Baseball Research & Development	Adam Esquer
BALLPARK MANAGEMENT		Director, Sports Science	Nathan Landau
ice President, Ballpark Operations	Ken Kawachi	Senior Developer, Baseball Systems	Garret Doe
enior Director, Security & Transportation	Kevin Dooley	Developer, Baseball Systems	Michael Vanger
irector, Field Operations	Mat Balough	Senior Analyst, Baseball Research & Development	Cody Zupnick
		Manager of Amateur Analysis, Baseball Research & Development	Layne Gross
irector, Event Operations	Christian Mua	Analyst, Baseball Research & Development	Jeremy Muesing
ssistant Director, Field Operations	Peter Hayes		
enior Manager, Event Operations	Samantha Freed	Analyst, Baseball Research & Development	Mario Paciuc
lanager, Event Operations	Kimberly Leth	MAJOR LEAGUE SUPPORT STAFF	
Manager, Security Operations	Lauren Sjursen	Director, Player & Staff Services	TJ Lasita
Manager, Security, Venue Operations & Compliance	Dawn Martinez-LaVetter	Manager, Clubhouse & Equipment	TJ Laidlaw
Supervisor, Ballpark Security	Hunter Green	Manager, Visiting Clubhouse	Spencer Dallin
Supervisor, Ballpark Security	Kevin Rene	Assistant Equipment Manager & Umpire Room Attendant	Tony Petricca
ssistant Groundskeeper	Andrew Faust	Major League Video Coordinator	Joe McAlpin
ssistant Groundskeeper	Robert Gladwell		Preston Mattingly
ssistant Groundskeeper	Alec Maddux	Coordinator, Major League Advance Scouting & Game Planning	0,
ssistant Groundskeeper	Dominic Quezada	Major League Interpreter - Japanese	Shingo Horie
ecurity Officer Lead	Silvestre Balistreri	Major League Interpreter - Korean	Leo Bae
ecurity Officer	David Cannon	Clubhouse Assistant - Home	James Bigler
		Clubhouse Assistant - Home	Josh Vernetti
ecurity Officer	Reginald Collins	Clubhouse Assistant – Home	Cole Flint
ecurity Officer	Rahim Gafor	Clubhouse Assistant - Home	Grant Muenchow
ecurity Officer	Josh Kucenic	Clubhouse Assistant - Home	Freddy Ochoa
ecurity Officer	William Rohde	MEDICAL AND PROMISE OFFI	
ecurity Officer	Michael Zbikowski	MEDICAL AND TRAINING STAFF	
BALLPARK FACILITIES MANAGEMENT		Director, Player Health & Performance	Don Tricker
enior Director, Facility Services	Randy McWilliams	Head Athletic Trainer	Mark Rogow
	John Cooper	Major League Physical Therapist	Scott Hacker
hief Engineer		Director, Strength & Conditioning	Dan Byrne
enior Facilities Engineer	Paul Currans	Major League Strength & Conditioning Coach	Jay Young
enior Facilities Engineer	Jose Garcia	Major League Assistant Athletic Trainer	Ben Fraser
enior Facilities Engineer	Steve Heimer	Major League Assistant Athletic Trainer	Ricky Huerta
acilities Engineer	Lamar Lane	Baseball Performance Dietician	Whitney Milano
acilities Engineer	Gene Leatherwood	Major League Massage Therapist	Atsushi Nakasone
acilities Engineer	Maria Lopez	Major League Massage Therapist	Yuji Nagahama
acilities Engineer	Miles Talmont	jg mossage morepor	raji riaganania
Facilities Engineer	Matthew Vela		
acilities Administrator	Becky Patlan		
ead Painter	Manny Sanchez		
***	. ,		

Jesse Gomez

Dali Lopez

Painter

Painter



# FRONT OFFICE DIRECTORY PLAYER DEVELOPMENT Serior Director, Player Development Serior 27

PLAYER DEVELOPMENT		CONTENT	
Senior Director, Player Development	Sam Geaney	Senior Director, Content	Nicky Patriarca
Director, Player Development	Ryley Westman	Manager, Content	Michael Alcaraz
Director, Pitching Development	Steve Lyons	Team Photographer	Matt Thomas
itching Coordinator	Eric Junge	Analyst, Multimedia	Bill Center
finor League Hitting Instructor	Oscar Benard		
finor League Infield Coordinator	Kevin Hooper	CORPORATE PARTNERSHIPS	
linor League Outfield & Baserunning Coordinator	Vinny Lopez	Vice President, Partnership Services	Eddie Quinn
		Director, Partnership Development	Alyssa Brown
linor League Catching Coordinator	Brian Whatley	Director, Partnership Development	Jeff Farmer
pecial Assistant, Player Development	Steve Finley	Director, Partnership Development	Ryan Thorvaldsen
fanager, Minor League Administration/Peoria Operations	Todd Stephenson	Manager, Partnership Development	Alec Arsht
Manager, Minor League Equipment & Clubhouse	Zach Nelson	Manager, Partnership Fulfillment	Kaitlynn Aguirre
Manager, Scouting and Player Development Video Operations	Ethan Dixon		
Minor League ATC Coordinator	Paul Porter	Manager, Partnership Services	Oskar Cadena
Minor League Medical Administration Coordinator	Iolo Tarantino	Manager, Partnership Services	Hunter Khaleghi
finor League Strength & Conditioning Coordinator	Fric Wood	Coordinator, Partnership Services	Katelyn Roth
		CREATIVE SERVICES	
Ainor League Assistant Strength & Conditioning Coordinator	Drew Heithoff		
Ninor League Physical Therapist	Aaron Wengertsman	Graphic Designer	Christopher Mora
finor League Physical Therapist	Taylor McWilliams	Graphic Designer	Alexa Nasland
finor League Equipment Assistant	Kyle Ross	ENTERTAINMENT, BROADCASTING, PRODUCTI	ON AND ADCHIVES
irector, Professional Development	Jason Amoroso		
Mental Skills Coach	Rosa Pou	Vice President, Broadcasting & Entertainment	Erik Meyer
Coordinator, International Player Development	Vicente Cafaro	Director, Game Day Presentation	Shannon Landers
		Senior Manager, Video Board Operations	Cole Gallagher
Coordinator, English Instruction	Kaitlyn Teske	Senior Manager, Scoreboard Operations	Jeff Praught
INTERNATIONAL OPERATIONS		Senior Motion Designer/Producer	Thomas Higdon
Director, International Operations	César Rizik	Manager, Production Engineer	Hendrik Jaehn
Director, Pacific Rim Operations	Acey Kohrogi	Manager, Archives	Sandy O'Toole
		Audio Engineer	Chace Espudo
Administrator, International Operations	Franklyn Peguero		
Administrative Assistant	Martina Pereyra	Videographer/Producer	Cristian Vaca
SCOUTING		Videographer/Producer	Randy Wesley
	ol : I/	INFORMATION TECHNOLOGY	,
fice President, International Scouting/Field Coordinator	Chris Kemp		
fice President, Pro Scouting	Pete DeYoung	Vice President, Information Technology	Ray Chan
Director, Amateur Scouting	Mark Conner	Manager, Information Technology	Oscar Castro
Assistant Scouting Director	Kurt Kemp	Network Administrator	Kris Peralta
National Crosschecker	Chip Lawrence	Senior Application Developer	Dan Lee
Scouting Crosschecker, Advisor to Baseball Operations	Luke Murton	Application Developer	Michael Kelly
nternational Crosschecker	Trevor Schumm	Systems & Telecom Administrator	Hector Ortega
		Desktop Support Specialist	Johnny Ibanez
nternational Crosschecker & Scouting Supervisor, Mexico	Bill McLaughlin		
Advisor, Amateur Scouting	Tim Adkins	Coordinator, Information Technology	Madison Taylor-Ha
Manager, Amateur Scouting	Sam Ray	LEGAL	
Manager, Pro Scouting & Minor League Operations	Brett Becker	Associate General Counsel & Baseball Operations Compliance Officer	Stephanie Wilka
Coordinator, Arizona Video Operations	Max Kraust	Associate General Counsel	Robert Swanton
Assistant, Player Development Technology & Video	Clinton Sewell		
	Olliton Contol	Paralegal	Anakaren Carrillo
BROADCASTERS		MARKETING	
Broadcaster	Jesse Agler	Senior Director, Marketing	Nicole Miller
Iroadcaster	Mark Grant		Darryl Mendoza
Broadcaster	Pedro Gutierrez	Director, Fan Engagement	
Proadcaster	Tony Gwynn Jr.	Supervisor, Fan Engagement & Entertainment	Jesi Perry
Broadcaster Broadcaster	Carlos Hernandez	PEOPLE & CULTURE	
		Director, Benefits & Risk Management	Joanne Bautista
troadcaster	Don Orsillo		Christina Hall
Iroadcaster	Eduardo Ortega	Director, People & Culture/Event Staff	
Iroadcaster	Bob Scanlan	Manager, Payroll	Jessica Anderson
DUOLUTAA ANALYTIAA		Manager, People & Culture	Noelle Mendoza
BUSINESS ANALYTICS		Specialist, Human Resources Information Systems	Pablo Vazquez
fice President, Business Strategy & Analytics	Scott Robish	Front Desk Receptionist	Monica Silva
Director, CRM & Data Strategy	Lisa Beno		
Senior Manager, Business Strategy & Analytics	Matt Sullivan	PUBLIC AFFAIRS	
Jusiness Analyst	Brendan Freeman	Vice President, Public Affairs	Diana Puetz
•		SPECIAL EVENTS	
COMMUNICATIONS			
ice President, Communications	Craig Hughner	Vice President, Special Events	Jaclyn Lash
enior Manager, Business Communications & Spanish Media Relations	Danny Sanchez	Senior Director, Special Events	Stephanie Grace
	Darren Feeney	Director, Special Events	Allie Asuncion
ienior Manager, Media Relations & Baseball Information	JP Nolan	Director, Special Events	Kristie Ewing
		Senior Manager, Special Events	Drew Gomes
ienior Manager, Media Relations & Baseball Information Manager, Media Relations & Baseball Information	31 Notari		
	31 Noturi		Paula Radali
Anager, Media Relations & Baseball Information  COMMUNITY RELATIONS	Connor Novak	Senior Manager, Special Events	Paula Badali
tanager, Media Relations & Baseball Information  COMMUNITY RELATIONS  enior Manager, Community Outreach & Padres Foundation	Connor Novak		Paula Badali Nicole Lucatuorto
danager, Media Relations & Baseball Information  COMMUNITY RELATIONS  enior Manager, Community Outreach & Padres Foundation  oordinator, Community Outreach		Senior Manager, Special Events Coordinator, Special Events	
Manager, Media Relations & Baseball Information	Connor Novak	Senior Manager, Special Events Coordinator, Special Events  SPORTS PROGRAMS	Nicole Lucatuorto
Ranager, Media Relations & Baseball Information  COMMUNITY RELATIONS  enior Manager, Community Outreach & Padres Foundation  oordinator, Community Outreach  CONCESSIONS & RETAIL	Connor Novak	Senior Manager, Special Events Coordinator, Special Events  SPORTS PROGRAMS  Vice President, Sports Programs	Nicole Lucatuorto  Bill Johnston
Alanager, Media Relations & Baseball Information  COMMUNITY RELATIONS  ienior Manager, Community Outreach & Padres Foundation coordinator, Community Outreach  CONCESSIONS & RETAIL  fice President, Hospitality	Connor Novak Sarah Wiggins	Senior Manager, Special Events Coordinator, Special Events  SPORTS PROGRAMS	Nicole Lucatuorto
danager, Media Relations & Baseball Information  COMMUNITY RELATIONS  enior Manager, Community Outreach & Padres Foundation  oordinator, Community Outreach	Connor Novak Sarah Wiggins Joshua Pell	Senior Manager, Special Events Coordinator, Special Events  SPORTS PROGRAMS  Vice President, Sports Programs	Nicole Lucatuorto  Bill Johnston

### FRONT OFFICE DIRECTORY

TICKET SALES	
Vice President, Ticket Sales & Membership Services	Curt Waugh
Director, Tourism & Corporate Events	Chelsea Dill
Sales Manager, Travel & Tourism	Melissa DiMartino
Coordinator, Sales Operations	Emily Evans
PREMIUM SALES	
Director, Premium, Membership & Suite Sales	Jeff Gould
Manager, Premium Sales	Wil Cannon
Manager, Premium Sales	Joe Galati
Manager, Premium Sales	Gerald Harris
Manager, Premium Sales	Aly Perna
Manager, Premium Sales	Connor Soicher
GROUP TICKETS AND HOSPITALI	ТҮ
Senior Manager, Group Tickets & Hospitality	Jenna Sain
Manager, Group Tickets & Hospitality	Anil Guerrero
Account Manager, Group Tickets & Hospitality	Ryan Eifler
Account Manager, Group Tickets & Hospitality	Logan Washburn
Senior Account Executive, Group Tickets & Hospitality	Brandon Drechsler
Account Executive, Group Tickets & Hospitality	Tara Black
Account Executive, Group Tickets & Hospitality	Derek Pharis
Account Executive, Group Tickets & Hospitality	Lizzy Tardieu
MEMBERSHIP DEVELOPMENT	
Senior Manager, Membership Development	Carter Motley
Manager, Inside Sales	Meagan McCreery
Senior Account Executive & Team Lead, Membership Development	Jack Spohn
Account Executive, Membership Development	Conor Bierfeldt
Account Executive, Membership Development	Ryan Crawford
Account Executive, Membership Development	Ryan Fedde
Account Executive, Membership Development	Josh Kracoff
Account Executive, Membership Development	Adrian Sadighi
Account Executive, Membership Development	Graydon V. Todd
Account Executive, Membership Development	Jack Tovey
Inside Sales Representative	Karina Boites
Inside Sales Representative	Devon Edwards
Inside Sales Representative	Keegan Forbes
Inside Sales Representative	Lorena Miranda

MEMBERSHIP SERVIC	ES
Senior Director, Membership Services	Sindi Edelstein
Senior Manager, Membership Services	Steve Carter
Manager, Premium & Business Services	Marisa Kezirian
Manager, Membership Services	Abby Kremin
Senior Account Specialist, Membership Services	Ashley Guifoyle
Senior Account Specialist, Membership Services	Hans Hodvil
Senior Account Specialist, Membership Services	Erin Miley
Account Specialist, Premium & Business Services	Will Grant
Account Specialist, Premium & Business Services	Sean Horan
Account Specialist, Premium & Business Services	Troy Jurney
Account Specialist, Membership Services	Jacob Hanzlik
Account Specialist, Membership Services	Sami Neel
Account Specialist, Membership Services	Briana Vega
Account Specialist, Membership Services	Jordan Goulet
Account Specialist, Membership Services	Natalie Quijada
TICKET OPERATION	s
Senior Director, Ticket Operations	Jim Kiersnowski
Director, Ticket Operations	Gabriel Kunde
Director, Ticket Systems	Ellen Lopresti
Manager, Box Office & Ticket Operations	Emily Gross
Coordinator, Ticket Systems	Hannah Wells

COMMUNICATIONS DEPARTMENT Darren Feeney/JP Nolan - Editors Alexa Leicht, Christopher Mora - Graphic Designers

DESIGN/EDITORIAL ASSISTANCE
Craig Hughner
Danny Sanchez
Tom Seidler
Bill Center
Jesse Agler

Inside Sales Representative

INTERIOR PHOTOGRAPHY Matt Thomas

Andy Hayt Scott Wachter

Zach Reyes

STATISTICS MLB Baseball Information System Elias Sports Bureau Stats LLC Baseball-Reference.com MiLB.com Fangraphs Retrosheet.org (Dave Smith)

The information contained within the 2021 San Diego Padres Media Guide is accurate as of March 24, 2021. It is intended for use by accredited media members. Those desiring to use this information for commercial purposes must contact the Padres Media Relations Department at (619) 795-5265.

FOR MORE INFORMATION ABOUT THE PADRES VISIT: www.padres.com/friarwire www.padres.com/friarwire www.padres.beisbol.com www.tacebook.com/padres www.witter.com/padres www.twitter.com/lospadres











# 

### **OWNERSHIP**



### **PETER SEIDLER**

CHAIRMAN

Peter Seidler is the Chairman of the San Diego Padres and the lead investor in the ballclub. Within the Padres long term strategy, the ownership group maintains a continued belief in three core commitments: (1) building a consistently exciting, championship-caliber team primarily through homegrown players, (2) providing a best-in-class, fan-friendly experience at Petco Park and (3) making a substantial, positive and lasting impact on the greater San Diego community.

Seidler is a founder and Managing Partner of Seidler Equity Partners ("SEP"), a family-oriented private equity fund that provides capital and management support to growing entrepreneurial companies across the United States and Australia. SEP was established in 1992 and manages equity capital with a market value of approximately \$3 billion. SEP has backed proven entrepreneurs with strategic support and equity capital in a variety of industries, including

health/fitness, advertising, scuba diving/recreation, printing equipment, children's clothing and automotive products. The firm's philosophy is to apply a long-term and patient-strategic approach in helping entrepreneurs and the companies they have founded and built continue on a path of success, job creation and excellence. In 2018, SEP (in partnership with Major League Baseball and the Seidler family) acquired Rawlings Sporting Goods Company Inc. Seidler currently sits on Major League Baseball's Ownership Committee and Investment Committee.

In 2017, in collaboration with San Diego's political, business and philanthropic leaders, Peter formed a "Tuesday Group" that meets weekly to address San Diego's homeless problem. The primary aspect of the Tuesday Group is to help the most vulnerable segments of the homeless population. His efforts to push San Diego to "best practices" on homelessness resulted in recognition as the 2017 San Diego Public Official of the Year by the Building Owners and Managers Association, the 2017 San Diego Nice Guy of the Year, the National Conflict Resolution Center 30th Annual Peacemaker Award (2018), the 2018 San Diego Chamber of Commerce Award for Regional Collaboration, and the 2018 San Diego Downtown Partnership Founder Award. In 2019, Peter joined the board of directors at VVSD and was one of two private citizens added to "Leadership Council" on San Diego's Homelessness Reduction Plan.

As a two-time cancer survivor (Non-Hodgkin's Lymphoma), Peter and his wife, Sheel, focus their philanthropic activities on health and medical matters, particularly on children impacted by homelessness. They support numerous charities, including The Juvenile Diabetes Research Foundation, The American Cancer Society, Home Start (San Diego's charity targeting the prevention of child abuse) and various health and wellness initiatives at The Mayo Clinic in Rochester, Minn. Peter is a significant donor and a founding member of the Stand Up To Cancer Legacy Endowment Circle and a primary donor to the Lucky Duck Foundation (San Diego's leading homelessness charity). Seidler is a member of the Board of Trustees and chairs the Student Affairs Committee at The University of San Diego and is also a member of the Board of Trustees at Sanford Burnham Prebys Medical Discovery Institute (SBP), an independent nonprofit medical research organization in La Jolla, CA.

Seidler earned a bachelor's degree in commerce from the University of Virginia and a Master of Business Administration from the University of California, Los Angeles.



### **OWNERSHIP**





### **RON FOWLER**

VICE CHAIRMAN

Ron Fowler is the Vice Chairman and co-owner of the San Diego Padres and the Chairman & CEO of Liquid Investments. He is a principal and board member of Columbia Distributing in Oregon and Washington. Recognized as a beverage industry leader, Ron has chaired or been a member of numerous corporate and association boards over the past 50 years.

Ron is currently a member of Major League Baseball's (MLB/MLBPA) Pension & Benefits Committee, Labor Policy Committee, and PDL Governance Committee.

Ron's special interest is higher education. In 2016, Ron and his wife, Alexis, contributed \$25 million to an endowment for the benefit of San Diego State University's (SDSU) College of Business. Additionally, he was the primary financial contributor and chaired the successful campaign to

create the Entrepreneurial Management Center at SDSU and served as the first chairman of its board of governors. He is chairman emeritus of the SDSU Campanile Foundation and past chairman of the SDSU President's Advisory Board. In 2005, Ron received an honorary doctorate from SDSU. Ron presently serves as Chair of the newly formed Innovation District Advisory Group which provides input and expertise surrounding the Mission Valley development of innovation district projects and partnerships.

Ron served on the University of San Diego's (USD) Board of Trustees from 1996 – 2016, was Board Chair for the last six years, and was awarded Chair Emeritus in 2016. Ron and Alexis recently contributed funds used to establish the annual Fowler Business Concept Challenge and the Fowler Global Social Innovation Challenge. Ron is also actively involved with his alma mater, the University of St. Thomas (UST) in Minnesota. In 2008 UST awarded Ron the John F. Cade Award in Entrepreneurship. And in 2014, he received the Distinguished Alumnus Award.

An avid sports enthusiast, Ron is chairman emeritus of the San Diego Sports Association. From 1987-1991, he was the Owner/Managing General Partner of the San Diego Sockers professional soccer team. In 1991, he was recognized as "San Diego Sports Businessman of the Year." He chaired the Mayor's Task Force on Padres Planning, helping deliver a new ballpark for San Diego. He was the founding chair of the San Diego International Sports Council and also chaired the San Diego Super Bowl Task Force and the 2003 Super Bowl Host Committee. Ron's efforts were instrumental in San Diego being awarded the 2016 Major League Baseball All-Star game.

Ron has been recognized many times for his leadership roles in athletics, entrepreneurship, and community service. In recent years, he received the first Chairman's Award from the San Diego County Board of Supervisors. He was named Herb Klein Civic Leadership Honoree by the Regional EDC, received the Downtown San Diego Partnership's Alonzo Award and was Big Brothers/Big Sisters of San Diego County's Person of the Year. In 2013, he was honored with the Guthrie Award by the Huntington's Disease Society of America. The San Diego Hall of Champions named him "Sportsman of the Year" and his generosity led to the construction of Fowler Park, the 1,700-seat ballpark on the campus of USD. In 2015, Ron was honored by the San Diego Chamber of Commerce with the Herb Klein Spirit of San Diego Award. In 2018, the Hall of Champions' annual Community Champion Award was renamed the Ron Fowler Community Champion Award in honor of Ron's "unending generosity to San Diego, the Hall and its community programs."

Ron and his wife, Alexis, are the parents of five children and grandparents of three girls and a boy.





### **ERIK GREUPNER**

CHIEF EXECUTIVE OFFICER

Erik Greupner was promoted to his current post of chief executive officer in February 2021. Greupner oversees the Padres' business operations and leads the growth and development of the Padres' business and culture. 2021 marks his 11th season in San Diego after joining the club in December 2010.

Prior to assuming the role of CEO, Greupner served as president of business operations from December 2018 through December 2020 and chief operating officer from November 2016 to November 2018. While serving in those posts, he led the club's successful effort to secure the development rights for a transformational multi-use real estate project on Tailgate lot, guided the club through the COVID-19 pandemic and oversaw the team's business operations, including all revenue generation. Under Greupner's leadership, the Padres set sponsorship, group ticketing.

single game, opening series and non-baseball event revenue and attendance records. Additionally, Petco Park was renovated and improved while earning USA Today's ranking as the No. 1 ballpark in Major League Baseball. During this time, the Padres also positively impacted the San Diego community through supporting racial justice efforts and frontline workers during the pandemic, including launching California's first COVID-19 super vaccination site at Petco Park.

Greupner served in various roles for the Padres from December 2010 to November 2016. During this time, he led the lobbying efforts and negotiations that resulted in the Padres amending its lease with the City of San Diego to significantly increase the number of non-baseball events at Petco Park and create a positive economic impact on the City. Greupner also led the negotiations of a new long-term lease and construction of the Padres' new Spring Training facility and renovated stadium in Peoria, Arizona. Finally, Greupner's efforts during this time were instrumental in securing the 2016 Major League Baseball All-Star Game in San Diego.

Prior to joining the Padres, Greupner worked as a corporate and transactional attorney with the international law firm Gibson, Dunn & Crutcher LLP. While at Gibson Dunn, he advised senior management of public and private companies in general corporate matters, acquirers and targets in mergers and acquisitions transactions, and institutional investors and fund sponsors in the formation and operation of private investment funds.

Prior to his time with Gibson Dunn, Greupner worked in sales management roles with Goldman Sachs & Company, Scudder Weisel Capital, LLC and Life Time Fitness.

Greupner earned his Juris Doctor degree magna cum laude from the University of San Diego School of Law, where he was a member of the Order of the Coif. He served as a judicial intern for the Honorable M. Margaret McKeown, U.S. Court of Appeals, Ninth Circuit.

A native of Minneapolis, Minn., Greupner graduated cum laude from Wheaton College, Illinois with a Bachelor of Arts degree in philosophy and communications. He currently serves as the Chairman of the advisory board of trustees of Rady Children's Hospital Foundation and on the board of directors of the San Diego Regional Chamber of Commerce. He and his wife, Laura, have a son, Thomas, and two daughters, Ella and Kate.



# \$

### **EXECUTIVES**



### **A.J. PRELLER**

PRESIDENT OF BASEBALL OPERATIONS & GENERAL MANAGER

A.J. Preller was promoted to his current position of president of baseball operations and general manager in February 2021. He originally joined the Padres as executive vice president/general manager on August 6, 2014. Under his leadership, the Padres ended a 14-year postseason drought in 2020 with a 37-23 (.617) regular season record, their best winning percentage in club history. After finishing the season with the second-best record in the National League, the Padres defeated the St. Louis Cardinals in the NL Wild Card Series, their first postseason series win since 1998 and the first postseason series win at Petco Park.

Over his tenure, Preller has overseen the acquisition of a significant level of talent through various channels. He signed marquee free agents, including Manny Machado, Eric Hosmer and Drew Pomeranz. Across multiple years, he executed trades netting a talent haul of

Fernando Tatis Jr., Yu Darvish, Blake Snell, Mike Clevinger, Wil Myers, Trent Grisham, Chris Paddack, Tommy Pham, Joe Musgrove, Josh Naylor, Austin Nola and Jake Cronenworth. Along with the professional scouting group, Preller mined the waiver wire and minor league free agency to find key bullpen pieces in Kirby Yates, Brad Hand and Craig Stammen. Under his direction, the amateur scouting department has drafted several consensus top prospects, including MacKenzie Gore, C.J. Abrams, Luis Campusano, Ryan Weathers, Cal Quantrill, Cole Wilcox, Hudson Head and Robert Hassell, while the international scouting staff signed Adrian Morejon, Luis Patino, Gabriel Arias, Michel Baez, Jorge Ona, Reginald Preciado, Ismael Mena and Tucupita Marcano.

While constructing a winning Major League roster, Preller has also strengthened and preserved the club's farm system, earning a Top 3 ranking in each of the last three seasons (2019-21). The Padres enter the 2021 season with the most Top 100 prospects (7) according to Baseball America and made history in 2019 with a record-breaking 10 players on MLB Pipeline's Top 100 Prospects list (574 points).

Prior to his time in San Diego, Preller served as assistant general manager of the Texas Rangers, overseeing the player development and scouting departments and serving as a key advisor on all player acquisitions. Over 10 years in Texas, Preller was integral to the Rangers' efforts to upgrade the talent level throughout the system, playing an instrumental role in the club's consecutive World Series appearances in 2010-11, as well as in the construction and organization of the Rangers' development program in the Dominican Republic. From 2010-13, he served as a senior director of player personnel, overseeing professional, international and amateur scouting.

Before joining the Rangers, Preller spent three years in the baseball operations department of the Los Angeles Dodgers, working with the professional, amateur and international scouting departments. He also was heavily involved in salary arbitration work for the Dodgers.

A native of Huntington Station, N.Y., Preller graduated Summa Cum Laude from Cornell University in 1999. He began his baseball career with an internship for the Philadelphia Phillies before taking a position with the Arizona Fall League where he worked under Hall of Famer Frank Robinson, whom he later joined at Major League Baseball for two years, aiding Robinson in several areas and working closely with the Labor Relations Department on salary arbitration issues.





### **CHRIS CONNOLLY**

SENIOR VICE PRESIDENT, MARKETING

Chris Connolly joined the Padres in February 2021 as Senior Vice President, Marketing. In his new role with the organization, Connolly oversees all aspects of the Padres marketing, content, broadcast, entertainment and fan engagement.

Prior to joining the Padres, Connolly spent 12 years working for Disney in a variety of roles throughout his tenure. Most recently, he led Consumer Marketing for the Disneyland Resort where he was instrumental in leading the successful launches of Star Wars Galaxy's Edge in 2019 and the Pixar Fest celebration in 2018. Other notable accomplishments include driving merchandise and food revenue to record levels through dedicated social media campaigns, developing marketing strategies for the Annual Passholder program, and cultivating mutually beneficial partnerships with local hotels, organizations, and corporate partners.

Additionally, Connolly held the title of Sr. Vice President of Consumer Marketing for Disney Consumer Products from 2012-16 where he spearheaded the retail, product development and marketing initiatives behind the highly successful Frozen franchise and the popular Disney Princess brand. Upon first joining Disney in 2009, Connolly served as the Sr. Vice President of Marketing Worldwide for Walt Disney Studios, which saw him lead the Home Entertainment consumer marketing and creative services team responsible for Disney, Pixar, ABC, and Disney Channel DVD/Blu-Ray assets.

A native of Southern California, Connolly has also held the titles of President of the Big Idea Marketing Group, LLC. and Vice President of Worldwide Marketing for Hasbro during his career. The University of California, Los Angeles alum also serves as a guest lecturer at both UCLA and USC for their MBA programs on Leadership, Marketing and Innovation, and is a Member of the Board of Directors for Hands Together, a Haitian relief organization. Connolly and his wife Denise, a San Diego native, have two daughters: Olivia and Caroline.



### **SERGIO DEL PRADO**

SENIOR VICE PRESIDENT, CORPORATE PARTNERSHIPS

Sergio del Prado enters his seventh season with the Padres after joining the club in June 2015 as vice president, corporate partnerships, a role in which he oversees corporate sponsorship sales and service. During his tenure in San Diego, corporate partnerships has seen revenue growth in each of the last five seasons (2015-19). del Prado has also worked with partners to enhance fan experience with ballpark destinations and fan amenities such as the Petco Barkyard (sports first pet suites), Compass Premier Club, Ballast Point Craft Pier, Budweiser Loft, Gallagher Square, Southwest Airlines Party's at the Park, Callaway's Links at Petco Park, and Toyota Beach.

del Prado came to San Diego from Los Angeles, where he spent nine seasons with the Dodgers prior to starting his own sports marketing consulting business, del Prado Group Sports

Marketing Consulting. With the Dodgers, del Prado most recently served as vice president, sales, overseeing ticket sales, sponsorship sales and service, Spanish broadcast sales and service and premium sales and service. Prior to joining the Dodgers, del Prado spent two years as general manager of the Los Angeles Galaxy soccer team. Under his watch, the team led Major League Soccer in attendance and sponsorship revenue, while playing for the MLS Cup.

del Prado previously worked with the Women's World Cup and spent nine years with the Los Angeles Kings of the National Hockey League, ultimately serving as director of marketing and corporate sales.

Born in Havana, Cuba, Del Prado earned a Bachelor of Science degree in business administration from California State University, Long Beach. He and his wife, Leslie, have two children: Monica and Eric.





### **SARA GREENSPAN**

SENIOR VICE PRESIDENT. PEOPLE & CULTURE

Sara Greenspan was promoted to her current position of Senior Vice President, People & Culture in February 2021. She originally joined the Padres as Director of Human Resources in May 2012. 2021 marks her 10th season as the head of human resources for the Padres. Greenspan is responsible for developing and implementing the overall human capital strategy, including organizational and leadership development, culture development, talent acquisition, DE&I initiatives, compensation, benefits, risk management, payroll and labor relations.

Greenspan brings 20 plus years of human resources experience to her role. She has held leadership roles at large organizations such as Pepsi Bottling Group, Kyocera America, and Yum Brands! -KFC.

Greenspan serves on the Executive Committee of the Board of Directors of Boys and Girls Club of Greater San Diego and as an advisor on the USD Employer Advisory Board. She holds a bachelor's degree from Northeastern University in Boston, MA, a Senior Professional in Human Resources (SPHR) and SHRM-SCP certification, a certificate of human resources from U.C. San Diego, and a Lean Six Sigma Green Belt from SDSU. Greenspan and her husband, Mike, reside in Scripps Ranch with their three children: Gavin, Amelia and Stella.

# SE T SS VI SS O

### **MARK GUGLIELMO**

SENIOR VICE PRESIDENT, BALLPARK OPERATIONS/GM - PETCO PARK

The longest tenured employee with the Padres, Mark Guglielmo enters his 36th and final season in San Diego. He was promoted to his current role in December 2016, after serving as vice president, ballpark operations/general manager, Petco Park since November 2010. Until his scheduled retirement in April 2021, Guglielmo is responsible for all facility management and event operations at Petco Park, while also overseeing engineering, building maintenance and repairs, cleaning and janitorial services, playing field and exterior landscape maintenance, broadcast and transmission operations, guest services, ticket operations, security and transportation and capital projects.

Guglielmo has overseen the organization's major capital projects over the last seven years, including the Cutwater Coronado Club, Gallagher Chairman's Club, Compass Premier Club, Toyota Beach, Petco Park's LED sports lighting retrofit and steel restoration, right- and left- field group space renovations and corresponding outfield fence realignment, and the Padres Hall of Fame.

Guglielmo joined the Padres in 1985 as scoreboard supervisor. He was named director of video operations and special projects in 1988 and director of stadium operations in 1995.

Guglielmo earned a Business Administration degree from the University of Redlands and studied communications at the University of California, San Diego. He resides in the Mission Hills area of San Diego with his wife, Chris. He has three grown children, Meghan, Mallory and Dominic, and four grandchildren who are avid Padres fans.



### **CAROLINE PERRY**

SENIOR VICE PRESIDENT, BUSINESS ADMINISTRATION & GENERAL COUNSEL

Caroline Perry was promoted to her current position of senior vice president, business administration and general counsel in January 2021. The 2021 season marks her 11th with the Padres after originally joining the club in April 2011. In her current role, Perry oversees the Padres' accounting department, legal department and public affairs.

Perry has been involved in many large-scale projects for the Padres, including the Padres' development project at Tailgate Park, negotiations with the City of San Diego surrounding the All-Star Game and the management of Petco Park and the sale of the team to the current ownership group in 2012.

Prior to joining the Padres, Perry worked as a corporate attorney for Davis Polk & Wardwell LLP in the Bay Area and Cravath Swaine & Moore LLP in New York, where she focused primarily on corporate finance and general corporate matters. Prior to graduating from law school, Perry was an account management associate at BlackRock, the world's largest asset manager.

A native of San Diego, Perry graduated with honors from Stanford University with a Bachelor of Arts degree in Human Biology. Perry earned her law degree from Columbia University, where she was a James Kent scholar and managing editor of the Columbia Business Law Review. She serves as the board chair for the New Children's Museum and on the board of directors of Make-a-Wish, the California Lawyers Foundation and the Association of Corporate Counsel. Perry and her husband, Adam, live in La Jolla with their two daughters, Adeline and Amelia.



### **TOM SEIDLER**

SENIOR VICE PRESIDENT COMMUNITY & MILITARY AFFAIRS

Tom Seidler enters his 31st season in professional baseball, his ninth with the Padres and seventh as senior vice president, community and military affairs, a role in which he oversees the club's community relations and military outreach efforts, as well as Hispanic community engagement. Seidler oversaw the launch of the Padres Volunteer Team, a regional volunteer force created to give back to the greater San Diego area. In six years, the Volunteer Team has engaged over 6,000 members of the community and provided over 30,000 volunteer hours and \$800,000 of value to local non-profits. During the COVID-19 pandemic in 2020, Seidler oversaw Padres efforts in support of front-line workers and combating food insecurity and expanded club efforts in support of diversity and equity. In 2016, the Padres joined forces with an existing local fundraiser to create Padres Pedal the Cause, the largest local athletic fundraiser in San Diego, supporting more than 30 collaborative cancer research projects to date. Over the last seven

years, Padres Pedal the Cause has raised more than \$13,000,000 for cancer research and freatment centers in San Diego. As President of the Padres Foundation, Seidler managed a series of 50th Anniversary community projects in 2019, 'Padres Thank SD', the biggest single-year charitable initiative for the franchise.

Prior to joining the Padres, Seidler owned and/or operated minor league baseball clubs. His final stint was as President of the Visalia Rawhide (California League). Under Seidler's leadership, the Rawhide went from having the lowest attendance among all 120 full-season minor league teams to breaking a 62-year-old attendance record in 2009, the first of four consecutive years of all-time record attendance. Seidler was twice named Executive of the Year in the California League. He previously held management roles with pro baseball teams in Port St. Lucie, Kissimmee, Great Falls, Stockton, and Caracas, Venezuela.

Seidler earned a Bachelor of Arts degree from the University of Notre Dame and a Master of Business Administration from the Owen School at Vanderbilt University. He currently serves on the board of directors of Padres Pedal the Cause and the San Diego Regional Economic Development Corporation.



### **RAY CHAN**

VICE PRESIDENT, INFORMATION TECHNOLOGY

Ray Chan enters his 10th season with the San Diego Padres and his fourth as vice president, information technology. Chan originally joined the Padres in January 2011 as director, information technology. In his current role, Chan is responsible for overseeing all areas of information technology for the Padres and Petco Park, including the organization's technology strategy and budget. He manages a team that maintains, administers, and secures all aspects of the network/server infrastructure within Petco Park, the team's Spring Training facility in Peoria, Ariz., and the organization's Dominican Republic Academy.

Chan's prior experience includes more than 15 years in the technology field for organizations including Enterprise Partners Venture Capital, Pepsi Bottling Group, ideaEDGE Ventures, Gateway Computers, Wells Fargo Bank and Alvarado Medical Center.

Since joining the Padres, Chan has overseen a full network infrastructure overhaul, implementation of a venue-wide DAS/Wi-Fi system and VOIP telecom system upgrade. Additional projects over the past five years include company-wide migration to Microsoft Office 365, Corporate Cybersecurity program, full server farm virtualization, Mitel telephone integration, POS loyalty program, mobile device management system and iBeacon rollout. Ray sits on the board of Computers 2 San Diego Kids. He and his wife. Christine, have three children: Phoebe. Emily and Ruby.



### **CRAIG HUGHNER**

VICE PRESIDENT, COMMUNICATIONS

Craig Hughner enters his 15th season in Major League Baseball and fifth with the Padres. He was promoted to his current role of vice president, communications in February 2021 after originally joining the Padres in September 2017 as director, communications. In his current role, Hughner oversees the day-to-day operations of the communications department and is responsible for the Padres' PR strategy and execution, including media relations, business communications and baseball communications. He advises ownership, senior executives, coaches and players on all matters relating to the media and public relations.

Prior to joining the Padres, Hughner held various communications positions with other major league clubs, including director, media relations with the Detroit Tigers (2017) and manager, baseball communications with the Philadelphia Phillies (2008-16). He also served as a baseball information intern with the Seattle Mariners (2007). Additionally, Hughner assisted MLB as a PR

representative for the 2010 & 2011 All-Star Games and 2015 National League Championship Series. He began his professional career with Fox Sports in Los Angeles where he worked as a production assistant and production coordinator from 2003-06.

Hughner earned his bachelor's degree from Washington State University's Edward R. Murrow School of Communication in 2003 and attended Seattle University's Sports Administration and Leadership graduate program from 2006-07. He is a Southern California native and currently resides in the South Park neighborhood of San Diego.





### **CHRIS JAMES**

VICE PRESIDENT, FINANCE

Chris James enters his fourth season with the Padres after joining the club in October of 2017 as director, accounting. He works closely with executive management in the oversight of all Club financial operations. As the head of the Accounting department, James oversees the daily accounting function, financial planning and forecasting, ownership and tax matters and all internal and external financial reporting for the Club.

James has climbed the ranks through his career in Major League Baseball. Prior to joining the Padres, he served as a box office accountant in Oakland for three years and then spent fourteen seasons with the Arizona Diamondbacks, progressing from staff accountant to director of accounting.

James graduated from Arizona State University with dual Bachelors of Science degrees in Finance and Marketing. He received his Masters of Accounting from Grand Canyon University and is an actively Certified Public Accountant. Chris and his wife, Rachael, make their home in San Diego with their daughters, Avery and Logan.



### **BILL JOHNSTON**

VICE PRESIDENT, SPORTS PROGRAMS

Bill Johnston was promoted to Vice President, Sports Programs in December 2019 after joining the Padres in June 2017 as Special Advisor to the Executive Chairman. Working together with Ron Fowler, among his other responsibilities, Johnston spearheads the Padres' involvement with San Diego's many sports organizations and programs, including his role as Chairman of the San Diego Sports Association.

Johnston spent 27 years (1990-2017) serving as director of public relations for the San Diego Chargers. In that role, he was responsible for managing the public image and overall communications strategy for the Chargers, including media relations and all organizational messaging. He was the team's primary liaison with the NFL's broadcast partners as well as local and national media outlets. Johnston originally joined the Chargers as an intern in 1979 and was

named public relations assistant in 1981. He also served as assistant director of public relations (1984-87) and director of community relations (1988-89) during his 38 seasons with the team.

Among the Chargers many connections with the San Diego community, Johnston oversaw the creation of the Charger Girls in 1990. In 1995, he created the team's charitable foundation and implemented many of the organization's community outreach programs, including the Alex Spanos All-Star Classic high school football game, which is currently the longest-running all-star game in California.

Born in La Mesa, Ca., Johnston attended Helix High School and graduated from San Diego State University in 1981 with a bachelor's degree in journalism. Bill and his daughter, Hayley, were named National Fundraisers of the Year in 2013 by the Huntington's Disease Society of America. His efforts also were recognized by the national HDSA in October 2008. While serving as president of the HDSA's board of directors, the San Diego Chapter was named the national HDSA Chapter of the Year in 2005 and '07. An avid runner, Johnston has run and raised money in 17 marathons, collecting nearly \$1 million to cure Huntington's disease. Together, his running and the other opportunities he created have led to more than \$4 million raised for the fight against Huntington's disease. Johnston and his wife, Ramona – who succumbed to HD in 2019 – have a son, Jared, and a daughter, Hayley.



### **KEN KAWACHI**

VICE PRESIDENT. BALLPARK OPERATIONS

Now entering his 27th season with the Padres, Ken Kawachi was promoted to his current role in February 2021, after serving as senior director, event operations since November 2017. He is responsible for all facility management and event operations at Petco Park, while also overseeing engineering, building maintenance and repairs, cleaning and janitorial services, playing field and exterior landscape maintenance, security and transportation.

Kawachi joined the Padres in 1995 as an intern in the Stadium Operations Department. He was named director of stadium operations in 1999 and director of security & transportation in 2003.

Kawachi earned a Business Administration degree from the University of San Diego in 1995. He resides in the Del Cerro area of San Diego with his wife, Karen. He has two children: daughter

Emerson and son, Everett, and are expecting their third child in April 2021.



### **JACLYN LASH**

VICE PRESIDENT, SPECIAL EVENTS

Jaclyn Lash was promoted to vice president, special events in December 2019 after originally joining the Padres in 2011. She has been instrumental in growing the events business at Petco Park, and in her current role, Lash oversees all events for the San Diego Padres and Petco Park including concerts, game-day festivals, private events, public events and off-the-field events for the team. Lash's department is responsible for generating revenue for the ballpark when it would otherwise sit dormant.

Prior to joining the Padres organization, Lash worked as a corporate event planner and spokesperson for various organizations. She began her career in entertainment with the Jimmy Kimmel Live show working in music booking and guest coordination.

Jaclyn is a native San Diegan and a 2006 graduate of the University of Southern California where she majored in Business and Cinema-Television. She resides in Point Loma with her husband, Travis, and their children, Gigi and Preston.



### **ERIK MEYER**

VICE PRESIDENT, BROADCASTING & ENTERTAINMENT

Erik Meyer was promoted to vice president, broadcasting & entertainment in February of 2021. In his current role, he oversees the broadcasting, entertainment, production, and archives departments. Meyer originally joined the Padres in 1995 on a part-time basis when he served as Technical Director/Director of the Jumbotron at Jack Murphy Stadium. He was hired full-time by the Padres in 2003 as the Director of Entertainment & Production, leading his team in the opening of Petco Park. He also oversaw the HD control room conversion, large videoboard/LED ribbon board upgrades in 2015, and the opening of the Padres Hall of Fame at Petco Park in 2016. Prior to joining the Padres full-time, Meyer spent six years with the advertising division of Cox Media as a producer and commercial production manager and worked for one year at NBC 7/39 in studio production.

Meyer brings 26 years of TV production and event presentation to his current role after orchestrating some of the most memorable Padres ceremonies: Tony Gwynn's statue unveil, Trevor Hoffman's number retirement and statue unveil, the memorial services for Mr Padre, Jerry Coleman, and Dick Enberg. A two-time Emmy and 10-time Telly Award winner, Meyer also worked the Finals and Semi-Finals of both World Baseball Classics at Petco Park, two Super Bowls, eight seasons of NFL game day production, and produced various long format golf and magazine style TV programs.

A proud Aztec4Life, he graduated from the honors program, Cum Laude with distinction in his major Radio/Television/Film, from San Diego State University. He resides in South Ocean Beach with his wife Gellie, and their daughters, Lauren (in college) and Sophia.





### DIANA PUETZ

VICE PRESIDENT, PUBLIC AFFAIRS

Diana Puetz was promoted to vice president, public affairs in February 2021 after originally joining the Padres in 2016. In her current role, Puetz oversees government relations, public policy and external community engagement initiatives for the organization.

Prior to joining the Padres, Puetz worked at a public affairs agency where she managed high profile community outreach and advocacy campaigns for several Fortune 500 companies. She also has an extensive background in government, having held key legislative and communications roles at the City of San Diego, City of Oceanside and U.S. Senate. Puetz began her career at the U.S. Department of the Treasury.

Puetz is a 2006 graduate of the University of North Texas where she majored in Economics and Political Science. She is fluent in Spanish and serves on the board of directors for the Downtown

San Diego Partnership and 2-1-1 San Diego. Diana resides in Point Loma with her husband, Stephen, and their children Sophia and John Parker.



### **EDDIE QUINN**

VICE PRESIDENT, PARTNERSHIP SERVICES

Eddie Quinn enters his 19th season with the Padres. He was promoted to his current role of vice president, partnership services in February 2021. In his current role, Quinn oversees the service, fulfillment, and retention of all Padres corporate partnerships.

Eddie began with the Padres in a part time capacity in 2003 as a fan programs representative. He worked as a visiting clubhouse attendant and bat boy from 2006 to 2008 before joining the front office as an inside sales rep in October of 2009. He worked in ticket services (2010-12) before moving to the corporate partnership department as manager, partnership services in 2013. In addition to his partnership responsibilities, in 2016 he served as the Padres All-Star Game Coordinator, helping plan and execute all elements of the Major League Baseball All-Star

festivities in San Diego. He was promoted to director, partnership services in 2017.

Eddie is a native San Diegan and 2009 graduate of the University of Oregon with a bachelor's degree in Business Administration and a minor in Economics. He resides in Mission Hills with his wife, Katelyn, and their sons, Kip and Tate.



### **SCOTT ROBISH**

VICE PRESIDENT, BUSINESS STRATEGY & ANALYTICS

Scott Robish enters his second season in the role of vice president, business strategy & analytics. He joined the Padres as a Business Analyst in April 2013. In his current role, Robish oversees all business analytics functions for the Padres, including reporting, forecasting, customer database and various analytical projects. He manages the team that collaborates with all areas of business operations to make data-driven decisions.

Robish brings 10 years of experience working in the analytics field. Prior to joining the Padres, he worked in the financial services and consulting industries in Minneapolis, Minn. In those roles, he used data to optimize marketing campaigns, automate reporting processes, and provide analysis on strategic projects.

Robish is a 2009 graduate of St. Cloud State University (Minn.), where he majored in Statistics and Economics. He resides in La Mesa with his wife, Emma, and their daughters, Finley and Paige.



### **CURT WAUGH**

VICE PRESIDENT. TICKET SALES & MEMBERSHIP SERVICES

Curt Waugh enters his second season in the role of vice president, ticket sales and membership services. He joined the Padres in June 2014, overseeing all areas of tickets sales and membership services, including season ticket memberships, group tickets, suites and premium sales.

Prior to his current role, Waugh served as Director of Group Tickets and Hospitality, where he led the club's group and suite sales revenue generation efforts. During that time, the Padres set group and suite revenue and attendance records.

Waugh came to San Diego after spending four years in San Antonio with Spurs Sports and Entertainment, where he was the manager of ticket sales for the Rampage (American Hockey League). He managed all day-to-day operations of season ticket, group ticket and individual

game ticket sales for the club. Prior to his time leading the department, he worked in a selling capacity with the Rampage and Spurs.

A 2009 graduate of Oklahoma State University, Waugh majored in marketing. He resides in San Diego with his wife, Allie, and their daughters, Averie, Olivia and Molly.



### **JOSH STEIN**

VICE PRESIDENT, ASSISTANT GENERAL MANAGER

Josh Stein enters his eighth season as assistant general manager after being promoted to the post in December 2013. Stein's primary responsibility is assisting president of baseball operations & general manager A.J. Preller in all areas of baseball operations, including player evaluation, player development, contract negotiations and Major League roster management. He also oversees the Padres' Baseball R&D, Baseball Systems and sports science initiatives.

2021 marks Stein's 19th season with the Padres. He first joined the club as a baseball operations intern in the summer of 2003 under General Manager Kevin Towers. He interned through the 2005 season and was named advance scouting coordinator in 2006 working closely with Bruce Bochy and Bud Black. Following the 2009 season, Stein was named director of baseball operations.

A 2000 graduate of the UC Berkeley with a degree in psychology, Stein continued his academic studies, earning a law degree from the UC Hastings College of Law in 2005. Between college and law school, Stein worked in the tech industry in San Francisco and then traveled and taught English in South America.

Stein and his wife, Laura, reside in San Diego with their daughters, Emma and Jessie.



### FRED UHLMAN JR.

VICE PRESIDENT, ASSISTANT GENERAL MANAGER

A veteran of 36 seasons in professional baseball, Fred Uhlman, Jr. has spent the past 26 years with the San Diego Padres. He was promoted to his current post of vice president/assistant general manager in November 2008.

Uhlman joined the Padres in March 1995 as a special assistant to the general manager, following 10 years in the Baltimore Orioles' scouting and player development departments. He was named assistant general manager the following season, in January 1996.

Uhlman's responsibilities involve assisting president of baseball operations & general manager A.J. Preller in all areas of baseball operations, including evaluation of talent at the Major, minor and amateur levels, player transactions and contract negotiations. Additionally, he works closely

with scouting and player development on the day-to-day operations of the Padres' player development department.

Raised in Georgetown, Texas, Uhlman moved to Baltimore in 1985 and joined the Orioles as a part-time assistant in player development and scouting. He attained full-time status in 1987 and was promoted to assistant to the director of scouting two years later. In 1991, he was named Baltimore's assistant director of scouting.

Uhlman resides in San Diego.





### PETE DEYOUNG

VICE PRESIDENT, PROFESSIONAL SCOUTING

Pete DeYoung enters his 16th season in the Padres organization and his first as vice president, professional scouting. DeYoung originally joined the Padres organization as a baseball operations intern during the 2005 season, mainly handling the advance scouting duties for the club. He spent the 2006-07 seasons as an amateur scout for the Southeast region, and three seasons as the club's assistant to the scouting director from 2008-10. During the 2010 season, DeYoung also served as the West Coast Regional Supervisor, a position he served exclusively in for the previous five seasons (2011-15), before being promoted to director, pro scouting.

An infielder, DeYoung played five years (2000-04) in the Independent Northern League with the Adirondack Lumberjacks, New Jersey Jackals, Joliet Jackhammers and the Gary Southshore RailCats. He won Northern League titles in 2000 with Adirondack and 2001 with New Jersey and

was invited to minor league Spring Training with the Atlanta Braves in 2001.

A native of Chicago, Ill., DeYoung graduated from Brown University where he was a two-time First-Team All-Ivy League performer (1998-99) and a three-time academic All-Ivy. He resides in Carlsbad, Calif. with his wife, Mariel, and their two daughters, Addison and Amelia.



### **NICK ENNIS**

VICE PRESIDENT, BASEBALL OPERATIONS

The 2021 season marks Nick Ennis' 12th with the Padres. He was promoted to his current position of vice president, baseball operations in March 2021 after serving as director of baseball operations for seven seasons (2014-20). Ennis' primary responsibilities include assisting in player acquisitions, roster management, professional scouting and contract negotiations. He is also involved in the club's analytics research initiatives and the application of new technologies throughout the department's activities.

Ennis originally joined the Padres as intern in the summer of 2010 before being promoted to advance scout/baseball operations assistant in 2012. After the 2013 season, Ennis was named manager of baseball operations.

A 2004 graduate of Georgetown University, Ennis worked in the venture capital industry before receiving his Master of Business Administration from Columbia Business School in 2010.

Ennis and his wife, Erin, reside in San Diego with their son, Kieran.



### **CHRIS KEMP**

VICE PRESIDENT, INTERNATIONAL SCOUTING & FIELD COORDINATOR

Chris Kemp enters his seventh season with the Padres organization and first as vice president, international scouting & field coordinator. Kemp originally joined the Padres as director of international scouting in October 2014. He added field coordinator duties to his resume in 2018, leading the on-field development of position players.

Prior to joining the Padres, Kemp spent the previous five seasons (2010-14) as a scout for the Texas Rangers, covering North Carolina, South Carolina and Eastern Tennessee. He served as an assistant coach at Spartanburg Methodist College from 2008-09, helping guide the Pioneers to the JUCO World Series in 2009.

Kemp played two professional seasons after signing with the Rangers as an undrafted free agent in 2006, hitting .243 with 15 doubles, nine home runs and 51 RBI in 115 games. He played collegiately at the University of Tennessee, where he graduated with a bachelors degree in psychology. A Stone Mountain, Ga. native, Kemp resides in San Diego.





### OFFICIAL APP OF THE SAN DIEGO PADRES

Get access to everything Padres everywhere you go. MLB is the #1 app for live Padres baseball.

Delivering live audio broadcasts with your favorite announcers, customizable favorite team features, breaking news, video highlights and much more.











### **JAYCE TINGLER**

MANAGER
Full Name Jayce Michael Tingler

Full Name Date of Birth Opening Day Age Named as Manager

**MLB Coaching Career** 

anager October 28, 2019

Position as a Player Outfielder

Major League Player Development Field Coordinator (2019, TEX); Bench Coach (2018, TEX); Field Coordinator (2015-16, TEX); Manager (2020-present, SD)

November 28, 1980 in Smithville, Missouri

32

### **COACHING CAREER**

- Enters his 2nd year with the Padres organization as the manager after being named to the position on October 28, 2019.
- Guided the Padres to the best winning percentage in franchise history (37-23, .617%) in his 1st season as a Major League manager in 2020.
- Finished 2nd in voting for National League Manager of the Year in 2020, receiving 6 1st place votes and 71 points overall.
   Marlins' skipper Don Mattingly won the award, receiving 20 1st place votes and 124 points.
- Spent 13 seasons (2006-18) with the Texas Rangers, most recently serving as the Major League player development field coordinator in 2019.
- Moved to the front office for two years to assume the role of assistant general manager (2017-18), overseeing the club's player development system before returning to the dugout as bench coach to end the 2018 season.
- Was field coordinator in 2015-16, serving as the outfield and baserunning coach for the Major League coaching staff when the Rangers captured back-to-back AL West division titles.
- Prior to his initial stint on the big-league staff, Tingler spent three years (2012-14) as the Rangers' minor league field coordinator, overseeing all on-field instruction for farm players, as well as organizing spring training and the instructional league.
- Prior to serving as coordinator of instruction for the club's Arizona and Dominican Republic operations in 2011, he spent three seasons as manager in the Dominican Summer League (2008-09) and Arizona League (2010), leading all three of his squads to first-place finishes and a collective 124-62 (.667) record.
- In 2006, with Tingler's player career nearing its end, A.J. Preller, the then-Rangers director of professional and international scouting, asked him if he would help the Rangers start their Dominican League team in 2007.
- At the time of his hiring in San Diego, Tingler was managing Escogido in the Dominican Winter League, where the Leones' 9-1 record sat atop the standings.

### **PLAYING CAREER**

- Selected by the Toronto Blue Jays in the 10th round of the 2003 First-Year Player Draft out of the University of Missouri.
- The left-handed outfielder played parts of four minor league seasons with Toronto (2003-05) and Texas (2006), batting .271 (400-1477) with 49 doubles, 9 triples, 3 home runs, 111 RBI, 248 runs, 20 stolen bases, 221 walks and just 95 strikeouts.
- Named a Florida State League All-Star in 2004 before being selected by the Rangers in the Triple-A phase of the 2005 Rule 5 Draft. (A.J. Preller, then the Texas Rangers director of professional and international scouting, selected Tingler in the Rule 5 Draft.)
- Earned California League All-Star honors in his lone season in the Texas system in 2006.
- Named a Collegiate Baseball Freshman All-American in 2000 for Mizzou, finishing his Tigers' career as the school's all-time leader in hits, walks and runs.

- Married to the former Callie Langton on September 26, 2008.... the couple resides in their native Smithville, Mo. with sons Gabe (December 30, 2011) and Gio (September 26, 2013).
- At 40 years old, Tingler is the 2nd-youngest manager in the Majors in 2021, behind only MIN's Rocco Baldelli (39).
- Attended Smithville High School where he played baseball and basketball, and in his senior year, he earned USA Today All-America honorable mention recognition in baseball and a McDonald's All-American nomination in basketball. Jayce still owns the Smithville school records for points, assists, steals and 3-pointers.
- Played baseball collegiately at the University of Missouri and earned a degree in communications.
- Played with Ian Kinsler for Mizzou in 2003 and with Albert Pujols in the summer ball Jayhawk League for the Hays Larks when Pujols moved to Missouri in the late '90s.
- Tingler's parents, Diana and Steve, were both college basketball players...Diana played college softball and went on to coach high school basketball, track and softball for 30 years en route to her induction into the Missouri Sports Hall of Fame in 2017....Steve is an inductee in the Missouri High School Fastpitch Coaches Association Hall of Fame, honoring his 20 years coaching softball at the high school and NAIA levels... he also coached basketball for West Platte High School before moving to Smithville.
- In his free time, he enjoys physical activity such as CrossFit and Brazilian jiu-jitsu.





"That feeling inside has got to be used as fuel and for the work that we still have to do... The thing that we're probably most proud of is I think we had a little bit of a hand in sparking the city of San Diego. I wish we could've got a bigger taste." - Manager Jayce Tingler, following the NLDS on October 9, 2020.

						J	AYC	E TII	NGLI	ER C	ARE	ER B	ATTI	NG									
SEASON	TEAM	AVG	G	AB	R	Н	2B	3B	HR	RBI	ВВ	IBB	S0	SB	CS	OBP	SLG	OPS	PA	HBP	SAC	SF	GIDI
2003	PUL (R)	.287	62	223	49	64	13	1	1	23	46	0	14	6	2	.416	.368	.783	286	6	7	4	7
	AUB (A)	.238	7	21	5	5	1	0	0	1	4	0	0	0	0	.360	.286	.646	25	0	0	0	1
2004	DUN (A)	.251	118	447	77	112	15	2	1	36	74	0	25	3	5	.373	.300	.673	547	16	6	4	11
2005	DUN (A)	.265	121	465	67	123	16	3	1	28	53	2	31	2	2	.353	.318	.672	538	13	3	4	16
2006	FRI (AA)	.227	25	97	10	22	0	0	0	6	8	0	9	4	2	.306	.227	.532	112	3	4	0	3
	BAK (A)	.330	56	224	40	74	4	3	0	17	36	1	16	5	7	.432	.375	.807	270	4	6	0	7
Minors Totals		.271	389	1477	248	400	49	9	3	111	221	3	95	20	18	.378	.322	.701	1778	42	26	12	45



### **ROD BARAJAS**

CATCHING AND QUALITY CONTROL COACH

**Full Name** Date of Birth Opening Day Age Named to Staff

Position as a Player

**MLB Coaching Career** 

Rodrigo Richard Baraias

September 5, 1975 in Ontario, California

October 31, 2018

Bench Coach and Interim Manager (2019, SD): Catching and Quality Control

Coach (2020-present, SD)

#### **ACCOLADES**

MLBPAA Blue Jays Heart and Hustle Award (2009)

World Baseball Classic (2009, Team Mexico)

World Series Champion (2001, ARI)

Texas League Post-Season All-Star (1999)

MLB Debut: September 25, 1999 @ SF (with ARI)

### **PERSONAL**

- Resides in Rancho Santa Fe, Calif, with his wife, Stacie, and their 8 children: Andrew, Bryce, Rod Jr., Jace, Aunalilia, Aubrielle, Starlette and Emiko.
- · A native of Ontario, Calif., graduated from Santa Fe High School (CA) and attended Cerritos Junior College in Norwalk, Calif.

#### COACHING CAREER

- Enters his 8th season in the Padres organization, his 3rd as a coach for the Major League club and 2nd as catching and quality control coach.
- Served as the Padres bench coach in 2019 and assumed interim managerial duties following the dismissal of Andy Green on September 21, 2019.
- · Served as manager for Triple-A El Paso from 2016-18, guiding the Chihuahuas to three consecutive Pacific Coast League division titles and a franchise-best 82-57 record in 2018.
- Barajas spent the 2015 season as hitting coach for Single-A Lake Elsinore before taking over as manager of Double-A San Antonio that June...began the 2014 campaign as manager of the organization's Rookie-Level affiliate in Peoria, Ariz., and finished the season with Lake Elsinore as hitting coach.

#### **PLAYING CAREER**

- Played parts of 14 Major League seasons with the Arizona Diamondbacks (1999-2003), Texas Rangers (2004-06), Philadelphia Phillies (2007), Toronto Blue Jays (2008-09), New York Mets (2010), Los Angeles Dodgers (2010-11) and Pittsburgh Pirates (2012).
- Hit a combined .235 (812-for-3460) with 187 doubles, one triple, 136 HR, 480 RBI and 396 runs scored in 1,114 career Major League games.
- Originally signed by Arizona as a minor league free agent in 1996, he made his big league debut for the Diamondbacks in 1999 and was a member of the 2001 World Series Championship team.
- Played for Team Mexico in the 2009 World Baseball Classic and was honored as Toronto's nominee for the 2009 Heart and Hustle Award.





							ROD	ВА	RAJA	AS C	AREI	ER B	ATTI	NG									
SEASON	TEAM	AVG	G	AB	R	Н	2B	3B	HR	RBI	BB	IBB	S0	SB	CS	OBP	SLG	OPS	PA	НВР	SAC	SF	GID
1996	VIS (A)	.162	27	74	6	12	3	0	0	8	7	0	21	0	0	.244	.203	.447	82	1	0	0	3
	LET (R)	.337	51	175	47	59	9	3	10	50	12	0	24	2	1	.378	.594	.973	193	2	0	4	6
1997	HD (A)	.266	57	199	24	53	11	0	7	30	8	0	41	0	2	.297	.427	.724	209	1	0	1	7
1998	HD (A)	.303	113	442	67	134	26	0	23	81	25	2	81	1	1	.345	.518	.863	481	7	0	7	13
1999	ARI	.250	5	16	3	4	1	0	1	3	1	0	1	0	0	.294	.500	.794	18	0	1	0	(
	ELP (AAA)	.318	127	510	77	162	41	2	14	95	24	6	73	2	0	.354	.488	.842	548	8	0	6	8
2000	ARI	.231	5	13	1	3	0	0	1	3	0	0	4	0	0	.231	.462	.692	13	0	0	0	(
	TUC (AAA)	.226	110	416	43	94	25	0	13	75	14	0	65	4	3	.253	.380	.633	446	5	0	11	1
2001	ARI	.160	51	106	9	17	3	0	3	9	4	0	26	0	0	.191	.274	.464	111	0	0	0	(
	TUC (AAA)	.321	45	162	23	52	13	0	9	32	9	2	23	3	1	.366	.568	.934	176	3	1	1	1
2002	ARI	.234	70	154	12	36	10	0	3	23	10	4	25	1	0	.288	.357	.645	172	3	2	3	
	TUC (AAA)	.438	5	16	2	7	1	0	1	1	1	0	2	0	0	.471	.688	1.158	17	0	0	0	
2003	ARI	.218	80	220	19	48	15	0	3	28	14	7	43	0	0	.265	.327	.592	239	1	1	3	
	LAN(A)	.417	3	12	2	5	0	0	0	3	1	0	2	0	0	.462	.417	.878	13	0	0	0	
	TUC (AAA)	.438	4	16	3	7	1	0	1	4	1	0	1	0	0	.471	.688	1.158	17	0	0	0	
2004	TEX	.249	108	358	50	89	26	1	15	58	13	0	63	0	1	.276	.453	.728	389	3	8	7	
2005	TEX	.254	120	410	53	104	24	0	21	60	26	0	70	0	0	.306	.466	.771	450	6	4	3	
2006	TEX	.256	97	344	49	88	20	0	11	41	17	0	51	0	0	.298	.410	.708	371	4	5	1	
2007	PHI	.230	48	122	16	28	8	0	4	10	21	3	24	0	1	.352	.393	.745	147	2	1	0	
	REA (AA)	.200	2	5	0	1	0	0	0	0	0	0	0	0	0	.200	.200	.400	5	0	0	0	
	LWD (A)	.375	6	16	0	6	2	0	0	2	3	0	6	0	0	.474	.500	.974	19	0	0	0	
2008	TOR	.249	104	349	44	87	23	0	11	49	17	0	61	0	0	.294	.410	.704	377	7	0	4	
2009	TOR	.226	125	429	43	97	19	0	19	71	20	2	76	1	0	.258	.403	.661	460	1	3	7	
2010	NYM	.225	74	249	30	56	11	0	12	34	8	3	39	0	0	.263	.414	.677	267	6	1	3	
	LAD	.297	25	64	9	19	3	0	5	13	5	3	15	0	0	.361	.578	.939	72	2	0	1	
	STL (A)	.235	4	17	1	4	0	0	0	2	0	0	2	0	0	.235	.235	.471	17	0	0	0	
	MTS (R)	.250	1	4	1	1	0	0	1	3	0	0	1	0	0	.250	1.000	1.250	4	0	0	0	
2011	LAD	.230	98	305	29	70	13	0	16	47	22	4	71	0	0	.287	.430	.717	337	4	2	3	
	RC (A)	.389	4	18	4	7	2	0	1	2	1	0	2	0	0	.421	.667	1.088	19	0	0	0	
2012	PIT	.206	104	321	29	66	11	0	11	31	29	5	69	0	0	.283	.343	.625	361	7	0	4	
MLB Totals		.235	1114	3460	396	812	187	1	136	480	207	31	638	2	2	.284	.407	.691	3784	46	28	39	6
linors Totals		.290	559	2082	300	604	134	5	80	388	106	10	344	12	8	.328	.475	.803	2246	27	1	30	5



### **BOBBY DICKERSON**

BENCH COACH/THIRD BASE COACH
Full Name Bobby Dale Dickerson

Position as a Player

**MLB Coaching Career** 

Full Name Date of Birth

September 4, 1965 in Laurel, Mississippi

Opening Day Age 55

Named to Staff December 5, 2019

Infielder

Third Base Coach (2013-18, BAL); Infield Coach (2019, PHI); Bench Coach (2020, SD); Bench Coach/Third Base Coach (2021, SD)

· ·

#### COACHING CAREER

- Enters his 2nd year with the Padres organization and 1st as third base coach after spending 2020 as the club's bench coach.
- Named 2020 MLB Coach of the Year by Baseball America.
- Served as the infield coach for the Philadelphia Phillies in 2019.
- Spent 6 seasons (2013-18) as third base coach for Baltimore after 3 years (2010-12) on the club's player development staff as infield coordinator and interim manager for Norfolk (AAA).
- Worked 8 years in the Chicago Cubs minor league system as manager for lowa (AAA, 2006 and '09), minor league infield/bunting coordinator (2006-08) and manager for West Tennessee (AA, 2002-05).
- Was on Arizona's player development staff for 4 years as the minor league infield instructor (2001), manager for El Paso (AA, 2000), minor league field coordinator (1999) and infield coordinator (1998).
- Began his coaching career on BAL's player development staff... worked his first 5 years as a player/coach for Rochester (AAA, 1993), minor league infield instructor (1994-97) and manager for Bluefield (R, 1996-97).
- Managed Aguilas de Mexicali of the Mexican Winter League in 2009-10, Cibao of the Dominican Winter League following the 2016 season and Mesa in the 2002 Arizona Fall League.

#### **PLAYING CAREER**

- Selected in the 23rd round of the 1987 First-Year Player Draft by the New York Yankees.
- Played 7 minor league seasons with NYY and BAL.
- Was a teammate of NFL Hall of Famer Deion Sanders in 1987 with Ft. Lauderdale (A).
- Pitched 1.0 scoreless inning of relief in 1991 for Hagerstown (AA).

#### **PERSONAL**

- He and his wife, Christine, have a daughter, Ashley, and a son, Dustin.
- Attended Nicholls State University (LA) and was inducted into the university's athletics Hall of Fame in 2015.

24



															_								
						B	DBBA	/ DIC	KEF	RSON	CA	REER	BA	TIN	G								
SEASON	TEAM	AVG	G	AB	R	Н	2B	3B	HR	RBI	BB	IBB	S0	SB	CS	OBP	SLG	OPS	PA	HBP	SAC	SF	GIDP
1988	FTL (A)	.246	85	305	29	75	21	0	2	42	5	2	50	1	0	.267	.334	.602	322	5	3	3	5
	AC (AA)	.255	21	55	8	14	2	0	1	5	0	0	12	1	0	.281	.345	.626	58	2	1	0	0
	COL (AAA)	.185	24	65	8	12	4	0	0	5	2	0	15	0	1	.217	.246	.464	69	1	0	1	2
1990	AC (AA)	.220	58	182	20	40	8	2	1	17	7	0	27	0	0	.250	.302	.552	194	1	2	2	5
1991	HAG (AA)	.238	90	302	34	72	12	4	1	36	9	0	44	2	0	.270	.315	.585	326	6	4	5	8
	ROC (AAA)	.333	2	6	0	2	1	0	0	0	0	0	1	0	0	.333	.500	.833	6	0	0	0	0
1992	ROC (AAA)	.241	86	249	28	60	7	3	4	29	11	0	43	1	3	.276	.341	.617	264	1	3	0	6
1993	ROC (AAA)	.250	40	88	12	22	3	1	3	18	4	0	18	0	1	.298	.409	.707	98	2	4	0	0
Minors Total	s	.237	406	1252	139	297	58	10	12	152	38	2	210	5	5	.268	.328	.596	1337	18	17	11	26





### **DAMION EASLEY**

HITTING COACH

Full Name Jacinto Damion Easley

Date of Birth Opening Day Age Named to Staff

0ctober 31, 2018

November 11, 1969 in New York, New York

Position as a Player Infielder

MLB Coaching Career Infield a

Infield and Assistant Hitting Coach (2019, SD); Hitting Coach (2020-present, SD)

15

#### COACHING CAREER

- Returns for his 10th season with the Padres organization, his 3rd on the Major League staff and 2nd in the role of hitting coach.
- Served on the Major League staff in 2019 as the Padres infield and assistant hitting coach after spending the previous 7 seasons with the Padres in Peoria, Ariz., holding the title of rehab hitting coach from 2015-18.

### ACCOLADES

1998 All-Star (DET)

1998 Silver Sluggar (DET)

1998 Home Run Derby Participant

1998 AL Player of the Week (May 24, DET)

### **PLAYING CAREER**

- Played in 1,706 games over parts of 17 Major League seasons, compiling 287 doubles, 27 triples, 163 home runs, 684 RBI, 735 runs scored and 114 stolen bases between the California Angels (1992-96), Detroit Tigers (1996-2002), Tampa Bay Devil Rays (2003), Florida Marlins (2004-05), Arizona Diamondbacks (2006) and New York Mets (2007-08).
- All-Star and Silver Slugger Award winner in 1998 while with the Detroit Tigers.
- Originally selected in the 30th round by the California Angels in the 1988 First-Year Player Draft.

- He and his wife, Dawn, have 3 sons (Rocky, Nathaniel and Jayce) and one daughter (Jazmin). Nathaniel (Nate) is an outfielder in the Padres organization, and Jayce was drafted by the Texas Rangers in June 2019.
- Born in New York, NY and graduated from Lakewood (CA) High School in 1987.
- Played baseball at Long Beach (CA) City College in 1987 and 1988.
- Was named to the All-South Coast Community College Conference and All-Southern California first teams. Was named as his team's Most Valuable Player and a second-team All-State selection.



						D	AMI	ON E	ASL	EY (	CARE	ER I	BATT	ING									
SEASON	TEAM	AVG	G	AB	R	Н	2B	3B	HR	RBI	ВВ	IBB	S0	SB	CS	OBP	SLG	OPS	PA	НВР	SAC	SF	GIDE
1990	QC (A)	.274	103	365	59	100	19	3	10	56	41	0	60	24	8	.358	.425	.783	417	8	1	2	8
1991	MID (AA)	.254	127	452	73	115	24	5	6	57	58	2	67	23	9	.347	.369	.716	525	7	6	2	12
1992	CAL	.258	47	151	14	39	5	0	1	12	8	0	26	9	5	.307	.311	.618	165	3	2	1	2
	EDM (AAA)	.289	108	429	61	124	18	3	3	44	31	0	44	26	10	.340	.366	.706	474	5	3	6	13
1993	CAL	.313	73	230	33	72	13	2	2	22	28	2	35	6	6	.392	.413	.805	264	3	1	2	5
1994	CAL	.215	88	316	41	68	16	1	6	30	29	0	48	4	5	.288	.329	.617	355	4	4	2	8
1995	CAL	.216	114	357	35	77	14	2	4	35	32	1	47	5	2	.288	.300	.588	405	6	6	4	11
1996	CAL	.156	28	45	4	7	1	0	2	7	6	0	12	0	0	.255	.311	.566	54	0	3	0	0
	DET	.343	21	67	10	23	1	0	2	10	4	0	13	3	1	.384	.448	.831	75	1	2	1	0
	MID (AA)	.429	4	14	1	6	2	0	0	2	0	0	0	1	0	.429	.571	1.000	14	0	0	0	0
	VAN (AAA)	.313	12	48	13	15	2	1	2	8	9	0	6	4	1	.424	.521	.945	59	1	0	1	0
1997	DET	.264	151	527	97	139	37	3	22	72	68	3	102	28	13	.362	.471	.833	620	16	4	5	18
1998	DET	.271	153	594	84	161	38	2	27	100	39	2	112	15	5	.332	.478	.810	651	16	0	2	8
1999	DET	.266	151	549	83	146	30	1	20	65	51	2	124	11	3	.346	.434	.779	627	19	2	6	15
2000	DET	.259	126	464	76	120	27	2	14	58	55	1	79	13	4	.350	.416	.766	535	11	4	1	11
	TOL (AAA)	.231	4	13	3	3	1	0	1	4	4	0	2	0	0	.474	.538	1.012	19	2	0	0	0
2001	DET	.250	154	585	77	146	27	7	11	65	52	3	90	10	5	.323	.376	.699	658	13	4	4	10
2002	DET	.224	85	304	29	68	14	1	8	30	27	3	43	1	3	.307	.355	.663	346	11	1	3	4
	TOL (AAA)	.115	8	26	5	3	1	0	0	0	5	0	0	0	2	.281	.154	.435	32	1	0	0	1
2003	TB	.187	36	107	8	20	3	1	1	7	2	0	18	0	0	.202	.262	.464	110	0	1	0	3
2004	FLA	.238	98	223	26	53	20	1	9	43	24	1	36	4	1	.331	.457	.788	257	8	0	2	6
2005	FLA	.240	102	267	37	64	19	1	9	30	26	3	47	4	1	.312	.419	.732	304	4	3	4	6
2006	ARI	.233	90	189	24	44	6	1	9	28	21	0	30	1	1	.323	.418	.741	220	5	3	2	4
2007	NYM	.280	76	193	24	54	6	0	10	26	19	1	35	0	1	.358	.466	.824	218	5	0	1	2
2008	NYM	.269	113	316	33	85	10	2	6	44	19	0	38	0	0	.322	.370	.692	347	7	2	3	15
MLB Totals		.253	1706	5484	735	1386	287	27	163	684	510	22	935	114	56	.329	.404	.733	6211	132	42	43	128
Minors Totals		.272	366	1347	215	366	67	12	22	171	148	2	179	78	30	.352	.388	.740	1540	24	10	11	34



### **BEN FRITZ**

BULLPEN COACH

Full Name Date of Birth Opening Day Age Benjamin Scott Fritz March 29, 1981 in San Jose, California

pening Day Age 40 Named to Staff December 5, 2019

Position as a Player Right-Handed Pitcher

MLB Coaching Career Bullpen Coach (2020-present, SD)

53

#### **COACHING CAREER**

- Enters his 7th season with the Padres organization and 2nd on the Major League coaching staff as bullpen coach.
- Served as field coordinator of Arizona/rehab in 2018-19 after managing Single-A Tri-City in 2017...spent the 2015-16 seasons with the club's Rookie-Level affiliate in Peoria.

#### **PLAYING CAREER**

- Selected in the 1st-round (30th overall) of the 2002 First-Year Player Draft by the Oakland Athletics and pitched 7 professional seasons between the A's (2002-07) and Detroit Tigers (2009) organizations, as well as part of 3 seasons with the Lancaster Barnstormers of the independent Atlantic League (2008-10).
- Underwent Tommy John surgery in 2004.
- Selected by DET in the minor league phase of the 2007 Rule 5 Draft.

- Posted a career record of 45-61 with a 4.75 ERA in 192 minor league games (187 starts).
- Played collegiately at Fresno State, where he was the Western Athletic Conference Pitcher of the Year and a second-team All-American selection in 2001.

- · Native of San Jose, Calif. and resides in Phoenix, Ariz.
- Featured in Michael Lewis' book Moneyball as one of the 20 players who Oakland A's General Manager Billy Beane would draft in a perfect world, if money were no object and other teams weren't drafting.

								В	ΕN	FRI	ΤZ	CA	REE	R	PΙΤ	CHII	NG									
SEASON	TEAM	W	L	ERA	G	GS	CG	SHO	SV	IP	Н	R	ER	HR	НВ	ВВ	IBB	S0	WHIP	AVG	AB	WP	BK	GIDP	TBF	NP-S
2002	VIS (A)	1	0	3.71	3	3	0	0	0	17.0	15	7	7	1	2	6	0	16	1.24	.242	62	1	0		72	N/A - N/A
	VAN (A)	1	4	2.95	9	9	0	0	0	39.2	29	16	13	1	3	14	0	33	1.08	.199	146	3	0		165	N/A - N/A
2003	MOD (A)	4	7	4.91	15	15	0	0	0	77.0	83	49	42	3	8	34	0	77	1.52	.278	299	4	2		345	N/A - N/A
2004	MID (AA)	7	4	5.63	20	20	1	0	0	104.0	118	69	65	5	6	50	0	77	1.62	.297	397	6	0	0	462	N/A - N/A
2005	STK (A)	0	0	8.10	2	2	0	0	0	6.2	10	6	6	0	1	2	0	3	1.80	.345	29	0	0	0	32	26 - 25
	ATH (R)	0	0	0.00	4	4	0	0	0	11.0	3	1	0	0	1	3	0	9	0.55	.088	34	0	0	0	39	26 - 25
2006	MID (AA)	1	4	3.30	12	12	0	0	0	71.0	63	31	26	4	7	22	1	51	1.20	.241	261	2	0	1	296	223 - 216
	SAC (AAA)	6	6	5.83	17	17	0	0	0	97.1	111	65	63	15	4	44	2	58	1.59	.289	384	3	1	3	438	1,671 - 1,006
2007	MID (AA)	11	11	5.67	28	28	0	0	0	149.1	173	99	94	8	14	68	0	88	1.61	.299	579	6	1	12	674	518 - 504
2008	ERI (AA)	3	5	6.40	18	14	0	0	0	84.1	116	69	60	13	5	29	1	45	1.72	.325	357	5	0	10	397	322 - 317
Minors Totals		34	41	5.15	128	124	1	0	0	657.1	721	412	376	50	51	272	4	457	1.51	.283	2548	30	4	26	2920	2,786 - 2,093



### **WAYNE KIRBY**

FIRST BASE COACH

Full Name
Date of Birth
Opening Day Age
Named to Staff
Position as a Player

**MLB Coaching Career** 

Wayne Leonard Kirby

January 22, 1964 in Williamsburg, Virginia

December 5, 2019 Outfielder

First Base Coach (2011-18, BAL); First Base Coach (2020-present, SD)

### 41

### **COACHING CAREER**

- Enters his 2nd season with the Padres organization as first base coach after holding the same position with the Baltimore Orioles from 2011-18.
- Spent 5 seasons (2006-10) with the Texas Rangers as the organization's outfield and baserunning coordinator.
- Served as a hitting coach in the Cleveland Indians minor league system from 2002-05, beginning his coaching career in 2002 for Rookie-Level Burlington, for Single-A Lake County in 2003, for Single-A Kinston in 2004 and for Double-A Akron in 2005.

#### **PLAYING CAREER**

- Selected by the Los Angeles Dodgers in the 13th round of the 1983 First-Year Player Draft, he played professionally for 18 seasons, including in the majors for parts of 6 seasons with the Cleveland Indians (1991-96), Dodgers (1996-97) and New York Mets (1998).
- Led American League outfielders with 19 assists in 1993 (13 in right field, 4 in center field, and 2 in left field).

- Hit .200 in 15 postseason at-bats for the American League pennant-winning Cleveland Indians in 1995 and Los Angeles in 1996.
- The former outfielder hit .252 (302-for-1198) with 51 doubles, nine triples, 14 HR, 119 RBI and 183 runs scored in 516 career games...led American League outfielders with 19 assists in 1993.

- Kirby and his wife, Cara, reside in Las Vegas, NV with their daughters, Caylee and Cabria, and their son, Caden.
- His younger brother, Terry, played 10 seasons in the NFL (1993-2002) for Miami, San Francisco, Cleveland, and Oakland.
- Each year in Baltimore, Kirby supported the Baltimore Orioles Reviving Baseball in Inner Cities (RBI) program with several clinics, including one for RBI head coaches and the Baltimore City Clinic.

						W	AYN	ΕK	IRB'	Y CA	RE	ER E	BATI	TING	ì								
SEASON	TEAM	AVG	G	AB	R	Н	2B	3B	HR	RBI	ВВ	IBB	SO	SB	CS	OBP	SLG	OPS	PA	НВР	SAC	SF	GIDP
1988	BAK (A)	.277	12	47	12	13	0	1	0	4	11	0	4	9	2	.414	.319	.733	58	0	0	0	0
1989	ALB (AAA)	.342	78	310	62	106	18	8	0	30	26	1	27	29	14	.393	.452	.845	343	1	5	1	2
1990	ALB (AAA)	.278	119	342	56	95	14	5	0	30	28	1	36	29	7	.335	.348	.683	380	3	4	3	2
1991	CLE	.209	21	43	4	9	2	0	0	5	2	0	6	1	2	.239	.256	.495	47	0	1	1	2
	COL (AAA)	.294	118	385	66	113	14	4	1	39	34	2	36	29	14	.351	.358	.710	429	2	5	3	3
1992	CLE	.167	21	18	9	3	1	0	1	1	3	0	2	0	3	.286	.389	.675	21	0	0	0	1
	COL (AAA)	.345	123	470	101	162	18	16	11	74	36	4	28	51	20	.392	.521	.913	514	2	4	2	7
1993	CLE	.269	131	458	71	123	19	5	6	60	37	2	58	17	5	.323	.371	.695	511	3	7	6	8
	CHA (AAA)	.289	17	76	10	22	6	2	3	7	3	0	10	4	2	.316	.539	.856	79	0	0	0	1
1994	CLE	.293	78	191	33	56	6	0	5	23	13	0	30	11	4	.341	.403	.745	207	1	2	0	1
1995	CLE	.207	101	188	29	39	10	2	1	14	13	0	32	10	3	.260	.298	.558	205	1	1	2	4
1996	CLE	.250	27	16	3	4	1	0	0	1	2	0	2	0	1	.333	.313	.646	18	0	0	0	1
	LA	.271	65	188	23	51	10	1	1	11	17	1	17	4	2	.333	.351	.684	208	1	1	1	3
1997	LA	.169	46	65	6	11	2	0	0	4	10	0	12	0	0	.280	.200	.480	75	0	0	0	1
	ALB (AAA)	.335	68	269	57	90	16	5	10	43	26	0	33	18	5	.393	.543	.935	299	1	1	2	5
1998	NYM	.194	26	31	5	6	0	1	0	0	1	0	9	1	1	.219	.258	.477	33	0	1	0	0
	MEM (AAA)	.282	58	227	36	64	15	3	5	32	15	1	33	10	2	.326	.441	.767	244	0	2	0	2
	NOR (AAA)	.309	42	162	32	50	8	3	5	23	21	1	18	11	5	.395	.488	.882	186	2	1	0	1
1999	LAS (AAA)	.300	66	160	29	48	7	3	10	31	28	0	36	2	4	.402	.569	.971	190	0	1	1	1
2000	ROC (AAA)	.284	129	507	76	144	24	11	6	60	46	5	61	10	4	.344	.410	.754	557	1	1	2	12
MLB Totals		.252	516	1198	183	302	51	9	14	119	98	3	168	44	21	.309	.345	.654	1325	6	13	10	21
Minors Totals		.297	974	3429	601	1017	152	64	51	401	313	17	381	239	95	.357	.423	.780	3810	16	36	16	45







### **LARRY ROTHSCHILD**

PITCHING COACH

Full Name
Date of Birth
Opening Day Age
Named to Staff
Position as a Player

**MLB Coaching Career** 

Lawrence Lee Rothschild March 12, 1954 in Chicago, Illinois

December 5, 2019 Right-Handed Pitcher

Bullpen Coach (1990-91, CIN); Pitching Coach (1992-93, CIN); Pitching Coach (1995-97, FL); Manager (1998-2001, TB); Pitching Coach (2002-10, CHC); Pitching Coach (2011-19, NYY); Pitching Coach (2020-present. SD)

38

#### **COACHING CAREER**

- Enters his 2nd season with the Padres organization for his 25th season as a pitching coach in the majors and his 47th year in professional baseball as a player, coach or manager.
- Rothschild spent the previous 9 seasons (2011-19) as pitching coach for the New York Yankees...during his tenure, the Yankees led the American League in wins (826) and strikeouts (12.364).
- In 2019, Yankees starters allowed 1-or-fewer runs in 57 starts, tied for their second-highest total since 1913 (58 in 1968, 57 in 2018).
- Yankees pitchers set a franchise record with 1,634 strikeouts in 2018, the 3rd-highest single-season mark in Major League history, trailing only HOU in 2018 (1,687) and 2019 (1,671)...the Yankees went a Major League-best 62-9 (.873) when their starting pitcher tossed at least 6.0 innings.
- In 2017, Yankees pitchers posted the AL's third-lowest ERA (3.72), their lowest since 1985 (3.69)...limited the opposition to a .228 AVG, finishing .0003 behind LAD for the lowest in the majors (.2279 to .2282)...Yankees starters ranked fifth in the Majors (second in the AL) with a 3.98 ERA, allowing 1-or-fewer runs in 53 starts.
- In 2016, the Yankees pitching staff led the AL (4th in the majors) with a 3.14 SO/BB ratio...in 2014, Yankees pitchers posted a franchise-record 3.44 SO/BB ratio...in 2012, Yankees starters combined for 71 wins, tied for 3rd-most in the Majors, and it marked the first time since 2006 that the Yankees had three starters earn at least 15 wins (Hughes, Kuroda and Sabathia)... the Yankees led the AL with 1,222 SO in 2011.
- Spent 9 seasons (2002-10) as the Chicago Cubs pitching coach, where their team ERA ranked in the top 5 in the NL in 3 straight seasons (2007-09)...the Cubs led the majors in strikeouts in each of his 1st 7 seasons, including a then-single-season Major League-record 1,404 SO in 2003.
- Served as the 1st manager in Tampa Bay Devil Rays history... was named to the post on November 7, 1997, and went 205-294 from 1998 through April 18, 2001...raised the team's winning pct. in each of his 3 full seasons...finished the 2001 season as a consultant to the Marlins...named to Joe Torre's 2000 AL All-Star coaching staff.
- Won 2 World Series' as a coach with the Cincinnati Reds (1990) and Florida Marlins (1997).
- Began his coaching career as a roving minor league pitching instructor for the Reds from 1986-89, before joining their Major League staff as bullpen coach from 1990-91 and pitching coach from 1992-93...was the Atlanta Braves roving minor league pitching instructor in 1994 before serving as the Marlins pitching coach from 1995-97.

#### **PLAYING CAREER**

- Originally signed by the Reds as a non-drafted free agent in 1975.
- Pitched for 11 seasons (1975-1985) between the Reds and Detroit Tigers organizations, going 66-46 with 50 saves and a 3.96 ERA across 387 minor league appearances (80 starts).
- Made 7 career Major League relief appearances with the Tigers in 1981 and '82, recording a 5.40 ERA. Made his ML debut on September 11, 1981 vs. CLE ( 0.1 IP, 1 IBB).

- He and his wife, Jane, have 3 children: Charlotte (a 2015 NYU graduate), Claire (a 2017 NYU graduate) and Scott (a junior at the University of Chicago).
- Attended Bradley University and Florida State University, graduating from FSU with a degree in business management.
- Was a member of FSU's 1975 NCAA Regional Championship team.

LARRY ROTHSCHILD CAREER PITCHING																									
YEAR	TEAM	W	L	ERA	G	GS	CG	SHO	sv	IP	Н	R	ER	HR	НВ	ВВ	IBB	S0	WHIP	WP	BK	TBF	BB/9	SO/9	SO/BB
1975	EUG (A)	3	0	2.73	21	0	0	0	6	33.0	17	11	10	1	2	21	0	36	1.15	4	0	N/A	5.7	9.8	1.71
1975	BIL (R)	0	2	7.88	6	0	0	0	1	8.0	14	11	7	0	0	7	0	12	2.63	0	0	N/A	7.9	13.5	1.71
1976	TR (AA)	11	3	2.05	30	12	10	5	5	123.0	96	33	28	7	4	29	2	75	1.02	6	0	N/A	2.1	5.5	2.59
1977	IND (AAA)	4	4	4.21	29	14	2	1	1	92.0	93	51	43	12	6	34	0	43	1.38	2	1	N/A	3.3	4.2	1.26
1978	IND (AAA)	4	0	2.20	8	6	2	0	0	45.0	31	15	11	2	4	19	3	38	1.11	2	0	N/A	3.8	7.6	2.00
1978	AMA (AA)	5	5	4.17	12	12	5	1	0	82.0	83	42	38	9	4	21	1	57	1.27	4	0	N/A	2.3	6.3	2.71
1978	NAS (AA)	0	0	4.50	5	0	0	0	1	12.0	14	7	6	0	0	4	0	9	1.50	1	0	N/A	3.0	6.8	2.25
1979	IND (AAA)	1	6	5.27	33	10	0	0	6	82.0	85	52	48	3	1	56	3	68	1.72	3	0	N/A	6.1	7.5	1.21
1980	IND (AAA)	8	7	4.22	33	14	1	0	1	113.0	111	60	53	11	1	44	3	74	1.37	4	3	N/A	3.5	5.9	1.68
1981	DET	0	0	1.59	5	0	0	0	1	5.2	4	1	1	0	0	6	1	1	1.77	0	0	27	9.5	1.6	0.17
1981	EV (AAA)	8	5	3.27	56	0	0	0	15	77.0	62	32	28	4	5	29	9	81	1.18	1	0	N/A	3.4	9.5	2.79
1982	DET	0	0	13.50	2	0	0	0	0	2.2	4	4	4	1	0	2	0	0	2.25	0	0	14	6.8	0.0	0.00
1982	EV (AAA)	6	4	3.65	45	0	0	0	10	69.0	73	34	28	7	2	30	3	45	1.49	4	0	N/A	3.9	5.9	1.50
1983	LV (AAA)	9	2	5.09	38	0	0	0	2	74.1	88	43	42	10	2	34	1	39	1.64	0	1	N/A	4.1	4.7	1.15
1984	DEN (AAA)	6	3	4.02	31	9	1	1	2	109.2	109	58	49	12	4	51	0	71	1.46	10	1	N/A	4.2	5.8	1.39
1985	IOW (AAA)	1	5	5.32	40	3	0	0	0	89.2	101	58	53	10	4	34	5	58	1.51	7	0	N/A	3.4	5.8	1.71
MLB Totals		0	0	5.40	7	0	0	0	1	8.1	8	5	5	1	0	8	1	1	1.92	0	0	41	8.6	1.1	0.13
Minors Totals		66	46	3.96	387	80	21	8	50	1009.2	977	507	444	88	39	413	30	706	1.38	48	6	N/A	3.7	6.3	1.71







### **SKIP SCHUMAKER**

ASSOCIATE MANAGER

Full Name
Date of Birth
Opening Day Age
Named to Staff
Position as a Player
MLB Coaching Career

Jared Michael Schumaker February 3, 1980 in Torrance, California

November 13, 2017

First Base Coach (2018-19, SD); Associate Manager (2020, SD)

### 56

### **COACHING CAREER**

- Is in his 6th year with the Padres organization, 4th on the Major League coaching staff and 2nd as associate manager.
- Spent the previous 2 seasons as first base coach after serving as an assistant to baseball operations and player development from 2016-17.

### **PLAYING CAREER**

- Selected by St. Louis in the 5th round of the 2001 MLB Draft.
- Played professionally for 15 years, including 11 seasons in the majors with the Cardinals (2005-12), Dodgers (2013) and Reds (2014-15)...hit a combined .278 (905-for-3252) with 169 2B, 13 3B, 28 HR, 284 RBI and 416 runs scored in 1,149 ML games.
- A 2-time World Series Champion in 2006 and 2011 with the Cardinals, Schumaker was an integral part of their 2011 title,

- appearing in 6 World Series games vs, TEX, including starts in CF in Game 5, 6 and 7.
- Finished the 2011 postseason with a .381 (8-for-21) average with 4 RBI and 2 runs scored in 11 games.
- In both 2014 and 2015, was the Cincinnati Reds nominee for the MLBPA's Marvin Miller Man of the Year award.

- He and his wife, Lindsey, have a son, Brady, and a daughter, Presley. They reside in Ladera Ranch, Calif.
- Attended the University of California, Santa Barbara and had 100 total hits for a batting average of an even .400 in 2001.
- Played for the Team USA Squad that went 8-1 and qualified for the 2008 Olympic Games by beating Cuba in the qualifying tournament where he hit .405 with a HR and 8 RBI in 9 games.

	SKIP SCHUMAKER CAREER BATTING																						
SEASON	TEAM	AVG	G	AB	R	Н	2B	3B	HR	RBI	BB	IBB	SO	SB	CS	OBP	SLG	OPS	PA	НВР	SAC	SF	GIDE
2001	NJC (A)	.253	49	162	22	41	10	1	0	14	29	1	33	11	2	.368	.327	.695	195	1	2	1	4
2002	POT (A)	.287	136	551	71	158	22	4	2	44	45	3	84	26	16	.342	.352	.694	606	2	6	2	10
2003	TEN (AA)	.251	91	342	43	86	20	3	2	22	37	2	54	6	6	.330	.345	.675	387	4	2	2	4
2004	TEN (AA)	.316	138	516	78	163	29	6	4	43	60	3	61	19	14	.389	.419	.807	583	2	4	1	7
2005	STL	.250	27	24	9	6	1	0	0	1	2	0	2	1	0	.308	.292	.599	26	0	0	0	0
	MEM (AAA)	.287	115	443	66	127	24	3	7	34	29	1	54	14	3	.330	.402	.732	487	2	8	5	14
2006	STL	.185	28	54	3	10	1	0	1	2	5	1	6	2	1	.254	.259	.513	60	0	1	0	1
	MEM (AAA)	.306	95	369	47	113	13	3	3	27	23	1	48	11	4	.348	.382	.730	403	3	4	4	12
2007	STL	.333	88	177	19	59	12	2	2	19	8	0	20	1	1	.358	.458	.816	188	0	1	2	5
	MEM (AAA)	.306	59	232	34	71	16	0	7	31	27	1	37	2	3	.382	.466	.847	264	2	2	1	4
2008	STL	.302	153	540	87	163	22	5	8	46	47	2	60	8	2	.359	.406	.765	594	2	4	1	19
2009	STL	.303	153	532	85	161	34	1	4	35	52	2	69	2	2	.364	.393	.757	586	0	1	1	4
2010	STL	.265	137	476	66	126	18	1	5	42	43	2	64	5	3	.328	.338	.667	529	4	2	4	7
2011	STL	.283	117	367	34	104	19	0	2	38	27	3	50	0	2	.333	.351	.685	400	2	1	3	10
2012	STL	.276	107	272	37	75	14	4	1	28	27	2	50	1	1	.339	.368	.707	304	0	3	2	6
	MEM (AAA)	.286	7	21	5	6	2	0	0	0	4	0	3	1	0	.400	.381	.781	25	0	0	0	1
2013	LAD	.263	125	319	31	84	16	0	2	30	28	0	54	2	2	.332	.332	.665	356	5	3	0	11
2014	CIN	.235	83	247	22	58	12	0	2	22	18	0	50	2	1	.287	.308	.595	271	1	3	2	3
	LOU (AAA)	.417	4	12	1	5	4	0	0	3	1	0	3	0	0	.462	.750	1.212	13	0	0	0	0
2015	CIN	.242	131	244	23	59	20	0	1	21	23	2	51	2	2	.306	.336	.642	268	0	0	1	7
MLB Totals		.278	1149	3252	416	905	169	13	28	284	280	14	476	26	17	.337	.364	.701	3582	14	19	16	73
Minors Totals		.291	694	2648	367	770	140	20	25	218	255	12	377	90	48	.355	.387	.742	2963	16	28	16	56



### RYAN FLAHERTY

MAJOR LEAGUE ADVANCE SCOUT/DEVELOPMENT COACH

Full Name
Date of Birth
Opening Day Age
Named to Staff
Position as a Player
MLB Coaching Career
Pronunciation

Ryan Edward Flaherty July 27, 1986 in Portland, Maine 34 December 5, 2019

Infielder

Major League Advance Scout/Development Coach (2020, SD)

FLAIR-ety

#### **COACHING CAREER**

 Enters his 2nd season with the Padres organization as Major League advance scout/development coach after an 8-year MLB playing career with the Baltimore Orioles (2012-17), Atlanta Braves (2018) and Cleveland Indians (2019).

#### **PLAYING CAREER**

- Played in 547 games (360 starts) and made appearances at 2B (195), 3B (171), SS (72), 1B (35), RF (30), LF (13) and DH (5)... hit .215 (284-for-1324) with 52 2B, 5 3B, 37 HR, 142 RBI and 152 runs scored.
- Played in 13 postseason games and hit .265 (9-for-34) with 2 HR, 5 RBI and 5 runs scored.

#### **PERSONAL**

- · Married to Ashley, and the couple reside in Boca Raton, FL.
- Attended Vanderbilt University where he was a Second-Team All-America selection by the American Baseball Coaches Association and Rivals.com in 2007.
- Drafted by the Chicago Cubs in the first round (41st overall) of the 2008 First-Year Player Draft.
- Graduated from Deering High School (ME), where he played quarterback on the 2003 Deering Class-A State Champions (13-0).
- Is the oldest son of Ed Flaherty, a longtime baseball coach at the University of Southern Maine.
- · Brother-in-law of Nick Markakis.



### **KEITH WERMAN**

MAJOR LEAGUE DEVELOPMENT COORDINATOR

Full Name
Date of Birth
Opening Day Age
Named to Staff
Position as a Player
MLB Coaching Career

Keith Edward Werman

October 1, 1989 in Redondo Beach, California

November 13, 2017

November 13, 2017

Major League Development Coordinator (2018-present, SD)

### **COACHING CAREER**

- Returns for his 4th season with the Padres organization as Major League development coordinator.
- He joined the Major League staff in 2018 after serving as the 3B coach for Triple-A El Paso in 2017.
- Spent 3 seasons with the Hokkaido Nippon-Ham Fighters in Japan as International Operations Coordinator.

#### **PLAYING CAREER**

- Signed by the Seattle Mariners as a minor league free agent on June 17, 2012 and played in the system for 2 seasons.
- Switched to second base at the University of Virginia, where he hit a career .309 with 178 hits and helped the Cavaleirs reach the College World Series in 2009 and 2011...he led the nation in sacrifice bunts with 27 in 2011 and 28 in 2012.

- Earned First-Team All-Met honors by the Washington Post in 2008 as a senior after hitting .450 as a catcher, going the entire season without an error or passed ball.
- He resides in San Diego with his wife, Melissa, and their son, Bennett.





Rangers organization.

Double-A Frisco from 2018-19.

(2011-13), and Texarkana College (2007-10).

#### **BRAD FLANDERS**

BULLPEN CATCHER

**COACHING CAREER** 

Brad Flanders enters his first season with the Padres as bullpen

 In 2020, Flanders served as the Rookie-Level Arizona League Rangers' hitting coach, and he was a coach for the Rangers'

Prior to joining the Rangers, Flanders spent 12 years as a coach

at the collegiate level, including the following: Abilene Christian (2015-18), University of Arkansas (2014), Saint Louis University

catcher, having spent the previous three years in the Texas

Full Name
Date of Birth
Opening Day Age
Named to Staff
Position as a Player

MLB Coaching Career

Bradley Flanders November 30, 1981 in Kansas City, Missouri 39

2021 Catcher

Bullpen Catcher (2021-present, SD)

#### **PLAYING CAREER**

- Flanders was an all-conference selection as a catcher at the University of Missouri. He helped lead the Tigers to NCAA regional births in 2003 and 2004 after beginning his collegiate career at Hutchinson (Kan.) Community College.
- Played professionally for the independent Evansville Otters, Fargo-Moorhead Redhawks, and Joliet Jackhammers from 2004-05.

#### **PERSONAL**

 A native of Smithville, Mo., where he was high school teammates with former Rangers coach and current San Diego Padres manager Jayce Tingler. Also played alongside Tingler at Mizzou.

# **5**

#### PETER SUMMERVILLE

BULLPEN CATCHER / COACHING ASSISTANT

Full Name Date of Birth Opening Day Age Named to Staff Position as a Player

MLB Coaching Career

Peter Summerville
January 10, 1992 in Seattle, Washington
29
2019
Catcher

Bullpen Catcher (2019-present, SD)

#### **COACHING CAREER**

- Returns for his 3rd season with the Padres organization as bullpen catcher/coaching assistant.
- He joined the club in 2019 after spending 2 seasons with the Los Angeles Dodgers as a development coach.

#### **PLAYING CAREER**

 Was signed by the Dodgers as a minor league free agent on Aug. 12, 2016.  Played all 4 years collegiately at Santa Clara University and graduated with a Bachelor's Degree in finance.

#### **PERSONAL**

- Born in Seattle, WA and attended Seattle Academy for high school.
- Son of Clyde and Karen and has a younger brother, Andrew, who played in the Cardinals organization.



TJ LASITA

Director, Player & Staff Services



PRESTON MATTINGLY

Coordinator, Major League Advance Scouting & Game Planning



JOE MCALPIN

Major League Video Coordinator

## **BASEBALL SUPPORT STAFF**

#### **MAJOR LEAGUE INTERPRETERS**



**SHINGO HORIE** Major League Interpreter -Japanese




Major League Interpreter -

#### **HOME CLUBHOUSE STAFF**



TJ LAIDLAW Manager, Clubhouse & Equipment



Assistant Equipment Manager & Umpire Room Attendant



Clubhouse Assistant - Home



JOSH VERNETTI Clubhouse Assistant - Home



Clubhouse Assistant - Home



Clubhouse Assistant - Home



FREDDY OCHOA

Clubhouse Assistant - Home

#### VISITING CLUBHOUSE STAFF




**SPENCER DALLIN** 

Manager, Visiting Clubhouse



**BRENDAN MCCLAIN** 

Clubhouse Assistant -Visitor



**BRETT RALLS** 

Clubhouse Assistant -Visitor

## **BASEBALL ADVISORS**



TREVOR HOFFMAN

Senior Advisor to Baseball Operations



LOGAN WHITE

Senior Advisor to the GM/ Director, Player Personnel



MOISES ALOU

Special Assistant to the General Manager



JAMES KELLER

Special Assistant to the General Manager



DAVID POST

Special Assistant to the General Manager



A.J. ELLIS

Special Assistant, Baseball Operations



RON RIZZI

Senior Advisor, Scouting



ALLEN CRAIG

Advisor, Baseball Operations



GLENN HOFFMAN

Advisor, Baseball Operations



IAN KINSLER

Advisor, Baseball Operations



HIDEO NOMO

Advisor, Baseball Operations



**CHAN HO PARK** 

Advisor, Baseball Operations

### BASEBALL OPERATIONS/ RESEARCH & DEVELOPMENT



#### BASEBALL OPERATIONS



Director, Baseball Information Services



Director, Baseball Administration & Special Assistant to GM



DAVID LONGLEY

Assistant Director, Baseball
Operations

#### **BASEBALL RESEARCH AND DEVELOPMENT**



DAVID CAMERON

Special Assistant to the GM,
Research & Development



WELLS OLIVER

Director, Baseball Systems



ADAM ESQUER

Director, Baseball Research
& Development



NATHAN LANDAU

Director, Sports Science



GARRET DOE
Senior Developer, Baseball
Systems



MICHAEL VANGER

Developer, Baseball

Systems



CODY ZUPNICK
Senior Analyst, Baseball
Research & Development



Manager of Amateur Analysis, Baseball Research & Development



JEREMY MUESING

Analyst, Baseball Research
& Development



Analyst, Baseball Research & Development

## PLAYER HEALTH & PERFORMANCE



#### **DON TRICKER**

DIRECTOR, PLAYER HEALTH & PERFORMANCE

Don Tricker enters his fourth season with the Padres after spending the previous seven years as the High Performance Manager for New Zealand Rugby. With New Zealand Rugby, Tricker led their High Performance Program that included talent identification, player development, sports science, performance analysis, strength and conditioning, nutrition and mental skills. Tricker was a mentor for the All Blacks coaches and was tasked with recruiting and managing Super Rugby coaches. He facilitated the development of the All Blacks Rugby plans for the 2011, 2015 and 2019 Rugby World Cups, as well as NZ's Sevens Team's Rio and Tokyo Olympic Campaigns.

Tricker attended the Olympic Games in Athens in 2004 and Beijing in 2008 in a coaching mentor and support role as part of his role with SPARC (Sport and Recreation New Zealand; NZ's equivalent of the USOC). While at SPARC, he led the development of New Zealand's Coaching strategy. Don played softball for New Zealand's national team from 1985 to 1991 and took part in the 1988 World Championships where his team finished second to the United States. He coached the Black Sox (NZ's national men's team) from 1998 to 2004, leading them to World Titles in 2000 and 2004. Among his many career accomplishments, Tricker was inducted to the New Zealand Softball Hall of Fame and the International Softball Federation Hall of Fame. In 2000 Don was named Coach of the Year at the Halberg awards (New Zealand's premier sporting awards). He was also honored in 2004 with an Officer of the New Zealand Order of Merit. Tricker and his wife, Carey, have three children: Mitchell, Bronte, and Georgia.



#### **MARK ROGOW**

HEAD ATHI FTIC TRAINER

Mark Rogow enters his sixth season with the Padres as Head Athletic Trainer, joining the Padres after five years with the U.S. Dept. of Defense, where he served as Sports Medicine Program Manager for Naval Special Warfare (Navy SEALs) Group 1 - NAB Coronado. Prior to working for the D.O.D., he spent 20 years working in professional baseball, including roles as Minor League Medical Coordinator for the New York Mets (2006-10) and serving in the Pittsburgh Pirates organization (1991-2005) as ML Assistant Athletic Trainer and Assistant Strength and Conditioning Coordinator. In 2002, he and the Pirates' ML Athletic Training Staff were voted by their peers as ML Athletic Training Staff of the Year. Rogow also served as the Athletic Trainer for the Carolina Mudcats (1996), Bradenton Pirates (1991-95), Chandler Diamondbacks

(1994) and Honolulu Sharks (1996). Rogow graduated from the University of Florida with a Bachelor of Science degree in Exercise and Sport Sciences, and he resides in Carlsbad, Calif. with his wife, Cheryl, and their three children, Spencer, Preston and Hayden.



#### **BEN FRASER**

ASSISTANT ATHLETIC TRAINER

Ben Fraser enters his second season as Assistant Athletic Trainer for the Padres after spending the previous two seasons as the Minor League Athletic Training Coordinator. Fraser spent five seasons as the Assistant Athletic Training Coordinator for the Mariners (2013-2017) and four as a minor league athletic trainer with the Diamondbacks (2009-2012). Fraser graduated from Concordia University Wisconsin with a Bachelor's Degree in Athletic Training and Exercise Leadership and earned his Master's Degree in Athletic Training from Indiana State University. A Racine, WI native, he calls Surprise, AZ home with his wife, Melissa, and daughter, Harper.



#### **RICKY HUERTA**

ASSISTANT ATHLETIC TRAINER

Ricky Huerta enters his second season as Assistant Athletic Trainer, spending the previous 10 years working at multiple levels throughout the Padres minor league system. While working in the minor leagues he was chosen as one of the Arizona Fall League Athletic Trainers in 2012 and 2016. In 2018, Ricky was voted by his peers as Athletic Trainer of the Year for the California League. Ricky resides in San Diego with his wife, Brittany, and their son Jayden and daughters Juliana and Jaylynn.



#### **SCOTT HACKER**

PHYSICAL THERAPIS

Scott Hacker enters his fifth season as the Padres Major League Physical Therapist, joining the team in February 2017. Hacker served as a contracted physical therapist for the Padres organization during the 2015-2016 baseball seasons. He earned a Bachelor of Science degree in Human Biology from University California, San Diego in 2010 and completed his Doctor of Physical Therapy Degree at University of St. Augustine in San Diego in 2013. Scott resides in San Diego with his wife, Karras, their son, Hudson, and daughter, Maeson.



#### **ATSUSHI NAKASONE**

MASSAGE THERAPIST

Atsushi Nakasone enters his fourth season with Padres as the Massage Therapist, having earned his Bachelor of Science degree in Athletic Training from San Diego State University in 2011 and a Master of Science in Traditional Oriental Medicine from Pacific College of Oriental Medicine, San Diego in 2017. Nakasone is a certified Athletic Trainer (ATC) with the National Athletic Trainers' Association, a licensed massage therapist and a licensed acupuncturist. He resides in El Cajon with his wife, Motorni, son, Louis, and daughter, Mysti.

## PLAYER HEALTH & PERFORMANCE





#### YUJI NAGAHAMA

MASSAGE THERAPIST

Yuji Nagahama enters his first season with the Padres after spending five seasons in MLB as a Massage Therapist with the Texas Rangers (2016-2017), Los Angeles Dodgers (2017), Chicago Cubs (2018-2020) and eight seasons in the minor leagues in Japan as an athletic trainer (2008-2015). He earned a Bachelor's of Physical Education degree from Tokai University (2002) and a Master's degree in Physical Education from Tsukuba University (2016). He earned an Advanced Diploma of Oriental Medicine from Kanagawa Eisei Gakuen College in 2005 and lives in Chiba, Japan with his wife, Junko and son, Koki.



#### WHITNEY MILANO

RASFRALL PERFORMANCE DIFTICIAN

Whitney Milano enters her second season as Baseball Performance Dietitian, overseeing nutrition programs for the Major League team and minor league affiliates. She served as a consultant for the Padres for the four previous seasons, and from 2014-2019 Whitney worked for Naval Special Warfare as a performance dietitian. Milano worked for Purdue University as a collegiate sports dietitian and an instructor in the nutrition department. A 2008 graduate of University of Idaho in Food & Nutrition, she obtained a Master of Science degree in Nutrition with a minor in Exercise Physiology in 2012 from Oregon State University. Milano resides in San Diego with her husband, Kenny, and their children Phoenix, Aurilla, and Enzo.



#### DAN BYRNE

DIRECTOR, STRENGTH & CONDITIONING

Dan Byrne enters his ninth season with the Padres and his second as Director, Strength & Conditioning. During the past seven seasons Dan has worked as a minor league Strength and Conditioning Coordinator and minor league Strength and Conditioning Coach. In 2012, he earned his Masters Degree in Exercise Physiology from Loughborough University in England and his Bachelor of Science Degree from the University of Illinois at Chicago in 2010. A Cary, IL native, Dan resides in Glendale, Ari. with his wife, Meg.



#### **JAY YOUNG**

MAJOR I FAGUE STRENGTH & CONDITIONING COACH

Jay Young enters his second season as the Padres Major League Strength and Conditioning Coach after spending the previous four seasons at various levels in the Padres minor league system. Young earned his Bachelor of Science degree in Biomedical Engineering from The Ohio State University in 2014 and a Master of Science in Exercise Science with a Major in Sports Sciences from Florida State University in 2015.



### **UC SAN DIEGO HEALTH**



#### **CATHERINE M. ROBERTSON, MD**

ROARD-CERTIFIED ORTHOPEDIC SURGEON

Dr. Robertson is the Padres head team physician. Is a board-certified orthopedic surgeon who specializes in treating injuries of the shoulder, knee and hip using minimally invasive techniques for restoring joint function and to treat complex ligament, tendon, cartilage and meniscus injuries.

Completed her residency training at UC San Diego School of Medicine and her fellowship training in sports medicine and shoulder surgery at the Hospital for Special Surgery in New York City. Dr. Robertson is Chief of Sports Medicine at UC San Diego Health. She was associate team physician for the San Diego Chargers from 2013-2017. She is also team physician for the

San Diego Sea Lions women's professional soccer team and UC San Diego Tritons, as well as the lead physician for the partnership between UC San Diego Health and the US Olympic Committee.



#### **KENNETH S. TAYLOR, MD**

BOARD-CERTIFIED IN FAMILY AND SPORTS MEDICINE

Dr. Taylor is a Padres team physician, serving as the lead primary care physician for the club. Is a board-certified family medicine doctor who specializes in sports medicine. His expertise includes diagnosing, treating and preventing athletic injuries. Dr. Taylor has a special interest in using musculoskeletal ultrasound to perform diagnostic and therapeutic treatments.

Dr. Taylor completed a fellowship and residency at UC San Diego School of Medicine, where he also earned his medical degree. He is a co-team physician for the San Diego Sockers and the head team physician for UC San Diego intercollegiate and club athletics. Dr. Taylor also serves as the medical director for the International Surfing Association.



Diego School of Medicine

#### DANIEL SLATER, MD

BOARD-CERTIFIED IN FAMILY MEDICINE

Dr. Slater is a Padres associate team physician.

Is board certified in both family medicine and integrative medicine, and he is a fellow of the American Academy of Family Physicians (FAAFP). Dr. Slater completed a fellowship in integrative medicine at the University of Arizona and a residency in family medicine at UCLA Medical Center, Santa Monica. He earned his medical degree from UC San Diego.

A professor in the Department of Family Medicine and Public Health, Dr. Slater trains medical students and residents at UC San



#### **BRYAN LEEK, MD**

BOARD-CERTIFIED IN SPORTS MEDICINE

Dr. Leek is a Padres associate team physician. He is a board-certified orthopedic surgeon specializing in sports medicine and upper extremity surgery. He has advanced training in both sports medicine and surgical management of injuries to the shoulder, elbow, hand, wrist.

Dr. Leek completed his Orthopedic Surgery residency at UC San Diego School of Medicine and his fellowship training in Sports Medicine at the San Diego Sports Medicine and Arthroscopy Fellowship. His upper extremity fellowship was completed at the CV Starr Hand Center, Roosevelt Hospital in New York City.



#### **AMY LEU, DO**

BOARD-CERTIFIED IN FAMILY AND SPORTS MEDICINE

Dr. Leu is a Padres associate team physician. She is board certified in family medicine with specialty training in sports medicine. Her expertise includes the diagnosis and treatment of athletic injuries as well as general primary care.

Dr. Leu completed her fellowship training at UC San Diego and her residency at UC Irvine. She completed her medical degree at Touro University. She also serves as a team physician for UC San Diego Intercollegiate and Club Sports Athletics and is a team physician for the US Figure Skating Association.



#### **LAURA SUDANO, PHD, LMFT**

Dr. Sudano is the Padres Employee Assistance Coordinator, and she completed her fellowship training in Medical Family Therapy from St. Mary's Hospital in Grand Junction, Colorado and doctoral training at Virginia Tech.

Before coming to San Diego, she worked with Wake Forest University where she consulted with teams and coaches and provided mental/behavioural health care and mental skills training to athletes. She serves as a member of the Board of Directors for Collaborative Family Healthcare Association (CFHA), a national organization that focuses on integrated behavioural health care. An Associate Clinical Professor and Associate Director for Integrated Behavioral Health in the Department of Family

Medicine, Dr. Sudano sees athletes from the United States Olympic and Paralympic Committee (USOPC) Training Center and trains medical students, behavioural health providers, and residents at UC San Diego Health.





## BRAMS

Height: 6-1

cj\_abrams

@CJAbrams01

Weight: 179 Throws: R

Full Name Date of Birth **Current Residence** 2021 Opening Day Age MLB Service Time

**How Obtained** 

**Contract Status** 

Paul Christopher Adams

October 3, 200 in Alpharetta, Georgia

Alpharetta, Georgia

Signed as a first-round selection (sixth overall) in the 2019 First-Year Player Draft on June 17, 2019

Signed through 2021

#### **OUICK HITS**

- Entered 2021 rated as the No. 5 prospect in all of baseball by ESPN, No. 8 by MLB Pipeline and The Athletic and No. 11 by Baseball America.
- In his first professional circut in 2019, became the 1st player in at least 14 years to finish a qualifying Arizona League season (min. 150 plate appearances) hitting .400-or-better.
- Earned 2019 Georgia Gatorade Baseball Player of the Year while leading Blessed Trinity to a top-50 national ranking and the Class AAAA semifinals. He hit .431 with a .723 SLG and 3 HR, 27 RBI and 42 runs scored.
- A 2018 Perfect Game All-American Classic team member and a 2018 Under Armour-All American Game invitee, Abrams was the nation's 2nd-ranked prep prospect by Baseball America and Perfect Game in '19.
- Slashed .297/.395/.324 in 9 games for USA Baseball's 18U National Team in the Fall '18.

#### 2020 SEASON

· Spent the campaign at the Padres' alternate training site as part of the club's 60-man player pool but did not appear on the active roster.

#### 2019

- Earned Arizona League Most Valuable Player honors, hitting .401 with a .662 SLG, both of which led the league.
- Tied for the AZL lead with 8 triples and his 40 runs scored led the circuit, despite his promotion to Fort Wayne (A) on August 3 and 3 weeks remaining in AZL play.

#### ACCOLADES

Most Valuable Player (2019, Arizona League)

Post-Season All-Star (2019, Arizona League)

MiLB.com Arizona League Player of the Month (July 2019)

Baseball America All-Star Rookie Team (2019, Arizona League)

MiLB.com Organization All-Star (2019, SD)

- Posted a 20-game hitting streak to start his professional career from June 18-July 14, compiling 14 multi-hit efforts at a .446 clip.
- Posted 20 multi-hit efforts, a a 14-to-11 SO/BB ratio and swiped 15 bags in his 32 AZL contests.
- · Promoted to Fort Wayne on Aug. 3 but played in just 2 games (2-for-8, 2B, 1 BB, SB) before a left shoulder contusion landed him on the 7-day IL on Aug. 10.

#### **PERSONAL**

- Is the son of Chris and Ruth...Ruth, used to toss foam balls and rolled-up pairs of socks to play makeshift games of baseball in their kitchen...C.J. took his first swings at 18 months old, using an orange foam stick serving as the bat...as he got older, Chris had C.J. swinging other items, such as 2 PVC pipes linked by a chain - essentially, plastic nunchucks that emphasized the improtance of keeping the hands close to the body.
- C.J. has volunteered on behalf of the Muscular Dystrophy Association, CURE Childhood Cancer and as a youth baseball camp counselor.
- Perfect Game clocked him at 6.29 sec. in the 60-yard dash...he's been timed from home-to-first in less than 4 sec (an elite benchmark for MLB players) on a routine basis.

							C.J.	ABR	AMS	S CA	REE	R B <i>a</i>	TTI	NG									
Season	Team	League	AVG	G	AB	R	Н	2B	3B	HR	RBI	BB	S0	SB	CS	OBP	SLG	OPS	PA	HBP	SAC	SF	GIDP
2019	FW	A(Full)	.250	2	8	1	2	1	0	0	0	1	0	1	0	.333	.375	.708	9	0	0	0	0
	SD1	ROK	.401	32	142	40	57	12	8	3	22	10	14	14	6	.442	.662	1.104	156	2	0	2	3
	2 Teams	Minors	.393	34	150	41	59	13	8	3	22	11	14	15	6	.436	.647	1.083	165	2	0	2	3
Career	Minors		.393	34	150	41	59	13	8	3	22	11	14	15	6	.436	.647	1.083	165	2	0	2	3

#### CAREER TRANSACTIONS

**OPTIONS USED: 0/3** 

2019 Signed by SD as a first-round (6th overall) selection, June 17



## AUSTIN ADAMS



Height: 6-2 Weight: 226

Bats: R
Throws: R

austinadams\_63

54
RIGHT-HANDED
PITCHER

Full Name
Date of Birth
Current Residence

2021 Opening Day Age
MLB Service Time
MLB Debut

How Obtained

Contract Status

Austin Lance Adams

May 5, 1991 in Tampa, Florida

Tampa, Florida

29

July 15, 2017 @ CIN (with WSH)

Acquired from SEA along with C Austin Nola and RHP Dan Altavilla in exchange for OF Taylor Trammell, INF Ty France, C Luis Torrens and RHP Andres Muñoz on August 31, 2020 Signed through 2021

#### **QUICK HITS**

 In 2019 with SEA, posted 15.03 SO/9.0 IP as a reliever (49 SO, 291 IP), the 3rd-best among AL relievers (min. 100 BF). Trailed BOS Darwinzon Hernández-BOS (16.46) and BOS Matt Barnes (15.39) and ranked ahead of HOU Josh James (14.77) and TOR Ken Giles (14.09).

#### **2020 SEASON**

- Acquired by SD in a 7-player trade with SEA on Aug. 30 in one of the club's 6 trade deadline deals...reinstated from the IL on Sept. 20 (recovery from left knee surgery).
- Made his SD debut Sept. 22 vs. LAA, exactly a year and one day since his final outing as a Mariner (Sept. 21, 2019
   BAL), tossing a scoreless 1.0 IP.
- Made his 2nd consecutive scoreless appearance in Game 1 of the Sept. 25 doubleheader @ SF...he threw 18 pitches (15 strikes), 16 of which were sliders...the Giants swung at 10 of those sliders and whiffed on 7.
- Secured his 1st hold as a Padre in SD's season finale, a 5-4 win on Sept. 27 @ SF...allowed 2 ER and 1 HR...allowed multiple runs in just 3 of his 30 outings for SEA in '19.
- Struck out 6 of the 13 righties he faced (1-11, .091 clip) while lefties hit .500 (2-4).
- Limited batters to a 100 AVG (1-10) with runners on... opponents were hitless with RISP (0-5) and RISP/2 out (0-2).

**POSTSEASON**: Made the 1st postseason appearances of his career, allowing 1 earned run on 2 walks and 2 hit batters across 4 relief outings (5.40 ERA)...tossed 0.1 IP in 3 of the 4 appearances...earned the win in the decisive Game 3 Wild Card series vicotry vs. STL, a 4-0 bullpen shutout.

#### 2019

- Went 2-2 with 10 holds while posting a 3.77 ERA (13 ER, 31.0 IP) with 51 SO and 14 BB in 29 app. (2 GS) with SEA.
- Underwent left ACL reconstruction surgery in Dallas, performed by Dr. Daniel Cooper, on October 15...sustained the injury on September 21 at Baltimore.
- In 27 relief outings with Seattle, posted a 3.07 ERA (10 ER, 29.1 IP) with 49 strikeouts and 12 walks...tallied at least 1 strikeout in 23 of 27 relief appearances as a Mariner including 13 games with multiple strikeouts.

#### **ACCOLADES**

California League Mid-Season All-Star (2014, Inland Empire)

 Began the season with the Nationals and made 1 relief appearance for WSH (Apr. 20 at MIA)...DFA'd on Apr. 30... acquired by SEA from WSH in exchange for LHP Nick Wells and cash considerations on May 4.

#### 2018

 Appeared in 2 games with WSH from April 25-29; tossed 1.0 scoreless IP...spent most of the season with Triple-A Syracuse, going 1-4 with 9 saves and a 3.50 ERA.

#### 2012-2017

- Began the 2017 season with Syracuse (AAA) but broke into MLB with WSH...made his big league debut on July 15
   CIN...recalled on Sept. 1 and allowed just 1 ER in 5.0 IP over 5 games in the month...in 44 games with Syracuse, posted a 2.14 ERA (14 ER, 59.0 IP) while striking out 91.
- Spent most of the 2016 season with Arkansas (AA) for the 2nd year in a row...lowered his BB/9.0 IP ratio and WHIP from 2015...had a 3.05 ERA in 32 games with the Travelers.
- In 2015, appeared at 3 levels of the Angels minor league system and did not allow a home run in 55.0 IP...began the year with Inland Empire (A) before being promoted to ARK...posted a 2.95 ERA (12 ER, 36.2 IP) while striking out 49 in 27 appearances for the Travelers.
- Named to the 2014 Cal League Midseason All-Star Team... in 42 relief outings with Single-A Inland Empire, was 3-2 with 1 save and a 3.79 ERA (25 ER, 59.1 IP) with 80 SO.
- In **2013**, went 2-1 with 1 save in 27 relief outings with Burlington (A)...fanned 36 in 31.2 innings.
- Made his pro debut with Short-A Orem in 2012, where he recorded 4 saves in 24 relief outings.

#### **PERSONAL**

 Attended the University of South Florida from 2010-12, helping the Bulls to their first Big East Championship in 2012.

## AUSTIN ADAMS

	Team	League	W	L	ERA	G	GS	CG	SH0	SV	IP	Н	R	ER	HR	НВ	BB	S0	WHIP	AVG	AB	WP	GIDP	TBF	NP-S
2012	ORM	ROK	0	1	5.46	25	0	0	0	4	28.0	22	20	17	4	4	15	31	1.32	.220	100	6	3	121	N/A/N/A
2013	BUR	A(Full)	2	1	3.98	27	0	0	0	1	31.2	25	17	14	0	1	17	36	1.33	.212	118	14	2	136	28/19
2014	IE	A(Adv)	3	2	3.79	42	0	0	0	1	59.1	27	28	25	3	10	53	80	1.35	.141	191	14	7	261	603/323
2015	ARK	AA	1	1	2.95	27	0	0	0	1	36.2	22	13	12	0	2	31	49	1.45	.183	120	8	5	156	680/384
	IE	A(Adv)	2	-1	2.45	9	0	0	0	0	14.2	10	5	4	0	2	7	21	1.16	.189	53	3	1	62	158/91
	SLC	AAA	0	0	9.82	2	0	0	0	0	3.2	1	4	4	0	0	9	1	2.73	.091	11	1	0	20	87/32
	3 Teams	Minors	3	2	3.27	38	0	0	0	1	55.0	33	22	20	0	4	47	71	1.45	.179	184	12	6	238	925/507
2016	ARK	AA	0	1	3.05	32	0	0	0	4	41.1	29	14	14	2	3	24	61	1.28	.199	146	4	1	174	711/427
	ANG	ROK	0	0	3.00	2	0	0	0	0	3.0	1	1	1	0	0	0	2	0.33	.100	10	0	0	10	N/A/N/A
	2 Teams	Minors	0	1	3.05	34	0	0	0	4	44.1	30	15	15	2	3	24	63	1.22	.192	156	4	1	184	711/427
2017	WSH	MLB	0	0	3.60	6	0	0	0	0	5.0	4	4	2	0	1	8	10	2.40	.211	19	1	0	29	131/73
	SYR	AAA	6	2	2.14	44	0	0	0	5	59	44	22	14	2	4	37	91	1.37	.199	221	9	4	265	1040/666
2018	WSH	MLB	0	0	0.00	2	0	0	0	0	1.0	1	0	0	0	0	3	0	4.00	.250	4	0	0	7	24/11
	SYR	AAA	1	4	3.50	41	0	0	0	9	46.1	47	24	18	1	6	20	78	1.45	.260	181	3	3	211	834/522
2019	SEA	MLB	2	2	3.77	29	2	0	0	0	31.0	20	13	13	4	0	14	51	1.10	.183	109	2	3	124	508/321
	WSH	MLB	0	0	9.00	1	0	0	0	0	1.0	0	1	1	0	1	2	2	2.00	.000	3	2	0	6	33/16
	ARK	AA	1	0	0.00	2	0	0	0	0	2.0	0	0	0	0	0	2	5	1.00	.000	6	0	0	8	38/23
	FRE	AAA	0	1	2.70	8	0	0	0	1	10.0	7	4	3	0	0	3	20	1.00	.189	37	4	0	40	164/106
	TAC	AAA	0	0	0.00	4	0	0	0	0	4.1	1	0	0	0	0	0	7	0.23	.071	14	0	0	14	62/42
	2 Teams	MLB	2	2	3.94	30	2	0	0	0	32	20	14	14	4	1	16	53	1.13	.179	112	4	3	130	541/337
	3 Teams	Minors	1	1	1.65	14	0	0	0	1	16.1	8	4	3	0	0	5	32	0.80	.140	57	4	0	62	264/171
2020	SD	MLB	0	0	4.50	3	0	0	0	0	4.0	3	2	2	1	0	2	7	1.25	.200	15	1	0	17	74/43
Career		MLB	2	2	3.86	41	2	0	0	0	42.0	28	20	18	5	2	29	70	1.36	.187	150	6	3	183	770/464
Career		Minors	16	14	3.34	265	0	0	0	26	340.0	236	152	126	12	32	218	482	1.34	.195	1208	66	26	1478	4405/263
										,	WILD	CA	RD												
																	DD								NP-S
Season	Team	League	W	L	ERA	G	GS	CG	SH0	SV	IP	Н	R	ER	HR	HB	BB	S0	WHIP	AVG	AB	WP	GIDP	TBF	
Season 2020	<b>Team</b> SD	<b>League</b> MLB	<b>W</b> 1	<b>L</b>	<b>ERA</b> 9.00	<b>G</b> 2	<b>GS</b> 0	CG 0	<b>SHO</b> 0	<b>SV</b>	<b>IP</b> 1.0	<b>H</b>	<b>R</b>	ER 1	HR 0	<b>HB</b>	1	<b>SO</b>	1.00	.000	<b>AB</b> 3	<b>WP</b> 0	GIDP 0	TBF 5	22/11
														ER 1				1							22/11
									0	0		0	1	1				1							22/11
2020 Season	SD Team	MLB  League	1 W	0 L	9.00 ERA	2 <b>G</b>	0 <b>GS</b>	O CG	0 <b>SHO</b>	O DIV sv	1.0	O N SE	1 RU	1 ES ER	0 HR	1 HB	1 BB	1 <b>SO</b>	1.00 WHIP	.000 AVG	3 <b>AB</b>	0 WP	O GIDP	5 <b>TBF</b>	NP-S
2020	SD	MLB	1	0	9.00	2	0	0	0	o DIV	1.0 ISIOI	0 N SE	1 RII	1 <b>ES</b>	0	1	1	1	1.00	.000	3	0	0	5	
2020 Season	SD Team	MLB  League	1 W	0 L	9.00 ERA	2 <b>G</b>	0 <b>GS</b>	0 CG 0	0 <b>SHO</b> 0	OIV sv 0	1.0 ISIOI IP 0.2	O SE	1 RU R 0	1 <b>ER</b> 0	0 HR 0	1 HB	1 BB	1 <b>SO</b>	1.00 WHIP	.000 AVG	3 <b>AB</b>	0 WP	O GIDP	5 <b>TBF</b>	NP-S
2020 Season	SD Team	MLB  League  MLB	1 W	0 L	9.00 ERA	2 <b>G</b>	0 <b>GS</b>	O CG	0 <b>SHO</b> 0	OIV sv 0	1.0	O SE	1 RU R 0	1 ES ER	0 HR 0	1 HB	1 BB	1 <b>SO</b>	1.00 WHIP	.000 AVG	3 <b>AB</b>	0 WP	O GIDP	5 <b>TBF</b>	NP-S
2020 Season 2020	SD  Team SD	MLB  League	1 <b>W</b> 0	0 <b>L</b> 0	9.00 ERA 0.00	2 G 2	0 <b>GS</b> 0	0 CG 0	O ST	OIV SV 0	1.0 ISIOI IP 0.2	ON SE	I RIII R O O M I	I ES ER O	0 HR 0	1 HB 1	1 BB 1	1 <b>SO</b> 0	1.00 WHIP 1.50	.000 AVG .000	3 AB 2	0 <b>WP</b> 0	GIDP 0	5 <b>TBF</b> 4	NP-S 13/6
2020 Season 2020 Season	SD Team SD Team	MLB  League  MLB	1 W 0	0 L 0	9.00 ERA 0.00	2 G 2	0 GS 0	0 CG 0	0 SHO 0	O SE	1.0 ISIOI IP 0.2 ASON IP	O N SE H O	I RIE R O O MI	I ES ER O	HR 0	1 HB 1	1 BB 1 BB	1 SO 0	1.00 WHIP 1.50	.000 AVG .000	3 AB 2	0 WP 0	GIDP O	5  TBF  4	NP-S 13/6 NP-S
2020 Season 2020 Season	SD  Team SD  Team SD	MLB  League  MLB	1 W 0	0 L 0	9.00  ERA 0.00  ERA 5.40	2 G 2 G 4	0 GS 0	0 CG 0	0 SHO 0	O SE	1.0 ISIOI IP 0.2 ASON IP	O N SE H O	I RIE R O O MI	I ES ER O	HR 0	1 HB 1	1 BB 1 BB	1 SO 0	1.00 WHIP 1.50	.000 AVG .000	3 AB 2 AB 5	0 <b>WP</b> 0	0 GIDP 0 GIDP 0	5 <b>TBF</b> 4 <b>TBF</b> 9	NP-S 13/6 NP-S 35/17
2020 Season 2020 Season	SD Team SD Team SD	MLB  League  MLB  League  MLB	1 W 0	0 L 0	9.00  ERA 0.00  ERA 5.40	2 G 2 ONS	0	CG O	0 SHO 0 ST SHO 0	ODIV SV O SE	1.0  ISIOI IP 0.2  ASON IP 1.2	0 SE H 0 O	ERIE R 0	1 ES ER 0 BINI ER 1	0 HR 0 O	1 HB 1	1 BB 1 BB	1 SO 0	1.00 WHIP 1.50	.000 AVG .000	3 AB 2 AB 5	0 <b>WP</b> 0	0 GIDP 0 GIDP 0	5 <b>TBF</b> 4 <b>TBF</b> 9	NP-S 13/6 NP-S 35/17
2020 Season 2020 Season 2020	SD Team SD Team SD CL Sign	MLB  League MLB  League MLB	1 W 0	L 0 NSI	9.00  ERA 0.00  ERA 5.40  A CTIO	G 2 ONS	GS 0	CG O	SHO OST SHO	ODIV SV O SEL SV O	1.0 ISIOI IP 0.2 ASON IP 1.2	ON SEHOO	ERIL R 0	ES ER 0 BINI ER 1	HR 0  ED) HR 0	1 HB 1 2	1 BB 1	1	1.00 WHIP 1.50	.000  AVG .000  AVG	3 AB 2 OF	0 <b>WP</b> 0	0 GIDP 0 GIDP 0	5 <b>TBF</b> 4 <b>TBF</b> 9	NP-S 13/6 NP-S 35/17
2020  Season 2020  Season 2020	SD Team SD Team SD Acc	League MLB  League MLB  AREAR I	W 0 TRA	L 0 NS/ a eig	9.00  ERA 0.00  ERA 5.40  A CTII	G 2 2 ONS ound	GS 0 selection of the s	CG CG O	OST SHO O	ODIV SV O SEL SV O McG	1.0 ISIOI IP 0.2 ASON IP 1.2	ON SEHOOD	1  ERII  R 0  DMI  R 1	1 ES ER 0 BINI ER 1	HR 0  ED) HR 0	1 HB 1 2 Dann	BB 1 BB 2	1	1.00 WHIP 1.50	.000  AVG .000  AVG	3 AB 2 OF	0 <b>WP</b> 0	0 GIDP 0 GIDP 0	5 <b>TBF</b> 4 <b>TBF</b> 9	NP-S 13/6 NP-S

**AUSTIN ADAMS CAREER PITCHING** 



## DAN **ALTAVILLA**



Height: 5-11

Bats: R
Throws: R

Weight: 223 Throws

dan.altavilla3225 @DanAlt3225 57
RIGHT-HANDEI

Full Name Date of Birth

Current Residence
2021 Opening Day Age
MLB Service Time
MLB Debut

How Obtained

Contract Status

Daniel Altavilla

September 8, 1992 in McKeesport, Pennsylvania

Marisgold, Connecticut

28

3.063

August 27, 2016 @ CWS (with SEA)

Acquired from SEA along with C Austin Nola and RHP Austin Adams in exchange for OF Taylor Trammell, INF Ty France, C Luis Torrens and RHP Andres Muñoz on August 31, 2020 Signed through 2021

#### **QUICK HITS**

- Posted an overall 31.6 percent whiff rate in 2020, which was a career high and ranked in the 84th percentile among all ML pitchers.
- His four-seamer averaged at 97.2 mph in '20, ranking in the 96th percentile.
- Won the inaugural Brett Tomko Award given to NCAA Division II's Most Outstanding Pitcher in 2014 at Mercychurst (PA) College.
- Was the highest drafted non-Division 1 college player in 2014 when SEA selected him in the 5th round.

#### 2020 SEASON

- Acquired by SD in a 7-player trade with SEA on Aug. 30 in 1 of the club's 6 trade deadline deals...posted a 7.71 ERA his 13 app with SEA and a 3.12 ERA in 9 app. with SD.
- Was scoreless in 15 of his 22 total outings, allowing just 9 hits (.176 AVG), 4 walks and 16 SO in those outings...posted a 20.65 ERA (13 ER, 5.2 IP) and a .346 opponent AVG in the other 7 appearances.
- Retired the 1st batter in 15 of his 22 outings (,238 AVG).
- Recorded his 1st hold in his 2nd outing as a Padre on Sept.
   9 vs. COL...finished the regular season with his 2nd hold in Game 2 of the doubleheader on Sept. 26 at SF and his 1st win for SD the next day in the season finale on Sept. 27.
- Relied on 3 pitches: slider (49.9%), four seamer (47.4%) and changeup (2.8%).

**POSTSEASON**: Added to the Padres roster for the NLDS vs. LAD...made his 1st career postseason appearance on Oct. 7 in Game 2, tossing a hitless 8th inning to preserve the 6-5 defecti...allowed 1 run on 2 hits and 1 BB the next day in SD's Game 3 12-3 defeat.

#### 2019

 Named to the Mariners Opening Day roster but optioned to Tacoma (AAA) on March 23 when Seattle's ML roster was cut to 25 players...appeared in 29 games in the Mariners minor league system, posting a 4.31 ERA (15 ER, 311 IP) with 52 SO and 14 BB, splitting time between TAC (14 G), AA Arkansas (14 G) and Short-A Everett (1 G).

#### **ACCOLADES**

MiLB Organization All-Star (2016, SEA)

Southern League Mid-Season All-Star (2016, Jackson)

California League Post-Season All-Star (2015, Bakersfield)

- Went 2-1 with a 5.52 ERA (9 ER, 14.2 IP) with 12 BB and 18 strikeouts in 17 appearances with SEA.
- Did not allow a run over his last 5 games (5.0 IP) of the season, allowing only 1 hit with no BB and 5 SO during that span.

#### 2014-2018

- In 2018, went 3-2 with 5 holds and a 2.61 ERA (6 ER, 20.2 IP) with 23 SO and 15 BB in 22 outings over 3 stints with SEA.
- In 2017, was 1-1, 4.24 (22 ER, 46.2 IP) with 52 SO in 41 games with SEA...recorded his first ML win Apr. 6 at HOU...went 2-0, 1.54 (4 ER, 23.1 IP) with 6 saves in 20 games with Tacoma (AAA).
- Had a 0.73 ERA (1 ER, 12.1 IP) in 15 games with SEA in 2016...made his ML debut Aug. 27 at CHW (1.0 ShO IP)... was 7-3, 1.91 (12 ER, 56.2 IP) with 16 saves in 43 games with Jackson (AA).
- Spent the **2015** season with High-A Bakersfield...led Cal League in starts (28) and shutouts (1).
- Began pro career with Short-A Everett in 2014...was 5-3 with a 4.36 ERA (32 ER, 66.0 IP) in 14 starts.

#### **PERSONAL**

- Graduated from Elizabeth Forward (PA) High School in 2011.
- Attended Mercyhurst (PA) College (2011-2014)...won inaugural Brett Tomko Award given to NCAA Division II's Most Outstanding Pitcher in '14...also was the 2014 ABCA/ Rawlings Division II National Pitcher of the Year.
- Became the highest drafted non-D1 college player in '14 when SEA selected him in the 5th round.

## DAN **ALTAVILLA**

							D	AN	ALT <i>i</i>	VIL	LA C	ARI	EER	PIT	CH	ING									
Season	Team	League	W	L	ERA	G	GS	CG	SHO	SV	IP	Н	R	ER	HR	НВ	BB	SO	WHIP	AVG	AB	WP	GIDP	TBF	NP-S
2014	EVE	A(Short)	5	3	4.36	14	14	0	0	0	66.0	74	36	32	7	4	32	66	1.61	.288	257	4	7	293	N/A/N/A
2015	BAK	A(Adv)	6	12	4.07	28	28	1	1	0	148.1	138	82	67	11	7	53	134	1.29	.246	560	13	8	628	623/402
2016	SEA	MLB	0	0	0.73	15	0	0	0	0	12.1	11	1	1	0	1	1	10	0.97	.244	45	1	1	48	172/117
	JXN	AA	7	3	1.91	43	0	0	0	16	56.2	40	15	12	3	3	22	65	1.09	.196	204	2	0	235	967/602
2017	SEA	MLB	1	1	4.24	41	0	0	0	0	46.2	43	27	22	9	1	20	52	1.35	.242	178	9	3	203	768/474
	TAC	AAA	2	0	1.54	20	0	0	0	6	23.1	17	4	4	1	1	15	36	1.37	.205	83	2	1	100	420/250
2018	SEA	MLB	3	2	2.61	22	0	0	0	0	20.2	11	7	6	2	2	15	23	1.26	.162	68	4	3	85	360/213
	ARK	AA	0	0	0.00	1	0	0	0	0	1.0	0	0	0	0	0	0	2	0.00	.000	3	0	0	3	15/9
	TAC	AAA	0	2	9.45	9	1	0	0	0	6.2	9	8	7	2	1	4	7	1.95	.300	30	1	0	35	141/88
	2 Teams	Minors	0	2	8.22	10	1	0	0	0	7.2	9	8	7	2	1	4	9	1.70	.273	33	1	0	38	156/97
2019	SEA	MLB	2	1	5.52	17	0	0	0	0	14.2	9	9	9	1	0	12	18	1.43	.180	50	2	1	64	294/183
	ARK	AA	3	0	1.10	14	0	0	0	4	16.1	7	3	2	1	0	3	25	0.61	.125	56	0	0	59	243/169
	TAC	AAA	2	1	8.36	14	0	0	0	0	14.0	11	13	13	0	4	11	25	1.57	.212	52	1	0	67	260/152
	EVE	A(Short)	0	0	0.00	1	0	0	0	0	1.0	0	0	0	0	0	0	2	0.00	.000	3	0	0	3	15/9
	3 Teams	Minors	5	1	4.31	29	0	0	0	4	31.1	18	16	15	1	4	14	52	1.02	.162	111	1	0	129	518/330
2020	SEA	MLB	1	2	7.71	13	0	0	0	1	11.2	12	11	10	3	0	7	14	1.63	.255	47	0	0	54	217/133
	SD	MLB	1	1	3.12	9	0	0	0	0	8.2	6	3	3	0	0	5	10	1.27	.200	30	2	2	35	146/82
	2 Teams	MLB	2	3	5.75	22	0	0	0	1	20.1	18	14	13	3	0	12	24	1.48	.234	77	2	2	89	363/215
Career		MLB	8	7	4.00	117	0	0	0	1	114.2	92	58	51	15	4	60	127	1.33	.220	418	18	10	489	1957/1202
Career		Minors	25	21	3.70	144	43	1	1	26	333.1	296	161	137	25	20	140	362	1.31	.237	1248	23	16	1423	2684/1681

										DIVI	SIO	N SI	RII	S											
Season	Team	League	W	L	ERA	G	GS	CG	SHO	SV	IP	Н	R	ER	HR	НВ	BB	S0	WHIP	AVG	AB	WP	GIDP	TBF	NP-S
2020	SD	MLB	0	0	4.50	2	0	0	0	0	2.0	2	1	1	0	0	1	2	1.50	.286	7	0	0	9	44/31

	CAREER TRANSACTIONS	OPTIONS USED: 3/3
2014	Signed by SEA as a fifth-round selection in the First-Year Player Draft, June 7	
2020	Acquired by SD from SEA in a seven-player trade, August 31	



## PEDRO AVILA



Height: 5-11

AH-vee-la

Bats: R

Weight: 217 Throws: R

pedroavilapuentes

RIGHT-HANDED PITCHER

Full Name Date of Birth Current Residence 2021 Opening Day Age MLB Service Time

MLB Service Time
MLB Debut
How Obtained
Contract Status

Pedro Manuel Avila Puentes

January 14, 1997 in Caracas, Venezuela

Caracas, Venezuela

24

0.002

April 11, 2019 @ ARI (with SD)

Acquired from WSH in exchange for Derek Norris on December 2, 2016

Signed through 2021

#### **QUICK HITS**

- Made his ML debut in his start on April 11, 2019 at ARI (1 run, 4 hits, 5 SO, 1 BB), which was his only appearance for SD in 2019 at the big league level. Prior to his debut, his 1 start for Amarillo (AA) was the highest level at which he had pitched.
- Underwent Tommy John surgery on September 14, 2019.
- On August 8, 2017, struck out a Fort Wayne (A) record 17 batters with 0 BB allowed.
- His 142 SO in 2018 ranked 2nd in the California League and 3rd in the Padres system while his 170 SO in 2017 led all SD farmhands.

#### **2020 SEASON**

 Did not pitch while rehabbing from Tommy John surgery (performed on September 14, 2019).

#### 2019

- Made his ML debut for SD on April 11 at ARI and spent
  the rest of the season between Amarillo (AA) and the
  AZL Padres (R)...after ending his rehab program for a
  strained right elbow with the AZL Padres, Avila made 1
  start for AMA in August before aggravating the injury and
  undergoing Tommy John surgery on Sept. 14.
- Tossed 5.1 innings of 1-run, 4-hit ball in his ML debut on April 11 at ARI, striking out 5 and walking 1 but did not factor into SD's 7-6 eventual win...with his start, it marked the 1st time in SD history in which the team saw 3 debuts as a starting pitcher within the 1st 14 games of a season (also: Nick Margevicius on March 30 vs. SF and Chris Paddack on March 31 vs. SF).
- The Padres posted 6 consecutive ML debuts of 5.0+ innings and 2 earned runs-or-fewer, with Avila's being the 4th...in order: Jacob Nix (2018), Nick Margevicius, Chris Paddack, Pedro Avila, Cal Quantrill and Logan Allen...the Padres became the 1st team to string together 6 straight such ML debuts overlapping seasons since the Los Angeles Dodgers from August 2002 to May 2008.
- Made just 1 start for AMA prior to his big league debut, a 1-run, 2-hit outing across 6.0 IP on April 6 at Corpus Christi...prior to 2019, he had not made an appearance above A-ball.

#### **ACCOLADES**

California League Mid-Season All-Star (2018, Lake Elsinore)

#### 2018

- Spent the entire season with Lake Elsinore (A), going 7-9 with a 4.27 ERA (62 ER, 130.2 IP) across 24 appearances (20 starts).
- Earned California League Mid-Season All-Star honors and logged a career-high 130.2 IP...his 142 SO led all LE hurlers, ranked 2nd in the CAL and 3rd in the Padres system.
- Allowed 3 earned runs-or-fewer in 8 of his 10 outings (3.72 ERA) in the first 2 months of the season from April 8-May 31.
- For LE, earned the win in each of his 6 outings (3 starts) from July 5-August 5...went 4-0 with a 2.67 ERA (9 ER, 30.1 IP) and 33 SO against 8 BB over the stretch.
- Recorded 4 double-digit SO games, including a seasonhigh 11 punch outs in his season finale on August 29 at Inland Empire.

- Split the season between LE and Fort Wayne (A) after being acquired by SD in the offseason from WSH in exchange for C Derek Norris.
- Pitched to a combined 8-5 record between LE and FW with a 3.70 ERA (53 ER, 129.0 IP) across 24 appearances (23 starts)...his 170 SO led the Padres farm system.
- Began the season with LE where he made 10 appearances (9 starts), posting a 4.98 ERA (24 ER, 43.1 IP).
- Assigned to FW on June 12 where he went 7-1 with a 3.05 ERA (29 ER, 85.2 IP) with 117 SO against 15 BB.
- Recorded 4 double-digit SO games, including a franchisebest 17 punch outs and 0 BB on August 8 at Great Lakes, retiring the final 19 batters he faced and striking out 9 of his last 10.
- Tabbed by Baseball America has having the best curveball in the Padres' system following the season.

## PEDRO AVILA

**NON-ROSTER INVITE** 

#### 2016

 Spent the entire season with Hagerstown (A) of WSH, going 7-7 with a 3.48 ERA (36 ER, 93.0 IP) with 92 SO against 38 BB across 20 appearances (all starts).

#### 2015

 Made his professional debut with the DSL Nationals (R) while also making 1 appearance for the GCL Nationals (R), going a combined 7-3 with a 2.12 ERA (15 ER, 63.2 IP), 92 SO against 18 BB.

							F	PED	RO I	AVII	LA C	ARE	ER	PIT(	CHII	NG									
Season	Team	League	W	L	ERA	G	GS	CG	SHO	SV	IP	Н	R	ER	HR	НВ	BB	S0	WHIP	AVG	AB	WP	GIDP	TBF	NP-S
2015	NAT	ROK	1	0	0.00	1	0	0	0	0	4.0	1	0	0	0	1	1	5	0.50	.077	13	1	0	15	N/A/N/A
	DSL NAT	ROK	6	3	2.26	13	13	0	0	0	59.2	46	22	15	1	5	17	87	1.06	.211	218	8	1	244	N/A/N/A
	2 Teams	Minors	7	3	2.12	14	13	0	0	0	63.2	47	22	15	1	6	18	92	1.02	.203	231	9	1	259	N/A/N/A
2016	HAG	A(Full)	7	7	3.48	20	20	0	0	0	93.0	86	41	36	10	7	38	92	1.33	.249	346	3	7	395	1408/862
2017	LE	A(Adv)	1	4	4.98	10	9	0	0	0	43.1	50	31	24	2	2	18	53	1.57	.284	176	12	4	197	773/450
	FW	A(Full)	7	1	3.05	14	14	0	0	0	85.2	74	31	29	3	5	15	117	1.04	.231	320	2	3	345	1187/763
	2 Teams	Minors	8	5	3.70	24	23	0	0	0	129.0	124	62	53	5	7	33	170	1.22	.250	496	14	7	542	1960/1213
2018	LE	A(Adv)	7	9	4.27	24	20	0	0	1	130.2	136	69	62	8	5	54	142	1.45	.270	504	13	17	568	2112/1324
2019	SD	MLB	0	0	1.69	1	1	0	0	0	5.1	4	1	1	0	1	2	5	1.13	.200	20	0	0	23	85/55
	AMA	AA	0	2	8.25	3	3	0	0	0	12.0	14	12	11	4	1	6	13	1.67	.286	49	1	0	56	213/135
	SD1	ROK	0	1	0.90	3	2	0	0	0	10.0	5	1	1	0	0	2	15	0.70	.143	35	1	0	37	75/66
	SD2	ROK	0	0	9.00	1	1	0	0	0	2.0	2	2	2	1	1	1	3	1.50	.250	8	1	0	10	19/14
	3 Teams	Minors	0	3	5.25	7	6	0	0	0	24.0	21	15	14	5	2	9	31	1.25	.228	92	3	0	103	307/215
Career	Multiple	MLB	0	0	1.69	1	1	0	0	0	5.1	4	1	1	0	1	2	5	1.13	.200	20	0	0	23	85/55
Career	Multiple	Minors	29	27	3.68	89	82	0	0	1	440.1	414	209	180	29	27	152	527	1.29	.248	1669	42	32	1867	5787/3614

	CAREER TRANSACTIONS	OPTIONS USED: 1/3
2014	Signed by WSH as an international free agent, July 5	
2016	Acquired by SD from WSH in exchange for C Derek Norris, December 2	



## MICHEL BAEZ



Height: 6-6 Weight: 234 Bats: R Throws: R

○)<sub>®</sub> MEE-shell BYE-ez

@BaezCruz1 michelbaez20 49
RIGHT-HANDED

**PITCHER** 

Full Name
Date of Birth
Current Residence
2020 Opening Day Age
MLB Service Time
MLB Debut
How Obtained
Contract Status

Michel Baez Cruz

January 21, 1996 in Havana, Cuba Port Au Prince, Haiti

25

0.104

July 23, 2019 @ NYM (with SD)

Signed as an international free agent on December 13, 2016

Signed through 2021

#### **QUICK HITS**

MOVING UP QUICKLY Baez made his ML debut on July 23, 2019 at NYM. Teammate Adrian Morejon made his debut 2 days prior on July 21, making the duo the 3rd and 4th players, respectively, from the entire 2016 International Signing Class to make their ML debuts, behind only TOR's RHP Elvis Luciano and INF/OF Lourdes Gurriel Jr.

**HOT START** Began his ML career with a career-best 10.1-innings scoreless streak across his first 7 outings from July 23-August 11, 2019, during which opponents went 7-for-33 (.212).

**FROM BASEBALL AMERICA** Entered the 2020 season ranked by *Baseball America* as the Padres No. 8 prospect and the Padres No. 5 pitching prospect.

**THE CUBAN MISSILE** The native of Havana, Cuba also goes by the pseudonym "The Cuban Missile."

#### **2020 SEASON**

- Recalled from the alternate training site on Aug. 19 and made 3 appearances (1 start) for SD before being optioned back to the ATS on Aug. 30.
- A career-high-tying 3 of his 4 earned runs came in his 1st outing on Aug. 20 vs. TEX.
- Tossed 2.0 shutout innings on Aug. 25 vs. SEA, striking out 4 of the 7 batters he faced, allowing just 1 walk and no hits while striking out 4.
- Made his 2nd career start on Aug. 29 @ COL, tossing 2.1 innings of 1-run, 4-hit ball.
- Relied on 3 pitches: four seamer (55.6%), changeup (41.4%) and slider (3.0%).
- Was added to the Padres 40-man postseason player pool but did not appear on their rosters for the Wild Card or NLDS series.

#### 2019

 Began the campaign with Amarillo (AA) before having his contract selected by SD on July 21...was tabbed as the No. 70 prospect in MLB Pipeline's Top 100 and as the Padres No. 5 prospect at the time of his ML debut on July 23 at NYM.

#### **ACCOLADES**

California League Pitcher of the Week (June 10, 2018)

- Began the season on the Injured List and was reinstated by AMA on May 21...went 1-0 over 5 appearances in July with a 1.04 ERA...did not allow a run in his last 4 outings with AMA.
- Began his ML career with a career-best 10.1-innings scoreless streak from July 23-August 11, during which opponents went 7-for-33 (.212) with 4 BB and 9 SO... snapped his scoreless streak on August 13 vs. TB after giving up a career-high-tying 3 ER and the 1st HR of his ML career.
- Posted a 9.0-scoreless inning streak from Aug. 20-Sept.
   10, during which hitters went 5-for-34 (147) with 5 BB and
   10 SO.
- Suffered his 1st ML loss on Aug. 13 vs. TB (3 ER in 1.0 IP) and his 1st ML win on Sept. 10 vs. CHC (0 hits in 1.0 IP).
- Held opponents scoreless in 19 of his 24 ML outings and tossed a career-high 2.0 innings on 4 occasions.
- Made his 1st big league start on the final day of the regular season (Sept. 29 at ARI), his 1st professional start since Aug. 30, 2018 at Midland (AA)...tossed 2.0 scoreless innings with a career-high 4 SO and just 1 BB allowed.
- Held NL West opponents scoreless through his 1st 9.2 IP against them from July 27-Sept. 6...did not give up a run against divisional opponents until Sept. 13 at COL, and he went on to post a 2.04 ERA (4 ER, 17.2 IP) vs. the NL West with 19 SO and a .219 opponent batting AVG.
- Lefties hit .212 (11-for-52) with 10 SO and 3 HR...righties hit .233 (14-for-60) with 18 SO and 0 HR.
- In 12 games on the road, pitched to a 2.35 ERA (4 ER, 15.1 IP) with a .204 opponent AVG, as opposed to a 3.77 ERA (6 ER, 14.1 IP) with a .241 opponent AVG in 12 games at home.
- Relied on 4 pitches: four-seamer (58.7%), changeup (33.2%), slider (5.2%) and curve (2.9%)...opponents hit .207 with 15 SO against his four seamer and .205 with 13 SO against his changeup.

## MICHEL BAEZ

#### 2018

- Began the season with LE, posting a 2.91 ERA (28 ER, 86.2 IP) in 17 appearances and a .229 opponent AVG...he fanned 92 while walking 33.
- Named California League Pitcher of the Week honors for the week of June 10.
- Promoted to SA on August 9, and he made his Texas League debut on August 10 vs. Tulsa...finished the season with the Missions, going 0-3 in his 4 starts and owning a 7.36 ERA (15 ER, 18.1 IP) with a .301 opponent clip.
- Made his 2nd minor league postseason appearance and his first with SA, starting Game 1 of the semifinal game at Corpus Christi and Game 2 of the TL Championship at Tulsa...SA dropped both games, and he pitched a combined 10.2 IP with 7 hits and 6 runs (earned) allowed with 15 SO against 6 BB.

#### 2017

- In his 1st professional season, posted a 2.54 ERA (18 ER, 63.2 IP) in 11 appearances (all starts) between AZL Padres (R) and Fort Wayne (A).
- Made just 1 start for AZL Padres, working 5.0 IP and fanning 7...finished the season having fanned 89 batters while walking just 10.
- Promoted to FW on July 4 and made his Midwest League debut on that same day...opponents hit just .192 (41-for-214) against him with 8 HR and 8 BB allowed in his 10 starts and 58.2 IP.
- Made two MWL postseason appearances (both starts) at Bowling Green and Dayton, going 2-0 and not allowing a single run in 12.0 innings of work.

							N	IICI	HEL	BA	EZ C	ARE	ER	PIT	CHI	NG									
Season	Team	League	W	L	ERA	G	GS	CG	SHO	SV	IP	Н	R	ER	HR	НВ	BB	SO	WHIP	AVG	AB	WP	GIDP	TBF	NP-S
2017	FW	A(Full)	6	2	2.45	10	10	0	0	0	58.2	41	16	16	8	2	8	82	0.84	.192	214	6	0	225	811/555
	SD1	ROK	1	0	3.60	1	1	0	0	0	5.0	2	2	2	1	0	2	7	0.80	.133	15	1	0	18	N/A/N/A
	2 Teams	Minors	7	2	2.54	11	11	0	0	0	63.2	43	18	18	9	2	10	89	0.83	.188	229	7	0	243	811/555
2018	SA	AA	0	3	7.36	4	4	0	0	0	18.1	22	20	15	4	2	12	21	1.85	.301	73	2	0	87	359/220
	LE	A(Adv)	4	7	2.91	17	17	0	0	0	86.2	73	32	28	5	4	33	92	1.22	.229	319	3	0	363	1471/917
	2 Teams	Minors	4	10	3.69	21	21	0	0	0	105.0	95	52	43	9	6	45	113	1.33	.242	392	5	0	450	1830/1137
2019	SD	MLB	1	1	3.03	24	1	0	0	0	29.2	25	10	10	3	3	14	28	1.31	.223	112	1	0	131	521/323
	AMA	AA	3	2	2.00	15	0	0	0	1	27.0	22	9	6	1	2	11	38	1.22	.216	102	1	1	115	457/303
2020	SD	MLB	0	0	7.71	3	1	0	0	0	4.2	7	4	4	0	0	2	7	1.93	.333	21	0	0	23	99/59
Career	Multiple	MLB	1	1	3.67	27	2	0	0	0	34.1	32	14	14	3	3	16	35	1.40	.241	133	1	0	154	620/382
Career	Multiple	Minors	14	14	3.08	47	32	0	0	1	195.2	160	79	67	19	10	66	240	1.16	.221	723	13	1	808	3098/1995

#### **CAREER TRANSACTIONS**

OPTIONS USED: 1/3

2016 Signed by SD as an international free agent, December 13



## NICK BURD



Height: 6-4 Weight: 226

BUR-dee

nickhur19

@NickyBurdi19

Bats: R Throws: R 43

**PITCHER** 

Full Name
Date of Birth
Current Residence
2021 Opening Day Age
MLB Service Time
MLB Debut
How Obtained
Contract Status

Nicholas Edward Burdi

January 19, 1993 in Hinsdale, Illinois North Providence, Rhode Island

28

3.000

September 11, 2018 @ STL (with PIT)

Signed as a minor league free agent on December 20, 2020

Signed through 2021

#### **QUICK HITS**

- Joins the Padres having made 16 big league appearances (9.49 ERA) for PIT (2018-20) and 90 minor league appearances (3.44 ERA) between the PIT and MIN farm systems (2014-17).
- Holds Louisville single-season (18 in 2014) and career records (34) for saves. Was named a Golden Spikes Award finalist in 2014 after posting a 0.49 ERA (2 ER, 370 IP), 65 strikeouts and 18 saves in 32 games as a junior.

#### 2020 SEASON

- Made PIT's Opening Day roster for the second straight season, going 0-1 with a 3.86 ERA (1 ER, 2.1 IP) in 3 appearances.
- Made season debut in the club's 3rd game on July 26 at STL and struck out the side in order in the 9th inning.
- Picked up his first Major League save on July 28 vs. MIL.
- Suffered the loss on August 3 at MIN his final outing of the season
- Was placed on the 45-day injured list on Aug. 5 with a right elbow injury.

#### 2019

- Was the lone rookie pitcher on PIT's Opening Day roster.
- Made his season debut on Mar. 28 at CIN and struck out all 3 of the batters he faced.
- · Suffered first big league loss on April 3 vs. STL.
- Struck out all three Chicago batters he faced at Wrigley Field on April 8.
- Won his first Major League game on April 12 at WSH.
- Made 6 straight scoreless appearances from April 6-17 (6.0 IP).
- Picked up his second win on April 17 at DET.
- Left the game on April 22 vs. Arizona with right bicep/ elbow pain and was placed on the 10-day IL on April 23... transferred to the 60-day IL on May 11.
- Underwent surgery on June 25 by Dr. Robert Thompson (Washington University vascular surgeon) aimed to relieve

#### **ACCOLADES**

All-Prospect Team (2015: Scottsdale, AFL)

Rising Stars (2015: Scottsdale, AFL)

symptoms of neurogenic thoracic outlet syndrome...had additional surgery on September 11 in Dallas by Dr. Keith Meister to address intermittent lateral forearm symptoms; the procedure performed by Dr. Meister released fascial tissue around the lateral forearm region.

#### 2018

- Ranked as PIT's No. 25 prospect by Baseball America prior to the season.
- Spent most of the season recovering from Tommy John surgery (performed on May 3, 2017)...placed on the 60-day IL on February 20.
- Made his organizational debut with Bradenton (A) on July 16 vs. Jupiter; had three strikeouts in 1.0 IP.
- Had rehab transferred to Altoona (AA) on July 23 and made 3 appearances with the Curve.
- Transferred to Indianapolis (AAA) on Aug. 14...suffered losses on Aug. 15 at Scranton/WB and Aug. 22 vs. Columbus...was returned from his rehab assignment and reinstated from the IL on Sept. 1.
- Spent final month of the season with the Pirates...made ML debut on Sept. 11 at STL and allowed 4 runs (3 earned) in 0.1 IP...also pitched a scoreless inning on Sept. 23 vs. MIL.

- Ranked as MIN No. 16 prospect prior to the season (MiLB).
- Began season with Chattanooga (Twins' AA) and made 6 straight scoreless appearances (7.1 IP) thru April 26.
- Surrendered his only run via a solo homer on April 28 at Jacksonville...tallied saves on May 16 and May 21...did not allow a run in his last 7 outings between May 5-21 (8.2 IP).
- Made his final app. on May 21; suffered a tear of his ulnar collateral ligament in his right elbow and underwent Tommy John surgery on May 31 (Dr. Keith Meister).
- Selected by PHI in the 3rd round of the Major League Phase of the Rule 5 Draft on Dec. 14; was then acquired by the Pirates in exchange for international slot money.

**NON-ROSTER INVITE** 

#### 2014-2016

- In 2016, was ranked by Baseball America as the 10th-best prospect in the MIN system prior to the season... attended spring training with the Twins; was reassigned to minor league camp on March 17 and began season with Chattanooga (AA)...Appeared in just 3 games with the Lookouts due to 2 stints on the IL between April 7-22 and May 5 thru the end of the season...suffered a bone bruise on his right humerus and did not pitch after April 28.
- Ranked by Baseball America as MIN 7th-best prospect entering the 2015 season...began campaign with Chattanooga before being transferred to Ft. Myers (A) on 6/30...did not allow a run in 11 of his 13 appearances with the Miracle while striking out 29 batters and walking 3 in 20.0 IP...returned to the Double-A level on Aug. 13... combined to record 83 strikeouts in 43 games (63.2 IP) between both levels...made 8 appearances with Scottsdale during the Arizona Fall League (8.0ip/2h/0r/1bb/11so).
- Split his first professional season in 2014 in the Twins organization between Single-A affiliates Cedar Rapids and Ft. Myers...allowed 6 runs in his first 6 appearances with CR before making 7 straight scoreless outings (8.0 IP)... was promoted to Ft. Myers on Aug. 12...combined to strike out 38 batters in 20.1 innings of work with the 2 clubs...was listed as having the best fastball in the Midwest League, in addition to having the best fastball and best slider in the Twins system according to Baseball America.

#### **PERSONAL**

- · Wife's name is Rebecca.
- Ranked by Perfect Game USA as one of the top 50 players in the nation in the class of 2011...was named Most Valuable Player for the East Team at the 2010 Under Armour All-American Game...Earned All-American, All-State and All-Conference honors and was 22-2 during his high school career.
- Is a 2011 graduate of Downers Grove (IL) South High School, where he was a 3-year letter winner in baseball... also earned 2 letters in football as a guarterback.
- Went 7-1 with a 1.21 ERA and 70 strikeouts as a senior and 9-0 with a 0.89 ERA, 2 saves and 90 strikeouts during his junior season.
- Pitched 3 seasons for the University of Louisville from 2012-14 and went 7-6 with a 1.80 ERA (19 ER, 95.0), 141 SO and 34 saves in 74 career games (3 starts).
- Holds Louisville single-season (18 in 2014) and career records (34) for saves..was named a Golden Spikes Award finalist in 2014 after posting a 0.49 ERA (2 ER, 37.0 IP), 65 strikeouts and 18 saves in 32 games as a junior.
- Was ranked by MLB as the 31st overall prospect and the 36th overall by Baseball America entering the 2014 draft.

								NIC	КВ	URI	DI CA	REE	R P	ITC	HIN	G									
Season	Team	League	W	L	ERA	G	GS	CG	SHO	SV	IP	Н	R	ER	HR	НВ	BB	SO	WHIP	AVG	AB	WP	GIDP	TBF	NP-S
2014	CR	A(Full)	0	0	4.15	13	0	0	0	4	13.0	8	6	6	0	0	8	26	1.23	.174	46	2	0	54	25/18
	FTM	A(Adv)	2	0	0.00	7	0	0	0	1	7.1	5	0	0	0	1	2	12	0.95	.208	24	2	0	28	52/34
2015	FTM	A(Adv)	2	2	2.25	13	0	0	0	2	20.0	12	7	5	1	0	3	29	0.75	.179	67	5	1	73	27/17
	CHA	AA	3	4	4.53	30	0	0	0	2	43.2	40	25	22	3	1	32	54	1.65	.242	165	3	2	205	804/489
2016	CHA	AA	1	0	9.00	3	0	0	0	0	3.0	4	3	3	0	0	1	1	1.67	.308	13	0	0	14	53/37
2017	CHA	AA	2	0	0.53	14	0	0	0	1	17.0	9	1	1	1	0	4	20	0.76	.161	56	0	2	61	234/154
2018	BRD	A(Adv)	0	0	4.50	2	2	0	0	0	2.0	1	1	1	1	0	0	6	0.50	.143	7	0	0	7	27/20
	ALT	AA	0	0	6.75	3	0	0	0	0	4.0	6	3	3	0	1	2	3	2.00	.375	16	3	1	19	61/41
	IND	AAA	0	2	5.40	5	0	0	0	0	5.0	9	4	3	0	0	4	5	2.60	.375	24	1	0	28	90/54
	PIT	MLB	0	0	20.25	2	0	0	0	0	1.1	3	4	3	1	0	2	2	3.75	.375	8	0	0	10	35/20
2019	PIT	MLB	2	1	9.35	11	0	0	0	0	8.2	11	9	9	1	0	3	17	1.62	.297	37	1	0	40	161/118
2020	PIT	MLB	0	1	3.86	3	0	0	0	1	2.1	2	1	1	0	0	2	4	1.71	.250	8	0	1	10	46/27
Career	Multiple	MLB	2	2	9.49	16	0	0	0	1	12.1	16	14	13	2	0	7	23	1.86	.302	53	1	1	60	242/165
Career	Multiple	Minors	10	8	3.44	90	2	0	0	10	115.0	94	50	44	6	3	56	156	1.30	.225	418	16	6	489	1373/864

	CAREER TRANSACTIONS	OPTIONS USED: 0/3
2014	Signed by MIN as a second-round selection in the First-Year Player Draft, June 24	
2017	Selected by PHI from MIN in the Major League Phase of Rule 5 Draft, January 8	
	Acquired by PIT from PHI in exchange for international slot money, December 14	
2020	Signed by SD as a minor league free agent, December 20	



## DANIEL CAMARENA



Height: 5-11

Weight: 205 Throws: L

72
LEFT-HANDED
PITCHER

Full Name
Date of Birth
Current Residence
2021 Opening Day Age
MLB Service Time
How Obtained
Contract Status

Daniel Ricardo Camarena

Bonita, California

November 9, 1992 in Bonita, California

28

0.000

Signed as a minor league free agent on February 13, 2020

Signed through 2021

#### **OUICK HITS**

- Joins the Padres after 7 seasons in the NYY, CHC and SF farm systems.
- Grew up in Bonita, Calif., and had committed to play at the University of San Diego before signing with NYY.
- Graduated from Cathedral Catholic High School in San Diego and went 9-1 with a 0.53 ERA as a senior in 2011, earning MaxPreps' All-State Team honors.

#### 2020 SEASON

 Spent the campaign at the Padres' alternate training site as part of the club's 60-man player pool but did not appear on the active roster in 2020.

#### 2019

- Signed a minor league contract with MIN in January and made 1 start for Rochester (AAA) in April before being released by MIN on Apr. 29.
- Signed by NYY to a minor league contract on May 8 and went on to make 17 app. (16 starts) for Scranton/Wilkes-Barre, going 4-8 with a 6.27 ERA (69 ER, 99.0 IP) and 88 SO against 22 BB.

#### 2018

- Signed by CHC as a minor league free agent and spent time in the Cubs' ML Spring Training camp before being re-acquired by NYY in exchange for future considerations.
- Made 8 appearances (all starts) for SWB and posted a 5.08 ERA (22 ER, 39.0 IP) before being released by NYY on May 20.
- Signed by SF to a minor league contract on May 24 and spent the majority of the campaign with Sacramento (AAA), going 1-8 with a 5.65 ERA (50 ER, 79.2 IP) in 16 app. (15 starts)...also made 1 start for Richmond (AA) on July 22 vs. Akron, allowing 2 ER across 7 IP.

#### 2017

 Went 6-6 with a 3.65 ERA (48 ER/118.1 IP) between Trenton (AA) and SWB...combined to walk just 31 in 118.1 innings while striking out 78.

#### **ACCOLADES**

Florida State League Mid-Season All-Star (2014, Tampa)

#### 2016

- Went 10-7 with 1 complete game, 1 save and a 3.68 ERA (58 ER, 141.2 IP) in 29 app. (22 starts) between Tampa (A), TRN (AA) and SWB...his 1.52 BB/9.0 IP ratio was 15th-lowest among all minor leaguers (min. 140.0 IP).
- Began the year with TAM and was 1-0 with a 1.50 ERA (1 ER/6.0 IP) in 2 relief appearances.
- Pitched the majority of the season at TRN, going 9-6 with one complete game, one save and a 3.68 ERA (53 ER/129.2 IP) in 25 games (22 starts).
- In his first 10 starts with the Thunder, was 5-1 with a 1.63 ERA (10 ER/55.1 IP).
- Was 0-1 with a 6.00 ERA (4 ER, 6.0 IP) in 2 relief appearances for SWB early in the season...made 1 postseason start for Scranton/WB, tossing 5.1 scoreless innings (5H, 1BB, 4K) at Gwinnett to earn the win in Game 1 of the Governors' Cup Championship Series.
- Was tabbed by Baseball America as having the "Best Control" among Eastern League pitchers.

#### 2012-15

- Missed the 2015 season while recovering from a procedure to remove bone spurs from his left elbow.
- Split the 2014 season between TAM and TRN, combined to go 7-11 with a 3.40 ERA (54 ER/143.0 IP) in 26 starts... posted the third-lowest ERA in the organization and was named a Florida State League mid-season All-Star.
- Made 25 appearances (21 starts) with Charleston (A) in 2013...was 4-6 with a 4.42 ERA (55 ER/112.0 IP)...made 4 consecutive scoreless appearances (3 starts) from June 15-July 4 (18.0 IP), holding opponents to a .036 AVG (2-for-55) in that span.
- In 2012, made his professional debut with the Gulf Coast League Yankees, recording no decisions and a 1.02 ERA (2 ER/17.2 IP) in 5 games (3 starts).

# DANIEL CAMARENA NON-ROSTER INVITEE

							DAN	IIEI	CA	MA	REN <i>A</i>	CA	RE	ER F	PITC	HIN	IG								
Season	Team	League	W	L	ERA	G	GS	CG	SHO	SV	IP	Н	R	ER	HR	НВ	BB	SO	WHIP	AVG	AB	WP	GIDP	TBF	NP-S
2012	YAN	ROK	0	0	1.02	5	3	0	0	0	17.2	8	2	2	1	0	0	15	0.45	.136	59	0	0	60	N/A/N/A
2013	CSC	A(Full)	4	6	4.42	25	21	0	0	0	112.0	109	67	55	11	4	19	83	1.14	.251	435	4	4	465	917/636
2014	TAM	A(Adv)	5	5	2.35	16	16	0	0	0	88.0	77	37	23	6	3	28	69	1.19	.230	335	4	5	367	66/50
	TRN	AA	2	6	5.07	10	10	0	0	0	55.0	61	32	31	8	0	14	43	1.36	.284	215	0	3	235	889/576
2016	TAM	A(Adv)	1	0	1.50	2	0	0	0	0	6.0	2	1	1	1	0	1	4	0.50	.100	20	0	0	21	75/53
	TRN	AA	9	6	3.68	25	22	1	0	1	129.2	126	60	53	12	2	21	106	1.13	.252	500	3	8	526	1845/1254
	SWB	AAA	0	1	6.00	2	0	0	0	0	6.0	9	5	4	1	0	2	4	1.83	.346	26	0	1	28	107/70
2017	TRN	AA	2	4	3.81	15	15	1	0	0	82.2	89	46	35	5	0	20	48	1.32	.276	322	0	8	351	1259/828
	SWB	AAA	4	2	3.28	7	7	0	0	0	35.2	30	14	13	3	1	11	30	1.15	.224	134	1	3	146	553/348
2018	2 Teams	Minors	3	11	5.46	24	23	0	0	0	118.2	141	76	72	12	2	52	98	1.63	.296	477	4	7	542	1995/1260
	RIC	AA	0	0	2.57	1	1	0	0	0	7.0	6	4	2	1	0	1	2	1.00	.231	26	1	0	28	88/62
	SAC	AAA	1	8	5.65	16	15	0	0	0	79.2	97	53	50	9	0	32	64	1.62	.299	324	3	4	364	1348/859
	SWB	AAA	2	3	5.08	8	8	0	0	0	39.0	44	23	22	3	2	20	34	1.64	.288	153	1	3	178	647/401
2019	SWB	AAA	4	8	6.27	17	16	0	0	0	99.0	121	74	69	21	2	22	88	1.44	.303	400	3	8	428	1548/1062
	ROC	AAA	0	0	6.23	1	0	0	0	0	4.1	5	3	3	1	1	0	6	1.15	.278	18	0	0	19	71/49
	2 Teams		4	8	6.27	18	16	0	0	0	103.1	126	77	72	22	3	22	94	1.43	.301	418	3	8	447	1619/1111
Career	Multiple	Minors	34	49	4.29	150	134	2	0	1	761.2	784	421	363	83	15	191	596	1.28	.264	2967	20	47	3216	9413/6248

	CAREER TRANSACTIONS	OPTIONS USED: 1/3
2011	Signed by NYY as a 20th-round selection in the First-Year Player Draft, August 30	
2018	Signed by CHC as a minor league free agent, January 8	
	Acquired by NYY from CHC in exchange for future considerations, April 3	
	Signed by SF as a minor league free agent, May 24	
2019	Signed by MIN as a minor league free agent, January 19	
	Signed by NYY as a minor league free agent, May 8	
2020	Signed by SD as a minor league free agent, February 13	



## LUIS **CAMPUSANO**



Height: 5-11 Weight: 211 Bats: R Throws: R

CAHM-poo-SAH-know
luiscampusano5

21

Full Name
Date of Birth
Current Residence
2021 Opening Day Age
MLB Service Time
MLB Debut

**How Obtained** 

**Contract Status** 

Luis Genaro Campusano-Bracero

September 29, 1998 in Augusta, Georgia

Augusta, Georgia

22

0.067

September 4, 2020 @ OAK (with SD)

Signed as a second-round selection in the 2017 First-Year Player Draft, June 23

Signed through 2021

#### **QUICK HITS**

- Entered 2021 rated as the No. 29 prospect in all of baseball by ESPN.com, No. 36 by *Baseball America*, No. #38 by The Athletic and #45 by MLB Pipeline.
- In his MLB debut on Sept. 4, 2020 @ OAK, hit an opposite-field HR in the 8th for his 1st hit, becoming the 15th Padre to have his 1st-career hit go for a HR (1st since Patrick Kivlehan in 2016). Jorge Oña did it 6 days later on September 10 vs. SF.
- In his 3-year minor league career from 2017-19, hit .304 with a .372 OBP, .444 SLG and .816 OPS.
- In 2019 with Lake Elsinore (A), won the California League batting title (.325) and the co-MVP award.
- Became the 1st catcher selected in the 2017 First-Year Player Draft when the Padres took him 39th overall.

#### 2020 SEASON

- Selected to the ML roster on September 4 from the Alternate Training Site and made his MLB debut that night, batting 7th as the DH against the A's in Oakland...hit an opposite-field HR in the 8th for his 1st hit, becoming the 15th Padre in team history to have his 1st-career hit go for a HR (1st since Patrick Kivlehan in 2016)...Jorge Oña did it 6 days later on September 10 vs. SF.
- Was the 5th Padre in 2020 to make his MLB debut (joining Edward Olivares, Jake Cronenworth, Luis Patiño and Jorge Mateo)...was an MLB-leading 6th Padre who is 21-oryounger to make his MLB debut since the start of 2019 (joining Fernando Tatis Jr., Josh Naylor, Andres Muñoz, Adrian Morejon, and Luis Patiño).
- His highest level of play prior to his sole MLB game was Single-A Lake Elsinore, where he won the California League batting crown in 2019.
- Scratched from the lineup on Sept. 5 due to left hand soreness...was placed on the 10-Day IL on Sept. 6 (retro to Sept. 5) with a left wrist sprain.

**POSTSEASON:** Made both the Wild Card Series and National League Division Series rosters for the Padres... made just 1 playoff appearance, pinch-hitting for DH Jurickson Profar in Game 3 of the NLDS vs. LAD in the bottom of the 8th innning (struck out)...in 2020, appeared in as many playoff games as he did regular season games.

#### **ACCOLADES**

California League MVP (2019, Lake Elsinore)

MiLB.com Organization All-Star (2019, SD)

Baseball America High Class-A All-Star (2019, Lake Elsinore)

Mid-Season All-Star (2018 Midwest League & 2019 California League)

California League Post-Season All-Star (2019, Lake Elsinore)

- Entered the season ranked by Baseball America as the No. 79 overall prospect, the Padres No. 5 prospect and the Padres No. 1 catching prospect.
- Spent the whole season with Lake Elsinore (A), setting career highs in nearly every offensive category while winning the California League batting crown by hitting .325 (137-for-422) with 31 2B, 1 3B, 15 HR, 81 RBI and 52 BB in 110 games played...also named the California League co-MVP, along with Lancaster's Luis Castro, and earned his 1st-career MiLB.com Organizational All-Star honors.
- Opened the season with a 10-game hitting streak (.474) before being placed on the 7-day IL on April 16...reinstated on April 23 for his sole stint on the IL in 2019.
- Entered the season having hit just 7 HR in 107 games...in 2019, he hit 15 home runs in 110 games, finishing 2nd on the Storm behind Gabriel Arias' 17 HR.
- His walk rate (10.7%) nearly equated his SO rate (11.7%).
- Earned CAL Mid-Season All-Star honors, hitting .317 (63for-199) prior to the break.
- Led all qualifying Storm players in AVG (.325), OBP (.396), SLG (.509) and OPS (.906).
- Caught a career-high 675.1 innings in 77 games (all starts) behind the plate, committing 9 errors and allowing 4 passed balls for a .989 fielding %...caught 22 runners stealing (T-8th in CAL) in 97 stolen base attempts.
- Named a CAL Post-Season All-Star after hitting .242 with 2 2B, 1 3B and 5 RBI in 8 games for the Storm in their postseason run.
- Following the season, played for the Peoria Javelinas in the Arizona Fall League, appearing in just 4 games and going 1-for-13.

## LUIS CAMPUSANO



#### 2018

- Spent the entire campaign with Fort Wayne (A) in his 1st action at the Single-A level, slashing .288/.345/.365 in 70 games for the TinCaps.
- In the 1st half of the season, hit .293 (48-for-164) en route to being named a Midwest League Mid-Season All-Star, the 1st such accolade of his career.
- Placed on the 7-day DL (retro: July 29)...reinstated on Sept. 26.
- Finished the season ranking 4th on the club in RBI (40) and 6th in hits (75).

#### 2017

- Divided his 1st professional season between AZL Padres 1 (R) and AZL Padres 2 (R), hitting .269 (36-for-134) with 4 2B, 4 HR, 25 RBI and 16 BB between the clubs.
- Made 27 appearances behind the plate (26 starts) and caught 213.2 innings with 7 errors committed.

#### **PERSONAL**

- Attended Cross Creek High School in Augusta, Georgia.
- His favorite player growing up was Salvador Perez.

						LUI	S CA	MP	USA	NO (	CARE	ER	BAT"	TING	i								
Season	Team	League	AVG	G	AB	R	Н	2B	3B	HR	RBI	BB	S0	SB	CS	OBP	SLG	OPS	PA	HBP	SAC	SF	GIDP
2017	SD2	ROK	.250	13	44	5	11	0	0	3	12	9	11	0	1	.377	.455	.832	53	0	0	0	0
	SD1	ROK	.278	24	90	3	25	4	0	1	13	6	14	0	1	.327	.356	.682	98	1	0	1	4
	2 Teams	Minors	.269	37	134	8	36	4	0	4	25	15	25	0	2	.344	.388	.732	151	1	0	1	4
2018	FW	A(Full)	.288	70	260	26	75	11	0	3	40	19	43	0	1	.345	.365	.710	284	4	0	1	9
2019	LE	A(Adv)	.325	110	422	63	137	31	1	15	81	52	57	0	0	.396	.509	.906	487	4	0	9	15
2020	SD	MLB	.333	1	3	2	1	0	0	1	1	0	2	0	0	.500	1.333	1.833	4	1	0	0	0
Career	Multiple	MLB	.333	1	3	2	1	0	0	1	1	0	2	0	0	.500	1.333	1.833	4	1	0	0	0
Career	Multiple	Minors	.304	217	816	97	248	46	1	22	146	86	125	0	3	.372	.444	.816	922	9	0	11	28

								D	IVIS	ION	SER	IES											
Season	Team	League	AVG	G	AB	R	Н	2B	3B	HR	RBI	BB	S0	SB	CS	OBP	SLG	OPS	PA	HBP	SAC	SF	GIDP
2020	SD	MLB	.000	1	1	0	0	0	0	0	0	0	1	0	0	.000	.000	.000	1	0	0	0	0

#### **CAREER TRANSACTIONS**

**OPTIONS USED: 0/3** 

2017 Signed by SD as a second-round selection in the First-Year Player Draft, June 23



## VICTOR CARATINI



Height: 6-0

Bats: S

Weight: 216 Throws: R

caratini17

17

Full Name
Date of Birth
Current Residence

2021 Opening Day Age
MLB Service Time
MLB Debut

How Obtained

Contract Status

Victor Manuel Caratini Rivera

August 17, 1993 in in Ponce, Puerto Rico

Coamo, Puerto Rico

27

3.05

June 28, 2017 @ WSH (with CHC)

Acquired from CHC along with Yu Darvish in exchange for RHP Zach Davies, INFs Reginald Preciado & Yeison Santana & OFs Owen Caissie & Ismael Mena on Dec. 29, 2020

Signed through 2021

#### **QUICK HITS**

- In 2020 with the Cubs, the switch-hitting catcher hit .292 (7-for-24) vs. LHP and .228 (21-for-92) vs. RHP. Did not allow a passed ball in 180.0 innings behind the plate.
- Played in parts of the last 4 seasons with the Cubs (2017-20), including spending all of the last 2 seasons on the ML roster. Entered 2021 with a .250 career AVG with 28 2B, 15 HR and 73 RBI in 246 games.
- Has appeared in 3 career Postseason games (2019 & 2020 with CHC).

#### 2020 SEASON

- Hit .241 (28-for-116) with a .333 OBP in 44 games with the Cubs, making 22 appearances behind the plate (21 starts), 18 as the designated hitter and 3 at first base.
- The switch-hitting catcher hit .292 (7-for-24) vs. left-handed pitchers and .228 (21-for-92) vs. righties.
- Did not allow a passed ball in 180.0 innings at catcher.
- Was the starting designated hitter on Opening Day at Wrigley Field, becoming the 1st DH for the Cubs in a home game at Wrigley...went 1-for-3 with a double.
- Caught Alec Mills' no-hitter, Sept. 13 @ MIL...also drove in 3 runs in the 12-0 win, going 2-for-4 with a 2B, BB and 2 R.
- Went 1-for-3 with a 2-run HR, 2 runs scored and a walk, September 25 at the White Sox.
- Hit .304 (17-for-56) with 4 2B and 1 HR with runners on.

**POSTSEASON**: Made 2 appearances (1 start behind the plate) in the 2020 Postseason for CHC in the Wild Card Series vs. MIA...went 1-for-6 with a SO.

#### 2019

- Spent the entire season on the Cubs' ML roster, recording career high marks in nearly every offensive category...hit
   .266 (65-for-244) with 11 2B, 11 HR and 34 RBI in 95 G.
- Made 48 starts behind the plate, with the Cubs going 25-23 with him behind the dish.
- On the IL from April 12-May 16 with a left hamate fracture suffered while swinging the bat on April 11 vs. PIT...hit a double after suffering the fracture...played in 9 rehab games with Single-A South Bend and Triple-A lowa.

#### **ACCOLADES**

California League MVP (2019, Lake Elsinore)

MiLB.com Organization All-Star (2019, SD)

Baseball America High Class-A All-Star (2019, Lake Elsinore)

Mid-Season All-Star (2018 Midwest League & 2019 California League)

California League Post-Season All-Star (2019, Lake Elsinore)

- Hit a PH, game-winning, 3-RBI double on June 8 vs. STL.
- Made 2 relief app., including a scoreless IP of relief June 22 vs. NYM...has 4-career pitching appearances (4.0 IP, 4 R).
- Homered from both sides of the plate on July 3 @ PIT, both
  of which were go-ahead homers...marked his 1st-career
  multi-homer game, and his 4 RBI tied a career-high...
  became the 6th Cub to homer from both sides of the plate
  in the same game and the 1st since Ian Happ in 2018.
- Drove in all 4 runs on 2 HR on August 29 @ NYM in the Cubs' 4-1 victory...both HR came off Jacob deGrom, becoming the 1st Cub to have a multi-homer game off the reigning Cy Young winner since Ernie Banks hit 2 homers off SF's Mike McCormick, May 26, 1968.
- Hit .270 (55-for-204) with 8 2B and 10 HR off RHP and .250 (10-for-40) with 3 2B and 1 HR vs. LHP.

#### 2018

- Made his 1st Opening Day roster and appeared in 76 G with CHC...hit .232 (42-for-181) with 7 2B, 2 HR and 21 RBI.
- Had a 3.56 catcher's ERA (115 ER/290.2 IP) in 37 G at C.
- Made 40 starts, and the Cubs went 24-16 in those games... made 31 starts at catcher and 9 starts at first base.
- Made his 1st 2 appearances as a pitcher, July 20 vs. STL (1.0 IP, 2 H, 2 R) and July 23 vs. ARI (1.0 IP, H, 0 R).
- Hit a grand slam and recorded a career-high-tying 4 RBI on Sept. 8 @ WSH...was the 2nd game of a DH.
- Appeared in 32 G with Triple-A lowa (May 28-July 2).

#### 2017

 Named the Cubs Minor League Player of the Year and made his MLB debut on June 28, 2017 @ WSH with CHC after he was recalled from Triple-A Iowa in June...hit .254 (15-for-59) in 31 G while making 7 starts behind the plate.

- · Named to the U.S. Team for the All-Star Futures Game, but did not participate due to his call-up to the Cubs.
- Had 2.38 catcher's ERA in 75.2 innings behind the dish... threw out 2 of 8 baserunners attempting to steal.
- · Recalled on June 28 and made his MLB debut as a pinchhitter that night @ WSH (went 0-for-1)...had his 1st MLB hit on July 9 vs. PIT (2B off A.J. Schugel).
- Belted a game-winning solo HR in the 7th on July 30 @ MIL for his 1st-career HR...optioned to Iowa on August 1.
- Was CHC Minor League Player of the Month (May & June).

#### 2013-16

• In 2016, he split time between C and 1B and hit .291 (120for-412) in 115 G for Double-A Tennessee and was named a Southern League Mid-Season and Post-Season All-Star... in 2015, helped Single-A Myrtle Beach to the Mills Cup title, hitting .257 (101-for-393)...was named the Mills Cup Championship Series MVP after hitting .474 in the series... named Carolina League Player of the Week, August 24-30...in 2014, began his 1st season at C with ATL's Single-A Rome before he was acquired by CHC on July 31 for Emilio Bonifacio and James Russell...joined Single-A Kane County and hit .264...in 2013, played 58 G for Rookie-League Danville, hitting .290...played 47 G at 3B and 1 at SS.

#### **PERSONAL**

- Married to Janise.
- Attended Miami Dade Junior College.

						VIC	IUH	CAI	MALL.	NI C	AKE	EK I	SALL	ING									
Season	Team	League	AVG	G	AB	R	Н	2B	3B	HR	RBI	BB	S0	SB	CS	OBP	SLG	OPS	PA	HBP	SAC	SF	GID
2013	DAN	ROK	.290	58	200	29	58	23	1	1	25	39	49	0	2	.415	.430	.845	246	5	0	2	6
2014	2 Teams	Minors	.277	101	376	49	104	22	5	5	55	38	69	1	1	.346	.402	.748	423	4	1	4	15
	ROM	A(Full)	.279	87	323	42	90	18	4	5	42	34	59	1	1	.352	.406	.757	365	4	1	3	15
	KC	A(Full)	.264	14	53	7	14	4	1	0	13	4	10	0	0	.310	.377	.688	58	0	0	1	0
2015	MB	A(Adv)	.257	112	393	39	101	31	1	4	53	49	75	0	0	.342	.372	.714	453	5	0	6	22
2016	TNS	AA	.291	115	412	57	120	25	2	6	47	54	80	2	1	.375	.405	.780	480	6	0	8	15
2017	IOW	AAA	.342	83	292	50	100	27	3	10	61	27	48	1	0	.393	.558	.951	326	1	0	6	12
	CHC	MLB	.254	31	59	6	15	3	0	1	2	4	13	0	0	.333	.356	.689	66	3	0	0	3
2018	IOW	AAA	.313	32	115	13	36	7	0	4	22	18	25	0	0	.409	.478	.887	137	2	0	2	2
	CHC	MLB	.232	76	181	21	42	7	0	2	21	12	42	0	0	.293	.304	.597	200	4	2	1	5
2019	SB	A(Full)	.250	5	12	1	3	1	0	0	1	3	3	0	0	.400	.333	.733	15	0	0	0	0
	IOW	AAA	.278	4	18	0	5	1	0	0	1	0	1	0	0	.278	.333	.611	18	0	0	0	1
	CHC	MLB	.266	95	244	31	65	11	0	11	34	29	59	1	0	.348	.447	.794	279	3	0	3	6
2020	CHC	MLB	.241	44	116	10	28	7	0	1	16	12	31	0	1	.333	.328	.661	132	4	0	0	4
Career	Multiple	MLB	.250	246	600	68	150	28	0	15	73	57	145	1	1	.327	.372	.699	677	14	2	4	18
Career	Multiple	Minors	.290	510	1818	238	527	137	12	30	265	228	350	4	4	.371	.428	.799	2098	23	1	28	73
									WII	LD C	ARD												
Season	Team	League	AVG	G	AB	R	Н	2B	3B	HR	RBI	BB	S0	SB	CS	OBP	SLG	OPS	PA	HBP	SAC	SF	GID
2018	CHC	MLB	.000	1	1	0	0	0	0	0	0	0	0	0	0	.000	.000	.000	1	0	0	0	0
2020	CHC	MLB	.167	2	6	0	_1	0	0	0	0	0	1	0	0	.167	.167	.333	6	0	0	0	0
Career	Multiple	MLB	.143	3	7	0	1	0	0	0	0	0	1	0	0	.143	.143	.286	7	0	0	0	0
							PΟ	STS	EAS	ON (	CON	IBIN	ED)										
Season	Team	League	AVG	G	AB	R	Н	2B	3B	HR	RBI	BB	S0	SB	CS	OBP	SLG	OPS	PA	HBP	SAC	SF	GID
2018	CHC	MLB	.000	1	1	0	0	0	0	0	0	0	0	0	0	.000	.000	.000	1	0	0	0	0

							PO	STS	EAS	ON (	CON	IBIN	ED)										
Season	Team	League	AVG	G	AB	R	Н	2B	3B	HR	RBI	BB	S0	SB	CS	OBP	SLG	OPS	PA	HBP	SAC	SF	GIDP
2018	CHC	MLB	.000	1	1	0	0	0	0	0	0	0	0	0	0	.000	.000	.000	1	0	0	0	0
2020	CHC	MLB	.167	2	6	0	1	0	0	0	0	0	1	0	0	.167	.167	.333	6	0	0	0	0
Career	Multiple	MLB	.143	3	7	0	1	0	0	0	0	0	1	0	0	.143	.143	.286	7	0	0	0	0

	CAREER TRANSACTIONS	OPTIONS USED: 2/3
2013	Signed by ATL as a second-round selection in the First-Year Player Draft, June 17	
2014	Acquired by CHC from ATL in exchange for INF Emilio Bonifacio and LHP James Russell, July 31	
2020	Acquired by SD from CHC along with Yu Darvish in exchange for Zach Davies, Reginald Preciado, Yeison Ismael Mena, December 29	Santana, Owen Caissie and
F0		



## IVAN CASTILLO



Height: 5-10 Weight: 182 Bats: S Throws: R

EE-vahn kah-STEE-oh
ivancastillo05

86
INFIELDER/
OUTFIELDER

Full Name
Date of Birth
Current Residence
2021 Opening Day Age
MLB Service Time
How Obtained

Contract Status

Ivan Enrique Castillo Artiles

May 30, 1995 in Santiago, Dominican Republic Monte Cristi. Dominican Republic

25

0.000

Signed as a minor league free agent on September 18, 2019

Signed through 2021

#### **QUICK HITS**

- Earned the 2019 Texas League Batting Champion crown (.313, 135-for-432).
- Led all qualifying Amarillo (AA) players in 2019 in AVG, 2B (30) and 3B (5) and ranked 2nd in OPS (.808).

#### 2020 SEASON

- Spent the campaign at the Padres' alternate training site as part of the club's 60-man player pool but did not appear on the active roster.
- Following the 2020 season, played in the Dominican Winter League for Leones del Escogido, hitting .273 (12for-44) in 12 games with 4 doubles, 5 RBI and a .360 OBP.

#### 2019

- In 104 games with Amarillo (AA), set career highs in AVG (.313), hits (135), at-bats (432), 2B (30), HR (8), RBI (57), SLG (.461) and OPS (.808) en route to being crowned the Texas League batting champion.
- Finished the season T-2nd in the TL in 2B (30), T-4th in hits (135) and T-6th in XBH (43).
- Hit safely in a franchise-record 19 straight games from July 2-22...hit .358 (29-for-81) during the run with 3 HR, 7 2B, 19 RBI and 12 runs scored, the 2nd-longest hitting streak at the Double-A level in 2019.
- Named a TL Mid-Season All-Star, batting .347 (67-for-193) with 14 2B, 4 3B, 3 HR, 26 RBI and 31 runs scored...started at 2B at the TL All-Star game in Tulsa, Oklahoma, going 1-for-3.
- With RISP, hit .309 (34-for-110) with 46 RBI.
- When hitting behind in the count, he hit. 282...hit .415 when he was ahead in the count.
- In 10 postseason games for the 2019 TL Champion Sod Poodles, Castillo slashed .302/.333/.512 with 5 2B, 2 HR, 8 RBI, 5 BB and 10 runs scored.
- Following the season, played with teammate Franchy Cordero for the Leones Del Escogido in the Dominican Winter League, batting .251 (48-for-191).

#### **ACCOLADES**

Texas League Batting Champion (2019, Amarillo)

Texas League Mid-Season All-Star (2019, Amarillo)

Post-Season All-Star (2019 Texas League & 2018 Florida State League)

#### 2018

- Acquired by TOR from CLE in the 3rd round of the Triple-A Phase of the Rule 5 Draft and spent the entire season with Dunedin (A), batting .304 (118-for-388) in 108 games.
- Led the team in 3B (8), ranked 2nd in hits (118) and total bases (174), 3rd in 2B (26) and games played (108) and T-3rd in RBI (44).
- In the 1st 50 games of the season between May and June, he hit .344 (72-for-209) with 16 2B, 5 3B, 4 HR and 30 RBI.
- Finished the 1st half of the season slashing .282/.307/.359...following the All-Star break, hit .319 (74-for-232) with a .879 OPS.
- Earned Florida State League Player of the Week honors for the week of July 8...was later named a Florida State League Post-Season All-Star.
- Following the campaign, played in 16 games for Leones Del Escogido in the Dominican Winter League, hitting .255 with 4 XBH.

#### 2012-2017

• In 2017, hit .267 (43-for-161) in 56 games between Lynchburg (A) and Akron (AA)...batted .315 for LYN in his 28 games...split the 2016 season between 3 teams – Columbus (AAA), AKR and LYN – posting a career-low .192 average (60-for-313) in 98 combined games...set a career high in BB (27) and games played (120) in 2015 with LYN... played 84 games with Lake County (A), hitting .260 in 2014...played 2012-13 at the Rookie level, hitting .231 with AZL Indians in 2013 and .236 with the DSL Indians in his 1st professional season in 2012.

# IVAN CASTILLO NON-ROSTER INVITEE



						IV	AN (	CAST	TILL	O CA	REE	R B	ATTI	NG									
Season	Team	League	AVG	G	AB	R	Н	2B	3B	HR	RBI	BB	S0	SB	CS	OBP	SLG	OPS	PA	НВР	SAC	SF	GIDP
2012	DSL IND	ROK	.236	65	216	28	51	6	0	1	14	21	32	16	6	.308	.278	.586	246	2	6	1	4
2013	IND	ROK	.231	42	156	25	36	6	0	0	12	4	23	13	0	.258	.269	.527	165	2	2	1	1
2014	LC	A(Full)	.260	84	315	37	82	12	3	5	26	11	61	11	6	.293	.365	.658	344	5	10	3	6
2015	LYN	A(Adv)	.249	120	418	53	104	17	12	0	36	27	69	20	4	.305	.347	.652	460	8	4	3	7
2016	AKR	AA	.199	77	241	32	48	10	2	2	24	8	40	10	3	.236	.282	.518	265	5	6	5	6
	COL	AAA	.000	2	3	0	0	0	0	0	1	0	1	0	0	.000	.000	.000	4	0	0	1	0
	LYN	A(Adv)	.174	19	69	9	12	1	0	1	11	5	12	6	0	.237	.232	.469	78	1	2	1	1
	3 Teams	Minors	.192	98	313	41	60	11	2	3	36	13	53	16	3	.233	.268	.501	347	6	8	7	7
2017	AKR	AA	.203	28	69	10	14	3	0	1	8	10	13	1	2	.317	.290	.607	87	2	5	-1	1
	LYN	A(Adv)	.315	28	92	7	29	6	1	0	6	4	11	3	3	.360	.402	.762	100	3	0	1	1
	2 Teams	Minors	.267	56	161	17	43	9	1	1	14	14	24	4	5	.341	.354	.695	187	5	5	2	2
2018	DUN	A(Adv)	.304	108	388	41	118	25	8	5	44	23	51	8	8	.345	.448	.794	418	3	0	3	13
2019	AMA	AA	.313	104	432	62	135	30	5	8	57	20	59	15	4	.347	.461	.808	466	6	2	6	10
Career	Multiple	Minors	.262	677	2399	304	629	116	31	23	239	133	372	103	36	.308	.365	.673	2633	37	37	26	50

	CAREER TRANSACTIONS	OPTIONS USED: 0/3
2011	Signed by CLE as an international free agent, December 16	
2017	Acquired by TOR from CLE in the third round of the Triple-A Phase of the Rule 5 Draft, December 14	
2018	Signed by SD as a minor league free agent, November 9	
2019	Signed by SD as a minor league free agent, September 18	



## JOSÉ CASTILLO



Height: 6-5 Weight: 250 Bats: L Throws: L

kah-STEE-oh

65josecastillo

**65** 

LEFT-HANDED PITCHER Full Name Date of Birth

**Contract Status** 

Current Residence
2020 Opening Day Age
MLB Service Time
MLB Debut

José Gregorio Castillo Tovar

January 10, 1996 in Valencia, Venezuela Camaguan, Guarico, Venezuela

25

2 121

June 2, 2018 vs. CIN (with SD)

Acquired from TB in a three-team, 11-player trade with WSH on December 18, 2014 Signed through 2021

#### **QUICK HITS**

- On March 2, 2021 in Spring Training, sustained an injury while pitching a live batting practice...was placed on the 60-Day IL on March 6 and underwent Tommy John surgery the following week.
- Became the 3rd pitcher in SD history to strikeout the 1st 3 batters he faced in his ML debut on June 2, 2018 at CIN.
- Represented Venezuela in the 2017 World Baseball Classic.
- Made just 1 appearance in 2019 with SD on August 8 vs. COL, tossing 0.2 scoreless IP with 2 SO and 1 BB before leaving the game with a torn ligament in his left hand.

#### 2020 SEASON

 Was part of the Padres' 60-man player pool but did not see any game action due to a teres major (lat) strain.

2019

- Placed on the 60-day Injured List on March 1 after suffering a left forearm flexor strain...made 9 rehab app. (2 starts) between El Paso (AAA), Lake Elsinore (A) and AZL Padres 1, posting a 4.50 ERA with a .172 opponent AVG and 18 SO.
- Reinstated from the IL on August 8 and made his season debut that same day vs. COL, tossing 0.2 scoreless innings with 2 SO and 1 BB before leaving the game with an injury.
- Placed on the 10-day IL on August 9 with an eventual season-ending torn ligament in his left hand...transferred to the 60-day IL on Sept. 2.

#### 2018

- Split the season between San Antonio (AA), El Paso (AAA) and SD, making his ML debut on June 2 and recording 37 appearances out of the SD bullpen.
- Made 12 appearances out of the SA bullpen to begin the season, posting a 3.00 ERA (5 ER, 15.0 IP) with 5 saves before being promoted to ELP on May 14.
- His only earned run with ELP came in his AAA debut on May 14 at Reno...did not allow an ER across his next 9 outings (10.1 IP) before earning his 1st call up to the big leagues on June 2.

- Became the 3rd pitcher in SD history to strike out the 1st 3 batters he faced in his ML debut on June 2 vs. CIN (also: Jeremy Fikac in 2001 and Tommy Layne in 2012).
- Earned his 1st ML victory in his 2nd-career outing on June 6 vs. ATL, tossing 1.2 IP of 1-hit ball in SD's 3-1 victory.
- Was scoreless in 10 of his 1st 13 outings from June 2-July 4 with a 2.84 ERA (4 ER, 12.2 IP) before being placed on the 10-day DL on July 7 with a strained right hamstring.
- Was reinstated from the DL on July 28 and posted a career-best 9.2 scoreless-IP streak across 9 outings from August 21-September 12.
- Struck out each of the 3 batters he faced on Sept. 12 at SEA...his 3 SO were part of a franchise-best 9 consecutive SO among relievers, along with Robert Stock, Craig Stammen and Trey Wingenter.
- His .170 opponent AVG led the SD bullpen and ranked 6th among all NL arms that made at least 35 appearances.
- Relied on 4 pitches: four-seamer (54.9%), slider (44.8%), changeup (0.2%) and cutter (0.2%).

- Split the season between Lake Elsinore (A) and San Antonio (AA), pitching to a combined 4-2 record and a 2.88 ERA (18 ER, 56.1 IP) with 59 SO against 26 BB in 47 relief appearances.
- Spent the majority of the season with LE, where he went 3-2 with a save and a 2.87 ERA (15 ER, 47.0 IP).
- Allowed 9 earned runs across his 1st 6 outings and 8.0 IP (10.13 ERA) from April 6-21 for LE...allowed just 6 earned runs in his remaining 33 appearances and 39.0 IP (1.38 ERA) from April 25-August 5 for the Storm.
- Promoted to SA on August 9 and did not allow a run in his 1st 6 appearances for the Missions...allowed 3 ER across his final 2 appearances.
- Tossed 0.2 scoreless innings in his lone postseason appearance in Game 1 of the Texas League semifinals on September 9 at Midland.

## JOSÉ CASTILLO

- Represented Venezuela in the 2017 World Baseball Classic in March...earned the save in Venezuela's 1st win of the tournament, an 11-10 first round victory in 10 innings over Italy...in the opening game of the 2nd round against the United States, entered in the 6th inning and struck out Christian Yelich and Nolan Arenado to end the frame and protect a then 1-0 lead.
- Following the season, played for Navegantes del Magallanes of the Venezuelan Winter League and posted a 3.52 ERA (3 ER, 7.2 IP) in 9 relief appearances.

#### 2013-2016

• In 2016, split the season between Tri-City (A), Fort Wayne (A) and Lake Elsinore (A), pitching to a combined 2-2 record and 2.03 ERA (9 ER, 40.0 IP) with 49 SO against 12 BB in 20 relief appearances, working exclusively in relief for an entire season for the 1st time in his career...following the season, played for Navegantes del Magallanes of the Venezuelan Winter League and did not allow a run in 14

relief appearances...split the **2015** season between Tri-City (A) and Fort Wayne (A), posting a 4-2 record with a 3.74 ERA (33 ER, 79.1 IP) in 19 appearances (18 starts)..in **2014**, he made 3 relief appearances for the GCL Rays (R) and posted a 3.86 ERA (2 ER, 4.2 IP)...acquired by SD from TB as part of an 11-player, 3-team trade along with WSH on December 18...in **2013**, made his professional debut for the GCL Rays (R) and posted a 2-2 record with a 5.87 ERA (20 ER, 30.2 IP) in 12 appearances (3 GS).

#### **PERSONAL**

- Considers representing Venezuela in the 2017 World Baseball Classic as his biggest baseball accomplishment.
- Originally signed by Rays scouts Marlon Roche and Ronnie Blanco, and his \$1.55 million signing bonus was the 4th-largest of the 2011-12 international class.
- His favorite place to eat is Chipotle, and his favorite show is Family Guy.

							JC	SÉ	CAS	TIL	LO C	ARI	EER	PIT	CHI	ING									
Season	Team	League	W	L	ERA	G	GS	CG	SHO	SV	IP	Н	R	ER	HR	НВ	BB	S0	WHIP	AVG	AB	WP	GIDP	TBF	NP-S
2013	RAY	ROK	2	2	5.87	12	3	0	0	0	30.2	34	21	20	1	1	8	25	1.37	.288	118	5	1	131	N/A
2014	RAY	ROK	0	0	3.86	3	0	0	0	0	4.2	3	2	2	0	0	2	4	1.07	.188	16	1	1	18	N/A
2015	FW	A(Full)	1	1	4.00	6	6	0	0	0	27.0	25	14	12	2	1	16	16	1.52	.255	98	1	1	116	71/45
	TRI	A(Short)	3	1	3.61	13	12	0	0	0	52.1	54	26	21	1	5	16	35	1.34	.269	201	5	4	229	N/A
	2 Teams	Minors	4	2	3.74	19	18	0	0	0	79.1	79	40	33	3	6	32	51	1.40	.264	299	6	5	345	71/45
2016	LE	A(Adv)	1	0	1.59	7	0	0	0	0	11.1	15	9	2	1	2	5	7	1.76	.326	46	1	2	53	165/102
	FW	A(Full)	1	1	2.28	9	0	0	0	1	23.2	23	7	6	0	1	4	35	1.14	.256	90	0	2	98	388/263
	TRI	A(Short)	0	1	1.80	4	0	0	0	1	5.0	5	1	1	1	1	3	7	1.60	.278	18	0	0	23	N/A
	3 Teams	Minors	2	2	2.03	20	0	0	0	2	40.0	43	17	9	2	4	12	49	1.38	.279	154	1	4	174	553/365
2017	SA	AA	1	0	2.89	8	0	0	0	0	9.1	8	3	3	1	0	4	10	1.29	.235	34	0	0	39	143/94
	LE	A(Adv)	3	2	2.87	39	0	0	0	1	47.0	38	19	15	0	3	22	49	1.28	.220	173	3	4	203	752/488
	2 Teams	Minors	4	2	2.88	47	0	0	0	1	56.1	46	22	18	1	3	26	59	1.28	.222	207	3	4	242	895/582
2018	SD	MLB	3	3	3.29	37	0	0	0	0	38.1	23	14	14	3	3	12	52	0.91	.170	135	-1	0	150	632/405
	SA	AA	2	1	3.00	12	0	0	0	5	15.0	14	7	5	0	0	8	26	1.47	.246	57	2	1	66	243/155
	ELP	AAA	1	0	0.79	10	0	0	0	3	11.1	6	3	1	1	0	2	13	0.71	.150	40	2	1	43	173/113
	2 Teams	Minors	3	1	2.05	22	0	0	0	8	26.1	20	10	6	1	0	10	39	1.14	.206	97	4	2	109	416/268
2019	SD	MLB	0	0	0.00	1	0	0	0	0	0.2	0	0	0	0	1	1	2	1.50	.000	2	1	0	4	17/9
	LE	A(Adv)	0	1	3.18	6	1	0	0	0	5.2	2	2	2	1	1	1	12	0.53	.105	19	0	0	21	75/56
	ELP	AAA	0	0	6.75	2	0	0	0	0	1.1	1	1	1	1	0	1	3	1.50	.200	5	0	0	6	22/15
	SD1	ROK	0	0	9.00	1	1	0	0	0	1.0	2	1	1	0	0	0	3	2.00	.400	5	0	0	5	NA
	3 Teams	Minors	0	1	4.50	9	2	0	0	0	8.0	5	4	4	2	1	2	18	0.88	.172	29	0	0	32	108/82
Career	Multiple	MLB	3	3	3.23	38	0	0	0	0	39.0	23	14	14	3	4	13	54	0.92	.168	137	2	0	154	649/414
Career	Multiple	Minors	15	10	3.38	132	23	0	0	11	245.1	230	116	92	10	15	92	245	1.31	.250	920	20	17	1051	2043/1342

### CAREER TRANSACTIONS OPTIONS USED: 1/3 2011 Signed by TB as an international free agent, July 7

Acquired by SD from TB along with Wil Myers, Ryan Hanigan and Gerardo Reyes as part of an 11-player, three-team trade that sent Burch Smith, Rene Rivera and Jake Bauers to TB and Joe Ross and a player to be named later (Trea Turner) to WSH, December 18



@MikeClevinger

mikeanthony

## MIKE CLEVINGER



Height: 6-3 Weight: 224 Bats: R Throws: R 52 RIGHT-HANDED

**PITCHER** 

Full Name Date of Birth Current Residence 2021 Opening Day Age

MLB Service Time
MLB Debut
How Obtained
Contract Status

Michael Anthony Clevinger

December 21, 1990 in Jacksonville, Florida

Santa Rosa Beach, Florida

30

4.021

May 18, 2016 vs. CIN (with CLE)

Acquired from CLE in a nine-player trade on August 31, 2020

Signed through 2022

#### QUICK HITS

**HELLO, SUNSHINE** Acquired by SD from CLE as 1 of the club's 6 trades during the 2020 Trade Deadline.

**HE'S WITH US** At the time of the acquisition and since the beginning of the 2018 season, Clevinger was 27-13 with a 2.92 ERA (113 ER, 348.2 IP), the 4th-lowest ERA among all qualifying American League starters behind Justin Verlander (2.56), Gerrit Cole (2.76) and now-Padre Blake Snell (2.82).

IN IT TO WIN IT Ended 2020 with the 5th-highest career winning % (.657) among all active ML starters (min. 50 starts), trailing only Walker Buehler (.727), Shane Bieber (.708), Max Fried (.703) and Clayton Kershaw (.697).

**ERA+** Among all ML pitchers who tossed at least 300.0 IP from 2018-20, Clevinger's 154 ERA+ ranked 6th, behind Jacob deGrom (187), Hyun-Jin Ryu (179), Justin Verlander (172), Gerrit Cole (162) and Max Scherzer (155).

#### **2020 SEASON**

- Acquired by the Padres in a 9-player trade with CLE on August 31, making 4 starts for SD with a 2.84 ERA and .212 opponent AVG.
- Between SD and CLE, he posted a 3.02 ERA in 8 starts with 40 SO against 14 BB.
- After receiving zero runs of support in his SD debut on Sept. 3 @ LAA (6.0 IP, 7 H, 2 ER), he received 19 runs of support across his final 3 outings...the 9.00 run support average from his SD debut until the end of the regular season T-3rd highest among all NL pitchers (min. 4 starts).
- Between both CLE and SD, 9 of his 14 earned runs and 5 of his 6 HR allowed came in the 1st inning, posting a 10.13 ERA (9 ER, 8.0 IP) in the 1st frame...he had sub-3.00 ERAs in every other frame, including a 2.57 ERA in the 2nd, a 1.29 ERA in both the 3rd and 4th, a 1.50 ERA in the 5th and was scoreless when he worked into the 6th (4.2 IP) and 7th (2.0 IP) innings.
- At the time of the acquisition and since the beginning of the 2018 season, Clevinger was 27-13 with a 2.92 ERA (113 ER, 348.2 IP), the 4th-lowest mark among all qualifying American League starters behind Justin Verlander (2.56), Gerrit Cole (2.76) and Blake Snell (2.82).
- Among all ML pitchers who tossed at least 300.0 IP from 2018-20, his 154 ERA+ ranked 6th, behind Jacob deGrom

#### **ACCOLADES**

American League Pitcher of the Month (August 2019, CLE)

International League Pitcher of the Month (April 16, 2017 - Columbus)

International League Mid-Season All-Star (2016, Columbus)

(187), Hyun-Jin Ryu (179), Justin Verlander (172), Gerrit Cole (162) and Max Scherzer (155)...ERA+ is an adjusted Earned Run Average that takes a player's ERA and normalizes it across the entire league, accounting for external factors like ballparks and opponents...it then adjusts, so a score of 100 is league average, and 150 is 50% better than the league average.

 He was diagnosed with a right posterior elbow impingement following his final regular season start on September 23 vs. LAA.

**POSTSEASON**: Was not a part of the Padres Wild Card Series roster due to the injury...added to the NLDS roster and made his sole Postseason appearance vs. LAD on Oct. 6, starting Game 1 but was removed in the 2nd inning after pitching a hitless, scoreless first frame...signed a two-year contract through 2022 in the offseason on Nov. 16 before undergoing Tommy John surgery on Nov. 17 by Dr. Timothy Kremchek in Cincinnati.

- Despite missing two and a half months and over a dozen starts due to injury, he posted a career-best equaling 13 wins while recording a 2.71 ERA, the sixth-lowest ERA in MLB and 6th-lowest by a Cleveland pitcher since 1983 (min. 125.0 IP).
- Using the same metric, his 12.07 strikeouts per 9.0IP were highest in franchise history and 6th-highest in MLB in '19.
- In the second half, finished T-1st in the AL in wins (11), 2nd in IP (101.2) and 3rd in SO (129) and ERA (2.30).
- From July 3 to seasons end, Clevinger went 12-2 with a 2.17 ERA (26 ER, 107.2 IP) with 27 walks and 138 SO over his final 17 starts.
- Won a career-best and 2019 club-high 10 straight decisions from July 3-Sept. 8 and did not record a loss over 13 consecutive starts in that span.
- Threw 100+ pitches in 13 consecutive starts from July 17-September 19.

## MIKE CLEVINGER

- On the season, allowed 2 earned runs-or-fewer runs in 16 of his 21 starts.
- Won 8 consecutive road starts from July 3-Sept. 24, the longest streak in the Majors since Rich Hill won 8 straight road starts from April 9-Sept. 10, 2016 with OAK and LAD... only 3 CLE pitchers had ever won 8-or-more straight road starts since 1908, with the last being Bob Lemon in 1950.
- Recorded 18.0 consecutive scoreless innings from Sept. 14-24, marking the longest run by an Indians starter in 2019.
- From 2018-19, Clevinger went 26-12 with a 2.90 ERA (105 ER, 326.0 IP), the 3rd-lowest ERA in the AL and 6th-lowest in MLB over the span (min. 300.0 IP).
- From 2017-19, RHH batted just .198 (171-for-862), the best mark in the AL (min. 200.0IP).
- Punched out 10-or-more batters in each of his first 2 starts, becoming the 6th CLE starter to strike out 10+ in consecutive starts to begin a season since 1908...went on to post 7 double-digit strikeout performances in '19.
- Following 2 straight scoreless starts to begin the season on Apr. 1 vs. CWS and Apr. 7 vs. TOR (12.0 scoreless IP, 2 hits, 22 strikeouts), Mike was placed on the 60-day IL with a strained muscle in his upper back (right Teres major)...the IL stint (Apr. 8-June 16) was the first of his career, and upon returning on June 17 at TEX, suffered a left ankle sprain covering first base and was placed on the 10-day IL (June 18-27)...rehabbed in Columbus and Akron from. June 6-12.
- Earned AL Pitcher of the Month for August after going 5-0 record with a 1.96 ERA (8 ER, 36.2 IP), 11 BB and 51 SO over 6 starts...it was the 1st first weekly or monthly award of his career.
- Led the AL in July ERA (1.74), was 3rd in August ERA (1.96) and was 12th in September ERA (2.30)...also ranked 2nd in the AL in the month of Sept. in IP (40) and 4th in SO (46).
- Opponents hit just .212 against him with runners on base (36-for-170), the 8th-lowest AVG in the AL.
- His .331 SLG% allowed was 3rd-lowest in MLB behind Jacob deGrom (.323) and Sonny Gray (.325, min. 125 IP).
- His 1.78 home ERA (12ER, 60.2 IP) led all ML starters with at least 80.0 total IP....using the same metric, his season OPS of .602 was 5th-best among ML starters and the 40.8% (95/233) SO% of right-handed batters faced was highest in the Majors.

#### 2018

- Surpassed the 200-strikeout and 200.0 innings bench marks, joining Corey Kluber as just the 4th duo in the 118-year history of the club to reach those single-season milestones.
- Recorded his 200th strikeout on Sept. 22 vs. BOS, becoming the 4th member of the club's rotation to do so, establishing a Major League record.
- Posted a 2.31 ERA in 13 starts after the break (20ER, 78.0

- IP, 53H, 27BB & 89SO)...recorded the lowest opponent AVG (.189) after the break and was second in ERA.
- His 27 assists were 2nd-most of any AL pitcher...also recorded 6 pickoffs, T-2nd-most in the AL.
- Threw his 1st career shutout on April 21 at BAL (9.0IP, 2H, 0R, 2BB, 3SO).

**POSTSEASON**: Made his 1st career Postseason start (7th career appearance) in Game 3 of the ALDS vs. HOU, tossing 5.0 IP of 3-hit, 1-run ball...he struck out 9 and walked 3 in CLE's evenutal 11-3 defeat.

#### 2017

- Among all AL pitches with at least 100.0 IP, his .211 opponent AVG ranked 5th and his 3.11 ERA was the 8th lowest.
- In 4 starts during CLE's historic 22-game win streak (Aug. 24-Sept. 14), he went 4-0 with a 0.38 ERA (1 ER, 23.2 IP).
- Over his final 5 starts of the campaign (Aug. 26-Sept. 19), he went 5-0 with a 0.61 ERA (2ER, 29.2IP, 19H, 2ER, 10BB, 34SO, 184 AVG), lowering his ERA from 3.97 to 3.13.
- Posted 3 straight, 6.0 IP scoreless starts from Aug. 26-Sept. 8, becoming the first CLE pitcher since John Denny in August 1981 to post 3 straight scoreless starts of at least 6.0 IP.
- At the time of his first recall (May 7), he ranked 5th in the International League in ERA...made a total of 7 starts (2.65 ERA) for Columbus (AAA).

**POSTSEASON**: Made 2 relief appearances in Games 2 and 4 of the ALDS vs. NYY...allowed a 2-run HR to Greg Bird in the 5th inning of Game 2 in CLE's 9-8 eventual victory...allowed an unearned run and walked 2 in the 3rd inning of CLE's eventual 7-3 defeat in Game 4.

#### 2016

- Split the season between Columbus and CLE, going 11-1 with a 3.00 ERA in 17 starts for Columbus while appeared in his first 17 ML games (10 starts) throughout the season.
- At the time of his final recall (Aug. 4) from COL, he ranked T-1st among Int'l League pitchers in wins (11), 7 in ERA (3.00) and 8th in SO (97).
- Spent 3 stints with the Indians at the ML level (May 18-June 1; July 4-6 and Aug. 4-remainder)...made his ML debut on May 18 at CIN (ND, 5.1IP, 5H, 4ER, 1BB, 5SO, HR).
- Recalled on Aug. 4 for the remainder of the season and notched his first ML win on Aug. 13 vs. the team that drafted him, the Los Angeles Angels (5.2IP, 1H, 1ER, 4BB, 3SO).

**POSTSEASON**: Was scoreless in 2 of his 4 relief outings during the Indians AL pennant Postseason run...3 of his outings came in the World Series vs. CHC...limited Cubs hitters to a .154 AVG (2-for-13) in the Fall Classic.

## MIKE CLEVINGER



#### 2015

- Named the Tribe's organizational Pitcher of the Year, going 9-8 with a 2.73 ERA in 27 games (26 starts) with Akron (AA).
- In all of Double-A ball in 2015, he tallied the the 2nd-lowest WHIP (1.06), 3rd-most strikeouts (145) and 4th-lowest opp. AVG (.219)...it was also the most SO and 2nd-lowest ERA in the Indians system while finishing in the top-5 of the Eastern League in strikeouts (2nd), WHIP (2nd) and ERA (5th).
- Promoted to Columbus for Postseason play and proceeded to go 2-0 with 15.1 scoreless IP over 2 starts..
- Over his final 6 regular season outings in AKR, he posted an ERA of 1.40 (6 ER, 38.2IP).
- On the year, allowed just 8 HR in 158.0 IP (0.45/9.0IP).
- Entered season with a minor league career ERA of 4.36.

#### 2011-14

 After missing the majority of the 2013 season rehabbing from reconstructive right elbow surgery, he made made 23 appearances (22 starts) in 2014 between Inland Empire (A), Burlington (A) and Carolina (A), going a combined 4-4 with a 4.41 ERA (49 ER, 100.0 IP) with 100 SO against 44 walks...acquired by CLE from LAA in exchange for Vinnie Pestano on August 7, 2014.

- Made 8 starts for Cedar Rapids (A) before undergoing the elbow reconstruction surgery in the middle of the 2012 season.
- Made his professional debut for Orem (A) in 2011, working in 3 relief outings. (2.25 ERA).

#### **PERSONAL**

- · Has two daughters, Penelope Grace and Piper Lotus
- Attended The Citadel at the urging of his parents and was a Southern Conference All-Freshman team in 2010... military life did not quite suit Clevinger, who accumulated "over 1,000 hours" of dorm confinement (which he never served) due to various dress-code violations...transferred to Seminole State Community College (Sanford, FL) after the fall semester of his sophomore year at Citadel...his mom was the daughter of a Navy veteran and was born in Hawaii while her dad was stationed there.
- First wore custom designed cleats during his All-Star appearance in 2016 (Triple-A All-Star Game)...his cleats from 2018 featuring Lilo & Stitch and Moana and Maui (his daughters' favorite cartoons) ended up in the National Baseball Hall of Fame after he became the fourth member of the 200-strikeout quartet of Clevinger, Bauer, Kluber and Carrasco.
- Big fan of former pitcher Dock Ellis...enjoys mountain bike racing, skateboarding, surfing and fishing.

										DIV	ISIO	N SE	RIE	S											
Season	Team	League	W	L	ERA	G	GS	CG	SHO	SV	IP	Н	R	ER	HR	НВ	BB	S0	WHIP	AVG	AB	WP	GIDP	TBF	NP-S
2017	CLE	MLB	0	0	13.50	2	0	0	0	0	1.1	2	3	2	1	0	4	3	4.50	.286	7	0	0	11	50/29
2018	CLE	MLB	0	0	1.80	1	1	0	0	0	5.0	3	1	1	1	1	3	9	1.20	.167	18	0	0	22	99/60
2020	SD	MLB	0	0	0.00	1	1	0	0	0	1.0	0	0	0	0	0	3	1	3.00	.000	3	1	0	6	24/10
Career	Multiple	MLB	0	0	3.68	4	2	0	0	0	7.1	5	4	3	2	1	10	13	2.05	.179	28	1	0	39	173/99

									CHA	MP	IONS	SHIF	S S	RIE	S										
Season	Team	League	W	L	ERA	G	GS	CG	SHO	SV	IP	Н	R	ER	HR	НВ	BB	SO	WHIP	AVG	AB	WP	GIDP	TBF	NP-S
2016	CLE	MLB	0	0	5.40	1	0	0	0	0	1.2	1	1	1	0	0	1	1	1.20	.200	5	1	0	7	26/14

										WO	RLD	SEI	RIE:	S											
Season	Team	League	W	L	ERA	G	GS	CG	SH0	SV	IP	Н	R	ER	HR	НВ	BB	S0	WHIP	AVG	AB	WP	GIDP	TBF	NP-S
2016	CLE	MLB	0	0	4.50	3	0	0	0	0	4.0	2	2	2	1	0	4	2	1.50	.154	13	0	1	17	57/30

								P	OST	SE	ASON	I (C	OMI	BINI	ED)										
Season	Team	League	W	L	ERA	G	GS	CG	SHO	SV	IP	Н	R	ER	HR	НВ	BB	S0	WHIP	AVG	AB	WP	GIDP	TBF	NP-S
2016	CLE	MLB	0	0	4.76	4	0	0	0	0	5.2	3	3	3	1	0	5	3	1.41	.167	18	1	1	24	83/44
2017	CLE	MLB	0	0	13.50	2	0	0	0	0	1.1	2	3	2	1	0	4	3	4.50	.286	7	0	0	11	50/29
2018	CLE	MLB	0	0	1.80	1	1	0	0	0	5.0	3	1	1	1	1	3	9	1.20	.167	18	0	0	22	99/60
2020	SD	MLB	0	0	0.00	1	1	0	0	0	1.0	0	0	0	0	0	3	1	3.00	.000	3	1	0	6	24/10
Career	Multiple	MLB	0	0	4.15	8	2	0	0	0	13.0	8	7	6	3	1	15	16	1.77	.174	46	2	1	63	256/143

## MIKE CLEVINGER

MIKE CLEVINGER CAREER PITCHING																									
Season	Team	League	W	L	ERA	G	GS	CG	SHO	SV	IP	Н	R	ER	HR	НВ	BB	S0	WHIP	AVG	AB	WP	GIDP	TBF	NP-S
2011	ORM	ROK	0	0	2.25	3	0	0	0	0	4.0	3	1	1	0	0	2	5	1.25	.200	15	0	0	17	N/A/N/A
2012	CR	A(Full)	1	1	3.73	8	8	0	0	0	41.0	37	18	17	3	3	13	34	1.22	.243	152	1	2	172	72/46
2013	ANG	ROK	0	0	3.00	2	2	0	0	0	3.0	2	1	1	0	0	2	3	1.33	.200	10	2	0	13	N/A/N/A
	ORM	ROK	0	1	16.88	1	1	0	0	0	2.2	6	6	5	0	1	2	2	3.00	.429	14	0	0	17	N/A/N/A
	2 Teams	Minors	0	1	9.53	3	3	0	0	0	5.2	8	7	6	0	1	4	5	2.12	.333	24	2	0	30	N/A/N/A
2014	IE	A(Adv)	1	3	5.37	13	13	0	0	0	55.1	58	41	33	8	4	27	58	1.54	.272	213	6	5	248	302/160
	BUR	A(Full)	3	0	1.88	5	5	0	0	0	24.0	16	5	5	2	0	5	27	0.88	.186	86	1	1	92	86/57
	CAR	A(Adv)	0	1	4.79	5	4	0	0	0	20.2	20	12	11	1	3	11	15	1.50	.270	74	1	3	88	217/130
	3 Teams	Minors	4	4	4.41	23	22	0	0	0	100.0	94	58	49	11	7	43	100	1.37	.252	373	8	9	428	605/347
2015	AKR	AA	9	8	2.73	27	26	0	0	0	158.0	127	53	48	8	9	40	145	1.06	.219	580	11	2	639	2538/1621
2016	CLE	MLB	3	3	5.26	17	10	0	0	0	53.0	50	31	31	8	0	29	50	1.49	.246	203	2	-1	233	967/585
	COL	AAA	11	1	3.00	17	17	1	0	0	93.0	78	32	31	8	1	35	97	1.22	.229	341	8	6	380	1457/914
2017	CLE	MLB	12	6	3.11	27	21	0	0	0	121.2	92	46	42	13	3	60	137	1.25	.211	437	3	8	502	2104/1265
	COL	AAA	3	2	2.65	7	7	0	0	0	34.0	28	10	10	3	1	14	38	1.24	.228	123	2	2	140	588/373
2018	CLE	MLB	13	8	3.02	32	32	1	1	0	200.0	164	71	67	21	4	67	207	1.16	.223	737	4	15	810	3265/2097
2019	CLE	MLB	13	4	2.71	21	21	0	0	0	126.0	96	38	38	10	2	37	169	1.06	.209	459	0	4	499	2090/1326
	AKR	AA	0	0	0.00	1	1	0	0	0	5.1	3	0	0	0	0	0	5	0.56	.158	19	0	0	19	67/51
	COL	AAA	0	0	18.00	1	1	0	0	0	2.0	3	4	4	1	0	2	4	2.50	.333	9	0	0	11	58/36
	2 Teams	Minors	0	0	4.91	2	2	0	0	0	7.1	6	4	4	1	0	2	9	1.09	.214	28	0	0	30	125/87
2020	CLE	MLB	1	1	3.18	4	4	0	0	0	22.2	20	8	8	5	0	11	21	1.37	.247	81	0	2	93	367/222
	SD	MLB	2	1	2.84	4	4	1	1	0	19.0	14	6	6	1	0	3	19	0.89	.212	66	2	-1	69	282/182
	2 Teams	MLB	3	2	3.02	8	8	1	1	0	41.2	34	14	14	6	0	14	40	1.15	.231	147	2	3	162	649/404
Career	Multiple	MLB	44	23	3.19	105	92	2	2	0	542.1	436	200	192	58	9	207	603	1.19	.220	1983	11	31	2206	9075/5677
Career	Multiple	Minors	28	17	3.37	90	85	1	0	0	443.0	381	183	166	34	22	153	433	1.21	.233	1636	32	21	1836	5385/3388

	CAREER TRANSACTIONS	OPTIONS USED: 2/3
2011	Signed by LAA as a fourth-round selection in the First-Year Player Draft, August 13	
2014	Acquired by CLE from LAA in exchange for Vinnie Pestano, August 7	
2020	Acquired by CLE along with Greg Allen and a PTBNL (Matt Waldron) in exchange for Gabriel Arias, Joey (Hedges, Josh Naylor and Cal Quantrill, August 31	Cantillo, Owen Miller, Austin





# RISMATT



Height: 6-1

**PITCHER** 

Full Name Date of Birth Current Residence 2021 Opening Day Age **MLB Service Time** MLB Debut **How Obtained** 

Contract Status

Nabil Antonio Crismatt

December 25, 1994 in Baranquilla, Colombia

Baranquilla, Colombia

August 17, 2020 @ CHC (with STL, G2)

Signed as a minor league free agent on December 17, 2020

Signed through 2021

Weight: 215

Throws: R

na-BILL CRIZ-matt @NabilCrismatt

nabilcrismatt

#### **QUICK HITS**

- After pitching 8 seasons and 167 games in the minor league systems of the New York Mets (2012-18) and Seattle Mariners (2019), Crismatt made his ML debut in 2020 with St. Louis, going scoreless in his 1st 4 appearances.
- Pitched for Team Colombia in the 2017 World Baseball Classic, making one start against the Dominican Republic.
- Has posted 7 double-digit strikeout games over his career. His career-high was 14 vs. for Arkansas (AA) vs. Northwest Arkansas in 2019.

#### 2020 SEASON

- After pitching 8 years and 167 games in the minor leagues, made his MLB debut in the 2nd game of the Aug. 17 doubleheader at CHC and threw a scoreless inning.
- Did not allow a run in his first four appearances (4.1 IP) allowing one hit and one walk (intentional).
- Pitched on consecutive days twice.
- Did not allow a hit with RISP (0-5, BB).
- Threw a season-high 3.0 innings at MIL on Sept. 15. helping the Cardinals preserve pitching in an 18-3 loss.
- Stranded two inherited runners.
- Was not on STL's Wild Card Series roster vs. SD.

#### 2019

- Named a Texas League Mid-Season All-Star...threw a scoreless IP (2nd) with 1 BB and 2 SO for the North squad.
- Led the Texas League with 2 complete games and 1
- Struck out a career-high 14 batters in a 9.0-inning (95 pitches) shutout vs. Northwest Arkansas on July 10, earning Texas League Pitcher of the Week.
- Had 2 starts of double-digit strikeouts, tied with Dustin May (Tulsa) for the most by a Texas League pitcher with 14 and the 3rd-most with a 13-strikeout effort vs. Tulsa on May 9, needing only 77 pitches.
- Surpassed 100 pitches once during the regular season in a 7.0-inning effort at Tulsa (June 7).

#### **ACCOLADES**

Texas League Mid-Season All-Star (2019, Arkansas)

Eastern League Mid-Season All-Star (2018, Binghamton)

Texas League Pitcher of the Week (2019, Arkansas - July 8-14)

Eastern League Pitcher of the Week (2018, Binghamton, June 3)

Florida State League Pitcher of the Week (2017, St. Lucie - May 15-21)

South Atlantic League Pitcher of the Week (2016, Columbia - Aug. 8-14)

#### 2018

- Combined for 27 starts between Binghamton (AA) and Las Vegas (AAA), going 11-10 with a 5.00 ERA and 14 SO in 144.0 IP
- Named an Eastern League Mid-Season All-Star.
- Led all Mets minor league pitchers with 11 wins and ranked in the Top 5 in games started (27, 2nd), IP (144.0, 3rd) and strikeouts (140, 4th).
- Hurled 2 scoreless starts of 6.0 innings-or-more and another 3 in which he allowed just 1 unearned run.
- Threw 11 quality starts and had 12 games in which he threw 6.0 innings-or-more with a season-high 8.0 IP at Trenton on June 21.

- Tossed a career high 145.2 IP and posted a then-careerhigh in 142 SO, spending the entire campaign at St. Lucie (A) in the Florida State League.
- · Led the FSL with 142 strikeouts...also ranked among league leaders in IP (3rd), games started (25, T-4th), WHIP (1.35, 8th), opponent AVG (.278, 9th) and ERA (3.95, 10th).
- Struck out a season-high 13 batters in his lone complete game effort of the season coming vs. Jupiter on June 13... threw 102 pitches in a 3-2 loss.
- Posted 2 double-digit SO games (13 vs. Jupiter and 11 vs. Dunedin on May 19).
- Pitched for Team Colombia in the 2017 World Baseball Classic, making 1 start vs. the Dominican Republic. received a no decision in a game Colombia lost 10-3.

## NABIL CRISMATT

NON-ROSTER INVITE

#### 2016

- Pitched for 3 different teams climbing the Mets organizational ladder at Brooklyn (A), Columbia (A) and Binghamton (AA), combining for a 1-4 record with a 2.47 ERA over 65.2 IP with 74 SO.
- Posted 3 double-digit strikeout games out of his 8 starts with a season-high 11 vs. Aberdeen on July 23.
- Made 7 starts and 6 relief app., posting an 0.88 WHIP.

#### 2015

- Appeared in 12 games, making eight starts for Kingsport (R)...tied for the team lead with 6 wins.
- Began the season with 4 relief app. before finishing with 8 straight starts...had made 66 straight relief appearances over 4 seasons before his 1st minor league start.
- Ranked among Appalachian League leaders in wins (6, T-2nd), SO (63, 3rd), IP (62.0, 5th) and ERA (2.90, 7th).

• Held his opposition to 2 earned runs-or-fewer in 11 of 12 app., allowing 5 runs in his final start of the season at Elizabethton (Aug. 28), surrendering 3 HR in the game.

#### 2012-14

- In 2014, averaged over a strikeout per inning (10.60 SO/9) in his 1st professional season State-side with the Gulf Coast League Mets...went 1-1 with a 2.25 ERA over 19 relief appearances.
- Ranked 12th in the Dominican Summer League with eight saves in 2013.
- Made his professional debut in 2012 with the Dominican Summer League Mets...went 4-0 with a 4.26 ERA in 19 relief appearances.

#### **PERSONAL**

- Resides in Barranquilla, Colombia.
- · Celebrates his birthday on Christmas Day.

NABIL CRISMATT CAREER PITCHING																									
Season	Team	League	W	L	ERA	G	GS	CG	SHO	SV	IP	Н	R	ER	HR	НВ	BB	SO	WHIP	AVG	AB	WP	GIDP	TBF	NP-S
2012	2 Teams	Minors	4	0	4.26	19	0	0	0	0	25.1	21	12	12	1	6	8	23	1.14	.241	87	3	2	107	N/A/N/A
	DSL MET	ROK	3	0	3.00	13	0	0	0	0	18.0	14	6	6	0	3	5	17	1.06	.215	65	2	0	74	N/A/N/A
	DSL MTS	ROK	1	0	7.36	6	0	0	0	0	7.1	7	6	6	1	3	3	6	1.36	.318	22	1	2	33	N/A/N/A
2013	DSL MTS	ROK	4	2	1.33	24	0	0	0	8	40.2	23	8	6	0	5	13	46	0.89	.174	132	2	2	155	N/A/N/A
2014	MTS	ROK	1	1	2.25	19	0	0	0	2	28.0	15	8	7	1	0	10	33	0.89	.161	93	0	3	107	N/A/N/A
2015	KNG	ROK	6	1	2.90	12	8	0	0	0	62.0	52	23	20	6	5	12	63	1.03	.223	233	3	3	254	N/A/N/A
2016	BRK	A(Short)	0	1	3.19	8	3	0	0	1	31.0	26	11	11	4	0	4	35	0.97	.218	119	5	0	124	420/288
	COL	A(Full)	1	2	1.88	4	3	0	0	0	28.2	20	8	6	1	2	2	32	0.77	.192	104	1	0	109	270/184
	BIN	AA	0	1	1.50	1	1	0	0	0	6.0	5	1	1	1	0	1	7	1.00	.227	22	0	0	23	94/60
2017	STL	A(Adv)	6	13	3.95	26	25	1	0	0	145.2	161	82	64	17	12	36	142	1.35	.278	580	5	13	640	2322/1549
2018	BNG	AA	8	6	3.59	18	18	1	0	0	105.1	95	49	42	8	7	37	105	1.25	.243	391	6	10	443	1574/993
	LV	AAA	3	4	8.84	9	9	0	0	0	38.2	61	40	38	8	4	19	35	2.07	.365	167	0	1	197	754/465
2019	ARK	AA	4	5	1.94	14	13	2	1	0	83.2	57	22	18	6	3	11	89	0.81	.186	306	11	1	321	1168/818
	TAC	AAA	0	5	9.06	13	8	0	0	0	46.2	67	51	47	15	1	21	68	1.89	.324	207	0	0	229	913/578
2020	STL	MLB	0	0	3.24	6	0	0	0	0	8.1	6	3	3	2	0	1	8	0.84	.200	30	0	1	31	114/78
Career	Multiple	MLB	0	0	3.24	6	0	0	0	0	8.1	6	3	3	2	0	1	8	0.84	.200	30	0	1	31	114/78
Career	Multiple	Minors	37	41	3.82	167	88	4	1	11	641.2	603	315	272	68	45	174	678	1.21	.247	2441	36	35	2709	7515/4935

	CAREER TRANSACTIONS	OPTIONS USED: 1/3
2011	Signed by NYM as an international free agent, August 3	
2018	Signed by SEA as a minor league free agent, December 3	
2019	Signed by STL as a minor league free agent, November 20	
2020	Signed by SD as a minor league free agent, December 17	



## JAKE CRONENWORTH



Height: 6-0 Weight: 190 Bats: L Throws: R

O<sub>s</sub> CRO

CROW-nen-worth

@JCronenworth10



jaccrone2

9
INFIELDER

Full Name Date of Birth

Current Residence
2021 Opening Day Age
MLB Service Time
MLB Debut

How Obtained

Contract Status

Jacob John Cronenworth

January 21, 1994 in St. Clair, Michigan

St. Clair, Michigan

27

1000

July 26, 2020 vs. ARI (with SD)

Acquired from TB along with Tommy Pham in exchange for Hunter Renfroe and Xavier Edwards on December 6, 2019

Signed through 2021

#### **OUICK HITS**

**THE CRONE ZONE** In his rookie campaign in 2020, led NL rookies in runs (26), XBH (22), 2B (15), 3B (3) and TB (82)...ranked 2nd in RBI (20), fWar (1.4), hits (49), BB (18), 3rd in SLG (.477), OPS (.831), 4th in AVG (.285) and OBP (.354), and T-4th in HR (4).

THAT CRONENWORTH GUY Finished T-2nd in the NL Rookie of the Year voting and was named NL Rookie of the Month for July-August, 2020.

**POSTSEASON ACTION** In the Padres 2020 Postseason run, played in all 6 games and hit .389 (7-for-18).

**JAKE CAN RAKE** In Game 3 of the Wild Card Series vs. STL on Oct. 2, 2020, he became the 1st Padres rookie to ever homer in a Postseason game

**TWO-WAY STREET** Was used as a 2-way player in 2019 for Durham (AAA) for the 1st time since playing collegiate ball at the University of Michigan.

#### **2020 NOTES**

- Acquired from TB along with Tommy Pham in exchange for Hunter Renfroe and Xavier Edwards on Dec. 6, 2019.
- Finished T-2nd in the NL Rookie of the Year voting with PHI's Alex Bohm, behind MIL's Devin Williams.
- Named NL Rookie of the Month for July-August, becoming the 1st Friar to earn NL Rookie of the Month honors since Christian Villanueva in April 2018...batted .356 (36-for-101) with 20 runs, 9 2B, 3 3B, 4 HR, 17 RBI, 10 walks, and a .624 SLG across 31 games.
- With 1B Eric Hosmer missing 11 of the 1st 14 games of the season due to a stomach illness, Cronenworth hit .360 (9-for-25) in his 1st 8 games from July 26-August 7...finished the season with 38 games at 2B (37 GS), 10 games at 1B (9 GS), and 1 game at 3B (1.0 inn. played).
- Made his MLB debut at as a PR on July 26 vs. ARI...hit an RBI 2B later in the game off Archie Bradley for his 1st hit.
- Finished the season leading National League rookies in runs (26), XBH (22), 2B (15), 3B (3) and TB (82)...ranked 2nd in RBI (20), fWar (1.4), hits (49), BB (18), 3rd in SLG (.477), OPS (.831), 4th in AVG (.285) and OBP (.354), and T-4th in HR (4).
- His 1.011 OPS after his 1st 20 games played was the highest

#### **ACCOLADES**

NL Rookie of the Year Voting (T-2nd, 2020)

NL Rookie of the Month (July-August, 2020)

Baseball America Major League All-Rookie Team (2020, SD)

Baseball Digest's NL Rookie of the Year (2020)

Baseball Digest's 2020 MLB Rookie All-Star Team (2020, 2B)

MLB Players Choice NL Outstanding Rookie (2020, SD)

of any Padre in team history within his 1st 20 career G (min. 50 PA).

- Among NL rookies with 40+ games, ranked 1st in PA/SO (6.40), line drives (46), % of swings put in play (47.5), and swing-and-miss % (16.9).
- His .831 OPS was the highest of any Padre rookie in a single season in club history...led in runs created per 27 outs (5.59).
- Among all MLB players who saw at least 750 pitches in 2020, he swung and missed just 51 times, the 4th-fewest of any player.
- His career high hitting streak ended at 11 games from Aug. 16-27 (.415)...had a career long 19-game on-base streak from Aug. 14-Sept. 3, posting a .436 OBP in that stretch.
- Hit .305 with 2 outs (18-for-59)...against RHP, he hit .316 (37-for-117) and vs. LHP he hit .218 (12-for-55).
- His 3 outs above average ranked T-3rd on the Padres with Manny Machado behind Trent Grisham (5) and Fernando Tatis Jr. (7).
- Ended the regular season going hitless in 4 straight games...was the 1st time in his young career in which he had gone hitless in more than 2 games.

**POSTSEASON**: Appeared in all 6 playoff games, batting .389 (7-for-18) with a triple, home run, 3 RBI, 5 runs and 4 walks.

 With his home run in Game 3 of the Wild Card Series on Oct. 2 vs. STL, he became the 1st Padres rookie to ever homer in a Postseason game...went 3-for-4 with a home run and 2 runs scored in the decisive game that propelled the Padres to the NL Division Series against the Dodgers in Arlington, TX.

## JAKE **CRONENWORTH**

#### 2019

- Claimed team MVP honors with Durham (AAA), hitting .334 (115-for-344) with 26 2B, 4 3B, 10 HR and 45 RBI... between DUR and GCL Rays (R), set career highs in AVG (.329), 2B (27), OBP (.422), SLG (.511) and OPS (.934).
- In 88 games with DUR, led the INT in AVG and OBP (.429) and ranked 3rd with a .949 OPS.
- He was used as a 2-way player for the 1st time since playing collegiate ball at the University of Michigan...made 7 appearances on the mound, including 6 as an opener, and he yielded only 2 runs (both unearned) in 7.1 IP.
- Named TB's Minor League Player of the Month for April.
- Earned INT Mid and Post-Season All-Star honors...slashed .342/.427/.546 in the 1st half.
- Ranked by Baseball America as the Best Batting Prospect, Best Infield Arm, Best Defensive Shortstop and Most Exciting Player in the IL in its Best Tools survey.

#### 2018

 Spent most of the season with Montgomery (AA), hitting .254 (106-for-418) in 108 games...promoted to DUR in April.

#### 2017

 Split the season between Charlotte (A) and MTG, slashing a combined .274/.364/.358...began the season on a 22game hit streak, a season high in the Florida State League.  Named to the FSL Mid-Season All-Star Team, his 3rd consecutive year receiving Mid-Season All-Star honors.

#### 2016

- Set career highs RBI (57) and BB (67) between Bowling Green (A) and CHA, slashing .282/.389/.386 in 116 games.
- Led the Midwest League with a .429 OBP and named to the MWL Mid-Season All-Star Team.
- Following the season, ranked by Baseball America as the No. 18 prospect in the MWL...dubbed as the Best Defensive Shortstop and for having the Best Strike-Zone Discipline in the MWL in its Best Tools survey.

#### 2015

 Named to the New York-Penn League Mid-Season All-Star Team and dubbed Hudson Valley (A) team MVP by the Rays Baseball Operations department.

#### **PERSONAL**

- Selected out of the University of Michigan, where he played first and second base as a position player. Finished his career with a 3.34 ERA (45 ER, 1211 IP) and 23 saves in 55 apps (12 starts) on the mound.
- Attended St. Clair High School (MI) where he played baseball and starred on the hockey team.

					J	AKE	CRO	NEN	IWO	RTH	CAI	REEF	R BAT	TTIN	G								
Season	Team	League	AVG	G	AB	R	Н	2B	3B	HR	RBI	BB	SO	SB	CS	OBP	SLG	OPS	PA	HBP	SAC	SF	GIDP
2015	HV	A(Short)	.291	51	196	31	57	12	3	1	16	31	59	12	7	.399	.398	.797	234	5	1	1	2
2016	BG	A(Full)	.322	81	314	66	101	15	6	3	48	54	57	12	7	.429	.436	.865	380	7	2	3	5
	CHA	A(Adv)	.171	35	111	15	19	3	1	1	9	13	26	2	1	.270	.243	.513	126	2	0	0	4
	2 Teams	Minors	.282	116	425	81	120	18	7	4	57	67	83	14	8	.389	.386	.775	506	9	2	3	9
2017	MTG	AA	.285	38	158	15	45	6	0	1	20	19	19	1	1	.363	.342	.705	180	1	0	1	4
	CHA	A(Adv)	.268	87	328	58	88	16	5	2	29	47	69	12	5	.364	.366	.730	381	3	1	1	7
	2 Teams	Minors	.274	125	486	73	133	22	5	3	49	66	88	13	6	.364	.358	.722	561	4	1	2	11
2018	MTG	AA	.254	108	418	75	106	18	4	4	50	43	69	21	3	.323	.344	.668	470	3	0	6	9
	DUR	AAA	.240	7	25	4	6	3	0	0	2	1	5	1	0	.269	.360	.629	26	0	0	0	0
	2 Teams	Minors	.253	115	443	79	112	21	4	4	52	44	74	22	3	.321	.345	.666	496	3	0	6	9
2019	DUR	AAA	.334	88	344	75	115	26	4	10	45	49	62	12	5	.429	.520	.949	406	10	0	3	4
	RAY	ROK	.167	3	12	2	2	1	0	0	0	1	2	0	0	.231	.250	.481	13	0	0	0	0
	2 Teams	Minors	.329	91	356	77	117	27	4	10	45	50	64	12	5	.422	.511	.934	419	10	0	3	4
2020	SD	MLB	.285	54	172	26	49	15	3	4	20	18	30	3	1	.354	.477	.831	192	1	0	1	4
Career	Multiple	MLB	.285	54	172	26	49	15	3	4	20	18	30	3	1	.354	.477	.831	192	1	0	1	4
Career	Multiple	Minors	.283	498	1906	341	539	100	23	22	219	258	368	73	29	.375	.394	.769	2216	31	4	15	35

							JA	KE C	RO	NEN	WO	RTI	1 C <i>i</i>	ARE	ER I	PITO	CHII	۷G								
SEASON	TEAM	W	L	ERA	G	GS	CG	SHO	SV	IP	Н	R	ER	HR	НВ	BB	IBB	SO	WHIP	AVG	AB	WP	BK	GIDP	TBF	NP-S
2019	DUR (AAA)	0	0	0.00	7	6	0	0	0	7.1	4	2	0	0	0	8	0	9	1.64	.160	25	1	0	0	34	145 - 79

# JAKE CRONENWORTH



									WII	LD C	ARD												
Season	Team	League	AVG	G	AB	R	Н	2B	3B	HR	RBI	BB	S0	SB	CS	OBP	SLG	OPS	PA	HBP	SAC	SF	GIDP
2020	SD	MLB	.625	3	8	4	5	0	1	1	2	2	1	1	0	.750	1.250	2.000	12	2	0	0	0
								DI	IVIS	ION	SERI	ES											
Season	Team	League	AVG	G	AB	R	Н	2B	3B	HR	RBI	BB	S0	SB	CS	OBP	SLG	OPS	PA	HBP	SAC	SF	GIDP
2020	SD	MLB	.200	3	10	1	2	0	0	0	1	2	4	0	0	.333	.200	.533	12	0	0	0	0
							PO	STS	EAS	ON (	CON	IBIN	IED)										
Season	Team	League	AVG	G	AB	R	Н	2B	3B	HR	RBI	BB	S0	SB	CS	OBP	SLG	OPS	PA	HBP	SAC	SF	GIDP
2020	SD	MLB	.389	6	18	5	7	0	1	1	3	4	5	1	0	.542	.667	1.208	24	2	0	0	0

	CAREER TRANSACTIONS	OPTIONS USED: 0/3
2015	Signed by TB as a seventh-round selection in the First-Year Player Draft, June 19	
2019	Acquired by SD from TB along with Tommy Pham in exchange for Hunter Renfroe and Xavier Edwards, D	ecember 6





ofaridyu

darvishsefat11

RIGHT-HANI PITCHER Full Name
Date of Birth
Current Residence
2021 Opening Day Age
MLB Service Time
MLB Debut
How Obtained

**Contract Status** 

Sefat Farid Yu Darvish August 16, 1986 in Osaka, Japan Kobe City, Japan

34

9.000

April 9, 2012 vs. SEA (with TEX)

Acquired from CHC along with Victor Caratini in a 7-player trade on December 29, 2020 Signed through 2023

#### **QUICK HITS**

**TRACK RECORD** The 4-time All-Star entered 2021 with a 71-56 record, a 3.47 ERA (434 ER, 1127.0 IP) and 1,392 strikeouts in 182 Major League appearances (all starts).

JAPANESE FRIARS Is the 5th Japanese-born player in Padres history, joining Akinori Otsuka, Dave Roberts, Tadahito Iguchi and Kazuhisa Makita

YU VOTE FOR ME Finished 2nd behind Trevor Bauer in the 2020 National League Cy Young race, marking the 3rd time in his career in which he's received votes for the accolade (also finished in 2nd in '13 and 9th in '12).

**SINCE 2012** Ranks 2nd among all ML pitchers in SO/9.0 IP (11.12), 3rd in opp. AVG (.218) and 4th H/9.0 (7.26).

MILESTONES Set a major league record with 812 strikeouts in his first 100-career starts. Also became the fastest pitcher to 1,000 strikeouts by games pitched (128 games) and IP (812.0), and the fastest to reach 1,300 SO by both batters faced (4,360) and IP (1,052.0).

**QUICK WORK** Has retired at least the first 15 batters in a game five times in his career, twice taking a no-hitter into the eighth inning.

WHERE IT ALL BEGAN Had a seven-year career with the Hokkaido Nippon-Ham Fighters of the Japanese Pacific League in Nippon Professional Baseball (NPB) from 2005-11. Was a two-time Pacific League Most Valuable Player (2007, '09) and one of 10 pitchers in the history of Japanese professional baseball to win multiple MVP awards in a career.

INTERNATIONAL SPOTLIGHT Pitched for Gold Medal-winning Japan teams in the 2009 World Baseball Classic and the 2007 Asian Baseball Championship. Also appeared for Japan in the 2008 Beijing Olympics.

#### 2020 SEASON

- Finished 2nd behind Trevor Bauer in the NL Cy Young race, going 8-3 with a 2.01 ERA (17 ER/76.0 IP) in 12 starts, including 10 quality starts...he struck out 93 batters and walked just 14, good for a 6.64 SO/BB ratio.
- Among NL pitchers, he ranked 1st in wins, 2nd in ERA and SO/BB ratio, 3rd in IP, T-4th in SO and 4th in WHIP (0.96).
- Earned NL Pitcher of the Month honors for July-August, going 6-1 with a 1.47 ERA (7 ER/43.0 IP) in 7 starts, striking out 52 batters and walking just 8.

#### **ACCOLADES**

All-MLB First Team (2020, CHC)

National League Pitcher of the Month (July-August 2020, CHC)

American League All-Star (2012-14, '17 w/ TEX)

Cy Young Voting (2nd in 2020 & '13, 9th in '12)

American League Rookie of the Month (April, TEX)

Baseball America Major League All-Rookie Team (2012, TEX)

- Allowed 1 run-or-fewer in 8 of his 12 starts...tied for the ML lead with 10 quality starts.
- Notched 3 double-digit strikeout games, including 2 games with 11 punch outs.
- Won a career-high 7-straight games in 7 outings from July 31-Sept. 4, posting a 0.98 ERA (5 ER, 46.0 IP) during that time frame, as well as an opp. AVG of .186 (30-for-161), a strikeout rate of 11.35 per nine innings (58 total strikeouts), and 8 walks.
- Notched his 1,300th-career strikeout May 25 vs. MIL, becoming the fastest pitcher in ML history to reach the mark, both by batters faced (4,360) and IP (1,052.0).

**POSTSEASON**: Saddled with the loss in Game 2 of the Wild Card series vs. MIA, getting no runs of support across his 6.2 IP of 5-hit, 2-run ball in CHC's 2-0 defeat.

- Went 6-8 with a 3.98 ERA (79 ER, 178.2 IP) in a team-high tying 31 starts in his 2nd season with CHC...in the 2nd half, posted a 2.76 ERA (25 ER, 81.2 IP) with 118 SO in 13 starts.
- Led all Cubs pitchers with 229 strikeouts (T-7th in the NL)...had 6 games with at least 10 SO, the most by a Cub since Mark Prior had 6 such games in 2005.
- Struck out a single-game franchise-record 8-straight batters, Sept. 17 vs. CIN, beginning with a strikeout of Sonny Gray in the 2nd.
- In his final 3 starts, struck out a combined 39 batters, including a season-high 14 SO on Sep 12 @ SD.
- Did not allow a walk in a career-high 5 straight starts, July 30-August 21, the 1st Cubs starting pitcher to do so since Bill Faul, July 25-August 14, 1965 (also 5 straight starts).



- Became the only MLB player since 1893 with at least 8 strikeouts and 0 walks in 5-straight games.
- Walked 2-or-fewer batters in a career-high 18-straight starts from June 10 through season's end...led MLB with a 12.58 SO/BB ratio during that span (151 SO/12 BB)...prior to June 10, had a 1.77 SO/BB ratio (78 SO/44 BB), which was the 6th-worst mark in the majors during that span.
- Finished August 2-1 with a 3.45 ERA (12 ER/31.1 IP) in 5 starts, striking out 42 and walking just 1...became just the 4th pitcher in the last 126 seasons since 1893 to strike out 40-or-more and walk no more than 1 batter in a month.

#### 2018

- Made 8 starts for CHC before his season ended due to injury, as he landed on the 10-day DL with right triceps tendinitis...went 1-3 with a 4.95 ERA (22 ER, 40.0 IP) in his 1st season with the Cubs, walking 21 and striking out 49.
- Made his Cubs debut on March 31 at MIA, allowing 5 runs in 4.1 IP...walked 2 and struck out 4.
- Underwent arthroscopic debridement surgery on his right elbow on September 12 (performed by Dr. Keith Meister).

#### 2017

- Made 31 starts between TEX and LAD, his most games started since a career-high 32 games in 2013...went a combined 10-12 with a 3.86 ERA (80 ER, 186.2 IP) and 209 strikeouts, his 3rd season with at least 200 strikeouts.
- Held righties to a .194 AVG, the 7th-lowest mark in MLB...
   overall held opponents to a .228 clip, the 13th-best mark.
- Acquired by LAD at the July 31 trade deadline in a 4-player trade with TEX...went 4-3 in 9 starts with LAD, posting a 3.44 ERA (19 ER, 49.2 IP) and struck out 61 against 13 walks...held hitters to a .235 AVG and posted a 1.15 WHIP.
- Notched his 1,000th-career strikeout on Sept. 8 vs. COL... became the fastest pitcher to reach the mark both in terms of games (128) and innings pitched (812.0 IP).
- In 22 starts with the Rangers, he went 6-9 with a 4.01 ERA (61 ER, 137.0 IP)...punched out 148 batters against 45 walks.
- Selected to the AL All-Star team for the 4th time, the most by a pitcher in Rangers history...was not eligible to pitch in the game since he started Texas' game on the Sunday prior to the All-Star break.

**POSTSEASON:** Went 2-2 with a 6.14 ERA (10 ER, 14.2 IP) in 4 Postseason starts...was 2-0 with a 1.59 ERA (2 ER, 11.1 IP) in his 1st 2 Postseason outings, including collecting the win in NLCS Game 3 at Wrigley Field (6.1 IP, 6 H, 1 ER)...went on to allow 8 ER in 3.1 IP in 2 World Series starts.

#### 2016

 Was limited to 17 starts due to a pair of DL stints as he returned from Tommy John surgery.

- Finished 7-5 with a 3.41 ERA (38 ER, 100.1 IP), posting a 1.12 WHIP and 132 SO...averaged 11.8 SO/9.
- Made his season debut May 28 and went 2-0 with a 2.87 ERA in his first 3 GS...left his start June 8 with right shoulder discomfort...returned July 16.
- Allowed 3 earned runs-or-fewer in 9-straight starts from July 16-August 29.
- Struck out 9 of the 20 Cubs he faced on July 16...was just the 4th outing in Texas history of at least 9 strikeouts while facing 20 batters-or-fewer.
- · Hit his first-career home run August 24 at Cincinnati.
- Among pitchers with at least 50.0 IP after the All-Star Break, he ranked 2nd in the majors with 12.01 SO/9.

**POSTSEASON**: Started Game 3 of the ALDS vs. TOR and allowed 5 runs on 5 hits (4 HR) in TEX's 5-3 defeat.

#### 2015

- Missed the entire season after undergoing Tommy John surgery March 17...left his Spring Training start March 5 vs. Kansas City with right triceps tightness.
- Surgery was performed by Dr. James Andrews in Gulf Breeze, Fla...the ligament in Darvish's elbow was replaced with the Palmaris tendon from his right forearm.

#### 2014

- Was Rangers Pitcher of the Year for a 2nd straight season despite making just 22 starts and missing the last 7 weeks due to right elbow inflammation.
- Led staff in SO (182, 10th in AL) and quality starts (14), and tied for club lead in wins (10) and complete games (2).
- Posted his 1st-career complete game and first shutout on June 11 vs. MIA, a 6-hitter, ending run of 72 starts to begin his career without a complete game.
- Posted 5 scoreless starts of 8.0+ IP, tied with Adam Wainwright for most in MLB (most by a Ranger since 1977).
- Opened season on 15-day DL with neck stiffness after being scratched from scheduled spring start on March 21, missing slated Opening Day outing...also scratched from scheduled start on May 27 at MIN with neck stiffness.
- Was placed on the 15-day DL again on August 13 (retroactive to August 10) with right elbow inflammation... shut down for the remainder of the season on Sept. 6.

- Was the Rangers Pitcher of the Year...led MLB with 277 SO, the highest total in the AL since 2000, and 11.89 SO/9.
- Allowed the AL's lowest opponent AVG (.194) and fewest H/9 (6.22)...also ranked 3rd among league qualifiers in fewest baserunners per 9.0 innings (10.00) and was 4th in ERA (2.83) and WHIP (1.07).

- Also led the Rangers in wins (13) and finished 2nd in IP (204.0) and starts (32).
- Suffered four 1-0 losses, the most in the majors since 1989.
- Was on the DL July 7-21 with a right trapezius strain...was bothered by nerve irritation in his back in September.

#### 2012

- In his 1st ML season, led all rookies with 221 SO and 191.1
   IP, while tying ARI Wade Miley with 16 wins.
- Set club records for wins and strikeouts by a rookie and had the 3rd-most IP.
- Overall, he had the AL's 2nd-best SO/9 ratio (10.4), 3rd-lowest opp. AVG (.220), and also ranked among the league leaders in SO (5th), BB (fourth, 89), wins (T-6th) and winning percentage (7th, .640).
- Joined CLE Herb Score in 1955 as the only rookies in AL history with at least 16 wins and 210 strikeouts in a season.
- Defeated SEA in his ML debut on April 9 in Arlington and was 4-0 with a 2.18 ERA in his first 5 starts...earned AL Rookie of the Month honors for April.
- Went 5-1 with a 2.35 ERA in his final 8 starts...had
   4-straight starts of at least 7.0 IP while allowing four-or-fewer hits September 3-20.

**POSTSEASON**: Made his first career Postseason appearance and was saddled with the loss in the Wild Card game vs. BAL, tossing 6.2 innings of 3-run ball (2 earned) while striking out 7 and walking none in TEX's 5-1 defeat.

#### NPB (JAPAN) REVIEW

- Appeared in 7 seasons with the Hokkaido Nippon-Ham Fighters of the Nippon Professional Baseball League...was 93-38 with a 1.99 ERA (281 ER, 1268.1 IP) in 167 games (164 starts), posting a 0.98 WHIP, 55 CG, 18 SHO and 1,250 SO.
- Joined the Fighters in 2005 at 18 and led all NPB pitchers from 2005-11 in ERA, wins, innings, opp. AVG and SHO.
- His 1.99 career ERA was lowest among all active NPB pitchers (min. 1200.0 IP) at the time of his departure to MLB.
- Was granted permission by the Fighters to participate in the MLB posting process December 8, 2011...Hokkaido informed MLB December 19 that it had accepted the Rangers' bid... agreed to a deal with Texas January on 18, 2012.

#### 2011

- Went 18-6 with a 1.44 ERA (37 ER/232.0 IP) for Hokkaido in his final season in Japan...marked the lowest ERA of his career.
- Led NPB in SO (276), IP, opp. AVG (.190), shutouts, HR/9 IP (0.19), opponent OBP (.229) and SLG (.241).

- His 276 SO were most by a pitcher in NPB since Nomo had 276 in 1993.
- Named Pacific League Monthly MVP in May.

#### 2010

 Went 12-8 with a 1.78 ERA (40 ER/202.0 IP) in 26 games (25 GS)..led all NPB pitchers in ERA for a 2nd straight year, and also had most SO (222) and complete games (10).

#### 2009

- Was named Pacific League MVP and named to PL Best Nine...went 15-5 with a 1.73 ERA (35 ER/182.0 IP) in 23 GS.
- Was 2-1 with a 2.08 ERA (3 ER/13.0 IP) in 5 games (2 GS) for Japan in the World Baseball Classic...was on the mound to finish Japan wins in both the semifinals and finals on March 22-23 at Dodger Stadium.

#### 2008

- Went 16-4 with a 1.88 ERA (42 ER, 200.2 IP) in 25 games (24 GS)...named the PL Monthly MVP 3 times: March (1-0, 18.0 scoreless IP), April (4-0, 1.54), and Sept. (5-0, 1.29).
- Won a Pacific League Golden Glove Award for a 2nd straight year.
- Took a leave to represent Japan at the 2008 Beijing Olympics, going 0-1 with a 5.14 ERA (4 ER, 7.0 IP) and 10 SO in 3 games (1 GS).

#### 2007

- Won his lone career Eiji Sawamura Award, which honors the top starting pitcher in NPB...was also named Pacific League MVP...named to PL's Best Nine, won a Golden Glove Award, and was an All-Star, all career firsts.
- Went 15-5 with a 1.82 ERA (42 ER/207.2 IP) in 26 starts...
   opponents batted career-low .174 as he posted career-best
   12 complete games, both the top figures in NPB.
- Pitched for Team Japan that won Gold Medal at the Asian Baseball Championship in Taiwan in December.

- Went 12-5 with a 2.89 ERA (48 ER/149.2 IP) in 25 games (24 starts) in his first full season with Hokkaido, as club won its first Japan Series title since 1961.
- Made 3 starts in the Postseason, going 2-1 with a 2.01 ERA (5 ER, 22.1 IP), including a win in the 5th and deciding game of Japan Series Championship vs. Chunichi at Sapporo Dome.
- Was the Asian Series MVP in Hokkaido's win over Taiwan's La New Bears following the Japan Series.



#### 2005

2017

LAD

MLB

0

2

2 n

21.60

• Made his NPB debut at the age of 18 on June 15, defeating Hiroshima...became the 12th pitcher in NPB history to earn a win in a pro debut as a rookie straight out of high school.

#### **PERSONAL**

- Married to the former Seiko Yamamoto.
- · Has 6 children: 5 sons and 1 daughter.

- · Attended Tohoku High School in northern Sendai, a school which also produced MLB pitchers Kazuhiro Sasaki and Takashi Saito...had a 1.10 ERA in his high school career, and pitched a no-hitter against Kumamoto Technical High School in the 1st round of the National High School Baseball Invitational Tournament on March 26, 2004.
- · Was drafted by the Fighters in the first round on November 17, 2004 and signed on December 17.
- The Space 11 Darvish Museum, which contains over 100

											H CA														
Season	Team	League	W	L	ERA	G	GS	CG	SHO	SV	IP 1011	H	R	ER	HR	НВ	BB	<b>SO</b>	WHIP		AB	WP		TBF	NP-S
2012 2013	TEX TEX	MLB MLB	16 13	9	3.90 2.83	29 32	29 32	0	0	0	191.1	156 145	89 68	83 66	14 26	10	89 80	221	1.28	.220	708 748	8 7	12 17	816 841	3166/1972 3451/2156
		MLB		7	3.06	22	22	2	1	0	144.1		54	49		2		182	1.07	.241			7	605	
2014 2016	TEX FRI	AA	10	1	2.25	5	5	0	0	0	20.0	133 14	7	5	13	0	49 7	24	1.05	.197	551 71	14	2	79	2312/1484 301/195
2010	RR	AAA	0	1	2.25	2	2	0	0	0	7.0	3	3	2	1	0	3	7	0.86	.125	24	0	0	27	104/61
	TEX	MLB	7	5	3.41	17	17	0	0	0	100.1	81	43	38	12	3	31	132	1.12	.214	378	6	3	416	1579/1023
2017	TEX	MLB	6	9	4.01	22	22	0	0	0	137.0	115	63	61	20	5	45	148	1.17	.225	510	9	3 11	564	2211/1436
2017	LAD	MLB	4	3	3.44	9	9	0	0	0	49.2	44	20	19	7	1	13	61	1.15	.235	187	3	3	202	843/538
	2 Teams	WILD	10	12	3.86	31	31	0	0	0	186.2	159	83	80	27	6	58	209	1.16	.228	697	12	14	766	3054/1974
2018	SB	A(Full)	0	0	1.50	2	2	0	0	0	6.0	4	1	1	1	0	1	6	0.83	.182	22	1	0	23	76/51
2010	CHC	MLB	1	3	4.95	8	8	0	0	0	40.0	36	24	22	7	4	21	49	1.43	.235	153	2	1	180	740/455
2019	CHC	MLB	6	8	3.98	31	31	0	0	0	178.2	140	82	79	33	11	56	229	1.10	.213	657	11	11	731	2848/1879
2020	CHC	MLB	8	3	2.01	12	12	0	0	0	76.0	59	18	17	5	2	14	93	0.96	.211	280	3	7	297	1153/796
Career	Multiple	MLB	71	56	3,47	182	182	2	1	0	1127.0	909	461	434	137	46	398	1392	1.16	.218	4172	63	72	4652	18303/11739
Career	Multiple	Minors	1	2	2.18	9	9	0	0	0	33.0	21	11	8	3	0	11	37	0.97	.179	117	2	2	129	481/307
										V	VILD	CAF	RD												
Season	Team	League	W	L	ERA	G	GS	CG	SHO	SV	IP	Н	R	ER	HR	НВ	BB	SO	WHIP	AVG	AB	WP	GIDP	TBF	NP-S
2012	TEX	MLB	0	1	2.70	1	1	0	0	0	6.2	5	3	2	0	1	0	7	0.75	.208	24	0	0	27	91/59
2020	CHC	MLB	0	1	2.70	1	1	0	0	0	6.2	5	2	2	1	1	2	6	1.05	.217	23	0	1	26	94/69
Career	Multiple	MLB	0	2	2.70	2	2	0	0	0	13.1	10	5	4	1	2	2	13	0.90	.213	47	0	1	53	185/128
										DIV	ISIOI	V SE	RIE	S											
Season	Team	League	W	L	ERA	G	GS	CG	SH0	SV	IP	Н	R	ER	HR	НВ	BB	S0		AVG	AB	WP		TBF	NP-S
2016	TEX	MLB	0	1	9.00	1	1	0	0	0	5.0	5	5	5	4	1	1	4	1.20	.250	20	0	0	22	84/52
2017	LAD	MLB	_1	0	1.80	1	1	0	0	0	5.0	2	1	1	1	1	0	7	0.40	.118	17	0	0	18	74/52
Career	Multiple	MLB	1	1	5.40	2	2	0	0	0	10.0	7	6	6	5	2	1	11	0.80	.189	37	0	0	40	158/104
									CHV	MD	IONS	au III a	e e	RIE	c										
Season	Team	League	W	t	ERA	G	GS	CG	SHO	SV	IDING	Н	R	ER	HR	НВ	BB	SO	WHIP	AVG	AB	WP	GIDP	TBF	NP-S
2017	LAD	MLB	1	0	1.42	1	1	0	0	0	6.1	6	n 1	1	1	0	1	7	1.11	.250	24	0	1	25	81/59
2011	LIID	IIILD		U	11-12			v	J	U	Oil.					U		,	1.11	.200	2-1	U		LU	01/03
											RLD														

3.1

0

3.30 .474

NP-S

96/61

# YU DARVISH

								P	OST	SE	ASON	ı (C	OMI	BINI	ED)										
Season	Team	League	W	L	ERA	G	GS	CG	SHO	SV	IP	Н	R	ER	HR	НВ	BB	SO	WHIP	AVG	AB	WP	GIDP	TBF	NP-S
2012	TEX	MLB	0	1	2.70	1	1	0	0	0	6.2	5	3	2	0	1	0	7	0.75	.208	24	0	0	27	91/59
2016	TEX	MLB	0	1	9.00	1	1	0	0	0	5.0	5	5	5	4	1	1	4	1.20	.250	20	0	0	22	84/52
2017	LAD	MLB	2	2	6.14	4	4	0	0	0	14.2	17	11	10	4	1	3	14	1.36	.283	60	0	1	65	251/172
2020	CHC	MLB	0	1	2.70	1	1	0	0	0	6.2	5	2	2	1	1	2	6	1.05	.217	23	0	1	26	94/69
Career	Multiple	MLB	2	5	5.18	7	7	0	0	0	33.0	32	21	19	9	4	6	31	1.15	.252	127	0	2	140	520/352

											ALL:	STA	R												
Season	Team	League	W	L	ERA	G	GS	CG	SHO	SV	IP	Н	R	ER	HR	НВ	BB	SO	WHIP	AVG	AB	WP	GIDP	TBF	NP-S
2014	AL	MLB	0	0	0.00	1	0	0	0	0	1.0	0	0	0	0	0	0	1	0.00	.000	3	0	0	3	14/8

	CAREER TRANSACTIONS	OPTIONS USED: 0/3
2012	Purchased by TEX from Nippon Ham Figthers (Japan Pacific), January 18	
2017	Acquired by LAD from TEX in exchange for A.J. Alexy, Brendon Davis and Willie Calhoun, July 31	
2018	Signed by CHC as a Major League free agent, February 13	
2020	Acquired by SD from CHC along with Victor Caratini in exchange for Owen Caissie, Ismael Mena, Regi and Zach Davies, December 29	nald Preciado, Yeison Santana







Height: 6-0 Weight: 214 Throws: R

miguelangel8378

**PITCHER** 

Date of Birth Current Residence 2021 Opening Day Age **MLB Service Time** MLB Debut

**How Obtained** 

Full Name

**Contract Status** 

Miguel Angel Diaz

November 28, 1994 in San Cristobal, Dominican Republic

San Cristobal, Dominican Republic

April 3, 2017 @ LAD (with SD)

Acquired from MIN in exchange for Justin Haley and a player to be named later or cash considerations on December 8, 2016

Signed through 2021

#### **QUICK HITS**

- In his 2019 debut with SD on July 8 @ ARI, struck out 5 in his 2.0 IP.
- In 2017, did not allow a baserunner through his 1st 4 Major League games, tied for the longest such streak in the Majors since data was recorded in 1913.

#### **2020 SEASON**

 Invited to Major League Spring Training but did not appear in a game...did not appear on the Padres' 60-man player pool during the regular season.

#### 2019

- Began the season on the 10-Day Injured List recovering from right knee surgery...sustained a torn meniscus in Spring Training (February) during a bullpen session and transferred to the 60-Day IL on May 1 before beginning a rehab assignment with Amarillo (AA) on May 5.
- Went 2-1 with a 4.37 ERA (11 ER, 22.2 IP) in 6 games (4 GS) with AMA, limiting hitters to a .236 clip with 33 SO against 8 BB...as a starter, went 0-1 with a 1.98 ERA (3 ER, 13.2 IP) with 19 SO and a .212 opp AVG.
- Reinstated from the 60-Day IL on June 5...made his season debut vs. PHI, tossing 1.0 scoreless IP with 1 hit and 1 SO.
- Went on to make 5 relief app. for SD, 4 of which he held opponents scoreless...in his final ML outing of the season (June 14 @ COL), allowed 5 ER on 9 hits and 1 BB in 0.2 IP.
- Tossed more than 1.0 IP in 3 of his 5 outings, including a season-high 2.0 IP on June 7 vs. WSH.
- Righties went 4-for-18 (.222) while lefties went 5-for-8 (.625)...opponents went just 3-for-18 (.167) with runners on.
- Optioned to El Paso (AAA) and was placed on the 7-Day IL on July 1...transferred to the 60-Day IL on July 21 as he was recovering from season-ending left knee surgery.
- Relied on 4 pitches: four-seamer (52.9%), slider (22.5%), changeup (12.7%) and curve (11.8%).

#### 2018

 Split the season between San Antonio (AA), El Paso (AAA) and SD.

#### **ACCOLADES**

MiLB.com Organization All-Star (2018, SD)

Arizona Fall League Rising Stars (2018)

- Went 1-0 with a 4.82 ERA (10 ER, 18.2 IP) in 11 relief app. with SD...began the season with SA and was transferred to ELP on May 18.
- Assigned to SA on June 13 before being recalled by SD on July 8...optioned the next day to SA and recalled by SD on Aug. 17, remaining there for the rest of the season.
- In his season debut with SD on July 8 at ARI, struck out 5 in 2.0 IP...Craig Stammen struck out 5 in his 2.0 IP on July 15 @ CHC...the last Padre to strike out at least 5 in 2.0 IPor-fewer was Tyson Ross in 2013 on June 9 @ SF (1.2 IP).
- Allowed at least 1 run in his next 6 relief app. for SD from Aug. 17-Sept. 7, posting a 7.36 ERA (9 ER, 11.0 IP).
- Opponents hit .188 (6-for-32) against him with runners on, .143 (3-for-21) with RISP and .077 (1-for-13) with RISP/2 out.

- Acquired by SD in the 2016 Rule 5 Draft and spent the entire season on the Major League roster, making his ML debut on April 3 at LAD and appearing in 31 games (3 starts).
- Selected by MIN from MIL 1st overall in the Major League Phase of the Rule 5 Draft...was then acquired by SD from MIN in exchange for RHP Justin Haley and cash considerations on December 8, 2016.
- Made his ML debut on April 3 at LAD, tossing 1.1 perfect innings in relief with 1 SO.
- Did not allow a baserunner through his 1st 4 games to begin his ML career, tied for the longest such streak in the majors since data was recorded in 1913.
- · Earned his 1st ML win on April 10 @ COL...made his 1stcareer start on June 10 vs. KC (2.0 IP, 1 H, 1 SO, 3 BB).
- Placed on the 10-day DL on June 23 with a strained right forearm and was transferred to the 60-day DL on Aug. 26.
- Sent on a rehab assignment to the AZL Padres (R) on Aug. 15 and Lake Elsinore (A) on Aug. 20...reinstated on Aug. 29...his 1st app, back from the DL came on Sept, 5 vs. STL.
- Following the season, made 4 relief app. for Toros del Este of the DWL and posted a 7.71 ERA (2 ER, 2.1 IP).

### MIGUEL **DIAZ**

**NON-ROSTER INVITE** 



#### 2012-2016

In 2016, made 26 app. (15 GS) for Wisconsin (A), going 1-8 with a 3.71 ERA (39 ER, 94.2 IP) and 91 SO to 29 BB with a .226 opp. AVG...in 2015, made 7 app. (5 GS) for the AZL Brewers (R), going 0-3 with a 2.21 ERA (5 ER, 20.1 IP) and

23 SO to 5 BB...in **2014**, made 13 app. (5 GS) for the AZL Brewers (R), going 4-2 with a 4.21 ERA (22 ER, 470 IP) and 53 SO...made 11 app. (9 GS) in **2013** for the DSL Brewers (R), going 3-2 with a 2.40 ERA (13 ER, 48.2 IP)...made his professional debut in **2012** for the DSL Brewers (R), making 15 relief app. (1 GS) with a 4.62 ERA (13 ER, 25.1 IP).

							-	ЛIG	UEL	DI	AZ C	ARE	ERI	PITO	HI	۷G									
Season	Team	League	W	L	ERA	G	GS	CG	SHO	SV	IP	Н	R	ER	HR	НВ	BB	SO	WHIP	AVG	AB	WP	GIDP	TBF	NP-S
2012	DSL BRW	ROK	0	3	4.62	15	1	0	0	1	25.1	27	20	13	0	3	15	21	1.66	.278	97	3	3	117	N/A/N/A
2013	DSL BRW	ROK	3	2	2.40	11	9	0	0	0	48.2	36	17	13	0	3	21	34	1.17	.211	171	2	0	200	N/A/N/A
2014	BRE	ROK	4	2	4.21	13	5	0	0	0	47.0	42	24	22	3	3	20	53	1.32	.232	181	5	0	206	N/A/N/A
2015	BRE	ROK	0	3	2.21	7	5	0	0	0	20.1	20	12	5	1	0	5	23	1.23	.270	74	1	0	81	N/A/N/A
2016	WIS	A(Full)	1	8	3.71	26	15	0	0	3	94.2	83	49	39	7	5	29	91	1.18	.226	368	12	4	404	1550/998
2017	SD1	ROK	1	0	0.00	1	0	0	0	0	2.0	0	0	0	0	0	1	2	0.50	.000	6	0	0	7	N/A/N/A
	LE	A(Adv)	0	0	3.68	2	2	0	0	0	7.1	8	3	3	0	0	3	5	1.50	.296	27	0	0	31	107/66
	SD	MLB	1	1	7.34	31	3	0	0	0	41.2	44	35	34	11	3	25	33	1.66	.275	160	5	4	192	774/461
2018	SA	AA	5	2	2.35	19	9	0	0	2	65.0	45	21	17	4	2	30	66	1.15	.195	231	4	4	264	1070/684
	ELP	AAA	0	3	8.10	5	2	0	0	0	13.1	17	12	12	2	0	13	15	2.25	.304	56	3	1	70	279/169
	SD	MLB	1	0	4.82	11	0	0	0	0	18.2	16	11	10	2	0	12	30	1.50	.225	71	1	0	85	347/222
2019	AMA	AA	2	1	4.37	6	4	0	0	0	22.2	21	11	11	9	0	8	33	1.28	.236	89	1	0	97	381/250
	ELP	AAA	0	1	2.35	4	4	0	0	0	7.2	8	2	2	1	1	2	7	1.30	.286	28	1	1	31	113/71
	SD	MLB	0	0	7.11	5	0	0	0	0	6.1	9	5	5	1	2	1	4	1.58	.346	26	1	2	29	102/65
Career	Multiple	MLB	2	1	6.62	47	3	0	0	0	66.2	69	51	49	14	5	38	67	1.61	.268	257	7	6	306	1223/748
Career	Multiple	Minors	16	25	3.48	109	56	0	0	6	354.0	307	171	137	27	17	147	350	1.28	.231	1328	32	13	1508	3500/2238

	CAREER TRANSACTIONS	OPTIONS USED: 2/3
2011	Signed by MIL as an international free agent, December 1	
2016	Selected by MIN from MIL in the first round (first overall) in the Major League Phase of the 2016 Rule 5 D	raft, December 8
	Acquired by SD from MIN in exchange for Justin Haley and cash considerations, December 8	





Weight: 186

Throws: L

ethanelliott99 @Ethan\_Elliott5

LEFT-HANDED **PITCHER** 

Full Name Date of Birth Current Residence 2021 Opening Day Age **MLB Service Time** How Obtained Contract Status

Ethan Matthew Elliott Knoxville, Tennessee

April 28, 1997 in Knoxville, Tennessee

Signed as a 10th-round selection in the 2019 First-Year Player Draft

Signed through 2021

#### **QUICK HITS**

Made his professional debut with Tri-City (A) in 2019 and led all Dust Devil starters with 1.77 ERA and a 38:4 strikeout-to-walk ratio across 12 appearances (all

#### 2020 SEASON

Did not appear in the Padres 60-man player pool.

#### 2019

2019

- Made 12 starts during his first professional campaign with Tri-City (A), posting a 1.77 ERA (7 ER, 35.2 IP) with a 38:4 strikeout-to-walk ratio and a .205 opponent AVG.
- Allowed just 1 earned run (0.63 ERA) and limited hitters to a .189 AVG across his 1st 6 starts.
- Allowed 5 ER across his next 2 starts before allowing just 1 ER across his final 4 outings to finish the campaign.
- Did not issue a single walk over his final 7 starts while striking out 28.
- Tossed a season-high 4.0 innings in 3 of his final 4 starts.
- Limited LHH to a .118 AVG while righties hit .235.

#### **PERSONAL**

- · A four-time Division II All-American from Lincoln Memorial University, Elliott became the highest drafted LMU pitcher, the fourth Railsplitter hurler ever taken and the 11th overall to be drafted...only Allen Butler was selected higher (8th round in 1996 by the New York Yankees).
- Is the program's all-time leader in ERA (3.01), wins (37), starts (54), innings pitched (358.0) and strikeouts (402).
- Went 12-2 as a seinor in 2019 and set the single-season strikeout record with 134.
- · Was also a nine-time All-Region player, Region Pitcher of the Year, two-time NBCWA Regional Pitcher of the Week and Academic All-District in addition to being named All-South Atlantic Conference three times, SAC Pitcher of the Year and SAC Freshman of the Year.

							E	ГНА	N EI	LLI(	TT (	ARI	EER	PI1	ГСН	ING	i								
Season	Team	League	W	L	ERA	G	GS	CG	SH0	SV	IP	Н	R	ER	HR	НВ	BB	S0	WHIP	AVG	AB	WP	GIDP	TBF	NP-S
2019	TRI	A(Short)	0	0	1.77	12	12	0	0	0	35.2	27	8	7	3	1	4	38	0.87	.205	132	2	1	137	550/380
Carpor	Multiple	Minore	n	n	1 77	12	12	n	n		35.2	27	ρ	7	3	1	1	38	0.87	205	132	2	1	137	550/380

Signed by SD as a 10th-round selection in the First-Year Player Draft, June 12

#### **CAREER TRANSACTIONS OPTIONS USED: 0/3**



Height: 6-0

Bats: R Weight: 208 Throws: R

andersonespinozaa

**PITCHER** 

Full Name Date of Birth **Current Residence** 2021 Opening Day Age MLB Service Time **How Obtained Contract Status** 

Anderson Jose Espinoza Dominguez March 9, 1998 in Caracas, Venezuela

Caracas, Venezuela

Acquired from BOS in exchange for LHP Drew Pomeranz on July 14, 2016

Signed through 2021

#### **QUICK HITS**

- Entered 2019 rated by Baseball America as the No. 12 prospect in the Padres system before undergoing a 2nd Tommy John surgery on April 20, 2019 in Dallas (Dr. Keith Meister), missing the entire season.
- Acquired by SD from BOS in exchange for LHP Drew Pomeranz on July 14. At the time of the trade, he was ranked the No. 15 prospect in all of baseball, the No. 4 pitching prospect by Baseball America and became SD's top prospect by MLB Pipeline.

#### 2020 SEASON

 Invited to Major League Spring Training but did not appear in a game...was placed on the 60-day IL on February 12, 2020, and was assigned to the Padres' 60-man player pool on rehab assignment on August 15.

#### 2019

- Entered 2019 rated as the No. 12 prospect in the Padres system by Baseball America but missed the entire campaign recovering from a 2nd Tommy John surgery, performed by Dr. Keith Meister on April 20 in Dallas.
- Had been progressing toward a late April/early May return to the mound when he suffered a ruptured graft.

#### 2018

· Missed the entire season recovering from Tommy John surgery in August 2017.

#### 2017

 Missed the 1st 3 months of the season with a forearm strain before being diagnosed with a torn ulnar colateral ligament...underwent Tommy John surgery in Dallas in Aug.

#### **ACCOLADES**

Baseball America Rookie All-Star (2015, Gulf Coast League)

#### 2016

- Made 25 app. (24 GS) between Greenville (A) and Fort Wayne (A)...acquired by SD from BOS in exchange for LHP Drew Pomeranz on July 14.
- Made 17 starts for GVL, going 5-8 with a 4.38 ERA (4 ER, 5.0 IP).
- Struck out a career-high 11 batters on May 5 vs. Augusta.
- · Acquired by SD on July 14th and assigned to FW...at the time of the trade, he was ranked the No. 15 prospect in all of baseball, the No. 4 pitching prospect by Baseball America and SD's top prospect by MLB Pipeline.
- Made 8 appearances (7 starts) for FW, going 1-3 with a 4.73 ERA (17 ER, 32.1 IP).
- Allowed 3 earned runs-or-fewer in 18 of his 24 starts, 2-orfewer in 14 starts, 1-or-fewer 10 times and 0 runs 5 times.

#### 2015

- Made 15 starts between the Dominican Summer League Red Sox (R), GCL Red Sox (R) and GVL, going 0-2 with a 1.23 ERA (8 ER, 58.1 IP) and a .193 opponent AVG.
- Named to the Rookie All-Star team by Baseball America while with the GCL Red Sox...posted a 0.68 ERA (3 ER, 40.0 IP) with 40 SO against nine BB with the GCL Sox.

#### **PERSONAL**

- Son of Jose Espinoza and Dameli Dominguez and has a brother, Jackson.
- Favorite artist is Tego Calderón..enjoys Denzel Washington movies...his favorite show is El Chavo del Ocho.

## ANDERSON ESPINOZA





2015 GVL A(Full) 0 1 8.10 1 1 0 0 0 3.1 4 3 3 0 0 2 4 1.80 .267 15 1 0 17 68/43  RSX ROK 0 1 0.68 10 10 0 0 40.0 24 5 3 0 4 9 40 0.83 .170 141 1 1 154 N/A/N/  DSL RSX2 ROK 0 0 1.20 4 4 0 0 0 15.0 13 6 2 0 2 3 21 1.07 .232 56 1 0 62 N/A/N/  3 Teams Minors 0 2 1.23 15 15 0 0 0 58.1 41 14 8 0 6 14 65 0.94 .193 212 3 1 233 68/43  2016 GVL A(Full) 5 8 4.38 17 17 0 0 0 76.0 77 39 37 2 2 2 77 72 1.37 .269 286 11 6 322 1286/75																									
Season	Team	League	W	L	ERA	G	GS	CG	SHO	SV	IP	Н	R	ER	HR	НВ	BB	SO	WHIP	AVG	AB	WP	GIDP	TBF	NP-S
2015	GVL	A(Full)	0	1	8.10	1	1	0	0	0	3.1	4	3	3	0	0	2	4	1.80	.267	15	1	0	17	68/43
	RSX	ROK	0	1	0.68	10	10	0	0	0	40.0	24	5	3	0	4	9	40	0.83	.170	141	1	1	154	N/A/N/A
	DSL RSX2	ROK	0	0	1.20	4	4	0	0	0	15.0	13	6	2	0	2	3	21	1.07	.232	56	1	0	62	N/A/N/A
	3 Teams	Minors	0	2	1.23	15	15	0	0	0	58.1	41	14	8	0	6	14	65	0.94	.193	212	3	1	233	68/43
2016	GVL	A(Full)	5	8	4.38	17	17	0	0	0	76.0	77	39	37	2	2	27	72	1.37	.269	286	11	6	322	1286/792
	FW	A(Full)	1	3	4.73	8	7	0	0	0	32.1	38	17	17	1	3	8	28	1.42	.290	131	4	1	142	578/365
	2 Teams	Minors	6	11	4.49	25	24	0	0	0	108.1	115	56	54	3	5	35	100	1.38	.276	417	15	7	464	1864/1157
Career	Multiple	Minors	6	13	3.35	40	39	0	0	0	166.2	156	70	62	3	11	49	165	1.23	.248	629	18	8	697	1932/1200

	CAREER TRANSACTIONS	OPTIONS USED: 1/3
2014	Signed by BOS as an international free agent, August 15	
2016	Acquired by SD from BOS in exchange for Drew Pomeranz, July 14	



## BRADY FEIGL

ION-ROSTER INVITEE

Weight: 200 Throws: L

f-EYE-gull

bfeigl39

@bmfeigl

61 LEFT-HANDE PITCHER Full Name
Date of Birth
Current Residence
2021 Opening Day Age
MLB Service Time
How Obtained

Contract Status

Brady Matthew Feigl

December 27, 1990 in Severn, Maryland

Severn, Maryland

30

0.000

Acquired by SD from TEX in the minor league phase of the 2019 Rule 5 Draft on Dec. 12 Signed through 2021

#### **QUICK HITS**

 The 30-year-old left hander brings his career 2.75 ERA across 213.0 IP into his 7th professional season with his third different organization: Atlanta (2014-16) and Texas (2017-19).

#### 2020 SEASON

 Was taken by SD from TEX in the minor league portion of the Rule 5 Draft in December 2019...did not appear in the Padres' 60-man player pool during the 2020 regular season.

#### 2019

- Received a non-roster invite to the Rangers' Major League Spring Training.
- Spent the majority of the campaign at Nashville (AAA), going 2-0 with a 3.43 ERA (8 ER, 21.0 IP) and 24 SO against 3 walks across 14 relief app.
- Missed some time on the 7-day IL from May 23-July 13... made 2 rehab outings with the AZL Rangers (R), allowing 0 earned runs across 2.0 IP.

#### 2018

- Combined to go 6-1 with a 1.53 ERA (10 ER, 58.2 IP) in 42 appearances with Round Rock (AAA) and Frisco (AA)... opened season with 16.1 scoreless IP for the RoughRiders before earning promotion to Round Rock on May 16.
- Opposing batters went 7-for-52 (.135) in his outings with Frisco...allowed runs in just 9 of 31 app. with Round Rock.
- Established career bests in wins (6), app. (42) and saves (4)...averaged 5.7 SO/9, the lowest rate of his career...his 2.13 ERA with RR ranked T-5th in the PCL (min. 40 IP).
- Was 1 of 6 minor league pitchers to pitch in 42-or-more games without allowing a home run.

#### 2014-2017

 Logged 59.0 IP in 2017 between Down East (A) and Frisco (AA) after a combined 6.2 IP in the previous 2 seasons... compiled a 3.81 ERA (25 ER/59.0 IP) over 41 relief app. with the Woodies and 'Riders...promoted to Frisco on May 31.

- Tabbed by Baseball America as ATL's No. 25 prospect entering the 2016 season....missed the entire campaign recovering from Tommy John surgery...tossed 6 scoreless innings in 6 rehab appearances.
- Appeared in 1 game with Gwinnett (AAA) in 2015 before being placed on the disabled list on April 13, missing the remainder of the season...underwent successful Tommy John surgery on April 21, performed by Dr. James Andrews in Pensacola, FL.
- In his 1st season of professional baseball in 2014, combined to go 5-5 with a 3.02 ERA (22 ER, 65.2 IP), while fanning 60 batters and recording 1 save between Rome (A) and Lynchburg (A)...opened the season with Rome, where he made 25 relief appearances before joining the Lynchburg club on July 15 through the remainder of the season...tabbed as having the organization's "Best Control" in the Baseball America Best Tools survey.

#### **PERSONAL**

- Pitched collegiately at Mount St. Mary's (MD) University... led the Mount with 69 SO in 62.1 IP as a freshman, but was limited by a shoulder injury as a sophomore...missed junior campaign following the labrum surgery...returned from a torn labrum to start 9 games as a senior before going undrafted...after graduation, began working at a local golf center and served as a pitching coach at St. Mary's High School...also gave pitching lessons and pitched for a summer league team...attended an Atlanta Braves tryout at the organization's Single-A facility in Danville, VA in August 2013 and later threw in front of MLB scouts at the Mount St. Mary's pro day that fall.
- Is a 2008 graduate of Old Mill High School in Millersville, MD...is friends and workout partners with fellow Old Mill grad and current Milwaukee Brewers pitcher Josh Hader.
- Has often been mistaken for another pitcher named Brady Feigl, who was drafted by Oakland in the 2018 draft...both are red-haired, have distinct red beards, and wear similar glasses on the mound...in another similarity, both Brady Feigls had 'Tommy John' surgery performed by Dr. James Andrews...Oakland's Brady Feigl underwent the procedure during his freshman year at Ole Miss, and Texas' Brady Feigl had surgery in April 2015 while pitching in the Atlanta organization...during the 2018 season, the duo met for the 1st time while being featured in a segment on the CBS program Inside Edition.

# BRADY FEIGL



								BRA	DY	FEI(	GL C/	ARE	ER	PIT(	CHII	NG									
Season	Team	League	W	L	ERA	G	GS	CG	SHO	SV	IP	Н	R	ER	HR	НВ	BB	S0	WHIP	AVG	AB	WP	GIDP	TBF	NP-S
2014	ROM	A(Full)	2	3	3.50	25	0	0	0	0	43.2	49	21	17	2	1	9	37	1.33	.275	178	5	2	193	131/90
	LYN	A(Adv)	3	2	2.05	13	0	0	0	1	22.0	11	5	5	0	0	4	23	0.68	.155	71	0	2	76	57/34
2015	GWN	AAA	0	0	0.00	1	0	0	0	0	0.2	1	2	0	0	0	2	0	4.50	.333	3	0	0	6	17/9
2016	2 Teams	Minors	0	0	0.00	6	0	0	0	0	6.0	3	0	0	0	0	1	6	0.67	.143	21	0	0	22	N/A/N/A
	DAN	ROK	0	0	0.00	3	0	0	0	0	3.0	2	0	0	0	0	1	4	1.00	.182	11	0	0	12	N/A/N/A
	BRA	ROK	0	0	0.00	3	0	0	0	0	3.0	1	0	0	0	0	0	2	0.33	.100	10	0	0	10	N/A/N/A
2017	DE	A(Adv)	3	0	1.48	14	0	0	0	0	24.1	26	4	4	2	0	6	22	1.32	.289	90	0	3	98	350/238
	FRI	AA	1	1	5.45	27	0	0	0	0	34.2	46	23	21	3	1	10	37	1.62	.301	153	4	2	165	629/417
2018	FRI	AA	1	0	0.00	11	0	0	0	2	16.1	7	0	0	0	1	4	12	0.67	.135	52	1	2	57	220/149
	RR	AAA	5	1	2.13	31	0	0	0	2	42.1	42	12	10	0	0	11	25	1.25	.268	157	2	6	170	642/431
2019	RAN	ROK	0	0	0.00	2	2	0	0	0	2.0	1	1	0	0	0	1	3	1.00	.143	7	0	0	8	20/14
	NAS	AAA	2	0	3.43	14	0	0	0	0	21.0	19	9	8	3	0	3	24	1.05	.247	77	0	1	83	310/221
Career	Multiple	Minors	17	7	2.75	144	2	0	0	5	213.0	205	77	65	10	3	51	189	1,20	.253	809	12	18	878	2376/1603

	CAREER TRANSACTIONS	OPTIONS USED: 0/3
2013	Signed by ATL as a minor league free agent, November 13	
2016	Acquired by TEX along with RHP Tyrell Jenkins from ATL in exchange for RHP Luke Jackson, December 8	
2019	Acquired by SD from TEX in the minor league phase of the Rule 5 Draft, December 12	



### JUAN **FERNANDEZ**

**NON-ROSTER INVITE** 

Height: 5-9 Bats: R
Weight: 206 Throws: R

(i) juanc113719

Full Name
Date of Birth
Current Residence
2021 Opening Day Age
MLB Service Time
How Obtained
Contract Status

Juan Carlos Fernandez Suarez March 7, 1999 in Carabobo, Venezuela Carabobo, Venezuela

30

Signed an an international free agent on March 2, 2016

Signed through 2021

#### **QUICK HITS**

 Has played in parts of four seasons in the Padres organization (2016-19), slashing .270/.352/.382 in 187 minor league games with 148 games (139 starts) behind the plate.

#### 2020 SEASON

• Did not appear in the Padres 60-man player pool.

#### 2019

- Played 53 games with Single-A Fort Wayne, batting .274 (49-for-179) with 9 2B, 2 3B, 2 HR, 26 RBI, 22 runs scored and 17 BB.
- Posted a .348 OBP after he had a .296 OBP in 2018 with FW...was the 3rd consecutive season in which he's had 22+ runs scored.
- Placed on the 7-day injured list on August 25 and was reinstated on September 13.
- Caught 414.0 innings in 49 games behind the plate (all starts)...made 4 errors in 439 total chances and allowed just 2 passed balls.

#### 2018

- Played his 1st season with Single-A Fort Wayne, playing in a career-high 66 games and slashing .224/.296/.306...also had a career-high 52 hits with 13 2B, 2 HR, 23 RBI, 20 BB and 22 runs scored.
- Made 44 appearances at catcher (all starts) in 382.0 innings...committed 7 errors in 420 total chances with 3 passed balls.

#### 2016-2017

- In 2017, split the campaign between the Arizona League Padres 1 and Padres 2, playing in 35 games and hitting .295 (33-for-112) with a .368 OBP and a .491 SLG.... appeared in 34 games at catcher, making 29 starts.
- In his 1st professional campaign in 2016 with the Rookie-Level Dominican Summer League Padres, hit .353 (30-for-85) in 33 games.

						JUA	AN F	ERN.	AND	EZ C	ARE	ER I	BATI	ΓING									
Season	Team	League	AVG	G	AB	R	Н	2B	3B	HR	RBI	BB	SO	SB	CS	OBP	SLG	OPS	PA	HBP	SAC	SF	GIDP
2016	DSL PAD	ROK	.353	33	85	13	30	3	1	1	17	17	16	0	1	.472	.447	.919	109	4	1	2	1
2017	2 Teams	Minors	.295	35	112	23	33	9	2	3	18	9	14	3	1	.368	.491	.859	125	4	0	0	3
	SD2	ROK	.307	27	88	18	27	8	2	2	15	9	14	3	1	.390	.511	.901	100	3	0	0	3
	SD1	ROK	.250	8	24	5	6	1	0	1	3	0	0	0	0	.280	.417	.697	25	1	0	0	0
2018	FW	A(Full)	.224	66	232	22	52	13	0	2	23	20	49	0	4	.296	.306	.602	258	4	1	1	1
2019	FW	A(Full)	.274	53	179	22	49	9	2	2	26	17	31	2	0	.348	.380	.728	201	4	0	1	3
Career	Multiple	Minors	.270	187	608	80	164	34	5	8	84	63	110	5	6	.352	.382	.733	693	16	2	4	- 8

#### CAREER TRANSACTIONS

**OPTIONS USED: 0/3** 

2016 Signed by SD as an international free agent, March 2



## PEDRO **FLORIMÓN**



Height: 6-2 Weight: 188 Bats: S Throws: R

)<sub>®</sub> floor-ee-MOAN

18
INFIELDE

Full Name
Date of Birth
Current Residence
2021 Opening Day Age
MLB Service Time
MLB Debut
How Obtained

Contract Status

Pedro Alexander Florimón

December 10, 1986 in La Romona, Dominican Republic

La Romana, Dominican Republic

34

3.126

September 10, 2011 @ TOR (with BAL)

Signed as a minor league free agent on January 18, 2021

Signed through 2021

#### **QUICK HITS**

- Appeared in 321 games across 8 MLB seasons between BAL (2011), MIN (2012-14), PIT (2015-16) & PHI (2017-18).
- Made his 1st career Opening Day roster with the Twins in 2013 and set career highs in nearly every offensive category. Received the 2nd Annual Jim Kaat Award as MIN's Defensive Player of the Year.
- Has appeared defensively at 7 different positions, including 257 career games at SS. Has also made appearances at 2B (16 games), CF (9 G), RF (6 G), 3B (2 G), pitcher (2 G) and LF (1 G).

#### 2020 SEASON

• Did not play professional baseball in 2020.

#### 2019

 Signed with ATL as a minor league free agent and spent the entire campagin with Gwinnett (AAA)...recorded 108 hits, 15 2B, 12 HR, 68 RBI and 60 BB in 120 G (.265 AVG).

#### 2018

- Appeared in 50 games with PHI and batted .225/.276/423 in 71 at-bats...made his 3rd-career Opening Day roster.
- Missed 82 G after suffering a right foot fracture...placed on the DL on May 30 before being reinstated Sept. 1.
- Appeared in 15 rehab games between Lehigh Valley (AAA), Reading (AA), Clearwater (A), the GCL Phillies East and the GCL Phillies West.
- Made 2 app. as a pitcher...on May 18 @ STL, became 1st PHI position player to hit HR while in a game as a pitcher in the modern era (since 1900).
- Homered on May 17 at STL for the 1st time since Sept. 27, 2013...homered the next day, May 18 @ STL.

#### 2017

- Began the season with Lehigh Valley (AAA) and had his contract selected by PHI on Aug. 17...made 12 starts.
- Recorded his 1st hit since Sept. 18, 2016 on Aug. 19 @ SF.
- · Suffered a right ankle dislocation on Sept. 2 at MIA.

#### 2016

 Spent most of the year with Indianapolis (AAA)...appeared in games at 6 positions: 33 in LF, 29 at SS, 26 at 3B, 5 in CF, 3 at 2B and 2 in RF...recalled by PIT on Sept. 6.

#### **ACCOLADES**

International League Mid-Season All-Star (Rochester, 2012)

Carolina League Mid-Season All-Star (Frederick, 2009)

Carolina League Player of the Week (August 24, 2004 & July 12, 2010)

#### 2015

- Spent the majority of the season with Indianapolis (AAA) before having his contract selected by PIT on July 22.
- DFA'd on Aug. 19...cleared waivers and assigned to IND on Aug. 25...appeared in 3 G with IND before having his contract selected on Sept. 2.

#### 2014

- Made MIN's Opening Day roster and went 7-for-65 (.108) in 25 G (22 GS) before being optioned to Rochester (AAA).
- Recalled on June 15 and was hitless in 13 ABs...optioned to ROC on June 30...claimed off waivers by WSH on Sept. 18.

#### 2013

- Made his 1st-career Opening Day roster and spent the entire season with MIN.
- Ranked 7th among all AL SS in G (133)...led the team in SB (15)...all 9 of his HR came as a LHB.

#### 2012

- Split the season between New Britain (AA), ROC and MIN...led the MIN organization in games played (156).
- Had his contract selected on Aug. 15...hit his 1st ML HR on Sept. 24 vs. NYY (Cory Wade).

#### 2006-11

Spent the majority of the 2011 season with Bowie (AA) before being recalled by BAL on Sept. 6, making his ML debut on Sept. 9 at TOR...his 2010 season was highlighted by Carolina Player of the Week honors from July 5-11 (.444)...spent the majority of 2009 with Frederick and earned CL Mid-Season All-Star honors...spent both 2007 and 2008 at Delmarva (A)...began 2006 with Bluefield (R) before being promoted to Aberdeen (A) on Aug. 7...spent his 1st 2 pro seasons in 2004-05 with the DSL Orioles (R).

#### **PERSONAL**

 Married to Savanna Sue Walls...the couple has 3 children: Marley Katerine, Elodie Casey and Auden Alexander.

# PEDRO FLORIMÓN NON-ROSTER INVITEE

						PEI	DRO	FLO	RIM	ÓN (	ARE	ER	BATI	ΓING									
Season	Team	League	AVG	G	AB	R	Н	2B	3B	HR	RBI	BB	S0	SB	CS	OBP	SLG	OPS	PA	НВР	SAC	SF	GID
2006	BLU	ROK	.333	33	120	23	40	6	1	1	8	28	29	7	6	.456	.425	.881	150	0	1	1	0
	ABD	A(Short)	.248	26	105	13	26	4	1	0	5	13	26	0	0	.336	.305	.641	119	1	0	0	2
2007	DEL	A(Full)	.197	111	371	50	73	14	1	4	34	28	107	16	6	.257	.272	.529	418	3	13	3	8
2008	DEL	A(Full)	.223	81	269	28	60	18	1	0	19	27	97	13	2	.298	.297	.595	305	3	3	3	3
2009	FRE	A(Adv)	.267	115	430	76	115	32	5	9	68	42	107	26	9	.336	.428	.764	486	5	4	5	10
	BOW	AA	.091	7	22	0	2	0	0	0	1	1	9	0	0	.130	.091	.221	24	0	1	0	1
2010	ABD	A(Short)	.158	5	19	1	3	0	0	0	0	1	6	0	1	.200	.158	.358	20	0	0	0	0
	FRE	A(Adv)	.288	62	222	32	64	10	4	4	33	20	52	8	5	.361	.423	.785	252	7	0	3	4
	BOW	AA	.183	37	120	16	22	3	0	1	12	11	31	4	1	.250	.233	.483	134	0	2	1	3
2011	BOW	AA	.267	133	454	53	121	27	4	8	60	51	114	15	12	.344	.396	.741	520	5	6	4	5
	BAL	MLB	.125	4	8	1	1	1	0	0	2	1	6	0	0	.222	.250	.472	10	0	1	0	0
2012	NBR	AA	.283	30	113	11	32	4	0	2	8	11	28	7	1	.347	.372	.718	127	0	3	0	3
	ROC	AAA	.251	83	311	38	78	16	2	3	27	23	89	6	7	.308	.344	.652	345	3	7	1	8
	MIN	MLB	.219	43	137	16	30	5	2	1	10	10	30	3	1	.272	.307	.579	150	0	3	0	3
2013	MIN	MLB	.221	134	403	44	89	17	0	9	44	33	115	15	6	.281	.330	.611	446	2	5	3	7
2014	ROC	AAA	.257	85	280	38	72	17	4	4	29	30	82	12	2	.328	.389	.717	314	1	0	3	5
	MIN	MLB	.092	33	76	7	7	1	1	0	1	8	22	6	0	.179	.132	.310	86	0	2	0	2
2015	IND	AAA	.245	64	196	21	48	12	3	2	18	21	55	12	3	.315	.367	.682	223	0	4	2	3
	PIT	MLB	.087	24	23	5	2	0	1	0	1	2	12	1	0	.160	.174	.334	25	0	0	0	0
2016	IND	AAA	.255	107	298	36	76	12	4	5	36	33	87	14	4	.327	.372	.700	340	1	4	4	6
	PIT	MLB	.208	18	24	4	5	1	1	0	4	1	12	0	1	.240	.333	.573	25	0	0	0	0
2017	LHV	AAA	.265	90	310	32	82	13	1	10	33	34	94	4	3	.347	.410	.756	353	6	1	2	9
	PHI	MLB	.348	15	46	6	16	4	1	0	6	3	16	0	0	.388	.478	.866	49	0	0	0	1
2018	PHE	ROK	.000	1	1	0	0	0	0	0	0	1	0	0	0	.500	.000	.500	2	0	0	0	0
	PHW	ROK	.250	1	4	1	1	0	0	0	0	0	1	0	0	.250	.250	.500	4	0	0	0	0
	CLR	A(Adv)	.222	6	18	4	4	1	1	0	1	3	8	0	0	.391	.389	.780	23	2	0	0	1
	REA	AA	.222	4	18	2	4	0	0	1	1	2	5	0	0	.300	.389	.689	20	0	0	0	0
	LHV	AAA	.214	3	14	1	3	0	0	0	3	0	4	0	0	.214	.214	.429	14	0	0	0	0
	PHI	MLB	.225	50	71	13	16	6	1	2	5	5	30	1	2	.276	.423	.699	76	0	0	0	0
2019	GWN	AAA	.265	120	407	62	108	15	4	12	68	60	135	2	1	.358	.410	.768	475	2	0	6	14
Career	Multiple	MLB	.211	321	788	96	166	35	7	12	73	63	243	26	10	.270	.319	.588	867	2	11	3	13
Career	Multiple	Minors	.252	1204	4102	538	1034	204	36	66	464	440	1166	146	63	.328	.368	.695	4668	39	49	38	85

	CAREER TRANSACTIONS	OPTIONS USED: 3/3
2004	Signed by BAL as an a non-drafted free agent, June 18	
2011	Claimed off waivers by MIN from BAL, December 5	
2014	Claimed off waivers by WSH from MIN, September 18	
	Claimed off waivers by PIT from WSH, November 20	
2016	Signed by PHI as a minor league free agent, December 9	
2018	Signed by ATL as a minor league free agent, November 22	
2021	Signed by SD as a minor league free agent, January 18	





Weight: 197

mayofox2

Throws: R

**PITCHER** 

**Full Name** Date of Birth Current Residence 2021 Opening Day Age **MLB Service Time How Obtained** 

Contract Status

Mason Thomas Fox

January 7, 1997 in Canton, North Carolina

Canton North Carolina

Signed as a 21st-round selection in the 2018 First-Year Player Draft

Signed through 2021

#### **QUICK HITS**

 Posted a 0.55 ERA, .142 opponent AVG and 0.98 WHIP across 24 relief outings in 2019 between Tri City (A), Fort Wayne (A) and Lake Elsinore (A) in 2019.

#### 2020 SEASON

• Was not a part of the Padres' 60-man player pool in 2020.

#### 2019

- Split the campaign between Tri-City (A), Fort Wayne (A) and Lake Elsinore (A)...went a combined 3-0 and allowed just 2 runs across 24 outings (0.55 ERA)...posted 4 saves in 5 opportunities and finished 15 games...opponents hit just .142 while he recorded a 0.98 WHIP.
- Began the season with TC, posting a 0.95 ERA (2 ER, 19.0 IP) and a .164 opponent AVG.
- Assigned to FW on July 30 and was scoreless in his 6 outings and 8.0 IP.
- Assigned to LE on Aug. 20 and made 5 scoreless appearances (5.2 IP) to finish his season.

#### 2018

 Made his professional debut with 15 app, for the Rookie-Level AZL Padres 2...posted a 3.80 ERA (9 ER, 21.1 IP), converted 2 of his 3 save opp, and finished 7 games.

#### **PERSONAL**

- Played 3 years as a RHP/OF at Gardner-Webb University, becoming the 1st Runnin' Bulldog to be drafted in 2018 since 2016, when the trio of Jeremy Walker (5th Round -ATL), Brad Haymes (17th Round - CWS), and Ryan Boelter (33rd Round - CWS) were drafted.
- · Earned his 1st collegiate win in an Opening Day start as a junior in 2018...hurled 5.2 scoreless frames with 5 strikeouts in a 12-0 win against Navy.
- Also tossed 5.0 shutout innings to earn the win in GWU's 1-0 win over NCAA Super Regional participant North Carolina on March 14, scattering just 3 singles and earning him Big South Conference Starting Pitcher of the Week honors. He went on to post a 4-6 record to go with a 6.07 ERA and 33 strikeouts in 46.0 innings of work.
- During his junior year in '18, Fox was named an All-Big South Conference honorable mention selection, hitting .321 with 13 2B, 2 3B, and 6 HR while collecting 40 RBI.,
- For his career, he also stole 49 bases on 54 attempts, setting the Gardner-Webb record for the highest stolenbase percentage for a career at .907.
- · Starred at Pisgah (N.C.) High School in baseball and football...was an two-time All-Western North Carolina choice by the Asheville Citizen-Times in baseball...also an All-WNC choice in football as a kicker and holds the school's record with a 53-yard field goal.

								MA	SON	F0	X CA	REE	R P	ITC	HIN	G									
Season	Team	League	W	L	ERA	G	GS	CG	SHO	SV	IP	Н	R	ER	HR	НВ	BB	S0	WHIP	AVG	AB	WP	GIDP	TBF	NP-S
2018	SD2	ROK	1	1	3.80	15	0	0	0	2	21.1	14	9	9	1	2	8	28	1.03	.182	77	2	0	87	N/A/N/A
2019	TRI	A(Short)	0	0	0.95	13	0	0	0	1	19.0	11	2	2	0	0	10	32	1.11	.164	67	3	0	77	320/204
	FW	A(Full)	1	0	0.00	6	0	0	0	2	8.0	3	0	0	0	0	0	16	0.38	.115	26	0	0	26	114/82
	LE	A(Adv)	2	0	0.00	5	0	0	0	1	5.2	2	1	0	0	1	6	8	1.41	.100	20	1	0	27	118/65
Career	Multiple	Minors	4	1	1.83	39	0	0	0	6	54.0	30	12	11	1	3	24	84	1.00	.158	190	6	0	217	552/351

#### CAREER TRANSACTIONS

**OPTIONS USED: 0/3** 

2018 Signed by SD as a 21st-round selection in the First-Year Player Draft, June 18



# ACKENZIE

Height: 6-2

Weight: 199 Throws: L

@Mgore181

mgore1\_

**LEFT-HANDED PITCHER** 

Full Name Date of Birth **Current Residence** 2021 Opening Day Age MLB Service Time How Obtained Contract Status

MacKenzie Evan Gore

February 24, 1999 in Wilmington, North Carolina

Whiteville, North Carolina

Signed as a first-round selection (third overall) in the 2017 First-Year Player Draft

Signed through 2020

#### **QUICK HITS**

- Chose No. 1, the number he wore growing up and in high school.
- Entered 2021 rated as the No. 2 prospect in all of baseball by The Athletic, No. 6 by MLB Pipeline, No. 10 by Baseball America and No. 13 by ESPN.
- Led Whiteville High School (NC) to their 3rd state title in 4 years as a senior, going 11-0 with a 0.19 ERA (2 ER), 2 saves and 158 SO against 5 BB over 74.1 IP.
- In a start during his senior season, the 2016-17 Gatorade National Baseball Player of the Year tossed 5.0 perfect innings, striking out all 15 batters faced.
- Has gone hunting before with fellow left-hander Madison Bumgarner. Both players hail from small towns in North Carolina (Gore from Wilmington and Bumgarner from Hickory), and Bumgarner was his favorite pitcher growing up.

#### **2020 SEASON**

- Invited to ML Spring Training and made 2 app. (1 start), allowing 3 runs across 1.2 IP (16.20 ERA).
- · Spent the season at the Padres' alternate training site and was added to the club's 40-man postseason player pool. but was not added to the roster for the Wild Card round or NLDS.

#### 2019

- Split the season between Lake Elsinore (A) and Amarillo (AA), going 9-2 with a 1.69 ERA (19 ER, 101.0 IP), 135 SO to 28 BB and a .164 opp. AVG across a career-high 20 starts.
- · Earned several accolades along the way, including MiLB. com's Staff Choice for Best Starting Pitcher, MLB Pipeline's Pitcher of the Year and a Minor League and High Class-A All-Star selection by Baseball America.
- Went 7-1 with a 1.02 ERA and 110 SO to 20 BB while with the Storm, limiting CAL League hitters to a .137 AVG.
- Allowed more than 1 ER just once while with LE (2 ER on April 17 vs. Rancho Cucamonga).
- Selected to the NL roster for the SiriusXM All-Star Futures Game in Cleveland...entered the game in the 2nd, issuing a leadoff walk to LAA's prospect Jo Adell before picking him off trying to steal 2nd base...he then recorded 2

#### **ACCOLADES**

MiLB.com Organization All-Star (2019, SD)

MiLB.com Staff Choice for Best Starting Pitcher (2019, Amarillo)

MLB Pipeline Pitcher of the Year (2019, Amarillo)

Baseball America High Class-A All-Star (2019, Lake Elsinore)

Baseball America Minor League All-Star (2019, Amarillo)

Futures Game Selection (2019, SD)

California League Mid-Season All-Star (2019, Lake Elsinore)

California League Post-Season All-Star (2019, Lake Elsinore)

Baseball America Rookie All-Star (2017, AZL Padres)

straight outs, throwing 11 pitches total...combined with fellow Padres prospects Adrian Morejon (1.0 IP, 2 H) and Luis Patiño (1.2 IP, 3 SO) for 3.2 scoreless IP.

- Promoted to AMA on July 9 and made 5 starts, going 2-1 with a 4.15 ERA (10 ER, 21.2 IP)...7 of his 10 ER allowed at the Double-A level came in a single outing (July 19 vs. Northwest Arkansas).
- The organization gave Gore a break from competitive innings to manage his workload early in August...continued to pitch on a semi-regular schedule on the side for the rest of the month before returning to make his final start of the campaign on August 27 vs. Tulsa (1.2 IP, 0 H, 0 ER).

#### 2018

- Made 16 starts for Fort Wayne (A), going 2-5 with a 4.45 ERA (30 ER, 60.2 IP) in a season that was beset by blisters and multiple trips to the 7-day disabled list.
- Made his full-season debut for the TinCaps on April 10, but was placed on the 7-day DL on April 13.
- · Activated from the DL on May 8 and made 2 more starts before being placed on the 7-day DL again on May 22.
- Activated from the DL on June 10 and made 13 consecutive starts (2-4, 3.59 ERA) before being placed on the DL again on Aug. 22 and not making another start in 2018.

#### 2017

 Started 7 games for the AZL Padres (R), posting a 1.27 ERA and striking out 34 over 21.1 IP...limited AZL hitters to a .184 AVG but did not exceed more than 4.0 IP in any start.

## MACKENZIE GORE





#### **PERSONAL**

- Cites his big leg kick as something that has just stuck with him and something he has always just tried to repeat as part of his delivery.
- Immediately after being drafted third-overall in the 2017
- First-Year Player Draft, Whiteville's 2 sporting good stores placed orders for Padres gear to display alongside their Braves merchandise.
- Committed to East Carolina before signing with the Padres. Recommended by Padres scout Nick Brannon.

							MΑ	CKI	ENZ	E G	ORE	CAI	REE	R P	ITCI	HIN	G								
Season	Team	League	W	L	ERA	G	GS	CG	SHO	SV	IP	Н	R	ER	HR	НВ	BB	SO	WHIP	AVG	AB	WP	GIDP	TBF	NP-S
2017	SD1	ROK	0	1	1.27	7	7	0	0	0	21.1	14	5	3	0	1	7	34	0.98	.184	76	1	0	84	N/A/N/A
2018	FW	A(Full)	2	5	4.45	16	16	0	0	0	60.2	61	35	30	5	5	18	74	1.30	.260	235	9	2	261	959/614
2019	AMA	AA	2	1	4.15	5	5	0	0	0	21.2	20	10	10	3	1	8	25	1.29	.250	80	2	1	90	389/235
	LE	A(Adv)	7	1	1.02	15	15	0	0	0	79.1	36	9	9	4	2	20	110	0.71	.137	262	4	2	288	1214/753
	2 Teams	Minors	9	2	1.69	20	20	0	0	0	101.0	56	19	19	7	3	28	135	0.83	.164	342	6	3	378	1603/988
Career	Multiple	Minors	11	8	2 56	43	43	n	n	n	183.0	131	59	52	12	q	53	243	1.01	201	653	16	5	723	2562/1602

#### **CAREER TRANSACTIONS**

**OPTIONS USED: 0/3** 



# GRISHAM

Weight: 219 Throws: L

@TrentGrisham

trentgrisham

Full Name Date of Birth Current Residence 2021 Opening Day Age **MLB Service Time** MLB Debut

1.060

**How Obtained** 

**Contract Status** 

Trenton Marcus Grisham

November 1, 1996 in Burleson, Texas

Fort Worth, Texas

August 1, 2019 @ OAK (with MIL)

Acquired from MIL along with Zach Davies in exchange for Eric Lauer, Luis Urías and a PTBNL or cash considerations on November 27, 2019

Signed through 2021

#### **QUICK HITS**

STAY GOLDEN In his 1st season as a Padre in 2020. was awarded his 1st-career Gold Glove award, becoming the 1st Padres Gold Glove Award winner since Chase Headley (3B in 2012), Joined Steve Finley (1995-96) and Mike Cameron (2006) as Padres CFs to win the award.

MR. RELIABLE Appeared in 59 games for SD in 2020, with Game 60 on Sept. 27 @ SF being his only day off day. His 496.1 innings played led all NL outfielders and ranked 2nd in the NL overall (behind ATL's Dansby Swanson's 513.1).

PATROLLING THE OUTFIELD According to Statcast, Grisham ranked first among all outfield in his "reaction" in 2020, covering 2.6 feet more than the average defender in the first 1.5 seconds of any fly ball. His 6 outs above average tied for first with Cody Bellinger and Luis Robert.

PATIENCE IS A VIRTUE Reached a full count in 52 of his 252 plate appearances in 2020 (once every 4.85 times up). Only 14 players got to a 3-2 count more frequently, a group that includes Joey Votto, Mike Trout, Juan Soto and Marcus Semien. He also took 61.7% of the pitches thrown to him, 12th-most in the Majors.

#### **2020 SEASON**

- Made his 1st-career Opening Day roster after he hit .361 (13-for-36) in 13 games in San Diego's Spring Training/ Summer Camp with 12B and 1 HR.
- In his 1st season as a Padre in 2020, was awarded his 1stcareer Gold Glove award, becoming the 1st Padres Gold Glove Award winner since Chase Headley (3B in 2012)... joined Steve Finley (1995-96) and Mike Cameron (2006) as Padres center fielders to win the award.
- Appeared in 59 games in the field for SD (Game 60 on Sept. 27 @ SF was his only off day)...his 496.1 innings played led all National League outfielders and ranked 2nd in the NL overall (ATL's Dansby Swanson's 513.1).
- His 6 outs above average (Statcast) tied for first among all ML outfielders with Cody Bellinger and Luis Robert.
- Per Fangraphs, his 8.1 defensive runs above average led all MLB outfielders and ranked 2nd to just Nolan Arenado (9.2) for the ML lead...his 7 defensive runs saved ranked T-3rd among NL outfielders with PIT's Bryan Reynolds, trailing just STL's Tyler O'Neill and LAD's Mookie Betts.

#### **ACCOLADES**

Rawlings NL Gold Glove Award (2020, OF, SD)

MiLB.com Organization All-Star (2015 & 2019, MIL)

Southern League Mid-Season All-Star (2019, Biloxi)

Brewers Minor League Player of the Year (2019, MIL)

Baseball America Rookie All-Star (2015)

- In his 1st 11 games to start the season, he hit .293 (12-for-41) with 2 2B, 1 3B, 4 HR and 7 BB.
- His 31 BB led the club and ranked T-11th in the NL.
- Posted a career-long 11-game hitting streak from Sept. 4-15, batting .410...had a career-long 16-game on-base streak from Sept. 4-22, in which he posted a .422 OBP.
- Had reverse splits, hitting .267 vs. LHP (16-for-60) and .245 vs. RHP (38-for-155).
- Finished the season having reached base via H/BB/HBP in 18 of his last 20 G since Sept. 4 (.400 OBP).
- Hit the Padres 1st walk-off HR on the road in club history on September 25 @ SF with his 3-run HR in the 7th inning of Game 2 of their double header...it was his 1st-career walk-off hit (it was San Diego's 5th walk-off win this year and their 3rd walk-off HR).

POSTSEASON: Appeared in all 6 Postseason games with the Padres in 2020., going 0-for-11 in the 3-game Wild Card Series vs. STL...logged his 1st-career Postseason hit on Oct. 6, 2020 in Game 1 of the NLDS vs. LAD (doubled in the T-8th last for the Padres sole XBH of the game...it snapped a 0-for-19 hitless streak).

- · Hit safely in all 3 games in the NLDS against the Dodgers, batting .273 (3-for-11) with a double and 2 RBI.
- Played all 52.0 innings of the Postseason in CF...committed 1 error in 22 total chances.

- Split the season between Double-A Biloxi (63 games), Triple-A San Antonio (34 games) and MIL (51 games), making his Major League debut on August 1 at OAK.
- Began the season at Biloxi (AA) and hit .254 with 13 HR and 41 RBI in 63 G...was a Southern League All-Star.
- Named SL Player of the Week for May 27-June 2 after batting .409 (9-for-22) with 3 HR and 12 RBI in 6 games.

## TRENT GRISHAM





- Promoted to SA on June 20 and batted .381 with 13 HR and 30 RBI in 34 games.
- Named Brewers Minor League Player of the Month for May, June and July.
- Had his contract selected by MIL on August 1 and made his ML debut that same day at OAK, starting in CF.
- Made 36 starts (14 in CF, 13 in RF and 9 in LF)...hit .231 with 6 HR and 24 RBI in 51 games with MIL.
- Notched his 1st ML hit (single off Yu Darvish) and home run (solo off Tyler Chatwood) on August 4 @ CHC.
- Was acquired by SD from MIL along with Zach Davies in exchange for Eric Lauer, Luis Urías and a PTBNL or cash considerations on November 27, 2019.

#### 2018

- Batted .233 with 7 HR, 31 RBI and 11 stolen bases in 107 games at Biloxi (AA).
- Earned Texas League Mid and Post-Season All-Star honors, leading the TL in SLG.
- Was on Biloxi's Disabled List from April 18-May 16 with a right ankle sprain.
- Following the season, played for the Peoria Javelinas in the Arizona Fall League, hitting 150 in 17 games.

#### 2017

- Hit .223 with 8 HR, 45 RBI and 38 stolen bases in 133 games with Carolina (A)...led the Carolina League and ranked 2nd in all of minor league baseball in BB (98)...also led the league in games (133) and was among the leaders in runs (T-2nd, 78), SB (T-2nd, 38) and OBP (4th, .360).
- Entered the 2017 season as MIL's 6th-best prospect in the organization according to Baseball America.

#### 2016

- Hit .231 with 2 HR and 24 RBI in 59 games at Wisconsin (A)...landed on the DL twice with right hamstring strains.
- Entered 2016 as the 3rd-best prospect in the organization, according to Baseball America.

#### 2015

- In his 1st professional season, he hit .309 with 2 HR, 21 RBI and 25 stolen bases in 55 games between AZL Arizona (43 games) and Rookie-Level Helena (12 games).
- Ranked among the AZL leaders in BB (3rd, 30), SB (T-3rd, 20), 3B (T-3rd, 6) and OBP (4th, .422).
- Named Brewers Minor League Player of the Month for August, batting .333 (32-for-96) with 11 RBI and 15 SB in 26 G between Arizona (21 games) and Helena (5 G).

#### **PERSONAL**

- Was born Trenton Marcus Clark and legally changed his last name to Grisham, his mother Michelle's last name, in 2017.
- Married to Megan, whom he met in the 6th grade.
- Graduated from Richland (TX) High School, where as a freshman, he played baseball, basketball and football.
- Played for the 18-U Team USA, and he led the team in the Pan American Championship with a .538 AVG.
- Committed to Texas Tech University prior to signing with the Brewers.
- Enjoys golfing, deer hunting and playing ping-pong.

## TRENT GRISHAM

**CAREER TRANSACTIONS** 

considerations, November 27

Season	Team	League	AVG	G	AB	R	Н	2B	3B	HR	RBI	BB	S0	SB	CS	OBP	SLG	OPS	PA	НВР	SAC	SF	GIDP
2015	BRE	ROK	.309	43	165	34	51	7	6	1	16	30	36	20	5	.422	.442	.865	200	3	1	1	4
	HEL	ROK	.310	12	42	5	13	0	0	1	5	9	8	5	3	.431	.381	.812	52	0	1	0	1
	2 Teams	Minors	.309	55	207	39	64	7	6	2	21	39	44	25	8	.424	.430	.854	252	3	2	1	5
2016	WIS	A(Full)	.231	59	221	27	51	15	2	2	24	37	68	5	10	.346	.344	.690	262	2	2	0	3
2017	CAR	A(Adv)	.223	133	457	78	102	21	6	8	45	98	141	38	5	.360	.348	.708	569	3	5	6	3
2018	BLX	AA	.233	107	335	45	78	10	2	7	31	63	87	11	3	.356	.337	.693	405	2	3	2	6
2019	MIL	MLB	.231	51	156	24	36	6	2	6	24	20	48	1	0	.328	.410	.738	183	4	0	3	3
	BLX	AA	.254	63	236	34	60	14	3	13	41	44	50	6	4	.371	.504	.875	283	1	0	2	2
	SA	AAA	.381	34	134	37	51	8	3	13	30	23	22	6	1	.471	.776	1.247	158	0	1	0	2
	2 Teams	Minors	.300	97	370	71	111	22	6	26	71	67	72	12	5	.407	.603	1.010	441	1	1	2	4
2020	SD	MLB	.251	59	215	42	54	8	3	10	26	31	64	10	1	.352	.456	.808	252	3	1	1	1
Career	Multiple	MLB	.243	110	371	66	90	14	5	16	50	51	112	11	1	.342	.437	.778	435	7	1	4	4
Career	Multiple	Minors	.255	451	1590	260	406	75	22	45	192	304	412	91	31	.376	.415	.791	1929	11	13	11	21
									WI	LD C	ARD	1											
Season	Team	League	AVG	G	AB	R	Н	2B	3B	HR	RBI	BB	S0	SB	CS	OBP	SLG	OPS	PA	HBP	SAC	SF	GIDP
2019	MIL	MLB	.000	1	3	1	0	0	0	0	0	1	2	0	0	.250	.000	.250	4	0	0	0	0
2020	SD	MLB	.000	3	11	_1	0	0	0	0	0	3	6	0	0	.214	.000	.214	14	0	0	0	0
Career	Multiple	MLB	.000	4	14	2	0	0	0	0	0	4	8	0	0	.222	.000	.222	18	0	0	0	0
								וח	VIS	ION	SERI	FS											
Season	Team	League	AVG	G	AB	R	н	2B	3B	HR	RBI	BB	SO	SB	CS	OBP	SLG	OPS	PA	НВР	SAC	SF	GIDP
2020	SD	MLB	.273	3	11	0	3	1	0	0	2	1	5	0	0	.385	.364	.748	13	1	0	0	0
2020	OD	IIILD	1210	J		Ū	J	•	U	U	_	•	J	Ū	U	.000	1001	., 10	10	•	U	Ū	U
							PO	STS	EAS	ON (	CON	IBIN	ED)										
Season	Team	League	AVG	G	AB	R	PO H	STS 2B	EAS 3B	ON (	CON RBI	IBIN BB	ED)	SB	CS	OBP	SLG	OPS	PA	НВР	SAC	SF	GIDP
Season 2019	Team MIL	<b>League</b> MLB	<b>AVG</b> .000	<b>G</b>	<b>AB</b> 3	<b>R</b>								<b>SB</b> 0	<b>CS</b> 0	<b>OBP</b> .250	<b>SLG</b> .000	<b>OPS</b> .250	PA 4	<b>HBP</b> 0	SAC 0	SF 0	GIDP 0
							Н	2B	3B	HR	RBI	BB	S0										

Signed by MIL as a first-round selection (15th overall) in the First-Year Player Draft, June 15

Acquired by SD from MIL along with Zach Davies in exchange for Eric Lauer, Luis Urías and a player to be named later or cash

**OPTIONS USED: 0/3** 

TRENT GRISHAM CAREER BATTING

2015



## JAVY **GUERRA**



Height: 6-0 Weight: 180 Bats: L Throws: R

○)<sub>®</sub> GAIR-uh

8

RIGHT-HANDED PITCHER Full Name Date of Birth

Current Residence 2021 Opening Day Age MLB Service Time MLB Debut

**How Obtained** 

Contract Status

Javier Alexis Guerra Gomez

September 25, 1995 in David, Panama

Dolega, Panama

25

May 4, 2018 vs. LAD (with SD in Monterrey, MX)

Acquired from BOS along with Manuel Margot, Carlos Asuaje and Logan Allen in exchange for Craig Kimbrel on November 13, 2015

Signed through 2021

#### **QUICK HITS**

- Made his ML debut on May 4, 2018 vs. LAD in an international series in Monterrey, Mexico vs. LAD, becoming the 1st Padre in club history to debut internationally (not including Canada).
- Converted from shortstop to pitcher in 2019 Spring Training and made his ML pitching debut on September 2, 2019 @ ARI.
- Earned Caribbean Series MVP honors for Panama in February 2019. Panama had not played in a series since 1960 but won the title for the first time since 1950.
- Tabbed as having the best infield arm in the Padres organization by Baseball America after the 2017 season.
- Following his trade to San Diego in November 2015, was ranked by Baseball America as the No. 1 prospect in the Padres farm system.

#### 2020 SEASON

- Made his 1st-career Opening Day roster and made 14 appearances out of the Padres bullpen before being placed on the 10-day IL on Sept. 13.
- Allowed 1 earned run-or-fewer in 10 of his 14 outings (2.45 ERA, .250 AVG)...12 of his 15 total ER came in 4 outings (46.29 ERA, .750 AVG).
- Notched his 1st-career ML win on Aug. 21 vs. HOU, working a career-high 2.1 innings of hitless, scoreless ball in SD's 4-3 victory.
- Among all ML pitchers who have thrown at least 100 sinkers, four seamers or two seamers, the 98.4 average mph on his sinker was the 4th-highest average velocity for a single pitch in the majors.
- His 101.7 mph sinker (a ball to Christian Walker on August 8 vs. ARI) is the 9th-hardest thrown pitch in the majors in 2020...KC's Josh Staumont four seamer owned 6 of the 9 hardest pitches in 2020.
- His .417 opp. AVG was the 4th-highest among all ML pitchers (min. 60 batters faced), trailing only KC Matt Harvey (.462).
- Retired the 1st batter faced in 10 of 14 app. with 0 BB (.286 AVG).

#### **ACCOLADES**

Caribbean Series MVP (2019)

Caribbean Series All-Star (2019)

MiLB.com Organization All-Star (2015, BOS)

South Atlantic League Mid-Season All-Star (2015, Greenville)

- Relied on 4 pitches: sinker (67.7%), slider (27.2%), changeup (4.7)% and four seamer (0.4%).
- Did not appear on the club's postseason roster for the Wild Card or NLDS series.

#### 2019

- Converted from a shortstop to a pitcher and split his minor league campaign between Lake Elsinore (A) and Amarillo (AA), combining for a 3.38 ERA, a 197 opponent AVG and 30 SO against 10 BB in 21 appearances.
- Began the season with LE and made his minor league pitching debut on June 4 at Inland Empire, giving up 2 ER (1 HR) with 1 SO in 1.0 IP...limited lefties to a .158 AVG while RHB hit .238...posted a 0.96 ERA in 9 games at home and a 7.04 ERA in 8 games on the road.
- Assigned to AMA on Aug. 20 where he limited RHB to a .250 clip and was hitless against LHB...went on to hold opponents scoreless in 14 of his 17 outings with LE and in 3 of his 4 outings with AMA.
- Recalled from AMA on Sept. 1 for the 1st time in 2019 and made his ML pitching debut on Sept. 2, giving up 4 ER and 3 HR off 5 hits with 1 SO in 0.2 IP...tossed a career-high 30 pitches.
- Owned a 6.0-scoreless inn. streak from Sept. 9-22 during which hitters went 1-for-19 (.053) with 3 BB and 5 SO... tossed a career-high 1.2 innings on Sept. 15 @ COL.
- After his season debut, he went on to post a 1.13 ERA (1 ER, 8.0 IP) over his next 7 outings while limiting opponents to a .080/.172/.120 slash line.

#### 2018

 Spent the majority of the season with ELP while making his ML debut with SD, playing in 8 games (5 starts at SS).

## JAVY **GUERRA**

- Led ELP with a career-high 9 3B and ranked 2nd on the club in games played (122), at-bats (430), 4th in hits (96) and tied for 5th in R (42)...hit .223 (96-for-430) with 18 2B, 13 HR and 55 RBI...his 166 SO were 3rd most in the PCL.
- Recalled as the 26th man allowed in an international series on May 4 in Monterrey, MEX vs. LAD for his 1st big-league call-up...made 2 PH app., becoming the 1st Padre to debut internationally (not including Canada) and the 1st ML player since ARI's Bo Schultz (2014 vs. LAD in Australia).
- Returned to ELP on May 7, where he played before being recalled by SD on Sept. 11.
- Had his 1st ML hit on Sept. 15 vs. TEX (1B off Ariel Jurado).
- Following the season, named Caribbean Series MVP for Panama, helping lead Panama to their 1st Caribbean title since 1950, slashing .389/.389./.722 across 5 G with 3 2B and 1 HR...Panama had not played in the Series since 1960.

#### 2013-2017

- Split the 2017 season between LE and San Antonio (AA), hitting .222 with 24 2B, 5 3B, 9 HR, 53 RBI and 56 R in 128 G.
- Played the entire 2016 season with LE, hitting .202 (79-for-391) in 105 games with 41 RBI and 49 runs scored in 105 games...ranked by Baseball America as the 87th-best prospect and as the No. 7 prospect in the Padres organization by MLB.com after the season.
- Had a breakout campaign for Greenville (A) in 2015, hitting .279 (121-for-434) in 116 G with 23 2B, 3 3B, 15 HR, 68 RBI, 64 R and 30 BB in 116 G...tabbed as the No. 52 overall prospect by Baseball America, and following his trade to SD, was ranked as the No. 1 prospect in the SD system.
- Played the 2014 season with the GCL Red Sox (R), hitting .269 (54-for-201) with 20 XBH and 26 RBI in 51 games...
   ranked as the 13th-best prospect in the BOS Organization.
- In 2013, made his professional debut with the DSL Red Sox (R), hitting .248 (52-for-210) with 23 RBI and 27 R in 60 G...following the season, was tabbed as the No. 23 prospect in the Red Sox farm system.

							J	A۷۱	/ GU	ERI	RA C	ARE	ER	PIT	CHI	NG									
Season	Team	League	W	L	ERA	G	GS	CG	SH0	SV	IP	Н	R	ER	HR	НВ	BB	SO	WHIP	AVG	AB	WP	GIDP	TBF	NP-S
2019	SD	MLB	0	0	5.19	8	0	0	0	0	8.2	7	5	5	3	0	3	6	1.15	.219	32	0	0	36	134/83
	AMA	AA	0	0	2.08	4	0	0	0	0	4.1	2	1	1	1	0	5	7	1.62	.133	15	0	0	20	94/53
	LE	A(Adv)	0	0	3.71	17	0	0	0	1	17.0	13	7	7	2	0	5	23	1.06	.213	61	0	1	66	247/167
	2 Teams	Minors	0	0	3.38	21	0	0	0	1	21.1	15	8	8	3	0	10	30	1.17	.197	76	0	1	86	341/220
2020	SD	MLB	1	0	10.13	14	0	0	0	0	13.1	25	16	15	1	1	5	12	2.25	.417	60	2	3	67	235/155
Career	Multiple	MLB	1	0	8.18	22	0	0	0	0	22.0	32	21	20	4	1	8	18	1.82	.348	92	2	3	103	369/238
Career	Multiple	Minors	0	0	3.38	21	0	0	0	1	21.1	15	8	8	3	0	10	30	1,17	.197	76	0	1	86	341/220

						J	AVY	GUE	RRA	CAI	REE	R BA	TTIN	IG									
SEASON	TEAM	AVG	G	AB	R	Н	2B	3B	HR	RBI	BB	IBB	SO	SB	CS	OBP	SLG	OPS	PA	HBP	SAC	SF	GIDP
2013	DSL RSX (R)	.248	60	210	27	52	9	0	0	23	33	1	40	7	4	.356	.290	.647	253	3	6	1	0
2014	RSX (R)	.269	51	201	21	54	14	4	2	26	5	0	42	1	5	.286	.408	.694	207	0	1	0	3
2015	GVL (A)	.279	116	434	64	121	23	3	15	68	30	1	112	7	9	.329	.449	.778	477	4	6	3	9
2016	LE (A)	.202	105	391	49	79	19	1	9	41	34	0	141	4	4	.264	.325	.589	431	0	3	3	6
2017	SA (AA)	.212	39	132	18	28	6	0	3	15	8	1	46	0	3	.262	.326	.588	145	1	4	0	1
	LE (AA)	.226	89	349	38	79	18	5	6	38	19	0	113	2	1	.267	.358	.625	373	1	2	2	5
2018	SD	.125	13	16	2	2	0	0	0	1	3	0	9	0	0	.263	.125	.388	19	0	0	0	0
	ELP (AAA)	.223	122	430	52	96	18	9	13	55	27	1	166	2	0	.269	.398	.666	464	0	6	1	12
2019	SD	,	8	0	0	0	0	0	0	0	0	0	0	0	0			.000	0	0	0	0	0
	AMA (AA)	,	2	0	0	0	0	0	0	0	0	0	0	0	0		,	.000	0	0	0	0	0
MLB Totals	Multiple	.125	21	16	2	2	0	0	0	1	3	0	9	0	0	.263	.125	.388	19	0	0	0	0
Minors Totals	Multiple	.258	111	411	48	106	23	4	2	49	38	1	82	8	9	.325	.348	.672	460	3	7	1	3

	CAREER TRANSACTIONS	OPTIONS USED: 3/3
2012	Signed by BOS as an international free agent, July 2	
2015	Acquired from BOS along with Manuel Margot, Carlos Asuaje and Logan Allen in exchange for Craig K	(imbrel, November 13





Throws: L

o roberthassell3

Full Name Date of Birth **Current Residence** 

2021 Opening Day Age **MLB Service Time** 

**How Obtained** 

Contract Status

Robert Harris Hassell III

August 15, 2001 in Franklin, Tennessee

Canton, North Carolina

Signed as a 1st-round selection (eighth overall) in the 2020 First-Year Player Draft on June 23, 2020

Signed through 2021

School (Tenn.) when the COVID-19 pandemic ended his high school season in the spring...in 9 plate appearances, slashed .500/.667/.500.

 Prior to the Draft, the Vanderbilt commit was ranked as the 5th-best prep prospect (No. 16 overall) by Baseball America

#### **QUICK HITS**

- Entered 2021 rated as the No. 45 prospect in all of baseball by ESPN, No. 60 by The Athletic, No. 62 by MLB Pipeline and No. 85 by Baseball America.
- Played just 2 games his senior year at Independence High School (Tenn.) when the COVID-19 pandemic ended his high school season in the spring.
- Prior being the first high schooler taken in the 2020 First-Year Draft and signing with San Diego, was a verbal a Vanderbilt University commit.
- · Hit .514 as a member of the 2019 USA Baseball's 18U National Team.
- Two-time Tennessee Gatorade Player of the Year (2018-19 and 2019-20).
- Played in the Little League World Series twice (2013) and 2014). Was 1 of 4 players from his 2013 South Nashville team to sign or commit to an SEC program, with 6 others heading elsewhere to play college ball.

#### 2020 SEASON

- After being the first high schooler taken (8th overall) in June's First-Year Player Draft, was added to the club's 60man player pool later that month, spending the season at the alternate training site.
- Was the 5th straight top-10 pick since A.J. Preller joined the Padres and the 2nd straight position player selected with SD's 1st pick (SS C.J. Abrams signed as the 6th overall in 2019).
- Joined former Loretto standout Ryan Weathers (2018) and former Tullahoma standout Justus Sheffield (2014) as Middle Tennessee 1st-round draft picks out of high school, and Hassell was the 1st position player from Middle Tennessee to be drafted in the 1st round out of HS since Loretto's Johnny Jones in 1967 (Jones, a catcher, was picked 5th overall by the Washington Senators).
- Became the 1st Tennessee high school position player to be drafted since Ooltewah graduate Kyler Burke was picked No. 35 overall in the 1st round by the Padres (2006).
- Played just 2 games his senior year at Independence High

#### 2019

- · As a high school junior at Independence High School (Tenn.) hit .423 with 14 HR and took home state player of the year honor for the second consecutive season.
- Also went 5-2 on the mound in 59.0 IP with a 1.07 ERA, striking out 113 and walking 21.
- Posted a slash line of .385/.467/.654 at the MLB Prospect Development Pipeline Showcase.
- A member of the 2019 USA Baseball's 18U National Team. hit .514 and led the club in most offensive categories. earning the World Baseball Softball Confederation's 2019 International Player of the Year honors for his performance in the tournament.

#### **PERSONAL**

- Recommended by Padres Area Scout Tyler Stubblefield.
- Said by Padres Scouting Director Mark Conner, "We think that we added probably the best prep hitter in the class to our organization."
- After signing with SD, spent his 1st season in the organization at Alternate Training Site at USD...said Padres Manager Jayce Tingler: "It's a crazy thing to think, that in a normal year, you're playing with your high school buddies, with juniors and sophomores in high school...and a couple months later you're in a big league stadium and playing with some players who have seven, eight, nine years of major league experience."
- Played twice in the Little League World Series (2013 and 2014).
- · His dad, Robert Hassell II, coached him until he began playing kid pitch.

#### CAREER TRANSACTIONS

**OPTIONS USED: 0/3** 



Weight: 182

Throws: L **LEFT-HANDED** jaghaynes **PITCHER** @jaghaynes

Full Name Date of Birth Current Residence 2021 Opening Day Age **MLB Service Time How Obtained** 

Contract Status

Coleman Jagger Haynes

September 20, 2002 in Whiteville, North Carolina

Cerro Gordo, North Carolina

Signed as a fifth-round selection in the 2020 First-Year Player Draft

Signed through 2021

#### **QUICK HITS**

At 17 years, 8 months old, he was the youngest player selected in the entire 2020 Draft.

#### 2020 SEASON

- Had his senior season at West Columbus cut short due to the pandemic and made just one appearance, hurling 6.0 innings while striking out 13 and surrendering just one uneared run
- Committed to the University of North Carolina before signing with the Padres.
- Did not appear in the Padres 60-man player pool during the regular season.

#### 2019

- Averaged 90 MPH on his fastball at the 2019 Perfect Game Showcase, putting him in the 94th percentile for his class.
- · As a junior, went 4-1 with four saves, a 2.35 ERA while striking out 73 in 38.2 innings pitched...was also a two-way player, batting .393 with 18 RBI and 33 hits.

• Led the Vikings to a 17-7 record as the team advanced to the second round of the 1A state playoffs.

#### **PERSONAL**

- Is from Columbus County, the same coastal plain in North Carolina as current Padres prospect and fellow left-hander, MacKenzie Gore, as well as 2020 Padres Major League camp invitee Seth Frankoff.
- Once 2020 Spring Training was halted due to the pandemic, Frankoff returned to Cerro Gordo, N.C., where Havnes also lives, and the two worked out every day for roughly two and a half months...Cerro Gordo's population was 207 at the time of the 2010 census.
- Said Padres Area Scout Jake Koenig when he went to a game between North Carolina and South Carolina's top high school prospects in September 2019: "I got the roster, I see 'left-handed pitcher.' Circle that. I see the birthday, and he's young. Circle that. And it's Jagger Haynes -you've gotta be good if your name's Jagger, right? Turns out, he was."

#### CAREER TRANSACTIONS

**OPTIONS USED: 0/3** 

2020 Signed by SD an a 10th-round selection in the First-Year Player Draft, June 12



Height: 6-4 Bats: R
Weight: 199 Throws: L

(imh818)

25 LEFT-HANDED

**PITCHER** 

Full Name
Date of Birth
Current Residence
2021 Opening Day Age
MLB Service Time
MLB Debut
How Obtained

Contract Status

Contract Status

Timothy Hill

February 10, 1990 in Mission Hills, California

Svlmar, California

31

2 112

March 29, 2018 vs. CWS (with KC)

Acquired from KC in exchange for OF Franchy Cordero and RHP Ronald Bolaños on July 16, 2020

Signed through 2021

#### **QUICK HITS**

 His 23 appearances in 2020 were 3rd-most out of the SD pen, trailing only the 24 from both Pierce Johnson and Craig Stammen.

- In '20, posted a career-high 9.1 scoreless inning streak across 12 outings from Aug. 11-Sept. 15 allowing just 4 hits (.121 AVG). It was the 2nd-longest streak by a Padre in '20, trailing only Drew Pomeranz's 18.0 scoreless IP stretch.
- In '19 with KC, his .217 opp. AVG (31-143) ranked 6th among AL LHP (min. 40 appearances), trailing only Colin Poche (.181), Zack Britton (.182), Aaron Bummer (.184) Aroldis Chapman (.184) and Jake Diekman (.215).
- Is a colon cancer survivor and missed the entire 2015 season after being diagnosed.
- Attended Palomar College in San Diego County before attending Bacone College (Okla.), where he was an NAIA Honorable Mention All-American in 2014, going 10-1 with a 1.89 ERA and 100 strikeouts.

#### 2020 SEASON

- Acquired by the Padres from KC on July 16 in exchange for Franchy Cordero and Ronald Bolaños.
- Did not allow a run or a hit in his first 3 outings (2.0 IP) from July 26-29 before allowing 5 ER (22.50 ERA) over his next 3 app. (2.0 IP) from 8/2-9.
- Posted a career-high 9.1 scoreless IP streak across his next 12 outings from Aug. 11-Sept. 15, allowing just 4 hits (.121 AVG)...it was the 2nd-longest streak by a Padre in '20, trailing only Drew Pomeranz's 18.0 scoreless stretch.
- Allowed multiple runs on 3 occasions (Aug. 2 @ SF, Aug. 9 vs. ARI and Sept. 26 @ SF) and multiple walks just once (Sept. 26 @ SF).
- Threw less than 1.0 inning in 15 of his 23 outings.
- Posted a 2.70 ERA and .235 opponent AVG at Petco Park vs. a 9.64 ERA and .250 opponent clip on the road.
- Relied on 3 pitches: sinker (46.0%), four-seamer (44.0%) and slider (10.1%)...opponents hit just .111 (3-27) vs. his four seamer and it produced a 36.6 percent whiff rate.
- Opponents posted an 85.1 AVG mph exit velocity off his pitches, ranking in the 93rd percentile among all pitchers.

**POSTSEASON**: Received the first postseason work of his career, allowing just 1 hit and 1 unearned run across 3 outings and 2.1 IP...in his 1st career postseason outing, relieved starter Craig Stammen in the 2nd inning and tossed a scoreless 1.0 IP in the Padres' decisive 4-0 bullpen shutout in Game 3 of the Wild Card series vs. STL.

#### 2019

- Made the Opening Day roster for the 2nd straight season, but was optioned to Omaha (AAA) on April 9, after 5 appearances, 4 of which were scoreless...had 2 other stints, Apr. 22-24 and June 23-end of the season.
- Went 2-0 with a save and a 3.28 ERA (13 ER in 35.2 IP) over his final 40 appearances of the year (June 23-on).
- Held LHB to a .186 AVG (11-59).
- Inherited 50 base runners in 46 appearances, 4th-most in the majors, and stranded 34 of them (68.0%), including 13 straight over eight appearances from Sept. 5-18.
- His groundball rate of 57.3% ranked eighth among American League pitchers (min. 40 appearances).
- Had a season-long streak of 9 consecutive scoreless outings (7.0 IP) from Sept. 5-21, in which he had 10 SO and allowed just 1 hit and 1 BB...retired 16 consecutive batters over 8 app. from Sept. 7-21, including 8 SO.

- Made 1st Opening Day roster after being added to KC's 40-man roster during the previous offseason.
- Led AL rookies with 70 app., which were 2nd-most by a KC rookie, behind only Kelvin Herrera's 76 app. in 2012.
- Did not allow a hit over his 1st 7 app. (6.2 IP), which was 1 appearance shy of matching the ML record held by Jonathan Sanchez (2006) and Garry Roggenburk (1963).
- Inherited an American League high 51 baserunners, allowing just 15 to score (29.4%), for the sixth-best rate in the AL (min. 40 inherited runners).
- His 62.5% groundball rate ranked third among American League relievers, trailing only Zach Britton (72.1%) and teammate Kevin McCarthy (65.2%)...his 4.47 groundballto-flyball ratio ranked second to Britton (6.67).
- Held LHB to a .230 AVG (17-for-74)...among pitchers who faced 80+ LHB, only Taylor Rogers (0) and Shohei Ohtani (1) allowed fewer XBH.



#### 2017

- Made 40 appearances combined between Wilmington(A) and Northwest Arkansas (AA), going 1-2 with a 4.26 ERA (35 ER in 74.0 IP)...set career highs in innings and SO (84).
- Ranked 2nd among Texas League relievers with a 9.78 K/9 ratio (75 K in 69.0 IP) and had the 5th-lowest BB/9 (2.22).
- Allowed just 2 home runs in 74.0 IP (0.24 HR/9), including a homerless streak of 50.2 innings from May 26-Aug. 30.

#### 2014-2016

- Opened 2016 with Wilmington (A), before making his Double-A debut with Northwest Arkansas on May 19... combined to go 2-4 with a 3.43 ERA (24 ER in 63.0 IP) and 62 strikeouts (8.9 K/9) in 44 appearances.
- Diagnosed with colon cancer prior to the 2015 season and did not pitch professionally.

 Made his professional debut in 2014, going 3-1 with a 1.64 ERA (4 ER, 22.0 IP) and 30 SO (12.3 K/9) in 20 appearances between Idaho Falls (R) and Lexington (A).

#### **PERSONAL**

- Graduated from Granada Hills HS in Granada Hills, Calif.
- While at Bacone College (Okla.), led the Sooner Athletic Conference in wins, ERA and strikeouts.
- Tragically lost his father to colon cancer when he was 17, the same disease Tim developed more than 7 years later.

								TI	M H	ILL	CAR	EER	PI	CH	ING										
Season	Team	League	W	L	ERA	G	GS	CG	SHO	SV	IP	Н	R	ER	HR	НВ	BB	S0	WHIP	AVG	AB	WP	GIDP	TBF	NP-S
2014	LEX	A(Full)	2	0	1.26	15	0	0	0	8	14.1	4	2	2	1	2	7	18	0.77	.087	46	0	0	56	25/19
	IDF	ROK	1	1	2.35	5	0	0	0	0	7.2	3	2	2	1	0	2	12	0.65	.115	26	0	0	28	N/A/N/A
	2 Teams	Minors	3	1	1.64	20	0	0	0	8	22.0	7	4	4	2	2	9	30	0.73	.097	72	0	0	84	25/19
2016	NWA	AA	2	2	3.02	31	0	0	0	1	44.2	41	17	15	6	0	17	48	1.30	.246	167	0	4	184	733/488
	WIL	A(Adv)	0	2	4.42	13	0	0	0	0	18.1	19	9	9	3	4	7	14	1.42	.279	68	1	2	82	273/167
	2 Teams	Minors	2	4	3.43	44	0	0	0	1	63.0	60	26	24	9	4	24	62	1.33	.255	235	1	6	266	1006/655
2017	NWA	AA	1	2	4.17	36	0	0	0	4	69.0	76	36	32	2	1	19	75	1.38	.279	272	2	8	296	1109/747
	WIL	A(Adv)	0	0	5.40	4	0	0	0	0	5.0	6	3	3	0	0	5	9	2.20	.286	21	0	0	26	79/42
	2 Teams	Minors	1	2	4.26	40	0	0	0	4	74.0	82	39	35	2	1	24	84	1.43	.280	293	2	8	322	1188/789
2018	KC	MLB	1	4	4.53	70	0	0	0	2	45.2	46	28	23	4	2	14	42	1.31	.257	179	0	4	198	779/523
2019	KC	MLB	2	0	3.63	46	0	0	0	1	39.2	31	17	16	4	4	13	39	1.11	.217	143	0	6	161	634/413
	OMA	AAA	1	1	2.12	27	0	0	0	3	29.2	26	7	7	2	2	6	30	1.08	.236	110	0	3	119	452/306
2020	SD	MLB	3	0	4.50	23	0	0	0	0	18.0	17	9	9	3	2	6	20	1.28	.239	71	1	1	79	348/227
Career	Multiple	MLB	6	4	4.18	139	0	0	0	3	103.1	94	54	48	11	8	33	101	1.23	.239	393	1	11	438	1761/1163
Career	Multiple	Minors	7	8	3.34	131	0	0	0	16	188.2	175	76	70	15	9	63	206	1.26	.246	710	3	17	791	2671/1769

										١	NILD	CAI	RD												
Season	Team	League	W	L	ERA	G	GS	CG	SHO	SV	IP	Н	R	ER	HR	НВ	BB	S0	WHIP	AVG	AB	WP	GIDP	TBF	NP-S
2020	SD	MLB	0	0	0.00	1	0	0	0	0	1.0	0	0	0	0	1	0	1	0.00	.000	3	0	0	4	18/8
										DIV	ISIO	N SE	RII	S											
Season	Team	League	W	L	ERA	G	GS	CG	SHO	SV	IP	Н	R	ER	HR	НВ	BB	SO	WHIP	AVG	AB	WP	GIDP	TBF	NP-S
2020	SD	MLB	0	0	0.00	2	0	0	0	0	1.1	1	1	0	0	0	1	2	1.50	.200	5	0	0	6	31/16

								P	OST	SEA	ISON	I (C	DMI	BINI	ED)										
Season	Team	League	W	L	ERA	G	GS	CG	SHO	SV	IP	Н	R	ER	HR	НВ	BB	S0	WHIP	AVG	AB	WP	GIDP	TBF	NP-S
2020	SD	MLB	0	0	0.00	3	0	0	0	0	2.1	1	1	0	0	1	1	3	0.86	.125	8	0	0	10	49/24

ed by KC as a 32nd-round selection in the First-Year Player Draft, June 10	
uired by SD from KC in a exchange for Franchy Cordero and Ronald Bolaños, July 16	
	•



@TheRealHos305

hosmer305

# ISMER



Height: 6-4 Weight: 229 Throws: L

Full Name Date of Birth

Current Residence 2021 Opening Day Age **MLB Service Time** MLB Debut How Ohtained **Contract Status**  Eric John Hosmer

October 24, 1989 in South Miami, Florida

May 6, 2011 vs. OAK (with KC)

Southwest Ranches, Florida

Signed as a Major League free agent on February 19, 2018

Signed through 2025 (player opt-out clause at the end of 2022)

#### **OUICK HITS**

MR. RELIABLE Since entering the league in 2011 through the end of 2020, he ranks 1st among all ML 1st basemen in at-bats (5,366), 2nd in hits (1,492), games played (1,403) and SB (71).

BEEN THERE BEFORE Entering 2021, has made 3 playoff stints and appeared 37 Postseason games, including a World Series victory in 2015 with KC. Has at least 1 RBI in 23 Postseason contests.

AS GOOD AS GOLD Is a 4-time Gold Glove award winner. Won 3 straight from 2013-15 and another in 2017 while with Kansas City.

SLAM DIEGO On August 20, 2020 vs. TEX, hit a grand slam off Kyle Gibson, making the Padres the 1st team in Major League history to hit a grand slam in 4 consecutive games. It was Hosmer's 3rd-career slam and his 1st since Aug. 4, 2019 @ LAD.

SILVER LINING Took home the Silver Slugger Award in 2017 to go along with his Gold Glove.

PETCO'S FINEST Named the 2016 All-Star Game Most Valuable Player at Petco Park. Hit a 2nd-inning home run and an RBI single in the 3rd inning in the American League's 4-2 victory.

GOING GLOBAL Won a Gold Medal with Team USA in the 2017 World Baseball Classic and was named to the All-WBC team.

#### 2020 SEASON

- · Missed 11 of the 1st 14 games of the season due to a stomach illness...in his 1st 3 games of the season, he went 5-for-10 (.500) with 2 doubles, 1 HR and 7 RBI...his illness, however, allowed NL Rookie of the Year candidate INF lake Cronenworth to fill his shoes at 1B.
- Had a career-high-tying 6 RBI game on Opening Day (July 24 vs. ARI)....it was the most RBI of any Padre in team history in the 1st game of the season...Hosmer doubled twice with the bases loaded, and before then, the Padres had never cleared the bases with a double twice in the same game...in the entire 2019 season, the Padres cleared the bases with a double only once...Hosmer did it twice in 2 innings.
- On Aug. 20 vs. TEX, hit a grand slam off Kyle Gibson, making the Padres the 1st team in MLB history to hit a

#### **ACCOLADES**

American League All-Star (2016, KC)

4x Rawlings Gold Glove (2013, '14, '15 and '17)

Silver Slugger (2017, KC)

World Series Champion (2015, KC)

Rookie of the Year Voting (2011, finished 3rd)

MVP Voting (24th in 2015 and 14th in 2017)

grand slam in 4 consecutive games...it was Hosmer's 3rdcareer slam and his 1st since Aug. 4, 2019 @ LAD, and it was the Padres 5th grand slam in a 10-game span, joining the Mets (July of 2006) and Expos (April of 1996) as the only teams to ever accomplish this feat.

- Placed on the 10-Day IL on September 8 after fracturing his left index finger on a bunt attempt...missed 9 games and was reinstated on Sept. 19.
- Finished the year with multiple hits in 3 of his last 4 games (6-for-14, .429)...in his last 17 G, he hit .328 (21-for-64) with 2 2B, 3 HR, 15 RBI and 10 R.
- Set a career high in SLG (.517) in 2020, with his previous best coming in 2017 (.498).
- After posting a 61.0 ground ball percentage in 2018 and a 56.6% in 2019 with SD, he had a career-best 46.2 grounder percentage in 2020.
- Hit 9 HR in 38 games, posting a career-best 15.89 AB/ HR....posted a career-high line drive % (28.2).
- Batted .300 with RISP (12-for-40)...hit .313 with 2 outs (15-for-48).

POSTSEASON: Made his 1st Postseason appearance in a Padre uniform and his 1st since November 1, 2015 @ NYM, the day the Kansas City Royals won the World Series.

- Hit safely in 4 of the 6 Postseason games in 2020, going 4-for-25 (160) with a double, home run and 4 RBI.
- Started at 1B in all 6 games and played all 52.0 innings.

• In his 2nd season with SD, led the Padres in games played (160), AB (587), PA (667), hits (164), 2B (29) RBI (99), ranked T-1st in go-ahead RBI (18) and runs created (86), 2nd in runs (72), T-2nd in XBH (53) and T-4th in HR (22).



- His .464 AVG going to the opposite field ranked 3rd (min. 100 PA), behind Javy Baez (.533) and Freddie Freeman (.488).
- Ranked 7th in the majors with 212 "hard hit balls," which Statcast defines as a ball hit with an exit velocity of 95 mph-or-higher.
- His .373 AVG (25-for-67) with RISP/2 out led all NL hitters and ranked T-2nd in the majors with Andrew Benintendi (min. 70 PA), behind only DJ LeMahieu (.388).
- His .328 AVG (42-for-128) with RISP ranked T-18th in the majors and T-8th among all NL hitters (min. 140 PA).
- Hit safely in a career-high 13 consecutive road games from May 14-June 15, batting .389 (21-for-54) with 3 2B, 2 HR and 14 RBI over the stretch...tied with Manny Machado's 13-game road hitting streak for the longest on the club.
- Hit safely in a season-high 10 consecutive games from May 21-June 1 (.375, 3 HR, 10 RBI), his longest hitting streak as a Padre.
- Scored a season-high 3 runs on May 25 at TOR in SD's 19-4 victory, marking the 12th time in his career (1st as a Padres) in which he scored 3+ runs in a game.
- Recorded multiple RBI in a career-high 4 consecutive games from June 13-16.
- Was the only Padre to record multiple 5 RBI-games (July 29 vs. BAL and August 4 vs. LAD)...July 29 also marked his 5th-career multi-HR game and 1st as a Padre...hit his 2ndcareer grand slam on August 4 vs. LAD off Kenta Maeda.

- Recorded multi-hit efforts on September 1 and 2 at ARI, his only multi-hit games of the month, raising his season AVG to .288 before going 11-for-87 (126) in the remaining 24 games of September, finishing with a .265 AVG.
- Struck out a career-high 163 times, surpassing his previous career-high 142 punch outs from 2018...his 36.0% of swings putting the ball in play was a career low.
- Did not steal a base in a season for the 1st time in his career (previous career-low: 4 in 2014 with KC).
- Among all ML first basemen in 2019, ranked T-3rd in games started (155) and 4th in innings played (1356.0)...his
   14 errors marked a career high and were the most among all ML first basemen.

- Led the Padres in runs (72), hits (155), RBI (69), at-bats (613), XBH (51), total bases (244), BB (62), multi-hit games (44) and times on base (218)...tied with Freddy Galvis for the team lead with 31 doubles and ranked 3rd with 18 HR.
- Made the 2nd-most starts (155) among all ML first basemen and ranked 3rd in innings played (1378.0),
   T-3rd in fielding percentage (.997) and ranked 4th in total chances (1,341), putouts (1,231) and assists (106).
- His 72 hits to the opposite field led the majors...his .490 clip going the other way (min. 100 PA) led the NL and tied for the highest in the majors (also: TEX's Shin-Soo Choo).



- His 6 doubles through the team's 1st 9 games were the most by a Padre in team history.
- Hit .290 (29-for-100) in his 1st 26 games between March/ April with 12 multi-hit efforts, tied for the most in ML with 4 others in that time.
- Recorded a career-high 4 BB and went 2-for-2 at the dish on April 23 at COL, becoming the 1st Padre to reach base 6 times in a single game since Adrian Gonzalez on August 11, 2009 vs. MIL.
- Collected multi-hit efforts in a career-high-tying 5 consecutive games from April 28-May 2 for the 3rd time in his career, slashing .524/.583/.952 over the stretch...it was the longest multi-hit game streak by a Padre since Wil Myers in 2016 (June 4-8).
- Homered in 3 consecutive games from Sept. 7-9 at CIN.
- Slashed .295/.368/.462 with 23 2B and 14 HR vs. RHP and .179/.240/.287 line with 8 2B and 4 HR vs. LHP.
- Hit .286 with 20 2B and 8 HR at Petco Park compared to a .223 clip with 8 HR on the road...went 2-for-9 during the Mexico Series vs. LAD at Monterrey Stadium, with both of his hits being home runs.
- In Padres wins, he slashed .323/.402/.494, while in Padres losses, he slashed .202/.262/.329.

#### 2017

- Played in all 162 games (160 starts) for KC, setting career highs in hits (192), AVG (.318), OBP (.385), SLG (.498), OPS (.882), total bases (300), BB (66) and WAR (4.0), while tying career highs in HR (25), runs (98) and fielding % (.997).
- Made 160 starts, including 155 at 1st base and 5 as DH... was 1 of 5 players to play in 162 games, joining Alcides Escobar, Joey Votto, Rougned Odor and Freddy Galvis.
- Finished among the AL leaders in hits (2nd), AVG (T-3rd), OBP (4th) and multi-hit games (53, T-4th).
- The only players in 2017 to match his combination of HR (25), RBI (94) and AVG (.318) were Charlie Blackmon and Joey Votto.
- Hit 16 of his 25 home runs at home, setting the singleseason HR record at Kauffman Stadium by a LHB.
- Recorded his 1,000th career hit on May 31 vs. DET.
- Named the Royals' Heart and Hustle Award winner by the Major League Baseball Players Alumni Association (MLBPAA) for the 2nd straight season.
- Won a Gold Medal with Team USA in the World Baseball Classic in March, unanimously earning All-World Baseball Classic Team honors...slashed .385/.500/.615 and hit a game-winning, 2-run HR in the 8h inning in a 4-2 win over Venezuela in the 2nd round at Petco Park.

#### 2016

- Played in 158 games for KC...named the Most Valuable Player of the All-Star Game in San Diego at Petco Park.
- Hit a career-high-tying 25 HR...his 104 RBI were the most by a KC left-handed hitter since George Brett (112) in 1985.
- Collected 34 go-ahead RBI, tying for 2nd in the majors and trailing only Albert Pujols (35).
- Enjoyed a career-best 18-game hitting streak from April 10-29, batting .366 (26-for-71).
- Recorded an RBI in 6 straight games (14 total) from May 25-31 and saw a 7-game RBI streak (8 total) from Aug 15-21.
- In the 2016 All-Star Game at Petco Park, hit a 2nd-inning HR and an RBI single in the 3rd, becoming the 2nd Royal to earn All-Star Game MVP honors, joining Bo Jackson.
- Named the KC Heart and Hustle Award winner by the MLBPAA.

#### 2015

- Crowned a World Series Champion with KC, their 2nd WS title and 1st since 1985...earned a Rawlings Gold Glove for the 3rd time in as many seasons, becoming the 1st AL first baseman to win 3 straight since Rafael Palmeiro (1997-99).
- Tied for the AL lead among 1st basemen with a .997 fielding % and T-8th in the AL in runs scored (98) and finished T-12th in RBI (93).
- Recorded an RBI in 10 straight games from Aug. 7-16, the longest such streak in the majors in 2015.

**POSTSEASON**: His 17 RBI in 16 postseason games set a KC record and were 4 RBI shy of the ML record, set by David Freese (21) in 2011.

- Had at least 1 RBI in 11 of his final 13 postseason games, including 6 straight from Game 4 of the ALDS to Game 4 of the ALCS.
- Had 3 game-winning RBI during the postseason run, a go-ahead single in the 8th inning of Game 6 of the ALCS vs. TOR...plated the winning run in the 14th inning in Game 1 of the World Series vs. NYM, collecting a sac fly...broke up a 1-1 tie with an RBI single in the bottom of the 5th inning in Game 2 of the World Series in KC's eventual 7-1 win.
- Scored the tying run in the 9th inning of Game 5 of the World Series, coming in from 3rd on a Salvador Perez ground out.

#### 2014

 Earned his 2nd consecutive Gold Glove Award, becoming the 1st AL first baseman to earn the honor in back-to-back seasons since Mark Texeira (2009-10)...advanced to the World Series vs. SF, eventually falling 1 game shy of the WS title.

- Began the season hitting .246 (83-for-338) from March 31 to June 30...hit .321 (53-for-165) with 14 2B, 1 3B, 5 HR and 23 RBI after July 1.
- Suffered a hairline fracture in his right hand and missed 29 games, being placed on the DL on August 2...hit .290 (27for-93) with a .495 SLG after he returned from the DL.

**POSTSEASON**: Hit .351 (20-for-57) with 3 2B, 1 3B, 2 HR and 12 RBI in the postseason...his RBI total set a KC postseason record, which he topped with 17 RBI during the 2015 postseason.

- Recorded 3 hits in 3 different postseason games...his 6 multi-hit games during the postseason tied for 3rd-most with Alcides Escobar and Hunter Pence in 2014.
- Scored the tying run in the 12th inning of the 2014 Wild Card Game after reaching on a 1-out triple.

#### 2013

- Earned his 1st Gold Glove and hit .302 (188-for-623) on the season with 34 2B, 17 HR and 79 RBI in 159 games.
- Finished 1st in the AL in multi-hit games (60)...ranked 7th in ML in hits (188) and 9th in AVG (.302).
- Hit .317 with 30 2B, 16 HR and 68 RBI from May 19 through the end of the season...his hit total (156) after May 19 was the highest in the Majors.

#### 2012

 Hit .232 (124-for-535) with 22 2B, 14 HR and 60 RBI, recording a career-high 16 SB.

#### 2011

- Opened the season in Omaha (AAA) and was leading all minor league players in AVG (439) and OBP (.525) when his contract was selected on May 6...spent the remainder of the season in KC and finished 3rd in the AL Rookie of the Year voting (38 points).
- Led all qualifying ML rookies (min. 3.1 PA/game) in AVG (.293), go-ahead RBI (26) and game-winning RBI (13)...led AL rookies in hits (153), runs (66) and multi-hit games (42) while ranking 2nd in RBI (78), doubles (27), total bases (243) and XBH (49) and 3rd in HR (19) and BB (34).
- Named the AL Rookie of the Month twice (July & Sept.).
- Entered 2011 rated as the top prospect in the Royals' system and the "Best Hitter for Average" according to Baseball America...ranked by ESPN.com as the 5th-best prospect in all of baseball and 8th by MLB.com.

#### 2010

 Started at 1B for the U.S. at the XM All-Star Futures Game in Anaheim and went 4-for-5 with 2 RBI and 2 runs scored.

- Represented Team USA at the 2010 Pan American Games Qualifying Tournament...hit .389 with 2 2B, 2 triples, 1 HR and 7 RBI as Team USA finished tied for 3rd and qualified for the 2011 Pan Am Games as well as the 2011 World Cup.
- Split the season between Wilmington (A) and Northwest Arkansas (AA), hitting a combined .338 with 43 2B, 9 3B, 20 HR, 86 RBI and 87 runs scored in 137 games.
- Named an MiLB.com Organization All-Star for KC and earned Mid-Season and Post-Season Carolina League All-Star honors...also named a Baseball America Minor League All-Star.
- Played in the Arizona Fall League following the season and was named to the Rising Stars and All-Prospect Team.

#### 2009

 Split the season between Burlington (A) and Wilmington (A), hitting .241 (91-for-377) with 19 2B, 4 3B, 6 HR, 59 RBI and 40 runs scored in 106 games.

#### 2008

- Made his professional debut with Idaho Falls (R) and hit .364 (4-for-11) with 2 2B, 2 RBI and 2 runs scored in 3 games.
- Rated as the "Best Hitter for Average" in the Royals' system by Baseball America entering the 2009 season.

#### **PERSONAL**

- Goes by the nickname "Papo," which began in his rookie season with Kansas City. "It's a Latin thing," Hosmer said in an article. "It's like saying, 'what's up, dude?' or 'what's up bro?' or something like that. It's just something that's stuck with me."
- Son of Mike and Ileana and has 1 brother, Michael.
- Hosted Step Up to the Plate with Eric Hosmer in 2013 and 2014 to help recruit "bigs" for Big Brothers, Big Sisters.
- Graduated from American Heritage High School (FL), batting .470 with 11 HR, 27 RBI, 49 runs and 14 SB as a senior to earn Player of the Year honors from the South Florida Sun-Sentinel.
- Played in the Aflac All-American High School Baseball Classic in 2007.
- Prior to the 2008 draft, was rated as the high school player with the best power and the prep talent that is closest to the Majors by Baseball America.
- His favorite TV show is Entourage and favorite movie is Ocean's Eleven. His all-time favorite baseball player is Ken Griffey Jr.
- · Cheers for the New York Giants.



						E	RIC	HOS	MEF	R CA	REE	R BA	TTIN	G									
Season	Team	League	AVG	G	AB	R	Н	2B	3B	HR	RBI	BB	S0	SB	CS	OBP	SLG	OPS	PA	НВР	SAC	SF	GIDP
2008	IDF	ROK	.364	3	11	2	4	2	0	0	2	3	2	0	0	.533	.545	1.079	15	1	0	0	0
2009	BUR	A(Full)	.254	79	280	31	71	17	2	5	49	44	68	3	2	.352	.382	.734	327	0	0	3	10
	WIL	A(Adv)	.206	27	97	9	20	2	2	1	10	9	22	0	0	.280	.299	.579	107	1	0	0	1
	2 Teams	Minors	.241	106	377	40	91	19	4	6	59	53	90	3	2	.334	.361	.695	434	1	0	3	11
2010	NWA	AA	.313	50	195	39	61	14	3	13	35	15	27	3	1	.365	.615	.980	211	1	0	0	11
	WIL	A(Adv)	.354	87	325	48	115	29	6	7	51	44	39	11	1	.429	.545	.974	375	2	0	4	12
	2 Teams	Minors	.338	137	520	87	176	43	9	20	86	59	66	14	2	.406	.571	.977	586	3	0	4	23
2011	KC	MLB	.293	128	523	66	153	27	3	19	78	34	82	11	5	.334	.465	.799	563	1	0	5	13
	OMA	AAA	.439	26	98	21	43	5	0	3	15	19	16	3	0	.525	.582	1.107	118	0	0	1	1
2012	KC	MLB	.232	152	535	65	124	22	2	14	60	56	95	16	1	.304	.359	.663	598	2	0	5	10
2013	KC	MLB	.302	159	623	86	188	34	3	17	79	51	100	11	4	.353	.448	.801	680	1	1	4	15
2014	KC	MLB	.270	131	503	54	136	35	1	9	58	35	93	4	2	.318	.398	.716	547	3	0	6	12
	OMA	AAA	.300	2	10	2	3	0	0	1	3	1	3	0	0	.364	.600	.964	11	0	0	0	0
2015	KC	MLB	.297	158	599	98	178	33	5	18	93	61	108	7	3	.363	.459	.822	667	3	1	3	16
2016	KC	MLB	.266	158	605	80	161	24	1	25	104	57	132	5	3	.328	.433	.761	667	1	0	4	18
2017	KC	MLB	.318	162	603	98	192	31	1	25	94	66	104	6	1	.385	.498	.882	671	0	0	2	20
2018	SD	MLB	.253	157	613	72	155	31	2	18	69	62	142	7	4	.322	.398	.720	677	1	0	1	18
2019	SD	MLB	.265	160	619	72	164	29	2	22	99	40	163	0	3	.310	.425	.735	667	3	0	5	12
2020	SD	MLB	.287	38	143	23	41	6	0	9	36	9	28	4	0	.333	.517	.851	156	2	0	2	3
Career	Multiple	MLB	.278	1403	5366	714	1492	272	20	176	770	471	1047	71	26	.336	.435	.771	5893	17	2	37	137
Career	Multiple	Minors	.312	274	1016	152	317	69	13	30	165	135	177	20	4	.393	.494	.887	1164	5	0	8	35



									WII	LD C	ARD												
Season	Team	League	AVG	G	AB	R	Н	2B	3B	HR	RBI	BB	S0	SB	CS	OBP	SLG	OPS	PA	HBP	SAC	SF	GID
2014	KC	MLB	.750	1	4	2	3	0	1	0	1	2	0	0	1	.833	1.250	2.083	6	0	0	0	0
2020	SD	MLB	.167	3	12	1	2	1	0	0	3	1	2	0	0	.214	.250	.464	14	0	0	1	1
Career	Multiple	MLB	.313	4	16	3	5	1	1	0	4	3	2	0	1	.400	.500	.900	20	0	0	1	1
								Di	IVIS	ION:	SERI	ES											
Season	Team	League	AVG	G	AB	R	Н	2B	3B	HR	RBI	BB	S0	SB	CS	OBP	SLG	OPS	PA	HBP	SAC	SF	GID
2014	KC	MLB	.400	3	10	3	4	1	0	2	4	3	4	0	0	.538	1.100	1.638	13	0	0	0	0
2015	KC	MLB	.190	5	21	3	4	0	0	1	5	0	4	0	0	.190	.333	.524	21	0	0	0	0
2020	SD	MLB	.154	3	13	2	2	0	0	1	1	0	3	0	0	.154	.385	.538	13	0	0	0	0
Career	Multiple	MLB	.227	11	44	8	10	1	0	4	10	3	11	0	0	.277	.523	.799	47	0	0	0	0
							C	HAN	/IPIO	NSH	IIP S	ERI	ES										
Season	Team	League	AVG	G	AB	R	Н	2B	3B	HR	RBI	BB	S0	SB	CS	OBP	SLG	OPS	PA	HBP	SAC	SF	GID
2014	KC	MLB	.400	4	15	0	6	0	0	0	3	2	4	0	0	.471	.400	.871	17	0	0	0	0
2015	KC	MLB	.250	6	24	4	6	1	0	0	6	1	6	0	0	.269	.292	.561	26	0	0	1	0
Career	Multiple	MLB	.308	10	39	4	12	1	0	0	9	3	10	0	0	.349	.333	.682	43	0	0	1	0
								V	VOR	LD S	ERII	ES											
Season	Team	League	AVG	G	AB	R	Н	2B	3B	HR	RBI	BB	S0	SB	CS	OBP	SLG	OPS	PA	HBP	SAC	SF	GID
2014	KC	MLB	.250	7	28	3	7	2	0	0	4	2	8	0	0	.300	.321	.621	30	0	0	0	1
2015	KC	MLB	.190	5	21	3	4	1	0	0	6	2	7	_1	0	.240	.238	.478	25	0	0	2	0
Career	Multiple	MLB	.224	12	49	6	11	3	0	0	10	4	15	1	0	.273	.286	.558	55	0	0	2	1
											CON												
Season	Team	League	AVG	G	AB	R	Н	2B	3B	HR	RBI	BB	<b>SO</b>	SB	CS	OBP	SLG	OPS	PA	HBP	SAC	SF	GID
2014	KC	MLB	.351	15	57	8	20	3	1	2	12	9	16	0	1	.439	.544	.983	66	0	0	0	1
2015	KC	MLB	.212	16	66	10	14	2	0	1	17	3	17	1	0	.236	.288	.524	72	0	0	3	0
2020	SD	MLB	.160	6	25	3	4	1	0	1	4	1	5	0	0	.185	.320	.505	27	0	0	1	1
Career	Multiple	MLB	.257	37	148	21	38	6	1	4	33	13	38	1	1	.309	.392	.701	165	0	0	4	2
									AL	.L-S	ΓAR												
Season	Team	League	AVG	G	AB	R	Н	2B	3B	HR	RBI	BB	S0	SB	CS	OBP	SLG	OPS	PA	HBP	SAC	SF	GID
2016	AL	MLB	.667	1	3	1	2	0	0	1	2	0	0	0	0	.667	1.667	2.333	3	0	0	0	0

	CAREER TRANSACTIONS	OPTIONS USED: 0/3
2008	Signed by KC as a first-round selection (third overall) in the First-Year Player Draft, August 15	
2018	Signed by SD as a Major League free agent, February 19	



### JORDAN HUMPHREYS



Height: 6-2 B
Weight: 210 T

Bats: R Throws: R 39 RIGHT-HANDE

PITCHER

Full Name
Date of Birth
Current Residence
2021 Opening Day Age
MLB Service Time
How Obtained
Contract Status

Jordan Humphreys

June 11, 1996 in Crystal Rivers, Florida

Crystal Rivers, Florida

0.000

Claimed off waivers from SF on March 6, 2021

Signed through 2021

#### @itshumpday24

jordanhumphreys97

#### **QUICK HITS**

- Over parts of 4 minor league seasons in the Mets' system from 2015-19, posted a 13-7 record along with a 2.60 ERA, highlighted by a 10-1 record and 1.42 ERA across 11 starts for Single-A Columbia in 2017.
- During Spring Training 2021, was claimed off waivers by SD from SF on March 6 after being claimed by SF from CLE on February 26.

#### **2020 SEASON**

- Began the season as part of NYM's 60-man player pool at their alternate training site before being designated for assignment on July 29...acquired by SF on August 2 in exchange for OF Billy Hamilton, but did not appear in a game for the Giants.
- DFA'd by SF on November 20 before being claimed off waivers by CLE on Nov. 25

#### 2019

- Began the season on the IL recovering from elbow surgery.
- Made two appearances for the GCL Mets while on rehabilitation assignment...pitched 2.0 innings, allowing one earned run and striking out two batters.
- Was honored as a "Rising Star" for his performance in the

#### **ACCOLADES**

Arizona Fall League Rising Star (2019, Scottsdale)

2019 Arizona Fall League...led the Scottsdale Scorpions (AFL) with a 0.77 ERA (1 ER/11.2 IP).

#### 2018

Missed all of 2018 recovering from Tommy John Surgery.

#### 2017

- Won the Mets Sterling Award, symbolic of the Most Valuable Player at Columbia (A).
- Underwent Tommy John Surgery on August 29.

#### 2016

- His 5.31 strikeouts per walk on the season was the best mark among Mets minor league pitchers.
- Allowed just three homers in 75.1 innings (0.36 HR/9).

#### 2015

• Made his professional debut with the GCL Mets...pitched to a 1.54 ERA (2 ER/11.2 innings) over 7 relief appearances.

#### PERSONAL

• Graduated from Crystal River (FL) High School.

						J	ORD	AN	HUI	MPI	HREY	S C	ARE	ER	PIT	CHI	NG								
Season	Team	League	W	L	ERA	G	GS	CG	SHO	SV	IP	Н	R	ER	HR	НВ	BB	S0	WHIP	AVG	AB	WP	GIDP	TBF	NP-S
2015	ROK	MTS	0	0	1.54	7	0	0	0	2	11.2	12	5	2	0	0	1	7	1.11	.255	47	0	1	48	N/A/N/A
	ROK	KNG	3	5	3.76	12	12	0	0	0	69.1	65	35	29	3	3	15	76	1.15	.247	263	1	5	286	N/A/N/A
2016	A(Short)	BRK	0	1	1.50	1	1	0	0	0	6.0	7	1	1	0	0	1	9	1.33	.292	24	0	0	25	N/A/N/A
2017	Α	COL	10	1	1.42	11	11	2	1	0	69.2	41	12	11	2	4	9	80	0.72	.168	244	1	4	257	1004/706
	A+	STL	0	0	4.09	2	2	0	0	0	11.0	17	6	5	1	0	3	3	1.82	.340	50	0	0	53	180/119
2019	ROK	MTS	0	0	4.50	2	2	0	0	0	2.0	2	1	1	0	0	1	2	1.50	.286	7	0	0	8	15/11
Carpor	Minore	Multiple	13	7	2.60	35	28	2	1	2	160.2	1/1/1	60	//0	6	7	30	177	103	227	635	2	10	677	1100/836

	CAREER TRANSACTIONS	OPTIONS USED: 1/3
2015	Signed by NYM as a 18th-round selection in the First-Year Player Draft, July 16	
2020	Acquired by SF from NYM in exchange for OF Billy Hamilton, August 2	
	Claimed off waivers by CLE from SF, November 25	
2021	Claimed off waivers by SF from CLE, February 26	
	Claimed off waivers by SD from SF, March 6	10



Weight: 191

@Chaserton32

chaserton32

Throws: R

**RIGHT-HANDED PITCHER** 

Full Name Date of Birth **Current Residence** 2021 Opening Day Age **MLB Service Time** How Obtained

Contract Status

Chase Lucas Johnson

January 9, 1992 in Fallbrook, California

Fallbrook, California

Signed as a minor league free agent on December 13, 2019

Signed through 2021

### **QUICK HITS**

- Attended Fallbrook High School in San Diego County. Was a 3-year varsity letter winner and was named to the San Diego Union-Tribune All-Academic Team with his 4.05 GPA.
- Was a member of the 2019 Triple-A National Champion Sacramento River Cats. Had a 2.53 ERA (3 ER, 10.2 IP) in 2 postseason appearances (both starts) for SAC.
- Underwent Tommy John surgery in 2017. In 2018, in his 7th appearance since returning from Tommy John surgery, he was hit in the head by a line drive, missing almost 3 weeks with a concussion.
- Attended Cal Poly, San Luis Obispo. Began his college career as a starter but was moved to relief in the final month of his freshman year (2011).

### **2020 SEASON**

 Invited to Major League Spring Training and appeared in 1 game (1.0 IP, H, SO)...did not appear on the Padres' 60-man player pool during the regualr season.

### 2019

- Split the campaign between San Jose (A), Richmond (AA) and Sacramento (AAA), owning a collective 4.69 ERA (42 ER, 80.2 IP) in 37 minor league appearances (5 starts).
- Began the season out of the bullpen with SAC and made 4 appearances for a 9.00 ERA (6 ER, 6.0 IP) before being transferred to RIC.
- In 29 appearances at the Double-A level, Johnson pitched to a 4.05 ERA with 26 BB and 50 SO.
- Posted a 0.59 ERA in his final 5 appearances with RIC before being promoted to SAC.
- Was a member of the 2019 Triple-A National Champion Sacramento River Cats...made his 2nd-career postseason appearance (1st was in 2013 with Single-A Salem-Keizer), and posted a 2.53 ERA (3 ER, 10.2 IP) in 2 appearances (both starts)...he allowed 8 hits with 9 SO and a .211 AVG.

### 2018

- Spent the season with Richmond (AA) and made 18 appearances (all starts) with a 2-5 record and a 3.86 ERA.

### **ACCOLADES**

MiLB.com Organization All-Star (2015, SF)

Baseball America High Class-A All-Star (2015, California League)

California League Mid-Season All-Star (2015, San Jose)

California League Post-Season All-Star (2015, San Jose)

 Missed time after being struck in the head by a line drive on June 13 vs. Portland...had thrown 4.0 scoreless innings in his 7th appearance after returning from Tommy John surgery...sidelined for almost 3 weeks with a concussion.

### 2017

- Appeared in 6 games for Sacramento (AAA), going 0-2 with a 4.35 ERA (5 ER 10.1 IP).
- · Placed on the DL on April 23 and missed the remainder of the season after undergoing Tommy John surgery in April.

### 2016

- Spent the entire campaign with RIC, going 1-4 with a 3.27 ERA in 24 games (7 starts)...went 5-for-5 in save chances.
- Missed more than 2 months after being placed on the DL from June 22-July 27 with right shoulder tendinitis and again from Aug. 10-Sept. 30 with a right forearm strain.
- Added to the Giants' 40-man roster on November 18.

- Spent the majority of the season with San Jose (A), going 8-3 with a 2.43 ERA...led the team in IP (111.0), games started (18), wins (8) and ranked 3rd in SO (111).
- Earned CAL Pitcher of the Week on July 13...was named to CAL Mid-Season and Post-Season All-Star teams as well as a Baseball America High Class-A All-Star.
- During the month of July, posted a 3-0 record with a 1.09 ERA (3 ER, 24.2 IP) and 29 SO in 4 starts...was named California League Pitcher of the Week for July 6-13.
- Went 5-0 with a 0.94 ERA in 8 games (7 starts) for SJ following the All-Star Break.
- Made 3 starts for RIC and posted a 1-1 record with a 5.93 ERA (9 ER, 13.2 IP).

### CHASE JOHNSON



### 2013-2014

• Spent the entirety of the 2014 season with Augusta (A), tossing 110.1 innings and owning a 4.57 ERA in 23 appearances (22 starts)...split 2013 between the AZL Giants (R) and Salem-Keizer (A), going 4-2 in 13 appearances (10 starts) with a 3.88 ERA and a 1.17 WHIP... saw his 1st postseason action with SK, and was saddled with the loss in his 5.0 innings of work in his sole start.

### **PERSONAL**

- Son of Jim and Cathy Johnson, and he has 1 brother, Dane.
- In 2009, Johnson was 1 of only 2 San Diego County players, and the county's only pitcher, to play in the Area Code Games in Long Beach.
- Pitched at Cal Poly San Luis Obispo where he majored in business administration.
- Enjoys surfing, backpacking in the High Sierras and fishing as hobbies.

							CH	AS	E JO	HN:	SON	CAR	EEI	R PI	TCH	IINC	ì								
Season	Team	League	W	L	ERA	G	GS	CG	SHO	SV	IP	Н	R	ER	HR	НВ	BB	S0	WHIP	AVG	AB	WP	GIDP	TBF	NP-S
2013	GIA	ROK	1	0	1.69	3	0	0	0	0	5.1	5	1	1	0	0	1	7	1.13	.263	19	3	2	21	N/A/N/A
	SK	A(Short)	3	2	4.17	10	10	0	0	0	41.0	36	24	19	3	4	12	37	1.17	.240	150	3	7	170	N/A/N/A
2014	AUG	A(Full)	4	7	4.57	23	22	0	0	0	110.1	111	69	56	5	10	40	94	1.37	.260	427	18	13	482	502/296
2015	SJ	A(Adv)	8	3	2.43	20	18	0	0	0	111.0	95	36	30	5	4	34	111	1.16	.235	404	13	12	450	1186/787
	RIC	AA	1	1	5.93	3	3	0	0	0	13.2	16	9	9	0	0	8	18	1.76	.281	57	6	0	66	263/155
2016	RIC	AA	1	4	3.27	24	7	0	0	5	52.1	47	21	19	2	3	18	37	1.24	.242	194	3	4	218	815/504
2017	SAC	AAA	0	2	4.35	6	0	0	0	0	10.1	11	5	5	2	0	0	9	1.06	.268	41	0	1	41	145/95
2018	RIC	AA	2	5	3.86	18	18	0	0	0	58.1	52	31	25	3	2	21	37	1.25	.235	221	11	5	245	900/555
2019	SJ	A(Adv)	0	0	0.00	1	0	0	0	0	3.0	0	0	0	0	0	1	5	0.33	.000	9	0	0	10	46/28
	RIC	AA	0	5	4.05	29	2	0	0	2	60.0	64	33	27	2	2	26	50	1.50	.272	235	19	5	267	989/612
	SAC	AAA	1	2	7.64	7	3	0	0	0	17.2	22	18	15	3	1	15	20	2.09	.310	71	3	3	88	353/214
Career	Multiple	Minors	21	31	3.84	144	83	0	0	7	483.0	459	247	206	25	26	176	425	1.31	.251	1828	79	52	2058	5199/3246

	CAREER TRANSACTIONS	OPTIONS USED: 2/3
2013	Signed by SF as a third-round selection in the First-Year Player Draft, June 18	
2019	Signed by SD as a minor league free agent, December 13	



Weight: 204

@Flowbro33

piercej58

Throws: R

**PITCHER** 

Date of Birth **Current Residence** 2021 Opening Day Age

Full Name

MLB Service Time MLB Debut How Obtained

**Contract Status** 

Pierce William Johnson

May 10, 1991 in Denver, Colorado

Arvada, Colorado

May 19, 2017 vs. MIL (with CHC)

Signed as a Major League free agent on December 23, 2019

Signed through 2021 (club option for 2022)

### **QUICK HITS**

- In the 1st postseason action of his big league career in 2020, became the 3rd Padre to pitch in 5-ormore consecutive postseason games, joining Brian Boehringer (5 games in '98) and Trevor Hoffman (7 games spanning '96 and '98; 5 of which were in '98).
- In '20, his curve had a 48.1 % whiff rate, and his overall 40.0 % whiff rate ranked in the 97th percentile among all ML pitchers.
- The 95.5 avg. mph on his four seamer ranked in the 90th percentile, while his curve had a 2,969 rpm spin rate, ranking in the 96th percentile.
- Played for the Hanshin Tigers of Nippon Professional Baseball in Japan in 2019, ranking 2nd among Central League relievers in ERA (1.38), SO (91) and holds (40).
- Pierce's father, Don Johnson, served as the Padres vice president of marketing from 1992-1998.

### 2020 SEASON

- His 24 appearances tied with Craig Stammen for the most on the SD staff.
- His 1,38 ERA and ,163 opponent AVG at home ranked 3rd among all ML pitchers who made 15+ appearances in their home parks.
- Allowed no earned runs 21 of his 24 total outings...4 of his 6 earned runs came in a single outing (Aug. 15 @ ARI).
- After the 4-run outing, allowed just 7 hits (.171 AVG) and 1 earned run (0.71 ERA) in his final 16 regular season outings (12.2 IP) from Aug. 17 on.
- · Posted the 4th-longest scorless inning streak out of the Padres pen in '20 with 7.1 scoreless IP across 19 outings from Aug. 17-Sept.10
- · Had reverse splits, with his .087 AVG (2-23) to LHH ranking T-11th among all ML pitchers and 7th in the NL (min. 25 batters faced).
- Relied on 3 pitches: curve (54.2%), sinker (43.2 %) and four seamer (2.6%).
- His curve had a 48.1 % whiff rate, and his overall 40.0% whiff rate ranked in the 97th percentile among all ML pitchers.

- The 95.5 avg. mph on his four seamer ranked in the 90th percentile, while his curve had a 2,969 rpm spin rate, ranking in the 96th percentile.
- Allowed just 1 earned run in his 5 regular season outings vs. LAD (1.80 ERA, .211 opp. AVG).

POSTSEASON: In the 1st postseason action of his career, appeared in the 1st 5 of the Padres' 6 postseason games... he allowed no runs on just 2 hits while striking out 7 of the 15 batters he faced in his first 4 appearances...allowed 2 runs on 1 hit and 1 BB in Game 2 of the NLDS vs. LAD...he became the 3rd Padre to pitch in 5-or-more consecutive postseason games, joining Brian Boehringer (5 games in 1998) and Trevor Hoffman (7 games spanning 1996 and 1998; 5 of which were in 1998).

### 2019

- Played for the Hanshin Tigers of Nippon Professional Baseball in Japan, posting a career-best 1.38 ERA (9 ER, 58.2 IP) in 58 appearances with 91 SO against 13 BB.
- Ranked 2nd among Central League relievers in ERA (1.38), SO (91) and holds (40).
- Surrendered just 2 HR to the 224 batters he faced and just 5.2 hits/9 IP.
- In his 8th season as a professional, set a career-best with a 0.80 WHIP.

- Made his 1st-career Opening Day roster, and in 5 stints with SF, posted a 5.56 ERA (27 ER, 43.2 IP) in 37 appearances.
- · Earned his 1st ML win April 30, 2018 vs. SD, tossing a scoreless 9th.
- Went 3-2 with a 5.83 ERA in 23 games before being optioned to Sacramento (AAA) on June 4 to clear a spot for Madison Bumgarner, who was reinstated from the DL.
- Recalled from SAC for 1 game on June 15 and was optioned following the game...recalled from SAC for the 5th and final time on September 3.
- Appeared in 17 games at the Triple-A level, posting a 3.57 ERA and going 4-for-4 in save opportunities.

### PIERCE **Johnson**





### 2017

- Posted a 3-2 record with a 4.31 ERA (26 ER, 54.1 IP) in 43 games (1 start) for Iowa (AAA), converting 9 of his 11 save chances.
- Struck out 74 batters in 54.1 IP with 27 BB.
- Made his ML debut on May 19 vs. MIL for the Cubs (allowed 2 unearned runs in a 6th inning that was interrupted by a 1:59 rain delay).
- Designated for assignment by CHC on Sept. 13 and claimed off waivers by SF on Sept. 20.

### 2016

- Went 4-6 with a 6.14 ERA in 22 games (11 starts) for Iowa (AAA), though injuries plagued him throughout the season.
- In his 1st start of the season on April 11 vs. New Orleans, was struck in his pitching arm after tossing 3.0 scoreless IP...spent 10 days on the DL before he was activated on April 21 at New Orleans.
- Suffered a lat strain on May 2 at Nashville and landed on the DL the following day...activated on June 13 and went back on the DL when he exited his June 19 start at Memphis with a blister.
- Transitioned to the bullpen on July 26 and went on to go 3-0 with a 3.22 ERA in 11 outings.

### 2012-2015

• Entered the **2015** season ranked as the Cubs 9th-best prospect by *Baseball America*...after missing most of the 1st half of the season with a back strain, posted a 6-2 record with a 2.08 ERA in 16 starts with Tennessee (AA)... made his 1st appearance at the Double-A level in **2014**, starting 17 games for Tennessee (AA) with a 5-4 record and a 2.55 ERA...made 2 starts with Kane County (A) after returning from the disabled list in June...in **2013**, made 23 appearances between KC and Daytona (A), going 11-6 with a 2.74 ERA...earned Cubs Pitcher of the Month honors for August after going 3-0 with a 1.02 ERA in 4 games...made his professional debut in **2012**, starting 6 games between Mesa (R) and Boise (A).

### **PERSONAL**

- Pierce's father, Don Johnson, served as the Padres vice president of marketing from 1992-1998. Pierce and his sister would roller blade up and down the ramps of Jack Murphy Stadium while Don was working.
- Graduated from Faith Christian Academy in Arvada, Colorado.
- Attended Missouri State University where he set the school's single-season record with 119 strikeouts (2nd in conference) and ranked 3rd in the Missouri Valley Conference in ERA (2.53) in 2012.
- Theo Epstein, who was an intern in the Padres office when Don was working, went on to draft Johnson in the 1st round for the Cubs in 2012 out of Missouri State.

# PIERCE JOHNSON

							PIE	RC	E JO	HN:	SON	CAR	EE	R PI	TCH	IIN	ì								
Season	Team	League	W	L	ERA	G	GS	CG	SHO	SV	IP	Н	R	ER	HR	НВ	BB	SO	WHIP	AVG	AB	WP	GIDP	TBF	NP-S
2012	CUB	ROK	0	0	0.00	2	2	0	0	0	3.0	4	0	0	0	0	0	2	1.33	.364	11	0	1	11	N/A/N/A
	BOI	A(Short)	0	0	4.50	4	4	0	0	0	8.0	10	5	4	0	0	3	12	1.63	.323	31	2	0	34	N/A/N/A
	2 Teams	Minors	0	0	3.27	6	6	0	0	0	11.0	14	5	4	0	0	3	14	1.55	.333	42	2	1	45	N/A/N/A
2013	KC	A(Full)	5	5	3.10	13	13	0	0	0	69.2	68	29	24	4	5	22	74	1.29	.255	267	3	9	296	91/60
	DAY	A(Adv)	6	1	2.22	10	8	0	0	0	48.2	41	12	12	1	4	21	50	1.27	.240	171	1	5	196	N/A/N/A
	2 Teams	Minors	11	6	2.74	23	21	0	0	0	118.1	109	41	36	5	9	43	124	1.28	.249	438	4	14	492	91/60
2014	TNS	AA	5	4	2.55	18	17	0	0	0	91.2	60	27	26	8	5	54	91	1.24	.194	309	3	6	373	1461/871
	KC	A(Full)	0	1	2.45	2	2	0	0	0	11.0	4	3	3	1	1	3	8	0.64	.118	34	1	1	39	N/A/N/A
	2 Teams	Minors	5	5	2.54	20	19	0	0	0	102.2	64	30	29	9	6	57	99	1.18	.187	343	4	7	412	1461/871
2015	TNS	AA	6	2	2.08	16	16	1	0	0	95.0	76	24	22	4	4	32	72	1.14	.223	341	2	5	383	1438/908
2016	IOW	AAA	4	6	6.14	22	11	0	0	0	63.0	60	44	43	8	5	43	75	1.63	.256	234	3	3	288	1179/721
2017	CHC	MLB	0	0	0.00	1	0	0	0	0	1.0	2	2	0	0	0	1	2	3.00	.333	6	0	0	7	29/16
	IOW	AAA	3	2	4.31	43	1	0	0	9	54.1	52	26	26	3	4	27	74	1.45	.257	202	4	6	234	923/579
2018	SF	MLB	3	2	5.56	37	0	0	0	0	43.2	38	27	27	5	0	22	36	1.37	.236	161	1	3	186	816/501
	SAC	AAA	0	0	3.57	17	0	0	0	4	22.2	15	10	9	1	0	10	30	1.10	.183	82	2	2	92	368/236
2020	SD	MLB	3	1	2.70	24	0	0	0	0	20.0	15	7	6	2	0	9	27	1.20	.214	70	1	2	80	310/199
Career	Multiple	MLB	6	3	4.59	62	0	0	0	0	64.2	55	36	33	7	0	32	65	1.35	.232	237	2	5	273	1155/716
Career	Multiple	Minors	29	21	3.26	147	74	1	0	13	467.0	390	180	169	30	28	215	488	1.30	.232	1682	21	38	1946	5460/3375

										V	VILD	CAI	RD													
Season	Team	League	W	L	ERA	G	GS	CG	SHO	SV	IP	Н	R	ER	HR	НВ	BB	S0	WHIP	AVG	AB	WP	GIDP	TBF	NP-S	
2020	SD	MLB	0	0	0.00	3	0	0	0	0	2.1	2	0	0	0	1	1	5	1.29	.222	9	0	0	11	39/25	

										DIVI	ISIOI	N SE	RII	ES											
Season	Team	League	W	L	ERA	G	GS	CG	SH0	SV	IP	Н	R	ER	HR	НВ	BB	SO	WHIP	AVG	AB	WP	GIDP	TBF	NP-S
2020	SD	MLB	0	0	10.80	2	0	0	0	0	1.2	1	2	2	0	0	1	2	1.20	.167	6	0	0	7	29/15

								P	OST	SEA	ISON	ı (Cı	IMC	BINI	ED)										
Season	Team	League	W	L	ERA	G	GS	CG	SHO	SV	IP	Н	R	ER	HR	НВ	BB	SO	WHIP	AVG	AB	WP	GIDP	TBF	NP-S
2020	SD	MLB	0	0	4.50	5	0	0	0	0	4.0	3	2	2	0	1	2	7	1.25	.200	15	0	0	18	68/40

	CAREER TRANSACTIONS	OPTIONS USED: 3/3
2012	Signed by CHC as a Compensation A selection in the First-Year Player Draft, June 19	
2017	Claimed off waivers by SF from CHC, September 20	
2019	Signed by SD as a Major League free agent, December 23	



### GOSUKE KATOH



Height: 6-2 Weight: 200 Bats: L Throws: R

🎧 GOHS-kay KAH-toh

gosukekatoh

75
INFIELDER

Full Name
Date of Birth
Current Residence
2021 Opening Day Age
MLB Service Time
How Obtained
Contract Status

Gosuke John Katoh

October 8, 1994 in Mountain View, California

Poway, California

20

0.000

Signed as a minor league free agent, November 16, 2020

Signed through 2021

### **QUICK HITS**

- The Poway native saw time at the Triple-A level for the 1st time in his career in 2019, hitting .279 with 11 home runs, 10 doubles and 39 RBI in 83 games for Scranton/ Wilkes-Barre in the Yankees organization.
- Graduated in 2013 from Rancho Bernardo High School, where he was named Palomar League's Player of the Year after hitting .468 with 9 home runs and 31 RBI.

### 2020 SEASON

• Was not a part of the Marlins' 60-man player pool in 2020.

### 2019

 Split the campaign between Trenton (AA) and Scranton/ Wilkes-Barre (AAA) of the NYY system...it marked the 1st time he reached the Triple-A level, hitting .279 with 11 HR, 10 2B and 39 RBI in 83 games for the RoughRiders.

### 2018

- Spent the entire season with TRN...his 62 walks were 2ndmost in the Eastern League.
- Hit .229 (99-for-143) with 5 HR, 27 2B, 2 3B, and 35 RBI.

### 2017

 Spent all of 2017 with Tampa (A), batting .293 with 20 2B, 3 3B, 6 HR and 43 RBI while drawing 40 walks.

### 2016

 In 65 games for Charleston (A), hit .229 with 14 2B, 3 3B, 1 HR and 25 RBI.

### 2015

 Split the season between CSC and Pulaski (R)...was 4th among qualifying batters in the Appalachian League with a .426 OBP for PUL.

### **ACCOLADES**

Appalachian League Post-Season All-Star (Pulaski, 2015)

Gulf Coast League Post-Season All-Star (GCL Yankees, 2013)

Topps Short-Season/Rookie All-Star (Gulf Coast League, 2013)

### 2014

- Ranked 2nd in the South Atlantic League in walks with a career-high 71.
- Stole 20 bases in 30 attempts (66.7%).

### 2013

- Named to the GCL Postseason All-Star Team after he led all Yankees minor league hitters in AVG (.310)...tied for the GCL lead in HR (6) and ranked second in SLG (.522) and XBH (22).
- Following the season, was tabbed by *Baseball America* as the No. 10 prospect in the Yankees organization.

### **PERSONAL**

- Born in California but spent 3 years as a youth in Japan when his father worked for Sony...moved from Japan to the United States in 2000, which happened to coincide with Ichiro Suzuki's arrival to play in the Major Leagues.
- The Yankees selected Katoh in the 2nd round of the 2013 draft. By then, Ichiro played for the Yankees. Shortly after the draft, the Yanks were on a road trip in Anaheim, where Katoh took batting practice with the team and established a bond with Ichiro. He's spent a week in Japan for offseason workouts with his hero, returning each year.

# GOSUKE KATOH

						G	DSUI	KE K	ATO	H C	AREE	R B	ATTI	NG									
Season	Team	League	AVG	G	AB	R	Н	2B	3B	HR	RBI	BB	S0	SB	CS	OBP	SLG	OPS	PA	HBP	SAC	SF	GIDP
2013	YAN	ROK	.310	50	184	28	57	11	5	6	25	27	44	4	2	.402	.522	.924	215	2	1	1	2
2014	CSC	A(Full)	.222	121	383	58	85	19	6	3	37	71	142	20	10	.345	.326	.671	465	3	4	4	7
2015	PUL	ROK	.287	59	202	31	58	9	1	5	22	49	61	9	0	.426	.416	.842	254	0	3	0	7
	CSC	A(Full)	.161	39	124	7	20	2	0	1	9	18	50	8	2	.264	.202	.466	149	0	5	2	1
2016	CSC	A(Full)	.229	65	218	30	50	14	3	1	25	26	66	6	1	.320	.335	.655	253	4	3	2	1
2017	TAM	A(Adv)	.293	84	300	44	88	20	3	6	43	40	72	11	7	.376	.440	.816	346	1	3	2	3
2018	TRN	AA	.229	118	433	55	99	27	2	5	35	62	123	11	6	.327	.335	.662	503	3	2	3	5
2019	TRN	AA	.237	30	97	11	23	3	1	0	7	10	28	3	1	.306	.289	.594	108	0	0	1	0
	SWB	AAA	.279	83	262	45	73	10	0	11	39	42	82	8	4	.382	.443	.825	307	2	1	0	2
Caroor	Multiple	Minore	251	640	2202	200	552	115	21	20	2/12	245	660	90	22	25/	27/	720	2600	15	22	15	20

	CAREER TRANSACTIONS	OPTIONS USED: 0/3
2013	Signed by NYY as a second-round selection in the First-Year Player Draft, June 20	
2019	Signed by MIA as a minor league free agent, December 18	
2020	Signed by SD as a minor league free agent, November 16	



### KEONE KELA



Height: 6-1 Weight: 225 Bats: R Throws: R

key-OH-nee KELL-uh

o keonekela35

@keonekela35

27
IGHT-HANDE
PITCHER

Full Name
Date of Birth
Current Residence
2021 Opening Day Age
MLB Service Time
MLB Debut
How Obtained
Contract Status

Keone Cole Kela April 16, 1993 in I Dallas, Texas

April 16, 1993 in Los Angeles, California

27

6.000

April 7, 2015 vs. OAK (with TEX)

Signed as a Major League free agent on February 18, 2021

Signed through 2021

### **QUICK HITS**

- Converted 24 of 25 save opportunities for TEX in 2018 before being acquired by PIT at the trade deadline, and he was scored upon just twice in his 16 appearances as a member of the Pirates to finish the season.
- Posted a career-best 2.12 ERA (7 ER, 29.2 IP) with a .178 opponent AVG (19-for-107) across 39 appearances for PIT in 2019.

### 2020 SEASON

 Made just 3 appearances for PIT, allowing 1 run in 2.0 IP in a campaign that was shorted due to a forearm injury.

### 2019

- Posted a career-best 2.12 ERA (7 ER, 29.2 IP) with a .179 opponent AVG (19-for-107) across 39 appearances.
- Was a member of a ML Opening Day roster for a 4th time—his 1st with PIT (was with TEX in 2015-16 and 2018).
- Retired all 3 CIN batters he faced on April 5 while making his 200th career appearance.
- Ejected for his part in on-field skirmish on April 7 vs. CIN
- Was scored upon in 5 of his first 8 appearances thru April 16 (6 ER, 6.2 IP - 8.10 ERA).
- Left the game on May 4 with right shoulder discomfort after facing 1 batter...placed on the 10-day IL on May 8 with right shoulder inflammation...made 1 rehab app with Indianapolis (AAA) on May 25 at Columbus and gave up 3 runs in 1.0 IP while starting a game for the 1st time as a pro...recalled from rehab on May 31 and was shut down from throwing for 10 days...transferred to the 60-day IL on June 15...made 3 more rehab app. (2 ER, 2.1 IP, 6 SO) before being recalled and reinstated from the IL on July 22.
- Suspended 2 games for violation of his Player's Contract; served suspension on July 22-23 and was reinstated from suspended list on July 24.
- Pitched a scoreless inning on July 24 vs. STL his 1st big league game since May 4.
- Suspended 10 games by MLB for his involvement in altercation in CIN on July 30; served the suspension from Aug. 3-13.

- Picked up his second win in PIT's walkoff victory on Aug. 16 vs. CHC.
- Made 13 straight scoreless outings with the Pirates from Apr. 21 thru Aug. 19 (12.0 IP) and posted a 0.39 ERA (1 ER, 23.0 IP) in his final 24 big league appearances.
- Picked up his only save on Sept. 25 vs. CHC his first since pitching with TEX on July 29, 2018.
- Gave up just 1 run in 18 games (18.0 IP) and whiffed 22 batters after returning from the IL on July 24.
- Held RHH to a .164 AVG (11-for-67).

### 2018

- Went 3-4 with 24 saves and a 3.29 ERA (19 ER, 52.0 IP) in 54 games between TEX and PIT.
- Held RHH to a .147 (16-for-109) AVG.
- Converted 24 of his 25 save opportunities with TEX.
- Heading into July 30, he ranked 2nd in the Majors in save % (95.8) behind NYY Aroldis Chapman (27-for-28, 96.4%).
- Was charged with a blown save on July 24 vs. OAK, ending a stretch of 23 straight saves converted to open the campaign...it was the longest season-opening streak in Texas history...his blown save on July 24 also ended an overall 25-game saves streak, T-2nd-longest in TEX history behind Joe Nathan (31 from April 15 to Sept. 12, 2012) and John Wetteland (25 from July 25, 1997 to May 20, 1998).
- Acquired by PIT on July 31...was scored upon just once in his first 13 NL appearances thru Aug. 31 (1 ER. 13.0 IP).
- Charged with 4 runs in 0.1 IP on Sept. 1 at ATL and suffered a blown save and loss; entered game with a 3-1 lead in the 8th.

- Finished 1st among all relievers in opponent AVG (.135) and 7th in opponent OPS (.479).
- Had two separate stints on the IL (June 30 to July 19 and Aug. 5 to Sept. 11) with right shoulder soreness.
- Began season with Round Rock (AAA) before being recalled on Apr. 17...did not allow a hit in his first 16 at-bats to opposing hitters to start the season.

### KEONE **KELA**

- Recorded a 12.2 scoreless innings streak over 13 games from June 10 to Aug. 3...opponents went 4-for-42 (.095) with 1 XBH in that span.
- Posted a 1.75 ERA (5 ER, 25.2 IP) in his final 26 outings beginning with the action on May 19.
- Converted 2 of his 3 save chances (May 21 at DET and Sept. 21 at SEA).
- Matched a career high with 4 strikeouts (all consecutive) while earning the win in comeback victory on June 10 at WSH.
- Limited RHH to a .113 AVG (9-for-30), the lowest mark in the Majors among relievers with 80-plus at bats against.
- Recorded a 0.905 WHIP; the lowest by a TEX reliever with 35.0-plus innings since Joe Nathan's 0.897 mark in 2013.

### 2016

- Missed nearly 3 months following elbow surgery in April.
- Ranked 11th among AL relievers (min. 30.0 IP) and led all TEX relievers with 11.91 SO/9.0 IP.
- Went 1-0 with a 7.11 ERA (5 ER, 6.1 IP) in 7 appearances prior to being placed on the IL (April 20-July 14)... had surgery to remove a bone spur on his right elbow performed by Rangers team physician Dr. Keith Meister on April 22...was transferred to the 60-day injured list on April 25.
- Rejoined the Rangers following the All-Star break and struck out 3 of the 4 batters he faced in a scoreless inning on July 16 at CHC...did not allow a run in 11 of his final 13 regular season games.

**POSTSEASON**: Tossed 1.2 scoreless innings in Game Three of the Division Series vs. Toronto.

### 2015

- Was a member of Texas' Opening Day roster after making the team as a non-roster invitee..had 2 separate stints with the Rangers (Opening Day to July 31 and Aug. 11 thru the end of the season).
- T-2nd among AL relief leaders in wins (7) and averaged 10.14 SO/9.0 IP.

- His 68 appearances were 4th-most by a rookie in Rangers history behind Mitch Williams (80 in 1986), Kenny Rogers (73 in 1989) and Neftali Feliz (70 in 2010).
- Finished T-3rd among AL rookies in games and T-5th in wins; also finished 3rd among AL rookie relievers in strikeouts.
- Made big League debut on April 7 at OAK and tossed a scoreless 7th inning...earned 1st career win on May 2 vs. OAK with a scoreless 10th inning...recorded 1st ML save with 1.0 scoreless inning on June 17 at LAD...did not allow a run in 19 games (16.2 IP) during his 2nd stint with TEX between Aug. 11 and Oct. 3.

**POSTSEASON**: Made 4 appearances during the ALDS against the Blue Jays (1 ER, 3.0 IP) and earned the win in Game 2 at TOR.

### 2012-14

- Split the 2014 campaign between Frisco (AA) and Myrtle Beach (A), going a combined 2-2 with a 2.02 ERA (11 ER, 49.0 IP) with 68 strikeouts and a .176 opponent AVG.
- Split his first full professional season in 2013 between Spokane (A), Hickory (A) and the Rookie-Level Arizona League Rangers, going a combined 5-4 with a 3.46 ERA (15 ER, 39.0 IP).
- Made his professional debut with the AZL Rangers (R) in **2012**, going 0-1 with a 1.59 ERA (2 ER, 11.1 IP).

### **PERSONAL**

- Wife's name is Capri...the couple has 2 children: son Kai and daughter, Khari.
- Born in Los Angeles but is of Hawaiian heritage (his father is from Hawaii).
- Traveled to China during the 2017-18 offseason and hosted 5 camps in Najing and Wuxi at the MLB Development Centers.
- Went 2-2 with a 2.07 ERA and two saves in 13 appearances (four starts) for Everett (WA) Community College in 2012... was a fire science major at Everett.

### KEONE KELA

Team

RAN

League

W

ERA G

Signed by SD as a Major League free agent, February 18

GS CG SHO

Season

2012

2020



NP-S N/A/N/A

2013	RAN	ROK	2	0	7.36	3	0	0	0	0	3.2	8	3	3	0	1	3	6	3.00	.421	19	1	0	23	N/A/N/A
	SP0	A(Short)	1	2	3.78	12	0	0	0	2	16.2	17	8	7	1	3	6	26	1.38	.250	68	3	1	78	N/A/N/A
	HIC	A(Full)	2	2	2.41	12	0	0	0	1	18.2	18	6	5	0	2	6	20	1.29	.250	72	3	1	81	53/27
2014	MB	A(Adv)	0	1	2.61	8	0	0	0	5	10.1	9	3	3	0	0	4	13	1.26	.225	40	3	1	44	28/18
	FRI	AA	2	1	1.86	36	0	0	0	5	38.2	22	14	8	1	2	27	55	1.27	.162	136	4	1	166	694/426
2015	FRI	AA	1	0	0.00	2	0	0	0	0	2.0	1	0	0	0	0	0	2	0.50	.143	7	0	0	7	19/15
	TEX	MLB	7	5	2.39	68	0	0	0	1	60.1	52	18	16	4	0	18	68	1.16	.232	224	6	8	243	1031/670
2016	FRI	AA	0	0	0.00	3	0	0	0	0	3.0	1	0	0	0	1	0	4	0.33	.083	12	2	0	14	47/34
	RR	AAA	0	0	0.00	1	0	0	0	0	1.0	1	0	0	0	0	0	3	1.00	.250	4	0	0	4	18/13
	TEX	MLB	5	1	6.09	35	0	0	0	0	34.0	30	23	23	6	3	17	45	1.38	.236	127	2	4	150	632/390
2017	RR	AAA	0	0	2.25	4	0	0	0	1	4.0	5	1	1	0	0	1	8	1.50	.294	17	0	0	18	79/53
	TEX	MLB	4	1	2.79	39	0	0	0	2	38.2	18	12	12	4	1	17	51	0.91	.135	133	1	0	151	614/376
2018	TEX	MLB	3	3	3.44	38	0	0	0	24	36.2	28	14	14	3	0	14	44	1.15	.206	136	4	1	152	629/393
	PIT	MLB	0	1	2.93	16	0	0	0	0	15.1	10	5	5	2	0	5	22	0.98	.182	55	2	0	60	230/152
	2 Teams		3	4	3.29	54	0	0	0	24	52.0	38	19	19	5	0	19	66	1.10	.199	191	6	1	212	859/545
2019	IND	AAA	0	0	13.50	4	1	0	0	0	3.1	5	5	5	2	0	1	7	1.80	.333	15	0	0	16	63/38
	PIT	MLB	2	0	2.12	32	0	0	0	1	29.2	19	7	7	3	1	11	33	1.01	.178	107	1	1	119	504/320
2020	PIT	MLB	0	0	4.50	3	0	0	0	0	2.0	3	1	1	1	0	1	3	2.00	.333	9	0	0	10	55/34
Career	Multiple	MLB	21	11	3.24	231	0	0	0	28	216.2	160	80	78	23	5	83	266	1.12	.202	791	16	14	885	3695/2335
Career	Multiple	Minors	8	7	2.72	94	1	0	0	14	112.2	91	44	34	4	10	52	159	1.27	.213	428	16	4	494	1001/624
										DIV	ISIOI	N SE	RIE	S											
Season	Team	League	W	L	ERA	G	GS	CG	SHO	SV	IP	Н	R	ER	HR	НВ	BB	S0	WHIP	AVG	AB	WP	GIDP	TBF	NP-S
2015	TEX	MLB	1	0	3.00	3	0	0	0	0	3.0	1	1	1	1	0	2	2	1.00	.111	9	0	1	11	41/22
2016	TEX	MLB	0	0	0.00	1	0	0	0	0	1.2	0	0	0	0	0	0	1	0.00	.000	5	0	0	5	17/10
Career	Multiple	MLB	1	0	1.93	4	0	0	0	0	4.2	1	1	1	1	0	2	3	0.64	.071	14	0	1	16	58/32
								P	OST	SE	ASON	I (C	DMI	BINI	ED)										
Season	Team	League	W	L	ERA	G	GS	CG	SHO	SV	IP	Н	R	ER	HR	НВ	BB	S0	WHIP	AVG	AB	WP	GIDP	TBF	NP-S
2015	TEX	MLB	1	0	3.00	3	0	0	0	0	3.0	1	1	1	1	0	2	2	1.00	.111	9	0	1	11	41/22
2016	TEX	MLB	0	0	0.00	1	0	0	0	0	1.2	0	0	0	0	0	0	1	0.00	.000	5	0	0	5	17/10
Career	Multiple	MLB	1	0	1.93	4	0	0	0	0	4.2	1	1	1	1	0	2	3	0.64	.071	14	0	1	16	58/32
	C	AREER 1	TD A	NC	ACTI	O N C															ΛÞ	TIC	NE	Hee	D: 0/3
																					Ur	ти	мэ	USE	D. U/3
201	8 Ac	quired by	PIT f	rom	TEX in	exch	ange	for	Taylor	Hea	rn and	a PT	BNL	(Sheı	rten <i>F</i>	lpost	tel), J	uly 3	1						

**KEONE KELA CAREER PITCHING** 

ER HR HB BB

SO WHIP AVG

AB

WP GIDP TBF

IP

11.1



> HA-sung

hhh 07

### HA-SEONG **KIM**

7
INFIELDE

Full Name
Date of Birth
Current Residence
2021 Opening Day Age
MLB Service Time
How Obtained

Ha-Seong Kim

October 17, 1995 in Bucheon, South Korea

Bucheon, South Korea

25

0.000

Signed as an international free agent on December 31, 2021

Signed through 2024 (mutual option for 2025)

### QUICK HITS

- Was officially posted by the KBO's Kiwoom Heroes on December 7, 2020. Signed a 4-year contract with the Padres on December 31, 2020, becoming the Padres' 1st Korean-born position player.
- Entered 2021 rated as the No. 78 prospect in all of baseball by Baseball America and No. 86 by ESPN. Baseball America also ranked Kim as the Padres' No. 5 overall prospect and their 2nd-highest ranked infield prospect, behind just SS C.J. Abrams.
- Earned the KBO Golden Glove Award at shortstop in both 2018 and 2019. Entering MLB, he has played all four infield positions during his career (776 at SS, 106 at 3B, 6 at 2B, 1 at 1B).
- Posted career highs in home runs (30) and OPS (.921) over 138 games in 2020 with the Heroes.
- In his last two season (2019-20), he's hit .307 (329-for-1,073) with 39 home runs, and he's swiped 56 bases in 62 tries in that time for a 90% clip.
- Has averaged more than 20 homers and steals the last 6 seasons and is coming off his 1st year with more walks than strikeouts (75 BB/68 SO).
- Originally selected by the Nexen Heroes in the 3rd round of the 2014 KBO Draft from Yatap High School in Seongnam.

### 2020 SEASON

- Played 138 games with the Kiwoom Heroes of the Korean Baseball Organization (KBO), appearing in 96 games at shortstop and 55 games at third base.
- Hit .306 (163-for-533) with a career-high 30 HR, .397 OBP, .921 OPS, 24 2B, 109 RBI, 23 SB, 111 runs scored and 75 walks to just 68 strikeouts.
- Led his club in HR, RBI and runs scored, and among all KBO players, Kim ranked 3rd in runs scored, 5th in stolen bases, 6th in walks, 8th in total bases (279), 9th in RBI, 10th in HR, 11th in hits and OPS, 12th in AVG and 13th in SLG (.523).
- His walk-to-strikeout rate in 2020 in the KBO, more than double his first full season in 2015, when he walked 56 times and struck out 115 times.
- At 25, he was the youngest player among the top 10 home-

### ACCOLADES

KBO Golden Glove Award (SS, 2018 & 2019)

run hitters in the KBO in 2020...Mel Rojas Jr. led with 47 HR, and former MLB players Preston Tucker (32), Jamie Romak (32) and Aaron Altherr (31) finished ahead of Kim, who ranked 9th in the league.

- Prior to his posting, was ranked by FanGraphs as their No.
   8 highest rated free agent in 2021.
- Was officially posted by the KBO's Kiwoom Heroes on December 7, 2020...Signed his 4-year contract with the Padres on December 31, 2020.
- Entering 2021, ranked by Baseball America as the Padres' No. 5 overall prospect and their 2nd-highest ranked infield prospect (behind C.J. Abrams).

### 2019

- In his 6th season with the Kiwoom Heroes (previously named Nexen, after the naming rights were sold to Kiwoom Securities), he batted a career-high .307 (166-for-540) with 38 2B, 2 3B and 19 HR in 139 games.
- Swiped a career-high 33 bases and was caught stealing just four times...also set career highs in hits, doubles and run scored.
- Earned his 2nd KBO Gold Glove award in as many years at shortstop...played in 105 games (with 100 games started)and logged 846.0 innings at shortstop in 2019 with 15 errors, 62 double plays turned and a .967 fielding percentage...also played in 36 games at 3B (28 starts).

- Earned his 1st-career KBO Gold Glove award at SS for the Nexen Heroes, playing in 126 games (124 starts) at short with a .979 fielding percentage.
- Hit .288 on the season in 129 games (147-for-511) with a .358 OBP, .474 SLG and .832 OPS...but he also hit in a career-high 16 double plays.

# HA-SEONG KIM





### 2014-17

 Hit .302 in 141 games with the Nexen Heroes in the KBO in 2017, logging a career-high 114 RBI...posted a .889 OPS, which is the 2nd highest mark behind just his .921 OPS in 2020...in 2016, logged a career-high 7 triples in a career-high 144 games played...also swiped 28 bags, 2nd most in a season in his career behind his 33 SB in 2019... was caught stealing 15 times, the most in a season...in his first full professional season in 2015, was fanned the most times in a season (115 strikeouts), and he slashed .290/.362/.489 in 140 games played...in 2014, in his rookie campaign with the Nexen Heroes, he hit just 188 (9-for-48) with 2 2B, 1 3B, 2 HR, 8 BB, 7 RBI and 4 SB...originally selected by the Heroes in the 3rd round of the 2014 KBO Draft from Yatap High School in Seongnam.

### **PERSONAL**

- In his introductory interview on January 5, 2021, Kim said, "The main reason I joined the Padres is the Padres are not only a contender, but the Padres will become a World Series champion this year. I want to be part of a winning team. That's why I joined the Padres."
- In 2019, played in the WBSC Premier12 (World Baseball Softball Confederation) at which Team Korea won silver and qualified for the Tokyo Olympic Games...Kim and OF Jung-hoo Lee were Korea's representatives on the All-World Team named after the tournament.
- · Attended Yatap High School in Seongnam, from which he was drafted by the Nexen Heroes in 2014.
- Respects Chan Ho Park, who gave Kim advice about playing in the United States for the first time.

						H.	A-SE	ONG	KII	A CA	REE	R B	ATTI	NG									
Season	Team	League	AVG	G	AB	R	Н	2B	3B	HR	RBI	BB	S0	SB	CS	OBP	SLG	OPS	PA	HBP	SAC	SF	GIDP
2014	Nexen	KB0	.188	60	48	17	9	2	1	2	7	8	13	4	3	.298	.396	.694	59	0	2	1	2
2015	Nexen	KB0	.290	140	511	89	148	35	5	19	73	56	115	22	4	.362	.489	.851	582	5	4	6	10
2016	Nexen	KB0	.281	144	526	92	148	29	7	20	84	60	80	28	15	.358	.477	.836	599	6	2	5	7
2017	Nexen	KB0	.302	141	526	90	159	36	3	23	114	58	65	16	8	.376	.513	.889	601	8	2	7	8
2018	Nexen	KB0	.288	129	511	95	147	27	4	20	84	54	81	8	2	.358	.474	.832	576	5	1	5	16
2019	Kiwoom	KB0	.307	139	540	112	166	38	2	19	104	70	80	33	4	.389	.491	.880	625	7	1	7	12
2020	Kiwoom	KB0	.306	138	533	111	163	24	1	30	109	75	68	23	2	.397	.523	.921	622	8	3	3	12
Career	Multiple	KB0	.294	891	3195	606	940	191	23	133	575	381	502	134	38	.373	.493	.866	3664	39	15	34	67

### **CAREER TRANSACTIONS**

**OPTIONS USED: 0/3** 



## VLEHAN

Height: 6-2

Bats: R Weight: 215 Throws: R

@PatrickKivlehan

OUTFIELDER

Full Name Date of Birth Current Residence 2021 Opening Day Age

**MLB Service Time** MLR Debut **How Obtained** Contract Status Patrick Anthony Kivlehan

December 22, 1989 in Nyack, New York

Waldwick, New Jersey

August 20, 2016 vs. ARI (with SD)

Signed as a minor league free agent on February 28, 2021

Signed through 2021

### pkivy 3

KIV-luh-han

### **QUICK HITS**

- Claimed off waivers by SD from SEA during the 2016 season and made his ML debut as a Padre (August 20, 2016) homering and going 2-for-4 with a solo shot off Robbie Ray at Petco Park.
- Graduated in 2012 from Rutgers University where he played four seasons of football before also playing baseball as a senior...was named the 2012 Big East Conference Player of the Year after becoming the 1st player in league history to win the Triple Crown (hit .402 with 10 home runs and 36 RBI).

### **2020 SEASON**

 Invited to Blue Jays' Major League Spring Training and appeared in 13 games (2 HR, 4 RBI, .211 AVG)...added to TOR's 60-man player pool at the alternate training site on July 19, but did not appear in a Major League game.

### 2019

- Started the season with 24 games at Triple-A Indianapolis of the Pittsburgh system before being traded to TOR in exchange for cash considerations on May 10...was assigned to Double-A New Hampshire.
- Hit .421 across 11 contests for the Fisher Cats.
- Joined Triple-A Buffalo on May 28 and hit 25 homers in 90 games as a Bison.
- · Among International League hitters, ranked 4th in home runs (29) and 10th in RBI (75).

### 2018

- Hit a combined .298 (118-for-396) with 29 2B, 4 3B, 20 HR and 71 RBI in 113 Minor League games between Triple-A Louisville (CIN) and Triple-A Las Vegas (NYM).
- · Also appeared in 9 G with ARI at the big-league level.
- Played in 15 G with LOU before being released on April 29.
- Signed a minor league contract with the Mets on May 9 and was assigned to LV.
- Named the Pacific Coast League Player of the Week for Aug. 27-Sept. 3, after hitting .407 with 4 HR and 9 RBI.
- Traded to ARI on Sept. 6 and spent the rest of 2018 in the Majors with the DBacks...made 4 app. (2 starts) in LF.

### **ACCOLADES**

Northwest League Most Valuable Player (Everett, 2012)

Northwest League Post-Season All-Star (Everett, 2012)

Northwest League Player of the Week (July 9, 2012 - Everett)

California League Player of the Week (2x: August 12, 2013 and April 21, 2014 - High Desert )

MiLB Organization All-Star (2014 & '15, SEA)

Southern League Post-Season All-Star (Jackson, 2014)

Southern League Best Utility Player (Jackson, 2014)

Arizona Fall League Dernell Stenson Sporstmanship Award (Suprise, 2014)

Pacific Coast League Player of the Week (Las Vegas, Sept. 13, 2018)

- Became the 8th player in club history (10th time) to collect two triples in a game when he did so on Sept. 19 vs. CHC.

### 2017

- Led the Reds with 9 pinch-hits and 57 pinch-hit plate app... established a new single-season club record for a rookie with 51 pinch-hit at-bats.
- Played 1B (12G), 3B (7G), CF (4G), LF (11G) and RF (29G).
- Produced a career-high 4 hits and hit his 1st HR of the season on May 6 vs. SF....started in RF and recorded his 1st career 2 HR game on May 28 at PHI....connected for his 1st career pinch-hit home run on June 7 vs. STL, a 3-run shot off Brett Cecil to tie the game, 4-4.
- · Hit his 1st career grand slam on Aug. 7 vs. SD (Phil Maton).
- · Following the season, played for Escogido in the Dominican Winter League (11 G, .209 AVG, 2 2B, 9 RBI).

- Spent most of the year playing Triple-A ball, combining to make 100 appearances for three organizations: Round Rock (TEX), Tacoma (SEA) and El Paso (SD).
- Began 2016 in the TEX org before being DFA'd on May 23...traded to SEA for a PTBNL on May 29 and was DFA'd again on Aug. 1....claimed by SD on Aug. 4 and was assigned to El Paso..recalled by SD for a week near the end of August and recorded 4 hits in 5 games.
- Made his MLB debut on Aug. 20 vs. ARI...went 2-for-4 with his 1st career home run, a solo shot off Robbie Ray.

### PATRICK KIVLEHAN



- DFA'd on Sept. 21 and was claimed by CIN on Sept. 28.
- Played in the Reds' final 3 contests of the year.

### 2012-2015

Named an MiLB.com Organizational All-Star in 2015...
was a 2014 Southern League Post-Season All-Star and
an MiLB.com Organizational All-Star...Had a 25-game hit
streak with High Desert (A) in 2013...Named the Northwest
League's MVP in 2012.

### **PERSONAL**

- Married to Stefanee and has a daughter, Kylee.
- Is 2008 graduate of St. Joseph's (NJ) High School.
- Played for Team USA in the 2015 Pan American Games, hosted by Toronto.

						PAT	RICI	( KI\	/LEH	IAN	CAR	EER	BAT	TINO	G								
Season	Team	League	AVG	G	AB	R	Н	2B	3B	HR	RBI	BB	SO	SB	CS	OBP	SLG	OPS	PA	НВР	SAC	SF	GIDP
2012	EVE	A(Short)	.301	72	282	46	85	17	3	12	52	19	93	14	1	.373	.511	.883	316	13	2	0	2
2013	CLI	A(Full)	.283	60	223	26	63	12	1	3	31	17	42	5	3	.344	.386	.730	247	5	0	2	4
	HD	A(Adv)	.320	68	266	48	85	13	2	13	59	26	65	10	3	.384	.530	.914	302	5	0	5	5
2014	HD	A(Adv)	.282	34	142	24	40	9	2	9	35	12	32	2	0	.331	.563	.895	157	0	0	3	8
	JXN	AA	.300	104	377	60	113	23	7	11	68	44	78	9	4	.374	.485	.860	431	4	0	5	7
2015	TAC	AAA	.256	123	472	58	121	25	1	22	73	36	113	14	3	.313	.453	.766	518	5	0	5	10
2016	3 Teams	Minors	.254	100	370	46	94	18	3	12	49	24	108	5	4	.302	.416	.718	399	2	0	1	10
	RR	AAA	.184	37	141	17	26	8	0	1	16	11	36	2	2	.252	.262	.514	155	2	0	1	5
	TAC	AAA	.293	43	157	21	46	8	2	8	25	8	49	2	2	.327	.522	.850	166	0	0	0	4
	ELP	AAA	.306	20	72	8	22	2	1	3	8	5	23	1	0	.351	.486	.837	78	0	0	0	1
	CIN	MLB	.000	3	5	0	0	0	0	0	0	0	2	0	0	.000	.000	.000	5	0	0	0	0
	SD	MLB	.250	5	16	5	4	0	0	1	2	2	9	0	0	.368	.438	.806	19	1	0	0	0
	2 Teams	MLB	.190	8	21	5	4	0	0	1	2	2	11	0	0	.292	.333	.625	24	1	0	0	0
2017	CIN	MLB	.208	115	178	23	37	5	1	9	26	22	61	1	2	.304	.399	.703	204	3	0	1	2
2018	2 Teams	Minors	.298	113	396	62	118	29	4	20	71	32	99	5	3	.359	.543	.902	437	7	0	2	6
	LV	AAA	.314	98	354	59	111	29	4	20	67	30	84	4	3	.372	.588	.959	390	4	0	2	6
	LOU	AAA	.167	15	42	3	7	0	0	0	4	2	15	1	0	.255	.167	.422	47	3	0	0	0
	ARI	MLB	.231	9	13	3	3	0	2	0	0	0	6	0	0	.286	.538	.824	14	1	0	0	0
2019	NH	AA	.421	11	38	5	16	5	0	3	9	4	3	1	1	.477	.789	1.267	44	1	0	1	1
	BUF	AAA	.247	90	328	48	81	13	3	25	66	37	105	0	1	.336	.534	.870	375	8	0	2	9
	IND	AAA	.212	24	85	11	18	5	0	4	9	8	27	0	0	.287	.412	.699	95	1	1	0	3
	2 Teams		.240	114	413	59	99	18	3	29	75	45	132	0	1	.326	.508	.835	470	9	1	2	12
Career	Multiple	MLB	.208	132	212	31	44	5	3	10	28	24	78	1	2	.302	.401	.703	242	5	0	1	2
Career	Multiple	Minors	.280	799	2979	434	834	169	26	134	522	259	765	65	23	.345	.489	.834	3321	51	3	26	65

	CAREER TRANSACTIONS	OPTIONS USED: 1/3
2012	Signed by SEA as a fourth-round selection in the First-Year Player Draft, June 13	
2015	Acquired by TEX from SEA as the PTBNL (December 2) along with OF James Jones and RHP Tor Anthony Bass and OF Leonys Martin, November 16	m Wilhelmsen in exchange for RHP
2016	Acquired by SEA from TEX in exchange for a PTBNL (RHP Justin De Fratus), May 29	
	Claimed off waivers by SD from SEA, August 5	
	Claimed off waivers by CIN from SD, September 28	
2018	Signed by NYM as a minor league free agent, May 9	
	Acquired by ARI in exchange for cash considerations, September 6	
	Signed by PIT as a minor league free agent, October 30	
2019	Acquired by TOR from PIT in exchange for cash considerations, May 10	
2021	Signed by SD as a minor league free agent, February 28	120



### REISS **KNEHR**

IAN-BASTED INVITEE

Height: 6-3 Weight: 231

Bats: L Throws: R

○)<sub>®</sub> kah-NEER

Z Z

**PITCHER** 

Full Name
Date of Birth
Current Residence
2021 Opening Day Age
MLB Service Time
How Obtained

Contract Status

David Reiss Knehr

November 3, 1996 in Manhasset, New York

Manhasset, New York

24

0.000

Signed as a 20th-round selection in the 2018 First-Year Player Draft, June 18  $\,$ 

Signed through 2021

### **QUICK HITS**

- Struck out 10 batters twice in a 3-game span during the 2019 season for Lake Elsinore.
- His 11.26 SO/9 ratio in '19 ranked 9th in the California League (min. 10 starts) and 3rd on the Storm staff, behind MacKenzie Gore and Luis Patiño.

### 2020 SEASON

• Was not a part of the Padres' 60-man player pool in 2020.

### 2019

- Spent the entire campaign with Lake Elsinore (A), going 3-5 with a 5.43 ERA (40 ER, 66.1 IP) in 17 app (12 starts).
- Earned his 1st save of 2019 and the third of his career in his 1st outing on May 31 vs. San Jose...tossed a scoreless 8th inning in his 2nd outing in LE's 9-3 defeat on June 4.
- Over his next 7 outings (6 starts) from June 8-July 17, went 3-2 with a 2.88 ERA (11 ER, 34.1 IP) with a 12.05 SO/9 ratio and .217 opp. AVG.
- Posted a career-high 10 strikeouts twice in 3 appearances...struck out 10 in LE's 10-0 victory vs.
   Lancaster on July 4...struck out another 10 13 days later on July 17 vs. Modesto in a career-high 8.0 IP in the Storm's 4-1 extra inning defeat...Knehr did not start the game, but pitched the 3rd thru 10th innings, allowing just 5 hits.
- Went 0-3 with a 9.00 ERA (28 ER, 28.0 IP) in his final 8 appearances (6 starts) of the campaign...he allowed 9 runs (8 earned) across 4.1 IP on July 23, 8 runs (all earned) in 1.0 inning of relief on Aug. 4 and 8 runs (6 earned) in 5.2 IP on Aug. 14...excluding those 3 outings, he posted a 2.93 ERA (18 ER, 55.1 IP) with a .229 opp. AVG.

### 2018

- Made his professional debut with 12 relief appearanes for the Rookie-Level AZL Padres 1, going 3-0 with a 2.84 ERA (6 ER, 19.0 IP), 25 SO against 8 BB and a .167 opp. AVG.
- Converted both of his 1st 2 professional save opportunities on July 14 and 18.
- Promoted to Fort Wayne (A) on Aug. 4 and took his only loss of the campaign in his TinCaps debut that same day vs. Lansing, allowing 3 runs on 2 hits in the 7th inning in FW's eventual 5-3 defeat.
- Overall for FW, went 0-1 with a 4.02 ERA (7 ER, 15.2 IP) and a .241 opp. AVG in 8 appearances (1 start).

### **PERSONAL**

- Served as a 2-way player (SP/OF) during his 3-year career at Fordham University, finishing in a tie for 2nd place on Frodham's career strikeouts list (218)...his 2.93 career ERA ranks 10th in the school's history.
- Earned Atlantic 10 Pitcher of the Week on May 14, 2018 after throwing a complete game, 4-hit shutout at Massachusetts with a season-high 10 strikeouts.
- A multi-sport athlete at St. Dominic High School in Oyster Bay, New York, he played for the varsity baseball, soccer, basketball and football teams.
- Majored in Communications with a concentration in Media, Culture, & Society.

							R	EIS	S K	NEI	IR C	<b>ARE</b>	ERI	PITO	HII	NG									
Season	Team	League	W	L	ERA	G	GS	CG	SHO	SV	IP	Н	R	ER	HR	НВ	ВВ	SO	WHIP	AVG	AB	WP	GIDP	TBF	NP-S
2018	SD1	ROK	3	0	2.84	12	0	0	0	2	19.0	12	8	6	2	0	8	25	1.05	.167	72	3	2	80	N/A/N/A
	FW	A(Full)	0	1	4.02	8	1	0	0	0	15.2	14	8	7	1	3	7	20	1.34	.241	58	1	1	69	276/167
2019	LE	A(Adv)	3	5	5.43	17	12	0	0	1	66.1	71	43	40	11	3	28	83	1.49	.267	266	6	2	298	1229/766
Career	Multiple	Minors	6	6	4.72	37	13	0	0	3	101.0	97	59	53	14	6	43	128	1.39	.245	396	10	5	447	1505/933

### CAREER TRANSACTIONS

**OPTIONS USED: 0/3** 



### DINELSON LAMET



Height: 6-3 Weight: 228 Bats: R Throws: R

)» dee-NEL-son luh-MET

@LametRHP

dinelson lamet95

29
RIGHT-HANDED

**PITCHER** 

Date of Birth
Current Residence
2021 Opening Day Age
MLB Service Time
MLB Debut
How Obtained
Contract Status

Dinelson Lamet Hernandez

July 18, 1992 in Santiago, Dominican Republic

Santiago, Dominican Republic

28

Full Name

3.130

May 25, 2017 @ NYM (with SD)

Signed as an international free agent on June 10, 2014

Signed through 2021

### **QUICK HITS**

**STRIKEOUT EFFICIENCY** Was 1 of only 5 pitchers with 3-or-more 11+ strikeout outings in 2020, and joined CLE Shane Bieber as the only 2 with multiple 11+ K, 0 BB outings in '20.

**BOUNCE BACK** Made 14 starts for SD in 2019 after missing the entire 2018 campaign recovering from Tommy John surgery. His 12.95 SO/9.0 IP led all NL pitchers (min. 10 starts) and ranked 3rd in the majors, trailing only Gerrit Cole (13.82) and Chris Sale (13.32).

**ELITE COMPANY** Recorded a career-high 14 strikeouts on September 18, 2019 at MIL, becoming the 1st SD hurler with 14+ SO since Jake Peavy on April 25, 2007 at ARI (16 SO). He also became 1 of just 13 pitchers in ML history to have 14 strikeouts in 6.0 innings-or-fewer.

**HOT LIKE SUMMER** His 12.86 SO/9.0 IP in August 2019 were the most by a Padres starter in any month in team history, ahead of Andy Benes' 12.15 in July 1994, Tyson Ross' 12.04 in April 2015, Jake Peavy's 12.03 in August 2007 and James Shields' 11.90 in April 2015. The only NL starter with a better SO rate in August was LAD's Walker Buhler (13.50).

**YOUNG FLAME THROWER** In 2017, averaged 10.94 SO/9.0 IP, the 4th-best mark by a rookie, all-time (min. 20 starts). Kerry Wood posted a 12.58 mark in 1998, followed by Dwight Gooden (11.39 in 1984) and Hideo Nomo (11.10 in 1995).

A DOZEN DOWN Struck out 12 on June 17, 2017 at MIL, the second-highest single-game total by a Padres rookie in franchise history, behind only Oliver Perez's 13 on July 7, 2002 at COL.

**HISTORY LESSON** Became the 1st rookie since 2014 to fan 8 in each of his first 2 big league starts since Masahiro Tanaka in 2014. He was the 13th rookie to accomplish the feat in the modern era (1900-present).

### 2020 SEASON

- Earned All-MLB Second Team honors...among all qualifying starting pitchers (1 INN/Team Game), he ranked 2nd in H/9.0 IP (5.09), opp. AVG (.161) and opp. OPS (.496), 3rd in WHIP (0.86) and 5th in ERA (2.09) and SO/9.0 IP (12.13).
- Posted 4 double-digit strikeout performances, including

### **ACCOLADES**

All-MLB Second Team (2020, SD)

MiLB.com Organization All-Star (2016, SD)

California League Mid-Season All-Star (2016, Lake Elsinore)

3 in a row from Sept. 7-20...it was one outing shy of Jake Peavy's franchise-record 4 consecutive games with 10+ strikeouts from April 25-May 11, 2007...only 3 other Padres have posted 3 such outings in a row (Peavy again in 2007, Kevin Brown in 1998 and Clay Kirby in 1971).

- Punched out 11 hitters on 3 occasions, joining CLE Shane Bieber, CIN Trevor Bauer, NYM Jacob deGrom and CWS Lucas Giolito as the only 5 pitchers with 3-or-more 11+ strikeout outings in 2020.
- 2 of his 3 11 strikeout performances came with 0 BB, joining Bieber as the only two pitchers in 2020 with multiple 11+ K, 0 BB outings...he became the 1st Padre to ever have multiple 11+ SO, 0 BB outings in a single season.
- He now has 2 career outings with 11+ K and zero runs allowed...struck out 12 across 7.0 scoreless on August 6, 2019 @ SEA in '19...his 2 such outings are tied with 2 others (Kevin Brown and Adam Eaton) for the 3rd most 11+ K, zero run outings in franchise history, behind only Andy Benes (3) and Jake Peavy (6).
- 8 of his 12 starts in '20 came vs. the NL West, going 3-1 with a 1.35 ERA and .154 opp. AVG...both marks vs. the NL West ranked 1st (min. 6 starts).
- After his 44th career start on Sept. 7 @ COL, Lamet lowered his ERA (3.91) below 4.00 for the 1st time since after his 2nd career start on May 30, 2017 (2.70)...he continued to lower it over his final 3 starts of the regular season (3.76).
- Among all ML pitchers who made at least 45 starts since the day of Lamet's ML debut on May 25, 2017, his 11.83 SO/9.0 IP ratio ranked 5th, trailing only Chris Sale (13.34 SO/9.0 IP), Max Scherzer (12.40), Robbie Ray (12.19) and Gerrit Cole (12.06).
- He was 1 of just 13 qualifying ML starters to post a sub 1.00 HR/9.0 IP ratio...his 0.65 HR/9.0 IP ranked 6th in the majors and 4th in the NL.
- Among all ML pitchers who have faced at least 100 hitters from both the left and right side, his .133 opponent AVG vs. lefties ranked 1st while his .196 opponent clip vs. righties

### DINELSON LAMET

ranked T-13th...he was 1 of just 4 ML pitchers with a sub .200 opponent clip from both the left and right side (also: Trevor Bauer, Kenta Maeda and Shane Bieber).

- Ended the campaign having made 37 consecutive starts of 6 hits-or-fewer across 204.2 IP dating back to July 29, 2017...was the 2nd-longest such streak all time (excluding openers), behind CIN Sonny Gray's 44 consecutive such starts across 248.2 IP from August 25, 2018 to the end of 2020, and ahead of Nolan Ryan's 31 starts across 178.0 IP in 1991-92.
- His most popular pitch in '20 was the slider, throwing it 53.4% of the time...his 559 sliders thrown were the most of any ML pitcher, with Patrick Corbin's 430 being 2nd-most... against the slider, opponents hit .080 with a .120 SLG.
- Averaged 97.0 mph on both his sinker and four seamer, ranking rank 25th and 26th in highest average velocity, respectively, among all ML pitchers who threw at least 100 four seamers, two seamers or sinkers..joined Luis Castillo as the only 2 ML hurlers with 2 different pitches ranked in the top 30 in velocity (min. 100 occurrences each).

**POSTSEASON**: Did not appear on the Padres' postseason roster for the Wild Card or NLDS series due to an arm injury but was added to the club's 40-man postseason player pool.

### 2019

- Made 14 starts for SD, going 3-5 with a 4.07 ERA and 12.95 SO/9.0 IP...it was his 1st ML action since his rookie season in 2017, missing all of 2018 and the majority of the 1st half of 2019 recovering from Tommy John surgery.
- Struck out 5+ in 13 of his 14 starts, including 10 straight to begin his season, the 4th-longest stretch a pitcher had to start 2019, behind only Max Scherzer's 20 (March 27-July 25), and followed by Brandon Woodruff's 19 from (March 30-July 16) and Gerrit Cole's 12 (March 29-May 27).
- Made his return back to the big league mound on July 4 at LAD, tossing 5.0 innings of 3-run ball...it was his 1st appearance since September 26, 2017 vs. LAD, also at Dodger Stadium.
- Took a no-hit bid into the 7th on Aug. 6 @ SEA before Omar Narvaez singled with 1 out...he struck out 12 across 7.0 innings and allowed 2 hits, earning his 1st winning decision since August 15, 2017 vs. PHI.
- Recorded a career-high 14 SO on Sept. 18 @ MIL, becoming the 1st SD hurler with 14+ SO since Jake Peavy on April 25, 2007 @ ARI with 16 SO...also became 1 of just 13 pitchers in ML history to have 14 SO in 6.0 IP-or-fewer.
- Struck out 10 in his final start of the season on September 25 vs. LAD, recording double-digit SO in back-to-back games for the 1st time in his career.
- Made a total of 6 rehab app. from May 29-June 28 for Lake Elsinore (A) and El Paso (AAA), going 1-2 with a 6.00 ERA (16 ER, 24.0 IP) with 33 SO/9 BB and .233 opponent AVG.

- Allowed 3 earned runs-or-fewer in 11 of his 14 starts.
- On the road, went 3-2 with a 2.92 ERA and a .196/.282/.384 opponent slash line as opposed to going 0-3 with a 5.25 ERA with a .257/.342/.434 opponent line at Petco Park.
- Limited right-handed hitters to a .208/.301/.392 opponent line versus a .242/.321/.423 line against lefties.
- Lamet relied on 5 pitches in 2019: 4-seamer (35.8%), curve (31.6%), sinker (18.7%), slider (12.2%) and changeup (1.5%).

### 2018

 Missed the entire season after undergoing season-ending Tommy John surgery in April.


### 2017

- Split the season between El Paso (AAA) and SD, making his ML debut on May 25 at NYM.
- Became the 18th rookie in SD history to make at least 20 starts in a season...besides Luis Perdomo's 20 starts in 2016, the most recent SD rookie to make 20-or-more starts was Justin Germano in 2007 (23).
- Among pitchers with at least 20 starts in 2017, his 10.94 SO/9 IP ranked 8th in the ML and 4th in the NL, behind Robbie Ray (12.11), Max Scherzer (12.02) and Rich Hill (11.01).
- Made his ML debut on May 25 at NYM at Citi Field, tossing 5.0 IP of 1-run ball, allowing just three hits and striking out eight in the Padres' 4-3 victory...became only the 2nd player in club history to earn the win and strike out at least 8 in their ML debut...Bob Shirley earned the win and struck out 11 in his 8.2 IP on April 10, 1977 at CIN.
- Struck out a then-career-high 12 on June 17 @ MIL, the 2nd-highest single-game total by a SD rookie in club history, behind Oliver Perez's 13 on July 7, 2002 at COL.

- Split the season between El Paso (AAA), San Antonio (AA) and Lake Elsinore (A), pitching to a combined 12-10 record with a 3.00 ERA (50 ER, 150.0 IP), 158 SO against 61 BB in 28 games (all starts).
- Began the season with LE and earned California League Mid-Season All-Star honors...posted a 7-1 record with a 2.35 ERA (17 ER, 65.0 IP) in 12 starts for the Storm.
- Assigned to SA on June 6 and made 14 starts, going 5-7 with a 3.39 ERA (28 ER, 74.1 IP) with 91 SO against 31 BB.
- Earned Texas League Pitcher of the Week honors for August 8-14...went 2-0 with a 0.00 ERA, striking out 16.
- Assigned to ELP on August 24 and made 2 starts, going 0-2 with a 4.22 ERA (5 ER, 10.2 IP).
- Tossed 5.2 IP of relief in the postseason during the Chihuahua's Pacific Coast League title run.

### DINELSON **Lamet**





### 2015

 Appeared in 26 G (24 starts) for Fort Wayne (A), going 5-8 with a 2.99 ERA (35 ER, 105.1 IP) with 120 SO to 44 BB and limiting opposing hitters to a .214 (82-for-384) AVG.

### 2014

 Made his professional debut with the DSL Padres (R), making 2 relief appearances of 2.0 innings, allowing 1 unearned run and striking out 8 while walking 0.

### **PERSONAL**

- His nickname for Players' Weekend is "El Flaco." Lamet was skinny as a child, and the word skinny in Spanish is "flaco." The nickname was first given to him by a childhood friend.
- His all-time favorite baseball player is Pedro Martinez. His favorite TV show is Reimon y Miguel and his favorite movie is Acción y Chiste.
- Enjoys listening to Antony Santos.
- · Originally signed by Padres scouts Randy Smith, Felix Feliz,

							DIN	IEL:	SON	LA	MET	CAF	REE	R PI	TCI	HIN	G								
Season	Team	League	W	L	ERA	G	GS	CG	SHO	SV	IP	Н	R	ER	HR	НВ	BB	S0	WHIP	AVG	AB	WP	GIDP	TBF	NP-S
2014	DSL PAD	ROK	0	0	0.00	2	0	0	0	0	4.0	2	1	0	0	0	0	8	0.50	.143	14	0	0	14	N/A/N/A
2015	FW	A(Full)	5	8	2.99	26	24	0	0	0	105.1	82	42	35	9	9	44	120	1.20	.214	384	9	4	441	218/149
2016	SA	AA	5	7	3.39	14	14	0	0	0	74.1	57	32	28	2	2	31	91	1.18	.207	276	8	5	312	1235/770
	LE	A(Adv)	7	1	2.35	12	12	0	0	0	65.0	56	17	17	4	4	26	54	1.26	.241	232	9	7	268	926/567
	ELP	AAA	0	2	4.22	2	2	0	0	0	10.2	13	7	5	2	0	4	13	1.59	.302	43	0	1	49	192/124
	3 Teams	Minors	12	10	3.00	28	28	0	0	0	150.0	126	56	50	8	6	61	158	1.25	.229	551	17	13	629	2353/1461
2017	SD	MLB	7	8	4.57	21	21	0	0	0	114.1	88	63	58	18	6	54	139	1.24	.210	419	9	6	485	1941/1207
	ELP	AAA	3	2	3.23	8	8	0	0	0	39.0	32	17	14	2	1	20	50	1.33	.222	144	2	3	167	673/430
2019	SD	MLB	3	5	4.07	14	14	0	0	0	73.0	62	38	33	12	5	30	105	1.26	.226	274	6	3	313	1233/794
	LE	A(Adv)	0	2	8.00	3	3	0	0	0	9.0	11	8	8	1	0	5	14	1.78	.306	36	1	0	41	117/72
	ELP	AAA	1	0	4.80	3	3	0	0	0	15.0	10	8	8	3	1	4	19	0.93	.185	54	3	0	59	225/147
	2 Teams	Minors	1	2	6.00	6	6	0	0	0	24.0	21	16	16	4	1	9	33	1.25	.233	90	4	0	100	342/219
2020	SD	MLB	3	1	2.09	12	12	0	0	0	69.0	39	18	16	5	4	20	93	0.86	.161	242	1	4	267	1046/695
Career	Multiple	MLB	13	14	3.76	47	47	0	0	0	256.1	189	119	107	35	15	104	337	1.14	.202	935	16	13	1065	4220/2696
Career	Multiple	Minors	21	22	3,21	70	66	0	0	0	322.1	263	132	115	23	17	134	369	1.23	.222	1183	32	20	1351	3586/2259

### **CAREER TRANSACTIONS**

**OPTIONS USED: 0/3** 



Height: 6-4

Weight: 207 Throws: r

@J\_Lange2210

2jlange2

> LANG

**RIGHT-HANDED PITCHER** 

**Full Name** Date of Birth **Current Residence** 

2021 Opening Day Age MLB Service Time **How Obtained** 

**Contract Status** 

Justin Craig Lange

September 11, 2001 in Fredericksburg, Texas

Fredericksburg, Texas

Signed as a Competitive Balance Round A (34th overall) selection in the 2020 First-Year Player Draft, June 24

Signed through 2021

### **QUICK HITS**

- Prior to the 2020 First-Year Player Draft, was ranked 50th on Baseball America's top-500 list and checked in at #56 on MLB Pipeline's list of top draft-eligible
- · His fastball clocked in at 100 MPH in his first outing as a high school senior in Spring 2020.

### 2019

• Earned Perfect Game Honorable Mention and Underclassmen All-American honors.

### **2020 SEASON**

- Had his senior season at Llano High School (TEX) cut short due to the pandemic and was a 2020 Perfect Game Preseason All-American First-Team selection.
- Committed to Dallas Baptist University before signing with the Padres.
- Did not appear in the Padres 60-man player pool during the regular season.

### **CAREER TRANSACTIONS**

**OPTIONS USED: 0/3** 

Signed by SD an Competitive Balance Round A (34th overall) selection in the First-Year Player Draft, June 24 2020



### REGGIE LAWSON



Height: 6-3 Weight: 207

Bats: R Throws: R

**9** @

@RLawww6

79
RIGHT-HANDED
PITCHER

Full Name
Date of Birth
Current Residence
2021 Opening Day Age
MLB Service Time

How Obtained

Contract Status

Reginald Lee Lawson

August 2, 1997 in Victorville, California

Adelanto, California

23

0.000

Signed as a Competitive Balance Round B selection in the 2016 First-Year Player Draft on July 21, 2016

Signed through 2021

### **QUICK HITS**

- Since his 1st professional stint in 2016, has never been promoted mid-season, spending 2016 with AZL Padres (R), 2017 with Fort Wayne (A), 2018 with Lake Elsinore (A) and 2019 with Amarillo (AA).
- Missed 4 months of the 2019 season on the IL with a right elbow injury, making 6 starts with a 5.20 ERA and 11.7 SO/9.
- Following the 2019 season, played for the Peoria Javelinas in the Arizona Fall League, making 3 starts and owning a 0.82 ERA (1 ER, 11.0 IP) with a .083 opponent AVG and 14 SO against 2 BB.

### 2020 SEASON

 Received an invite to Major League Spring Training and made 2 scoreless appearances before undergoing Tommy John surgery in late March.

### 2019

- Appeared in just 6 games (all starts) to start the season for Amarillo (AA) before missing the last 4 months of the year on the Injured List with a right elbow injury.
- In his 6 starts from April 8-May 9, fostered a 5.20 ERA (16 ER, 27.2 IP) with 36 strikeouts against 13 walks for 11.7 SO/9.
- Opponents hit .190 against him when he was ahead in the count and .407 when he fell behind in the count.
- Earned the win in 3 consecutive starts from April 20-May 2, allowing just 3 earned runs in 16.1 IP with 21 SO against 7 BB between the outings.
- Placed on the 7-day IL on May 19...received a platelet-rich plasma injection in his right elbow.
- Entered the campaign as the Padres 29th ranked prospect by MLB Pipeline.
- Following the season, played for the Peoria Javelinas in the Arizona Fall League, making 3 starts and owning a 0.82 ERA (1 ER, 11.0 IP) with a .083 opponent AVG and 14 SO against 2 BB.

### **ACCOLADES**

California League Mid-Season All-Star (2018, Lake Elsinore)

### 2018

- Spent the entire season with Lake Elsinore (A), posting a 4.69 ERA while setting career highs in IP (117.0), appearances (24), games started (22), wins (8), walks allowed (51) and strikeouts (117).
- Led the Storm staff in wins (8) and ranked 2nd in games started (22) and 3rd in IP (117.0) and SO (117).
- Allowed 3-or-fewer earned runs in 20 of the 24 appearances he made, including 12 games in which he allowed 1-or-fewer earned runs.
- Fanned 5+ batters in 13 of his 22 starts...had a pair of 8-strikeout games.

### 2016-2017

• Spent his 1st full professional season with Fort Wayne (A) in 2017, posting a 5.30 ERA (43 ER, 73.0 IP) across 17 appearances (all starts) with a career-best 1.37 WHIP... received his 1st postseason experience with FW, making a start in the semi-final game at Dayton and receiving the win in 5.0 scoreless IP...played for the AZL Padres for his 1st professional stint in 2016, making just 5 appearances (3 GS) while allowing 8 ER in 8.2 IP.

### **PERSONAL**

- Committed to Arizona State University before signing with the Padres.
- Attended Victor Valley High School (CA) and posted a 1.20 ERA in his senior season, though he was limited to 35.0 innings due to an oblique injury.
- Played for the U-18 USA National Team in 2015.
- Got a tattoo of Kobe Bryant on his left leg shortly before Spring Training and after the tragic death of Bryant.
   Lawson, a lifelong Bryant fan, was already planning on getting the tattoo done at some point, but after the accident, he was sure to get it done to pay tribute.

### REGGIE LAWSON



																									,
							RE	GGI	E L	AW/	SON (	CAR	EEF	PI'	TCH	ING									
Season	Team	League	W	L	ERA	G	GS	CG	SHO	SV	IP	Н	R	ER	HR	НВ	BB	SO	WHIP	AVG	AB	WP	GIDP	TBF	NP-S
2016	PAD	ROK	0	0	8.31	5	3	0	0	0	8.2	12	8	8	0	0	3	7	1.73	.316	38	2	0	41	N/A/N/A
2017	FW	A(Full)	4	6	5.30	17	17	0	0	0	73.0	65	44	43	8	2	35	89	1.37	.236	276	10	4	314	1276/782
2018	LE	A(Adv)	8	5	4.69	24	22	0	0	0	117.0	130	69	61	11	2	51	117	1.55	.280	465	6	8	523	2117/1336
2019	AMA	AA	3	1	5.20	6	6	0	0	0	27.2	28	16	16	4	0	13	36	1.48	.262	107	4	0	121	521/331
Career	Multiple	Minors	15	12	5.09	52	48	0	0	0	226.1	235	137	128	23	4	102	249	1.49	.265	886	22	12	999	3914/2449

CAREER TRANSACTIONS OPTIONS USED: 0/3

Signed by SD as a Competitive Balance Round B selection in the First-Year Player Draft, July 21



### AARON LEASHER



Height: 6-2 Weight: 202

@aaronleasher

aaronleasher

Bats: L Throws: L LEFT-HANDE

Full Name
Date of Birth
Current Residence
2021 Opening Day Age
MLB Service Time
How Obtained

**Contract Status** 

Aaron Leasher

August 28, 1996 in Mount Pleasant, Michigan

Mount Pleasant, Michigan

24

0.000

Signed as a sixth-round selection in the 2017 First-Year Player Draft, June 23

Signed through 2021

### QUICK HITS

- Attended Morehead State University (KY).
- Appeared in 2 games (both starts) for the Sod Poodles in their 2019 Championship run, allowing 4 runs in 8.2 IP (4.15 ERA).
- Named a Midwest League Mid-Season All-Star in 2018 with Single-A Fort Wayne.

### 2020 SEASON

• Did not appear on the Padres' 60-man player pool.

### 2019

- Spent most of the season with Single-A Lake Elsinore, making 22 appearances (19 starts) and posting a 10-7 record with a 3.15 ERA (42 ER, 120.0 IP).
- Led the Storm pitching staff in wins, IP, and T-1st in SO (113)...with the Storm, also allowed 34 BB.
- Was named California League Pitcher of the Week (June 23) with Lake Elsinore.
- Promoted to Double-A Amarillo on August 31 and made just 1 regular season appearance with 2.1 IP.
- Appeared in 2 G (both starts) for the Sod Poodles in their 2019 Championship run, allowing 4 R in 8.2 IP (4.15 ERA).

### 2018

 Spent most of the season with Single-A Fort Wayne, making 20 app. (15 GS) with a 3.32 ERA (36 ER, 97.2 IP).

### **ACCOLADES**

Midwest League Mid-Season All-Star (2018, Fort Wayne)

California League Pitcher of the Week (June 23, 2019 - Lake Elsinore)

- Named a Midwest League Mid-Season All-Star with FW after he posted a 2.77 ERA in 13 app. (9 GS) in the 1st half.
- On August 7 was promoted to Single-A Lake Elsinore, where he made 4 appearances (3 starts) and allowed 10 ER in 21.0 innings of work for a 4.29 ERA.

### 2017

 Spent his 1st full professional season with the Rookie-Level AZL Pardres 2 and Single-A Tri-City, making just 11 appearances for a 4.29 ERA (17 ER, 35.2 IP).

### **PERSONAL**

- Drafted by the Padres in 2017 as a junior out of Morehead State University (Ken.)...as a junior, named First-Team All-OVC and finished the year with 105 SO, the 3rd highest single-season total in program history...became just the 2nd pitcher in program history to record back-to-back 100-strikeout seasons.
- Attended Victor Valley High School (CA) and was named Morning Sun and Saginaw News Player of the Year as a senior in 2014...was also a First-Team All-State, as a well as an All-District, All-Conference and All-Region, selection in 2014...helped guide his high school team, the Mt. Pleasant Oilers, to the Division II State Championship as a senior.

							AA	RO	N LE	AS	HER (	CAR	EE	R PI	TCH	IINC	ì								
Season	Team	League	W	L	ERA	G	GS	CG	SHO	SV	IP	Н	R	ER	HR	НВ	BB	S0	WHIP	AVG	AB	WP	GIDP	TBF	NP-S
2017	SD2	ROK	1	2	5.56	7	7	0	0	0	22.2	31	20	14	1	1	11	23	1.85	.333	93	1	0	107	N/A/N/A
	TRI	A(Short)	0	1	2.08	4	4	0	0	0	13.0	5	5	3	0	0	8	10	1.00	.119	42	2	1	52	219/130
2018	FW	A(Full)	5	5	3.32	20	15	0	0	0	97.2	97	42	36	5	3	41	96	1.41	.260	373	13	9	421	1621/995
	LE	A(Adv)	1	2	4.29	4	3	0	0	0	21.0	28	13	10	2	0	11	21	1.86	.329	85	3	1	99	340/201
2019	LE	A(Adv)	10	8	3.15	22	19	0	0	0	120.0	113	44	42	11	3	34	113	1.23	.247	457	6	4	497	1779/1130
	AMA	AA	0	0	27.00	1	0	0	0	0	2.1	4	7	7	1	0	4	1	3.43	.400	10	0	1	14	54/28
Career	Multiple	Minors	17	17	3.64	58	48	0	0	0	276.2	278	131	112	20	7	109	264	1.40	.262	1060	25	16	1190	3985/2456

CAREER TRANSACTIONS

**OPTIONS USED: 0/3** 



machados13

## CHADO

Full Name Date of Birth Current Residence 2021 Opening Day Age MLB Service Time MLB Debut

How Obtained **Contract Status**  Manuel Arturo Machado Jr.

July 6, 1992 in Miami, Florida

Coral Gables, Florida

8.056

August 8, 2012 vs. KC (with BAL)

Signed as a Major League free agent on February 21, 2019

Signed through 2028 (player opt-out clause at the end of 2023)

### **QUICK HITS**

MANNY-VP Was a finalist for NL MVP in 2020, finished 3rd in voting behind Mookie Betts and winner Freddie Freeman, It was his 4th season in which he received MVP votes.

BACK-TO-BACK Won consecutive NL Player of the Week awards in the last 2 weeks of August in 2020, becoming the first Padre to win the award in back-toback weeks since Tony Gywnn in 1988.

TRENDING UP In the 2020 season, posted career highs in AVG (.304), OBP (.379), SLG (.580), OPS (.950), AB/ HR (14.00), AB/RBI (4.77), and runs created per 27 outs (7.22).

HOMEBODY Logged a 1.190 OPS at Petco Park in 2020, and his 42 hits and 13 home runs at home led the NL.

SLAM DIEGO Hit 2 of the Padres 7 grand slams in 2020. including a walk off grand slam in the 10th inning on Aug. 19 vs. TEX. Machado became the youngest player in MLB history to have a walk off GS in both leagues.

4-TIME ALL-STAR (2013, 2015, 2016, 2018) Is the 4th player to ever start an All-Star Game at 3B and SS.

**2X GOLD GLOVE AWARD WINNER** (2013, 2015)

MR. DEPENDABLE Since 2015, Machado's 3,723 plate appearances and 853 games played rank 1st in MLB. In his 8 full ML seasons, he has played in 156-plus games 6 times and has logged all 162 games twice.

"EL MINISTRO DE DEFENSA" Given the nickname following the 2017 World Baseball Classic when he represented the Dominican Republic.

WE GOT OUR MAN-NY On Feb. 21, 2019, the Padres signed Manny Machado to a 10-year, \$300-million contract through the 2028 season, which was the largest at the time for a free agent in MLB history.

### 2020 SEASON

· Earned his 1st-career Silver Slugger award and was an All-MLB First team selection along with teammate Fernando Tatis Jr...was a NL MVP finalist, finishing 3rd in the the race behind LAD's Mookie Betts and ATL's Freddie Freeman (the winner)was also a NL Gold Glove Award finalist (3B).

### **ACCOLADES**

NL Silver Slugger (2020, SD)

All-MLB First Team (3B, 2020 with SD)

4x AL All-Star (2013, 2015, 2016, 2018 with BAL)

2x Rawlings Gold Glove (2013, 2015, BAL)

Rawlings Platinum Glove (2013, BAL)

Wilson Team Defensive Player of the Year (2013, BAL)

Home Run Derby Participant (2015)

AL Player of the Month (April 2016 and August 2017) MVP Voting (9th in 2013, 4th in '15, 5th in '16, 3rd in '20)

- Finished the 2020 season ranking T-3rd in the National League in multi-hit games (21), 5th in RBI (47), 6th in total bases (130), T-7th in hits (68), 8th in SLG (.606), and 9th in runs scored (44)...his .950 OPS was 11th best of any Padre in a season.
- Posted career highs in AVG (.304), OBP (.379), SLG (.580), OPS (.950), AB/HR (14.00), AB/RBI (4.77), and runs created per 27 outs (7.22)...he stole 6 bases in 60 games in 2020 after stealing just 5 in 156 games in 2019.
- His 7 defensive runs saved (FanGraphs) ranked T-3rd among National League infielders with CHC's Javy Baez, trailing only Dansby Swanson's 10 and Nolan Arenado's 15.
- His 12-game hit streak from August 18-30 was the longest by a Padre this season (hit .510 during the stretch).
- · Hit 2 of the Padres 7 grand slams in 2020, including a walk off grand slam in the 10th inning on Aug. 19 vs. Texas Rangers...it was the Padres franchise-record 3rd grand slam in 3 games (Eric Hosmer would hit the Major League record 4th GS in 4 games the next day)...the walk off slam made Machado the youngest player in MLB history to have a walk off GS in both leagues, 1 of 22 players in MLB history with multiple walkoff grand slams and just 1 of 3 active players (also: Giancarlo Stanton, and Ryan Zimmerman), the 2nd player in Padres history to hit a walk-off slam in extra innings, joining Adrian Gonzalez (June 2, 2010 vs. NYM) and the 1st Padre to hit a walk-off slam in extra innings while trailing in the game.
- · Was named National League Player of the Week in backto-back weeks on August 24 and August 31 (his 5th and 6th such awards of his career).



- Was the 1st Padres player to win NL Player of the Week in back-to-back weeks since Tony Gwynn in July 1988, and it marked the 1st time that the Padres have had consecutive awards since Andy Benes and Gwynn in August 1993...
   Machado was the 1st player to be honored in 2 straight weeks since CLE's Francisco Lindor in May 2018...along with teammate Fernando Tatis Jr.'s award earlier in August (Aug. 9th), the Padres claimed 3 of the 1st 5 NL Player of the Week awards.
- In his last 21 games of the season (from Sept. 4 on), he reached base safely in 19 of them (.315 AVG and .373 OBP).
- Batted .381 with RISP (24-for-63) and hit .625 with the bases loaded (5-for-8) with 2 grand slams and 13 RBI.
- Posted a 1.190 OPS @ Petco Park, the 3rd best OPS at home in MLB behind Brandon Belt (1.246) and DJ LeMahieu (1.265)...his 42 hits at home led all of baseball in 2020, and his 13 home runs at home ranked 2nd (Luke Voit's 16 @ Yankee Stadium).
- His 1.222 OPS in Interleague games ranked 5th in MLB.

**POSTSEASON:** In his 4th-career Postseason run, he played in all 6 games and went 4-for-26 (.154) with 2 home runs. 2 RBI and 3 runs scored.

 Homered on October 1 vs. STL (Game 1 of the Wild Card series) in the 6th inning, following Fernando Tatis Jr.'s homer...it was the 2nd time in SD Postseason history in which the Padres hit back-to-back HRs (Tony Gwynn and Greg Vaughn on Oct. 17, 1998 @ NYY).

### 2019

- In his 1st season with SD, led the Padres in runs (81), XBH (55) and BB (65), ranked T-1st in runs created (86), 2nd in HR (32), RBI (85), total hits (150), games played (156), atbats (587) and PA (661) and 3rd in 2B (21).
- Among all qualifying NL hitters against LHP, ranked T-1st in SLG (.685), T-6th in HR (13), 8th in OBP (.404) and T-9th in AVG (.315).
- Hit safely in a career-high 13 consecutive road games from April 30-May 28, slashing .333/.386/.549 with 5 2B, 2 HR and 7 RBI in that time...it tied with Eric Hosmer's 13-game road hitting streak from May 14-June 15 for the longest on the club.
- Recorded his 1st multi-HR game as a Padre on May 4 vs. LAD, with both HR coming off Rich Hill...it marked the 1st of 4 multi-HR games for Machado in 2019 (also: June 13 at COL, June 29 vs. STL and July 13 vs. ATL) and he finished the campaign with 50 career multi-HR games.
- Homered the day before on May 3 vs. LAD off Clayton Kershaw, the 1st of 7 times in 2019 he would homer in back-to-back games.
- Hit safely in a season-high 13 consecutive games from June 12-26, batting .456 (26-for-57) with 6 2B, 7 HR and 16 RBI...it was the 3rd-longest hitting streak of his career and

- the 2nd-longest by a Padre in 2019, trailing only Fernando Tatis Jr.'s 14 game streak from July-26-August 10.
- Recorded an RBI in 8-straight games from June 16-25, 1 game shy of the Padres franchise record (3x: Jason Bartlett in 2011, Steve Finley in 1996 and Sixto Lezcano in 1982).
- In his return to Baltimore on June 25, homered in his 2nd at-bat, which was his 100th-career HR at Camden Yards.
- In his 4 games vs. BAL in 2019, he slashed .471/.526/.941 and hit 2 HR, 3 RBI and 6 runs scored.
- Hit his 200th career HR on July 20 at Wrigley Field, a 2-run HR off Jose Quintana...he became the 2nd-youngest 3B (27 years, 14 days old) to hit 200 HR in ML history, behind Eddie Matthews (25 years, 242 days).
- Made his 1st-career PH plate appearance in the 9th inning on September 12 vs. CHC...went 4,678 career PA before logging his 1st-career PH appearance, shattering the longest start-of-career streak of PA without pinch-hitting (among players to debut since 1961), ahead of Deivi Cruz's streak of 2,479 PA from 1997-2001...made his 2nd-career PH appearance 10 days later on Sept. 22 vs. ARI.
- Appeared in 156 games and made 154 starts, including 119 at 3B and 35 at SS.
- Grounded into 24 2B plays, the most in the NL and tied with Jose Abreu for the most in the majors.
- Hit .219 (62-for-283) in 78 games at Petco Park as opposed to a .289 mark (88-for-304) in 78 games on the road...when in opposing NL West ballparks, hit .306 (45-for-147) with 10 HR and 24 RBI...at Petco Park against the NL West, he hit .186 (22-for-118) with 5 HR and 15 RBI.

- Acquired by LAD from BAL on July 18, a day after the All-Star Game for their postseason run...appeared in the playoffs for the 3rd time and 1st since 2016 with BAL.
- Ended 2018 and his age-25 season with a 33.8 career WAR (wins above replacement), which is higher than Joe DiMaggio (33.6), Barry Bonds (33.3), Willie Mays (32.5) or Lou Gehrig (31.7) had amassed through their age-25 seasons.
- In 162 combined games between BAL and LAD, recorded his 1st-career 100+ RBI season (107) and matched his career high with 37 HR (also: 2016)...hit .297 (188-for-632) with 35 2B, 3 3B and 84 runs scored along with 14 SB, .905 OPS and a 6.2 WAR (FanGraphs).
- 1 of only 7 players to play in all 162 games in 2018, while also ranking among the Top 10 in several categories, including IBB (18, 3rd), hits (188, T-3rd), total bases (340, 4th), multi-hit games (54, T-6th), game-winning RBI (14, T-7th), RBI (T-8th), HR (T-9th), and runs created (116, 10th).
- Held the longest on-base streak in the majors in 2018 with a career-high 33-game mark from June 27-August 2... during the run, he posted a .328/.427/.566 slash line with 6 2B, 1 3B, 7 HR, 15 RBI, 17 runs and 5 SB.

- Selected to his 4th All-Star Game (also: 2013 and '15-16) and named the starting shortstop (2nd All-Star start) after batting .315 with 21 2B, 24 HR and 65 RBI in 96 games for BAL before the All-Star break.
- In the 1st half of the season, he ranked among AL leaders in RBI (T-4th), SLG (.575, 5th) OPS (.963, 5th), hits (115, T-5th), AVG (6th), HR (6th) and OBP (.387, 9th)...he joined Alex Rodriguez, Arky Vaughan, and Cal Ripken, Jr. as the only players to start an All-Star Game at 3B and SS.
- Acquired by LAD from BAL on July 18 in a 6-player trade...
   led LAD in the 2nd half of the regular season in hits (73),
   RBI (42) and ABs (267) and tying the club lead in HR (13),
   2nd in runs (36) and games (66) and T-2nd in 2B (14).
- LAD went 40-28 in the 2nd half after acquiring Machado and he finished the regular season with a 10-game hitting streak, going 13-for-40 (.325) with 2 2B, 2 HR, 11 RBI, 5 runs and a .947 OPS.

**POSTSEASON**: Hit safely in 11 of the Dodgers' 16 games (.227 overall) in their NL pennant-winning Postseason run... homered twice in the NLDS vs. ATL and again in Game 1 of the NLCS at MIL.

### 2017

- Appeared in all 6 of the Dominican Republic's World Baseball Classic games in March...hit .321 (7-for-26).
- Named AL Player of the Month for August, his 2nd-career AL Player of the Month award (also: April 2016)...in August, he hit .341 (43-for-126) with 6 2B, 13B, 12 HR and 35 RBI.
- Named AL Player of the Week for the week of Aug. 14-20, slashing .385/.370/.885 (10-for-26) with 1 HR and 12 RBI.
- Homered 5 times in the 6-game homestand (Aug. 18-23), including 2 walk-off HR (Aug. 18 and 23)...his 12 home runs in August were a career high for a single month.
- His walk-off grand slam on Aug. 18 vs. LAA was his 3rd homer of the game...he became the 13th player in ML history with 3 HR in a game with the last 1 being a walk-off.
- Hit 3 grand slams in 2017...his 6 grand slams from 2016-17 were the most in the majors...became just the 10th player in ML history to hit 3 grand slams in a calendar month.
- Hit a ML-leading 3 walk-off HR in 2017 (Aug. 18 vs LAA, Aug. 23 vs. OAK and Sept. 5 vs. NYY).

### 2016

- Selected to his 2nd consecutive and 3rd-career All-Star Game (also: 2013 and 2015) and elected the starting 3rd baseman by fan balloting...finished 5th in AL MVP voting.
- Hit 11 HR as a SS and 26 HR as a 3B, becoming the 2nd player in ML history to homer at least 10 times as a SS and 20 times as a 3B in the same season (also: Howard Johnson, NYM in 1989; 26 HR as 3B, 10 HR as SS).
- Named AL Player of the Month for April, batting .344 (33for-96) with 10 2B, 7 HR, 16 RBI, and 20 runs scored.

- Played his 500th career game on May 30 vs. BOS...logged 211 XBH within his 1st 500 games, passing Cal Ripken, Jr. (208) for the Orioles record.
- Served a 4-game suspension after charging the mound, following being hit by a pitch on June 7 vs. KC by Yordano Ventura.
- Homered in the 1st, 2nd, and 3rd innings on August 7 at CWS...became the 2nd player in ML history to homer in each of the 1st 3 innings of a game (also: CWS Carl Reynolds on July 2, 1930 at NYY)...also became the 9th player in ML history to homer in 3 consecutive innings and 1st since Kevin Mench (TEX) on June 30, 2005 vs. LAA.
- Hit his 100th-career home run on Aug. 30 vs. TOR, becoming the fastest Oriole (in terms of age) to reach the 100-career home run plateau at 24.055...Eddie Murray (1980) did so at age 24.177.

**POSTSEASON**: Went 1-for-4 in BAL's 5-2 AL Wild Card game defeat to TOR on October 4.

### 2015

- Earned his 2nd Rawlings Gold Glove Award and 2nd All-Star game selection...finished 4th in AL MVP voting.
- Led all AL 3B in total chances (488), double plays (38), range factor/9.0 innings (3.09) and range Factor/game (3.01)...also ranked 2nd in assists (337) and putouts (132).
- Was the only player in the majors to play in all 162 regular season games.
- Named AL Player of the Week for the period ending on June 14 after batting .458 (11-for-24) with 12B, 2 HR, and 5 RBI (2nd career AL POW honor, also: 8/12/12).
- Named a player selection to the 2015 All-Star Game, his 2nd career ASG selection (also: 2013) and went 1-for-2 with an RBI-double and a run scored, driving in Brock Holt in the 7th inning to give the AL a 4-2 lead.
- Made his 1st ML appearance at SS in the top of the 12th inning on Aug. 23 vs. MIN and made his 1st-ML start at SS on Aug. 31 vs. TB (his 1st professional start at SS since Aug. 8, 2012 with Double-A Bowie).
- Logged his 500th-career hit with a single in the 5th inning on September 22 at WSH.

- Played in just 82 games after beginning the season on the 15-day DL (retro: March 21), recovering from left knee surgery.
- Reinstated from the DL on May 1 and made his season debut that night in the 2nd game of a doubleheader vs. PIT.
- Hit .210/.263/.276 in his 1st 26 games (May 1-30), before finishing the season batting .311/.353/.505 with 10 HR and 27 RBI in his final 56 games (May 31-August 11).
- Suspended 5 games from June 30-July 5 (G1) for



"intentionally throwing his bat on the field" in the 8th inning on June 8 vs. OAK.

### 2013

- Hit 51 2B, leading the AL and becoming the 2nd player in ML history to record 50+ 2B in a season during which he was 20 years old, joining Alex Rodriguez (54 in 1996).
- Named to his 1st-career All-Star team as reserve 3B (0-for-1), collecting the 9th-most votes in the AL (4,101,089).
- Won his 1st-career Gold Glove Award, the 1st Orioles 3B to win the award since Brooks Robinson in 1975...led all AL 3B in fielding % (.973), assists (355) and DP turned (42).
- Won the Platinum Glove, given annually to the best individual defender in each league.
- Posted a 4.4 defensive WAR, pacing all AL defenders and ranking 3rd-highest in the majors in 2013.
- Finished the season leading the AL in 2B (51) and ABs (667), 6th in hits (189), 7th in multi-hit games (55), T-7th in XBH (68), 10th in total bases (288) and T-16th in runs (88).
- Made his 1st-career Opening Day roster and became the 4th Oriole to start on Opening Day at 20-or-younger.
- Snapped his 1,206 consecutive innings played streak on June 27 vs. CLE (1st-career ejection).
- Suffered a torn medial patellofemoral ligament in his left leg on September 23 at TB...placed on 60-day DL on Sept. 24 for the remainder of the season...on Oct. 14 in California, Dr. Neal ElAttrache performed an arthroscopy and open reconstruction of the medial patellar femoral ligament...a hamstring tendon was used to graft a replacement for the ruptured ligament.

### 2012

- Began the season playing in 109 games for Bowie (AA) before having his contract selected by BAL on August 9 and making his ML debut that night against KC.
- Went 2-for-4 with a 3B in his ML debut, becoming the 1st Orioles position player to debut before age 21 since Eugene Kingsale on September 3, 1996.
- Homered twice in his 2nd ML game at 20 years, 35 days old...became the 1st player in modern ML history (since 1900) to hit 2 HR and a 3B in his 1st 2 career games in the majors...also became the youngest player in ML history to have a multi-HR game in either his 1st or 2nd career game.
- Became the 1st player since at least 1918 to hit 3 homers in his 1st 4 career games at age 20-or-younger.
- Named Co-American League Player of the Week with BOS' Adrian Gonzalez for the week ending Aug. 12, becoming the youngest POW winner in either league and in the 10-year history of MLB's Player of the Week Award... was the 1st position player to be honored in his 1st week of eligibility and the youngest player ever to win the award.
- · Selected to his 2nd consecutive Futures Game roster.

**POSTSEASON:** Became the 2nd-youngest player (20.096) in ML history to homer in the postseason in Game 3 of the ALDS at NYY on October 10, 2012...was passed on the list by Bryce Harper 2 days later on October 12, 2012 (19.362).

### 2011


- Split the season between Delmarva (A) and Frederick (A)...in the 2nd half with the Keys, was 58-for-237 (.245) with 3 3Bs, 5 HR, 22 BB and 8 SB in 63 games.
- Following the season, ranked as the 2nd-best prospect in the Orioles system and the No. 11 prospect in all of baseball by Baseball America.
- Named the MVP of the Mills Cup with a HR and 7 RBI...in the playoffs, he went 11-for-32 (team-high .344) with 9 RBI, 11 hits, 4 2B, 1 HR, 5 XBH, a .447 OBP and .563 SLG.
- Selected to his 1st-career US roster for the Futures Game in Phoenix.

### 2010

 Named the best prospect in the Orioles organization by Baseball America following his 1st professional stint...
 homered for his 1st professional hit in his 2nd-career game on August 28 vs. DSL Rays (R).

### PERSONAL

- Married to Yainee, who is the sister of former Padres 1st baseman and recently retired, Yonder Alonso. The couple married on in the offseason in 2014 in Angers, France, right outside of Paris.
- Yonder, whom Manny considers one of his best friends, introduced Manny to Yainee in 2009, when the three of them went to lunch one day after classes at the University of Miami. Yonder had taken Manny under his wing, and while they were training for the season together, Manny and Yainee became friends. In 2011, Yonder invited Manny to join them on a family vacation in Spain, and it was at that time when Yainee and Manny started dating.
- When he was 17, ate empanadas with then-teammate Bryce Harper while in Barquisimeto, Venezuela with the 2009 under-18 U.S. National Team for the Pan Am junior world championships. "Crushed them," Machado said.
- Graduated from Brito Miami Private High School and was drafted 3rd overall by the Orioles in 2010.
- Manny's grandfather, Francisco Nuñez, had the largest impact on his passion for baseball. He passed away during his senior year of high school and Machado writes his initials (FN) in the infield dirt as he takes the field every game.
- Manny and Yainee have a dog named "Kobe" (named after Kobe Bryant).



						MA	NNY	MAG	CHA	D0 (	CARE	ER	BATT	TING	i								
Season	Team	League	AVG	G	AB	R	Н	2B	3B	HR	RBI	BB	S0	SB	CS	OBP	SLG	OPS	PA	НВР	SAC	SF	GIDP
2010	ORI	ROK	.143	2	7	1	1	0	0	1	2	0	1	0	0	.143	.571	.714	7	0	0	0	0
	ABD	A(Short)	.345	7	29	2	10	1	1	0	3	3	2	0	0	.406	.448	.855	32	0	0	0	0
	2 Teams	Minors	.306	9	36	3	11	1	1	1	5	3	3	0	0	.359	.472	.831	39	0	0	0	0
2011	DEL	A(Full)	.276	38	145	24	40	8	2	6	24	23	25	3	1	.376	.483	.859	170	1	0	1	8
	FRE	A(Adv)	.245	63	237	24	58	12	3	5	26	22	48	8	5	.308	.384	.692	260	0	0	1	8
	2 Teams	Minors	.257	101	382	48	98	20	5	11	50	45	73	11	6	.335	.421	.756	430	1	0	2	16
2012	BAL	MLB	.262	51	191	24	50	8	3	7	26	9	38	2	0	.294	.445	.739	202	0	1	1	6
	BOW	AA	.266	109	402	60	107	26	5	11	59	48	70	13	4	.352	.438	.789	459	6	1	2	15
2013	BAL	MLB	.283	156	667	88	189	51	3	14	71	29	113	6	7	.314	.432	.746	710	2	9	3	15
2014	BAL	MLB	.278	82	327	38	91	14	0	12	32	20	68	2	0	.324	.431	.755	354	3	2	2	13
	FRE	A(Adv)	.667	3	12	5	8	4	1	0	2	1	1	1	0	.692	1.167	1.859	13	0	0	0	0
2015	BAL	MLB	.286	162	633	102	181	30	1	35	86	70	111	20	8	.359	.502	.861	713	4	2	4	17
2016	BAL	MLB	.294	157	640	105	188	40	1	37	96	48	120	0	3	.343	.533	.876	696	3	0	5	14
2017	BAL	MLB	.259	156	630	81	163	33	1	33	95	50	115	9	4	.310	.471	.782	690	1	0	9	17
2018	BAL	MLB	.315	96	365	48	115	21	1	24	65	45	51	8	1	.387	.575	.963	413	0	0	3	14
	LAD	MLB	.273	66	267	36	73	14	2	13	42	25	53	6	1	.338	.487	.825	296	2	0	2	12
	2 Teams	MLB	.297	162	632	84	188	35	3	37	107	70	104	14	2	.367	.538	.905	709	2	0	5	26
2019	SD	MLB	.256	156	587	81	150	21	2	32	85	65	128	5	3	.334	.462	.796	661	6	0	3	24
2020	SD	MLB	.304	60	224	44	68	12	1	16	47	26	37	6	3	.370	.580	.950	254	0	0	4	9
Career	Multiple	MLB	.280	1142	4531	647	1268	244	15	223	645	387	834	64	30	.337	.488	.825	4989	21	14	36	141
Career	Multiple	Minors	.269	222	832	116	224	51	12	23	116	97	147	25	10	.349	.442	.791	941	7	1	4	31



									WI	LD <u>C</u>	ARD												
Season	Team	League	AVG	G	AB	R	Н	2B	3B	HR	RBI	BB	SO	SB	CS	OBP	SLG	OPS	PA	НВР	SAC	SF	GID
2012	BAL	MLB	.333	1	3	0	1	0	0	0	1	0	1	0	0	.333	.333	.667	4	0	1	0	0
2016	BAL	MLB	.250	1	4	0	1	0	0	0	0	0	0	0	0	.250	.250	.500	4	0	0	0	0
2020	SD	MLB	.143	3	14	1	2	0	0	1	1	0	2	0	0	.143	.357	.500	14	0	0	0	1
Career	Multiple	MLB	.190	5	21	1	4	0	0	1	3	0	3	0	0	.190	.333	.524	22	0	1	0	1
								D	IVIS	ON	SERI	ES											
Season	Team	League	AVG	G	AB	R	Н	2B	3B	HR	RBI	BB	S0	SB	CS	OBP	SLG	OPS	PA	HBP	SAC	SF	GID
2012	BAL	MLB	.125	5	16	2	2	1	0	1	1	2	5	0	0	.222	.375	.597	19	0	1	0	1
2018	LAD	MLB	.176	4	17	2	3	1	0	2	6	1	7	0	0	.222	.588	.810	18	0	0	0	1
2020	SD	MLB	.167	3	12	2	2	0	0	1	1	_1_	2	0	0	.231	.417	.647	13	0	0	0	0
Career	Multiple	MLB	.156	12	45	6	7	2	0	4	8	4	14	0	0	.224	.467	.691	50	0	1	0	2
							C	HAN	IPI0	NSH	IIP S	ERI	ES										
Season	Team	League	AVG	G	AB	R	Н	2B	3B	HR	RBI	BB	S0	SB	CS	OBP	SLG	OPS	PA	HBP	SAC	SF	GID
2018	LAD	MLB	.296	7	27	5	8	1	0	1	3	2	6	1	0	.367	.444	.811	30	1	0	0	3
								١	VOR	LD S	ERIE	S											
Season	Team	League	AVG	G	AB	R	Н	2B	3B	HR	RBI	BB	S0	SB	CS	OBP	SLG	OPS	PA	HBP	SAC	SF	GID
2018	LAD	MLB	.182	5	22	2	4	0	0	0	3	1	5	0	0	.208	.182	.390	24	0	0	1	0
							P0	STS	EAS	ON (	CON	IBIN	ED)										
Season	Team	League	AVG	G	AB	R	Н	2B	3B	HR	RBI	BB	S0	SB	CS	OBP	SLG	OPS	PA	HBP	SAC	SF	GID
2012	BAL	MLB	.158	6	19	2	3	1	0	1	2	2	6	0	0	.238	.368	.607	23	0	2	0	1
2016	BAL	MLB	.250	1	4	0	1	0	0	0	0	0	0	0	0	.250	.250	.500	4	0	0	0	0
2018	LAD	MLB	.227	16	66	9	15	2	0	3	12	4	18	1	0	.278	.394	.672	72	1	0	1	4
2020	SD	MLB	.154	6	26	3	4	0	0	2	2	1	4	0	0	.185	.385	.570	27	0	0	0	1
Career	Multiple	MLB	.200	29	115	14	23	3	0	6	17	7	28	1	0	.250	.383	.633	126	1	2	1	6
										.L-S													
Season	Team	League	AVG	G	AB	R	Н	2B	3B	HR	RBI	BB	S0	SB	CS	OBP	SLG	OPS	PA	HBP	SAC	SF	GID
2013	AL	MLB	.000	1	1	0	0	0	0	0	0	0	1	0	0	.000	.000	.000	1	0	0	0	0
2015	AL	MLB	.500	1	2	1	1	1	0	0	1	0	0	0	0	.500	1.000	1.500	2	0	0	0	0
2016	AL	MLB	.000	1	3	0	0	0	0	0	0	0	0	0	0	.000	.000	.000	3	0	0	0	0
2018 Career	AL Multiple	MLB MLB	.000	1 4	8	1	1	1	0	0	1	0	1	0	0	.000	.250	.000	8	0	0	0	0
_	CA	REER TI	RANS	ACT	TONS	5												(	PT	ONS	USE	:D:	0/3
2016		nod by DAI	20.06	et se	und a-	doc+:-	n /2-	d over	-: ۱۱۱۸	the F	ires W	ar Di	2VC= P	roft f	٠	+ 16							
2010	) Sig	ned by BAL Juired by L <i>l</i>											-				and I	Qulan !	Rann	on Iul	v 19		



Weight: 174 Throws: R

too-coo-PEE-ta tucupita67

**Full Name** Date of Birth Current Residence 2021 Opening Day Age **MLB Service Time** How Obtained Contract Status

Tucupita Jose Marcano Circelli

September 16, 1999 in Tucupita, Venezuela

Tucupita, Venezuela

Signed as an international free agent on July 2, 2016

Signed through 2021

### **QUICK HITS**

- Entered 2021 rated by MLB Pipeline as the Padres No. 1 international prospect. Also ranked by Baseball America as SD's No. 9 overall prospect and their No. 3 infield prospect, behind C.J. Abrams (No. 2 overall) and Ha-Seong Kim (No. 5 overall).
- In 212 minor league games entering 2021, he has 99 walks to just 76 career strikeouts.

### **2020 SEASON**

- Spent the season at the Padres' alternate training site in the 60-man player pool...had his contract selected and was added to the 40-man roster on November 20, 2020.
- Entered 2021 rated by Baseball America as the Padres' No. 9 overall prospect and their No. 3 INF prospect, behind C.J. Abrams (No. 2 overall) and Ha-Seong Kim (No. 5).
- Ranked by MLB Pipeline as the Padres No. 1 international prospect.

### 2019

- Appeared in a career-high 111 games for Single-A Fort Wayne, batting .270 (124-for-460) with a .323 OBP.
- Also set career highs in hits (124), RBI (45), runs scored (55), ABs (460), doubles (19), HR (2), BB (35), SO (45).
- Played 42 games at 3B (40 GS), 40 games at SS (37 GS) and 32 G at 2B (all starts).

### **ACCOLADES**

Midwest League Player of the Week (May 5, 2019 - Fort Wayne)

Arizona League Post-Season All-Star (2018, AZL Padres 2)

- · Was called up to for the Lake Elsinore Storm's playoff run and posted a .858 OPS...hit .370/.414/.444 with 2 doubles and 4 RBI in 7 games in the California League playoffs after posting a .660 OPS in the regular season for FW.
- Made his 1st Spring Training appearance in ML camp (as a minor league call-up), playing in just 3 Cactus League games and going 1-for-2 with a run scored.
- · Was the 2nd consecutive season in which he had 15 SB.
- · Placed on the 7-day IL on May 28 (retro May 27) with a sprained left thumb....reactivated June 8.

### 2017-18

- Began the 2018 season with Rookie-Level AZL Padres 2 and was promoted to Single-A Tri-City on August 8... combined to hit .366 (71-for-194) with five doubles, three triples, one home run, and 26 RBI...in 35 games for AZL Padres, played 18 games at 2B, 18 G at SS and 1 G at 3B...in 17 G for TC, played in 11 G at 2B and 6 at SS.
- Made his professional debut in 2017 with the Dominican Summer League Padres (R), batting .206 with a .337 OBP and 34 BB in 49 games.

### **PERSONAL**

From Tucupita, Venezuela.

					1	UCI	JPIT	A M	ARC	ANO	CAF	REER	BA	TTIN	G								
Season	Team	League	AVG	G	AB	R	Н	2B	3B	HR	RBI	BB	SO	SB	CS	OBP	SLG	OPS	PA	HBP	SAC	SF	GIDP
2017	DSL PAD	ROK	.206	49	170	17	35	4	2	0	15	34	15	10	3	.337	.253	.589	209	1	1	3	2
2018	SD2	ROK	.395	35	124	33	49	4	1	0	17	26	10	10	7	.497	.444	.940	160	2	5	3	2
	TRI	A(Short)	.314	17	70	12	22	1	2	1	9	4	6	5	0	.355	.429	.784	77	1	1	1	1
	2 Teams	Minors	.366	52	194	45	71	5	3	1	26	30	16	15	7	.450	.438	.888	237	3	6	4	3
2019	FW	A(Full)	.270	111	460	55	124	19	3	2	45	35	45	15	16	.323	.337	.660	504	3	3	3	4
Career	Multiple	Minors	.279	212	824	117	230	28	8	3	86	99	76	40	26	.357	.343	.701	950	7	10	10	9

### CAREER TRANSACTIONS

**OPTIONS USED: 0/3** 





Height: 6-4 Weight: 231

Throws: R

**Full Name** Date of Birth Current Residence 2021 Opening Day Age **MLB Service Time** MLB Debut

**How Obtained** 

Parker Michael Markel

September 5, 1990 in Newport Beach, California

Surprise, Arizona

0.066

May 12, 2019 @ BOS (with SEA)

Signed as a minor league free agent on November 17, 2020

mahr-KELL parkermarkel

### **QUICK HITS**

**PITCHER** 

- The 30-year-old right-hander brings his career 3.81 ERA across 228 minor league outings to his 6th organization, having spent time with Tampa Bay (2010-17), Arizona (2017), Seattle (2018), Pittsburgh (2019) and Los Angeles-AL (2019).
- Made 20 Major League appearances in 2019 between SEA and PIT.

### 2020 SEASON

- Spent the campaign at the Angels' alternate training site as part of their 60-man player pool but did not appear on the active roster.

### 2019

- Appeared in 20 Major League games (5 for SEA, 15 for PIT)...made his Major League debut on May 12 for SEA at
- Began the season with Arkansas (AA), appearing in 5 games and posting a 0.00 ERA (0 ER, 7.2 IP), with 2 hits, 2 walks and 18 strikeouts.
- Promoted to Tacoma (AAA) where he pitched in 8 games with a 0.93 ERA (1 ER, 9.2 IP), allowing 3 hits and 5 walks while fanning 17...earned Pacific Coast League Mid-Season All-Star honors.
- In second minor league stint with TAC, pitched to a 3.94 ERA (7 ER, 16.0 IP) over 12 app. with 25 strikeouts and a .148 opponent AVG.
- · Claimed off waivers by PIT on July 27...in additon to the 15 big league appearances for the Pirates, also made 4 scoreless outings for Indianapolis (AAA).
- Acquired by LAA from PIT in exchange for cash considerations on October 31.

### 2017-18

- In 2018, made 37 relief appearances for Sioux City of the American Association of Independent Professional Baseball, going 1-1 with a 4.17 ERA (19 ER, 41.1 IP) and 62 SO against 21 BB.
- Did not pitch in the 2017 season, but signed with ARI as a minor league free agent on December 18.

### **ACCOLADES**

Pacifc Coast League Mid-Season All-Star (2019, Tacoma)

New York-Penn League Mid-Season All-Star (2011, Hudson Valley)

### 2010-16

- Split the 2016 season between Montogmery (AA) and Durham (AAA)...spent the majority of the campaign with DUR, going 5-3 with a 2.52 ERA (17 ER, 60.2 IP) across 34 app. (1 start).
- Made a career-high 47 app. in 2015 between MON and DUR, going a combined 5-3 with a 3.43 ERA (23 ER, 60.1 IP).
- Worked exclusively out of the bullpen in 2014, making 45 relif appearances between Charlotte (A) and MON, going 2-4 with a 4.82 ERA (34 ER, 65.1 IP).
- Spent the entirety of 2013 with CHA, going 4-7 with a 6.37 ERA (58 ER, 82.0 IP) across 18 outings (16 starts).
- Made 24 app. (all starts) for Bowling Green (A) in 2012, going 11-5 with a 3.53 ERA (58 ER, 82.0 IP).
- Made 13 app (all starts) for Hudson Valley (A) in 2011, going 3-4 with a 3.14 ERA (20 ER, 57.1 IP) and a .207 opponent AVG.
- Made his professional debut in 2010 with the Gulf Coast League Rays (A), going 2-0 with a 1.74 ERA (2 ER, 10.1 IP).

### **PERSONAL**

 Drafted in the 39th round of the 2010 First-Year Player Draft out of Yavapai College (AZ)...ARI OF Kole Calhoun & former Padre reliever Kirby Yates are notable big leaguers that also attended Yavapai.

### PARKER MARKEL

NON-ROSTER INVITE

							PA	RKI	RM	IAR	KEL (	CAR	EEF	R PI	TCH	IINC	ì								
Season	Team	League	W	L	ERA	G	GS	CG	SHO	SV	IP	Н	R	ER	HR	НВ	BB	SO	WHIP	AVG	AB	WP	GIDP	TBF	NP-S
2010	RAY	ROK	2	0	1.74	7	0	0	0	0	10.1	8	2	2	0	0	3	13	1.06	.222	36	0	1	41	25/25
2011	HV	A(Short)	3	4	3.14	13	13	0	0	0	57.1	42	26	20	3	5	23	44	1.13	.207	203	2	11	232	N/A/N/A
2012	BG	A(Full)	11	5	3.53	24	24	0	0	0	120.0	117	55	47	6	6	34	96	1.26	.249	469	9	8	512	80/54
2013	CHA	A(Adv)	4	7	6.37	18	16	0	0	0	82.0	99	64	58	7	1	35	71	1.63	.298	332	8	9	374	N/A/N/A
2014	CHA	A(Adv)	2	3	5.18	29	0	0	0	2	48.2	54	31	28	2	5	17	37	1.46	.281	192	9	4	217	140/87
	MTG	AA	0	1	3.78	16	0	0	0	0	16.2	17	10	7	0	0	9	14	1.56	.258	66	0	4	75	332/207
2015	MTG	AA	5	3	3.23	42	0	0	0	3	53.0	55	24	19	4	2	26	39	1.53	.276	199	8	8	232	898/543
	DUR	AAA	0	0	4.91	5	0	0	0	0	7.1	5	4	4	1	0	5	7	1.36	.192	26	0	1	31	141/85
2016	MTG	AA	2	0	4.22	9	0	0	0	0	10.2	15	5	5	0	0	2	11	1.59	.319	47	1	0	49	196/127
	DUR	AAA	5	3	2.52	34	1	0	0	0	60.2	56	19	17	1	7	24	47	1.32	.247	227	7	10	260	980/608
2019	ARK	AA	2	0	0.00	5	0	0	0	1	7.2	2	0	0	0	0	2	18	0.52	.080	25	0	0	27	124/79
	TAC	AAA	2	0	2.60	22	0	0	0	8	27.2	13	9	8	3	2	21	44	1.23	.138	94	11	2	119	538/319
	IND	AAA	1	0	0.00	4	0	0	0	0	6.0	0	0	0	0	1	3	13	0.50	.000	17	1	1	21	99/59
	SEA	MLB	0	0	15.43	5	0	0	0	0	4.2	10	9	8	3	1	4	3	3.00	.435	23	1	0	28	123/70
	PIT	MLB	0	1	5.71	15	0	0	0	0	17.1	16	12	11	3	2	13	21	1.67	.239	67	1	1	82	337/199
	2 Teams	Minors	3	0	2.14	26	0	0	0	8	33.2	13	9	8	3	3	24	57	1.10	.117	111	12	3	140	637/378
	2 Teams	MLB	0	1	7.77	20	0	0	0	0	22.0	26	21	19	6	3	17	24	1.95	.289	90	2	1	110	460/269
Career	Multiple	MLB	0	1	7.77	20	0	0	0	0	22.0	26	21	19	6	3	17	24	1.95	.289	90	2	1	110	460/269
Career	Multiple	Minors	39	26	3.81	228	54	0	0	14	508.0	483	249	215	27	29	204	454	1.35	.250	1933	56	59	2190	3553/2193

	CAREER TRANSACTIONS	OPTIONS USED: 1/3
2009	Selected by DET in the 32nd round selection of the First-Year Player Draft (did not sign)	
2010	Signed by TB as a 39th round selection in the First-Year Player Draft, July 24	
2017	Signed by ARI as a minor league free agent, December 18	
2018	Signed by SEA as a minor league free agent, September 28	
2019	Claimed off waivers from SEA by PIT, July 27	
2019	Acquired by LAA from PIT in exchange for cash considerations, October 31	
2020	Signed by SD as a minor league free agent, November 17	



JORGE **MATEO** 



Height: 6-0 Weight: 199

Bats: R Throws: R

ma-TAY-oh

jorgemateord

INFIELDER/OUTFIELDER

Full Name
Date of Birth
Current Residence
2021 Opening Day Age
MLB Service Time
MLB Debut
How Obtained

Contract Status

Jorge Luis Mateo

June 23, 1995 in Santo Domingo, Dominican Republic

Santo Domingo Oeste, Dominican Republic

1.000

August 13, 2020 @ LAD (with SD)

Acquired from OAK in exchange for a PTBNL (Junior Perez) on June 30, 2020

Signed through 2021

### **QUICK HITS**

- Acquired by SD from OAK on June 30, 2020. Made his MLB debut on August 13 @ LAD.
- Played in 22 games for the Padres and made 7 appearances as a pinch-runner with 2 runs scored Played 5 games at 2nd, 3 games in left field, 3 in right field, 1 in center, and 4 as the DH.
- In 2015, led minor league baseball in stolen bases (82)... also led the minors in triples in 2018 (16) and 2019 (14)... has led his league in stolen bases three times (2016, 2015, 2013). as a Baseball America Double-A All-Star in 2017...named to the World Team in the 2016
- Named a Baseball America Double-A All-Star in 2017... named to the World Team in the 2016 Futures Game and the American League Team in 2019.

### 2020 SEASON

- Was acquired by SD from the Oakland Athletics in exchange for a PTBNL (Junior Perez) on June 30, 2020... was transferred to the Injured List on Opening Day (July 24) and recalled from the 60-Day IL on August 13.
- Played in 22 games for the Padres and made 7 appearances as a pinch-runner with 2 runs scored...played 5 games at 2nd, 3 games in left field, 3 in right field, 1 in center, and 4 as the DH.
- Made his MLB debut on August 13 @ LAD and collected his 1st MLB hit on August 27 vs. SEA (a double)...had his 1st-career multi-hit game the next day on August 28 @ COL, going 2-for-5 with a double and an RBI.
- Had 4 pinch-hit plate appearances, going 1-for-3 with a double and a walk.
- Went 2-for-4 with RISP (.500).
- On September 7 vs. COL, pinch ran for Greg Garcia in the 9th inning...scored from 1B on Jurickson Profar's walk off double...Mateo's speed was clocked by Statcast at 30.8 feet per second (MLB average was 27 ft. per sec)...he went 1st to 3rd (270 ft.) in 9.64 seconds for an average sprint speed of about 19.4 MPH.

**POSTSEASON**: Was named to the Padres Wild Card Series roster vs. STL but did not play...was not on the NL Division Series roster.

### **ACCOLADES**

MiLB.com Organization All-Star ('15 and '16 with NYY, '19 with OAK)

Futures Game Selection (2016, '19)

Pacific Coast League Mid-Season All-Star (Las Vegas, 2019)

Baseball America Double-A All-Star (Texas League, 2017)

### 2019

- Spent the entire season at Triple-A Las Vegas for the season consecutive year and batted .289 with 29 2B, 14 3B, 19 HR and 78 RBI in 119 G.
- Had career highs in AVG, SLG (.504), OPS (.834), runs (95), hits (154), home runs, RBI, XBH (62) and SO (145) and matched his high in ABs (532).
- Stole 24 bases, his fewest since 2014 (had 11 in 15 G)...
  was his 5th consecutive season with 20+ steals...led the
  minors in triples for the 2nd consecutive season...tied for
  second in the Pacific Coast League in hits.
- Led the A's farm system in triples, tied for 2nd in hits, ranked 3rd in SB, XBH and total bases.
- Named to the PCL Midseason All-Star team and played for the AL squad in the Futures Game...was honored with the Mayors Trophy at Las Vegas in voting by fans.
- Started 99 games at SS and 14 at 2B...committed 20 errors at SS (.957 fielding %) and 1 at 2nd (.984).
- Hit .197 with 10 RBI and 18 BB in 37 games for Toro Del Este in the Dominican Winter League following the season... rated as the A's No. 8 prospect by Baseball America.

- Spent the entire season at Nashville in his Triple-A debut and hit .230 with 3 HR and 45 RBI in a career-high 131 G.
- Logged 16 triples, the most in the A's system and 3 more than any other player in all of the minor leagues...matched the most by an A's minor league over the last 19 years (Jermaine Mitchell, 2011)...ranked 5th in the Pacific Coast League and T-2nd in the A's farm system with 25 SB...was caught stealing 10 times, tied for the most in the PCL.
- Appeared in 123 games at SS and four at 2B...led PCL SS in games, total chances (509), assists (340) and errors (23).

### JORGE **MATEO**

 Was rated as the A's ninth-best prospect by Baseball America following the season... played for Toros del Este in the Dominican Winter League.

### 2017

- Played for 3 different teams in 2 different organizations and combined to hit .267 with 30 2B, 18 3B, 12 HR and 57 RBI.
- Had 52 SB, tying for the lead in all of the minor leagues in 3B (Franchy Cordero, El Paso)...was 1 of 11 minor leaguers to reach double figures in doubles, triples, HR and SB.
- Ranked 3rd in the Florida State League in 3B (8) and 4th in SB (28) despite spending less than 3 months with Single-A Tampa.
- Named to the FSL Midseason All-Star team...tied for the TL lead in triples (7).
- Combined to hit .296 with 14 2B, 10 3B, 8 HR, 46 RBI and 24 SB in 60 G with his 2 Double-A teams (Trenton and Midland)...named a Baseball America Double-A All-Star.
- Appeared in 89 G at SS, including all 30 with Midland... committed 19 errors for a .952 fielding %.
- Named EL Batter of the Week in his 1st week at Double-A (June 26-July 2) after going 12-for-23 (.522).
- Traded to the A's with Dustin Fowler and James Kaprielian for Sonny Gray and international bonus money July 31 and was assigned to Midland.

- Hit .292 in 30 games with the RockHounds and went 8-for-43 (.186) with 7 runs, 4 RBI, 3 walks and 3 SB in 10 Postseason games for the TL Champion RockHounds.
- Played for Toros del Este in the Dominican Winter League following the season and was named the A's No. 3 prospect by Baseball America following the season.

### 2012-16

In 2016, spent the entire season with Tampa (A), hitting .254 with 16 2B, 9 3B, 8 HR, 47 RBI and 36 SB in 113 G... led all NYY minor leaguers in SB and led the Florida State League in SB and T-2nd in triples...selected to the FSL Mid-Season All-Star team and the 2016 MLB All-Star Futures Game (did not participate)...was tabbed by Baseball America as NYY's No. 4 prospect, as well as the organization's "Fastest Baserunner" and "Best Athlete"... in 2015, combined with Single-A Charleston and Single-A Tampa to hit .278 in 117 G...ranked 2nd in the organization in 3B (11) and led all minor leaguers in SB (82)...following the season, ranked by Baseball America as the NYY's No. 1 prospect, as well as the organization's "Fastest Baserunner," "Best Athlete" and "Best Defensive Infielder" and possessing the "Best Infield Arm"...hit .276 in 15 G with the GCL Yankees 1 (R) in 2014...in 2013, spent the season with the DSL Yankees 1, hitting .287...in his pro debut in 2012, hit .255 in 14 G with the DSL Yankees 2.

						J	ORG	E M/	ATEC	CA	REE	R BA	Ш	٧G									
Season	Team	League	AVG	G	AB	R	Н	2B	3B	HR	RBI	BB	S0	SB	CS	OBP	SLG	OPS	PA	HBP	SAC	SF	GIDP
2012	DSL NYY2	ROK	.255	14	55	15	14	2	1	1	8	12	11	4	1	.382	.382	.764	69	0	1	1	1
2013	DSL NYY1	ROK	.287	64	258	50	74	9	6	7	26	34	52	49	10	.378	.450	.828	299	5	0	2	2
2014	YAN	ROK	.276	15	58	14	16	5	1	0	1	7	17	11	1	.354	.397	.750	65	0	0	0	0
2015	CSC	A(Full)	.268	96	365	51	98	18	8	2	33	36	80	71	15	.338	.378	.716	409	3	4	1	4
	TAM	A(Adv)	.321	21	84	15	27	5	3	0	7	7	18	11	2	.374	.452	.826	91	0	0	0	0
	2 Teams	Minors	.278	117	449	66	125	23	11	2	40	43	98	82	17	.345	.392	.737	500	3	4	1	4
2016	TAM	A(Adv)	.254	113	464	65	118	16	9	8	47	33	108	36	15	.306	.379	.685	507	3	3	4	4
2017	MID	AA	.292	30	137	25	40	5	7	4	20	9	33	13	3	.333	.518	.852	147	0	0	1	0
	TRN	AA	.300	30	120	26	36	9	3	4	26	15	32	11	7	.381	.525	.906	140	2	1	2	0
	TAM	A(Adv)	.240	69	275	39	66	16	8	4	11	16	79	28	3	.288	.400	.688	297	3	2	1	1
	3 Teams	Minors	.267	129	532	90	142	30	18	12	57	40	144	52	13	.322	.459	.781	584	5	3	4	1
2018	NAS	AAA	.230	131	470	50	108	17	16	3	45	29	139	25	10	.280	.353	.633	510	5	2	4	6
2019	LV	AAA	.289	119	532	95	154	29	14	19	78	29	145	24	11	.330	.504	.834	566	4	0	1	5
2020	SD	MLB	.154	22	26	4	4	3	0	0	2	1	11	1	0	.185	.269	.454	28	0	1	0	1
Career	Multiple	MLB	.154	22	26	4	4	3	0	0	2	1	11	1	0	.185	.269	.454	28	0	1	0	1
Career	Multiple	Minors	.267	702	2818	445	751	131	76	52	302	227	714	283	78	.325	.422	.747	3100	25	13	17	23

	CAREER TRANSACTIONS	OPTIONS USED: 3/3
2012	Signed by NYY as an international free agent, January 28	
2017	Acquired by OAK from NYY along with Dustin Fowler and James Kaprielian for Sonny Gray and internat	ional slot money, July 31
2020	Acquired by SD from OAK in exchange for a PTBNL (Junior Perez) on June 30	



Weight: 242

### JOSHUA **MEARS**



Bats: R Throws: R 95 OUTFIELDER

Full Name
Date of Birth
Current Residence
2021 Opening Day Age
MLB Service Time
How Obtained

Contract Status

Joshua Livingstone Mears

February 21, 2001 in Kirkland, Washington

Kirkland, Washington

0.000

Signed as a second-round selection in the 2019 First-Year Player Draft

Signed through 2021

### **QUICK HITS**

- During a 2021 Spring Training game, belted a 117.3 mph HR laser to that traveled a projected 400 feet off COL right-hander Carlos Estévez. In 2020, only Giancarlo Stanton and Rowdy Telez hit harder home runs.
- Hit 7 home runs and swiped 9 bags in 10 attempts during his professional deubt with the Arizona Rookie-Level Padres in 2019.

### **2020 SEASON**

 Did not appear in the Padres 60-man player pool during the season.

- Hit safely in his final 6 contests to finish the campaign at a .455 clip (10-for-22), including 4 multi-hit efforts.
- Hit in the 2nd through 7th slots in the batting order, spending the most time hitting out of the #2 spot (12 games), slashing .348/.446/.783 with 5 of his 7 home runs.

### **PERSONAL**

- Hit .509 with 6 doubles, 10 home runs and team-leading 24 RBI as a senior at Federal Way High School (WA) in 2019.
- Committed to Purdue University prior to signing with the Padres.

### 2019

2019

- Made his professional debut with the Rookie-Level Arizona League Padres 1, hitting .253 (42-for-166) with 4 2B, 3 3B, 7 HR, 30 runs scored and 24 RBI in 43 games played...also converted 9 of his 10 stolen base attempts.
- Began his career hitting .175 (7-for-20) in 10 June games, .242 (15-for-62) in 16 July games and .313 (20-for-64) in 16 August games.

	JOSHUA MEARS CAREER BATTING																						
Season	Team	League	AVG	G	AB	R	Н	2B	3B	HR	RBI	BB	SO	SB	CS	OBP	SLG	OPS	PA	HBP	SAC	SF	GIDP
2019	SD1	ROK	.253	43	166	30	42	4	3	7	24	23	59	9	1	.354	.440	.794	195	4	0	2	4
Career	Multiple	Minors	.253	43	166	30	42	4	3	7	24	23	59	9	1	354	.440	.794	195	4	0	-2	4

Signed by SD as a second-round selection in the First-Year Player Draft, June 17

### CAREER TRANSACTIONS OPTIONS USED: 0/3



## ELANCON

Height: 6-2

Weight: 214 Throws: R

**RIGHT-HANDED** 

Full Name Date of Birth Current Residence 2021 Opening Day Age **MLB Service Time** MLR Debut **PITCHER** 

**How Obtained** 

Contract Status

Mark David Melancon

March 28, 1985 in Wheat Ridge, Colorado

Holmes Beah, Florida

April 26, 2009 vs. BOS (with NYY)

Signed as a Major League free agent on February 18, 2021

Signed through 2021

### muh-LAN-son

@Mark Melancon



mark\_melancon

### **QUICK HITS**

- The 3-time NL All-Star finished the 2020 season with the 6th-most saves (205) among active players and became the 52nd player in MLB history to reach the 200-save plateau since saves became an official stat
- Since making his ML deubt in 2009 through 2020, his 57.5 ground ball % ranked 6th-best among qualified active relievers
- Named the Trevor Hoffman NL Reliever of the Year in 2015 after leading the majors in saves (51) and finishing 8th in NL Cy Young voting.
- Was a member of the gold-medal winning Team USA in the 2017 World Baseball Classic.

### 2020 SEASON

- In his 2nd year with ATL, went 2-1 with a 2.78 ERA (7 ER, 22.2 IP) and 11 saves in 13 opportunities in 23 appearances.
- · His 11 saves were tied for the 3rd-most most in the National League...finished the campagin with 205 career saves, the 6th-most among active pitchers.
- Recorded his 200th career save on August 30 to become the 52nd player in MLB history to reach the milestone since it became an official stat in 1969.
- Blew his first save of the season on August 22 and his first chance since ATL acquired him at the 2019 trade deadline...he had been 15-for-15 in save chances since that date, the most saves in the Majors without a blown opportunity during that span.

**POSTSEASON**: Converted both of his save opportunities across 7 appearances, allowing just 1 unearned run with a .091 opponents AVG and 5 strikeouts against 0 walks.

### 2019

- Combined to go 5-2 with a 3.61 ERA (27 ER, 67.1 IP) and 12 saves in 66 games between SF and ATL.
- Acquired by ATL from SF on the July 31st trade deadline in exchange for RHPs Dan Winkler and Tristan Beck.
- In 23 appearances for ATL, went a perfect 11-for-11 in save chances and pitched to a 3.86 ERA (9 ER, 21.0 IP).

### **ACCOLADES**

National League All-Star (2013, '15-16 with PIT)

Trevor Hoffman National League Reliever of the Year (2015, PIT)

MLB.com Setup Man of the Year (2013, PIT)

- Allowed 6 runs in 5.1 IP (10.13 ERA) over his first 7 outings with ATL...in his final 16 appearances, went 1-0 with a 1.72 ERA (3 ER, 15.2 IP) and 10 saves.
- Induced 121 ground balls, T-6th most in the majors among relievers...his 62.1 ground ball % was 4th-best.
- Allowed opponents to bat .311 (19-for-61) with RISP, but just .167 (4-for- 24) in such situations with two outs.
- Compiled a 4.30 ERA (18 ER, 37.2 IP) over his first 36 appearances of the season (all with SF)...over his final 30 games between the two clubs, pitched to a 2.73 ERA (9 ER, 29.2 IP) and saved all 12 opportunities.

POSTSEASON: Pitched in 3 of ATL's 5 postseason games, going 0-1 with a 12.00 ERA (4 ER, 3.0 IP)...converted two of his three save opportunities.

### 2018

- In his 2nd season with SF, went 1-4 with 3 saves, a 3.23 ERA (14 ER, 39.0 IP) and 31 SO against 14 walks across 41 appearances.
- Began the season on the 10-day IL with a flexor strain in his right elbow...transferred to the 60-day IL on April 28... returned from his rehab assignment and reinstated from the 60-day IL on June 1...missed the SF's 1st 56 games.
- Recorded his 1st save of the season on June 21 vs. SD
- · Opponents hit .302 off him, which ranked as the 6thhighest opponent AVG among relievers in the NL.
- His best stretch of the season was from Aug. 2-Sept. 18 when he posted a 1.20 ERA (2 ER, 15.0 IP) and went 2-for-2 in save opportunities over 16 app.

- Signed 2-year contract with two option years with SF on December 5, 2016.
- · Prior to the season, helped Team USA win the World Baseball Classic after being added to the roster for the

### MARK MELANCON



semifinals and finals (0.2 IP, 1 H, 0 R, 1 BB).

- Made 32 appearances for the Giants, going 1-2 with 11 saves in 16 opportunities, a 4.50 ERA (15 ER, 30.0 IP) and 29 SO against 6 walks.
- Had 2 separate stints on the IL: placed on the 10-day IL (right elbow tendinitis) from May 9-15 and from June 28-August 12 (right pronator strain).
- Underwent season-ending surgery September 12 to relieve compression in his right forearm...Dr. Steven Shin performed the surgery in Los Angeles.

### 2016

- Began the season with PIT and earned his 3rd career NL All-Star nod and his 2nd in a row...went 1-1 with a 1.51 ERA (7 ER, 41.2 IP) and 30 saves in 33 opportunities before being acquired by WSH on July 30 in exchange for Taylor Hearn and Felipe Vazquez.
- Went on to go 1-1 and convert 17 of 18 save chances for the Nationals, posting a 1.82 ERA (6 ER, 29.2 IP) with 27 SO against 3 walks.
- On the season between PIT and WSH, combined to go 2-2, with a 1.64 ERA and converted 47 of 51 save opportunities in 75 relief appearances.
- From April 23, 2015 to September 14, 2016, his clubs won 95 consecutive games in which he had a save opportunity.
- His 47 saves overall were tied with BAL Zach Britton and LAD Kenley Jansen for 2nd-most in the Majors behind NYM Jeurys Familia (51).
- Ranked 3rd in the NL in save percentage (92.2%) and led all NL relievers with a 1.64 ERA.

**POSTSEASON**: Tossed 4.1-scoreless innings over 4 appearances against LAD in the NLDS

### 2015

- His 51 saves led MLB and established a PIT franchise record...stood as the 6th-most saves in a single season in NL history and became just 1 of 12 pitchers in MLB history to earn 50-or-more saves in a season (15th time overall).
- Went 3-2 with a 2.23 ERA (19er, 76.2 IP), across a career-high 78 games.
- Was named the Trevor Hoffman National League Reliever of the Year, earned his 2nd career NL All-Star nod and was selected to The Sporting News NL All-Star team.
- Converted a club record 35 straight save opportunities from April 23-August 15.
- Picked up a save in 10 consecutive games from May 22-June 10, matching the Pittsburgh club record held by Salomon Torres (2006) and Mike Williams (2002).
- Set a PIT record for most saves (11) in the month of June.
- Recorded his 100th career save and 30th of the season on

July 20 at Kansas City.

**POSTSEASON**: Pitched a scoreless 9th inning in PIT's 4-0 Wild Card Game defeat vs. CHC on October 7.

### 2014

- Went 3-5 with a 1.90 ERA (15 ER, 71.0 IP) with 71 SO/11 BB across 72 app...his 33 saves were 8th in the NL.
- Served as PIT's closer with Jason Grilli on the DL from April 26-May 23 and went 8-for-10 in save opportunities.
- Took over full-time closer duties when Jason Grilli was traded to LAA on June 27...converted a season-best 12 consecutive save chances from June 21- August 12.

**POSTSEASON**: Retired the 3 SF batters he faced (1 K) in PIT's 8-0 Wild Card Game defeat at PNC Park on Oct 1.

### 2013

- Posted the 2nd-lowest ERA (1.39) among NL relievers, trailing only ATL Craig Kimbrel (1.21).
- Earned his 1st career All-Star nod, replacing the injured Jeff Locke on the active roster.
- Served as closer after Jason Grilli went on the IL on July 23...finished the year with 16 saves, 2nd-most on the club.

**POSTSEASON:** Received his the 1st Postseason action of his career, going 1-0 with a 9.82 ERA (4 ER,3.2 IP) in 4 G... appeared in 4 of the 5 Division Series games vs. STL.

### 2012

 Appeared in 41 games out of the Red Sox bullpen in his lone season in BOS...went 0-2 with 1 save and a 6.20 ERA.

### 2011

- Took over as the Astros' closer in May and collected 20 saves in 25 opportunities...was T-3 in the NL with 8 relief wins.
- His 8 wins out of the bullpen were the most by a HOU reliever since Doug Henry also won 8 in 1998...the only member of HOU'S Opening Day roster to stay in the bullpen the entire season.
- Picked up his 1ST Major League save with a perfect 9th frame on May 6 @ PIT.

- Made 2 appearances for NYY (9.00 ERA, 4.0 IP) before being acquired by HOU along with Jimmy Paredes in exchange for Lance Berkman on July 31.
- Went on to make 20 appearances out of the HOU bullpen, posting a 3.12 ERA (6 ER, 17.1 IP).

## MARK **MELANCON**

 Made 43 relief app. between Round Rock (AAA) and Scranton/Wilkes-Barre, going 6-1 with a 3.41 ERA.

#### 2009

 Began the season with SWB (AAA) and was selected by NYY on April 25 and made his debut a day later at BOS... was NYY's 9th-best prospect by Baseball America.

#### 2006-08

• Split the 2008 season between SWB, Trenton (AA) and Tampa (A), going 8-1 with a 2.27 ERA (24 ER, 95.0 IP)... missed all of 2007 while recovering from Tommy John surgery, performed on October 31, 2006...made his profesisonal debut in 2006 with Staten Island (A), going 0-1 with a 3.52 ERA (3 ER, 7.2 IP).

- Married to Mary Catherine...they have three children; daughters Brooklyn (September 27, 2011) and Ella Grace (October 17, 2015) and son Jack David (April 19, 2014).
- Attended the University of Arizona after graduating from Golden (CO) HS...played baseball, basketball and football.
- Traveled to Auckland, New Zealand as an ambassador for Major League Baseball during the 2011 offseason; also spent time swimming with great white sharks in Southern New Zealand with his wife during the trip (another diver tagged one of the sharks "Melancon" in his honor).
- Grew up in Golden, CO, a former gold rush town located at the foothills of the Rocky Mountains. Coors Brewing Company is located in Golden and it's also the birthplace of the Jolly Rancher, a candy bought out by the Hershey Foods Corporation.

			_				ΜĄ	RK	MEL	.AN	CON	CAI	REE	R P	ITCI	IIN	G				_				
Season	Team	League	W	L	ERA	G	GS	CG	SHO	SV	IP	Н	R	ER	HR	НВ	BB	SO	WHIP	AVG	AB	WP	GIDP	TBF	NP-S
2006	SI	A(Short)	0	1	3.52	7	0	0	0	2	7.2	9	7	3	0	0	2	8	1.43	.281	32	1	0	36	59/48
2008	TAM	A(Adv)	1	0	2.84	13	0	0	0	0	25.1	26	9	8	2	1	6	20	1.26	.265	98	0	3	107	81/80
	TRN	AA	6	0	1.81	19	0	0	0	2	49.2	32	14	10	3	0	12	47	0.89	.183	175	1	5	190	131/131
	SWB	AAA	1	1	2.70	12	0	0	0	1	20.0	11	7	6	1	1	4	22	0.75	.162	68	1	3	75	274/184
2009	SWB	AAA	4	0	2.89	32	0	0	0	3	53.0	37	22	17	3	6	11	54	0.91	.196	189	5	8	208	794/519
	NYY	MLB	0	1	3.86	13	0	0	0	0	16.1	13	8	7	0	4	10	10	1.41	.217	60	3	2	74	256/147
2010	2 Teams	Minors	7	1	3.41	43	0	0	0	7	60.2	68	24	23	5	3	32	60	1.65	.285	239	7	13	277	1016/620
	RR	AAA	1	0	0.00	3	0	0	0	1	4.1	5	0	0	0	0	1	2	1.38	.278	18	0	1	19	55/38
	SWB	AAA	6	1	3.67	40	0	0	0	6	56.1	63	24	23	5	3	31	58	1.67	.285	221	7	12	258	961/582
	NYY	MLB	0	0	9.00	2	0	0	0	0	4.0	7	5	4	1	0	0	3	1.75	.389	18	0	1	19	64/40
	HOU	MLB	2	0	3.12	20	0	0	0	0	17.1	12	8	6	1	1	8	19	1.15	.194	62	2	1	71	285/173
	2 Teams		2	0	4.22	22	0	0	0	0	21.1	19	13	10	2	1	8	22	1.27	.238	80	2	2	90	349/213
2011	HOU	MLB	8	4	2.78	71	0	0	0	20	74.1	65	28	23	5	2	26	66	1.22	.234	278	1	6	309	1118/711
2012	PAW	AAA	0	0	0.83	21	0	0	0	11	21.2	15	2	2	0	2	3	27	0.83	.185	81	1	0	86	324/219
	BOS	MLB	0	2	6.20	41	0	0	0	1	45.0	45	31	31	8	3	12	41	1.27	.256	176	2	1	194	739/472
2013	PIT	MLB	3	2	1.39	72	0	0	0	16	71.0	60	15	11	1	1	8	70	0.96	.223	269	6	9	279	988/689
2014	PIT	MLB	3	5	1.90	72	0	0	0	33	71.0	51	15	15	2	3	11	71	0.87	.195	261	3	0	277	975/669
2015	PIT	MLB	3	2	2.23	78	0	0	0	51	76.2	57	22	19	4	2	14	62	0.93	.207	275	3	10	293	1088/738
2016	WSH	MLB	1	1	1.82	30	0	0	0	17	29.2	21	6	6	1	0	3	27	0.81	.202	104	3	4	107	418/273
	PIT	MLB	1	1	1.51	45	0	0	0	30	41.2	31	10	7	2	1	9	38	0.96	.205	151	1	2	163	605/413
	2 Teams		2	2	1.64	75	0	0	0	47	71.1	52	16	13	3	1	12	65	0.90	.204	255	4	6	270	1023/686
2017	SJ	A(Adv)	0	0	13.50	3	3	0	0	0	2.2	6	4	4	1	1	0	4	2.25	.462	13	0	0	15	54/42
	SAC	AAA	0	0	0.00	1	1	0	0	0	1.0	0	0	0	0	0	1	0	1.00	.000	2	0	1	3	15/8
	SF	MLB	1	2	4.50	32	0	0	0	11	30.0	37	16	15	3	1	6	29	1.43	.301	123	2	3	130	502/320
2018	SAC	AAA	0	0	0.00	4	0	0	0	0	3.2	2	0	0	0	0	0	4	0.55	.154	13	0	0	13	49/32
	SF	MLB	1	4	3.23	41	0	0	0	3	39.0	48	18	14	2	1	14	31	1.59	.302	159	4	6	174	654/409
2019	SF	MLB	4	2	3.50	43	0	0	0	1	46.1	49	19	18	3	2	16	44	1.40	.278	176	3	8	195	728/458
	ATL	MLB	1	0	3.86	23	0	0	0	11	21.0	22	9	9	1	0	2	24	1.14	.253	87	1	0	89	340/223
	2 Teams		5	2	3.61	66	0	0	0	12	67.1	71	28	27	4	2	18	68	1.32	.270	263	4	8	284	1068/681
2020	ATL	MLB	2	1	2.78	23	0	0	0	11	22.2	22	8	7	1	2	7	14	1.28	.262	84	1	2	95	323/211
Career	Multiple	MLB	30	27	2.85	606	0	0	0	205	606.0	540	218	192	35	23	146	549	1.13	.237	2283	35	55	2469	9085/5948
Career	Multiple	Minors	19	3	2.68	155	4	0	0	26	245.1	206	89	73	15	14	71	246	1.13	.226	910	16	33	1010	2797/1883

## MARK MELANCON

2021

Signed by SD as a Major League free agent, February 18



2014 PIT MLB 0 0 0 0.00 1 0 0 0 0 0 0 0 1 0 0 0 0 1 0 0 0 1 0								_					A ==											_		
2014 PRT ML8 0 0 0 000 01 0 00 0 0 0 0 0 0 0 0 0 0											V	VILD	CAI	RD												
2015 PT	Season						G																			NP-S
2012 ATL MLB 0 0 0 0 0 0 0 0 0 0 0 0 0 0 0 0 0 0 0			MLB	0	0		1	0					0		0			0	1	0.00						10/7
Career   Multiple   MLB   0   0   0   0   0   0   0   0   0				0						0					0			0				3				
Sesson   Team   League   W   L   ERA   6   GS   CG   SNO   SV   P   H   R   ERA   G   GS   CG   SNO   SV   P   H   R   ERA   GS   CG   SNO   GS   GS   CG   SNO   GS   GS   GS   GS   GS   GS   GS   G	2020	ATL	MLB	0	0	0.00	2	0	0	0	0	2.0	0	0	0	0	0	0	2	0.00	.000	6	0	0		23/17
Session   Team	Career	Multiple	MLB	0	0	0.00	4	0	0	0	0	4.0	1	0	0	0	0	0	3	0.25	.083	12	0	0	12	41/31
2013 PIT MLB 1 0 9 982 4 0 0 0 0 0 0 3 2 5 4 0 0 0 0 1 20 0 1 2 1 6 333  2016 WSH MLB 0 0 1 1200 3 0 0 0 1 4 1 3 0 0 1 0 0 0 2 5 1 1 2 1 5 18 88 16 0 0 1 18 6714  2020 ATL MLB 0 1 1 200 3 0 0 0 0 1 2 0 0 0 0 0 2 4 3 0 0 0 0 0 2 4 3 3 0 0 0 0 0 2 5 1 1 2 1 8 4 333  2016 WSH MLB 0 1 1 1200 3 0 0 0 0 0 1 2 0 0 0 0 1 2 0 0 0 0 0 0 0											DIV	ISIO	N SE	RII	ES											
2016	Season			W														BB		WHIP				GIDP		NP-S
2019 ATL MLB 0 1 12.00 3 0 0 0 2 3.00 8 8 4 4 0 0 0 2 4 3.33 5.00 16 0 0 18 67/4 2020 ATL MLB 0 0 0 0.00 2 0 0 0 0 1 2 0 0 0 0 0 0 0 0 0 0 0 0			MLB	1	0		4	0	0	0	0				4	2				1.64	.333	15				53/39
ATL   MLB   0   0   0   0   0   0   0   0   0	2016	WSH	MLB	0	0	0.00	4	0	0	0	1	4.1	3	0	0	0	0	2	5	1.15	.188	16	0	0	18	67/43
CHAMPIONSHIP SERIES  Seson Team League W L FAR G GS GS HO SV IP H R EN HR HB BB SO WHIP AVG AB WP GIDP TBF NP-S  2020 ATL MLB 0 0 0 0.00 3 0 0 0 1 21 21 2 1 0 0 0 0 0 0.86 200 10 0 0 10 3002  POSTSEASON (COMBINED)  Sesson Team League W L FAR G GS GS HO SV IP H R EN HR HB BB SO WHIP AVG AB WP GIDP TBF NP-S  2013 PIT MLB 0 0 0 0.00 1 0 0 0 0 0 0 0 0 0 0 0 0 0	2019	ATL	MLB	0	1	12.00	3	0	0	0	2	3.0	8	4	4	0	0	2	4	3.33	.500	16	0	0	18	67/44
CHAMPIONSHIP SERIES    Comparison   Team   League   W   L   ERA   G   GS   CG   SHO   SV   P   R   ER   HR   HB   BB   SO   WHIP   AVG   AB   WP   GIDP   TBF   NP-5	2020	ATL	MLB	0	0	0.00	2	0	0	0	1	2.0	0	0	0	0	0	0	3	0.00	.000	6	0	0	6	20/15
Season   Team   League   W   L   ERA   G   GS   CG   SHO   SV   IP   H   R   ER   HR   HB   BB   SO   WHIP   AVG   AB   WP   GIDP   TBF   NP-S-S-S-S-S-S-S-S-S-S-S-S-S-S-S-S-S-S-S	Career	Multiple	MLB	1	1	5.54	13	0	0	0	4	13.0	16	8	8	2	0	5	14	1.62	.302	53	0	1	58	207/141
POSTSEASON (COMBINED)  POSTSEASON (COMBINED)										CHA	MP	IONS	SHIF	SE	RIE	S										
POSTSEASON	Season	Team	League	W	L	ERA	G	GS	CG	SH0	SV	IP		R	ER	HR	НВ	BB	S0	WHIP	AVG	AB	WP	GIDP	TBF	NP-S
Team   League   W   L   ERA   G   GS   CG   SHO   SV   IP   H   R   ER   HR   HB   BB   SO   WHIP   AVG   AB   WP   GIDP   TBF   NP-S	2020	ATL	MLB	0	0	0.00	3	0	0	0	1	2.1	2	1	0	0	0	0	0	0.86	.200	10	0	0	10	30/23
2013 PIT MLB 1 0 9.82 4 0 0 0 0 0 3.2 5 4 4 2 0 0 1 2 164 .333 15 0 1 16 53/3  2014 PIT MLB 0 0 0 0.00 1 0 0 0 0 1.0 0 0 0 0 0 1.0 0 0 0									P	OST	SE <i>l</i>	SON	ı (C	OMI	BIN	ED)										
2014 PIT MLB 0 0 0 0.00 1 0 0 0 0 1.0 0 0 1.0 0 0 0	Season	Team	League	W	L	ERA	G	GS	CG	SHO	SV	IP	Н	R	ER	HR	НВ	BB	SO	WHIP	AVG	AB	WP	GIDP	TBF	NP-S
2015 PIT MLB 0 0 0 0.00 1 0 0 0 0 1 0 0 0 1 0 0 0 0	2013	PIT	MLB	1	0	9.82	4	0	0	0	0	3.2	5	4	4	2	0	1	2	1.64	.333	15	0	1	16	53/39
2016 WSH MLB 0 0 0 0.00 4 0 0 0 1 4.1 3 0 0 0 0 0 2 5 1.15 1.88 16 0 0 18 67/4 2019 ATL MLB 0 1 12.00 3 0 0 0 2 2 3.0 8 4 4 0 0 0 2 4 3.33 5.00 16 0 0 18 67/4 2020 ATL MLB 0 0 0 0.00 7 0 0 0 2 6.1 2 1 0 0 0 0 0 5 0.32 0.91 22 0 0 22 73/55 Career Multiple MLB 1 1 3.72 20 0 0 0 5 19.1 19 9 8 2 2 0 5 17 1.24 253 75 0 1 80 278/15  ***Season Team League W L ERA G GS CG SNO SV IP H R ER HR HB BB SO WHIP AVG AB WP GIPP TBF NP-5 2015 NL MLB 0 0 0 9.00 1 0 0 0 0 1.0 1 1 1 1 1 0 0 0 2 1.00 2.50 4 0 0 0 2 2 6/2  **Career Multiple MLB 0 0 0 9.00 1 0 0 0 0 1.0 1 1 1 1 1 1 0 0 0 2 1.00 2.50 4 0 0 0 4 17/14 2016 NL MLB 0 0 0 6.75 2 0 0 0 0 1 1 0 1 1 1 1 1 1 1 0 0 0 2 1.00 2.50 4 0 0 0 2 6/2  **Career Multiple MLB 0 0 0 6.75 2 0 0 0 0 1 1 1 1 1 1 1 1 1 1 1 1 1 1 1	2014	PIT	MLB	0	0	0.00	1	0	0	0	0	1.0	0	0	0	0	0	0	1	0.00	.000	3	0	0	3	10/7
2019 ATL MLB 0 1 1 12.00 3 0 0 0 0 2 3.0 8 4 4 0 0 0 2 4 3.33 5.00 16 0 0 18 67/4 2020 ATL MLB 0 0 0 0.00 7 0 0 0 0 2 6.1 2 1 0 0 0 0 5 0.32 .091 22 0 0 22 73/55  Career Multiple MLB 1 1 3.72 20 0 0 0 5 19.1 19 9 8 2 0 0 5 17 1.24 .253 75 0 1 80 278/15  Eason Team League W L ERA G GS CG SHO SV IP H R ER HR HB BB SO WHIP AVG AB WP GIDP TBF NP-S  2015 NL MLB 0 0 9.00 1 0 0 0 0 1 1 0 0 0 0 0 0 1 1 1 1 1	2015	PIT	MLB	0	0	0.00	1	0	0	0	0	1.0	1	0	0	0	0	0	0	1.00	.333	3	0	0	3	8/7
ATL MLB 0 0 0 0.00 7 0 0 0 2 6.1 2 1 0 0 0 0 0 5 0.32 0.91 22 0 0 22 73/55  Career Multiple MLB 1 1 3.72 20 0 0 0 5 19.1 19 9 8 2 0 5 17 1.24 253 75 0 1 80 278/15  Season Team League W L ERA G GS CG SH0 SV IP H R ER HR HB BB SO WHIP AVG AB WP GIDP TBF NP-5  2015 NL MLB 0 0 0 9.00 1 0 0 0 0 1.0 1 1 1 1 1 1 1 0 0 0 2 1.00 25 0 4 0 0 2 2 6/2  Career Multiple MLB 0 0 0 9.00 1 0 0 0 0 1.0 1 1 1 1 1 1 0 0 0 2 1.00 25 0 4 0 0 2 2 6/2  Career Multiple MLB 0 0 0 6.75 2 0 0 0 0 1.1 1 1 1 1 1 1 0 0 1 2 1.50 200 5 0 0 0 2 2 6/2  Career Multiple MLB 0 0 0 6.75 2 0 0 0 0 1 1 1 1 1 1 1 1 1 1 1 1 1 1 1	2016	WSH	MLB	0	0	0.00	4	0	0	0	1	4.1	3	0	0	0	0	2	5	1.15	.188	16	0	0	18	67/43
Career   Multiple   MLB   1   1   3.72   20   0   0   0   5   19.1   19   9   8   2   0   5   17   1.24   .253   75   0   1   80   278/15	2019	ATL	MLB	0	1	12.00	3	0	0	0	2	3.0	8	4	4	0	0	2	4	3.33	.500	16	0	0	18	67/44
ALL-STAR     Season   Team   League   W   L   ERA   G   GS   CG   SH0   SV   IP   H   R   ER   HR   HB   BB   SO   WHIP   AVG   AB   WP   GIDP   TBF   NP-S	2020	ATL	MLB	0	0	0.00	7	0	0	0	2	6.1	2	1	0	0	0	0	5	0.32	.091	22	0	0	22	73/55
Season   Team   League   W   L   ERA   G   GS   CG   SHO   SV   IP   H   R   ERA   HR   HB   BB   SO   WHIP   AVG   AB   WP   GIDP   TBF   NP-S	Career	Multiple	MLB	1	1	3.72	20	0	0	0	5	19.1	19	9	8	2	0	5	17	1.24	.253	75	0	1	80	278/195
2015 NL MLB 0 0 9.00 1 0 0 0 1.0 1 1 1 1 1 1 0 0 2 1.00 250 4 0 0 4 17/14 2016 NL MLB 0 0 0.00 1 0 0 0 0 1.1 0 1 1 1 1 1 1 0 0 2 1.00 3.00 000 1 0 0 2 6/2 Career Multiple MLB 0 0 6.75 2 0 0 0 0 1.1 1 1 1 1 1 0 1 2 1.50 200 5 0 0 6 23/16  CAREER TRANSACTIONS  OPTIONS USED: 3/  2006 Signed by NYY as a ninth-round selection in the First-Year Player Draft, June 7  2010 Acquired by HOU along with Jimmy Paredes from NYY in exchange for Lance Berkman and cash considerations, July 31  2011 Acquired by PIT with Stolmy Pimental, Ivan De Jesus & Jerry Sands from BOS in exchange for Joel Hanrahan & Brock Holt, Dec. 6  2016 Acquired by WSH from PIT in exchange for Taylor Hearn and Felipe Vazquez, July 30  Signed by SF as a Major League free agent, December 22												ALL-	STA	R												
2016 NL MLB 0 0 0.00 1 0 0 0 0 0 0 1 0 0 0 0 1 0 0 0 0	Season	Team	League	W	L	ERA	G	GS	CG	SHO	SV	IP	Н	R	ER	HR	НВ	BB	SO	WHIP	AVG	AB	WP	GIDP	TBF	NP-S
Career Multiple MLB 0 0 6.75 2 0 0 0 0 1.1 1 1 1 1 0 1 2 1.50 .200 5 0 0 6 23/16  CAREER TRANSACTIONS  OPTIONS USED: 3/  2006 Signed by NYY as a ninth-round selection in the First-Year Player Draft, June 7  2010 Acquired by HOU along with Jimmy Paredes from NYY in exchange for Lance Berkman and cash considerations, July 31  2011 Acquired by BOS from HOU in exchange for Kyle Weiland and Jed Lowrie, December 14  2012 Acquired by PIT with Stolmy Pimental, Ivan De Jesus & Jerry Sands from BOS in exchange for Joel Hanrahan & Brock Holt, Dec. 6  2016 Acquired by WSH from PIT in exchange for Taylor Hearn and Felipe Vazquez, July 30  Signed by SF as a Major League free agent, December 22	2015	NL	MLB	0	0	9.00	1	0	0	0	0	1.0	1	1	1	1	0	0	2	1.00	.250	4	0	0	4	17/14
CAREER TRANSACTIONS  Signed by NYY as a ninth-round selection in the First-Year Player Draft, June 7  Acquired by HOU along with Jimmy Paredes from NYY in exchange for Lance Berkman and cash considerations, July 31  Acquired by BOS from HOU in exchange for Kyle Weiland and Jed Lowrie, December 14  Acquired by PIT with Stolmy Pimental, Ivan De Jesus & Jerry Sands from BOS in exchange for Joel Hanrahan & Brock Holt, Dec. 6  Acquired by WSH from PIT in exchange for Taylor Hearn and Felipe Vazquez, July 30  Signed by SF as a Major League free agent, December 22	2016	NL	MLB	0	0	0.00	1	0	0	0	0	0.1	0	0	0	0	0	1	0	3.00	.000	1	0	0	2	6/2
2006 Signed by NYY as a ninth-round selection in the First-Year Player Draft, June 7 2010 Acquired by HOU along with Jimmy Paredes from NYY in exchange for Lance Berkman and cash considerations, July 31 2011 Acquired by BOS from HOU in exchange for Kyle Weiland and Jed Lowrie, December 14 2012 Acquired by PIT with Stolmy Pimental, Ivan De Jesus & Jerry Sands from BOS in exchange for Joel Hanrahan & Brock Holt, Dec. 6 2016 Acquired by WSH from PIT in exchange for Taylor Hearn and Felipe Vazquez, July 30 Signed by SF as a Major League free agent, December 22	Career	Multiple	MLB	0	0	6.75	2	0	0	0	0	1.1	1	1	1	1	0	1	2	1.50	.200	5	0	0	6	23/16
Acquired by HOU along with Jimmy Paredes from NYY in exchange for Lance Berkman and cash considerations, July 31  Acquired by BOS from HOU in exchange for Kyle Weiland and Jed Lowrie, December 14  Acquired by PIT with Stolmy Pimental, Ivan De Jesus & Jerry Sands from BOS in exchange for Joel Hanrahan & Brock Holt, Dec. 6  Acquired by WSH from PIT in exchange for Taylor Hearn and Felipe Vazquez, July 30  Signed by SF as a Major League free agent, December 22		C	AREER '	TRA	NS	ACTI	ON:	S														OF	PTI	DNS	USE	D: 3/3
2011 Acquired by BOS from HOU in exchange for Kyle Weiland and Jed Lowrie, December 14 2012 Acquired by PIT with Stolmy Pimental, Ivan De Jesus & Jerry Sands from BOS in exchange for Joel Hanrahan & Brock Holt, Dec. 6 2016 Acquired by WSH from PIT in exchange for Taylor Hearn and Felipe Vazquez, July 30 Signed by SF as a Major League free agent, December 22	200	6 Si	gned by N	YY as	a ni	nth-ro	und :	selec	tion	in the	First	t-Year	Playe	r Dra	ıft, Ju	ine 7										
Acquired by PIT with Stolmy Pimental, Ivan De Jesus & Jerry Sands from BOS in exchange for Joel Hanrahan & Brock Holt, Dec. 6  Acquired by WSH from PIT in exchange for Taylor Hearn and Felipe Vazquez, July 30  Signed by SF as a Major League free agent, December 22	2010	0 A	quired by	HOU	alon	g with	Jimi	ny Pa	rede	s fro	n NY	Y in ex	chan	ge fo	or La	nce B	Berkn	nan a	nd c	ash co	nside	ratio	ns, J	luly 31		
2016 Acquired by WSH from PIT in exchange for Taylor Hearn and Felipe Vazquez, July 30  Signed by SF as a Major League free agent, December 22	201	1 Ac	quired by	BOS	from	HOU i	n ex	chanç	je fo	r Kyle	Weil	and a	nd Jed	d Lov	vrie,	Dece	mbe	14								
Signed by SF as a Major League free agent, December 22	2012	2 A	quired by	PIT v	vith S	Stolmy	Pim	ental	, Ivaı	n De J	esus	& Jeri	ry Sar	nds f	rom	BOS i	n exc	hanç	je foi	r Joel I	Hanra	han a	& Br	ock Ho	lt, De	c. 6
· · · · · · · · · · · · · · · · · · ·	2010	6 A	quired by	WSH	fron	n PIT ir	ı exc	hang	e for	Taylo	r He	arn an	d Feli	pe V	azqu	ez, Jı	ıly 30	)								
2019 Acquired by ATL from SF in exchange for Tristan Beck and Dan Winkler, July 31		Si	gned by SI	F as a	Maj	or Lea	gue	free a	gent	, Dec	emb	er 22														
	2019	9 A	quired by	ATL f	rom	SF in e	exch	ange	for Ti	ristan	Bec	k and	Dan V	Vinkl	er, Ju	ıly 31										



Weight: 190 Throws: R

@Evan\_Miller14

evanmiller14

**RIGHT-HANDED** 

PITCHER

Full Name Date of Birth **Current Residence** 

2021 Opening Day Age MLB Service Time How Obtained

Contract Status

Evan Carl Miller

May 23, 1995 in LaPorte, Indiana LaPorte, Indiana

Signed as a 22nd-round selection in the 2016 First-Year Player Draft, June 24

Signed through 2021

## **QUICK HITS**

- In 2019 between Lake Elsinore (A), Amarillo (AA) and El Paso (AAA), set career highs in relief appearances (46), saves (15) and strikeouts (69) across 62.1 inning pitched.
- In the 1st half of the 2019 season, posted a 1.15 ERA (4 ER, 31.1 IP) in 23 games with Lake Elsinore (A), en route to being named to the California League Mid-Season All-Star team.

#### 2020 SEASON

• Received an invite to SD's Major League Spring Training and allowed 1 run across 4 relief appearances (2.25 ERA)... was not a part of the Padres' 60-man player pool during the regular season.

#### 2019

- Between Lake Elsinore (A), Amarillo (AA) and El Paso (AAA), owned a 3.74 ERA (24 ER, 62.1 IP) in 46 appearances (all in relief), setting career bests in appearances, saves and strikeouts.
- Began the season with LE, posting a 1.15 ERA (4 ER, 31.1 IP) with a .120 opponent AVG in 23 games with the Storm, en route to being named to the CAL Mid-Season All-Star team.
- · With LE, left-handed batters hit just .067 against him (2for-30) while righties hit .143 (11-for-77).
- Promoted to AMA on June 17 and posted a 4.39 ERA across 19 Double-A appearances...had 10.5 SO/9 and the Sod Poodles went 13-6 in games in which he appeared.
- Assigned to ELP on September 4, where he made 4 appearances and allowed 7 runs (all earned) in 4.1 IP to finish the season.
- Opponents hit just .209 against him between the 3 clubs with a 1.14 WHIP.

#### **ACCOLADES**

California League Mid-Season All-Star (2019, Lake Elsinore)

#### 2018

- Spent the full season with Fort Wayne (A) and made 41 appearances with a 2.54 ERA (18 ER, 63.2 IP) and a careerbest 1.04 WHIP.
- Fanned 61 batters and walked just 12 for a career-best 5.08 SO/BB ratio.
- Threw 8 wild pitches, the most he's thrown in single season in his career.
- · Between April and May to start the season, he had a 0.42 ERA (1 ER, 21.2 IP) with a .129 opponent AVG in 12 appearances (all in relief).

#### 2016-2017

 Split the 2017 campaign between Tri-City (A) and Fort Wayne (A), owning a collective 4.17 ERA (21 ER, 45.1 IP) in 24 games...in his 1st professional season in 2016, divided the season between TC and FW for a 2.05 ERA in 19 relief appearances.

- Son of David and Sherree Miller, Has 2 siblings, Matthew and Claire.
- · Went to LaPorte High School in LaPorte, Ind., and he was First Team All-Duneland Athletic League (DAL), DAL Most Valuable Pitcher, District Player of the Year, All-Area Honorable Mention and an Honorable Mention All-State in 2014.
- Attended Indiana Purdue University Fort Wayne (Indiana) for the 2015 and 2016 seasons and had a 10-10 record with a 5.38 ERA and 165 career strikeouts for the Mastodons. He holds the school record for strikeouts in a season with 94 in 2015.

## EVAN MILLER





							E	VA	N M	LLI	ER C <i>i</i>	<b>ARE</b>	ERI	PITO	CHII	NG									
Season	Team	League	W	L	ERA	G	GS	CG	SHO	SV	IP	Н	R	ER	HR	НВ	BB	S0	WHIP	AVG	AB	WP	GIDP	TBF	NP-S
2016	FW	A(Full)	0	0	1.93	4	0	0	0	0	4.2	4	1	1	0	0	2	4	1.29	.250	16	0	1	18	66/43
	TRI	A(Short)	1	3	2.08	15	0	0	0	2	26.0	16	9	6	1	0	15	25	1.19	.163	98	3	0	113	284/183
	2 Teams	Minors	1	3	2.05	19	0	0	0	2	30.2	20	10	7	1	0	17	29	1.21	.175	114	3	1	131	350/226
2017	FW	A(Full)	1	1	6.48	12	0	0	0	0	25.0	31	21	18	0	0	11	18	1.68	.301	103	0	2	116	402/252
	TRI	A(Short)	2	3	1.33	12	0	0	0	1	20.1	17	6	3	1	1	3	18	0.98	.239	71	0	4	79	221/158
	2 Teams	Minors	3	4	4.17	24	0	0	0	1	45.1	48	27	21	1	1	14	36	1.37	.276	174	0	6	195	623/410
2018	FW	A(Full)	5	6	2.54	41	0	0	0	6	63.2	54	28	18	3	1	12	61	1.04	.236	229	8	9	251	887/608
2019	AMA	AA	1	2	4.39	19	0	0	0	5	26.2	26	14	13	3	0	8	31	1.28	.255	102	2	2	112	429/284
	LE	A(Adv)	2	1	1.15	23	0	0	0	10	31.1	13	5	4	1	1	9	34	0.70	.121	107	-1	1	118	408/256
	ELP	AAA	0	0	14.54	4	0	0	0	0	4.1	9	7	7	1	1	6	4	3.46	.429	21	0	1	28	104/59
	3 Teams	Minors	3	3	3.47	46	0	0	0	15	62.1	48	26	24	5	2	23	69	1.14	.209	230	3	4	258	941/599
Career	Multiple	Minors	12	16	3.12	130	0	0	0	24	202.0	170	91	70	10	4	66	195	1.17	.228	747	14	20	835	2801/1843

CAREER TRANSACTIONS OPTIONS USEE
----------------------------------

Signed by SD as a 22nd-round selection in the First-Year Player Draft, June 14



# DREION

Height: 5-11

Weight: 222

Throws: L

Bats: I

more-eh-HONE @adrian\_morejon3

adrianmorejon40

LEFT-HANDED **PITCHER** 

Full Name Date of Birth **Current Residence** 2021 Opening Day Age MLB Service Time MLB Debut How Obtained

**Contract Status** 

Adrian Moreion Garcia February 27, 1999 in Havana, Cuba Port Au Prince, Haiti

July 21, 2019 @ CHC (wish SD)

Signed as an international free agent on July 7, 2016

Signed through 2021

#### **OUICK HITS**

- Entered the 2021 season rated by Baseball America as the No. 76 overall prospect, the Padres No. 4 prospect and the club's No. 2 pitching prospect. Also rated by Baseball America as having the best curveball and changeup in the Padres system in their annual tools survey in January 2021.
- · Made his ML debut on July 21 at CHC, becoming the 3rd player from the 2016 International Signing Class to make his ML debut, behind only TOR's RHP Elvis Luciano and INF/OF Lourdes Gurriel Jr.
- · At 20 years, 144 days old, Morejon became the 2ndyoungest Padre to making his pitching debut, behind only Jay Franklin (18 years, 172 days old on September 4, 1971).
- Selected to the 2019 Futures Game in Cleveland along with Padres farmhands LHP Mackenzie Gore and RHP Luis Patiño. Tossed a scoreless inning of relief, allowing 2 hits, and the trio combined for 3.2 scoreless innings of 2-hit ball.

#### 2020 SEASON

- Began the season at the alternate training site before being recalled on Aug. 18 and remaining with the ML squad for the rest of '20.
- · Made 4 starts (4.82 ERA, .216 AVG) and 5 relief outings (.450 ERA, .316 AVG).
- Posted a career-high 6.0 scoreless IP across 3 outings from Aug. 31-Sept. 10, allowing 7 hits, 0 BB and 7 SO.
- The Padres were 5-0 in games in his 1st 5 appearances of the regular season before going 1-3 in the final 4 games in which he appeared.
- Relied on 4 pitches: sinker (56.2%), changeup (17.4%), curve (16.5%) and slider (9.9%)...opponents were 3-18 (.167) vs. his changeup with a 57.1 percent whiff rate...the 96.6 average mph on his sinker ranked in the 92nd percentile.

POSTSEASON: Made 2 scoreless relief outings vs. STL in Games 2 and 3 of the Wild Card series...retired 6 of the 7 batters he faced in Game 3's 4-0 bullpen shutout to advance to the NLDS...started Game 3 in the NLDS vs. LAD and was tagged with the loss in SD's 12-3 defeat, allowing 3 runs on 2 hits and 2 walks while striking out 2.

#### **ACCOLADES**

Futures Game World Selection (2019, SD)

California League Mid-Season All-Star (2018, Lake Elsinore)

- Began the 2019 campaign in Amarillo (AA) where he went 0-4 with a 4.25 ERA (17 ER, 36.0 IP) in a career-high 16 starts with a .215 opponent AVG, 44 SO and 15 BB.
- The 20-year-old left-hander had his contract selected on July 21 and made his ML debut in a start against CHC at Wrigley Field that same day...allowed just 1 run (earned) on 3 hits in 2.1 IP with 1 SO...did not factor in the decision in what would eventually be a Padres' 5-1 win.
- Became the 3rd player from the 2016 International Signing Class to make his ML debut, behind only RHP Elvis Luciano and INF/OF Lourdes Gurriel Jr. of the Toronto Blue Jays...at 20 years, 144 days old, he became the 2ndyoungest Padre to making his pitching debut, behind only Jay Franklin at 18 years, 172 days old on September 4, 1971.
- · At the time of his debut, Morejon was the 3rd-best pitching prospect in the Padres system (No. 4 overall) by MLB.com and No. 48 among all ML prospects...listed as an Honorable Mention in Keith Law's midseason Top 50 prospects update during the All-Star break and entered 2019 rated as the No. 46 overall prospect by ESPN. com, No. 49 by MLB.com and No. 52 overall by Baseball America.
- Made his 1st ML relief appearance on July 25 at NYM, tossing 1.0 scoreless inning with 1 hit allowed and 1 SO... went on to make 2 more relief appearances in 2019.
- Made his 2nd-career start and his Petco Park debut on July 28 vs. SF (1.2 IP), 2 ER, 2 H, 3 BB) but did not factor into SD's 7-6 loss...4 of his 5 ML appearances were on the road (6.1 IP).
- Posted a 6.75 ERA with a .294 opponent AVG in 4.0 IP as a starter and a 13.50 ERA with a .455 opponent AVG in 4.0 IP as a reliever.
- Placed on the 10-Day IL on August 8 with a left shoulder impingement...was transferred to the 60-Day IL on Sept. 16 and missed the remainder of the season.

## ADRIAN **MOREJON**



#### 2018

201

- Spent the majority of the season with Lake Elsinore (A), going 4-4 in 13 appearances (all starts) with the Storm and posting a 3.30 ERA (23 ER, 62.2 IP).
- Made 2 stints on the 7-day DL, making 1 rehab start with AZL Padres 1 (R), working 2.2 IP and fanning 4.
- His 74 SO, 3.44 ERA and 65.1 IP between AZL 1 and LE set career highs in a single season.

- Split his 1st professional campaign between Tri-City (A) and Fort Wayne (A), making 13 appearances (all starts) while posting a 3.86 ERA (27 ER, 63.0 IP).
- Began the season with TC, logging 35 SO against 3 BB in 35.1 innings of work for the Dust Devils.
- Made his 1st postseason appearance with FW, starting 2 games with a 8.22 ERA (7 ER, 7.2 IP) with 5 BB and 7 SO.

							ADI	DIA	AL BA	۸DF	LON	CAI	) F F	חם	TC	HIM	_								
							Aυ	HΙΑ	M INI	UKE	JON	CAI	1EE	KP	TU	HIN	JI .								
Season	Team	League	W	L	ERA	G	GS	CG	SH0	SV	IP	Н	R	ER	HR	HB	BB	S0	WHIP	AVG	AB	WP	GIDP	TBF	NP-S
2017	FW	A(Full)	1	2	4.23	6	6	0	0	0	27.2	28	14	13	2	1	13	23	1.48	.264	106	4	3	120	490/303
	TRI	A(Short)	2	2	3.57	7	7	0	0	0	35.1	37	14	14	2	2	3	35	1.13	.266	139	5	2	146	505/338
	2 Teams	Minors	3	4	3.86	13	13	0	0	0	63.0	65	28	27	4	3	16	58	1.29	.265	245	9	5	266	995/641
2018	LE	A(Adv)	4	4	3.30	13	13	0	0	0	62.2	54	27	23	6	4	24	70	1.24	.233	232	1	5	263	1005/631
	SD1	ROK	0	1	6.75	1	1	0	0	0	2.2	5	2	2	0	0	0	4	1.88	.385	13	0	0	13	N/A/N/A
	2 Teams	Minors	4	5	3.44	14	14	0	0	0	65.1	59	29	25	6	4	24	74	1.27	.241	245	1	5	276	1005/631
2019	SD	MLB	0	0	10.13	5	2	0	0	0	8.0	15	9	9	1	0	3	9	2.25	.385	39	0	0	42	154/102
	AMA	AA	0	4	4.25	16	16	0	0	0	36.0	29	20	17	3	3	15	44	1.22	.215	135	2	0	154	596/377
2020	SD	MLB	2	2	4.66	9	4	0	0	0	19.1	20	11	10	7	0	4	25	1.24	.267	75	0	3	79	322/212
Career	Multiple	MLB	2	2	6.26	14	6	0	0	0	27.1	35	20	19	8	0	7	34	1.54	.307	114	0	3	121	476/314
Career	Multiple	Minors	7	13	3.78	43	43	0	0	0	164.1	153	77	69	13	10	55	176	1.27	.245	625	12	10	696	2596/1649

										V	VILD	CAI	RD												
Season	Team	League	W	L	ERA	G	GS	CG	SH0	SV	IP	Н	R	ER	HR	НВ	BB	S0	WHIP	AVG	AB	WP	GIDP	TBF	NP-S
2020	SD	MLB	0	0	0.00	2	0	0	0	0	3.0	1	0	0	0	0	0	2	0.33	.083	12	0	0	12	48/31

										DIVI	SIOI	N SE	RIE	S											
Season	Team	League	W	L	ERA	G	GS	CG	SH0	SV	IP	Н	R	ER	HR	НВ	BB	S0	WHIP	AVG	AB	WP	GIDP	TBF	NP-S
2020	SD	MLB	0	1	13.50	1	1	0	0	0	2.0	2	3	3	0	1	2	2	2.00	.250	8	1	0	11	50/29

								P	OST	SEA	SON	ı (C	DMI	BINI	ED)										
Season	Team	League	W	L	ERA	G	GS	CG	SH0	SV	IP	Н	R	ER	HR	НВ	BB	S0	WHIP	AVG	AB	WP	GIDP	TBF	NP-S
2020	SD	MLB	0	1	5.40	3	1	0	0	0	5.0	3	3	3	0	1	2	4	1.00	.150	20	1	0	23	98/60

	CAREER TRANSACTIONS	OPTIONS USED: 1/3
16	Signed by SD as an international free agent, July 7	



# **ISGROVE**

Height: 6-5

Weight: 230

Throws: R

@itsbuccnJoe59 mu59rove

**PITCHER** 

Full Name Date of Birth Current Residence 2021 Opening Day Age MLB Service Time MLB Debut How Obtained **Contract Status** 

Joseph Anthony Musgrove

December 4, 1992 in El Cajon, California El Caion, California

August 2, 2016 vs. TOR (with HOU)

Acquired by SD from PIT in a 7-player, 3-team trade on January 19, 2021.

Signed through 2021

#### **QUICK HITS**

**HOME SWEET HOME** The San Diego native and Grossmont High graduate grew up in El Cajon and attended Padres game Jack Murphy/Qualcomm Stadium and Petco Park, where his family had season tickets.

FULL CIRCLE Earned the start and tossed a perfect 1st inning for the USA Team in the 2016 All-Star Futures Game at Petco Park. Made his 1st ML start on the Petco Park mound on June 29, 2018 vs. SD, tossing 7.0 scorless innings in front of nearly 100 family members and friends.

**POSTSEASON RESUME** Made 7 relief appearances for the Astros during the 2017 World Series championship run. Earned the win in Game 5 of the World Series vs. LAD, tossing a scoreless 10th inning in HOU's 13-12 victory.

#### **2020 SEASON**

- The Pirates Opening Day starer made 8 appearances all starts) and went 1-5 with a 3.86 ERA (17 ER, 39.2 IP) with 55 strikeouts to just 16 walks.
- · Led the staff in strikeouts and posted career highs in SO/9 IP ratio (12.48) SO/9 IP and opponent AVG (.226, 33-for-146).
- · Among all ML pitchers (min. 8 starts) his 68.3 first-pitch strike % ranked 2nd behind Clayton Kershaw (69.7%).
- Placed on the 10-day IL on Aug. 11 (retro: Aug. 9) with right triceps inflammation...threw 2.0 IP of "live BP" in Altoona (AA) on Aug. 27 before being reinstated on Sept. 2.
- · Fanned a career-high 11 batters on Sept. 20 vs. STL, becoming the first Pirates pitcher to have back-to-back starts in the same season with at least 6.0 IP, zero runs and 10-or-more strikeouts.
- . Though he claimed his sole win of 2020 in his last start of the season on Sept. 26 at CLE, he received just 12 runs of support in the campaign, the fewest of any NL pitcher who made 8-or-more starts.
- Received just 4 runs of offensive support while he was on the mound in his first 8 starts before the Pirates scored him 8 in his final outing.
- Finished the season with 16.0 consecutive scoreless innings, the longest such streak on the team and T-6th longest in the NL.

#### **ACCOLADES**

World Series Champion (2017, HOU)

Futures Game Selection in San Diego (2016)

MiLB.com Organization All-Star (2015, HOU)

Baseball America Short-Season All-Star (2104, Tri-City) New York-Penn League Pitcher of the Week (Aug. 25, 2014 - Tri City)

- Set career highs and led the PIT staff in games (32), IP (170.1), starts (31) and strikeouts (157).
- Due to a rainout, made his season debut in relief on March. 31 at CIN and retired all 6 batters he faced in 2.0 scoreless. IP — his first big league relief outing since Sept. 28, 2017 with HOU.
- Made his first start of the season on Apr. 5 vs. CIN and tossed 7.0 scoreless innings for the win...did not allow an earned run in his first 18.1 innings of work.
- Gave up 15 runs (13 earned) in back-to-back starts on May 3 and May 9, raising season ERA from 1.54 to 4.20.
- Threw 75 pitches and gave up 1 hit in 7.0 scoreless innings while winning his second game on May 14 at ARI...won his 2nd straight start on May 19 in his hometown of San Diego (6.1 IP, 4 R, 3 ER).
- Gave up 3 HR in his start on May 30 vs. MIL...had surrendered just 2 HR in 59.0 IP prior to the start.
- Tossed a career-high 8.0 IP on June 5 vs. ATL...also had two hits at the plate.
- · Was ejected by home plate umpire Brian Gorman for "being the aggressor" after clipping Josh Donaldson on the 18th pitch of the game in the first inning on June 10 at ATL.
- Made his next start in Game 4 of the series in Atlanta on June 13, marking the first time since Joe Gibbon in 1963 in which a Pittsburgh pitcher made two starts in a series (August 9 in the 1st game of a doubleheader vs. HOU and then again on August 11 in the 4th game of that 5-game series).
- Pitched in Houston for the first time since winning Game 5 of the 2017 World Series and tossed 6.0 scoreless innings for the win on June 27.

## JOE **MUSGROVE**



- · Collected his first ML RBI on July 7 vs. MIL.
- Pitched 16.0 consecutive scoreless innings from June 21 to July 7.
- Pinch ran and scored winning run in walkoff victory on Aug. 23 vs. CIN.
- Tripled off Jeff Samardzija on Sept. 12 at Oracle Park the first triple by a PIT pitcher since Brian Burres on May 29, 2010.
- Made final start and the 100th appearance of his big league career — on Sept. 26 vs. CHC and picked up the win (2 ER, 6.0 IP).

#### 2018

- Acquired by PIT in January from HOU in the 5-player trade that sent Gerrit Cole to the Astros...saw limited action in Spring Training due to right shoulder discomfort and began the season on the IL...made 3 rehab appearances between Altoona (AA) and Indianapolis (AAA) before being reinstated on May 25.
- Made his season debut that night vs. STL and tossed 7.0 scoreless innings for the win (67 pitches)...also singled off John Gant for his first ML hit.
- Gave up 1 run in 7.0 IP and threw 100 pitches while winning his 2nd start on May 30 vs. CHC...also collected his 2nd hit with a single off Kyle Hendricks.
- Started in front of close to 100 family members and friends for his 1st career start in his hometown of San Diego at Petco Park on June 29, tossing 7.0 scoreless innings for the victory...also went 1-for-2 with a sac bunt at the plate.
- Went on the 10-day IL on July 3 (retro: June 30) with a right index finger infection...was reinstated on July 10 and started that night vs. WSH, striking out 9 but lost a 5-1 decision (2 ER, 6.0 IP).
- Threw 21 straight strikes to begin the game on Aug. 30 at STL, the most by any ML pitcher since 1988 when pitches were first tracked.
- Was shut down for the season after making his final start on Sept. 17...diagnosed with a stress reaction on the front of his pelvic bone and an abdominal wall muscle strain... had surgery on Oct. 19 to repair the abdominal wall and to help the stress reaction heal (surgery performed by Dr. Craig Smith in Los Angeles, CA).

#### 2017

- Made his first career Opening Day roster as the Astros' No. 4 starter in the rotation.
- Made his first 15 appearances as a starter and went 4-8 with a 6.12 ERA (55 ER, 78.0 IP) and .306 opp. AVG.
- Made his final 23 appearances in relief and went 3-0 with a 1.44 ERA (5 ER, 31.1 IP) and a .196 opponent AVG.

- His 1.44 ERA as a reliever ranked T-3 among AL relievers with at least 30.0 IP...was scored upon in just 4 of his 23 relief outings.
- Tossed 7.0 scoreless innings and threw a season-high 102 pitches in a 2-0 victory vs. BAL on May 26.
- Was on the IL with right shoulder discomfort between May 27 and June 12...optioned to Fresno on June 23 and made lone Triple-A start on June 29 vs. Albuquerque...recalled on July 5 and made 2 starts before moving to the bullpen.
- Pitched 12.1 consecutive scoreless innings over 9 relief outings between Aug. 2-25...recorded first 2 career saves in back-to-back outings on Sept. 16 vs. SEA and Sept. 20 vs. CHW

**POSTSEASON**: Made 7 total appearances during the postseason...was the winning pitcher in Game 5 of the World Series vs. LAD; pitched a scoreless 10th inning in HOU 13-12 victory.

- Began season with Corpus Christi (Astros' AA) and was charged with 1 ER in 26.1 innings of work...was leading the Texas League in ERA prior to his promotion to Fresno (AAA) on May 13.
- Went a combined 7-4 with a 2.74 ERA (26 ER, 85.1 IP) 87 strikeouts and just 10 walks in 16 minor league games (14 starts).
- Was the starting pitcher for the U.S. Team in the All-Star Futures Game and tossed a perfect first inning in front of his hometown crowd at Petco Park in San Diego.
- Recalled by HOU on Aug. 1 and made ML debut in relief on Aug. 2 vs. TOR...tossed 4.1 scoreless innings in his debut, allowing just 1 hit and 1 walk while striking out 8 in a 2-1 Houston loss...set a Major League record for strikeouts by a reliever in a ML debut...also set a franchise record for most scoreless relief innings in a ML debut, which was previously held by RHP Jose Cisnero (3.2 IP in 2013).
- Made his first big league start on Aug. 7 vs. Texas and gave up 1 run in 7.0 IP of a no-decision.
- Became the 3rd pitcher since 1913 to record at least six strikeouts and issue no more than one walk in each of his first three appearances in the Majors; the only other two to do it were RHP Johnny Cueto (2008) and RHP Masahiro Tanaka (2014).
- His 21 strikeouts over his first 3 games in the Majors marked the 3rd-most in club history behind RHP J.R. Richard (29 in 1971) and RHP Tom Griffin (26 in 1969).
- Received his first ML win Aug. 12 at TOR (2 ER, 7.0 IP/2er).
- Carried a no-hitter into the 6th inning on Sept. 20 at OAK, ultimately allowing 1 run in 5.1 IP in a 2-1 Astros' win.

## JOE MUSGROVE

#### 2011-15


- Earned Houston's 2015 minor league Pitcher of the Year honors and named an Mil.B.com Organization All-Star for the Astros..went 12-1 with a 1.88 ERA (21 ER, 100.2 IP) and 99 strikeouts against 8 walks in 19 games (14 starts) across three levels of the system...led all of minor league baseball in strikeout to walk ratio (12.38).
- Spent entire 2014 season in the New York-Penn League with Tri-City, earning Baseball America Short Season All-Star and Tri-City MVP honors....T-2nd in the league in SO (67) and ranked 3rd in IP (77.0) and WHIP (0.96)...named Pitcher of the Week for Aug. 18-24 after putting together back-to-back scoreless outings (13.0 IP)...went 1-0 with a 0.69 ERA (1 ER, 13.0 IP)) and 15 SO in the postseason.
- Spent first full season in 2013 pitching in the Gulf Coast League...began 2012 season with the Bluefield Blue Jays (R) before being acquired by HOU as part of a 10-player deal on July 20...began his professional career in 2011, splitting the campaign between the GCL Blue Jays and Bluefield (R).

- Is a 2011 graduate of Grossmont High School in El Cajon, CA, where he pitched and played first base..went 7-5 with a 2.40 ERA (27 ER, 78.2 IP) and 100 strikeouts in 14 games as a senior, while also batting .350 (36-for-103) with 9 HR and 32 RBI...was also a part of the offensive and defensive line on the football team.
- His first tattoo was an interlocking "S" and "D" set inside a baseball on his left arm with "est. 1992" underneath. His grandmother, Lucy Papitto, was not fond of the decision. Joe reminded her of that in a FaceTime call the day he officially beame a member of the Padres and 10 years after he got that ink. He pulled up his sleeve for her and said with a smile, "I told you it would play out."
- · Enjoys coffee and playing ping pong.
- His favorite player growing up was Padres pitcher Jake Peavey...wears No. 44 in his honor.

							JO	E N	IUS	GRO	VE C	ARI	EER	PIT	CHI	NG									
Season	Team	League	W	L	ERA	G	GS	CG	SHO	SV	IP	Н	R	ER	HR	НВ	BB	SO	WHIP	AVG	AB	WP	GIDP	TBF	NP-S
2011	2 Teams	Minors	1	1	4.01	9	7	0	0	0	24.2	19	12	11	1	6	5	18	0.97	.226	84	2	2	97	N/A/N/A
	BLU	ROK	1	0	0.00	1	0	0	0	0	3.0	2	0	0	0	0	1	2	1.00	.222	9	0	1	10	N/A/N/A
	BLU	ROK	0	1	4.57	8	7	0	0	0	21.2	17	12	11	1	6	4	16	0.97	.227	75	2	1	87	N/A/N/A
2012	2 Teams	Minors	0	1	4.24	6	1	0	0	0	17.0	19	8	8	0	1	4	19	1.35	.284	67	1	1	72	N/A/N/A
	BLU	ROK	0	0	1.13	2	1	0	0	0	8.0	5	1	1	0	1	0	9	0.63	.179	28	0	1	29	N/A/N/A
	GRN	ROK	0	1	7.00	4	0	0	0	0	9.0	14	7	7	0	0	4	10	2.00	.359	39	1	0	43	N/A/N/A
2013	AST	ROK	1	3	4.41	11	3	0	0	0	32.2	43	22	16	1	2	4	30	1.44	.303	142	3	4	149	N/A/N/A
2014	TRI	A(Short)	7	1	2.81	15	13	0	0	0	77.0	64	25	24	4	2	10	67	0.96	.224	286	0	4	301	N/A/N/A
2015	QC	A(Full)	4	1	0.70	5	3	0	0	0	25.2	22	4	2	0	1	1	23	0.90	.232	95	0	2	100	166/119
	LAN	A(Adv)	4	0	2.40	6	4	0	0	0	30.0	28	9	8	2	2	1	43	0.97	.243	115	2	2	118	90/61
	CC	AA	4	0	2.20	8	7	0	0	1	45.0	35	13	11	7	0	6	33	0.91	.210	167	2	4	174	626/415
2016	CC	AA	2	1	0.34	6	4	0	0	0	26.1	19	2	1	1	0	3	30	0.84	.192	99	1	1	102	360/266
	FRE	AAA	5	3	3.81	10	10	0	0	0	59.0	60	26	25	8	1	7	57	1.14	.262	229	1	6	237	819/587
	HOU	MLB	4	4	4.06	11	10	0	0	0	62.0	59	28	28	9	3	16	55	1.21	.250	236	0	4	256	980/650
2017	FRE	AAA	1	0	0.00	1	1	0	0	0	7.0	1	0	0	0	0	2	7	0.43	.050	20	0	2	22	84/53
	HOU	MLB	7	8	4.77	38	15	0	0	2	109.1	117	59	58	18	4	28	98	1.33	.277	422	4	11	462	1760/1205
2018	BRD	A(Adv)	0	0	6.00	1	1	0	0	0	3.0	5	2	2	0	0	0	2	1.67	.385	13	0	1	13	36/29
	ALT	AA	0	1	2.25	1	1	0	0	0	4.0	2	1	1	1	0	0	4	0.50	.143	14	0	0	14	34/28
	IND	AAA	1	1	5.06	2	2	0	0	0	10.2	10	6	6	0	0	2	11	1.13	.244	41	0	0	45	175/127
	PIT	MLB	6	9	4.06	19	19	0	0	0	115.1	113	56	52	12	8	23	100	1.18	.253	447	5	5	486	1628/1144
2019	PIT	MLB	11	12	4.44	32	31	0	0	0	170.1	168	98	84	21	9	39	157	1.22	.254	662	2	8	718	2657/1804
2020	PIT	MLB	1	5	3.86	8	8	0	0	0	39.2	33	17	17	5	2	16	55	1.24	.226	146	1	0	166	673/442
Career	Multiple	MLB	29	38	4.33	108	83	0	0	2	496.2	490	258	239	65	26	122	465	1.23	.256	1913	12	28	2088	7698/524
Career	Multiple	Minors	30	13	2.86	81	57	0	0	1	362.0	327	130	115	25	15	45	344	1.03	.238	1372	12	29	1444	2390/168

## JOE MUSGROVE





										DIVI	ISIOI	N SE	RIE	S											
Season	Team	League	W	L	ERA	G	GS	CG	SH0	SV	IP	Н	R	ER	HR	НВ	BB	S0	WHIP	AVG	AB	WP	GIDP	TBF	NP-S
2017	HOU	MLB	0	0	4.50	2	0	0	0	0	2.0	1	1	1	1	0	0	1	0.50	.143	7	0	0	7	30/24

									CHA	MP	IONS	SHIF	SE	RIE	S										
Season	Team	League	W	L	ERA	G	GS	CG	SH0	SV	IP	Н	R	ER	HR	НВ	BB	S0	WHIP	AVG	AB	WP	GIDP	TBF	NP-S
2017	HOU	MLB	0	0	27.00	1	0	0	0	0	0.2	2	2	2	0	0	0	0	3.00	.500	4	0	0	4	14/9

										WO	RLD	SEI	RIE	S											
Season	Team	League	W	L	ERA	G	GS	CG	SH0	SV	IP	Н	R	ER	HR	НВ	BB	S0	WHIP	AVG	AB	WP	GIDP	TBF	NP-S
2017	HOU	MLB	1	0	6.75	4	0	0	0	0	4.0	3	3	3	2	0	1	2	1.00	.214	14	0	0	16	46/34

								P	OST	SEA	SON	(CC	MI	BINI	ED)										
Season	Team	League	W	L	ERA	G	GS	CG	SHO	SV	IP	Н	R	ER	HR	НВ	BB	S0	WHIP	AVG	AB	WP	GIDP	TBF	NP-S
2017	HOU	MLB	1	0	8.10	7	0	0	0	0	6.2	6	6	6	3	0	1	3	1.05	.240	25	0	0	27	90/67

	CAREER TRANSACTIONS	OPTIONS USED: 1/3
2011	Signed by TOR as a first-round (46th overall) selection in the First-Year Player Draft, June 6	
2012	Acquired by HOU along with a PTBNL (Kevin Cormer) from TOR along with Francisco Cordero, Ben Fr Rollins and Asher Wojciechowski in exchange for David Carpenter, J.A. Happ and Brandon Lyon, July	
2018	Acquired by PIT from HOU along with Michael Feliz, Jason Martin and Colin Moran in exchange for G	errit Cole, January 13.
2021	Acquired by SD from PIT in exchange for Hudson Head, Omar Cruz, David Bednar and Drake Fellows three-team trade that sent Joey Lucchesi to NYM and Endy Rodríguez to PIT, January 19.	as part of the seven-player,



YERS

Weight: 206 Throws: R **OUTFIELDER** 

Full Name Date of Birth **Current Residence** 2021 Opening Day Age **MLB Service Time** MLB Debut

December 10, 1990 in Thomasville, North Carolina Thomasville, North Carolina

**How Obtained** 

**Contract Status** 

June 18, 2013 @ BOS (with TB)

William Bradford Myers

Acquired from TB with G. Reves, J. Castillo and R. Hanigan as part of 11-player, three-team trade that sent B. Smith, R. Rivera and J. Bauers to TB and J. Ross and PTBNL (T. Turner) to WSH on December 19, 2014

Signed through 2022 (club option for 2023)

#### @wilmyers

wil mvers

#### **OUICK HITS**

100+ CLUB Entered 2021 with 110 HR with the Padres, becoming the 8th player in club history to reach the 100-HR mark (next most is Ken Caminiti's 121 HR with SD).

COMEBACK KID In 2020, Myers was named a finalist for the Players' Choice NL Comeback Player of the Year with Adam Duvall and eventual winner Daniel Bard... slashed .239/.321/.418 in 2019, and .288/.353/.606 in 2020, setting career highs in SLG and OPS (.959).

WIL POWER After Fernando Tatis Jr. homered in the 6th and 7th innings in Game 2 of the 2020 Wild Card round vs. STL, Myers followed with 2 homers of his own in the 7th and 8th innings, marking the 2nd time in MLB history that teammates homered multiple times in the same Postseason game. The other time was 88 years earlier to the exact day, when NYY's Babe Ruth and Lou Gehrig did so on October 1, 1932. It was the fabled game in which Ruth called his shot in the 5th inning with the game tied 4-4 and Charlie Root pitching.

CYCLE MAN On April 11, 2017 at COL, hit the 1st cycle of the 2017 MLB season, the 2nd in Padres history and the 313th in MLB history. Prior to Myers' cycle, a Padre had fallen 1 hit shy of a cycle 384 times, including 280 times missing the triple.

HEY NOW, WIL'S AN ALL-STAR Earned 2016 National League All-Star honors for SD at Petco Park, starting at DH and batting cleanup (1-for-3, 2B).

HAVE A YEAR In 2016, became the 1st Padre to post a season with 25-or-more 2B, HR and SB. Was 1 of just 3 in MLB in 2016 to post those numbers, joining Mookie Betts and Mike Trout.

ROY BOY Named 2013 American League Rookie of the Year for the Tampa Bay Rays, becoming the 1st position player to win AL Rookie of the Year in fewer than 100 games and the 2nd in ML history, joining PHI Ryan Howard (2005, 88 games).

#### 2020 SEASON

• Posted a .606 SLG, the 2nd highest by a Padre in a single season (behind Ken Caminiti's .621 in '96)...ranked 3rd on the team in HR (17), and his 13.20 AB/HR was the 3rd best mark in club history in a season, behind just Fernando Tatis Jr. (13.18 in 2020) and Greg Vaughn (11.64 in 1998).

#### **ACCOLADES**

National League All-Star (2016, SD)

Home Run Derby Participant (2016)

National League Player of the Month (June 2016, SD)

American League Rookie of the Year (2013, TB)

American League Rookie of the Month (September 2013, TB)

Baseball America Major League All-Rookie Team (2013, TB) MLB Player's Choice AL Outstanding Rookie (2013, TB)

	ALL-TIME HOME	RUN LEADERS	, SD
	Player	Season	HR
1	Nate Colbert	1969-1974	163
2	Adrian Gonzalez	2006-2010	161
3	Phil Nevin	1999-2005	156
4	Dave Winfield	1973-1980	154
5	Tony Gwynn	1982-2001	135
6	Ryan Klesko	2000-2006	133
7	Ken Caminiti	1995-1998	121
8	Wil Myers	2015-2020	110

- Made 52 appearances in RF (all starts) and played in 2 games at 1B (1 start)...also made 2 appearances as the DH.
- Slashed 288/.353/.606 in 2020, setting career highs in SLG and OPS (.959).
- Posted a 1.003 OPS @ Petco Park in 2020, hitting 11 home runs...in 2019, he had a .761 OPS @ Petco with 9 HR.
- His 26.1 swing and miss % was the lowest in his career. and he homered at a higher rate than in any other season (homered every 13.20 AB).
- In the National League, he ranked T-4th in XBH (31), 5th in SLG (.606) and 9th in OPS (.959) and total bases (120).
- Exited Game 2 of the Padres doubleheader @ SF on Sept. 25 before the 4th inning as a precaution because of a tight quad...did not play the next day and returned for the Padres final game of the season, hitting a double and a HR.
- In his final 17 games, hit .300 (18-for-60) with 11 XBH (4 2B, 13B and 6 HR), 10 runs scored, and 15 RBI.
- Hit .328 (21-for-64) vs. LHP with a 1.042 OPS...hit .269 (36for-134) vs. RHP.





 Hit .357 with RISP (15-for-42) with 2 2B, 1 3B and 6 HR...hit .338 with 2 outs (27-for-80).

**POSTSEASON**: In his second-career Postseason run (first was with Tampa Bay in 2013), he hit .227 (5-for-22), starting in right field in all 6 games.

- Both Fernando Tatis Jr. and Myers hit their 1st and 2nd career Postseason home runs in Game 2 of the Wild Card Series vs. STL, and Manny Machado homered in the 6th, following Tatis' 1st HR...was the 2nd time in SD Postseason history in which they hit back-to-back HRs (Tony Gwynn and Greg Vaughn on Oct. 17, 1998 @ NYY).
- Fernando Tatis Jr. homered in the 6th and 7th innings in Game 2 of the Wild Card Series vs. STL, and Myers homered in the 7th and 8th innings, which was the 2nd time in MLB history that teammates homered multiple times in the same Postseason game...the other time was 88 years ago exactly by NYY's Babe Ruth and Lou Gehrig on October 1, 1932 in Game 3 of World Series @ CHC...was the fabled game in which Ruth called his shot in the 5th, with the game tied 4-4 and Charlie Root pitching.
- Myers' two-HR game on Oct. 1 vs. STL was his 1st-career Postseason multi-hit game as well as multi-HR game...also set a career high in RBI in a Postseason game (4), and it was his 9th-career multi-HR game (reg+Postseason).

#### 2019

Played in 155 games, his most since his 155 games in '17...
set a career high in BABIP (.344) and had 104 hits, marking
his 3rd ML campaign with 100+ hits (also: 2016 and 2017).

- Ranked 2nd on the club in 2B (22), T-2nd in SB (16) and 3rd in games played (155) and BB (51).
- · Hit his 100th career HR on April 15 vs. COL.
- As a sub, made a career-high 49 appearances (surpassing his previous 5 appearances as a sub in 2018)...slashed
   .294/.368/.608 with 5 HR, 9 RBI and 6 BB in that role.
- Made 5 appearances in RF, 66 in CF and 98 in LF...hit .364 when he played RF, .224 when playing CF and .251 in LF.
- Hit .423 against COL (30-for-71) and hit .345 against SF (19-for-55)...against all other NL West teams, he hit .221... against all other opponents in 2019 (not including the Rockies and Giants), he hit .178 (55-for-309).
- In 104 PA against LHP, owned a .512 SLG with a team-hightying 18 BB...slugged .395 vs. RHP in 386 PA.
- Went 0-for-7 in 2019 with the bases loaded, his sole campaign in which he did not have at least 1 hit with the bases loaded.
- In SD wins, slashed .274/.347/.453...in SD losses, he slashed .206/.296/.386.
- Hit .312 in the final month of the season (24-for-77) with 6 2B, 1 3B, 3 HR and 12 RBI...his clip in Sept. was his highest in a full calendar month since he hit .327 in June 2016.

#### 2018

- Appeared in 83 games and made starts at 3B (36), LF (30), RF (9) and 1B (2)...missed 70 games across 3 separate 10-day DL stints.
- Landed on the 10-day DL on April 4 (retro April 3) with right arm nerve irritation, missing 15 games...reinstated from the DL on April 20 before being placed on the 10-day DL on April 29 with a strained left oblique...reinstated from the DL on June 21 after missing 47 games.
- Recorded the 9th 3-HR game in franchise history on July 7 at ARI...the Padres joined the Red Sox as the only teams in 2018 with 2 different players who recorded 3-homer games (also: INF Christian Villanueva on April 3 vs. COL)... the Red Sox had 3 such games (2 by Mookie Betts, 1 by Steve Pearce)...became the 1st player since 1900 to homer 3 times in a game which his team lost by double figures.
- Went on to homer in a career-high 4 consecutive games from July 7-10, 1 of just 2 Padres to homer in 4 straight in 2018 (also: Hunter Renfroe, August 5-9)...his 6 home runs in the 4-game stretch were one shy of a franchise record (Nate Colbert, seven in 1972).
- Tied for the NL lead with 23 RBI in July (also: CHC Javier Baez and MIL Christian Yelich).
- Placed on the 10-day DL on Aug. 4 (retro Aug. 3) with a left foot contusion/bone bruise and missed 8 games before being reinstated on Aug. 13.
- Over his final 39 games from August 13-September 30, slashed .229/.319/.357 with 12 2B,2 HR, 9 RBI and 18 runs.
- Converted 13 of his 14 SB attempts...his 92.9 stolen base % ranked 4th among all ML players with double digit steals.
- Hit .316 (18-for-57) with RISP, .269 (7-for-26) with RISP/2 out and .375 (3-for-8) with the bases loaded.

#### 2017

- Led SD in nearly every offensive category, ranking 1st in games played (155), at-bats (567), runs scored (80), hits (138), 2B (29), HR (30), RBI (74), BB (70) and SB (20).
- Became just the 2nd Padre to record multiple seasons with at least 25 HR and 20 SB, joining Ryan Klesko who accomplished the feat in 2000 and 2001.
- His 20 SB in 2017 led all MLB first basemen and his 48 stolen bases from 2016-17 ranked 2nd, behind only Paul Goldschmidt's 50 swipes.
- On April 11 at COL, he hit a single, a double, a home run and a triple in that order to account for the 2nd cycle in team history in the club's 7,660th all-time game...it was his 1st career cycle as he had fallen a triple shy of the cycle on 7 separate occasions in his career (ELIAS).
- The cycle was the 313th in Major League history, the 1st of the 2017 ML season and the 8th by an opponent in Coors Field history...was the 15th total cycle at Coors Field since the park opened in 1995 and the most recent since former Padre Matt Kemp on Aug. 14, 2015 in the club's 7,444th all-time game.

- There were only 3 cycles in between Myers' and Kemp's in all of MLB... in between Kemp's and Myers' cycles, there were 215 games played by the Friars and a Padre had fallen 1 hit shy of a cycle on 23 occasions, including 22 times missing the triple...prior to Myers' cycle, a Padre had fallen 1 hit shy of a cycle 384 times, including 280 times missing the triple...Myers' 4th hit was a triple, finishing 4-for-4 at the dish with 2 RBI and 2 runs scored.
- Hit .310 (35-for-113) in April, starting all 27 games for the club and hitting safely in 22 of them...his 35 hits were the most in any month in his career.
- On April 29 at SF, he highlighted the Padres 8-run top of the 6th inning, the most runs SD had scored in an inning since May 1, 2015 vs. COL...led off the frame with a single and capped it off with a 3-run HR, marking the 2nd time in his career that he collected 2 hits in an inning (also, April 9, 2016 at COL in the top of the 9th, a HR then a single).
- Swiped 3 bags in the 4th inning on Aug. 16 vs. PHI...it was the 1st time in his career he had 3 steals in a game and he became the first Padre to ever steal 3 bases in a single inning (ELIAS)...he was just the 3rd first baseman since 2000 to steal three bases in a game (SD's Ryan Klesko in 2001 and ARI's Paul Goldschmidt in 2016).
- Hit his career-high 30th home run of the season on Sept. 30 vs. SF, the 1st Padre to hit 30-or-more HR since Chase Headley hit 31 in 2012...he hit 6 HR in 9 games played at AT&T Park, which tied with COL's Nolan Arenado's 6 in 9 games in 2015 for the most homers by a visitor in a single season...only Brandon Belt had more homers (8 in 50 games) than Myers at AT&T in 2017.

- Set career highs in nearly every offensive category in 2016 and named to his 1st-career NL All-Star team.
- Became the 1st Padre in team history to post a season with 25-or-more 2B, HR and SB and was 1 of just 3 in MLB in 2016 to post those numbers, joining Mookie Betts (42 2B, 31 HR, 26 SB) and Mike Trout (32 2B, 29 HR, 30 SB).
- Was 1 of only 3 ML first baseman (based on primary position in season) all-time to have a season with 25 2B, HR and SB, joining Joe Carter (27 2B, 32 HR, 31 SB in 1987) and Jeff Bagwell who did so twice in 1997 (40 2B, 43 HR, 31 SB) and 1999 (35 2B, 42 HR, 30 SB).
- Earned NL All-Star honors, hitting .286 (97-for-339) with 19 2B, 2 3B, 19 HR, 60 RBI and 61 runs scored with 15 stolen bases and an .873 OPS over 87 games in the 1st half of the season...started the game for the NL, batting cleanup as the DH and going 1-for-3 with a double in the NL's 4-2 loss.
- He set Petco Park single-season records in several categories, including hits (93), HR (18), RBI (58) and runs (60), along with a .306 AVG that ranked tops among all players with 250+ at-bats in a single season at Petco.
- Enjoyed his best month of the season in June when he was named NL Player of the Month after hitting .327 (32-for-98) with 10 2B, 11 HR, 33 RBI and 25 runs scored in 26 games.



#### 2015

- Played in 60 games for SD, missing time with 2 separate stints on the DL.
- Made his 2nd career and 2nd straight Opening Day roster, starting in CF on Opening Day on April 6 at LAD.
- Over 23 games in the opening month, he hit .286 (28-for-98) with 4 HR, 15 RBI and 21 runs scored, the 3rd-most runs scored in the month of April in franchise history and most since AI Martin scored a franchise-record 25 runs in April 2000...his 21 runs scored in April were tied for the most in the majors with STL's Matt Carpenter.
- Landed on the 15-day DL on May 19 (retro: May 11) with left wrist tendinitis...missed 28 games before returning on June 11...at the time of his injury, his 28 runs scored from April 6-May 10 were most in the majors...landed back on the 15-day DL on June 15 (retro: June 14) with left wrist tendinitis.
- Underwent surgery on June 18 to remove a bone spur in his left wrist, performed in Scottsdale, Ariz., by Dr. Donald Sheridan...transferred to 60-day DL on Aug. 8.
- Missed 70 games on the DL before being reinstated on Sept.
   4 and played in 25 games, hitting .208 (16-for-77).

#### 2014

- The reigning AL Rookie of the Year was limited to 87 games with TB due to a right wrist fracture.
- Made his 1st career Opening Day roster on March 31 vs. TOR...started in RF and went 3-for-5 with a 2B and 2 RBI.
- Logged his 3rd career multi-HR game on April 19 vs. NYY
  in what was his 104th career game...became 1 of only 4 ML
  players since 2000 to total 3 multi-HR games in his first 104
  career games before turning 24 years old, joining Laynce Nix,
  Brad Miller and Ryan Braun.
- Became the 1st visiting player with a grand slam (June 22, 2013) and a inside-the-park HR (May 4, 2014) at new Yankee Stadium...both came of CC Sabathia.
- Began his career with a 13-game hitting streak at Yankee Stadium before going hitless on Sept. 9...per ELIAS, it was the longest streak in road games against the Yankees to begin a career since WSH's Eddie Foster in 1912-13 (17 games) at Hilltop Park and the Polo Grounds.
- Had a 2-RBI sac fly on Sept. 16 vs. NYY, the 1st 2-run sac fly in Rays history scoring Evan Longoria from 3rd base and James Loney from 2nd...it was the 1st 2-run sac fly in MLB since LAA Mike Trout on Aug. 10, 2012 12 vs. SEA.

#### 2013

- Named Jackie Robinson AL Rookie of the Year by the BBWAA, earning 23 of 30 1st-place votes.
- Won the award despite playing only 88 games after his June 18 call-up...became the 1st position player to win AL Rookie of the Year in fewer than 100 games and the 2nd in ML history, joining PHI Ryan Howard (2005, 88 games).
- Also recognized as AL Rookie of the Year by Sporting News, AL Outstanding Rookie in the Players Choice Awards,

- Rays Outstanding Rookie by the Tampa Bay chapter of the BBWAA and was named to Topps All-Rookie Team.
- Led AL rookies in RBI (53), go-ahead RBI (15), 2B (23), XBH (36), OBP (.354) and SLG (.478) and tied LAA's J.B. Shuck for 1st in total bases (160)...became the 1st player to lead AL rookies in RBI in less than 90 games since DET's Hoot Evers in 1946 (33 RBI in 81 games).
- After his June 18 call-up, led the team in 2B, RBI, runs (50), OBP (.354) and SLG...TB went 56-38 (.596) after his call-up.
- Became just the 5th rookie in the 2000s to lead a postseason bound team in batting (.294) after the AS break, joining OAK's Yoenis Cespedes in 2012, STL's Albert Pujols, SEA's Ichiro Suzuki in 2001 and SEA Carlos Guillen in 2000.
- His 1st ML home run was a grand slam off CC Sabathia on June 23...it made him (22 years, 194 days) the 4th-youngest visiting player to hit a GS at Yankee Stadium (new or original) and the youngest since SEA's Ken Griffey Jr. in 1991.
- Entered 2013 rated by Baseball America as the No. 1 prospect, Best Power Hitter and Best Hitter for Average in the Rays system.

**POSTSEASON**: Made his Postseason debut in TB's 4-0 Wild Card victory over CLE, going 1-4....went 1-for-16 in the ALDS vs. BOS.

### 2012

- Named the Minor League Player of the Year by Baseball America, USA Today and Topps, joining Andruw Jones (1996) and Josh Beckett (2001) as the only players to win the award from the three publications in the same season.
- His 37 HR were 2nd-most in the minors, 1 shy of Darin Ruf, who hit 38 for Reading (AA)...his 313 total bases led MiLB.
- Became 1 of 10 minor leaguers in the past 50 years to hit 35-or-more HR above Class-A before turning 22...only 2 others matched or exceeded his 37 HR: Arlo Engel (41 for Double-A El Paso in 1963) and Paul Konerko (37 for Triple-A Albuquerque in 1997).
- Collected 2 hits and drove in 3 runs for Team USA at the SiriusXM Futures Game at Kauffman Stadium in Kansas City on July 8, in what was his 2nd straight Futures Game appearance...3 days later was selected the "Star of Stars" for the Pacific Coast League in the Triple-A All-Star Game.
- Acquired by TB from KC on December 9, 2012, in a 7-player trade that sent James Shields to the Royals.

#### 2009-2011

• Spent the entire **2011** season with Northwest Arkansas (AA) where he made the conversion from catcher to OF... missed almost a month beginning on May 11 with a serious laceration on his knee and a subsequent infection...named to the Texas League AS Game and was selected for US roster at the SiriusXM Futures Game at Chase Field...split the **2010** season between Burlington (A) and Wilmington (A), hitting a .315 with 37 2B, 3 3B, 14 HR, 83 RBI and 85 BB in 126 games...after signing with KC in **2009**, appeared in a combined 22 games between Idaho Falls (R) and Burlington (A), hitting .369 with 7 2B, 2 3B, 5 HR and 18 RBI.

#### **PERSONAL**

- Married his wife, Maggie, in November 2018.
- Committed to the University of South Carolina before signing with the Royals.
- Graduated from Wesleyan Christian Academy in High

Point, N.C. in 2009. Finished his senior year batting .532 with 14 home runs and 41 RBI and was named the second-best "Pure Hitter" in the 2009 draft by *Baseball America*.

• Led his squad to the North Carolina state title as a junior in 2008, pitching to a 10-0 record, including the victory in Game 1 of the best-of-3 championship series.

							WIL	MY	:К5	CAK	EEK	BAI	HINC										
Season	Team	League	AVG	G	AB	R	Н	2B	3B	HR	RBI	BB	S0	SB	CS	OBP	SLG	OPS	PA	HBP	SAC	SF	GID
2009	BUR	ROK	.125	4	16	1	2	0	1	1	4	0	3	0	0	.125	.438	.563	16	0	0	0	2
	IDF	ROK	.426	18	68	18	29	7	1	4	14	9	15	2	0	.488	.735	1.223	80	1	0	2	3
	2 Teams	Minors	.369	22	84	19	31	7	2	5	18	9	18	2	0	.427	.679	1.106	96	1	0	2	5
2010	BUR	A(Full)	.289	68	242	42	70	19	1	10	45	48	55	10	3	.408	.500	.908	294	2	0	2	4
	WIL	A(Adv)	.346	58	205	28	71	18	2	4	38	37	39	2	3	.453	.512	.966	247	4	0	1	5
	2 Teams	Minors	.315	126	447	70	141	37	3	14	83	85	94	12	6	.429	.506	.934	541	6	0	3	9
2011	NWA	AA	.254	99	354	50	90	23	1	8	49	52	87	9	2	.353	.393	.745	416	4	2	4	16
2012	NWA	AA	.343	35	134	32	46	11	1	13	30	16	42	4	1	.414	.731	1.146	152	1	0	1	4
	OMA	AAA	.304	99	388	66	118	15	5	24	79	45	98	2	2	.378	.554	.932	439	3	0	3	7
	2 Teams	Minors	.314	134	522	98	164	26	6	37	109	61	140	6	3	.387	.600	.987	591	4	0	4	11
2013	TB	MLB	.293	88	335	50	98	23	0	13	53	33	91	5	2	.354	.478	.831	373	1	0	4	10
	DUR	AAA	.286	64	252	44	72	13	2	14	57	29	71	7	1	.356	.520	.876	289	2	0	6	6
2014	TB	MLB	.222	87	325	37	72	14	0	6	35	34	90	6	1	.294	.320	.614	361	0	0	2	10
	DUR	AAA	.250	7	24	3	6	1	0	2	6	7	7	3	0	.419	.542	.961	31	0	0	0	0
2015	SD	MLB	.253	60	225	40	57	13	1	8	29	27	55	5	2	.336	.427	.763	253	1	0	0	2
	LE	A(Adv)	.222	3	9	3	2	1	0	0	0	2	2	0	0	.417	.333	.750	12	1	0	0	0
	ELP	AAA	.333	3	15	4	5	0	0	1	1	0	2	2	0	.333	.533	.867	15	0	0	0	0
	2 Teams	Minors	.292	6	24	7	7	1	0	1	1	2	4	2	0	.370	.458	.829	27	1	0	0	0
2016	SD	MLB	.259	157	599	99	155	29	4	28	94	68	160	28	6	.336	.461	.797	676	4	0	5	12
2017	SD	MLB	.243	155	567	80	138	29	3	30	74	70	180	20	6	.328	.464	.792	649	5	0	7	15
2018	SD	MLB	.253	83	312	39	79	25	1	11	39	30	94	13	1	.318	.446	.763	343	0	0	1	10
	LE	A(Adv)	.143	4	14	2	2	0	0	2	3	1	3	0	0	.200	.571	.771	15	0	0	0	1
	ELP	AAA	.300	5	20	3	6	3	0	1	3	0	7	1	0	.300	.600	.900	20	0	0	0	0
	2 Teams	Minors	.235	9	34	5	8	3	0	3	6	1	10	1	0	.257	.588	.845	35	0	0	0	1
2019	SD	MLB	.239	155	435	58	104	22	1	18	53	51	168	16	7	.321	.418	.739	490	2	1	1	12
2020	SD	MLB	.288	55	198	34	57	14	2	15	40	18	56	2	1	.353	.606	.959	218	2	0	0	0
Career	Multiple	MLB	.254	840	2996	437	760	169	12	129	417	331	894	95	26	.329	.447	.776	3363	15	1	20	71
Career	Multiple	Minors	.298	467	1741	296	519	111	14	84	329	246	431	42	12	.387	.523	.910	2026	18	2	19	48



Season   Team   League   AVG   G   AB   R   H   2B   3B   HR   RBI   BB   SO   SB   CS   OBP   SG   OPS   PA   HBP   SAC   SF   GIPP   CO   SD   CO   SD   CO   SD   SD   CO   SD   SD   SD   SD   SD   SD   SD   S																							
2013         TB         MLB         .250         1         4         0         1         0         0         0         0         3         0         0         .250         .500         4         0         0         0           2020         SD         MLB         .333         3         12         2         4         0         0         2         4         2         3         0         0         .429         .833         1.262         14         0         0         0           Career         Multiple         MLB         .313         4         16         2         5         0         0         2         4         2         6         0         0         .429         .833         1.262         14         0         0         0           DIVISION SERIES           Season Team         League         AVG         G         AB         R         H         2B         3B         RB         SD         SB         CS         OBP         SLG         OPS         PA         HBP         SAC         SF         GIDP           2013         TB         MLB         .063         4																							
2020	SD	MLB	.333	3	12	2	4	0	0	2	4	2	3	0	0	.429	.833	1.262	14	0	0	0	0
Career	Multiple	MLB	.313	4	16	2	5	0	0	2	4	2	6	0	0	.389	.688	1.076	18	0	0	0	0
								DI	VIS	ON	SERI	ES											
Season	Team	League	AVG	G	AB	R	Н	2B	3B	HR	RBI	BB	S0	SB	CS	OBP	SLG	OPS	PA	HBP	SAC	SF	GIDP
2013	2013         TB         MLB         .250         1         4         0         1         0         0         0         0         3         0         0         .250         .500         4         0         0         0         0         3         0         0         .250         .500         4         0         0         0         0         0         .250         .500         4         0         0         0         0         0         .250         .500         4         0         0         0         0         0         .429         .833         1.262         14         0         0         0         0           Career         Multiple         MLB         .313         4         16         2         5         0         0         2         4         2         6         0         0         .389         .688         1.076         18         0         0         0           DIVISION SERIES           Season         Team         League         AVG         G         AB         R         H         2B         3B         HR         RBI         BB         SO         SB         CS																						
2020	SD	MLB	.100	3	10	2	1	1	0	0	1	2	5	1	0	.250	.200	.450	12	0	0	0	0
Career	Multiple	MLB	.077	7	26	2	2	1	0	0	1	3	9	1	0	.172	.115	.288	29	0	0	0	0

**WILD CARD** 

							P0	STS	EAS	ON (	CON	IBIN	ED)										
Season	Team	League	AVG	G	AB	R	Н	2B	3B	HR	RBI	BB	SO	SB	CS	OBP	SLG	OPS	PA	HBP	SAC	SF	GIDP
2013	TB	MLB	.100	5	20	0	2	0	0	0	0	1	7	0	0	.143	.100	.243	21	0	0	0	0
2020	SD	MLB	.227	6	22	4	5	1	0	2	5	4	8	1	0	.346	.545	.892	26	0	0	0	0
Career	Multiple	MLB	.167	11	42	4	7	1	0	2	5	5	15	1	0	.255	.333	.589	47	0	0	0	0

									AL	.L-Si	TAR												
Season	Team	League	AVG	G	AB	R	Н	2B	3B	HR	RBI	BB	SO	SB	CS	OBP	SLG	OPS	PA	HBP	SAC	SF	GIDP
2016	NL	MLB	.333	1	3	0	1	1	0	0	0	0	1	0	0	.333	.667	1.000	3	0	0	0	0

	CAREER TRANSACTIONS	OPTIONS USED: 0/3
2009	Signed by KC as a third-round selection in the First-Year Player Draft, August 17	
2012	Acquired by TB from KC along with Patrick Leonard, Mike Montgomery and Jake Odorizzi i and a PTBNL (Elliot Johnson), December 9	in exchange for Wade Davis, James Shields
2014	Acquired by SD from TB along with Gerardo Reyes, José Castillo and Ryan Hanigan as par Burch Smith, Rene Rivera and Jake Bauers to TB and Joe Ross and a PTBNL (Trea Turner) t	





JACOB NIX

ON-ROSTER INVITER

Weight: 214 Throws: R

juicy\_jake33

37
RIGHT-HANDE

Full Name
Date of Birth
Current Residence
2021 Opening Day Age
MLB Debut
MLB Service Time
How Obtained

Jacob James Nix

January 25, 1996 in Los Alamitos, California Scottsdale, Arizona

2E

August 25, 2018 vs. PHI (with SD)

1.052

Signed as a third-round selection in the 2015 First-Year Player Draft, June 19

Contract Status Signed through 2021

#### **OUICK HITS**

- · Made 9 big league starts for the Padres in 2018.
- Worked 6.0 shutout innings in SD's 2-0 victory in his ML debut vs. PHI on Aug. 10, 2018, becoming the 13th Padre to make their ML debut in '18 and 5th to do so as a starting pitcher. Was the 1st Padre to toss at least 6.0-or-more scoreless innings in thier debut since 2014 (Odrisamer Despaigne).
- Promoted to El Paso to make his Triple-A debut in Game 4 of the 2017 PCL Championship. Earned the win to force a Game 5 behind 6.2 innings of 1-run ball in the Chihuahua's 5-1 victory.

#### 2020 SEASON

• Was not a part of the Padres' 60-man player pool in 2020.

#### 2019

- Began the season on the 60-day IL with a right elbow strain.
- Made 6 rehab starts between the AZL Padres (R), Lake Elsinore (A) and El Paso (AAA), compiling a combined 1.85 ERA (5 ER, 24.1 IP) with 29 SO against 6 BB.
- Desginated for assignment on November 4 before clearning waivers and being outrighted to ELP on Nov. 11.

#### 2018

- Split the season between San Antonio (AA), ELP and SD, making 9 starts for the big-league club.
- Between SA and ELP, went 3-3 with a 1.84 ERA (12 ER, 58.2 IP) in 10 starts with a .215 opponent clip.
- Allowed 3 earned runs-or-fewer in all nine of his Double-A outings, including 2 earned-or-fewer in 7 outings and 1-or-fewer in 6.
- Ranked 2nd in the Texas League in ERA (2.05) and 5th in opponent AVG (.211), min. 9starts.
- Promoted to ELP on Aug. 4, tossing 6.0-shutout IP of 5-hit ball vs. Round Rock, striking out 3 and walking none... the only time his ERA sat above 2.00 was prior to his final Double-A start, when it was 2.05.

#### **ACCOLADES**

California League Pitcher of the Week (July 2, 2017 - Lake Elsinore)

Midwest League Mid-Season All-Star (2016, Fort Wayne)

- In his ML debut on Aug. 10 vs. PHI, worked 6.0 innings of 4-hit, scoreless ball (4 SO, 2 BB) and leading SD to a 2-0 victory over PHI...became the 13th Padre to make his ML Debut in '18 and the 5th to do so as a starter...was the first Padre to toss 6.0-or-more scoreless innings in his debut since Odrisamer Despaigne on June 23, 2014 at SF (7.0 IP).
- In his 4th-career ML start on Aug. 28 vs. SEA, pitched 8.1 innings of 8-hit ball, allowing just 1 run (earned) with no SO and no BB...became the 2nd SD pitcher in club history to work 8.1-or-more innings and not fan a single batter or allow a walk (first: Randy Jones on May 30, 1976 when he worked 10.0 innings in a complete game win vs. SF).
- Among all NL rookies who made at least 9 starts, his 3.83 run support average was the 4th-lowest and his 13 overall runs of support were the fewest.
- Both of his ML victories came at Petco Park, where he had a 5.23 ERA (18 ER, 31.0 IP)...in 3 games on the road, he went 0-2 with a 11.91 ERA (15 ER, 11.1 IP).
- Relied on 5 pitches: four-seamer (62.3%), curve (20.4%), changeup (14%), slider (3%) and cutter (0.2%)...his 25.0 strikeout percentage on his slider was his highest of any of his pitches.
- Entered 2019 rated as the Padres No. 14 prospect by Baseball America and No. 21 by ESPN.com.

- Split the season between Lake Elsinore (A) and San Antonio (AA), pitching to a combined 5-5 record over 17 games (16 starts) with a 4.67 ERA (49 ER, 94.1 IP) and 73 SO against 19 BB...promoted to El Paso (AAA) to start Game 4 of the Pacific Coast League Championship Series.
- Began the year on the 7-day DL before being activated on May 26 with LE.
- Earned Cal League Pitcher of the Week honors for the week ending on July 2 after throwing a complete game shutout...allowed just 2 hits while striking out 11 vs. Rancho Cucamonga...his 9.0 IP and 11 strikeouts were both singlegame career highs.

## JACOB **NIX**



- Was one of only 2 Cal League pitchers to record a complete game shutout during the season.
- Promoted to SA on Aug. 3 and made 6 starts, going 1-2 with a 5.53 ERA (49 ER, 94.1 IP).
- Made his 1st career postseason start and tossed 7.0 IP of 3-run ball (2 earned) in SA's 4-1 loss in Game 5 of the Texas League semi-finals.
- Promoted to ELP on Sept. 16 and started Game 4 of the PCL championship that same day, earning the win to force a Game 5 behind 6.2 IP of one-run ball in ELP's 5-1 victory.
- In his two postseason starts for SA and ELP, went a combined 1-1 with a 1.98 ERA (3 ER, 13.2 IP) with six SO and one BB while limiting hitters to a .208 average.
- Ranked by MLB.com as the No. 7 prospect in the SD organization following the season.

#### 2015-16

- Spent the entire 2016 campaign with Fort Wayne (A), earning a spot on the Midwest League Mid-Season All-Star roster...recorded career highs in games started (25), IP (105.1) and SO (90)....ranked by Baseball America as the No. 7 prospect in the Padres organization following the season.
- Made his professional debut with the AZL Padres (R) in 2015, going 0-2 with a 5.49 ERA (12 ER, 19.2 IP) in seven appearances (three starts)...ranked as the No. 8 prospect in the Arizona League...rated by Baseball America as the No. 11 prospect in the Padres organization after the season.

#### **PERSONAL**

 Attended IMG Academy (FL)...competed on the US National Baseball Team that won the gold medal in the 2013 18U Baseball World Cup...participated in the 2014 Perfect Game and was a 2nd Team All-American as well as an All Region 1st Team selection...named to the 2013 Underclass 3rd Team by Perfect Game.

								JA	COB	ND	K CAI	REE	R P	ITCI	HIN	G									
Season	Team	League	W	L	ERA	G	GS	CG	SHO	SV	IP	Н	R	ER	HR	НВ	BB	S0	WHIP	AVG	AB	WP	GIDP	TBF	NP-S
2015	PAD	ROK	0	2	5.49	7	3	0	0	0	19.2	23	16	12	1	2	7	19	1.53	.284	81	6	3	91	N/A/N/A
2016	FW	A(Full)	3	7	3.93	25	25	0	0	0	105.1	115	54	46	5	2	20	90	1.28	.280	411	4	8	441	1433/988
2017	LE	A(Adv)	4	3	4.32	11	10	1	1	0	66.2	78	40	32	5	3	10	51	1.32	.297	263	7	3	281	924/630
	SA	AA	1	2	5.53	6	6	0	0	0	27.2	32	21	17	0	2	9	22	1.48	.281	114	1	1	127	504/333
2018	SA	AA	2	3	2.05	9	9	0	0	0	52.2	39	13	12	3	3	9	41	0.91	.211	185	2	2	200	734/491
	ELP	AAA	1	0	0.00	1	1	0	0	0	6.0	5	0	0	0	0	0	3	0.83	.250	20	0	0	21	94/63
	SD	MLB	2	5	7.02	9	9	0	0	0	42.1	52	33	33	8	4	13	21	1.54	.304	171	4	4	190	656/422
2019	SD1	ROK	0	0	1.93	2	2	0	0	0	4.2	6	2	1	0	0	2	6	1.71	.333	18	1	1	20	64/44
	LE	A(Adv)	0	2	3.12	2	2	0	0	0	8.2	10	10	3	1	2	3	11	1.50	.278	36	2	1	43	142/96
	ELP	AAA	1	0	0.82	2	2	0	0	0	11.0	7	1	1	1	0	1	12	0.73	.189	37	0	2	39	121/82
Career	Multiple	MLB	2	5	7.02	9	9	0	0	0	42.1	52	33	33	8	4	13	21	1.54	.304	171	4	4	190	656/422
Career	Multiple	Minors	12	19	3.69	65	60	1	1	0	302.1	315	157	124	16	14	61	255	1.24	.270	1165	23	21	1263	4016/2727

#### **CAREER TRANSACTIONS**

2016

**OPTIONS USED: 0/3** 

Signed by SD as a third-round selection in the First-Year Player Draft, June 19



Height: 6-0

austin.nola

Weight: 198 Throws: R

Full Name Date of Birth Current Residence 2021 Opening Day Age MLB Debut MLB Service Time

**How Obtained** 

**Contract Status** 

Austin Kyle Nola

December 28, 1989 in Baton Rouge, Louisiana

Scottsdale, Arizona

June 16, 2019 @ OAK (with SEA)

Acquired from SEA along with Austin Adams and Dan Altavilla from in exchange for Ty France, Andres Muñoz, Luis Torrens, and Taylor Trammell on August 30, 2020 Signed through 2021

#### **OUICK HITS**

CATCH ME IF YOU CAN Converted from a utility infielder to catcher in 2016 with Mesa in the Arizona Fall League at the age of 26.

POSTSEASON AUSTIN Made his 1st-career Postseason appearance in 2020 with San Diego. Caught all 6 games, making 5 starts. Ushered nine pitchers through SD's 4-0, shutout victory in Game 3 of the Wild Card Series vs. STL.

ON THE ROAD Spent parts of 8 seasons in the minor leagues from 2012-19 before making his MLB debut on June 16, 2019 with SEA (29 years, 170 days), becoming the 10th-oldest position player to make his big league debut with SEA. Played in 773 minor league games.

**GEAUX TIGERS** Graduated from Louisiana State University, where he played 4 seasons (2009-12). Was teammates with Aaron, his brother, as a senior in 2012.

BROS IN THE BIGS Austin's younger brother, Aaron (3.5 year age difference) is an All-Star (2018) pitcher with the Phillies.

#### 2020 SEASON

- Acquired on August 30 by SD prior to the trade deadline in one of the club's 6 deadline deals...sent to SD from SEA along with RHPs Austin Adams and Dan Altavilla in exchange for C Luis Torrens, INF Tv France, OF Taylor Trammell and RHP Andres Muñoz.
- Jason Castro -- who was acquired by SD from LAA 45 minutes later the same night as Nola -- were competing against one another in Anaheim in their prior series...since C's Austin Hedges and Luis Torrens had been traded, Nola and Castro made the round-trip flight to Colorado and back to Anaheim later that night...the Padres sent a car service for both of them, and put both of them on a private jet to Denver Monday morning.
- Made his Padres debut on August 31 @ COL, going 1-for-3 and catching a 6-0 shutout win...it was his 1st hit since he singled on Aug. 27 vs. San Diego (had gone 5-for-9 with a HR in the series prior @ SD)...reliever Trevor Rosenthal, who was acquired from Kansas City on August 29, came in to pitch a scoreless 9th inning, and the 2 met when they shook hands for the 1st time after the win.
- Caught a shutout in 4 of his 1st 8 starts at catcher for the

#### **ACCOLADES**

MiLB Organization All-Star (2016 & '18, MIA)

AFL Dernell Stenson Sportsmanship Award (2016, AFL)

Padres (Aug. 31 @ COL, Sept. 4 @ OAK, Sept. 7 vs. COL and Sept. 13 vs. SF), and each shutout was with a different starting pitcher (Garrett Richards, Zach Davies, Dinelson Lamet and Mike Clevinger)...the Padres had 1 shutout prior to Nola's arrival (Aug. 7 vs. ARI, which was caught by Austin Hedges and Francisco Mejia).

- In 19 games with San Diego, he hit .222 (14-for-63) with 4 doubles, 2 home runs, 9 runs scored and 9 RBI.
- Logged a career-long 8-game hitting streak from August 19-27...also had a career-long on-base streak, reaching via hit/BB/HBP in 14 consecutive games from Aug. 19-Sept. 5 (.429 OBP).
- His 44 games in the squat ranked 2nd most in baseball behind Martin Maldonado's 47 games...Nola's 330.0 innings at C ranked 7th most.
- Batted 3rd for the 1st time with SD on Sept. 14 vs. LAD, becoming the 1st Padre to do so since Yasmani Grandal in 2014.
- Hit .312 (34-for-109) vs. RHP and .192 (10-for-52) vs. lefties.
- · Hit .324 with runners on base (22-for-68).
- Ended the season with a 3-game hitting streak (his longest as a Padre), going 4-for-10 with a double.

POSTSEASON: Made his 1st career Postseason appearance, catching all 6 games (5 starts) in the Wild Card Round vs. STL and the NLDS vs. LAD ...hit .118 (2-for-17) with 3 RBI and 4 walks.

 Caught 48.0 innings without making a single error or allowing a pass ball (46 total chances).

- · Hit .269 (64-for-238) with 37 runs, 12 2B, 1 3B, 10 HR, 31 RBI, 4 HBP, 23 BB, a .342 OBP and a .454 SLG (.796 OPS) in 79 games with the Mariners.
- Posted a .998 fielding percentage (500 TC, 1 E) over 87 appearances at six different positions...appeared defensively at first base (59 G, 44 GS), second base (15 G, 13 GS), catcher (7 G, 4 GS), third base (4 G, 1 GS), left field (1 G) and right field (1 GS).
- Was 1 of 3 SEA rookies to record at least 10 doubles and 10

## AUSTIN **NOLA**



home runs in fewer than 250 at-bats...joined Jay Buhner (1988, 192 AB, 13 2B, 10 HR) and José Cruz Jr. (1997, 183 AB, 12 2B, 12 HR).

- Had 5 multi-RBI games, including a career-high 5 RBI on September 5 at Houston, and a trio of 3-RBI games.
- Made his ML debut at the age of 29 years, 170 days on June 16 at Oakland, becoming the 10th-oldest position player to make his big league debut with the Mariners... recorded his first MLB hit (a single) off Tanner Anderson.
- Hit 9 of his 10 home runs on the road...posted a .284/.339/.578 slash line (.916 OPS) on the road...marked the best road OPS by a Mariners rookie in club history (min. 100 PA on the road).
- Hit his 1st MLB HR off Wade Miley on June 28 at HOU.
- Hit 10 HR, and his brother, Aaron, was 12-7 in 34 starts with PHI...Austin and Aaron became the 1st set of brothers to record 10 HR and 10 wins in a season since George Brett-KC (22 HR) and Ken Brett-CWS/CAL (13 W) in 1977.
- Selected from Triple-A Tacoma on June 16...in 55 games with TAC, hit .327 (64-for-196) with 36 runs, 15 2B, 1 3B, 7 HR, 37 RBI, 29 BB and a .935 OPS (.415 OBP/.520 SLG).

#### 2012-18

In 2018, played 69 games with Triple-A New Orleans, hit
 .279 (63-for-226) with 26 runs, 16 2B, 2 HR and 32 RBI...
 in 1st season as a catcher in 2017, split time between
 Double-A Jacksonville (54 G) and Triple-A New Orleans

(29 G)...was Jacksonville's primary catcher to start the season and hit .315 (17-for-54) in 17 G...in 2016, hit 6 HR in 113 games with Triple-A New Orleans, and following the season, played 8 games for Mesa in the Arizona Fall League, where he began converting from an infielder to a catcher...received the AFL Dernell Stenson Sportsmanship Award, honoring the player who best exemplified unselfishness, hard work and leadership...in 2015, split the year between Double-A Jacksonville (69 G) and Triple-A New Orleans (61 G)...in 2014, tied for Southern League lead in walks (77) and helped Double-A Jacksonville to the Southern League championship by going 3-for-9 with 5 R, 2 RBI and 6 BB in the 3-game Championship series...in 2013, spent the year with Single-A Jupiter, appearing in 124 games, and in 2012, he made his profressional debut with Short-Season-A Jamestown.

- Graduated from LSU, where he played 4 seasons (2009-12)...was 2nd-Team All-SEC and SEC Tournament Most Valuable Player in 2010...two-time SEC Community Service honoree and two-time SEC Academic Honor Roll... received Wally Pontiff Award as LSU's top scholar-athlete in 2012...was teammates at LSU with his younger brother, Aaron, as a senior in 2012.
- Attended Catholic High School (LA).
- Named the 2008 Louisiana Gatorade Player of the Year.

						A	UST	IN N	10L <i>F</i>	A CA	REEI	R BA	TTIN	٧G									
Season	Team	League	AVG	G	AB	R	Н	2B	3B	HR	RBI	BB	S0	SB	CS	OBP	SLG	OPS	PA	HBP	SAC	SF	GIDP
2012	GB0	A(Full)	.217	50	175	20	38	10	0	1	16	24	26	5	2	.313	.291	.605	205	1	4	1	6
	JAM	A(Short)	.189	15	53	2	10	0	0	0	2	7	3	0	1	.279	.189	.467	62	0	1	1	2
	2 Teams	Minors	.211	65	228	22	48	10	0	1	18	31	29	5	3	.305	.268	.573	267	1	5	2	8
2013	JUP	A(Adv)	.232	124	413	39	96	22	3	1	40	54	92	6	3	.331	.308	.639	489	8	12	2	6
2014	JAX	AA	.259	134	499	68	129	21	5	1	53	77	94	8	5	.368	.327	.694	595	12	2	5	10
2015	JAX	AA	.211	69	256	26	54	13	1	1	26	27	50	0	0	.286	.281	.567	296	3	2	8	16
	NEW	AAA	.280	61	207	18	58	11	1	0	18	22	40	0	1	.355	.343	.698	238	3	4	2	6
	2 Teams	Minors	.242	130	463	44	112	24	2	1	44	49	90	0	1	.316	.309	.625	534	6	6	10	22
2016	NEW	AAA	.261	113	372	34	97	23	1	6	44	24	56	4	1	.308	.376	.685	407	2	8	1	17
2017	JAX	AA	.250	54	168	21	42	7	0	2	25	25	26	3	2	.352	.327	.679	197	2	1	1	9
	NO	AAA	.202	29	89	7	18	4	0	1	6	10	16	0	0	.287	.281	.568	105	1	4	1	3
	2 Teams	Minors	.233	83	257	28	60	11	0	3	31	35	42	3	2	.330	.311	.641	302	3	5	2	12
2018	NO	AAA	.279	69	226	26	63	16	0	2	32	27	43	2	0	.370	.376	.746	262	7	0	2	5
2019	SEA	MLB	.269	79	238	37	64	12	1	10	31	23	63	1	0	.342	.454	.796	267	4	1	1	8
	TAC	AAA	.327	55	196	36	64	15	1	7	37	29	40	4	1	.415	.520	.935	229	2	0	2	7
2020	SEA	MLB	.306	29	98	15	30	5	1	5	19	9	17	0	0	.373	.531	.903	110	2	0	1	1
	SD	MLB	.222	19	63	9	14	4	0	2	9	9	17	0	0	.324	.381	.705	74	1	0	1	2
	2 Teams	MLB	.273	48	161	24	44	9	1	7	28	18	34	0	0	.353	.472	.825	184	3	0	2	3
Career	Multiple	MLB	.271	127	399	61	108	21	2	17	59	41	97	1	0	.347	.461	.808	451	7	1	3	11
Career	Multiple	Minors	.252	773	2654	297	669	142	12	22	299	326	486	32	16	.340	.339	.679	3085	41	38	26	87


## AUSTIN **NOLA**

									WII	LD C	ARD												
Season	Team	League	AVG	G	AB	R	Н	2B	3B	HR	RBI	BB	S0	SB	CS	OBP	SLG	OPS	PA	HBP	SAC	SF	GIDP
2020	SD	MLB	.000	3	8	2	0	0	0	0	2	3	5	0	0	.231	.000	.231	13	0	0	2	0

								DI	VIS	ION	SER	IES											
Season	Team	League	AVG	G	AB	R	Н	2B	3B	HR	RBI	BB	SO	SB	CS	OBP	SLG	OPS	PA	HBP	SAC	SF	GIDP
2020	SD	MLB	.222	3	9	0	2	0	0	0	1	1	2	0	0	.300	.222	.522	10	0	0	0	0

							PO	STS	EAS	ON (	CON	IBIN	ED)										
Season	Team	League	AVG	G	AB	R	Н	2B	3B	HR	RBI	BB	SO	SB	CS	OBP	SLG	OPS	PA	HBP	SAC	SF	GIDP
2020	SD	MLB	.118	6	17	2	2	0	0	0	3	4	7	0	0	.261	.118	.378	23	0	0	2	0

	CAREER TRANSACTIONS	OPTIONS USED: 1/3
2008	Selected by COL in the 48th round of the First-Year Player Draft (did not sign)	
2011	Selected by TOR in the 31st round of the First-Year Player Draft (did not sign)	
2012	Signed by MIA as a fifth-round selection in the First-Year Player Draft, June 12	
2018	Signed by SEA as a minor league free agent, November 8	
2020	Acquired by SD from SEA along with Austin Adams and Dan Altavilla from in exchange for Ty France, An Taylor Trammell, August 30	dres Muñoz, Luis Torrens, and





aaron\_northcraft

## AARON NORTHCRAFT



Height: 6-4 Weight: 218 Bats: R Throws: R RIGHT-HANDED

**PITCHER** 

Full Name
Date of Birth
Current Residence
2021 Opening Day Age
MLB Service Time
How Obtained
Contract Status

Aaron Lee Northcraft

May 28, 1990 in Tuscon, Arizona

Newport Beach, California

0.002

Signed as a minor league free agent on January 5, 2021

Signed through 2021

### **OUICK HITS**

- 2021 marks his 2nd stint with the Padres organization, having made 67 appearances between Triple-A El Paso and Double-A San Antonio (2015-16).
- Rediscovered throwing sidearm while recovering from PRP elbow injections and subsequent surgery for nerve damage that cost him his 2017 and 2018 campaigns.
   Began throwing sidearmed as a youth player, but gradually moved to the more traditional overhead arm slot he used prior to his injury.

#### 2020 SEASON

- Did not make an appearance in 2020, and he was placed on the 60-Day IL on August 4.
- · Assigned to the Marlins Alternate Training Site on Sept. 29.

#### 2019

- Returned from a two-year absence due to elbow and nerve injuries...appeared in 31 games in the Mariners organization, going 1-2 with a 2.03 ERA (9 ER, 40.0 IP).
- Posted a 0.93 WHIP and .176 opponents AVG, striking out 39 batters.

### 2017-18

• Did not play due to elbow and nerve injuries.

#### 2016

- Made 28 appearances in the Padres organization, (13 starts) between Double-A San Antonia and Triple-A El Paso, going 7-3 and posting a 4.07 ERA (41 ER, 90.2 IP).
- Finished the season on the disabled list with right elbow inflammation.

#### 2015

- In his first season in the SD organization, he divided the year between Double-A San Antonia and Triple-A El Paso.
- In 20 appearances with SA, he owned a 2.93 ERA (14 ER, 43.0 IP)...made 19 appearances (5 starts) with ELP for a 5.58 ERA (25 ER, 40.1 IP) and a 3-4 record.

#### **ACCOLADES**

Southern League Mid-Season All-Star (Mississippi, 2014)

Carolina League Pitcher of the Week (June 25, 2012 - Lynchburg)

#### 2014

- Split the 2014 season between Double-A Mississippi and Triple-A Gwinnett of ATL, posting a combined 7-10 record with a 4.70 ERA in 26 games, 24 starts.
- Began the season with MIS, where he was named a Southern League Midseason All-Star after he went 7-3 with a 2.88 ERA (21 ER, 65.2 IP) and 62 strikeouts against 24 walks in 13 games, 12 starts.
- Promoted to GWI on June 24 for his 1st-career Triple-A stint and went 0-7 with a 6.54 ERA (47 ER, 64.2 IP) and 51 SO against 31 BB in 13 appearances (12 starts).
- Following the season, appeared in 6 games, all starts, for Peoria of the Arizona Fall League, going 2-3 with a 2.42 ERA (22.1/6) and 14 strikeouts against nine walks.
- On Dec. 19, was acquired by SD from ATL along with OF Justin Upton in exchange for for 2B Jace Peterson, LHP Max Fried, INF Dustin Peterson and OF Mallex Smith.

#### 2009-13

Spent the entire 2013 season with Double-A Mississippi, leading the club in starts and innings pitched (137.0), while ranking 2nd in SO and T-2nd in wins...pitched the entire 2012 season with High-A Lynchburg, and he led the Carolina League in SO and ranked T-8th in all of minor league baseball...his 9.49 SO/9 IP led the league and ranked 3rd among minor league pitchers with at least 150.0 innings...spent the entire 2011 season with Single-A Rome and ranked 7th among Braves farmhands and 6th in the South Atlantic League in ERA...split 2010 between Rookie-Level Danville and Single-A Rome...was selected as the July Pitcher of the Month for Danville (3-0, 1.37 ERA)...made his professional debut with Rookie-Level GCL Braves in 2009, making 11 app. (10 starts) with a 4.50 ERA.

- Inspired by the style of his favorite childhood pitcher, Byung-Hyun Kim.
- · Graduated from Mater Dei High School (CA).

# AARON NORTHCRAFT

						A	ARC	N	NOR	TH(	CRAF	T C	ARE	ER	PIT	СНІ	NG								
Season	Team	League	W	L	ERA	G	GS	CG	SHO	SV	IP	Н	R	ER	HR	НВ	BB	S0	WHIP	AVG	AB	WP	GIDP	TBF	NP-S
2009	BRA	ROK	1	2	4.50	11	10	0	0	0	40.0	33	26	20	2	9	21	31	1.35	.229	144	4	6	177	125/116
2010	DAN	ROK	6	1	2.73	10	9	0	0	0	52.2	44	18	16	1	9	9	38	1.01	.228	193	6	5	214	167/158
	ROM	A(Full)	1	3	8.16	4	3	0	0	0	14.1	21	18	13	1	1	15	8	2.51	.328	64	4	2	80	57/56
2011	ROM	A(Full)	7	8	3.34	23	19	0	0	0	113.1	108	53	42	8	12	41	88	1.31	.254	426	9	10	485	N/A/N/A
2012	LYN	A(Adv)	10	11	3.98	27	27	2	-1	0	151.2	143	83	67	4	8	53	160	1.29	.247	580	9	9	650	235/150
2013	MIS	AA	8	8	3.42	26	26	0	0	0	137.0	124	66	52	7	14	51	121	1.28	.241	515	5	10	588	2092/1307
2014	MIS	AA	7	3	2.88	13	12	0	0	0	65.2	57	21	21	2	3	24	62	1.23	.228	250	2	6	279	911/569
	GWN	AAA	0	7	6.54	13	12	0	0	0	64.2	86	50	47	6	8	31	51	1.81	.317	271	4	6	312	1162/710
2015	SA	AA	1	2	2.93	20	2	0	0	0	43.0	34	15	14	2	3	15	32	1.14	.214	159	4	4	177	643/415
	ELP	AAA	3	4	5.58	19	5	0	0	0	40.1	48	27	25	4	2	25	27	1.81	.300	160	1	3	189	690/419
2016	SA	AA	2	2	2.88	7	7	0	0	0	40.2	33	15	13	4	5	9	27	1.03	.228	145	3	6	160	590/374
	ELP	AAA	5	1	5.04	21	6	0	0	1	50.0	61	33	28	5	3	21	46	1.64	.302	202	1	8	227	847/518
2019	EVE	A(Short)	1	0	9.00	1	0	0	0	0	1.0	2	1	1	0	0	0	1	2.00	.400	5	0	0	5	20/14
	ARK	AA	0	0	1.69	3	0	0	0	0	5.1	4	1	1	0	0	0	3	0.75	.211	19	0	0	20	79/53
	TAC	AAA	0	2	1.87	27	0	0	0	4	33.2	18	7	7	2	1	13	35	0.92	.161	112	2	7	128	477/308
Career	Multiple	Minors	52	54	3.87	225	138	-2	1	5	853.1	816	434	367	48	78	328	730	1.34	.251	3245	54	82	3691	8095/5167

	CAREER TRANSACTIONS	OPTIONS USED: 2/3
2009	Signed by ATL as a 10th-round selection in the First-Year Player Draft, June 21	
2014	Acquired by SD from ATL with OF Justin Upton in exchange for INF Jace Peterson, LHP Max Fried, INF Du Smith, December 19	stin Peterson and OF Mallex
2016	Signed by SD as a minor league free agent, March 11	
2019	Signed by SEA as a minor league free agent, January 2	
	Signed by MIA to as a minor league free agent, November 26	
2020	Signed by SD as a minor league free agent, January 5	



BRIAN O'GRADY



Height: 6-1 Weight: 216 Bats: L Throws: R

7

@BrianOGrady21

o) bogrady21

5 OUTFIELDER

Full Name
Date of Birth
Current Residence
2021 Opening Day Age
MLB Debut
MLB Service Time
How Obtained

Contract Status

Brian O'Grady

May 17, 1992 in Philadelphia, Pennsylvania

Philadelphia, Pennsylvania

28

August 8, 2019 vs. CHC (with CIN)

0.073

Signed as a Major League free agent on December 8, 2020

Signed through 2021

#### **OUICK HITS**

- Drafted by CIN in the 8th round of the 2014 First-Year Player draft and spent the first 6 seasons of his professional career with the Reds before being acquired by TB during the 2019 offseason.
- Got his first career Major League action in 2019 with CIN, appearing in 28 games. The only other player in the minor leagues to match his combination of 30 2B, 28 HR and 20 SB in 2019 was Luis Robert in the White Sox system (31 2B, 32 HR, and 36 SB).

#### **2020 SEASON**

- Spent the majority of the season at the Rays' alternate training site, making 2 stints with the Rays from August 4-5 and August 29–September 1.
- Appeared in 2 games at the Major League level (1 start), going 2-for-5 with a double.

#### 2019

- Appeared in 28 games over 3 stints with CIN, his 1st career ML action...made 9 starts (7 in CF, 1 in LF, 1 at 1B).
- Made his ML debut on Aug 8 vs. CHC, entering in the 8th inning of a 12-5 loss...on Aug 10 vs. CHC, recorded his 1st career hit, a PH single off Alec Mills in the 7th inning...on Sep 10 at SEA, hit his first career homer, a PH, go-ahead 2-run shot off Austin Adams in the 7th.
- Was the second Reds player since 2010 to hit his first career homer as a pinch-hitter, joining Gabby Guerrero on Sep 22, 2018 at MIA.
- Spent most of the season with Louisville (AAA), where he shared the Mary E. Barney Award with Aristides Aquino as Louisville's co-Most Valuable Player...his 28 HR tied Aquino for most among Reds minor leaguers...ranked 1st with 77 RBI, 59 XBH and 236 total bases.
- Became the first player in Louisville history with at least 20 HR and 20 SB in a season.
- Only one other player in the minor leagues matched his combination of 30 2B, 28 HR and 20 SB: Luis Robert recorded 31 2B, 32 HR and 36 SB in the White Sox system.

#### **ACCOLADES**

MiLB Organization All-Star (2015, '18-'19 - CIN)

Midwest League Player of the Month (June 2015, Dayton)

- T-5th in the International League in homers, T-6th in steals and T-8th in RBI.
- Was on Louisville's injured list from April 14-22 with lower back spasms.
- Named the Reds Minor League Player of the Month for May, batting .324/.378/.704 (35-for- 108) with 9 2B, 10 HR, 22 RBI and 7 SB.
- Named to the Reds Organizational All-Star Team by MLB. com for the 2nd consecutive year and third time overall.
- Played 19 games for the Aguilas Cibaenas in the Dominican Winter League.
- Ranked by Baseball America as the Best Defensive First Baseman in the IL in its Best Tools survey.

#### 2018

- Split the campaign between Pensacola (AA) and LOU, slashing .280/.358/.512 (90-for-322) with 14 HR and 59 RBI in 105 games.
- Promoted to Louisville on July 20 and from that point through season's end, ranked among IL leaders in RBI (29, 2nd), SLG (.563, 4th), HR (8, T-4th) and AVG (.306, 8th)
- Named to the Reds Organizational All-Star Team by MLB. com for the 2nd time in his career.
- Played for the Estrellas de Oriente in the Dominican Winter League and the Aguilas de Mexicali in the Mexican Winter League.

#### 2017

 Missed a month of the season with a right elbow bone spur...hit .185/.313/.347 (41-for-222) with 8 HR and 27 RBI in 82 games between Daytona (A) and Pensacola (A).

#### 2016

• Led Reds minor leaguers with 67 BB...ranked 5th in the Florida State League in walks and 8th with a .363 OBP.

## BRIAN **O'GRADY**

- · Was the Reds Minor League Player of the Month for June.
- Played for the Peoria Javelinas in the Arizona Fall League.

#### 2014-15

- In 2015, split his first full professional season between Dayton and Daytona (A)...T-6th among Reds minor leaguers with 11 HR.
- Ranked 8th in the Pioneer League with 42 RBI and T-8th with 26 XBH for Billings (R) in 2014.

- Brian began playing the guitar in fifth grade...he learned from lessons and from his dad, a guitarist and drummer that played in various bands until Brian was born...initially Brian focused on classic rock, but now enjoys a mix of music— especially reggae.
- He lost a Home Run Derby to Bryce Harper in Cooperstown, N.Y., when he was 11 years old...photos of the event show a "normal-sized" Brian alongside a towering Harper.

- Brian earned some lighthearted teasing for being late to his first two major league call ups...he was visiting family in Lehigh Valley and enjoying his favorite chicken cheesesteak when he got the call saying he was active that night for the Reds in Cincinnati...he departed Philadelphia at 5:50 p.m. and arrived to the ballpark in the 3rd or 4th inning...he was late for his next call to the big leagues as well after he wasn't notified until an hour before a Sunday day game was set to begin.
- Brian owns a black cat named Baloo, but swears he's not bad luck...he adopted it as an 8-ounce kitten last August.
- Ken Griffey Jr. was his favorite player growing up...he had the opportunity to meet Ken Griffey Sr. while with the Reds.
- Attended Rutgers University (N.J.), where he earned third team All-Conference honors as a senior.

						В	RIAN	O'G	RAD	Y C	AREE	R B	ATTI	NG									
Season	Team	League	AVG	G	AB	R	Н	2B	3B	HR	RBI	BB	SO	SB	CS	OBP	SLG	OPS	PA	HBP	SAC	SF	GIDP
2014	BIL	ROK	.257	62	214	44	55	17	3	6	42	35	45	7	0	.354	.449	.803	254	0	0	5	1
2015	DAY	A(Full)	.271	71	251	44	68	15	6	6	36	46	55	21	5	.385	.450	.835	305	3	1	4	3
	DAY	A(Adv)	.210	45	138	15	29	3	0	5	18	18	41	4	1	.313	.341	.653	161	3	1	1	0
2016	DBT	A(Adv)	.235	107	345	45	81	16	6	9	40	67	96	16	4	.363	.394	.758	424	5	2	4	2
2017	DBT	A(Adv)	.245	16	53	4	13	2	1	1	6	7	13	1	1	.333	.377	.711	61	0	1	0	0
	PNS	AA	.166	66	169	23	28	4	2	7	21	34	59	7	0	.308	.337	.645	210	2	2	3	1
2018	PNS	AA	.258	63	178	27	46	12	4	6	30	27	41	4	1	.354	.472	.826	214	2	1	5	2
	LOU	AAA	.306	42	144	27	44	9	2	8	29	12	39	5	4	.365	.563	.927	162	2	2	1	1
2019	LOU	AAA	.280	112	429	71	120	30	1	28	77	51	136	20	4	.359	.550	.909	489	4	0	4	1
	CIN	MLB	.190	28	42	4	8	2	1	2	3	4	17	0	0	.292	.429	.720	48	2	0	0	0
2020	TB	MLB	.400	2	5	2	2	1	0	0	0	0	1	1	0	.400	.600	1.000	5	0	0	0	0
Career	Multiple	MLB	.213	30	47	6	10	3	1	2	3	4	18	1	0	.302	.447	.749	53	2	0	0	0
Career	Multiple	Minors	.252	584	1921	300	484	108	25	76	299	297	525	85	20	.354	.453	.807	2280	21	10	27	11

	CAREER TRANSACTIONS	OPTIONS USED: 1/3
2014	Signed by CIN as an eighth-round selection in the First-Year Player Draft, June 13	
2019	Acquired by TB from CIN in exchange for a player to be named and cash considerations, November 27	
2020	Signed by SD as a Major League free agent, December 8	





Height: 6-0 Weight: 236 Throws: R

OWN-ya

@JorgeOnaPadres

jorgeluisona31

Full Name Date of Birth Current Residence 2021 Opening Day Age **MLB Service Time** MLB Debut **How Obtained** 

Contract Status

Jorge Luis Oña Ugarte

December 31, 1996 in Havana, Cuba San Cristobal, Dominican Republic

September 7, 2020 vs. COL (with SD)

Signed as an international free agent on July 20, 2016

Signed through 2021

#### 2020 SEASON

- Made his Major League debut on September 7 vs. COL. becoming the 6th Padre in 2020 to debut (Edward Olivares, Jake Cronenworth, Luis Patiño, Jorge Mateo, and Luis Campusano).
- Homered on September 10 vs. SF for his 1st-career ML hit (went 414 ft. to the 2nd deck in LF with an exit velo of 104.5 mph)...his homer made him the 16th Padre to hit a HR as his 1st hit and the 1st to do so since Luis Campusano 6 days earlier on Sept. 4 @ OAK...it was the 1st time in SD history in which 2 Padres players had their 1st hits go for HRs within a week's time, and it was the 1st time any team did that since the Giants in 2018 (Aramis Garcia on Aug. 31 and Chris Shaw on Sept. 3, 2018).
- Made 1 appearance in right field and 4 as the DH.
- Reached base safely via hit or walk in 4 of his 5 appearances (.400 OBP with 2 BB).

#### 2019

- Played in 25 games for Amarillo (AA), slashing .348/.417/.539 with 2 2B, 5 HR, 18 RBI, 2 SB, 11 BB and 11 runs scored in 25 games.
- · Had his season cut short after undergoing season-ending surgery in July to repair a torn labrum in his right shoulder.
- In April, ranked in the top 5 in the Texas League in AVG (.367), SLG (.582), OBP (.441), OPS (1.023) and RBI (18).
- · Hit safely in 20 of his 25 games, including 9 multi-hit efforts.

#### **ACCOLADES**

Midwest League Mid-Season All-Star (2017, Fort Wayne)

 Recorded his 1st multi-HR game on April 20 at Corpus Christi...that game started a stretch of him hitting safely in 9 of his final 10 games of the season (.495 AVG) before playing his final game of the season on May 3.

#### 2018

- Spent the entire season with Lake Elsinore (A), slashing .239/.312/.380 with 24 2B, 2 3B, 8 HR, 44 RBI and 33 BB in 100 games.
- Started the season batting .293 (24-for-82) in April with 6 2B, 2 3B, 1 HR, 6 RBI and 10 runs scored.
- Hit .224 (64-for-286) with 18 2B, 7 HR, 38 RBI and 34 runs scored from May 1 through Aug. 23.

#### 2017

- Made his professional debut with Fort Wayne (A), batting .277 (115-for-415) with 18 2B, 1 3B, 11 HR, 64 RBI, 40 BB and 8 SB in 107 games for the TinCaps.
- Was named a Mid-Season Midwest League All-Star after batting .286 (56-for-196) with 2 2B, 1 3B, 5 HR, 28 RBI, 15 BB, 3 SB and 25 runs scored in 51 games during the first half of the season.
- With RISP, batted .295 (39-for-132) with 6 2B, 1 3B, 5 HR and 55 RBI.
- Had a hit in each of the 3 Midwest League Semifinal games, batting .273 (3-for-11) while helping Fort Wayne defeat the Dayton Dragons to advance to the MWL Championship Series.

							JOR	GE O	NA I	CAR	EER	BAT	TIN	G									
Season	Team	League	AVG	G	AB	R	Н	2B	3B	HR	RBI	BB	S0	SB	CS	OBP	SLG	OPS	PA	HBP	SAC	SF	GIDP
2017	FW	A(Full)	.277	107	415	54	115	18	1	11	64	40	115	8	2	.351	.405	.755	465	8	0	2	13
2018	LE	A(Adv)	.239	100	368	44	88	24	2	8	44	33	110	0	2	.312	.380	.693	410	7	0	2	15
2019	AMA	AA	.348	25	89	11	31	2	0	5	18	11	26	2	1	.417	.539	.957	103	1	0	2	6
2020	SD	MLB	.250	5	12	3	3	1	0	1	2	2	7	0	0	.400	.583	.983	15	1	0	0	0
Career	Multiple	MLB	.250	5	12	3	3	1	0	1	2	2	7	0	0	.400	.583	.983	15	1	0	0	0
Career	Multiple	Minors	.268	232	872	109	234	44	3	24	126	84	251	10	5	.342	.408	.750	978	16	0	6	34

#### CAREER TRANSACTIONS

**OPTIONS USED: 1/3** 



# ADDACK

Height: 6-5

Weight: 220 Throws: R

paddack29

**RIGHT-HANDED PITCHER** 

Full Name Date of Birth Current Residence 2021 Opening Day Age **MLB Service Time** 

MLB Debut How Obtained **Contract Status**  Christopher Joseph Paddack

January 8, 1996 in Austin, Texas

Crowley, Texas

2.000

March 31, 2019 vs. SF (with SD)

Acquired from MIA in exchange for Fernando Rodney on June 30, 2016

Signed through 2021

#### **OUICK HITS**

CAN'T SPELL PADDACK WITHOUT THE K Made his 35th career start on Sept. 5 vs. OAK...with 201 career strikeouts through his first 35 starts, Paddack became the 7th Padre in club history to record 200+ strikeouts through his first 35 career starts.

FIRST THINGS FIRST His 71.4 1st pitch strike percentage in 2019 led the majors as a rookie (min. 140.0 IP), ahead of Max Scherzer (70.4), Madison Bumgarner (69.5) and Masahiro Tanaka (68.7).

WHIP IT REAL GOOD in 2019, posted the lowest WHIP (0.98) in club history, ahead of Randy Jones (1.03 in 1976) and Jake Peavy (1.04 in 2005). Was 1 of just 6 pitchers to post a sub-1.00 WHIP in 2019 (min. 25 starts), joining Justin Verlander (0.80), Gerrit Cole (0.89), Jack Flaherty (0.97), Jacob deGrom (0.97) and Zack Greinke (0.98).

**DIVINE THROUGH 9** Posted a 1.93 ERA through his 1st 9 career starts, the lowest ERA in franchise history of any pitcher through their 1st 9 starts. Also became the only ML pitcher to debut since 1893 (when the mound was moved to its current distance) to record at least 56 strikeouts while allowing 42-or-fewer baserunners (via hit, walk, HBP) through his 1st 9 career starts.

ELITE COMPANY Was 1 of just 6 pitchers in 2019 with multiple starts of 1-or-fewer hits allowed in 7.0+ innings, along with Trevor Bauer, Luis Castillo, Gerrit Cole, Jack Flaherty and Justin Verlander. Retired his final 19 batters faced on April 24 at SEA to earn his 1st ML victory. Rode a perfect game into the 6th inning and a no-hitter into the 8th on July 17 at MIA before Starlin Castro ended that bid with a solo shot to open the frame. It marked the 23rd time the Padres have carried a no-hitter into the 8th inning or beyond.

#### **2020 SEASON**

- Made his 1st career Opening Day start on July 24 at vs. ARI, tossing 6.0-shutout innings of 4-hit ball in SD's 7-2 victory.
- · With former SD rookie Eric Lauer getting the Opening Day nod in '19, it became just the 2nd time in 100 years a team started either a rookie or a 2nd-year pitcher on Opening Day in back-to-back seasons (also: '96-'97 Royals with Catfish Hunter in '96 & Jim Nash in '97).
- From his debut season in 2019 through 2020, he posted a

#### **ACCOLADES**

Baseball America Major League All-Rookie Team (2019, SD)

MiLB.com Organization All-Star (2018, SD)

MiLB.com Staff Choice for Best Starting Pitcher (2018, San Antonio)

Baseball America High Class A All-Star (2018, Lake Elsinore)

California League Mid-Season All-Star (2018, Lake Elsinore)

South Atlantic League Pitcher of the Week (June 26, 2016, Greensboro)

69.8 1st pitch strike percentage, which led the majors (min. 700 batters faced)...it raned ahead of Madison Bumgarner (69.2%), Max Scherzer (68.9%) and Clayton Kershaw (67.8%).

- Posted 58 strikeouts to 12 walks for a 4.83 SO/BB ratio... among all ML pitchers who made at least 12 starts, his 4.83 SO/BB ratio ranked 10th in the majors and 5th in the National League.
- 4 of his 12 free passes came vs. right-handed batters, tied for the 5th-fewest in the majors (min. 100 RHH batters faced).
- Began the season 2-1 with a 3.18 ERA through his 1st 4 starts...went 2-4 with a 5.70 ERA through his final 8 starts.
- With no runners on base, opponents hit .296 (40-135)... when runners did get on base, he limited the opposition to a .213 clip (20-94).
- Allowed 14 home runs, T-3rd most in the majors...3 came on the 1st pitch and 4 came with 2 strikes.
- Paddack made his 35th career start on Sept. 5 vs. OAK... with 201 career strikeouts through his first 35 starts, Paddack became the 7th Padre in club history to record 200+ strikeouts through his first 35 career starts.

POSTSEASON: Made his 1st career postseason start and appearance in Game 1 of the Wild Card Series vs. STL, allowing 6 runs and 8 hits in 2.1 IP in SD's 7-4 defeat.

- Broke camp with the Padres and spent the majority of the season with SD, ranking 2nd on the club in wins (9) and SO (153) and 3rd in starts (26) and innings pitched (149.2).
- Became 1 of only 14 rookies in ML history to make 25+ starts and have a sub-1.00 WHIP.

## CHRIS **PADDACK**



- His 2.4 pitching WAR was the 4th-highest among all rookie pitchers in 2019 and 6th among all SD rookies in a season.
- Among Padres rookies who have made 25+ starts in a season, Paddack posted the lowest WHIP, ERA (3.33), opponent average (.204), opponent OBP (.255), OPS (.635), base runners/9.0 IP (9.21), BB/9.0 IP (1.98), hits/9.0 IP (6.85) and the best SO/BB ratio (4.94)...he led all rookies in 2019 in the preceding categories as well, trailing only Mike Soroka's ERA (2.86) and opponent OPS (.628).
- Ranked in the top 10 among all ML pitchers (min. 25 starts) in opponent OBP (3rd), WHIP (T-5th), base runners/9 IP (6th), opponent AVG (7th) and hits/9.0 IP (9th).
- Posted a 6.80 SO/BB ratio (68/10) in his 11 starts at home in 2019, the 3rd-highest SO/BB ratio of any rookie in their home starts since 1906 (min. 50.0 IP, 10 starts).
- Joined Nick Margevicius (2019), Cesar Vargas (2016) and Odrisamer Despaigne (2014) as the only other 3 Padres to allow 1 run-or-fewer through their first 3 ML starts.
- Became just the 3rd pitcher since 1908 to allow 5-or-fewer hits in each of his first 9 career starts (min. 3.0 IP per start), tying NYY Bill Burbach's 9 in 1969 to begin his career and trailing only MIL Freddy Peralta's 10 such starts in 2018.
- His 10 consecutive starts (min. 4.0 IP) from April 12 to June 11 allowing 1 walk-or-fewer tied with Ed Whitson (1984) for the longest streak in franchise history and the 5th-longest in the majors in 2019.
- Struck out a career-high 11 and earned his 3rd consecutive win vs. NYM on May 6, tossing 7.2 scoreless innings of 4-hit ball...struck out NL Rookie of the Year Pete Alonso twice (0-for-3).
- Optioned to Lake Elsinore (A) on June 12 and did not pitch in any minor league games before being recalled by SD on June 22.
- Went 1-3 with a 7.57 ERA across 6 starts from July 23 to August 23 before going 2-0 with a 0.77 ERA across his final 4 starts of the season from August 29-September 17.
- Surrendered just 2 HR through his first 7 starts before going on to allow 23 total long balls on the season, including 7 outings with 2-or-more HR...10 of his 23 HR allowed came with 2 strikes, including 12 after going ahead 0-1 in the count and 8 after going ahead 0-2.

#### 2018

- Split the season between Lake Elsinore (A) and San Antonio (AA), striking out 120 while walking only 8 (15.00 SO/BB) en route to being named Minor League Pitcher of the Year by Yahoo! Sports and Padres Pitching Prospect of the Year by MLB Pipeline.
- Went 7-3 with a 2.10 ERA (21 ER, 90.0 IP) in 17 combined starts between LE and SA.
- Promoted to SA on July 5 and allowed 3 ER in 1 of his 7 Double-A starts.
- Did not walk more than 1 batter in any of his 17 starts on

the season...issued 1 walk in 8 outings and 0 walks 9 times.

 Among prospect rankings in the Padres system entering 2019, he was ranked No. 4 by ESPN.com, No. 5 by MLB Pipeline and No. 6 by Baseball America.

#### 2017

 Missed the entire season recovering from Tommy John surgery in August 2016.

#### 2016

- Acquired by SD from MIA in exchange for RHP Fernando Rodney on June 30...went 2-0 with a 0.85 ERA in 9 starts between Greensboro (A) and Fort Wayne (A).
- Went 2-0 with a 0.95 ERA (3 ER, 28.1 IP) and 48 SO to 2 BB in his 6 starts for GBO from May 22 to June 25 before being acquired by SD on June 30.
- Allowed just 1 run across his 3 starts and 14.0 IP (0.64 ERA) for FW from July 7-18 before undergoing Tommy John surgery in August.


#### 2015

 Made 11 appearances (GS starts) for GCL Marlins (R), going 4-3 with a 2.18 ERA (11 ER, 45.1 IP) and 39 SO.

- Padres fans began calling Paddack "the Sherriff" in Spring Training 2019 as an ode to his Texas roots and his cowboy hat and boots he wears on start days. The nickname took off when the Austin, Tex. native made his debut with the Padres by starting Game 4 of the '19 season. Padres fans began wearing cowboy hats to his starts and badges with "Paddack's Possea22aqqq" inscribed on them. He had 40+ family members and friends in attendance for his ML debut, and they too donned cowboy hats and boots in lieu of Paddack jerseys, which weren't yet available.
- Had the word "Relentless" stitched on his glove. In an article in 2019, Paddack said "For me, it's just a reminder

   what I'm doing, why I'm doing what I'm doing. If I catch myself with a lack of focus, that's just a focal point for me."
- Paddack got a lion with blue eyes and the outline of the state of Texas tattooed on his left forearm following the '19 season, and also has the number "236" tattooed on his right ribcage, referencing the number the Marlins selected him overall in the 2015 First-Year Player Draft. It serves as a reminder of how many players were taken before him.
- His pre-game rituals include eating an entire pizza the night before his start.
- Roots for Texas A&M athletics.
- If he was not a professional baseball player, he would enjoy giving guided hunts.
- His favorite TV show is The 100.

# CHRIS PADDACK



							CH	RIS	PA	DD/	ACK (	CAR	EE	R PI	TCH	ING	ì								
Season	Team	League	W	L	ERA	G	GS	CG	SHO	SV	IP	Н	R	ER	HR	НВ	BB	SO	WHIP	AVG	AB	WP	GIDP	TBF	NP-S
2015	MRL	ROK	4	3	2.18	11	7	0	0	0	45.1	37	14	11	1	1	7	39	0.97	.219	169	3	2	180	N/A/N/A
2016	GB0	A(Full)	2	0	0.95	6	6	0	0	0	28.1	9	3	3	2	3	2	48	0.39	.098	92	0	0	98	336/227
	FW	A(Full)	0	0	0.64	3	3	0	0	0	14.0	11	1	1	0	0	3	23	1.00	.212	52	0	1	55	214/154
	2 Teams	Minors	2	0	0.85	9	9	0	0	0	42.1	20	4	4	2	3	5	71	0.59	.139	144	0	1	153	550/381
2018	SA	AA	3	2	1.91	7	7	1	0	0	37.2	23	8	8	1	2	4	37	0.72	.177	130	2	3	137	534/375
	LE	A(Adv)	4	1	2.24	10	10	0	0	0	52.1	43	13	13	3	4	4	83	0.90	.223	193	0	2	203	777/534
	2 Teams	Minors	7	3	2.10	17	17	1	0	0	90.0	66	21	21	4	6	8	120	0.82	.204	323	2	5	340	1311/909
2019	SD	MLB	9	7	3.33	26	26	0	0	0	140.2	107	58	52	23	6	31	153	0.98	.204	524	1	5	568	2280/1586
2020	SD	MLB	4	5	4.73	12	12	0	0	0	59.0	60	33	31	14	2	12	58	1.22	.262	229	0	6	245	963/628
Career	Multiple	MLB	13	12	3.74	38	38	0	0	0	199.2	167	91	83	37	8	43	211	1.05	.222	753	1	11	813	3243/2214
Career	Multiple	Minors	13	6	1.82	37	33	1	0	0	177.2	123	39	36	7	10	20	230	0.80	.193	636	5	8	673	1861/1290

										V	VILD	CA	RD												
Season	Team	League	W	L	ERA	G	GS	CG	SH0	SV	IP	Н	R	ER	HR	НВ	BB	S0	WHIP	AVG	AB	WP	GIDP	TBF	NP-S
2020	SD	MLB	0	1	23.14	1	1	0	0	0	2.1	8	6	6	1	0	0	-1	3.43	.571	14	0	0	15	46/33

	CAREER TRANSACTIONS	OPTIONS USED: 0/3
2015	Signed by MIA as an eighth-round selection in the First-Year Player Draft, June 10	
2016	Acquired by SD from MIA in exchange for Fernando Rodney, June 30	





Height: 6-2 Weight: 219 Throws: R

eh-MEE-lee-oh pa-GAHN

@EmilioPagan15

emilio\_pagan

**RIGHT-HANDED PITCHER** 

Full Name Date of Birth Current Residence 2021 Opening Day Age **MLB Service Time** MLB Debut How Ohtained

**Contract Status** 

Emilio Enrique Pagán

May 7, 1991 in Simpsonville, South Carolina

Charlotte, North Carolina

May 3, 2017 vs. LAA (with SEA)

Acquired from TB in exchange for Manuel Margot and Logan Driscoll on February 8, 2020

Signed through 2021

#### **QUICK HITS**

- · Appeared in 5 of SD's 6 postseason games in 2020, allowing no runs and just 2 hits and 2 walks. He has now allowed 0 earned runs in 8 of his 9 career postseason outings.
- In 66 games for the Rays in 2019, Pagán led the TB bullpen in saves (20) and SO (96).
- His 0.83 WHIP in 2019 ranked 2nd among all American League relievers (OAK's Yusmeiro Petit 0.81). Owned a career 0.99 WHIP entering the 2021 season.
- Prior to making his ML debut, played for Puerto Rico in the 2017 World Baseball Classic.

### 2020 SEASON

- Despite a stint on the 10-day IL (right bicep inflammation), his 22 appearances were 4th-most out of the SD bullpen.
- Over his 1st 11 outings, went 0-1 with 6 holds and a 7.36 ERA while converting 0 of his 4 save opportunities.
- Went scoreless in 10 of his final 11 outings to close out the regular season, posting a 1.64 ERA and .132 opponent clip.
- Posted a season-high 7.0 scoreless inning streak across 7 app. from Aug. 21-Sept. 16, allowing just 2 hits (.087 AVG).
- The Padres were 16-6 in games in which he appeared.
- · His blown 5 saves tied with WSH's Daniel Hudson for the most in the majors.
- Relied on 4 pitches: four-seamer (62.3%), cutter (35.5%), curve (1.9%) and sinker (0.3%)...13 of the 14 opposing hits came vs. the four seamer.

**POSTSEASON**: Appeared in 5 of the Padres' 6 postseason games, allowing 0 runs and 2 hits (.118 AVG) and 2 BB (0.80 WHIP)... tossed scoreless 7th frames in both Wild Card victories vs. STL, earning his 1st career postseason victory in Game 2 and his 2nd postseason hold in Game 3.

#### 2019

- Despite spending the 1st 2 weeks in Triple-A, led the TB bullpen with 20 saves and 96 SO in 66 appearances...set career bests in ERA (2.31), appearances, innings pitched (70.0), strikeouts, WHIP (0.83) and opponent AVG (.179).
- · Recorded the 3rd-highest strikeout total in Rays history for a reliever, behind Ryan Yarbrough (106) in 2018 and Brad

#### **ACCOLADES**

Southern League Mid-Season All-Star (2016, Jackson)

Midwest League Mid-Season All-Star (2014, Clinton)


Appalachian League Post-Season All-Star (2013, Pulaski)

Boxberger (104) in 2014...was T-5th among AL relievers.

- Ranked 5th in the AL with 15 saves after the All-Star break.
- Held opponents to a .179 AVG, T-4th-lowest among AL relievers...posted an identical .179 clip to both left-and right-handed batters, yielding 6 HR to both sides.
- His 0.83 WHIP ranked 2nd among AL relievers, trailing only OAK Yusmeiro Petit (0.81).
- Allowed 12 HR, all in 46 appearances from June 11 through season's end, after 0 HR in his first 20 appearances... vielded 25 HR over the 2018-19 seasons, tied with HOU Joe Biagini for most among ML relievers over that span.
- Finished with a 7.38 SO/BB ratio, compared to 3.32 SO/BB with OAK in 2018...had 37 SO and 1 BB in his final 25 app.
- In his 4th appearance with the Rays on April 22 vs. KC, he pitched a perfect 9th inning for his 1st-career save.
- Recorded scoreless streaks of 16 appearances and 17.2 IP from April 21-May 31...was the longest scoreless appearance streak of his career and the longest appearance streak by a Rays pitcher since Steve Cishek (18) from July 29-Sept. 5, 2017.
- On May 7 vs. ARI, struck out the side on 13 pitches (10 strikes) in the 8th inning...became the 2nd pitcher in franchise history to pitch on his birthday and strike out every batter faced, following Brad Boxberger (0.1 IP) on May 27, 2014 at TOR.
- On Aug 29 at HOU, inherited 2-on, 2-out in the 7th inning and his only run allowed in 2.1 IP was a solo homer in the 9th...became the 1st Ray with a traditional save of 7+ outs since Grant Balfour (2.1 IP) on June 11, 2014 vs. STL.

POSTSEASON: Made his 1st-career postseason appearance by retiring both batters faced in the AL Wild Card Game at OAK, ending a 5-1 win...his first 2 appearances in the ALDS against the Astros were scoreless, but he allowed solo homers to Michael Brantley and Jose Altuve in Game 5.

## EMILIO **PAGÁN**



#### 2018

- Made 55 appearances over 3 stints with OAK, his 1st season in the organization...made the Opening Day Roster and made his 3 stints with the big league club.
- Recorded 4 outs-or-more in 15 of his 55 appearances...
   went at least 2 IP in 10 appearances.
- Was on the OAK roster for the Wild Card Game against NYY but did not pitch.
- Acquired by TB in a 3-team trade with TEX on Dec. 21.

#### 2017

- Made 34 appearances over 4 stints with SEA, including his 1st-career ML action with his ML debut on May 3 vs. LAA.
- Yielded only 8 BB in 50.1 IP for a 1.43 BB/9 IP ratio, ranking 5th among AL relievers...ranked 6th among AL relievers with a 7.00 SO/BB ratio.
- Selected from Tacoma (AAA) on May 2 and made his ML debut the next day vs. LAA...allowed 1 inherited run to score plus 3 runs of his own in 0.1 IP.
- Allowed 5 runs in his 1st 2 appearances but pitched to a 2.45 ERA (13 ER, 47.2 IP) over his final 32 app.
- Went on the paternity list from June 13-16 for the birth of his daughter, Paxtyn...acquired by OAK on Nov. 15..
- Pitched for Puerto Rico in the World Baseball Classic during spring training (2 app., 2.0 IP, 0 runs).

#### 2013-2016

In 2016, combined to go 5-3 with a 2.49 ERA (18 ER, 65.0 IP) in 41 appearances between Jackson (AA) and Tacoma (AAA)...ranked 4th among SEA minor leaguers with 10 saves...was named to the Southern League Mid-Season All-Star Team but did not pitch following his June 17

promotion...in **2015**, did not allow an earned run over his final 10 appearances spanning 16.0 IP for Bakersfield(A)... in **2014**, led SEA minor leaguers with 16 saves and was named to the Midwest League Mid-Season All-Star Team... made 8 appearances for the Gigantes de Carolina in the Puerto Rican Winter League...in **2013**, led the Appalachian League with 12 saves and was promoted to Everett (A) on August 14...his run allowed on August 22 snapped a streak of 22.1 consecutive scoreless IP to begin his career...was named to the APP League Post-Season All-Star team, the only relief pitcher selected.

- In 2019 with TB, Emilio brought a boom box along for bus and plane rides when the team traveled. Teammates were free to borrow it and play the music of their choice. He personally prefers hip-hop of the 1980s and '90s, house music and Latin music, depending on his mood.
- Was in a play called "The Nifty Fifties" in middle school thanks to his older brother, Javy. A week before the play was set to open, another student dropped out of the production. Javy was in the play, and Emilio was often on hand waiting for him to finish rehearsals, so he was pressed into service and had around three lines. Javy still serves the arts, handling some of the business duties for a theatre in Greeneville, S.C.
- Emilio played in the World Baseball Classic for Puerto Rico in 2017. His father, Javier, was born in Puerto Rico. Emilio had not yet made his ML debut and got to be teammates with Yadier Molina, Carlos Beltrán and many others he admired.
- He and his wife, Jordyn, have a daughter, Paxtyn. The family is joined by their Staffordshire terrier and boxer mix named Blaze.

# EMILIO. PAGÁN



							E	MIL	10 <u>F</u>	AG	ÁN C	ARE	ΕŖ	PII	СНІ	NG									
Season	Team	League	W	L	ERA	G	GS	CG	SHO	SV	IP	Н	R	ER	HR	НВ	BB	SO	WHIP	AVG	AB	WP	GIDP	TBF	NP-S
2013	PUL	ROK	1	0	0.00	15	0	0	0	12	20.1	9	0	0	0	1	5	27	0.69	.127	71	1	0	77	N/A/N/A
	EVE	A(Short)	0	1	4.50	5	0	0	0	0	6.0	8	4	3	1	0	1	8	1.50	.320	25	1	0	28	N/A/N/A
	2 Teams	Minors	1	1	1.03	20	0	0	0	12	26.1	17	4	3	1	1	6	35	0.87	.177	96	2	0	105	N/A/N/A
2014	CLI	A(Full)	2	3	2.89	42	0	0	0	16	56.0	43	19	18	4	4	14	62	1.02	.214	201	1	2	226	38/28
2015	BAK	A(Adv)	3	8	2.53	42	0	0	0	8	78.1	63	29	22	5	5	27	88	1.15	.218	289	4	1	326	322/208
2016	JXN	AA	4	1	1.17	18	0	0	0	9	30.2	19	4	4	1	1	11	45	0.98	.170	112	3	0	125	530/348
	TAC	AAA	1	2	3.67	23	0	0	0	1	34.1	28	14	14	6	0	18	39	1.34	.222	126	0	3	145	603/371
	2 Teams	Minors	5	3	2.49	41	0	0	0	10	65.0	47	18	18	7	1	29	84	1.17	.197	238	3	3	270	1133/719
2017	SEA	MLB	2	3	3.22	34	0	0	0	0	50.1	39	20	18	7	1	8	56	0.93	.212	184	1	2	196	717/494
	TAC	AAA	2	1	2.56	23	0	0	0	5	31.2	19	9	9	0	2	8	36	0.85	.171	111	0	1	125	500/326
2018	OAK	MLB	3	1	4.35	55	0	0	0	0	62.0	55	30	30	13	3	19	63	1.19	.230	239	3	1	262	1038/672
	NAS	AAA	1	0	3.00	5	0	0	0	0	6.0	5	3	2	2	0	0	11	0.83	.208	24	1	0	24	93/65
2019	TB	MLB	4	2	2.31	66	0	0	0	20	70.0	45	19	18	12	1	13	96	0.83	.179	252	3	2	267	1075/753
	DUR	AAA	0	0	0.00	4	1	0	0	2	6.0	2	2	0	0	1	4	10	1.00	.095	21	0	0	26	118/80
2020	SD	MLB	0	1	4.50	22	0	0	0	2	22.0	14	11	11	4	0	9	23	1.05	.182	77	0	2	87	366/231
Career	Multiple	MLB	9	7	3.39	177	0	0	0	22	204.1	153	80	77	36	5	49	238	0.99	.203	752	7	7	812	3196/2150
Career	Multiple	Minors	14	16	2.41	177	1	0	0	53	269.1	196	84	72	19	14	88	326	1.05	.200	980	11	7	1102	2204/1426
										V	VILD	CA	D D												
Season	Team	League	W	Ţ	ERA	G	GS	CG	SHO	SV	VILU	H	עה R	ER	HR	НВ	BB	SO	WHIP	AVG	AB	WP	GIDP	TBF	NP-S
2019	TB	MLB	0	0	0.00	1	0	0	0	0	0.2	0	0	0	0	0	0	1	0.00	.000	2	0	0	2	6/5
2020	SD	MLB	1	0	0.00	3	0	0	0	0	3.0	2	0	0	0	0	2	2	1.33	.182	11	0	0	13	60/39
Career	Multiple	MLB	1	0	0.00	4	0	0	0	0	3.2	2	0	0	0	0	2	3	1.09	.154	13	0	0	15	66/44
ourour	manapio		·	Ü	0.00	Ċ	Ü	·	·	Ü	O.L	-	•	Ü		Ü	-	Ü				·	٠		00,11
										DIV	ISIO	N SI	ERII	ES											
Season	Team	League	W	L	ERA	G	GS	CG	SHO	SV	IP	Н	R	ER	HR	НВ	BB	S0	WHIP	AVG	AB	WP	GIDP	TBF	NP-S
2019	TB	MLB	0	0	7.71	3	0	0	0	0	2.1	5	3	2	2	0	2	1	3.00	.385	13	0	0	15	59/36
2020	SD	MLB	0	0	0.00	2	0	0	0	0	2.0	0	0	0	0	0	0	1	0.00	.000	6	0	0	6	16/12
Career	Multiple	MLB	0	0	4.15	5	0	0	0	0	4.1	5	3	2	2	0	2	2	1.62	.263	19	0	0	21	75/48
								_	00-	0=/		. /0	0.11	B. I. I.	\										
											ISON	•	_	BIN											
Season	Team	League	W	L	ERA	G	GS	CG	SHO	SV	IP	Н	R	ER	HR	НВ	BB	SO	WHIP	AVG	AB	WP	GIDP	TBF	NP-S
2019	TB	MLB	0	0	6.00	4	0	0	0	0	3.0	5	3	2	2	0	2	2	2.33	.333	15	0	0	17	65/41
2020	SD	MLB	÷	0	0.00	5	0	0	0	Ť	5.0	2	0	0	0	0	2	3	0.80	.118	17	0	0	19	76/51
Career	Multiple	MLB	1	0	2.25	9	0	0	0	0	8.0	7	3	2	2	0	4	5	1.38	.219	32	0	0	36	141/92
	C	AREER 1	ΓRΑ	NS	ACTI	ONS															0	PTI	ONS	USE	D: 2/3
2013		gned by SE						on in	the F	irst-	Vear P	laver	Draf	t lur	ne 12										
2017	•	quired by										-				n Hea	lv N	nven	nher 15						
											•		_		-		-								
2018	TE	quired by X sent Rol sh conside	lie La	асу а	nd Juri	ickso	n Pro	ofar t	•																
202	0 Ac	quired by	SD fr	om 1	ß in e	kcha	nge f	or Ma	anuel	Mar	got an	d Log	jan D	risco	oll, Fe	brua	ry 8								



Height: 6-2

@TphamLV

tphamly

Bats: R Weight: 214 Throws: R

Full Name

Date of Birth **Current Residence** 2021 Opening Day Age MLB Service Time

MLB Debut

**How Obtained** Contract Status Thomas James Pham Las Vegas, Nevada

March 8, 1988 in Las Vegas, Nevada

September 9, 2014 @ CIN (with STL)

Acquired from TB along with Jake Cronenworth in exchange for Hunter Renfroe, Xavier Edwards and a PTBNL (Esteban Quiroz) on December 6, 2019

Signed through 2021

### **OUICK HITS**

WHEN IT MATTERS MOST His In the Padres 2020 Postseason run, he appeared in all 6 games, hitting .375 (9-for-24) with 2 doubles, 1 RBI and 3 stolen bases...in his Postseason career, he is .352 career hitter (19-for-54).

SWIPE CITY Went 6-for-6 in stolen base attempts in 2020. In 2019, he led the AL in stolen base pct. (86.2, 25-for-29). Entered 2021 having swiped 25 bags in his last 26 stolen base attempts, including 8 straight since the end of 2019.

JUST THE THREE OF US Is 1 of 3 active players to reach 20 HR/20 SB with at least 2 different teams, along with Ian Desmond (WSH, TEX, COL) and Shin-Soo Choo (CLE, CIN).

FINDING BAGS Set the Rays franchise record with a 48-game on-base streak from August 21, 2018 through April 16, 2019 (.346/.450/.593, 63 H, 34 BB), tying him with Joey Votto (2015) for the 2nd-longest streak by any ML player in the decade (Shin-Soo Choo, 52 G in 2018).

2018 TOMMY Combined to score a career-high 102 runs between the Cardinals (67) and Rays (35) in 2018. Only 4 other players in baseball matched his combination of runs, home runs (21) and stolen bases (15): Mookie Betts, Francisco Lindor, José Ramírez and Christian Yelich.

#### **2020 SEASON**

- Acquired by SD on Dec. 6, 2019 along with Jake Cronenworth from TB in exchange for OF Hunter Renfroe, INF Xavier Edwards and a PTBNL (Esteban Quiroz).
- Hit .306 (11-for-36) in his 1st 10 games as a Friar...from August 3 through the end of the season, however, he hit .164 (12-for-73) in 21 games, with the team going 9-12 in games he played in that time.
- Placed on the 10-Day IL on Aug. 17 with a fractured left hamate bone, which he sustained on a swing in the top of the 9th on Aug. 16 @ ARI...was reinstated on Sept. 18, missing 28 games...proceeded to hit safely in 6 of his 8 games since returning from the IL, batting .222, 6-for-27.
- · Hit safely in 4 of his last 5 games to end the season with 1 2B and 1 HR.
- · Hit back-to-back home runs with Mitch Moreland in the 9th on Sept. 26 @ SF...it was his 3rd HR of the season and his 1st since Aug. 13 @ LAD.

#### **ACCOLADES**

MiLB.com Organization All-Star (2014, STL)

Pacific Coast League Player of the Week (August 11, 2014 - Memphis)

Midwest League Player of the Week (May 19, 2008, Quad Cities)

- Batted .300 vs. LHP (9-for-30) and .177 vs. RHP (14-for-79).
- Hit .140 (7-for-50) at home and .271 (16-for-59) on the road.
- · His ground ball % of 62.2 was highest on the team and ranked 3rd in the National League among those who had 100+ ABs.

POSTSEASON: Appeared in all 6 Postseason games with the Padres in 2020, hitting .375 (9-for-24) with 2 doubles, 1 RBI and 3 stolen bases...on October 1 vs. STL (Game 2 of the Wild Card Series), he went 4-for-5 with a double... Became the 2nd Padre to ever have a 4-hit Postseason game (also: Steve Garvey on Oct. 6, 1984 @ CHC).

- In his 1st full season with TB, led the club in plate appearances (654), at-bats (567), hits (155), 2B (33), SB (25), BB (81) and OBP (.369)...finished among AL leaders in BB (7th) and SB (5th).
- Hit 21 HR to record his 2nd-career 20-HR, 20-SB season (2017 with STL)...was 1 of 9 in the majors to hit the 20-20 mark in 2019...at 31, was the oldest to do so.
- Handled 166 chances (all in LF) without an error in 2019. and his 1.000 fielding pct. tied with 4 others for tops among all ML OFs. His 8 outfield assists ranked 2nd among AL left fielders, behind TOR Lourdes Gurriel Jr. (9).
- From his TB debut (Aug 1, 2018) to the end of the 2019 reg. season, TB went 111-72 (.607) with him in the starting lineup...his .385 OBP ranked 7th in the AL (min. 500 PA).
- Made his 3rd-career Opening Day roster and reached base safely in his 1st 16 games of the season, extending his on-base streak to a club-record 48 consecutive games... hit .346/.450/.593 (63-for-182) with 6 2B, 6 3B, 9 HR, 28 RBI and 10 SB during the streak, which began on Aug. 21, 2018...over that span, he ranked among AL leaders (min. 100 AB) in AVG. (1st), OBP (2nd) and SLG (4th).
- Hit the 1st grand slam of his career on May 6 vs. ARI...the estimated distance on the homer was 443 feet, the longest grand slam hit by a Ray in the Statcast era (2015).

## TOMMY **PHAM**



- From May 19-25, recorded an extra-base hit in 6 consecutive games, the longest such streak of his career.
- Sustained a fracture in his right hand on July 28 at TOR while attempting to stretch a single into a double...Pham played through the injury.
- On Sep 18 at LAD, recorded a career-high 5 hits, tying the single-game Rays record...became the 1st visiting player with a 5-hit game at Dodger Stadium since SF Brandon Belt on Sep 14, 2013 and the first AL player to ever record a 5-hit game there (interleague or postseason).
- Hit a solo HR in the 5th inning of the AL Wild Card game in TB's 5-1 win at OAK.
- In the AL Division Series vs. HOU, hit .333 (7-for-21) with 1 HR (off AL Cy Young winner Justin Verlander), 2 RB, 1 BB.
- Was 1 of 3 Rays on the active roster for the entirety of the season, joining Willy Adames and Charlie Morton.

#### 2018

- Acquired by TB from STL at the non-waiver trade deadline and appeared in 39 games, all starts (35-LF, 2-CF, 2-DH).
- The Rays went 27-12 (.692) with him in the starting lineup, and they went 5-6 when he was on the 10-day DL from Aug 3-15 with a right foot fracture.
- After returning from the 10-day DL on Aug 16, ranked among AL leaders in AVG (.355, 1st), OBP (.452, 2nd), SLG (.645, 4th) and OPS (1.097, 3rd).
- Recorded a career-long 17-game hitting streak from Aug 21-Sep 14, batting .391 (27-for-69) over that span.
- Hit 6 3B, all coming in September in just 26 games played...prior to that, hit only 2 3B in 248 career games... was the most triples by any player in a calendar month since ARI David Peralta (6) in July 2015.
- Recorded 5 2B, 6 3B and 5 HR in September, becoming only the third AL player in the DH era with at least 5 2B, 5 3B and 5 HR in any calendar month...joined Hall of Famers CWS Harold Baines in August 1984 and KC George Brett in August 1977...became the 1st player in either league to do this in September since PHI Dick Allen in 1964.
- Played 12 games for the Leones del Escogido in the Dominican Winter League.

#### 2017

- Enjoyed a breakout season with STL after his May 5 recall from Memphis (AAA)...ranked 3rd in the NL with a .411 OBP, behind only Joey Votto (.454) and Justin Turner (.415)...also ranked 4th with 25 SB and T-10th with 95 runs scored.
- Received 1 7th-place vote, 3 8th-place votes, 3 9th-place votes and 5 10th-place votes for NL Most Valuable Player, finishing 11th in the overall balloting.
- Was 1 of 7 players in the majors to record at least a .300

- AVG. .400 OBP and .500 SLG.
- On August 26 vs. TB, recorded his 1st-career walk-off hit, a 2-run HR off Brad Boxberger.

#### 2016

- Was the Cardinals Opening Day left fielder in 2016 but injured his left oblique during batting practice and left the game in the 2nd inning...reinstated on May 17 and optioned to Memphis.
- Returned to the Cardinals on June 18 and remained in the majors through season's end.
- Played 8 games for the Navegantes del Magallanes in the Venezuelan Winter League and 9 games for the Leones del Escogido in the Dominican Winter League.
- In 2015, appeared in 52 games over two stints with the Cardinals...received his first extended big league action following a July 3 call up.

#### 2015

- Missed the first 2 months of the season with a left quad strain suffered in spring training.
- On July 4 vs. SD, made his second career start, batting leadoff and playing center field...doubled off Odrisamer Despaigne in the 6th inning for his first career hit.
- On July 5 vs. SD, drove in every run of a 3-1 victory...hit his first career HR, a 2-run shot in the 3rd inning, off lan Kennedy, and added a 5th-inning RBI double off Kennedy.
- Appeared in 3 games (1 start) of the club's 3-1 series loss to the Cubs in the NLDS...hit a pinch-hit, solo HR off Jon Lester in Game 1, becoming the 3rd Cardinals rookie to homer in his 1st postseason PA, joining Randal Grichuk in 2014 and George Watkins in 1930...started in CF in Game 3 and struck out as a pinch-hitter in Game 4.

- Appeared in 6 games for the Cardinals as a September call up...made his ML debut after 699 games and 2,338 AB in the minors...was used twice as a pinch-hitter, twice as a pinch-runner and twice as a defensive replacement.
- Ranked 4th among STL farmhands with a .324 AVG and T-4th with 20 SB...ranked 3rd in the Pacific Coast League in AVG and 4th with a .395 OBP.
- Played 14 games for the Leones del Caracas in the Venezuelan Winter League.
- Ranked by Baseball America as the No. 15 prospect in the Cardinals system following the season.

## TOMMY **PHAM**

#### 2013

- Limited to 75 games between Springfield (AA) and MEM due to left oblique and left shoulder injuries...underwent left shoulder surgery toward the end of the season, his 4th consecutive season-ending injury.
- Named to the Texas League Mid-Season All-Star Team but was replaced due to injury.
- Ranked by Baseball America as the No. 23 prospect in the STL system after the season...the publication also tabbed him as the Best Defensive Outfielder in the organization.

#### 2006-2012

• Suffered a season-ending left shoulder injury in 2012 after only 12 games with Springfield, and he suffered a season-ending hand injury in 2011 after only 40 games with Springfield...ranked by Baseball America as the Best Defensive Outfielder in the organization following the season...in 2010, hit .288/.394/.441 (103-for-358) with 6 HR and 45 RBI in 106 games between SPD and Palm Beach (A), missing the last few weeks of the season with a right forearm fracture...hit .232 in 114 games for PB in 2009, split the 2008 season between PB and Quad Cities (A) and divided 2007 between QC and Batavia (A)...saw his 1st professional action in 2006 with Johnson City (R), hitting .231 in 54 games.

						T	OMI	ЛY Р	HAN	I CA	REE	R BA	TITI	۷G									
Season	Team	League	AVG	G	AB	R	Н	2B	3B	HR	RBI	BB	SO	SB	CS	OBP	SLG	OPS	PA	HBP	SAC	SF	GIDP
2006	JC	ROK	.231	54	182	26	42	8	3	1	19	26	42	12	3	.340	.324	.664	216	5	1	2	5
2007	QC	A(Full)	.063	14	32	3	2	0	0	0	1	3	9	3	0	.189	.063	.252	37	2	0	0	1
	BAT	A(Short)	.205	67	239	33	49	8	5	2	16	25	60	14	6	.283	.305	.588	266	1	1	0	4
	2 Teams	Minors	.188	81	271	36	51	8	5	2	17	28	69	17	6	.272	.277	.548	303	3	1	0	5
2008	QC	A(Full)	.218	86	312	51	68	11	4	17	49	27	126	17	4	.285	.442	.727	346	3	2	2	7
	PMB	A(Adv)	.146	27	82	9	12	3	0	1	7	7	30	1	1	.222	.220	.442	92	1	2	0	0
	2 Teams	Minors	.203	113	394	60	80	14	4	18	56	34	156	18	5	.272	.396	.668	438	4	4	2	7
2009	PMB	A(Adv)	.232	114	336	47	78	15	5	8	44	36	102	18	6	.313	.378	.691	380	4	3	1	6
2010	SPR	AA	.339	38	121	19	41	13	1	3	18	18	28	4	2	.429	.537	.966	140	1	0	0	1
	PMB	A(Adv)	.262	68	237	42	62	14	4	3	27	42	59	13	4	.377	.392	.769	285	3	1	2	8
	2 Teams	Minors	.288	106	358	61	103	27	5	6	45	60	87	17	6	.394	.441	.835	425	4	1	2	9
2011	SPR	AA	.294	40	143	31	42	11	3	5	16	18	40	3	3	.372	.517	.889	166	1	2	2	6
2012	SPR	AA	.154	12	39	3	6	2	0	1	3	4	19	0	0	.233	.282	.515	43	0	0	0	1
2013	SPR	AA	.301	45	163	27	49	6	6	6	28	20	42	6	3	.388	.521	.910	188	4	0	1	4
	MEM	AAA	.264	30	106	6	28	6	1	1	13	7	25	2	1	.310	.368	.678	113	0	0	0	4
	2 Teams	Minors	.286	75	269	33	77	12	7	7	41	27	67	8	4	.359	.461	.820	301	4	0	1	8
2014	STL	MLB	.000	6	2	0	0	0	0	0	0	0	2	0	0	.000	.000	.000	2	0	0	0	0
	MEM	AAA	.324	104	346	63	112	16	6	10	44	38	81	20	2	.395	.491	.886	390	4	0	2	8
2015	STL	MLB	.268	52	153	28	41	7	5	5	18	19	41	2	0	.347	.477	.824	173	0	0	1	1
	MEM	AAA	.327	48	171	29	56	10	1	6	39	22	36	9	0	.398	.503	.901	196	0	0	3	5
2016	STL	MLB	.226	78	159	26	36	7	0	9	17	20	71	2	2	.324	.440	.764	183	3	1	0	3
	SPR	AA	.357	4	14	3	5	0	0	1	2	3	3	0	1	.471	.571	1.042	17	0	0	0	0
	MEM	AAA	.236	33	110	15	26	5	1	3	17	18	29	8	2	.344	.382	.726	128	0	0	0	2
	2 Teams	Minors	.250	37	124	18	31	5	1	4	19	21	32	8	3	.359	.403	.762	145	0	0	0	2
2017	STL	MLB	.306	128	444	95	136	22	2	23	73	71	117	25	7	.411	.520	.931	530	10	2	3	18
	MEM	AAA	.283	25	92	17	26	8	0	4	19	13	21	6	3	.371	.500	.871	106	0	1	0	1
2018	TB	MLB	.343	39	143	35	49	7	6	7	22	25	43	5	1	.448	.622	1.071	174	4	0	2	6
	STL	MLB	.248	98	351	67	87	11	0	14	41	42	97	10	6	.331	.399	.730	396	2	0	1	12
	HV	A(Short)	.750	1	4	2	3	0	0	1	2	0	0	0	0	.750	1.500	2.250	4	0	0	0	0
	2 Teams	MLB	.275	137	494	102	136	18	6	21	63	67	140	15	7	.367	.464	.830	570	6	0	3	18
2019	TB	MLB	.273	145	567	77	155	33	2	21	68	81	123	25	4	.369	.450	.818	654	5	0	1	22
2020	SD	MLB	.211	31	109	13	23	2	0	3	12	15	27	6	0	.312	.312	.624	125	1	0	0	2
Career	Multiple	MLB	.273	577	1928	341	527	89	15	82	251	273	521	75	20	.369	.463	.832	2237	25	3	8	64
Career	Multiple	Minors	.259	810	2729	426	707	136	40	73	364	327	752	136	41	.343	.418	.761	3113	29	13	15	63

## TOMMY **PHAM**



- Raised by his working-class mother, Tawana Polk, and was the first Vietnamese-American to play in a major league game since 2006. He told Sports Illustrated in early 2018, "I'm from a background where my mom kept it so real. My mom would be like, 'Man, look, I don't have no money to get you nothing for Christmas, I don't have no money to get you nothing for your birthday. I'm sorry. I gotta pay the bills!...I was never raised like that."
- Afflicted by keratoconus, a disease of the cornea, Tommy's vision and career were in jeopardy. The condition was discovered after poor vision was suspected to be at the
- root of his struggles in the minors. He underwent a radical new procedure in 2011. "Miracle, I think, is the best term to describe him," said Dr. Brian Boxer Wachler, one of his specialists. He is now an ambassador for the National Keratoconus Foundation and often answers questions on social media based on his experience with the condition.
- · His favorite rapper is Fabolous.
- Following the 2018 season, went on an ATV tour in Colombia with fellow major leaguers Tim Beckham, Mallex Smith and Billy Hamilton. Was a 3-hour tour of Medellín, getting an upclose look at nearby mountains, creeks, farmlands and the city.
- · Spends parts of his winters training in Miami.

WILD CARD																							
Season	Team	League	AVG	G	AB	R	Н	2B	3B	HR	RBI	BB	S0	SB	CS	OBP	SLG	OPS	PA	HBP	SAC	SF	GIDP
2019	TB	MLB	.500	1	4	1	2	0	0	1	1	0	1	1	0	.500	1.250	1.750	4	0	0	0	0
2020	SD	MLB	.462	3	13	1	6	2	0	0	1	0	1	2	0	.462	.615	1.077	13	0	0	0	1
Career	Multiple	MLB	.471	4	17	2	8	2	0	1	2	0	2	3	0	.471	.765	1.235	17	0	0	0	1
DIVISION SERIES																							
Season	Team	League	AVG	G	AB	R	Н	2B	3B	HR	RBI	BB	S0	SB	CS	OBP	SLG	OPS	PA	НВР	SAC	SF	GIDP
2015	STL	MLB	.200	3	5	1	1	0	0	1	2	0	2	0	0	.200	.800	1.000	5	0	0	0	0
2019	TB	MLB	.333	5	21	1	7	0	0	1	2	1	3	0	0	.364	.476	.840	22	0	0	0	2
2020	SD	MLB	.273	3	11	1	3	0	0	0	0	1	4	1	0	.333	.273	.606	12	0	0	0	0
Career	Multiple	MLB	.297	11	37	3	11	0	0	2	4	2	9	1	0	.333	.459	.793	39	0	0	0	2
	POSTSEASON (COMBINED)																						
Season	Team	League	AVG	G	AB	R	Н	2B	3B	HR	RBI	BB	SO	SB	CS	OBP	SLG	0PS	PA	HBP	SAC	SF	GIDP
2015	STL	MLB	.200	3	5	1	1	0	0	1	2	0	2	0	0	.200	.800	1.000	5	0	0	0	0
2019	TB	MLB	.360	6	25	2	9	0	0	2	3	1	4	1	0	.385	.600	.985	26	0	0	0	2
2020	SD	MLB	.375	6	24	2	9	2	0	0	1	1	5	3	0	.400	.458	.858	25	0	0	0	1
Career	Multiple	MLB	.352	15	54	5	19	2	0	3	6	2	11	4	0	.375	.556	.931	56	0	0	0	3

	CAREER TRANSACTIONS	OPTIONS USED: 3/3
2006	Signed by STL as a 16th-round selection in the First-Year Player Draft, June 17	
2018	Acquired by TB from STL along with international bonus pool money in exchange for Genesis Ca Justin Williams, July 31	brera, Roel Ramirez and
2019	Acquired by SD from TB along with Jake Cronenworth in exchange for Hunter Renfroe, Xavier Ed	wards and a PTBNL (Esteban Quiroz),



### DREW **POMERANZ**

Throws: L

@DrewPomeranz

Weight: 249

15 LEFT-HANDED PITCHER Full Name Date of Birth Current Residence

**Contract Status** 

Current Residence 2021 Opening Day Age MLB Service Time MLB Debut How Obtained Thomas Andrew Pomeranz

November 22, 1988 in Memphis, Tennessee

Collierville, Tennessee

32

8.013

September 11, 2011 vs. CIN (with COL)

Signed as a Major League free agent on November 27, 2019

Signed through 2023

### **OUICK HITS**

ALMOST PERFECT Did not allow a run until his final regular season outing of 2020 on Sept. 25 at SF, posting and 18.0 scoreless-inning streak across 19 outings to start the campaign.

HAVE A 2ND HALF Acquired by MIL from SF on July 31, 2019. In 25 appearances (1 start) with MIL, owned a 2.39 ERA, struck out 45 batters against 8 walks and owned the highest strikeout rate (45%) of any NL reliever from August 1 through the end of the season (min. 20 IP).

WHAT'S A STAR WITHOUT A STAGE? Named a Padres 2016 All-Star at Petco Park on July 12, 2016. Pitched a scoreless 4th inning with 1 hit allowed.

**GUESS WHO'S BACK?** 2020 marks his 2nd stint in San Diego. Acquired by BOS from SD on July 14, 2016 in exchange for RHP Anderson Espinoza. At the time of his trade, he led NL starters with a .184 opponent AVG and ranked among ML leaders with a 2.47 ERA (7th) and a .555 opponent OPS (2nd).

**EARLY RISER** Drafted in the 1st round (5th overall) in 2010 by CLE and made his ML debut that same season with COL, his 1st professional season. Split the year with the big league club, Tulsa (AA), Arkansas (AA) and Kinston (A).

**OLE MISS** Was selected in the 12th round of the 2007 MLB Draft by the Texas Rangers, but he chose to play college for the University of Mississippi. Named a 2005 Freshman All-American, an All-SEC Freshman and Southeastern Conference Pitcher of the Year honors. As a junior, earned All-America honors from the National Collegiate Baseball Writers Association.

### 2020 SEASON

- Posted an 18.0 scoreless inning streak across 19 appearances to start the season...allowed his first runs in his final outing of 2020 in Game 2 on Sept. 25 @ SF, surrendering a 3-run HR to Wilmer Flores...it was the longest scoreless IP streak for SD since Brad Hand in '17 (24.0 IP).
- In terms of IP (18.0), it was the 4th-longest scoreless streak in 2020, and in app. (19), it T-1st with CLE James Hoyt.
- The 18.0 scoreless IP also T-2nd longest streak to start a season in SD history (also: Eric Show in '82), behind only John Urrea's 19.0 IP in '81.

### **ACCOLADES**

World Series Champion (2018, BOS)

National League All-Star (2016, SD)

- His final outing (9/25 vs. SF) marked just the 2nd time he allowed multiple hits in a single outing in '20 (also: 2 hits on Sept. 9 vs. COL)...he allowed zero hits in 13 outings and 1 hit in his other 5 appearances.
- Among all ML relievers (min. 20 app.), he ranked 6th in H/9 (4.34), T-7th in opp. AVG (145), 8th in ERA (1.45) and 9th in SO/9 (13.98).
- Limited hitters to a .091 clip (3-33) with runners on, a .133 clip (2-15) with RISP and .200 AVG (2-10) with RISP/2 out.
- Did not allow a hit or a run while converting both of his 2 save opportunities in his 4 regular season app. vs. LAD.
- Relied on 2 pitches: 4-seamer (79.6%) and curve (20.4%)... his 39.7 K% was the highest of his career and his 4-seamer had a 2,474 rpm spin rate, ranking in the 89th percentile.

**POSTSEASON:** Did not allow an earned run in any of his 5 postseason appearances...appeared in all 3 Wild Card games, securing his 2nd and 3rd career postseason holds in Game 2 and 3....turned in scoreless outings in Game 2 and 3 of the NLDS vs. LAD...has now allowed 0 earned runs in 7 of his 9 career Postseason appearances.

### 2019

- In 46 appearances (18 starts) between SF and MIL, posted a 4.85 ERA (56 ER, 104.0 IP) with 137 SO against 44 BB... his 46 outings were the 2nd most in a single season in his career (most: 53 appearances in 2015).
- Went 2-9 in 21 appearances (17 starts) for SF to begin the season before being acquired by MIL along with RHP Ray Black in exchange for SS Mauricio Dubon on July 31.
- In 25 app. (1 GS) with MIL, owned a 2.39 ERA (7 ER, 26.1 IP), struck out 45 against 8 BB, posted a .176 opp. AVG and owned the highest strikeout rate (45%) of any NL reliever from August 1 through the end of the season (min. 20 IP).
- Held opponents scoreless in 18 of his final 20 outings, posting the 2nd-best ERA (1.33) in the majors from August 17 through the end of the season (min. 20 app.).
- MIL went 18-7 in games in which Pomeranz appeared.

**POSTSEASON**: Made 1 Postseason appearance, pitching 2.0 perfect innings in the NL Wild Card game against the eventual World SeriesChampion Washington Nationals.

### DREW POMERANZ



### 2018

- In his 2nd full season with BOS, he went 2-6 with a 6.08 ERA (50 ER,74.0 IP) over 26 outings (11 starts).
- His 1st 11 appearances came as a starter, and he pitched only in relief from August 10 through the remainder of the season...posted a 5.56 ERA over 15 relief appearances.
- Began the season on the 10-day DL with a left forearm flexor strain...made rehab appearances with Pawtucket (AAA) on April 8 and for Portland (AA) on April 13.
- Made his ML season debut on April 20 at OAK and did not receive a decision in BOS' 7-3 win.
- Went on 10-day DL on June 5 due to left biceps tendinitis.
- Activated from the DL on July 24 and made 18 appearances (3 GS) through the remainder of the season.
- Was on BOS' World Series roster but did not appear in a game.

### 2017

- Went 17-6 with a 3.32 ERA (64 ER, 173.2 IP) in 32 GS during his 1st full season with BOS...set career highs in starts, wins, and IP.
- Posted a 5.29 ERA through his 1st 7 starts but went 14-2 with a 2.84 ERA in his final 25 starts to end the season.
- Allowed 2-or-fewer runs in a ML-leading 23 starts... pitched 5.0+ innings and allowed 2 ER-or-fewer in 20 of his starts, throwing 6.0+ innings in 15 of those.
- Tagged with the loss in only 1 of his 19 starts from May 20-August 28 (11-1).
- Went 7-3 in 15 road starts...his 3.19 ERA in those outings was the 6th-lowest in the AL...won a career-long 7 consecutive road decisions from May 31-Aug. 28.
- Began the year on the 10-day DL with a left forearm flexor strain...reinstated on April 11 and made his season debut that same day vs. BAL.
- Exited his start on May 14 vs. TB prior to the 4th inning with left triceps tightness (did not miss his next start)... removed from his start on August 18 vs. NYY (back spasms) after throwing 3.1 scoreless innings.
- Started Game 2 of the ALDS at HOU and was saddled with the loss, working 2.0 IP, with 4 ER, 5 hits and 1 SO.

### 2016

- Split the season between SD and BOS and earned his 1st career All-Star Game nod on July 12 at Petco Park in San Diego, pitching a scoreless 4th...went 11-12 on the season with a 3.32 ERA (63 ER, 170.2 IP), 186 SO, and a .217 opponent AVG over 30 starts and 1 relief appearance.
- Selected by All-Star Manager Terry Collins to replace Noah Syndergaard on the NL All-Star roster at Petco Park in San Diego, his 1st-career selection.
- Ranked among ML leaders in opponent AVG (9th, .217), SO/9.0 IP (10th, 9.81), SO (18th) and ERA (20th).

- Allowed 2 ER-or-fewer in 20 of his 30 starts, including 7 starts with 0 earned runs allowed.
- Made 6 starts with 0 ER and 3-or-fewer hits allowed, which tied for 3rd-most in MLB (behind Clayton Kershaw's 8, Jake Arrieta's 7 and Jeremy Hellickson's 6).
- Ranked among ML leaders on the road with a 2.75 ERA (6th) and a .198 opponent AVG (3rd)...allowed 2-or-fewer runs in 13 of his 16 road starts.
- Acquired by BOS from SD on July 14 in exchange for RHP Anderson Espinoza...at the time of his trade, he led NL starters with a .184 opponent AVG and ranked among ML leaders with a 2.47 ERA (7th) and a .555 opp. OPS (2nd).

**POSTSEASON:** Pitched in the Postseason for the 1st time in his career...recorded 2.1 scoreless innings of relief in Game 1 of the ALDS at CLE (3 H, BB , 5 SO)...also appeared in relief in Game 3 (1.1 IP, 2 ER).

### 2015

- Appeared in a career-high 53 games (9 starts) for OAK, going 5-6 with a 3.66 ERA (35 ER, 86.0 IP).
- Posted a 4.63 ERA and a .244 opponent AVG in 9 starts, compared to a 2.61 ERA and .205 opponent AVG in 44 relief outings.
- Placed on the 15-day DL on May 19 with a sprained left AC joint...reinstated on June 3 and moved to the bullpen... missed the final 7 games with an AC joint inflammation... underwent left shoulder surgery on October 21 in Dallas, performed by Dr. Keith Meister.

### 2014

- Made his 1st-career Opening Day roster and spent the majority of the season with OAK, posting a 2.35 ERA in 20 ML games (10 GS).
- Went 1-1 with a 1.62 ERA in 10 relief appearances and went 4-3 with a 2.58 ERA in 10 starts.
- Fractured his right wrist June 16 and landed on 15-day DL.

### 2013

- Worked in 8 games (4 starts) for COL, spending most of the year with Colorado Springs (AAA).
- Began the year with CS and went 8-1 with a 4.20 ERA in 15 starts before being recalled on June 30...ranked 2nd in the Pacific Coast League in wins (8) and strikeouts (132) at the time of his promotion to the ML club.
- Went 0-4 with an 8.10 ERA in 4 starts for COL before being optioned to CS on July 11.

- Made 22 starts for COL in his rookie season, going 2-9 with a 4.93 ERA (53 ER, 96.2 IP)...began the season with Tulsa (AA) before being recalled by COL on April 15... optioned to CS on May 11 after making 5 starts for COL.
- Recalled again on July 1.
- Hit his 1st-career HR on May 7 at SD (Edinson Volquez).

### DREW **POMERANZ**

### 2011

- Made his ML debut with COL in his 1st pro season after being acquired on Aug. 17 to complete a 5-player trade with CLE.
- Named a Carolina League Mid-Season and Post-Season All-Star for Kinston (A).
- Selected to the U.S. Team for the 2011 All-Star Futures Game at Chase Field in Phoenix, Ariz.
- Debuted on September 11 with a start against CIN, working 5.0 shutout innings for his 1st-career win...became the 7th starting pitcher in COL history to win his debut and the 3rd to do so without allowing a run.

### **PERSONAL**

- Married Carolyn Esserman in November 2016, and the couple had their first child, Tate Andrew, in February 2021.
- Attend the University of Mississippi and was named Southeastern Conference Pitcher of the Year and earned

- All-American honors from the National Collegiate Baseball Writers Association as a junior. Also named a 2005 Freshman All-American and All-SEC Freshman.
- Received the Cellular South Ferriss Trophy (now known as the C Spire Ferriss Trophy) in 2010, which is awarded annually to Mississippi's top collegiate baseball player.
- His older brother, Stuart, was signed by STL as a 2ndround selection of the 2003 First-Year Player Draft. His father, Mike, lettered 4 years at Ole Miss. His uncle, Pat, also lettered 4 years at Ole Miss and was selected by CWS in the 18th round of the 1983 First-Year Player Draft.
- Went 20-6 at Collierville High School (TN) with 11 saves, a 2.21 ERA, and 312 strikeouts in 181.0 IP.
- Pitched for the United States Collegiate National Team in the 2009 World Baseball Challenge. Threw a 1-hitter in the Championship game against the German National team. Finished the 2009 World Baseball Challenge with a 4-1 record, a 1.75 ERA and a team-leading 48 SO.

							DRI	EW	PON	IER	ANZ	CA	REE	R P	ITCI	HIN	G								
Season	Team	League	W	L	ERA	G	GS	CG	SHO	SV	IP	Н	R	ER	HR	НВ	BB	SO	WHIP	AVG	AB	WP	GIDP	TBF	NP-S
2011	COL	MLB	2	1	5.40	4	4	0	0	0	18.1	19	11	11	0	1	5	13	1.31	.271	70	1	2	77	266/164
	TUL	AA	1	0	0.00	2	2	0	0	0	10.0	2	0	0	0	0	0	7	0.20	.063	32	0	0	32	124/86
	AKR	AA	0	1	2.57	3	3	0	0	0	14.0	10	4	4	1	0	6	17	1.14	.200	50	0	0	57	91/57
	KIN	A(Adv)	3	2	1.87	15	15	0	0	0	77.0	56	22	16	2	1	32	95	1.14	.202	277	6	4	313	N/A/N/A
	3 Teams	Minors	4	3	1.78	20	20	0	0	0	101.0	68	26	20	3	1	38	119	1.05	.189	359	6	4	402	215/143
2012	COL	MLB	2	9	4.93	22	22	0	0	0	96.2	97	57	53	14	4	46	83	1.48	.261	372	8	4	434	1702/1040
	TUL	AA	0	0	0.00	1	1	0	0	0	4.0	4	0	0	0	1	1	4	1.25	.235	17	1	0	19	77/48
	COL	AAA	4	4	2.51	9	9	0	0	0	46.2	52	23	13	2	0	20	46	1.54	.274	190	0	8	212	838/538
	2 Teams	Minors	4	4	2.31	10	10	0	0	0	50.2	56	23	13	2	1	21	50	1.52	.271	207	1	8	231	915/586
2013	COL	MLB	0	4	6.23	8	4	0	0	0	21.2	25	15	15	4	1	19	19	2.03	.301	83	0	5	105	417/251
	TUL	AA	0	1	11.81	1	1	0	0	0	5.1	10	7	7	2	0	1	5	2.06	.400	25	0	0	27	105/70
	COL	AAA	8	1	4.20	15	15	0	0	0	85.2	83	40	40	6	3	33	96	1.35	.256	324	3	7	366	1488/949
	2 Teams	Minors	8	2	4.65	16	16	0	0	0	91.0	93	47	47	8	3	34	101	1.40	.266	349	3	7	393	1593/1019
2014	OAK	MLB	5	4	2.35	20	10	0	0	0	69.0	51	22	18	7	1	26	64	1.12	.204	250	0	10	278	1138/711
	SAC	AAA	3	1	3.69	8	8	0	0	0	46.1	45	19	19	6	0	17	54	1.34	.260	173	2	3	194	738/465
2015	OAK	MLB	5	6	3.66	53	9	0	0	3	86.0	71	44	35	8	3	31	82	1.19	.226	314	2	8	357	1442/915
	STK	A(Adv)	0	0	0.00	1	0	0	0	0	2.0	0	0	0	0	0	0	3	0.00	.000	6	0	0	6	23/16
2016	BOS	MLB	3	5	4.59	14	13	0	0	0	68.2	70	35	35	14	0	24	71	1.37	.262	267	3	6	292	1143/727
	SD	MLB	8	7	2.47	17	17	0	0	0	102.0	67	30	28	8	1	41	115	1.06	.184	364	7	4	411	1698/1064
	2 Teams	MLB	11	12	3.32	31	30	0	0	0	170.2	137	65	63	22	1	65	186	1.18	.217	631	10	10	703	2841/1791
2017	BOS	MLB	17	6	3.32	32	32	0	0	0	173.2	166	69	64	19	4	69	174	1.35	.252	659	6	23	740	3080/1924
2018	BOS	MLB	2	6	6.08	26	11	0	0	0	74.0	87	53	50	12	4	44	66	1.77	.297	293	4	9	344	1447/877
	POR	AA	1	0	3.38	1	1	0	0	0	5.1	4	2	2	1	0	3	4	1.31	.211	19	0	1	22	86/53
	PAW	AAA	0	2	5.49	5	5	0	0	0	19.2	16	12	12	7	0	13	12	1.47	.225	71	1	3	84	348/209
	2 Teams	Minors	1	2	5.04	6	6	0	0	0	25.0	20	14	14	8	0	16	16	1.44	.222	90	1	4	106	434/262
2019	SF	MLB	2	9	5.68	21	17	0	0	0	77.2	89	51	49	17	4	36	92	1.61	.285	312	1	5	355	1519/950
	MIL	MLB	0	1	2.39	25	1	0	0	2	26.1	16	7	7	4	0	8	45	0.91	.176	91	0	2	100	437/298
	2 Teams	MLB	2	10	4.85	46	18	0	0	2	104.0	105	58	56	21	4	44	137	1.43	.261	403	1	7	455	1956/1248
2020	SD	MLB	1	0	1.45	20	0	0	0	4	18.2	9	3	3	1	0	10	29	1.02	.145	62	0	2	73	323/205
Career	Multiple	MLB	47	58	3.98	262	140	0	0	9	832.2	767	397	368	108	23	359	853	1.35	.245	3137	32	80	3566	14612/9126
Career	Multiple	Minors	20	12	3.22	61	60	0	0	0	316.0	282	129	113	27	5	126	343	1.29	.238	1184	13	26	1332	3918/2491

# DREW POMERANZ



										V	VILD	CA	RD												
Season	Team	League	W	L	ERA	G	GS	CG	SHO	SV	IP	Н	R	ER	HR	НВ	BB	SO	WHIP	AVG	AB	WP	GIDP	TBF	NP-S
2019	MIL	MLB	0	0	0.00	-1	0	0	0	0	2.0	0	0	0	0	0	0	2	0.00	.000	6	0	0	6	30/19
2020	SD	MLB	0	0	0.00	3	0	0	0	0	3.0	1	2	0	0	1	1	2	0.67	.125	8	0	0	12	49/29
Career	Multiple	MLB	0	0	0.00	4	0	0	0	0	5.0	1	2	0	0	1	1	4	0.40	.071	14	0	0	18	79/48

										VIC	ISIO	N SI	ERII	ES											
Season	Team	League	W	L	ERA	G	GS	CG	SHO	SV	IP	Н	R	ER	HR	НВ	BB	S0	WHIP	AVG	AB	WP	GIDP	TBF	NP-S
2016	BOS	MLB	0	0	4.91	2	0	0	0	0	3.2	4	2	2	1	0	2	7	1.64	.286	14	0	0	17	81/49
2017	BOS	MLB	0	1	18.00	1	1	0	0	0	2.0	5	4	4	2	0	1	1	3.00	.455	11	0	0	12	47/30
2020	SD	MLB	0	0	0.00	2	0	0	0	0	1.0	2	0	0	0	0	2	2	4.00	.500	4	0	0	7	32/17
Career	Multiple	MLB	0	1	8.10	5	1	0	0	0	6.2	11	6	6	3	0	5	10	2.40	.379	29	0	0	36	160/96

								P	OST	SE	ASON	ı (C	OM	BIN	ED)										
Season	Team	League	W	L	ERA	G	GS	CG	SHO	SV	IP	Н	R	ER	HR	НВ	BB	S0	WHIP	AVG	AB	WP	GIDP	TBF	NP-S
2016	BOS	MLB	0	0	4.91	2	0	0	0	0	3.2	4	2	2	1	0	2	7	1.64	.286	14	0	0	17	81/49
2017	BOS	MLB	0	1	18.00	1	1	0	0	0	2.0	5	4	4	2	0	1	1	3.00	.455	11	0	0	12	47/30
2019	MIL	MLB	0	0	0.00	1	0	0	0	0	2.0	0	0	0	0	0	0	2	0.00	.000	6	0	0	6	30/19
2020	SD	MLB	0	0	0.00	5	0	0	0	0	4.0	3	2	0	0	1	3	4	1.50	.250	12	0	0	19	81/46
Career	Multiple	MLB	0	1	4.63	9	1	0	0	0	11.2	12	8	6	3	1	6	14	1.54	.279	43	0	0	54	239/144

											ALL	STA	R												
Season	Team	League	W	L	ERA	G	GS	CG	SH0	SV	IP	Н	R	ER	HR	HB	BB	S0	WHIP	AVG	AB	WP	GIDP	TBF	NP-S
2016	NL	MLB	0	0	0.00	1	0	0	0	0	1.0	1	0	0	0	0	0	0	1.00	.250	4	0	0	4	NA

	CAREER TRANSACTIONS OPTIONS USED: 3/3
2010	Signed by CLE as a first-round (fifth overall) selection in the First-Year Player Draft, August 16
2011	Acquired by COL from CLE as the player to be named later from a July 30, 2011 trade that sent a PTBNL (Pomeranz), Joe Gardner, Matt McBride and Alex White to COL in exchange for Ubaldo Jiménez, August 16
2013	Acquired OAK from COL in exchange for Brett Anderson, December 10
2015	Acquired by SD from OAK along with Jose Torres and a PTBNL (Jabari Blash) in exchange for Mark Rzepczynski and Yonder Alonso, December 2
2016	Acquired by BOS from SD in exchange for Anderson Espinoza, July 14
2019	Signed by SF as a Major League free agent, January 23
	Acquired by MIL from SF along with Ray Black in exchange for Mauricio Dubon, July 31
	Signed by SD as a Major League free agent, November 27



Throws: R

Weight: 184

@juricksonprofar

profarjurickson

### JURICKSON PROFAR

INFIELDER/OUTFIELDER

Full Name
Date of Birth
Current Residence
2021 Opening Day Age
MLB Service Time
MLB Debut

**How Obtained** 

**Contract Status** 

Jurickson Barthelomeus Profar

February 20, 1993 in Willemstad, Curacao

Willemstad, Curacao

....

September 2, 2012 @ CLE (with TEX)

Acquired from OAK in exchange for Austin Allen and a PTBNL (Buddy Reed) on December 2, 2019

Signed as a Major League free agent through 2023 (player options following both 2021 and 2022 and a mutual option for 2024) on January 27, 2021

### **QUICK HITS**

STAY AWHILE, WHY DON'T YA On January 27, 2021, signed by SD to a 3-year contract through the 2023 season which includes player options following both the 2021 and 2022 seasons and a mutual option for 2024.

**PLAYOFF PROFAR** In 8 career playoff games (2012 with TEX, 2019 with OAK and 2020 with SD), he is a career .350 (7-for-20) hitter.

**SUCCESSFUL SWIPING** Was successful in 7 of his 8 stolen base attempts (88%) in 2020...is 26-for-28 (93%) over the last 3 seasons, the 2nd-highest conversion rate in the majors over that span (min. 25 attempts).

**HISTORICAL** Homered in his 1st-career PA in his MLB debut on Sept. 2, 2012 @ CLE (with TEX) to become just the 3rd teenager since 1876 to hit a HR in his 1st-career ML AB, the 2nd-youngest, and the youngest in the AL.

**REPRESENTING** Played for Netherlands in the 2013 and 2017 World Baseball Classic and was selected to back-to-back Futures Games for the World Team in 2011-12.

WAY BACK WHEN Led Curaçao to the Little League World Series title in 2004 and to the title game in 2005.

### 2020 SEASON

- Set career highs in AVG (.278) and OBP (.343), posting 6 2B, 7 HR, 25 RBI and 28 runs scored in 56 games played.
- Was successful in 7 of his 8 stolen base attempts (88%).
- Acquired by SD on Dec. 2, 2019 from OAK in exchange for Austin Allen and a PTBNL or cash considerations (OF Buddy Reed).
- Set career highs in AVG (.275) and OBP (.343)...his 4.12 pitches/PA ranked 3rd on the team behind Jason Castro (4.23) and Trent Grisham (4.14).
- Started at 2B on Opening Day and made 13 app. at 2B in his 1st 14 games of the season (12 GS)...after Eric Hosmer returned from the IL on Aug. 8 and Jake Cronenworth moved to 2B, Profar played primarily in LF.
- From Aug. 10 until the end of the season, he played 36 games in LF (32 GS), 4 G at 2B (all starts), and 1 G in CF (started in CF in Game 60...was his 1st career app. in CF).
- Hit just .081 in his 1st 11 games of the campaign, but from August 7 until the end of the season, he hit .329 (47-for-

### **ACCOLADES**

Arizona Fall League Rising Stars/All-Prospect Team (2015)

Baseball America Double-A All-Star (2013, Frisco)

Futures Game Selection (2011 & 2012)

MiLB.com Organization All-Star (2011 & 2012, TEX)

Baseball America Minor League All-Star (2011, '12)

Texas League Mid-Season All-Star (2012, Frisco)

Post-Season All-Star (2011 SA League & 2012 TEX League)

MiLB.com Class-A Best Hitter of the Year (2011)

Baseball America Low Class A All-Star (2011)

South Atlantic League MVP (2011, Hickory)

143) with 6 2B, 6 HR and 22 RBI...his .329 clip in that time ranked 2nd on the Padres behind just Manny Machado's .333 AVG...hit .125 in July, .256 in Aug., and .351 in Sept.

- Had a 11-game hit streak from Sept. 10-25, batting .429 in that time...it was his longest hitting spree since his careerlong 13-game streak in 2016...also posted a career-longtying 16-game on-base streak from Sept. 5-25 (.439 OBP).
- Finished the season having hit safely in 13 of his last 14 G for a .400 AVG (18-for-45)...led the Padres in AVG from September 10 until the season's end...reached base via H/BB/HBP in 18 of his last 19 games (.418 OBP).
- With RISP, hit .318 (14-for-44) with 2 2B and 2 HR...the switch-hitter hit .294 vs. LHP and .268 vs. RHP.
- His .228 AVG with 2 strikes against him ranked 2nd on the team behind just Manny Machado (.243).

**POSTSEASON**: In his 3rd-career Postseason performance, played in all 6 of the Padres playoff games, batting .571 (4-for-7) in the Wild Card Series vs. STL before going 0-for-8 in the NLDS vs. LAD.

 Before 2020, had made just 2 appearances in the Postseason and all of them have been in Wild Card games (2012 with TEX and 2019 with OAK).

### 2018

 Hit a career-high tying 20 home runs for the 2nd consecutive season in his 1st year with OAK, hitting .218 (100-for-459) with 24 2B, 2 3B, 67 RBI and 65 runs scored.

### JURICKSON PROFAR





- Hit .305 (32-for-105) against LHP compared to .192 (68-for-354) against RHP...but 17 of his 20 HR came against RHP.
- Started a team-leading 115 games at 2B and made 13 errors, which were 3rd-most among AL 2B...also made 5 starts in LF, 5 as the DH and 1 at 1B.
- 8 of the errors came over his 1st 28 games (.938 fielding %)...had 5 over his final 96 games (.986) with a .973 fielding % overall.
- Ranked 3rd among AL 2B in games (124), total chances (479) and putouts (221) and T-3rd in double plays (63).
- Hit 18 of his 20 home runs as a 2B, which ranked 4th among AL 2B...fell 1 HR short of the franchise record for HR by a 2B (19 by Mark Ellis in 2007).
- Went 6-for-14 (.429) with a HR and 17 RBI with the bases loaded.
- Hit .215 at home and .221 on the road...hit .212 with 10 HR in 80 games before the All-Star Break and .228 with 10 HR in 59 games after the break.

### 2018

- Had career highs in nearly every offensive category as he batted .254 with 20 HR and 77 RBI in 146 games...added 35 2B and was a perfect 10-for-10 in SB...was T-6th in the AL in HBP (12), T-8th in 3B (6) and T-9th in GW RBI (13).
- Was 1 of just 5 players in the AL to post minimums of 35 2B, 20 HR, 75 RBI and 10 SB, joining Mookie Betts, Alex Bregman, Francisco Lindor and Jose Ramirez.
- Was the 5th player ever to appear in 10-or-more games at 1B, 2B, 3B and SS and hit 20 HR.

- Had 2 different games with 3 HBP...the only other player since 1908 with multiple games of 3+ HBP in a season was Reed Johnson for the 2006 Blue Jays (also 2 games).
- Started games at every spot in the order except 9th... started games at 5 different positions, including 61 at SS, 46 at 3B, 20 at 1B, 9 at 2B and 1 as the DH.
- His 25 errors were most in MLB (13 at SS, 11 at 3B, 1 at 2B).
- Acquired by OAK on Dec. 21.

### 2017

- Made the Rangers Opening Day roster and had 3 stints with TEX (Opening Day-April 29, June 9-15, July 5-7).
- Hit .172/.294/.207/.501 in 22 games after going 5-for-10 in his last 3 games with the Rangers.
- Had lowest SLG of any non-pitcher/catcher in MLB (min. 70 PA).
- Spent the majority of the season with Round Rock (AAA), batting .287/.383/.428/.811 in 87 G.
- Played for Netherlands in the 2017 World Baseball Classic... wasn't selected to All-Tournament Team, despite batting .464 (13-for-28) with a 1.266 OPS.

- Returned to the majors for the 1st time since 2013 and hit .239 in 90 games with TEX.
- Was 1 of just 2 players to start at least 5 games at 5 different positions, along with HOU Marwin Gonzalez.

### JURICKSON **PROFAR**

- Homered on May 31 vs. CLE, his 1st HR in the majors since Sept. 26, 2013 vs. LAA when he was 20 years old...was the 2nd player in the last 25 years to homer at age 20-oryounger and not hit his next ML long ball until at least age 23 (also: SEA Chris Snelling), who homered on May 29, 2002 at age 20 and not again until Aug. 8, 2005 at age 23.
- Was on the Rangers ALDS roster but did not play in the series against TOR.
- · Hit .284 in 41 games with RRK.

### 2015

 Spent the entire season on the 60-day DL following right shoulder surgery to repair a torn labrum on Feb. 23...spent the year rehabbing and then combined to hit .256 on a 12game rehab assignment with Hickory (A) and Frisco (AA).

### 2014

- Entered the season attempting to win a job as the starting 2B, but was on the DL the entire season with a torn teres major muscle in his right shoulder...had issues with his shoulder begin during a spring weight lifting session, then suffered the original torn muscle during a spring training game on March 21 vs. MIL in Surprise.
- After resting the injury for several weeks, began to bat in extended Spring games in Arizona...reinjured the shoulder in late May and was shut down for another period.
- A late-season plan to play in the AFL was scrapped when issues with the muscle continued...saw specialists Dr. James Andrews and Dr. Neal ElAttrache.

### 2013

- Started the campaign at RRK, but was recalled May 19 when Ian Kinsler went on the DL...subbed as the club's regular 2B for a month while Kinsler was on DL before finishing the season in a utility role.
- Ranked among AL rookie leaders in BB (5th, 26) and OBP (8th, .308).
- Led off the game on May 26 at SEA with a HR in what
  was his 1st career start in the leadoff spot...became the
  5th-youngest player (20 years, 95 days) to hit a leadoff HR
  in ML history and was the youngest since Lou Klimchock
  (18.348) of the Kansas City A's on Sept. 28, 1958 @ CHC.
- Hit his 1st-career walk-off HR Sept. 26 vs. LAA as a PH... joined PHI's Jimmie Foxx (May 14, 1928 vs. CLE) as the only players in ML history with a PH, walk-off HR before 21.
- Selected by Baseball America as the Rangers' top prospect following the season for a 2nd straight year.
- Near the end of 2013 spring training, the Curaçao native was added to The Netherlands roster for the semifinals of the World Baseball Classic.

### 2012

- Spent most of the season with Frisco (AA)...called up to TEX for the season's final month...was on the club's postseason roster, appearing in the AL Wild Card Game.
- Had contract selected from FRI on Aug. 31 and joined the big league club the following day in CLE.
- Debuted on Sept. 2 at CLE with start at 2B, a late addition to the lineup after Ian Kinsler was scratched with lower back stiffness and Michael Young lobbied for Profar to play...went 2-for-4 with a HR and a 2B in his ML debut that day...homered in his 1st-career PA to become just the 3rd teenager since 1876 to hit a HR in his 1st-career ML at-bat, the 2nd-youngest to do it, and the youngest in the AL.
- Was the 1st teenage switch-hitter to homer in MLB since Cardinals' Dick Schofield on Aug. 26, 1953 at New York (18 years, 231 day)...the previous teenage SH to homer in the AL: Mickey Mantle on Sept. 19, 1951 vs. CHC (19, 334).
- Had a PH single in the Wild Card Game vs. BAL to load the bases with 2 outs in the 9th, becoming the 6th teenager with a postseason hit, the 1st since Andruw Jones for ATL in 1996...also was the 8th-youngest player ever to appear in the postseason, the youngest since Jones in '96.
- Selected to Baseball America's Minor League All-Star Team for the 2nd straight year...named the Texas League's best defensive SS in the same publication's annual tools survey.
- Named to the TL Postseason All-Star Team...was the youngest player in the TL by nearly 7 months and the youngest Double-A player overall.
- Had a 50-game on-base streak from April 7 to June 2, the longest of any minor leaguer in 2012.

### 2010-2011

- Spent the entire 2011 campaign with Hickory (Low-A) as 1 of the youngest players in the South Atlantic League throughout the season and was honored as the organization's Tom Grieve Minor League Player of the Year.tabbed as SAL MVP and Baseball America's Low-A Player of the Year...wamed by the same publication as the shortstop on its First Team Minor League All-Star team.
- Voted as the best defensive SS and best INF arm by Baseball America, while also tabbed as the 3rd-best prospect in the SAL...earned Rangers Minor League Player of the Month honors for May.
- Spent his 1st professional season in 2010 with Spokane (A)...T-2nd in the Northwest League in doubles (19) and had a team-high 4 RBI over 5 games in the NWL playoffs.

### **PERSONAL**

 Rated as the 15th-best international free agent in 2009 by Baseball America. Also drew interest from clubs as a pitcher.

## JURICKSON PROFAR



	_	_								FAR													
Season	Team	League	AVG	G	AB	R	Н	2B	3B	HR	RBI	BB	S0	SB	CS	OBP	SLG	OPS	PA	HBP	SAC	SF	GID
2010	SP0	A(Short)	.250	63	252	42	63	19	0	4	23	28	46	8	3	.323	.373	.696	288	0	6	2	8
2011	HIC	A(Full)	.286	115	430	86	123	37	8	12	65	65	63	23	9	.390	.493	.883	516	11	6	4	7
2012	TEX	MLB	.176	9	17	2	3	2	0	1	2	0	4	0	0	.176	.471	.647	17	0	0	0	1
	FRI	AA	.281	126	480	76	135	26	7	14	62	66	79	16	4	.368	.452	.820	562	5	2	9	11
2013	TEX	MLB	.234	85	286	30	67	11	0	6	26	26	63	2	4	.308	.336	.644	324	5	6	1	1
	RR	AAA	.278	37	144	27	40	7	2	4	19	21	24	6	1	.370	.438	.807	166	0	1	0	3
2015	FRI	AA	.200	3	10	0	2	1	0	0	1	1	2	0	0	.250	.300	.550	12	0	0	1	0
	HIC	A(Full)	.273	9	33	2	9	1	0	1	5	1	9	0	0	.314	.394	.708	35	1	0	0	0
	2 Teams	Minors	.256	12	43	2	11	2	0	1	6	2	11	0	0	.298	.372	.670	47	1	0	1	0
2016	TEX	MLB	.239	90	272	35	65	6	3	5	20	30	61	2	1	.321	.338	.660	307	3	2	0	7
	RR	AAA	.284	42	169	28	48	9	0	5	26	16	26	4	3	.356	.426	.782	189	3	1	0	5
2017	TEX	MLB	.172	22	58	8	10	2	0	0	5	9	14	1	1	.294	.207	.501	70	1	2	0	0
	RR	AAA	.287	87	327	50	94	25	0	7	45	43	33	5	0	.383	.428	.811	383	8	4	1	9
2018	TEX	MLB	.254	146	524	82	133	35	6	20	77	54	88	10	0	.335	.458	.793	594	12	0	4	9
2019	OAK	MLB	.218	139	459	65	100	24	2	20	67	48	75	9	1	.301	.410	.711	518	8	0	3	12
2020	SD	MLB	.278	56	180	28	50	6	0	7	25	15	28	7	1	.343	.428	.771	202	4	1	2	1
Career	Multiple	MLB	.238	547	1796	250	428	86	11	59	222	182	333	31	8	.318	.397	.715	2032	33	11	10	31
Career	Multiple	Minors	.279	482	1845	311	514	125	17	47	246	241	282	62	20	.367	.441	.809	2151	28	20	17	43

									WI	LD C	ARD												
Season	Team	League	AVG	G	AB	R	Н	2B	3B	HR	RBI	BB	S0	SB	CS	OBP	SLG	OPS	PA	HBP	SAC	SF	GIDP
2012	TEX	MLB	1.000	1	1	0	1	0	0	0	0	0	0	0	0	1.000	1.000	2.000	1	0	0	0	0
2019	OAK	MLB	.500	1	4	0	2	0	0	0	0	0	1	0	0	.500	.500	1.000	4	0	0	0	0
2020	SD	MLB	.571	3	7	1	4	0	0	0	0	0	1	0	0	.571	.571	1.143	7	0	0	0	0
Career	Multiple	MLB	.583	5	12	1	7	0	0	0	0	0	2	0	0	.583	.583	1.167	12	0	0	0	0

								D	IVIS	ION	SER	IES											
Season	Team	League	AVG	G	AB	R	Н	2B	3B	HR	RBI	BB	SO	SB	CS	OBP	SLG	OPS	PA	HBP	SAC	SF	GIDP
2020	SD	MLB	.000	3	8	0	0	0	0	0	0	0	1	0	0	.000	.000	.000	8	0	0	0	0

							P0	STS	EAS	ON (	CON	IBIN	ED)										
Season	Team	League	AVG	G	AB	R	Н	2B	3B	HR	RBI	BB	SO	SB	CS	OBP	SLG	OPS	PA	HBP	SAC	SF	GIDP
2012	TEX	MLB	1.000	1	1	0	1	0	0	0	0	0	0	0	0	1.000	1.000	2.000	1	0	0	0	0
2019	OAK	MLB	.500	1	4	0	2	0	0	0	0	0	1	0	0	.500	.500	1.000	4	0	0	0	0
2020	SD	MLB	.267	6	15	1	4	0	0	0	0	0	2	0	0	.267	.267	.533	15	0	0	0	0
Career	Multiple	MLB	.350	8	20	1	7	0	0	0	0	0	3	0	0	.350	.350	.700	20	0	0	0	0

	CAREER TRANSACTIONS	OPTIONS USED: 3/3
2009	Signed by the Texas Rangers as a non-drafted free agent, July 2	
2018	Acquired by OAK from TEX as part of a three-team trade in which OAK sent Eli White and international sl Emilio Pagán and the A's Competitive Balance Round A pick in the 2019 First-Year Player Draft to TB, Dec	
2019	Acquired by SD from OAK in exchange for Austin Allen and a PTBNL (Buddy Reed), December 2	
2021	Acquired by SD as a Major League free agent, January 27	



## MIREZ

Weight: 245

Throws: L

n\_ram33

@N\_ram33

**PITCHER** 

Full Name Date of Birth **Current Residence** 2021 Opening Day Age **MLB Service Time** MI R Debut **How Obtained** 

Contract Status

Nicholas Randolph Ramirez

August 1, 1989 in Anaheim Hills, California

Austin, Texas

May 11, 2019 vs. MIN (with DET)

Signed as a minor league free agent on December 12, 2020

Signed through 2021

### **QUICK HITS**

- Made his ML debut in 2019 with DET, leading all ML rookies in innings pitched (79.2) and ranking 10th among AL relievers in appearances (46).
- Converted to a pitcher prior to the 2017 season after starting his profesisonal career as a first basemen. It marked his first work as a pitcher since he converted all 16 of his save opportunities as Cal State Fullerton's closer in 2011, earning Big West Conference Player of the Year.
- Accrued a 2.53 ERA across his 93 minor league appearances (7 starts) in the Brewers (2017-18) and Tigers (2019) farm systems.

### 2020 SEASON

- Began the season at Detroit's alternate training site before having his contract selected on September 10.
- Made 5 relief appearances, all lasting 2.0 innings-or-more... allowed 2 earned runs in 3 appearances, 1 earned once and no runs once.
- Posted a 5.91 ERA while allowing a .200 opponent AVG...3 of his 8 hits allowed were home runs.

### 2019

- · Signed by DET as a minor league free agent in the offseason and made his Major League debut, leading all ML rookies in IP (79.2) and ranking 10th among all AL relievers in appearances (46).
- Had 28 multi-inning appearances during the season, compiling a 4-3 record and 3.84 ERA (28 ER, 65.2IP) with 63 SO in those outings...also made 11 outings lasting at least 3.0 innings, over which he posted a 3-1 record and 3.09 ERA (12 ER, 35.0IP) with 33 SO.
- Made his big league debut on May 11 at MIN, allowing 1 run on 6 hits with 1 walk and 5 SO in 4.0 IP.
- Had a 2.03 ERA (6 ER, 26.2IP) with 25 SO over his final 18 appearances of the season from August 6-Sept. 24.

### **ACCOLADES**

Southern League Mid-Season All-Star (3x, Biloxi - 2015, '17 & '18; Huntsville, 2014)

Southern League Post-Season All-Star (2014, Hunstville)

MiLB.com Organization All-Star (2014, MIL)

Southern League Player of the Week (May 5, 2014 - Huntsville)

Florida State League Mid-Season All-Star (2013, Brevard County)

Southern League Player of the Week (May 5, 2014 - Hunstville)

Florida State League Player of the Week (July 15, 2013 - Brevard County)

Pioneer League Player of the Week (2x, July 18 & 25, 2011 - Helena)

### 2018

- Split the season between Biloxi (AA) and Colorado Springs (AAA), pitching in 39 games (2 starts).
- Earned his 2nd consecutive Southern League Mid-Season All-Star selection.
- Did not allow an earned run in 12 consecutive appearances from April 16-May 20, going 3-0 with 1save and 20 strikeouts.

### 2017

- Converted to a pitcher prior to the season and spent most of the year with BLX, making 48 outings.
- Named to the SL Mid-Season All-Star Team.
- Ranked 2nd among SL relievers in opp. AVG (199, 56-for-282), 3rd in fewest baserunners allowed per 9.0 IP (9.34), T-3rd in appearances and 4th in walks per 9.0 (2.57).

- Spent the entire year with BLX for the second consecutive season in his final campaign as a position player...played in 113 games and ranked T-6th in the SL with 14 HR.
- Recorded his 5th career multi-home run game on June 24 vs. Montgomery.

### NICK **RAMIREZ**



### 2015

- Spent the campaign with BLX, appearing in 131 games.
- Named to the SL Mid-Season All-Star Team and participated in the SL Home Run Derby.
- Ranked 3rd in the SL in games played and fourth with 1 HR every 30.86 at-bats.

### 2014

- Led the SL with 82 RBI for Huntsville (AA), earning both Mid-Season and Post-Seasn All-Star honors as well as an organization All-Star nod by MiLB.com.
- Ranked T-3rd in the SL with a career-high 19 HR, while he was T-6th with 71 runs scored and 9th with 201 total bases.
- Earned SL Player of the Week honors for the week ending May 4, slashing .462/.481/.962 with 3 2B, 2 3B, 2 HR and 11 RBI.

### 2013

- Established career highs in games played (134) and hits with Brevard County (A), earning Florida State League Mid-Season All-Star honors while winning the FSL Home Run Derby.
- Tied BRV's single-season HR record with 19 long balls, equaling the number hit by Hunter Morris in 2011.
- Selected FSL Player of the Week for the week ending July 14, slashing .526/.571/1.000 with 5 2B, 2 HR and 8 RBI.

### 2012

 Spent the entire 2012 season with Wisconsin (A) and led the club with 16 HR and 70 RBI despite not making his season debut until May 10.

### 2011

- Completed his first professional season, appearing in 59 games between Helena (R) and WIS (A).
- Earned back-to-back Pioneer League Player of the Week nods for the weeks ending July 17 and July 24...over the 2-week span, he slashed .455/.456/964 with 7 2B, 7 HR and 23 RBI in 12 games...homered in 5 consecutive games from July 16-21.
- Ranked as the No. 28 prospect in the Brewers organization by Baseball America following the season.

### **PERSONAL**

- Resides in Austin, TX during the offseason with his wife, Tiffany, and their son, Reese.
- Played collegiately at Cal State Fullerton, where he was named the Big West Conference Player of the Year in 2011 as a two-way player...also was CSF's closer, going 16-for-16 in saves in 2011, which marked the second-best, singleseason save mark in school history...earned first team All-Big West Conference honors as a first baseman in 2010 and as a utility player in 2009...selected as a freshman All-American by Collegiate Baseball and Baseball America.
- Selected to play with USA Baseball's Collegiate National Team in the summer of 2010...won silver medal at the FISU World University Baseball Championship in Tokyo, Japan.

							N	ICK	RA	MIIi	EZ C	ARI	EER	PIT	CHI	ING									
Season	Team	League	W	L	ERA	G	GS	CG	SHO	SV	IP	Н	R	ER	HR	НВ	BB	S0	WHIP	AVG	AB	WP	GIDP	TBF	NP-S
2017	BLX	AA	7	4	1.37	48	0	0	0	3	79.0	56	19	12	4	2	24	56	1.01	.199	282	3	9	312	1157/722
	COS	AAA	0	0	0.00	1	0	0	0	0	0.1	0	0	0	0	0	0	0	0.00	.000	1	0	0	1	3-May
2018	BLX	AA	8	0	1.76	19	0	0	0	1	30.2	17	9	6	2	1	13	33	0.98	.159	107	2	2	122	476/287
	COS	AAA	3	3	5.73	20	2	0	0	0	37.2	44	26	24	3	0	21	18	1.73	.297	148	5	2	175	674/411
2019	ERI	AA	1	0	2.51	3	3	0	0	0	14.1	11	4	4	1	0	2	20	0.91	.212	52	0	0	55	207/142
	TOL	AAA	0	1	2.00	2	2	0	0	0	9.0	12	5	2	1	1	3	10	1.67	.308	39	0	0	43	175/109
	DET	MLB	5	4	4.07	46	0	0	0	0	79.2	76	45	36	11	1	35	74	1.39	.247	308	6	5	348	1323/807
2020	DET	MLB	0	0	5.91	5	0	0	0	0	10.2	8	7	7	3	1	4	11	1.13	.200	40	0	0	46	186/113
Career	Multiple	MLB	5	4	4.28	51	0	0	0	0	90.1	84	52	43	14	2	39	85	1.36	.241	348	6	5	394	1509/920
Career	Multiple	Minors	19	8	2.53	93	7	0	0	4	171.0	140	63	48	11	4	63	137	1.19	.223	629	10	13	708	2694/1674

	CAREER TRANSACTIONS	OPTIONS USED: 0/3
2011	Signed by MIL as a fourth-round selection in the First-Year Player Draft, June 27	
2018	Signed by MIL as a minor league free agent, January 10	
	Signed by DET as a minor league free agent, December 18	
2020	Signed by SD as a minor league free agent, December 12	



Weight: 213 Throws: L

@reeves\_james28

iamesreeves28

**PITCHER** 

Full Name Date of Birth Current Residence 2021 Opening Day Age **MLB Service Time** How Obtained **Contract Status** 

James Farle Reeves

June 7, 1993 in Summerville, South Carolina

Summerville, South Carolina

Acquired from NYY in exchange for Greg Allen, January 6, 2021

Signed through 2021

### **QUICK HITS**

- In 137 minor league appearances (12 starts), he has a 2.30 career ERA, a 20-7 record, and 350 SO to 111 BB.
- Drafted by NYY in the 10th round in 2015 out of the Citadel (Charleston, SC).

### 2020 SEASON

• Was not a part of the Yankee's 60-man player pool in 2020.

### 2019

- Posted a career-best 1.87 ERA (14 ER, 67.1 IP) with 7 wins in 33 relief app. between Tampa (A) and Trenton (AA).
- Fanned 83 batters and walked 26 while posting a 5.7 hit/9 IP mark...with Trenton, lefties hit just .144, while RHB hit .216...with Tampa, lefties hit .067 and righties hit .200.

### 2018

- · Was named an Eastern League Mid-Season All-Star at Double-A Trenton before being promoted from TRN to Triple-A Scranton/Wilkes-Barre RailRiders on July 30.
- Combined to post a 2.88 ERA (18 ER, 56.1 IP) in 33 appearances out of the bullpen and a .167 opponent AVG.

### **ACCOLADES**

MiLB.com Organization All-Star (NYY, 2019)

Eastern League Mid-Season All-Star (Trenton, 2018)

### 2015-17

• In 2017, split the campaign between Tampa (A) and Trenton (AA), posting a 1.96 ERA (10 ER, 46.0 IP) with a 4-0 record in 26 relief app...in **2016**, his .175 (59-for-338) opponents' AVG ranked 4th among all minor leaguers (min. 75.0 IP)...was named the Florida State League "Pitcher of the Week" for July 18-24...in 2015, posted a 3.08 ERA in 11 app. with Staten Island (A).

### **PERSONAL**

- Graduated from The Citadel (S.C.) and played 4 seasons for the Bulldogs...was 2015 Southern Conference Pitcher of the Year and a Louisville Slugger All-America Third Team selection...recorded 14 SO and a no-hitter vs. Mercer on April 2, 2015, earning Louisville Slugger/Collegiate Baseball National "Player of the Week" honors.
- Graduated in 2011 from Ashley Ridge H.S. (S.C.).

							JA	١ME	S R	EEV	ES C	ARI	ER	PII	CH	ING									
Season	Team	League	W	L	ERA	G	GS	CG	SHO	SV	IP	Н	R	ER	HR	НВ	BB	S0	WHIP	AVG	AB	WP	GIDP	TBF	NP-S
2015	SI	A(Short)	1	1	3.08	13	0	0	0	2	26.1	26	9	9	1	2	12	27	1.44	.268	97	2	2	113	395/250
2016	CSC	A(Full)	1	1	2.70	4	0	0	0	0	10.0	2	3	3	0	0	3	15	0.50	.065	31	2	0	34	143/95
	TAM	A(Adv)	5	1	2.27	25	12	0	0	1	83.1	53	23	21	4	8	26	94	0.95	.182	292	2	4	330	1162/747
	TRN	AA	0	0	0.00	3	0	0	0	0	4.0	4	1	0	0	1	1	8	1.25	.267	15	0	0	19	84/54
2017	TAM	A(Adv)	2	0	2.52	20	0	0	0	1	35.2	34	14	10	0	8	7	41	1.15	.246	138	1	4	153	581/389
	TRN	AA	2	0	0.00	6	0	0	0	2	10.1	7	0	0	0	0	2	10	0.87	.194	36	0	1	39	150/100
2018	TRN	AA	2	2	2.80	32	0	0	0	2	54.2	32	19	17	4	3	31	71	1.15	.166	193	0	1	228	948/600
	SWB	AAA	0	0	5.40	1	0	0	0	0	1.2	1	1	1	0	0	3	1	2.40	.200	5	0	1	8	42/23
2019	TAM	A(Adv)	0	0	2.25	6	0	0	0	0	12.0	6	3	3	0	3	5	21	0.92	.150	40	2	0	49	221/146
	TRN	AA	7	2	1.79	27	0	0	0	0	55.1	35	18	11	4	7	21	62	1.01	.182	192	1	4	224	907/565
Career	Multiple	Minors	20	7	2.30	137	12	0	0	8	293.1	200	91	75	13	32	111	350	1.06	.192	1039	10	17	1197	4633/2969

### **CAREER TRANSACTIONS OPTIONS USED: 0/3** 2015 Signed by NYY as a 11th-round selection in the First Year Player Draft, June 13 2021 Acquired by SD from NYY in exchange for OF Greg Allen, January 6





Height: 6-0

@ihrame16

jhrame16

Weight: 213 Throws: R RAME (rhymes w/ game) **RIGHT-HANDED PITCHER** 

Full Name Date of Birth Current Residence 2021 Opening Day Age **MLB Service Time** MI B Debut How Obtained

Contract Status

Jacob Alan Rhame

March 16, 1993 in Atlanta, GA

Corinth, TX

September 2, 2017 @ HOU (with NYM, G1)

Signed as a minor league free agent on December 15, 2020

Signed through 2021

### **QUICK HITS**

- The right-hander made 44 big league relief appearances for NYM between 2017-19.
- Recorded his 1st and only Major League save in his 12th career big league outing on April 8, 2018 vs. WSH
- · Has accrued a 3.21 ERA across his 260 minor league appearances, converting 43 of his 55 save opportunities.

### 2020 SEASON

- Rhame (pronounced: RAME/rhymes with game) was claimed off waivers by LAA from NYM on July 8 and spent the remainder of 2020 at the Angels' alternate training site...did not appear on LAA's active roster during the season.

### 2019

- Made 5 big league relief appearances for the Mets, holding left-handed hitters hittless (0-9)...issued 9 walks in 6.1 IP.
- Received a 2-game suspension from MLB on April 25 after hitting PHI Rhys Hoskins with a pitch on April 24...it was reduced to one game and he served it on July 18 at San Francisco.
- Spent the majority of the season with Syracuse (AAA), going 3-2 with a 5.49 ERA (12 ER, 19.2 IP).
- Underwent right ulnar nerve transposition surgery on August 13 at the Hospital for Special Surgery.

### 2018

- Recalled by NYM for the 10th time during the year from Las Vegas (AAA) of the Pacific Coast League on August 31.
- Stranded 10 of 12 inherited runners...Retired 24 of 30 first batters faced.
- · Collected his first ML save in his 12th career major league game on April 8 at WSH
- Allowed 11 of his 21 earned runs over a seven-game stretch from July 31-September 4 (9.2 innings).

### 2017

- Acquired by NYM on August 20 as the player-to-benamed-later to complete the August 19 trade that sent outfielder Curtis Granderson to LAD.
- Recalled from Las Vegas (AAA) on September 1 and made his ML debut on Sept. 2 at HOU in the 1st game of a doubleheader and tossed 1.1 scoreless innings.
- Earned his 1st ML win on September 30 at PHI with 2.0 scoreless frames in a 7-4, 11-inning victory.

### 2013-2016

- Spent the entire 2016 season with the Oklahoma City Dodgers (AAA), limiting the opposition to a .231 AVG while striking out 70 and walking 28.
- Split the 2015 season between Rancho Cucamonga (A) and Tulsa (AA)...combined to go 3-3 with a 2.68 ERA (17 ER, 57.0 IP) and three saves in 44 appearances.
- Struck out a career-high 90 batters and walked 14 in 2014 for Great Lakes (A)...held opposing hitters to a .198 AVG with a 0.92 WHIP.
- In 2013, spent his first professional season with Odden (R) and made 20 relief outings (4.58 ERA, .257 opp. AVG).

### **PERSONAL**

- Attended John H. Guyer (TX) High School and was ranked as the No. 35 player in the state of Texas by Perfect Game in 2011 following his senior year at Guyer.
- Attended the University of Oklahoma before transferring to Gravson County Junior College (TX).
- Played a year in the Alaskan Summer League in 2012 for Anchorage.

# JACOB RHAME NON-ROSTER INVITEE

							- 1	N C C	D D	ЦΛ	ME C	ΛDE	ED	DIT	СПІ	NG									
Season	Team	League	W		ERA	G	GS	CG	SHO	SV	IP IP	AND	R	ER	HR	HB	BB	S0	WHIP	AVG	AB	WP	GIDP	TBF	NP-S
2013	OGD	ROK	1	2	4.58	20	0	0	0	8	19.2	19	13	10	2	1	9	21	1.42	.257	74	2	4	85	N/A/N/A
2014	GL	A(Full)	5	4	2.00	51	0	0	0	9	67.1	48	16	15	3	0	14	90	0.92	.198	243	5	2	262	99/68
2015	RC	A(Adv)	0	0	0.00	5	0	0	0	1	7.0	2	0	0	0	0	1	13	0.43	.091	22	0	1	23	42/28
	TUL	AA	3	3	3.06	39	0	0	0	2	50.0	34	17	17	5	1	19	57	1.06	.192	177	1	1	201	849/536
2016	OKC	AAA	1	7	3.29	54	0	0	0	7	63.0	53	24	23	5	0	28	70	1.29	.231	229	4	5	264	1040/692
2017	2 Teams	Minors	0	3	4.00	45	0	0	0	2	54.0	54	25	24	6	0	10	66	1.19	.257	210	3	2	222	922/635
	OKC	AAA	0	2	4.31	41	0	0	0	2	48.0	52	24	23	6	0	10	55	1.29	.274	190	3	2	202	832/572
	LV	AAA	0	1	1.50	4	0	0	0	0	6.0	2	1	1	0	0	0	11	0.33	.100	20	0	0	20	90/63
	NYM	MLB	1	1	9.00	9	0	0	0	0	9.0	12	9	9	2	0	7	7	2.11	.333	36	0	1	45	185/113
2018	LV	AAA	1	2	3.06	25	0	0	0	11	32.1	22	14	11	4	1	8	41	0.93	.190	116	2	1	126	517/355
	NYM	MLB	1	2	5.85	30	0	0	0	1	32.1	38	21	21	8	1	8	28	1.42	.295	129	0	2	140	515/351
2019	STL	A(Adv)	0	0	0.00	1	0	0	0	0	1.0	0	0	0	0	0	0	0	0.00	.000	3	0	0	3	8-0ct
	SYR	AAA	3	2	5.49	20	0	0	0	3	19.2	19	13	12	4	0	6	25	1.27	.253	75	1	2	83	292/200
	NYM	MLB	0	1	4.26	5	0	0	0	0	6.1	3	4	3	1	0	9	5	1.89	.150	20	0	1	30	121/67
Career	Multiple	MLB	2	4	6.23	44	0	0	0	1	47.2	53	34	33	11	1	24	40	1.62	.286	185	0	4	215	821/531
Career	Multiple	Minors	14	23	3.21	260	0	0	0	43	314.0	251	122	112	29	3	95	383	1.10	.218	1149	18	18	1269	3771/2522

	CAREER TRANSACTIONS	OPTIONS USED: 3/3
2013	Signed by LAD as a sixth-round selection, June 7	
2017	Acquired by NYM from LAD as the PTBNL to complete the tradet hat sent OF Curtis Granderson to LAD,	August 20
2020	Claimed off waivers by LAA from NYM, July 8	
	Signed by SD as a minor league free agent, December 15	





Height: 6-1 Weight: 226

REE-vahs

weby\_08

Throws: R

Full Name Date of Birth Current Residence 2021 Opening Day Age **MLB Service Time** 

**How Obtained Contract Status** 

Webster Julian Rivas

Nagua, Dominican Republic

August 8, 1990 in Nagua, Dominican Republic

Signed as a minor league free agent on December 21, 2016

Signed through 2021

### **OUICK HITS**

- Has played for 3 organizations, all of which have their ML club rooted in Southern California: LAD (2010-15), LAA (2016) and SD (2017-present).
- In 2019 between El Paso (AAA) and Amarillo (AA), set career highs in HR (6), RBI (36), BB (30), AVG (.281), OBP (.371), SLG (.488) and OPS (.791).
- Has played each of the last 8 seasons in the Dominican Winter League (2014-2021).

### 2020 SEASON

 Spent the season at the Padres' alternate training site as part of the club's 60-man player pool...did not appear on the active roster during the season.

### 2019

- Split the campaign between El Paso (AAA) and Amarillo (AA), slashing .281/.371/.420 in 69 games and setting career highs in HR (6), RBI (36), BB (30), AVG (.281), OBP (.371), SLG (.488) and OPS (.791).
- Began the season with AMA and played in 30 games for the Sod Poodles, batting .264 (28-for-106).
- Enjoyed a season-high 8-game hit streak with AMA from May 12-25, going 9-for-31 with 5 runs, 1 2B, 1 HR and 9 RBI.
- Promoted to ELP on June 4 and played 39 G for the Chihuahuas, with the team going 26-13 in games in which he appeared...hit .296 (37-for-125) for ELP with a .405 OBP.
- Played for the Gigantes Del Cibao in the Dominican Winter League, batting .204 (10-for-49) in 17 G.

### 2018

- Spent the entire season with San Antonio (AA), hitting .276 over 57 games with 12 XBH and 23 RBI.
- Hit .295 (28-for-95) over 25 games prior to the All-Star break and .262 (32-for-122) in the 2nd half.
- Played 37 games at catcher, recording a .991 fielding %... played 15 games at 1B with a .992 fielding %.
- Contributed to SA's postseason run with 4 hits and 6 RBI.
- Following the season, played in 19 games for the Gigantes del Cibao in the Dominican Winter League.

### 2017

- Split the campaign between Fort Wayne (A) and San Antonio (AA), playing in a combined 62 games with a .268 AVG (55-for-205) and 12 2B, 1 3B, 2 HR and 30 RBI.
- Hit .296 (16-for-54) vs. RHR and went 0-for-15 vs. LHP.
- Began the season with FW, hitting .232 in 23 G...assigned to SA on June 6.
- Made 3 pitching app. for FW, allowing 1 ER on 4 hits and 1 BB in 2.1 IP with 3 SO...also played 1.0 inning at 3B.

### 2016

- Split the season between Burlington (A), Inland Empire (A) and Salt Lake City (AAA), playing in a combined 33 games...missed parts of the season while on the DL from July 24-August 4 and August 7-September 2.

### 2015

- Played in a combined 71 games between Great Lakes (A), Tulsa (AA), Rancho Cucamonga (A) and Oklahoma City (AAA), hitting .270 with 15 XBH and 17 RBI.
- Posted a .996 fielding % on the season in 50 games at C.
- Following the season, hit .381 with 3 RBI over 9 games with the Gigantes of the Dominican Winter League.

### 2010-2014

 Played the entire 2014 season with Great Lakes (A), recording career highs in games (91), AB (319), hits (81), total bases (118), 2B (18), HR (5) and BB (23)...split the 2013 campaign between Rancho Cucamonga (A) and Great Lakes (A), playing in a combined 46 games with a .233 AVG...played in 7 G for the AZL Dodgers (R) in 2012, recording 5 hits in 24 AB...played in 55 G in 2011 with the DSL Dodgers (R), recording career highs in runs (26), AVG (.279), OBP (.367), SLG (.384) and OPS (.751)...made his professional debut in 2010 with the DSL Dodgers (R), playing in 59 G with 16 2B, 1 3B, 1 HR, 34 RBI and 23 runs.

# WEBSTER RIVAS

NON-ROSTER INVITER

						W	EBST	TER I	RIV <i>i</i>	IS C	AREI	ER B	ATT	ING									
Season	Team	League	AVG	G	AB	R	Н	2B	3B	HR	RBI	BB	S0	SB	CS	OBP	SLG	OPS	PA	НВР	SAC	SF	GIDP
2010	DSL DOD	ROK	.246	59	211	23	52	16	2	1	34	12	12	3	2	.307	.355	.662	239	9	1	6	5
2011	DSL DOD	ROK	.279	55	172	26	48	10	1	2	23	22	24	0	4	.367	.384	.751	198	2	2	0	2
2012	DOD	ROK	.208	7	24	1	5	0	0	0	1	2	7	0	0	.296	.208	.505	27	1	0	0	1
2013	RC	A(Adv)	.213	26	89	13	19	4	0	1	7	6	18	1	1	.265	.292	.557	98	1	0	2	3
	GL	A(Full)	.262	20	61	7	16	2	0	0	5	4	6	0	1	.313	.295	.609	69	1	2	1	1
	2 Teams	Minors	.233	46	150	20	35	6	0	1	12	10	24	1	2	.285	.293	.578	167	2	2	3	4
2014	GL	A(Full)	.254	91	319	25	81	18	2	5	32	23	56	2	1	.303	.370	.673	346	0	3	1	6
2015	TUL	AA	.273	13	33	1	9	0	0	0	2	3	6	0	2	.333	.273	.606	36	0	0	0	2
	RC	A(Adv)	.258	54	178	15	46	11	1	1	11	9	27	0	2	.297	.348	.645	193	2	1	3	11
	OKC	AAA	.667	1	3	0	2	0	0	0	0	0	0	0	0	.667	.667	1.333	3	0	0	0	0
	GL	A(Full)	.333	3	12	1	4	1	0	1	4	0	1	0	0	.333	.667	1.000	12	0	0	0	0
	4 Teams	Minors	.270	71	226	17	61	12	1	2	17	12	34	0	4	.309	.358	.667	244	2	1	3	13
2016	IE	A(Adv)	.143	4	14	0	2	0	0	0	0	1	5	0	0	.200	.143	.343	15	0	0	0	2
	SLC	AAA	.286	3	7	0	2	0	0	0	0	0	2	0	0	.286	.286	.571	7	0	0	0	0
	BUR	A(Full)	.221	26	86	7	19	7	0	0	9	7	13	0	0	.281	.302	.584	98	1	2	2	1
	3 Teams	Minors	.215	33	107	7	23	7	0	0	9	8	20	0	0	.271	.280	.552	120	1	2	2	3
2017	SA	AA	.287	39	136	21	39	9	1	1	23	12	35	0	0	.342	.390	.732	149	0	0	1	9
	FW	A(Full)	.232	23	69	3	16	3	0	1	7	9	13	0	0	.321	.319	.639	78	0	0	0	3
	2 Teams	Minors	.268	62	205	24	55	12	1	2	30	21	48	0	0	.335	.366	.701	227	0	0	1	12
2018	SA	AA	.276	57	217	19	60	7	1	4	23	13	47	1	1	.319	.373	.692	233	1	1	1	7
2019	AMA	AA	.264	30	106	14	28	3	1	1	14	8	23	1	0	.328	.340	.667	119	3	0	2	4
	ELP	AAA	.296	39	125	26	37	9	0	5	22	22	23	0	0	.405	.488	.893	149	1	1	0	8
	2 Teams	Minors	.281	69	231	40	65	12	1	6	36	30	46	1	0	.371	.420	.791	268	4	1	2	12
Career	Multiple	Minors	.260	550	1862	202	485	100	9	23	217	153	318	8	14	.321	.361	.682	2069	22	13	19	65

	CAREER TRANSACTIONS	OPTIONS USED: 0/3
2009	Signed by LAD as an international free agent, May 29	
2015	Signed by LAA as a minor league free agent, February 15	
2016	Signed by SD as a minor league free agent, December 21	



### EGUY ROSARIO



Height: 5-9 Weight: 204 Bats: R Throws: R 94

Full Name
Date of Birth
Current Residence
2021 Opening Day Age
MLB Service Time
How Obtained

**Contract Status** 

Eguy Rosari

August 25, 1999 in Juan Baron, Dominican Republic

21

0.000

Signed as an international free agent on August 25, 2015

Signed through 2021

Juan Baron, Dominican Republic

C. EGG

EGG-ee ro-SAHR-ee-oh@Eguy\_Rosario



paparosario01

### **QUICK HITS**

- In an August 2019 game for Lake Elsinore (A), he led the Storm with 4 hits in a contest where the club scored in all 9 innings, becoming the 3rd team in California League history to achieve the feat, and the 1st to do so since 2010.
- At 17 years old in 2017 with Fort Wayne (A), he was the youngest player on a full-season roster, and at 18 years old with Lake Elsinore in 2018, he was the youngest player in the California League.

### 2020 SEASON

 Did not appear in the Padres' 60-man player pool during the regular season.

### 2019

- Spent the entire season with Lake Elsinore (A), hitting .278 (129-for-464) 25 doubles, 8 triples, 7 home runs, 72 RBI and 60 runs scored across 122 games played.
- Converted 21 of his 30 stolen base attempts (70%), 3rd-most on the Storm.
- Ranked in the Top 10 in the Cal League in a multitude of categories, including 6th in games played, triples and runs scored, 8th in at-bats and T-9th in doubles.
- Hit .292 (74-for-253) on the road and .261 (55-for-211) at Lake Elsinore Diamond.

- After hitting .222 (43-for-194) in the first half of the season, hit .319 (86-for-270) the rest of the way.
- Hit .286 (30-for-105) vs. LHP and .276 (99-for-359) vs. RHP.
- Hit in every slot in the Storm batting order, spending the most time in the 5 hole (41 g) at a .342 clip (55-for-161).

### 2018

- Spent the majority of the season with LE, collecting 28 doubles, 1 triple, 9 HR, 47 RBI and 62 runs scored at a .237 clip (111-for-468).
- After hitting just 1 HR in 2017, recorded his 1st career multihome run game in the 6th game of the season on April 10 at Visalia.
- Got his first action at the Double-A level, joining San Antonio from July 13-15 and hit safely in 2 of his 3 games.

### 2017

- Played in an even 100 games between Fort Wayne (A) and the Rookie-Level Arizona League Padres, hitting a combined .246 (95-for-386) with 21 2B, 9 3B, 1 HR, 46 RBI and 51 runs scored.
- Swiped 17 bags in 22 attempts (77%) with FW and 16 in 23 attempts with the AZL Pads (70%).

### 2016

- Split his first professional season between the Dominican Summer League and AZL Pads, hitting a combined .346 (74-for-214) with 22 2B, 1 3B, 1 HR, 25 RBI and 45 runs scored across 60 games.
- Stole 22 bags in his 32 attempts (69%).

						E	GUY	ROS	ARI	O CA	REE	R B	ATTI	NG									
Season	Team	League	AVG	G	AB	R	Н	2B	3B	HR	RBI	BB	S0	SB	CS	OBP	SLG	OPS	PA	НВР	SAC	SF	GIDP
2016	2 Teams	Minors	.346	60	214	45	74	22	1	1	25	25	38	22	10	.423	.472	.895	248	6	0	3	5
	PAD	ROK	.379	7	29	3	11	3	0	0	1	2	7	1	1	.438	.483	.920	32	1	0	0	1
	DSL PAD	ROK	.341	53	185	42	63	19	1	1	24	23	31	21	9	.421	.470	.892	216	5	0	3	4
2017	SD2	ROK	.282	50	206	36	58	12	7	1	33	24	43	16	7	.363	.422	.786	234	3	0	1	4
	FW	A(Full)	.206	50	180	15	37	9	2	0	13	20	51	17	5	.296	.278	.573	204	3	1	0	4
2018	LE	A(Adv)	.239	121	457	60	109	28	1	9	45	38	119	9	8	.307	.363	.670	505	8	0	2	9
	SA	AA	.182	3	11	2	2	0	0	0	2	2	5	1	0	.357	.182	.539	14	1	0	0	0
2019	LE	A(Adv)	.278	122	464	60	129	25	8	7	72	37	103	21	9	.331	.412	.742	512	3	1	7	14
Career	Multiple	Minors	.267	406	1532	218	409	96	19	18	190	146	359	86	39	.338	.390	.727	1717	24	2	13	36

### **CAREER TRANSACTIONS**

**OPTIONS USED: 0/3** 



Height: 6-3

Weight: 201 Throws: R

Full Name Date of Birth **Current Residence** 2021 Opening Day Age MLB Service Time **How Obtained** 

**Contract Status** 

Wynston Selwyn Sawyer

November 14, 1991 in San Diego, California

San Diego, California

Signed as a minor league free agent on February 21, 2021

Signed through 2021

### @WynSawyer wynsawyer

### **OUICK HITS**

- Born and raised in San Diego and attended Scripps Ranch High where he hit .400 with 10 doubles, 2 triples, 7 homers and 38 RBI in 32 games as a senior in 2010.
- Upset top-seeded Brett Gardner in the Elite Eight of the Yankees' 2020 Spring Training ping pong tournament as a #7 seed, but lost to eventual champ Kyle Holder in the Final Four.

### **2020 SEASON**

- · Invited to Yankees' Major League Spring Training and appeared in 6 games.
- Had his contract selected on September 16 and was optioned to NYY's alternate training site...following the season, was outrighted off the ML roster to Scranton/ Wilkes-Barre (AAA).

### 2019

- Batted .260 (40-for-154) with 17 2B, 2 HR, 20 RBI, 23 runs and 11 BB in 43 games with Rochester (AAA) in his 2nd season in the Twins' organization.
- Reached base safely in 32-of-43 games.
- Placed on ROC's IL on 2 occasions (April 14-May 29 & Aug. 2-13) with left hamstring strains.

### 2018

- Combined with Chattanooga (AA) and ROC to hit .257 (26for-101) with 3 2B, 2 HR, 13 RBI and 16 BB over 36 games.
- Caught 12-of-25 (48.0%) attempted base stealers.
- Began the year with CHA and batted .143 (5-for-35).
- Promoted to ROC on May 1 and hit .318 with 2 2B, 1 HR, 11 RBI, 11 BB and 13 runs scored in 23 games.
- Ended the season on the DL with a left hamate fracture (June 25-Sept. 25).

### 2017

 Hit .281 (54-for-192) with 16 2B, 1 3B, 5 HR, 20 RBI, 17 runs and 15 BB over 57 games between Tulsa (AA) and the AZL Dodgers (R).

### **ACCOLADES**

Carolina League Player of the Week (Frederick - May 29, 2016)

- Played most of the season with TUL, batting .277 (51for-184) with 14 2B, 1 3B, 4 HR, 17 RBI, 13 BB and 16 runs scored in 54 games.
- · Was placed on TUL's DL from July 8-September 20.
- · Hit .375 (3-for-8) with 2 2B, 1 HR, 3 RBI, 2 BB and 1 runs scored in 3 rehab games with the AZL Dodgers.

### 2016

- Slashed .286/.422/.474 (88-for-308) with 20 2B, 1 3B, 12 HR, 54 RBI, 64 BB and 53 runs in 92 games between Frederick (A) and Bowie (AA) in the Orioles' system.
- Caught 10-of-31 (32.3%) attempted base stealers.
- Named the Carolina League Player of the Week for May 23-29, batting .385/.485/.731 (10-for-26) with 1 2B, 1 3B, 2 HR, 5 RBI, 6 BB and 5 runs scored in 8 games.
- Placed on FRE's DL from Aug. 2-17 with a right hamstring injury.

### 2015

- Spent the season with FRE, hitting .228 (58-for-254) with 14 2B, 2 3B, 2 HR, 33 RBI, 9 SB and 32 runs in 74 games.
- Placed on the DL twice (April 9-May 15 & May 20-June 10).

### 2010-14

- In 2014, hit .250 (68-for-272) with 14 2B, 4 HR, 33 RBI and 29 runs scored in 81 games with FRE...was on the DL twice (June 5-27, Aug. 27-Sept. 17).
- Appeared in 92 games for Delmarva in 2013, hitting .238 (75-for-315) with 18 2B, 2 3B, 8 HR, 38 RBI, 42 BB and 54
- Spent the entire 2012 season with DEL, batting .221 (64for-289) with 14 2B, 2 HR, 49 RBI, 39 BB and 26 runs in 86 games.
- Batted .231 (59-for-255) in 2011 with 11 2B, 3 HR, 27 RBI, 25 BB and 22 runs with short-season Aberdeen (A).
- Made his professional debut in 2010 with 9 games for the GCL Orioles and hit .231 (6-for-26) with 1 HR and 1 RBI.

### WYNSTON SAWYER



						WY	NST	DN S	AW۱	/ER	CARI	EER	BAT	TING	ì								
Season	Team	League	AVG	G	AB	R	Н	2B	3B	HR	RBI	BB	S0	SB	CS	OBP	SLG	OPS	PA	HBP	SAC	SF	GIDP
2010	ORI	ROK	.231	9	26	1	6	0	0	1	1	0	2	0	0	.259	.346	.605	27	1	0	0	2
2011	ABD	A(Short)	.231	71	255	22	59	11	0	3	27	25	61	0	2	.308	.310	.617	287	4	1	2	6
2012	DEL	A(Full)	.221	86	289	26	64	14	0	2	49	39	52	2	1	.318	.291	.608	337	4	0	5	5
2013	DEL	A(Full)	.238	92	315	54	75	18	2	8	38	42	69	1	0	.336	.384	.720	366	6	0	3	6
2014	FRE	A(Adv)	.250	81	272	29	68	14	0	4	33	33	40	0	0	.327	.346	.673	316	2	1	8	11
2015	FRE	A(Adv)	.228	74	254	32	58	14	2	2	33	28	53	9	0	.308	.323	.631	290	3	1	4	11
2016	FRE	A(Adv)	.281	89	299	51	84	19	1	11	51	63	58	3	4	.421	.462	.882	379	12	1	4	4
	BOW	AA	.444	3	9	2	4	1	0	1	3	1	0	0	0	.455	.889	1.343	11	0	0	1	0
2017	DOD	ROK	.375	3	8	1	3	2	0	1	3	2	1	0	0	.500	1.000	1.500	10	0	0	0	0
	TUL	AA	.277	54	184	16	51	14	1	4	17	13	42	1	2	.333	.429	.763	201	3	0	1	11
2018	CHA	AA	.143	13	35	4	5	1	0	1	2	5	5	0	0	.268	.257	.525	41	1	0	0	0
	ROC	AAA	.318	23	66	13	21	2	0	1	11	11	16	0	0	.446	.394	.840	83	5	0	1	0
2019	ROC	AAA	.260	43	154	23	40	17	0	2	20	11	48	0	0	.333	.409	.742	171	6	0	0	6
Career	Multiple	Minors	.248	641	2166	274	538	127	6	41	288	273	447	16	9	.341	.369	.710	2519	47	4	29	62

	CAREER TRANSACTIONS	OPTIONS USED: 0/3
2010	Signed by BAL as a 8th-round selection in the First-Year Player Draft, August 4	
2016	Signed by LAD as a minor league free agent, November 11	
2017	Signed by MIN as a minor league free agent, December 15	
2020	Signed by NYY as a minor league free agent, February 3	
2021	Signed by SD as a minor league free agent, February 21	



Height: 6-4

Weight: 221 Throws

@snellzilla4

snellzilla4

Bats: L
Throws: L

LEFT-HAND PITCHER Full Name Date of Birth Current Residence 2020 Opening Day Age

2020 Opening Day Age
MLB Service Time
MLB Debut
How Obtained

**Contract Status** 

Blake Ashton Snell

December 4, 1992 in Seattle, Washington

Lynnwood, Washington

28

April 23, 2016 at NYY (with TB)

Acquired from TB in a five-player trade on December 29, 2020

Signed through 2023

### **OUICK HITS**

CY SNELL Named the 2018 AL Cy Young Award winner in his age-25 season, becoming the youngest pitcher to win a Cy Young Award since LAD Clayton Kershaw (25) in 2013, and the youngest AL pitcher since SEA Félix Hernández (24) in 2010.

AN ELITE COMBO In his Cy Young season in '18, he led the AL in wins (21) and ERA (1.89), both TB club records. The last AL pitcher to match his combination of wins and ERA was NYY Ron Guidry (25, 1.74).

SINCE '16 Among all qualifying ML pitchers who have made at least 100 starts since Snell's debut season in 2016 through 2020, he ranked in the top 10 in ERA (3.24, 8th), H/9 (7.38, 8th), HR/9 (0.97, T-8th) and opponent AVG (.223, T-9th).

**NL WEST COAST LIVIN'** Entered 2021 with a career 4-0 record and a 0.35 ERA (1 ER, 26.0 IP) in 5 starts vs. NL West opponents.

**UP FOR THE CHALLENGE** In the 2020 postseason, went 2-2 with a 3.03 ERA (10 ER, 29.2 IP), and while facing LAD in the World Series, he became the third left-handed pitcher to record nine-or-more strikeouts twice in a single Fall Classic, joining Sandy Koufax of the Dodgers (3x in 1965) and Hal Newhouser of the Detroit Tigers (2x in 1945).

WHERE THE PETS GO Currently has two dogs, Junior, named for Ken Griffey Jr., and Deuce. Also adopted Cy after his 2018 Cy Young season. Cy loves Blake's mom, Jane, so much, he let Cy live with her (for now).

### 2020 SEASON

- Yielded 3 runs-or-fewer in 10 of 11 starts and 2 runs-or-fewer in 7 of 11.
- Averaged just over 4.1 IP per start, using his first 3 starts as a continuation of the summer camp build up...went 2 IP, 3 IP and 3 IP in his first 3 starts, then recorded between 15-17 outs in each of his final 8 starts (from Aug 12–Sep 22).
- Only faced 23 batters the third time through the lineup...went fewer than 6.0 IP in 14 consecutive starts beginning on Sep 17, 2019 at LAD, when he returned from arthroscopic surgery to remove loose bodies from his left elbow...was one of 6 pitchers in the majors to make at least 10 starts and go fewer than 6.0 IP in all of them.

### **ACCOLADES**

American League Cy Young (2018, TB)

American League All-Star (2018, TB)

American League ERA Champion (2018, TB)

American League Pitcher of the Month (Aug. & Sept. 2018, TB)

American League MVP Voting (finished 9th in 2018)

Warren Spahn Award (2018, TB)

- His 11.34 SO/9 IP ratio ranked 5th in the AL (min. 50.0 IP)...
  he struck out 31.0% of batters faced, the best mark among
  left-handed pitchers in the majors...wallked 8.9% of hitters,
  the lowest rate of his career.
- Allowed 10 HR for a 1.80 HR/9 IP ratio, the 5th-highest in the AL (min. 50.0 IP), after yielding 14 HR in 107.0 IP in 2019...29.4 pct. of his fly balls were homers, the highest rate in the majors...allowed multiple homers in four of his 11 starts...yielded 3 HR against lefties, compared to 5 total HR vs. LHB from 2016-19.
- 50.8 pct. of his balls in play were grounders, which would have ranked 5th in the AL if he qualified...increased his ground ball rate from 38.6 pct. in 2019 and 42.5 pct. from 2016-19.
- His avg. fastball velocity, according to FanGraphs, was 95.1 mph, 6th in the AL (min. 50 IP).
- Held opponents to a .132 AVG (5-for-38) in at-bats ending with his curveball, 5th in the AL (min. 25 AB), according to StatCast...61.8 pct. (34 of 55) of swings against his curveball were misses, the best rate of his career on any pitch.
- Opponents hit .033 (1-for-30) with 17 SO in at-bats ending with his slider...his combined .088 opp avg. (6-for-68) in at-bats ending with breaking balls was 3rd in the majors (min. 50 AB).
- His first three interleague innings were scoreless, extending his scoreless streak to 35.2 IP... this was the longest in interleague history, passing TOR/MIA Henderson Alvarez III (31.0 IP) in 2012-14...the streak was snapped on a solo homer by MIA Corey Dickerson, his first interleague run allowed since a Ronald Acuña Jr. homer on May 8, 2018 vs. ATL.
- Made his 4th consecutive Opening Day roster, all as part of the starting rotation.



**POSTSEASON:** Went 2-2 with a 3.03 ERA (10 ER, 29.2 IP) in 6 postseason starts, limiting the opposition to a .194 AVG and allowing 2 earned runs-or-fewer in 5 of his 6 outings...allowed just 1 hit across 5.2-scoreless IP in TB's 3-1 Wild Card victory vs. TB...while facing the Los Angeles Dodgers in the World Series, he became the 3rd LHP to record 9-or-more strikeouts twice in a single Fall Classic, joining Sandy Koufax of the Dodgers (3x in '65) and Hal Newhouser of the Detroit Tigers (2x in '45).

### 2019

- In the season following his AL Cy Young Award, was limited to 23 starts due to 2 stints on the injured list... missed a start while on the 10-day IL from April 14-24 (fractured right fourth toe), and nearly two months toward the end of the season...underwent arthroscopic surgery to remove loose bodies from his left elbow on July 29, performed by Dr. Koco Eaton in St. Petersburg.
- Reinstated from his second injury on Sep 17 and made 3 starts spanning 6 IP after his return, yielding 3 runs and recording 11 SO...made two rehab starts for Triple-A Durham in the International League postseason.
- His 12.36 SO/9 IP ratio ranked 4th in the majors and 3rd in the AL (min. 100.0 IP)...threw first-pitch strikes to 67.8% of batters faced, 4th in the AL, compared to 57.1% in 2018...17.7 pct. of his pitches were swings-and-misses, highest mark in the majors, ahead of HOU Gerrit Cole (16.8).
- His avg. fastball velocity was 95.6 mph, 2nd in the AL (min. 100 IP) behind HOU Gerrit Cole (97.2), according to FanGraphs.
- In Baseball America's annual Best Tools survey of major league managers, coaches and executives, was ranked as having the AL's 3rd-best curveball behind Charlie Morton and CLE Trevor Bauer.
- On March 21, signed a five-year, \$50 million contract, the largest in major league history for a pitcher before reaching arbitration.
- His Opening Day start was opposite HOU Justin Verlander, who finished 2nd to Snell in the 2018 AL Cy Young Award voting and made his 11th Opening Day assignment...it was the fourth time since the Cy Young Award was introduced in 1956 that a reigning winner faced the runner-up on Opening Day.

**POSTSEASON:** Started Game 2 of the ALDS at HOU and took the loss, but his only run allowed in 3.1 IP was a solo HR to Alex Bregman in the 4th inning...pitched in relief in Games 4 and 5...in Game 4 vs. HOU, entered with 1 out in the 9th inning and the potential game-tying run at the plate, and got a Yordan Álvarez swinging strikeout and a Yuli Gurriel groundout for the save....became the second Rays pitcher to record his first career save in the postseason, following David Price in Game 7 of the 2008 ALCS vs. BOS...according to Stats LLC, became the second pitcher to have his first career relief appearance (regular season or postseason) end with a save in the postseason,

joining ATL John Smoltz in Game 2 of the 1999 NLCS vs. NYM.

- Named the AL Cy Young Award winner by the BBWAA in his age-25 season...became the youngest pitcher to win a Cy Young Award since LAD Clayton Kershaw (25) in 2013, and the youngest AL pitcher since SEA Félix Hernández (24) in 2010...his 180.2 IP were the fewest ever for a Cy Young Award-winning starting pitcher over a full season.
- Only 2 pitchers have won the AL Cy Young and appeared in fewer career games than Snell (74) at the time of their award: BOS Roger Clemens in 1986 and OAK Vida Blue in 1971.
- Won the 2018 Warren Spahn Award as the majors' top lefthanded pitcher, based on wins, ERA and strikeouts.
- Led the AL outright in wins (21) and ERA (1.89)...the last AL pitcher to match his combination of wins and ERA was NYY Ron Guidry (25, 1.74) in 1978...since the advent of the designated hitter in 1973, he was only the third AL pitcher to record at least 20 wins and a sub-2.00 ERA, along with Guidry and BOS Roger Clemens (21, 1.93) in 1990...his ERA ranked 3rd in the AL in the DH era, behind a pair of unanimous Cy Young winners: Guidry in 1978 and BOS Pedro Martínez (1.74) in 2000.
- In the live ball era (1920), only three other pitchers age 25-or-younger achieved his combination of 21 wins and a 1.89 ERA: NYM Dwight Gooden (24, 1.53) in 1985, OAK Vida Blue (24, 1.82) in 1971 and DET Hal Newhouser (25, 1.81) in 1945.
- Was the majors' youngest 21-game winner since LAD Clayton Kershaw in 2011 and the AL's youngest since OAK Barry Zito in 2002.
- Yielded 2 runs-or-fewer in 27 of 31 starts, the most such starts by an AL pitcher in the DH era, ahead of NYY Ron Guidry (26) in 1978...allowed 1 run-or-fewer in 21 starts, the most by an AL non-opener in the DH era ahead of TOR Roger Clemens (20) in 1997.
- Also ranked among AL leaders in WHIP (0.97, 2nd), SO/9 IP ratio (11.01, 4th) and HR/9 IP ratio (0.80, 3rd)...according to Baseball Reference, led AL pitchers with a 7.5 WAR... according to FanGraphs, averaged 95.8 mph on his fastball (3rd in the AL) and 15.1% of his pitches were swings and misses (2nd in the AL).
- 12 of his 31 starts came against the 5 AL Postseason teams—the Red Sox (4), Yankees (3), Indians (2), Astros (2) and Athletics (1)...in these 12 starts, he went 9-2 with a 2.00 ERA (72-IP, 16-ER), including 8 starts allowing 1 runor-fewer, while all other pitchers compiled a 4.84 ERA vs. these clubs...went 3-0 with a 1.08 ERA (3 ER, 25.0 IP) in 4 starts against the Red Sox.
- Won 9 consecutive starts from Aug 10–Sep 23, the only pitcher in the majors to do so in '18...over that stretch, posted a 1.03 ERA (52.2 IP, 6 ER) and 74 SO...according to

Stats LLC, the only other pitchers in ML history to match or exceed those numbers over a 9-start span are MIN Johan Santana in 2004 and STL Bob Gibson in 1968, both unanimous Cy Young Award winners.

- Went 10-1 at home with a 1.27 ERA—the lowest home ERA by an AL pitcher since CAL Nolan Ryan (1.07) in 1972.
- Faced his childhood idol, Félix Hernández, in consecutive starts from June 3-9, and went 1-0 with a 0.75 ERA (12.0 IP, 2 R/1 ER)...in the first of these starts, pitched in front of family and friends in his first career start at Safeco Field.
- On June 3 at SEA, struck out his first seven batters faced, tying an AL record...joined CWS Carlos Rodón on Sep 30, 2016 vs. MIN and CWS Joe Cowley on May 28, 1986 at TEX...his 7 consecutive strikeouts to start the game fell 1 shy of tying a modern ML record.
- Replaced CLE Corey Kluber on the AL All-Star roster...was the first selection of his career...was the third pitcher used by the AL and tossed 1.2 IP, yielding a homer to Willson Contreras on the first pitch of his outing...struck out Nolan Arenado, Matt Kemp and Bryce Harper.
- Was named AL Pitcher of the Month for August and September, the youngest pitcher in either league to win back-to-back awards since MIN Johan Santana (July, August, September) in 2004...went 4-0 with a 1.04 ERA (3 ER, 26.0 IP) in 5 starts in August and 5-0 with a 1.26 ERA (5 ER, 35.2 IP) in 6 starts in September.
- On Aug 10 at TOR, retired all 15 BF on 47 pitches in his second start after returning from the 10-day IL...it was the 4th time since Baseball Reference data is available (1908) that a starting pitcher was pulled with a perfect game through at least 5 IP...joined LAD Rich Hill on Sep 10, 2016 at MIA (7.0 IP)—his third start back from the injured list; DET Daniel Norris on Sep 22, 2015 vs. CWS (5 IP)—his second start back from the injured list; and HOU Bob Knepper on Oct 5, 1986 vs. ATL (5 IP)—the club's regular season finale and a tuneup start for the postseason.

### 2017

- Made 24 starts over three stints with the Rays, and made 7 starts for Durham over a 6-week assignment there.
- Began the season as the Rays No. 4 starter, was optioned to Durham on May 14 after 8 starts, recalled June 28, optioned Aug 4 and recalled Aug 8...did not miss a start between his second and third stints, as Alex Cobb was placed on the injured list with turf toe.
- In his 3rd stint with the Rays and final 10 starts after the Aug. 8 recall, he went 5-1 with a 2.84 ERA (57-IP, 18-ER) and averaged 16.0 pitches per inning...did not allow an earned run in four of those 10 starts, and went at least 6 IP in 7 of them...during that span he ranked 6th in the AL in ERA and 4th with a .197 opp avg...in his first two stints, he went 0-6 with a 4.98 ERA (40 ER, 72.1 IP) and 18.9 pitches per inning in 14 starts.
- Compiled a 15-start winless streak (April 6-Aug 10) and

- 10-start unbeaten streak (July 29–Sep 20)...the 15-start winless streak was the longest by any pitcher to begin a season since MIL Marco Estrada (15) in 2012, and it tied Tanyon Sturtze in 2002 for the longest in club history to begin a season.
- Became the first pitcher in AL history to make a pair of scoreless starts against the Cubs in the same season... earned no decision on July 5 at CHC when the bullpen yielded 7 runs in a 7-3 loss...on Sep 20 at home, threw 7.0 IP of 2-hit ball in an 8-1 win over Jon Lester.
- On Oct 1 vs. BAL, totaled 7 IP, 2 H, 0 R, 0 BB and 13 SO in a 6-0 victory...the 13 SO remain tied for a career high and were the most by a Rays pitcher since Chris Archer (15) on June 2, 2015 at LAA and most by a Rays lefty since David Price (13) on Sep 25, 2012 at BOS...it was only the third time in Rays history a pitcher recorded at least 13 SO without allowing a run, joining Price (14) on Aug 28, 2011 at TOR and James Shields (13) on May 22, 2011 at FLA.
- Made 7 starts during his 6-week stay with Durham...went 5-0 with a 2.66 ERA (44-IP, 13-ER) and 61 SO.

- Named the club's 2016 Outstanding Rookie by the Tampa Bay Chapter of the BBWAA.
- Ranked 3rd among AL rookies with 19 starts and 5th with 98 SO...his 3.54 ERA ranked 2nd among AL rookies (min. 10 starts) behind DET Michael Fulmer (3.06).
- His 9.91 SO/9 IP ratio led AL rookies, set a club rookie record and ranked 8th overall in the A (min. 10 starts).
- Yielded only 5 HR in 89.0 IP with the Rays...min. 10 starts, his 0.51 HR/9 IP ratio led all ML rookies, was a club rookie record and ranked 3rd overall behind OAK/LAD Rich Hill (0.33) and LAD Clayton Kershaw (0.48).
- Min. 75.0 IP, his 19.3 pitches per inning were the most in the majors and in club history...his 5.16 BB/9 IP (89.0 IP, 51 BB) was the highest in the majors and highest by a Ray since Seth McClung (5.94) in 2006.
- Recalled from Durham on April 23 to make a spot start, the 3rd Rays pitcher to make his major league debut at Yankee Stadium (David Price in '08, Bobby Seay in '01)—but first as a starter...his line: ND, 5.0 IP, 2 H, 1 R, 6 SO... his 6 SO were the most by a visiting pitcher in his debut at Yankee Stadium since BOS Robinson Checo (6) on Sep 16, 1997...twice struck out Álex Rodríguez, who he grew up watching as a young Mariners fan...the only run scored on a 1st-inning wild pitch...left with a 2-1 lead but earned no decision in the 3-2 loss.
- Recalled again on June 16 and remained in the majors through the end of the season.
- Earned his 1st win on June 27 vs. BOS, his 4th start, snapping the Rays 11-game losing streak with a 13-7 win.
- At the time of his June 16 recall, his 90 SO led the International League and ranked 2nd in the minors...also



led the IL with 12.86 SO/9 IP...in his final start, June 10 at Lehigh Valley (Phillies), recorded 13 SO in 5.2 IP.

2015

- Named Minor League Player of the Year by USA Today and Baseball America in 2015...was 15-4 with a 1.41 ERA and 163 SO in 25 app. (23 starts) between Charlotte (A), Montgomery (AA) and Durham (AAA)...across all three levels, struck out 31.3% of all batters faced...his combination of wins (15), ERA (1.41) and SO (163) could be matched only 3 times in the minors over the previous 75 years.
- His 1.41 ERA led all minor league qualifiers and was the lowest for a full-season pitcher since Justin Verlander's 1.29 ERA in 2005...also led all minor league pitchers with a .182 opp avg. and ranked 4th in wins and strikeouts.
- Did not allow a run in his first 46.0 IP, extending his scoreless streak to 49.0 IP dating back to the end of 2014... didn't allow a run in 21.0 IP at Charlotte or in his first 25.0 IP at Montgomery...according to Baseball America, finished 3.0 IP shy of tying the longest single-season modern minor league record held by Brad Thompson for Double-A Tennessee (Cardinals) in '04.
- Pitched a perfect inning in both the Futures Game at Great American Ball Park and in the Southern League All-Star Game.
- Ranked by Baseball America as the No. 12 overall prospect in the minors following the season...was the No. 1 prospect in the Rays system...the publication also tabbed him as having the Best Changeup in the organization.

### 2012-14

- In 2014, named Minor League Pitcher of the Year by the Rays Baseball Operations department...ranked 3rd in the system with 119 SO and 4th with a 3.19 ERA...threw the 1st no-hitter in Charlotte history on Aug 2 (rain-shortened, 5.1 IP) over Daytona...ranked by Baseball America as having the Best Slider in the organization following the season.
- In 2013, led Class-A Bowling Green with 106 SO, but his 73 BB were 2nd in the Midwest League.

 In 2012, named Most Valuable Player for Rookie-Level Princeton by the Rays Baseball Operations department... also honored as the Appalachian League Pitcher of the Year.

### **PERSONAL**

- Blake has a pizza named after him at Spiro's Pizza and Pasta in Shoreline, Wash...the pie comes with Italian salami, pepperoni, Canadian bacon and mozzarella cheese...Spiro's remains one of his favorite food spots.
- Along with Diamondbacks infielder Jake Lamb, Blake sponsors one corner of the University of Washington's Husky Ballpark..."Blake's Corner" hosts underprivileged kids, with tickets provided by Blake himself.
- His remodeled home in Lynnwood, Wash., features a dedicated gaming space with a custom computer and four monitors on the wall...he collects cleats from fellow athletes to display in the room.
- He regularly streams his video games via his Twitch channel (@classiclyfamous), which has more than 10,000 subscribers
- He owns more than 400 pairs of shoes...he began his collection in the seventh grade by saving the money he earned from catching the bullpens of his father's pitching students.
- Blake does everything right-handed, except on the baseball field
- He is a big fan of the University of Washington and Seattle Seahawks...he never misses a game, whether in person or on television.
- Blake's alter-ego, "Snellzilla," became nationally known in 2018...teammates have simply called him Zilla, his preferred nickname for Players' Weekend.
- His father, Dave, is in his sixth year as head baseball coach at Shoreline (Wash.) Community College...Dave pitched six minor league seasons with the Royals and Mariners from 1983-88.

Season	Team	League	W	T.	ERA	G	GS	CG	SHO	SV	IP	Н	R	ER	HR	НВ	BB	SO	WHIP	AVG	AB	WP	GIDP	TBF	NP-S
2011	RAY	ROK	1	2	3.08	11	8	0	0	0	26.1	30	9	9	0	0	11	26	1.56	.291	103	4	1	115	N/A/N/
2012	PRN	ROK	5	1	2.09	11	11	1	1	0	47.1	34	12	11	4	4	17	53	1.08	.202	168	2	4	189	N/A/N/
2013	BG	A(Full)	4	9	4.27	23	23	0	0	0	99.0	90	55	47	8	2	73	106	1.65	.245	367	13	5	447	N/A/N/
2014	BG	A(Full)	3	2	1.79	8	8	0	0	0	40.1	26	10	8	1	0	19	42	1.12	.184	141	4	3	161	85/56
	CHA	A(Adv)	5	6	3.94	16	16	1	1	0	75.1	69	40	33	1	5	37	77	1.41	.245	282	9	11	330	N/A/N/
2015	CHA	A(Adv)	3	0	0.00	4	2	0	0	0	21.0	10	0	0	0	0	11	27	1.00	.143	70	1	2	82	87/50
	MTG	AA	6	2	1.57	12	12	0	0	0	68.2	45	13	12	5	1	29	79	1.08	.191	236	5	7	268	1127/698
	DUR	AAA	6	2	1.83	9	9	0	0	0	44.1	29	11	9	2	1	13	57	0.95	.187	155	5	2	171	707/455
2016	DUR	AAA	3	5	3.29	12	12	0	0	0	63.0	56	23	23	4	2	28	90	1.33	.234	239	6	5	270	1127/707
2010	TB	MLB	6	8	3.54	19	19	0	0	0	89.0	93	44	35	5	0	51	98	1.62	.269	346	6	7	401	1716/103
2017	DUR	AAA	5	0	2.66	7	7	0	0	0	44.0	43	13	13	5	0	15	61	1.32	.254	169	4	1	187	736/489
2011	TB	MLB	5	7	4.04	24	24	0	0	0	129.1	113	65	58	15	0	59	119	1.33	.234	482	8	15	547	2278/135
2018	ТВ	MLB	21	5	1.89	31	31	0	0	0	180.2	112	41	38	16	1	64	221	0.97	.178	630	13	15	700	2918/181
2019	TB	MLB	6	8	4.29	23	23	0	0	0	107.0	96	53	51	14	1	40	147	1.27	.241	399	11	4	441	1891/1213
2020	TB	MLB	4	2	3.24	11	11	0	0	0	50.0	42	19	18	10	0	18	63	1.20	.228	184	7	4	203	872/539
Career	Multiple	MLB	42	30	3.24	108	108	0	0	0	556.0	456	222	200	60	2	232	648	1.24	.223	2041	45	45	2292	9675/596
			41					2	2	0	529.1			_		15	253			.224		53			
Career	Multiple	Minors	41	29	2.81	113	108	2	2	U	529.1	432	186	165	30	13	200	618	1.29	.224	1930	55	41	2220	3869/245
										V	VILD	CA	RD												
Season	Team	League	W	L	ERA	G	GS	CG	SHO	SV	IP	Н	R	ER	HR	НВ	BB	SO	WHIP	AVG	AB	WP	GIDP	TBF	NP-S
2020	ТВ	MLB	1	0	0.00	1	1	0	0	0	5.2	1	0	0	0	0	2	9	0.53	.059	17	0	1	19	82/48
										VIC	ISIO	N SI	RII	ES											
Season	Team	League	W	L	ERA	G	GS	CG	SHO	SV	IP	Н	R	ER	HR	НВ	BB	S0	WHIP	AVG	AB	WP	GIDP	TBF	NP-S
2019	TB	MLB	0	1	1.69	3	1	0	0	1	5.1	4	1	1	1	0	0	7	0.75	.200	20	0	0	20	91/58
2020	TB	MLB	0	1	7.20	1	1	0	0	0	5.0	6	4	4	3	0	2	4	1.60	.300	20	1	0	23	84/50
Career	Multiple	MLB	0	2	4.35	4	2	0	0	1	10.1	10	5	5	4	0	2	11	1.16	.250	40	1	0	43	175/108
									СПУ	MD	IONS	ешп	9 61	DIE											
Season	Team	League	w		ERA	G	GS	CG	SHO	SV	IUN.	ЭПП	R	FR	HR	НВ	BB	SO	WHIP	AVG	AB	WP	GIDP	TRE	NP-S
2020	TB	League MLB	1	1	3.00	2	2	0	0	0	9.0	9	3	3	nn 1	0	6	6	1.67	.281	32	1	1	38	187/106
2020	10	WILD		'	3.00			U	U	U	3.0	J	J	J		U	U	U	1.07	,201	JŁ			50	107/100
										wo	RLD	SF	RIF	s											
Season	Team	League	W	L	ERA	G	GS	CG	SHO	SV	IP	Н	R	ER	HR	НВ	ВВ	SO	WHIP	AVG	AB	WP	GIDP	TBF	NP-S
2020	ТВ	MLB	0	0	2.70	2	2	0	0	0	10.0	4	3	3	1	0	4	18	0.80	.118	34	0	0	38	161/97
								P	OST	SE	ASON	ı (C	OM	BINI	ED)										
Season	Team	League	W	L	ERA	G	GS	CG	SHO	SV	IP	Н	R	ER	HR	НВ	ВВ	SO	WHIP	AVG	AB	WP	GIDP	TBF	NP-S
2019	TB	MLB	0	1	1.69	3	1	0	0	1	5.1	4	1	1	1	0	0	7	0.75	.200	20	0	0	20	91/58
2020	TB	MLB	2	2	3.03	6	6	0	0	0	29.2	20	10	10	5	0	14	37	1.15	.194	103	2	2	118	514/301
Career	Multiple	MLB	2	3	2.83	9	7	0	0	1	35.0	24	11	11	6	0	14	44	1.09	.195	123	2	2	138	605/359
													_									_			
											ALL	STA	R												
Season	Team	League	W	L	ERA	G	GS	CG	SH0	SV	IP	Н	R	ER	HR	НВ	BB	S0	WHIP	AVG	AB	WP		TBF	NP-S
2018	AL	MLB	0	0	5.40	1	0	0	0	0	1.2	1	1	1	1	0	2	3	1.80	.167	6	0	0	8	39/19

Signed by TB as a first-round (52nd overall) selection in the First-Year Player Draft, June 16

Acquired by SD from TB in exchange for Blake Hunt, Cole Wilcox, Francisco Mejía and Luis Patiño, December 29

2011





Height: 6-2 Weight: 233 Bats: R Throws: R

stam-en

gcstammen35

craigstammen

34
RIGHT-HANDED
PITCHER

Full Name
Date of Birth
Current Residence
2021 Opening Day Age
MLB Service Time
MLB Debut
How Obtained

**Contract Status** 

Craig Nicholas Stammen

March 9, 1984 in North Star, Ohio Cincinnati, Ohio

37

9.160

May 21, 2009 vs. PIT (with WSH)

Signed as a Major League free agent on January 17, 2020

Signed through 2021 (club option for 2022)

### **QUICK HITS**

**WORK HORSE** Since joining the Padres (2017-20), his 233 appearances are 2nd-most in the NL and 5th in the majors. From 2012-14, his 242.2 IP led all Nationals relievers.

LIKE FINE WINE In his 10th big league season in 2019, set career highs in appearances (76), holds (31) and wins (8). His 31 holds led the NL and T-1st in the majors, while his 76 appearances were T-6th in the majors and his 4 wins T-7th among all ML relievers.

LATER WILL BE GREATER In 2019, 71.1 of his total 82.0 IP came in the 7th inning-or-later and his 297 batters faced beyond the 7th frame were the most in the majors. He also faced 230 batters in close and late situations, the 2nd-most in the NL and 3rd-most in baseball, trailing only MIL's Josh Hader and MIN's Taylor Rogers.

**BALL IN THE YARD, NO FREE PASSES** In 2018, his 3 HR allowed were 3rd-fewest among all ML relievers and his 17 BB tied for the 2nd-fewest (min. 75.0 IP).

### 2020 SEASON

- His 24 appearances T-1st out of the Padres pen with Pierce Johnson and his 4 wins T-2nd on the entire SD staff.
- Gave up multiple earned runs in 3 outings (59.40 ERA)... gave up just 4 ER across his other 21 app. (1.61 ERA), allowing just 16 hits and 3 BB.
- Posted a season-high 6.1 scoreless IP streak across 6 outings from Sept. 4-19, allowing just 3 hits (.150 AVG) while striking out 6.
- Relied on 5 pitches: sinker (65.0%), slider (20.7%), curve (12.2%), changeup (1.6%) and 4-seamer (0.5%)...his 2.5 barrel % ranked in the top 3%.

**POSTSEASON:** Worked in his 1st Postseason since 2014 while with WSH, posting scoreless outings in 3 of his 4 appearances...made his 1st career postseason start in Game 3's decisive Wild Card series victory vs. STL, allowing 1 hit over his 1.2 IP, starting off SD's 9.0 inning bullpen shutout...it was also his 1st start overall since '10 while with WSH..retired all 4 batters he faced in Game 1 of the NLDS vs. LAD before allowing 3 runs on 3 hits in Game 3.

### **ACCOLADES**

Bob Feller Act of Valor Award (2020)

Padres Community Chairman's Award (2017)

- Set career highs in appearances (76), holds (31) and saves
   (4) and matched his career highs in wins (8) and losses
   (7)...his 8 wins ranked T-7 among all ML relievers and T-4 in the NL.
- His 31 holds were a career high and finished with OAK
  Jake Diekman and HOU Ryan Pressly for the most in the
  majors...his 31 holds rank 6th on the Padres' single-season
  record list and were the most since 2010 when Mike
  Adams had 38 holds and Luke Gregerson set the record
  with 40 holds.
- Appeared in a career-high 76 games, passing his previous career-high of 73 games in 2018...his 76 appearances led the club, ranked 4th in the NL and finished T-6th with OAK Jake Diekman for the most in baseball...most of his appearances came in the 7th inning or later (71.1 IP) during which he faced 297 batters, the most in MLB.
- Faced 230 batters in close and late situations, the 2nd-most in the NL and the 3rd-most in baseball, trailing only MIL Josh Hader (246) and MIN Taylor Rogers (239).
- His 33 inherited runners and 125 induced ground balls led the Padres relief corps.
- Posted a 7-2 record with a 2.41 ERA, 3 saves and 13 holds vs. NL West teams...through his 1st 21 appearances against divisional opponents, he went 5-0 with a 0.42 ERA (1 ER, 21.1 IP) and a .205 opponent AVG...finished the season with an active 11.0-scoreless innings streak vs. SF dating back to Sept. 25, 2018.
- Pitched to a 6-2 record with 1 save and a 2.08 ERA (7 ER, 30.1 IP) in 29 1-run games...his 6 wins in 1-run games finished T-1st in the majors with ATL Luke Jackson, ARI Mike Leake and BOS Brandon Workman.
- Converted a career-high 4 saves in a career-high 13 save opportunities...his 9 blown saves were the most by a pitcher in 2019 and ranked T-7th with Scott Linebrink (2006) and Gary Lucas (1982) for the most in club history, just 2 saves shy of the record of 11 blown saves.
- Began the season with a 0.96 ERA (1 ER, 9.1 IP) and 7

consecutive holds through his 1st 9 appearances from March 28-April 13, limiting hitters to a .206 clip.

- Gave up a career-high 4 HR on June 9 vs. WSH, becoming the 1st Padres pitcher to allow 4 consecutive HR...it was 2nd time in club history in which this occurred (previously: Sept. 18, 2006 at LAD off Jon Adkins and Trevor Hoffman)... his 5 hits allowed on this day were a season high and his 4 ER tied his season high (2x; also, June 22 at PIT).
- In 17 games from June 26-August 2, he allowed just 1 ER in 17.0 IP (0.53 ERA)...during that time, he posted just a 0.73 ERA over 13 games and 12.1 IP in July.
- Prior to the All-Star break, he went 6-4 with a 3.83 ERA, a .275 opponent AVG and 4 saves...went 2-3 after the ASG with a 2.57 ERA and a .215 opponent AVG.

### 2018

- In his 2nd full season with SD, allowed just 3 HR in 73 appearances...posted 8 wins, 23 holds and 88 SO with a 1.04 WHIP.
- Led the SD relief crew in wins, appearances, IP (79.0), batters faced (317), holds, inherited runners (33), inherited runners scored percent (36.4 %).
- Threw the fewest pitches per game on average of any reliever on the club (16.0) and used an average of just 14.8 pitches per inning.
- His 7 wins against NL opponents tied for the most of any reliever (also: LAD's Ross Stripling and MIL's Jeremy Jeffress and Corbin Burnes).
- His 3 HR allowed were 3rd-fewest among all ML relievers (min. 75.0 IP)...his 17 BB tied for the 2nd-fewest.
- His 5.18 SO/BB ratio ranked 5th among all NL relievers and 13th among all ML relievers...walked just 17 of the 317 batters he faced.
- Posted 3 double-digit scoreless inning stretches, which were 3 of the 5 longest of the season among all SD relievers (13.2 IP from July 15 to Aug. 10, 11.1 IP from March 29-April 17 and 11.0 IP from May 5-26).
- SD saw 2 stretches in which they won 8 straight games when he made an appearance (May 23-June 15 and Aug. 29-Sept. 16)...his previous career high in team wins in appearances he's made was 6, done so in 2011 and 2014 with the Nationals.
- Held opponents scoreless in 27 of his last 32 games to end the season, posting a 2.34 ERA, a .177 opponent AVG, 10.90 SO/9 IP and a 0.87 WHIP.

### 2017

 Made 60 appearances out of the SD bullpen in his 1st season with the Friars...his 80.1 IP ranked 3rd among NL relievers and 5th among all ML relievers, the most since he worked 81.2 innings in 2013 while with WSH.

- Fanned 7 batters on May 19 vs. ARI, his career high as a reliever.
- Had a 15.0-scoreless inning streak (in a span of 13 games) from Aug. 17-Sept. 18...allowed only 7 hits and 2 BB with 16 strikeouts in that time.
- Faced 26 batters and inherited 24 runners with the bases loaded, which were both the most of any reliever in baseball...allowed only 2 runs to score against him when pitching with the bases loaded, and his 8.3 inherited runners scored percentage was the best mark in baseball (among those who inherited at least 13 runners)... opponents posted a .077 AVG against him in such situations.
- After the All-Star break, he posted a 1.10 ERA (4 ER, 32.2 IP) in 31 appearances...the mark led all NL relievers in the 2nd half of the season (min. 30.0 IP).
- In the 2 two months of the season (August and September), posted a 1.44 ERA (4 ER, 25.0 IP)...allowed 1 HR in those 24 appearances and fanned 21 batters.

### 2016

- Split the season between Columbus (AAA), Arkansas (AA) and the AZL Indians (R), pitching to a combined 1-4 record with a 3.62 ERA (11 ER, 27.1 IP) and 28 SO against 5 BB in 23 games (2 starts).
- Signed by CLE as a minor league free agent on February 8.
- Began the season with Columbus (AAA) before being placed on the 7-day DL, pitching in 3 games (2 starts) for the AZL Indians on a rehab assignment.

### 2015

- Appeared in 5 games for WSH, giving up 0 runs in 5.0 innings of relief.
- Placed on the 15-day DL on April 15 with a torn right flexor tendon before being transferred to the 60-day DL on June 6 and missing the remainder of the season.

### 2014

- Went 4-5 with a 3.84 ERA (31 ER, 72.2 IP) in 49 games out of the bullpen for WSH.
- From 2012-2014, led all Nationals relievers in IP (242.2).

- Over 55 games with WSH he went 7-6 with a 2.76 ERA (25 ER, 81.2 IP).
- Ranked 3rd in the NL with a team-leading 81.2 relief IP...
   had the top ERA among relievers to pitch 80.0+ IP of relief.
- His 133 ground balls induced were 5th-most in the majors.



### 2012

- Spent the entire season with WSH after making the club out of spring training in a long relief role.
- Led the WSH bullpen with 6 wins...ranked among NL relievers in IP (2nd, 88.1 IP), wins (T-5th, 6) and SO (8th, 87).
- Had an ERA of 1.89 when working 2.0 innings-or-more... successfully stranded 22 of 27 inherited baserunners (81%)...recorded a 1.29 ERA in the months of September and October.
- Earned his 1st career save on Sept. 29 after pitching a scoreless 10th inning at STL.

### 2011

- Split the season between Syracuse (AAA) and WSH.
- Started the season in SYR and went 10-7 with a 4.75 ERA (75 ER, 142.0 IP) with 127 SO and 40 BB in 25 G (24 GS).
- Had 2 stints with WSH, June 4-14 and again on Sept. 2 through the end of the year...went 1-1 with a 0.87 ERA (1 ER, 10.1 IP) with 12 SO against 4 BB in 7 relief app...limited opposing big league batters to a .088 AVG (3-for-34).

### 2010

- Spilt the season between Syracuse (AAA) and WSH, compiling a 4-4 record with a 5.13 ERA (73 ER, 128.0 IP) in 19 app (all starts) in his sophomore season.
- Began the season in the WSH starting rotation for the 1st time in his career.
- After being optioned to SYR on June 7, pitched to a 2-0 record with a 2.25 ERA (5 ER, 20.0 IP) in 3 starts.
- Returned to the WSH starting rotation on June 29 and pitched 7.1 IP the next night vs. ATL to earn the win.
- Assigned to the bullpen on Aug. 8 and posted a 5.48 ERA in 16 relief appearances to finish out the season.

### 2009

 Split the season between Syracuse (AAA) and WSH, pitching to a 4-7 record with a 5.11 ERA (60 ER, 105.2 IP) in 19 games (all starts) during his ML debut campaign.

- Had a 4-2 record with a 1.80 ERA (8 ER, 40.0 IP) over 7 starts at SYR before his call up on May 20.
- His ML debut and 1st-career start came on May 21 vs. PIT... tossed 6.1 scoreless IP while retiring 19 of first 20 batters faced, but he received the no-decision.
- Earned his 1st ML win on June 18, tossing 6.1 innings scoreless innings in a 3-0 WSH win at NYY.
- Did not pitch after Aug. 29 and had surgery performed on September 6 to remove bone spurs.

### 2005-2008

• Split the **2008** season between Columbus (AAA), Harrisburg (AA) and Potomac (A), pitching to a 8-7 record with a 3.52 ERA (59 ER, 150.2 IP) over 30 G (23 starts)... named to the Carolina League Mid-Season All-Star team... earned Eastern League Pitcher of the Week honors on July 13 after going 2-0 with a 0.64 ERA over 2 starts...spent most of the **2007** season with POT, while also making one spot start for CLB...split the **2006** season between Savannah (A) and POT, pitching to a combined 6-11 record with a 4.04 ERA (64 ER, 142.2 IP) in 28 games (27 starts)... began his professional career in **2005** with Vermont (A) after being selected by WSH in the 12th-round of the First-Year Player Draft out of the University of Dayton.

### **PERSONAL**

- Son of Jeff and Connie. Married to Audrey, who hit a holein-one in January 2017 on their honeymoon. Craig captured the hole-in-one on video and it went viral, including being featured on The Today Show. Audrey has coached women's volleyball at the University of Maryland and the University of Dayton. The couple has a son, Chase Samuel Stammen and a daughter, Summitt.
- Was a 3-sport athlete at Versailles High School (OH).
   Pitched at the University of Dayton where he is the all-time strikeout leader. Earned his degree in entrepreneurship and business management. Was an Atlantic 10 Academic All-Conference selection.
- Enjoys golfing and his all-time favorite baseball player is Eric Davis. Enjoys listening to Zac Brown Band. Has been known to frequent Chipotle. His favorite TV show is Survivor and his favorite movies are Iron Man and Tin Cup. He is a fan of John Wooden's messages. Roots for the Cincinnati Bengals and the University of Notre Dame.

	CAREER TRANSACTIO	DNS	OPTIONS USED: 2/3
200	Signed by WSH as a 12th-roun	nd selection in the First-Year Player Draft, June 11	
201	Signed by CLE as a minor leag	gue free agent, February 8	
	Signed by SD as a minor leag	ue free agent, December 24	
201	Signed by SD as a Major Leag	ue free agent, January 6	
202	Signed by SD as a Major Leag	ue free agent, January 17	

2005    V.G.   A.S.S.S.S.S.S.S.S.S.S.S.S.S.S.S.S.S.S.S								CR	AIG	ST	AMI	MEN	CAF	REE	R PI	TCH	HIN	G								
2806	Season	Team	League	W	L	ERA	G	GS	CG	SHO	SV	IP	Н	R	ER	HR	НВ	BB	SO	WHIP	AVG	AB	WP	GIDP	TBF	NP-S
Pott	2005	VER	A(Short)	4	5	4.06	13	7	0	0	0	51.0	62	36	23	2	2	12	32	1.45	.297	209	3	4	225	181/179
Part	2006	SAV	A(Full)	6	9	3.58	21	21	0	0	0	113.0	110	55	45	10	2	29	93	1.23	.251	439	8	8	479	357/355
2007		POT	A(Adv)	0	2	5.76	7	6	0	0	0	29.2	34	20	19	5	1	7	16	1.38	.288	118	4	4	128	105/104
Pot		2 Teams	Minors	6	11	4.04	28	27	0	0	0	142.2	144	75	64	15	3	36	109	1.26	.259	557	12	12	607	462/459
Second   Part	2007	COL	AAA	0	-1	12.27	1	1	0	0	0	3.2	4	5	5	1	0	3	2	1.91	.267	15	0	0	18	72/37
2006		POT	A(Adv)	8	6	4.18	28	22	0	0	0	125.0	156	79	58	9	4	54	96	1.68	.311	501	16	15	566	465/437
Colimon   Coli		2 Teams	Minors	8	7	4.41	29	23	0	0	0	128.2	160	84	63	10	4	57	98	1.69	.310	516	16	15	584	537/474
Pot   Ajaday   4   2   22   21   5   9   0   0   1   681   59   24   17   6   1   7   62   10   22   26   2   6   29   20018   30   30   30   30   20   1   10   20   20   20   20   20	2008	HAR	AA	3	1	1.64	6	6	0	0	0	38.1	22	8	7	1	0	11	31	0.86	.171	129	0	4	144	102/102
2019 WSH MLB 4 7 5.51 93 92 73 93 93 93 93 94 95 94 95 94 95 94 95 94 95 94 95 94 95 94 95 94 95 94 95 94 95 94 95 94 95 94 95 95 95 94 95 95 95 94 95 95 95 94 95 95 95 95 95 94 95 95 95 95 95 95 95 95 95 95 95 95 95		COL	AAA	1	4	7.33	9	8	0	0	0	43.0	62	35	35	3	2	16	35	1.81	.354	175	4	4	198	690/438
2009		POT	A(Adv)	4	2	2.21	15	9	0	0	1	69.1	59	24	17	6	1	17	62	1.10	.227	260	2	6	279	200/199
Syr   MAA		3 Teams	Minors	8	7	3.52	30	23	0	0	1	150.2	143	67	59	10	3	44	128	1.24	.254	564	6	14	621	992/739
2010	2009	WSH	MLB	4	7	5.11	19	19	1	0	0	105.2	112	67	60	14	3	24	48	1.29	.271	414	7	4	448	1591/996
SYR AAA 2 0 0 225 3 3 3 1 1 1 0 0 200 18 5 5 5 2 1 0 3 10 10, 5 237 76 0 0 3 81 275171  2011 WSH MLB 1 1 0 0 27 7 0 0 0 0 0 1 0 10 3 1 1 0 0 0 0 4 12 0 68 088 34 1 1 1 38 1499  2012 WSH MLB 6 1 2.34 59 25 24 1 1 0 0 1420 18 5 75 18 1 40 0 0 4 12 088 088 34 1 1 1 38 1499  2013 WSH MLB 7 0 2.34 5 7 25 24 1 1 0 1 2 1420 18 3 1 1 0 0 0 4 1 12 0 88 088 34 1 1 1 38 1499  2013 WSH MLB 7 0 2 276 55 0 0 0 0 0 1 8 83 7 0 27 23 7 2 36 87 120 25 25 26 28 3 7 7 0 10 186/8  2014 WSH MLB 4 5 3 3.4 49 0 0 0 0 0 0 7 22 78 3 4 31 5 5 3 14 56 127 276 28 3 1 8 30 1280 18  2015 WSH MLB 4 5 3 3.4 49 0 0 0 0 0 0 7 22 78 3 4 31 5 5 3 14 56 127 276 28 3 1 8 30 1280 18  2016 AAA 0 0 3 5 554 10 0 0 0 0 0 1 1 83 1 70 0 0 1 0 1 0 1 0 1 0 1 0 1 0 1 0 1		SYR	AAA	4	2	1.80	7	7	0	0	0	40.0	33	10	8	4	0	8	14	1.03	.223	148	0	4	162	571/357
2011	2010	WSH	MLB	4	4	5.13	35	19	0	0	0	128.0	151	78	73	13	1	41	85	1.50	.297	509	3	16	562	2090/1280
2011		SYR	AAA	2	0	2.25	3	3	1	1	0	20.0	18	5	5	2	1	3	10	1.05	.237	76	0	3	81	275/175
SYR AAA 10 7 4 75 25 24 1 1 1 0 1420 163 80 75 18 1 40 127 143 287 568 6 14 16 16 228014  2012 WSH MLB 6 1 2 34 59 0 0 0 0 1 881 70 27 23 7 2 36 87 120 120 125 262 28 2 8 39 128018  2013 WSH MLB 7 6 2 76 5 5 0 0 0 0 0 72 2 78 30 25 4 2 2 77 79 129 262 28 2 8 39 128018  2014 WSH MLB 0 0 0 0 000 5 0 0 0 0 0 72 2 78 30 15 3 14 5 6 127 27 26 28 14 13 0 0 18577  2015 WSH MLB 0 0 0 0 000 5 0 0 0 0 0 0 12 2 78 30 15 3 14 5 6 127 27 26 14 13 0 0 1 18577  2016 AKR AA 0 0 1 0 70 79 10 0 0 0 0 111 9 2 0 1 1 0 0 0 3 3 3 14 5 6 127 27 26 14 13 0 0 0 17 65444  2016 AKR AA 0 0 1 0 0 3 5 54 10 0 0 0 0 111 9 2 0 1 1 0 0 0 0 0 0 13.0 16 8 8 2 0 0 0 0 0 8 13.3 10 1 0 1 18577  2017 SD MLB 2 3 348 60 0 0 0 0 0 0 0 2 21 0 0 0 3 13.0 16 8 29 28 12 2 28 74 120 229 27 2 12 29 10 10 10 10 12 12 12 12 12 12 12 12 12 12 12 12 12	2011	WSH	MLB	1	1	0.87	7	0	0	0	0	10.1	3	1	1	0	0	4	12	0.68	.088		1	1	38	149/94
2012					7				1	1				80	75		1						6	14		2280/144
2014 WSH MLB 4 5 3 .84 49 0 0 0 0 0 72.2 78 34 31 5 3 14 56 1.27 276 283 1 8 304 1136775  2015 WSH MLB 0 0 0 0.00 5 0 0 0 0 0 0 0 0 0 0 0 0 0	2012	WSH	MLB	6	1	2.34	59	0	0	0	1	88.1	70	27	23	7	2	36	87	1.20	.215	326	3	7	370	1386/869
2015	2013	WSH	MLB	7	6	2.76	55	0	0	0	0	81.2	78	30	25	4	2	27	79	1.29	.262	298	2	8	339	1280/806
2016 AKR AA 0 1 1 0.79 10 0 0 0 0 1111 9 2 2 1 1 1 0 0 3 9 1.06 .214 42 0 0 0 47 141/94  COL AAA 0 3 5.54 10 0 0 0 0 0 0 13.0 16 8 8 8 2 0 0 2 11 1.38 .302 53 0 0 0 57 185/12  IND ROK 1 0 6.00 3 2 2 0 0 0 0 0 21 1 3 0 0 0 0 0 13.0 16 8 8 8 2 0 0 0 8 13 3 .308 13 1 0 0 13 141/94  3 Teams Minors 1 4 3.62 23 2 0 0 0 0 0 21 1 0 3 0 0 0 0 0 8 1 13 3 0 5 2 8 124 .29 108 1 0 0 117 326/22  2017 SD MLB 2 3 3.14 60 0 0 0 0 0 0 0 0 0 0 0 0 0 0 0 0 0 0	2014	WSH	MLB	4	5	3.84	49	0	0	0	0	72.2	78	34	31	5	3	14	56	1.27	.276	283	1	8	304	1135/738
2016 AKR AA 0 1 1 0.79 10 0 0 0 0 1111 9 2 2 1 1 1 0 0 3 9 1.06 .214 42 0 0 0 47 141/94  COL AAA 0 3 5.54 10 0 0 0 0 0 0 13.0 16 8 8 8 2 0 0 2 11 1.38 .302 53 0 0 0 57 185/12  IND ROK 1 0 6.00 3 2 2 0 0 0 0 0 21 1 3 0 0 0 0 0 13.0 16 8 8 8 2 0 0 0 8 13 3 .308 13 1 0 0 13 141/94  3 Teams Minors 1 4 3.62 23 2 0 0 0 0 0 21 1 0 3 0 0 0 0 0 8 1 13 3 0 5 2 8 124 .29 108 1 0 0 117 326/22  2017 SD MLB 2 3 3.14 60 0 0 0 0 0 0 0 0 0 0 0 0 0 0 0 0 0 0	2015	WSH	MLB	0	0	0.00	5	0	0	0	0	4.0	2	0	0	0	0	3	3	1.25	.154	13	0	0	17	65/40
COL AAA 0 3 5.54 10 0 0 0 0 0 13.0 16 8 8 8 2 0 0 2 11 1.38 .302 53 0 0 0 57 185/12    IND ROK 1 0 6.00 3 2 0 0 0 0 0 3.0 4 2 2 0 0 0 0 0 8 1.33 .308 13 1 0 13 N/A/N.   3Teams Minors 1 4 3.62 23 2 0 0 0 0 0 8.01 68 29 28 11 3 0 0 5 28 1.24 .269 108 1 0 117 326/22  2017 SD MLB 2 3 3.44 60 0 0 0 0 0 0 0 79.0 65 25 24 3 3 17 88 1.24 .269 27 29 12 12 329 1285/8.  2018 SD MLB 8 3 2.73 73 0 0 0 0 0 0 79.0 65 25 24 3 3 17 88 11.0 22 29 27 2 12 329 1285/8.  2019 SD MLB 8 7 3.29 76 0 0 0 0 4 82.0 80 36 30 13 2 15 7 3 10 10 25/86  2020 SD MLB 4 2 553 24 0 0 0 0 0 0 24.0 27 16 15 2 2 4 3 10 12 29 278 97 0 3 10 5379  Career Multiple Minors 43 43 3.95 158 16 2 2 1 7021 752 369 308 64 14 20 55 64 1.36 .274 74 4 66 301 5624/44  EACH CARRELL STAN STAN STAN STAN STAN STAN STAN STAN					1		10	0	0	0				2	1	1	0						0	0		141/94
STEARMS   Minors   1		COL	AAA	0	3	5.54	10	0	0	0	0	13.0			8	2	0	2	11	1.38	.302		0	0	57	185/127
STEARN   MINORS   1		IND	ROK	1	0	6.00	3	2	0	0	0	3.0	4	2	2	0	0	0	8	1.33	.308	13	1	0	13	N/A/N/A
2018 SD MLB 8 3 2.73 73 0 0 0 0 79.0 65 25 24 3 3 17 88 1.04 .221 294 3 6 317 1167775 2019 SD MLB 8 7 3.29 76 0 0 0 0 4 82.0 80 36 30 13 2 15 73 1.16 .251 319 0 5 339 1251/81 2020 SD MLB 4 2 5.63 24 0 0 0 0 24.0 27 16 15 2 2 4 4 20 1.29 .278 97 0 3 105 377/24  Career Multiple MLB 48 39 3.69 462 38 1 0 5 756.0 734 343 310 73 20 213 625 1.25 .255 2884 22 70 3168 1177677  Career Multiple MInors 43 43 3.95 158 116 2 2 1 1 702.1 752 369 308 64 14 205 546 1.36 .274 2746 44 66 3013 5624/40  Career Multiple MInors 43 43 3.95 158 116 2 2 2 1 702.1 752 369 308 64 14 205 546 1.36 .274 2746 44 66 3013 5624/40  Career Multiple MINOR 48 48 39 3.69 462 38 1 0 0 0 0 2 2 1 702.1 752 369 308 64 14 205 546 1.36 .274 2746 44 66 3013 5624/40  Career Multiple MINOR 543 43 3.95 158 116 2 2 2 1 702.1 752 369 308 64 14 205 546 1.36 .274 2746 44 66 3013 5624/40  Career Multiple MINOR 543 43 3.95 158 116 2 2 2 1 702.1 752 369 308 64 14 205 546 1.36 .274 2746 44 66 3013 5624/40  Career Multiple MINOR 543 43 3.95 158 116 2 2 2 1 702.1 752 369 308 64 14 205 546 1.36 .274 2746 44 66 3013 5624/40  Career Multiple MINOR 543 43 3.95 158 116 2 2 2 1 702.1 752 369 308 64 14 205 546 1.36 .274 2746 44 66 3013 5624/40  Career Multiple MINOR 543 43 3.95 158 116 2 2 2 1 702.1 752 369 308 64 14 205 546 1.36 .274 2746 44 66 3013 5624/40  Career Multiple MINOR 543 43 3.95 158 116 2 2 2 1 702.1 752 369 308 64 14 205 546 1.36 .274 2746 44 66 3013 5624/40  Career Multiple MINOR 543 43 43 3.95 158 116 2 2 2 1 702.1 752 369 308 64 14 205 546 1.36 .274 2746 44 66 3013 5624/40  Career Multiple MINOR 543 43 43 3.95 158 116 2 2 2 1 702.1 752 369 308 64 14 205 546 1.36 .274 2746 44 66 3013 5624/40  Career Multiple MINOR 543 44 54 54 54 54 54 54 54 54 54 54 54 54		3 Teams	Minors	1	4	3.62	23	2	0	0	0	27.1	29	12	11	3	0	5	28	1.24	.269	108	1	0	117	326/221
2018 SD MLB 8 3 2.73 73 0 0 0 0 79.0 65 25 24 3 3 17 88 1.04 .221 294 3 6 317 1167775 2019 SD MLB 8 7 3.29 76 0 0 0 0 4 82.0 80 36 30 13 2 15 73 1.16 .251 319 0 5 339 1251/81 2020 SD MLB 4 2 5.63 24 0 0 0 0 24.0 27 16 15 2 2 4 4 20 1.29 .278 97 0 3 105 377/24  Career Multiple MLB 48 39 3.69 462 38 1 0 5 756.0 734 343 310 73 20 213 625 1.25 .255 2884 22 70 3168 1177677  Career Multiple MInors 43 43 3.95 158 116 2 2 1 1 702.1 752 369 308 64 14 205 546 1.36 .274 2746 44 66 3013 5624/40  Career Multiple MInors 43 43 3.95 158 116 2 2 2 1 702.1 752 369 308 64 14 205 546 1.36 .274 2746 44 66 3013 5624/40  Career Multiple MINOR 48 48 39 3.69 462 38 1 0 0 0 0 2 2 1 702.1 752 369 308 64 14 205 546 1.36 .274 2746 44 66 3013 5624/40  Career Multiple MINOR 543 43 3.95 158 116 2 2 2 1 702.1 752 369 308 64 14 205 546 1.36 .274 2746 44 66 3013 5624/40  Career Multiple MINOR 543 43 3.95 158 116 2 2 2 1 702.1 752 369 308 64 14 205 546 1.36 .274 2746 44 66 3013 5624/40  Career Multiple MINOR 543 43 3.95 158 116 2 2 2 1 702.1 752 369 308 64 14 205 546 1.36 .274 2746 44 66 3013 5624/40  Career Multiple MINOR 543 43 3.95 158 116 2 2 2 1 702.1 752 369 308 64 14 205 546 1.36 .274 2746 44 66 3013 5624/40  Career Multiple MINOR 543 43 3.95 158 116 2 2 2 1 702.1 752 369 308 64 14 205 546 1.36 .274 2746 44 66 3013 5624/40  Career Multiple MINOR 543 43 3.95 158 116 2 2 2 1 702.1 752 369 308 64 14 205 546 1.36 .274 2746 44 66 3013 5624/40  Career Multiple MINOR 543 43 43 3.95 158 116 2 2 2 1 702.1 752 369 308 64 14 205 546 1.36 .274 2746 44 66 3013 5624/40  Career Multiple MINOR 543 43 43 3.95 158 116 2 2 2 1 702.1 752 369 308 64 14 205 546 1.36 .274 2746 44 66 3013 5624/40  Career Multiple MINOR 543 44 54 54 54 54 54 54 54 54 54 54 54 54	2017	SD	MLB	2	3	3.14	60	0	0	0	0	80.1	68	29	28	12	2	28	74	1.20	.229	297	2	12	329	1285/823
2020 SD MLB 4 2 5.63 24 0 0 0 0 0 24.0 27 16 15 2 2 4 4 20 1.29 278 97 0 3 105 377/24 Career Multiple MLB 48 39 3.69 462 38 1 0 5 756.0 734 343 310 73 20 213 625 1.25 255 2884 22 70 3168 11776/74 Career Multiple Minors 43 43 43 3.95 158 116 2 2 1 1 702.1 752 369 308 64 14 205 546 1.36 .274 2746 44 66 3013 5624/40  ***WILD CARD***  ***WILD CARD***  ***WILD CARD***  ***Peason Team League W L ERA G GS CG SH0 SV IP H R ER HR HB BB SO WHIP AVG AB WP GIDP TBF NP-S 2020 SD MLB 0 0 0.00 2 1 0 0 0 2.25 10 0 0 0 2.2 1 0 0 0 0 2.25 10 0 0 0 0 0 0 0 0 0 0 0 0 0 0 0 0 0 0	2018	SD	MLB	8	3	2.73	73	0	0	0	0	79.0	65	25	24	3	3	17	88	1.04	.221	294	3	6	317	1167/793
Career Multiple MLB 48 39 3.69 462 38 1 0 5 756.0 734 343 310 73 20 213 625 1.25 .255 288 22 70 3168 11776/74  Career Multiple Minors 43 43 3.95 158 116 2 2 1 702.1 752 369 308 64 14 205 546 1.36 .274 2746 44 66 3013 5624/40  **WILD CARD**  **WILD CARD**  **WILD CARD**  **WILD CARD**  **WILD CARD**  **WILD CARD**  **PROMINE AND TO THE MILES**  **PROMINE AND THE	2019	SD	MLB	8	7	3.29	76	0	0	0	4	82.0	80	36	30	13	2	15	73	1.16	.251	319	0	5	339	1251/808
Career Multiple Minors 43 43 3.95 158 116 2 2 1 702.1 752 369 308 64 14 205 546 1.36 .274 2746 44 66 3013 5624.40  **WILD CARD**  **WILD CARD**  **Beason Team League W L ERA G GS CG SHO SV IP H R ER HR HB BB SO WHIP AVG AB WP GIDP TBF NP-S  **Beason Team League W L ERA G GS CG SHO SV IP H R ER HR HB BB SO WHIP AVG AB WP GIDP TBF NP-S  **Beason Team League W L ERA G GS CG SHO SV IP H R ER HR HB BB SO WHIP AVG AB WP GIDP TBF NP-S  **Beason Team League W L ERA G GS CG SHO SV IP H R ER HR HB BB SO WHIP AVG AB WP GIDP TBF NP-S  **Beason Team Multiple MILB O O 2.25 2 0 0 0 0 0 4.0 3 1 1 0 0 0 0 2 2 0.75 .231 13 0 0 0 13 50/30  **Beason Team Multiple MILB O O 7.00 8 0 0 0 0 0 0 0 0 0 0 0 0 1 0 0 0 1 0	2020	SD	MLB	4	2	5.63	24	0	0	0	0	24.0	27	16	15	2	2	4	20	1.29	.278	97	0	3	105	377/244
Figure   F	Career	Multiple	MLB	48	39	3.69	462	38	1	0	5	756.0	734	343	310	73	20	213	625	1.25	.255	2884	22	70	3168	11776/749
Team   League   W   L   ERA   G   GS   CG   SHO   SV   IP   H   R   ER   HR   HB   BB   SO   WHIP   AVG   AB   WP   GIDP   TBF   NP-S	Career	Multiple	Minors	43	43	3.95	158	116	2	2	1	702.1	752	369	308	64	14	205	546	1.36	.274	2746	44	66	3013	5624/405
Team   League   W   L   ERA   G   GS   CG   SHO   SV   IP   H   R   ER   HR   HB   BB   SO   WHIP   AVG   AB   WP   GIDP   TBF   NP-S		-																								
DIVISION SERIES   DIVISION S											1	NILD	CA	RD												
DIVISION SERIES	Season	Team	League	W	L	ERA	G	GS	CG	SH0	SV	IP		R	ER	HR	НВ	BB	S0	WHIP	AVG	AB	WP	GIDP	TBF	NP-S
Team League W L ERA G GS CG SHO SV IP H R ER HR HB BB SO WHIP AVG AB WP GIDP TBF NP-S  2012 WSH MLB O O 9.00 4 O O O O O 0 0 0 0 0 0 0 0 0 0 0 0 0	2020	SD	MLB	0	0	0.00	2	1	0	0	0	2.2	2	0	0	0	0	1	2	1.13	.200	10	0	0	11	47/31
Team League W L ERA G GS CG SHO SV IP H R ER HR HB BB SO WHIP AVG AB WP GIDP TBF NP-S  2012 WSH MLB O O 9.00 4 O O O O O 0 0 0 0 0 0 0 0 0 0 0 0 0																										
2012 WSH MLB 0 0 0 9.00 4 0 0 0 0 0 0 0 3.0 5 3 3 1 3 2 3 2.33 .357 14 0 0 0 21 76/44 2014 WSH MLB 0 0 0 2.25 2 0 0 0 0 0 4.0 3 1 1 0 0 0 0 2 0.75 .231 13 0 0 13 50/30 2020 SD MLB 0 0 13.50 2 0 0 0 0 0 2.0 3 3 3 3 0 0 1 2 2.00 .333 9 1 0 10 10 31/21 Career Multiple MLB 0 0 700 8 0 0 0 0 0 0 0 0 0 0 1 7 7 7 1 3 3 7 1.56 .306 36 1 0 0 4 157/91  **Eesson Team League W L ERA 6 GS CG SH0 SV IP H R ER HR HB BB SO WHIP AVG AB WP GIDP TBF NP-S 2012 WSH MLB 0 0 9.00 4 0 0 0 0 3.0 5 3 3 1 1 0 0 0 0 2 2.75 .231 13 0 0 0 13 50/30 2020 SD MLB 0 0 5.79 4 1 0 0 0 0 4.0 3 1 1 0 0 0 0 2 4 1.50 .663 19 1 0 0 1 3 50/30 2020 SD MLB 0 0 5.79 4 1 0 0 0 0 4.2 5 3 3 3 0 0 0 2 4 1.50 .663 19 1 0 2 1 78/52													_													
2014 WSH MLB 0 0 2.25 2 0 0 0 0 4.0 3 1 1 0 0 0 2 2.075 .231 13 0 0 13 50/3(2020 SD MLB 0 0 13.50 2 0 0 0 0 2.0 3 3 3 3 0 0 1 2 2.00 .333 9 1 0 10 10 31/2(2020 SD MLB 0 0 7.00 8 0 0 0 0 0 0 0 0 0 0 0 0 1 7 0 1 3 3 7 1.56 .306 36 1 0 44 157/9(2020 SD MLB 0 0 0 7.00 8 0 0 0 0 0 0 0 0 0 0 0 0 0 1 7 0 0 0 1 2 2.00 .333 9 1 0 0 10 31/2(2020 SD MLB 0 0 0 0 0 0 0 0 0 0 0 0 0 0 0 0 0 0 0	Season								•••		٠.								-							
2020 SD MLB 0 0 13.50 2 0 0 0 0 2.0 3 3 3 0 0 1 2 2.00 .333 9 1 0 10 10 31/21 Career Multiple MLB 0 0 7.00 8 0 0 0 0 0 0 0 0 0 0 0 0 1 7 0 1 3 3 7 1.56 .306 36 1 0 44 157/99 STEASON (COMBINED)  **Beason Team League W L ERA G GS CG SH0 SV IP H R ER HR HB BB SO WHIP AVG AB WP GIDP TBF NP-S 2012 WSH MLB 0 0 0 9.00 4 0 0 0 0 3.0 5 3 3 1 3 2 3 2.33 .357 14 0 0 0 21 76/44 2014 WSH MLB 0 0 0 2.25 2 0 0 0 0 0 4.0 3 1 1 0 0 0 0 2 2 4 1.50 .263 19 1 0 0 13 50/30 200 SD MLB 0 0 5.79 4 1 0 0 0 0 4.2 5 3 3 3 0 0 0 2 4 1.50 .263 19 1 0 2 1 78/52																										
Career Multiple MLB 0 0 7.00 8 0 0 0 9.0 11 7 7 1 3 3 7 1.56 .306 36 1 0 44 157/99																		0					0			
POSTSEASON (COMBINED)    Postseason   Team   League   W   L   ERA   G   GS   CG   SHO   SV   IP   H   R   ER   HR   HB   BB   SO   WHIP   AVG   AB   WP   GIDP   TBF   NP-S				_	_			_	_	_	_		_	_	_		_	1	_				1			
Season         Team         League         W         L         ERA         G         GS         CG         SHO         SV         IP         H         R         ER         HR         HB         BB         SO         WHIP AVG         AB         WP         GIDP         TBF         NP-S           2012         WSH         MLB         0         0         9.00         4         0         0         0         3.0         5         3         3         1         3         2         3         2.33         .357         14         0         0         21         76/44           2014         WSH         MLB         0         0         2.25         2         0         0         0         4.0         3         1         1         0         0         2         0.75         .231         13         0         0         13         50/30           2020         SD         MLB         0         0         5.79         4         1         0         0         4.2         5         3         3         0         0         2         4         1.50         .263         19         1         0         21	Career	Multiple	MLB	0	0	7.00	8	0	0	0	0	9.0	11	7	7	1	3	3	7	1.56	.306	36	1	0	44	157/95
Season         Team         League         W         L         ERA         G         GS         CG         SHO         SV         IP         H         R         ER         HR         HB         BB         SO         WHIP AVG         AB         WP         GIDP         TBF         NP-S           2012         WSH         MLB         0         0         9.00         4         0         0         0         3.0         5         3         3         1         3         2         3         2.33         .357         14         0         0         21         76/44           2014         WSH         MLB         0         0         2.25         2         0         0         0         4.0         3         1         1         0         0         2         0.75         .231         13         0         0         13         50/30           2020         SD         MLB         0         0         5.79         4         1         0         0         4.2         5         3         3         0         0         2         4         1.50         .263         19         1         0         21					_		_	_	Р	OST	SE	ASON	(C	OM	BIN	ED)	_	_								
2012 WSH MLB 0 0 9.00 4 0 0 0 0 3.0 5 3 3 1 3 2 3 2.33 .357 14 0 0 21 76/44 2014 WSH MLB 0 0 2.25 2 0 0 0 0 4.0 3 1 1 0 0 0 2 0.75 .231 13 0 0 13 50/30 2020 SD MLB 0 0 5.79 4 1 0 0 0 4.2 5 3 3 0 0 2 4 1.50 .263 19 1 0 21 78/52	Season	Team	League	W	L	ERA	G	GS			_			<u> </u>	4111	,	НВ	ВВ	SO	WHIP	AVG	AB	WP	GIDP	TBF	NP-S
2014 WSH MLB 0 0 2.25 2 0 0 0 0 4.0 3 1 1 0 0 0 2 0.75 .231 13 0 0 13 50/30 2020 SD MLB 0 0 5.79 4 1 0 0 0 4.2 5 3 3 0 0 2 4 1.50 .263 19 1 0 21 78/52				0	0	9.00	4	0	0	0	0	3.0	5	3	3	1		2				14				76/44
2020 SD MLB 0 0 5.79 4 1 0 0 0 4.2 5 3 3 0 0 2 4 1.50 .263 19 1 0 21 78/52					0		2	0	0	0				1		0	0		2	0.75		13	0	0		50/30
Career Multiple MLB 0 0 5.40 10 1 0 0 0 11.2 13 7 7 1 3 4 9 1.46 .283 46 1 0 5.5 20.4.72	2020	SD	MLB	0	0	5.79	4	1	0	0	0	4.2	5	3	3	0	0	2	4	1.50	.263	19	1	0	21	78/52
	Career	Multiple	MLB	0	0	5.40	10	1	0	0	0	11.2	13	7	7	1	3	4	9	1.46	.283	46	1	0	55	204/126



### MATT STRAHM



Height: 6-3

Bats: R Throws: L

Weight: 191 Throws

@MattStrahm

mattstrahm

**55** 

LEFT-HANDED PITCHER

Full Name Date of Birth

Current Residence
2021 Opening Day Age
MLB Service Time
MLB Debut

**How Obtained** 

Contract Status

Matthew Scott Strahm

November 12, 1991 in West Fargo, North Dakota

West Fargo, North Dakota

29

4.064

July 31, 2016 @ TEX (with KC)

Acquired from KC along with Travis Wood and Esteury Ruiz in exchange for Ryan Buchter, Trevor Cahill and Brandon Maurer on July 24, 2017

Signed through 2021

### **QUICK HITS**

ROGER DODGER Entered 2021 riding an 9.0 scorelessinning streak across 8 regular season outings vs. LAD from Aug. 3, 2019 to the end of 2020. He was the only ML reliever to post at least 7 scoreless outings vs. LAD over that stretch, allowing just 3 hits (100 AVG), striking out 8 and walking 1.

START VS. RELIEF Made 30 relief appearances in 2019, posting a 3-4 record with a 3.27 ERA (12 ER, 33.0 IP). Pitched to a 5.29 ERA (48 ER, 81.2 IP) in 16 starts.

YOU SHALL NOT PASS In 2019, posted a career-best 5 consecutive starts without allowing a BB from April 7-May 2. The last SD starter to go at least 5.0 innings with 0 BB in at least 4 straight outings was Greg Maddux in 2007 (8 straight walk-less appearances).

WHEN THE GOING GETS TOUGH His .053 opponent AVG with RISP/2 out in 2018 was the 2nd-lowest in the majors in such scenarios (min. 20 batters faced).

**16.1 STRONG** Posted the longest scoreless streak by a Royals' hurler in 2016, going 16.1 consecutive frames without a run.

### 2020 SEASON

- Posted scoreless appearances in 14 of his 19 outings, allowing 1 run 4 times and 2 runs just once (Sept. 5 @ OAK).
- Allowed 0 walks and 4 runs across his 1st 14 outings and 16.0 IP of the season (2.25 ERA, 179 AVG) from July 25-Aug 29.
- All 4 of his walks came in his final 5 outings...his 4.8 walk percentage ranked in the top 4% of the league.
- His 0.87 WHIP ranked T-15th among all ML relievers and 8th in the NL (min. 19 app).
- Placed on the 10-day IL (right knee inflammation) on Sept. 11 and was reinstated on Sept. 22
- Relied on 5 pitches: four seamer (29.9%), sinker (26.6%), curve (18.2%), slider (15.6%) and changeup (10.4%).
- The overall 86.3 average mph exit velocity from the opposition ranked in the 87th percentile.

### **ACCOLADES**

MiLB.com Organization All-Star (2015 and '16, KC)

South Atlantic League Mid-Season All-Star (2015, Lexington)

**POSTSEASON**: Made his Postseason debut with Wild Card outings vs. STL in Game 1 (0.2 IP, 1 H) and Game 2 (0.2 IP, 1 HR, ER, BB)...made 2 NLDS appearances vs. LAD in Game 1 (0.1 IP, 3 H, 2 R, 2 ER, 1 IBB) and Game 3 (0.2 IP, 2 H).

- Made his 2nd-career Opening Day roster (also, 2017 with KC) and set career highs in several categories, including wins (6), appearances (46), starts (16), innings pitched (114.2), hits (121), runs (61), earned runs (60), HR (22), SO (118) and losses (11).
- Made his 2019 debut on April 1 vs. ARI, starting the Padres 5th game of the season...gave up 5 runs (earned) on 8 hits and 3 BB with 2 SO in 2.2 IP...went on to make 15 straight starts from April 1-July 2 before moving to the bullpen.
- Tossed a career-high 8.0 innings on April 19 vs. CIN, allowing just 1 run (earned) on 2 hits with 5 SO...the 8.0 IP were the most by a Padres SP in 2019.
- Posted a career-best 5 consecutive starts without allowing a BB from April 7-May 2...the last SD starter to go at least 5.0 innings with 0 BB in at least 4 straight outings was Greg Maddux in 2007 when he did so in 8 straight appearances...was 1 of only 7 Padres starters to have made at least 4 straight starts of at least 5.0 innings while issuing zero BB...it had been done so on 9 occasions, with David Wells and Randy Jones accomplishing the feat twice.
- Pitched 6 quality starts through his first 15 outings of the season, which finished the season ranked 4th among Padres pitchers...from April 19-May 8, he became the 2nd SD starter to toss 4 straight quality outings in 2019 (also: Chris Paddack from April 18-May 6)...went 2-1 with a 2.82 ERA (12 ER, 38.1 IP) in quality starts.
- Struck out a career-high 10 on May 27 at NYY...was 1 of 4 SD pitchers to strike out 10-or-more batters (Dinelson Lamet did so 4 times).
- Missed time while on the 10-day Injured List with a left rib strain from June 5-12.

### MATT **STRAHM**

- His 22 HR allowed were the 3rd-most among the Padres pitching staff, behind Joey Lucchesi and Chris Paddack who each allowed 23 HR...gave up 19 HR as a starter but only gave up 3 HR as a reliever...gave up multiple HR in 7 consecutive starts from May 21-July 2, the longest streak by a ML pitcher in 2019...since 2007, Strahm is just 1 of 2 pitchers to allow multiple HR in 7 consecutive starts, joining Jason Jennings who did so from 2007-08.
- After starting the season with a 2-4 record with a 3.21 ERA (20 ER, 56.0 IP) through 10 starts, he went on to post a 1-3 record with a 10.65 ERA (28 ER, 23.2 IP) over his next 5 starts and was moved to the bullpen.
- Made his 1st relief appearance of the season on July 12 vs. ATL, giving up 1 ER on 2 hits in 1.0 IP...it was his first relief outing since Sept. 29, 2018 vs. ARI...went on to make 30 relief appearances in 2019, posting a 3-4 record with a 3.27 ERA (12 ER, 33.0 IP)...pitched to a 5.29 ERA (48 ER, 81.2 IP) in 16 starts.
- Over 14 games (1 start) from August 12-Sept. 13, he gave up just 1 ER in 15.0 IP (0.60 ERA) while limiting hitters to a .063 (1-for-16) clip with RISP...in 12 August appearances (1 start), he went 1-0 with a 1.93 ERA (3 ER, 14.0 IP) with 15 SO.
- Held opponents scoreless in 23 of his 30 relief outings and tossed more than 1.0 IP in 6 games.
- Recorded a 27.6% SO rate as a reliever as opposed to a 22.9% SO as a starter.
- His 6 wins finished T-5th among Padres pitchers with Cal Quantrill while his 11 losses were the most among the pitching staff and finished T-10th among NL pitchers.

### 2018

- In his first season in SD, made 41 appearances across 61.1 IP with 5 starts, 3 wins, 69 SO and a 0.98 WHIP.
- Opponents were 3-for-41 (.073 AVG) against him with RISP, the lowest mark in the majors (min. 45 batters faced).
- Among all NL pitchers who made at least 40 appearances, his 5.72 H/9 IP and opponent average (178) both ranked 6th and his 0.98 WHIP ranked tied for 7th.
- Began the season on the 10-day DL while recovering from surgery on his torn left patellar tendon.
- Made 9 rehab appearances (2 starts) with San Antonio (AA) and went 1-0 with a 2.51 ERA (4 ER, 14.1 IP) before being reinstated from the DL on May 7.
- Made his SD debut on May 7 vs. WSH and allowed a season-high 3 earned runs on 2 hits and a career-hightying 3 BB in 2.0 IP.
- Allowed just 6 ER in the remainder of the 1st half, posting a 2.34 ERA (9 ER, 34.2 IP) and a .171 opponent AVG in 19 G preceding the All-Star break.
- Relied on 4 pitches: four-seamer (58%), slider (15.3%), changeup (14.3%) and curve (12.3%).

### 2017

- Split the season between Omaha (AAA) and KC before undergoing surgery on his torn left patellar tendon... acquired by SD on July 24.
- Made his 1st-career Opening Day roster for KC and made 3 relief appearances before being optioned to OMA on April 11, where he allowed just 2 hits and 0 runs in 5.0 IP in 4 relief appearances.
- Recalled by KC on April 21 and tossed scoreless outings in 13 of his next 16 outings from April 21-June 5, going 1-0 with a 1.45 ERA (3 ER, 18.2 IP).
- Earned the win in his 1st-career start on June 14 at LAA, working 5.0 IP of 3-hit ball allowing 1 run (unearned) in KC's 7-2 victory.
- Sustained a torn patellar tendon in his left knee on July 1 vs. MIN...underwent surgery on July 7.
- Acquired by SD along with LHP Travis Wood and INF Esteury Ruiz from KC in exchange for LHP Ryan Buchter and RHPs Trevor Cahill and Brandon Maurer on July 24.

### 2016

- Made his ML debut on July 31 at TEX and made 21 relief app. during his rookie campaign for KC, owning a 1.23 ERA (3 ER, 22.0 IP)...made just 4 app. for Omaha (AAA).
- Had the longest scoreless streak by a Royals' hurler in 2016, going 16.1 consecutive frames without a run from August 2-September 10.
- During his scoreless streak, which spanned 12 app., held opponents to a .120 clip (6-for-50) and had 20 SO to 4 BB.
- Held opponents to a .173 AVG (13-for-75), the 7th-lowest among AL relievers (min. 80 batters faced).
- His 12.27 SO/ 9.0 IP (30 SO in 22.0 IP) ranked 10th in the AL (min. 20.0 IP) and 4th in Royals history.
- Earned his 1st Major League win on August 17 at DET.
- Entered the season rated as the Royals' No. 8 prospect by Baseball America.

### 2015

- Appeared in 14 games for Lexington (A) and 15 games for Wilmington (A), owning a 2.59 ERA (27 ER, 94.0 IP).
- Named an All-Star for the 1st time in his career, selected to the 2015 South Atlantic League game...did not participate due to his promotion to Wilmington on June 13.

- Went 1-0 with a 2.29 ERA (5 ER, 19.2 IP) for Idaho Falls (R)...appeared in 10 games (1 start).
- Returned from Tommy John surgery to make 10 appearances (1 start) for IDF (R)...recorded 27 SO in 19.2 IP.

### MATT **STRAHM**



### 2013

• Missed the season, suffering an elbow injury in the Spring.

### 2012

- In his 1st professional campaign, appeared in 19 G for Idaho Falls (R), going 1-3 with a 5.64 ERA (19 ER, 30.1 IP).
- Earned his 1st professional win on August 6 vs. IDF, tossing 4.0-scoreless IP of relief in IDF's 6-5 victory.

### **PERSONAL**

 Is the son of Tim and Linda. Matt has an older sister, Britta, and a younger brother, Benjamin, who currently plays baseball at Northeastern State University.

- Resides in West Fargo, N.D. in the offseason, with his wife, Megan and their daughter, Wren, who was born in October 2020. They also have two dogs, Lolly and Knox.
- Graduated from West Fargo High School (ND) in 2010.
- Attended Neosho County CC (KS) and graduated in 2012.
   Went 9-3 with a 1.48 ERA in 2 seasons and helped the team reach the NJCAA World Series in 2012.
- Bypassed an opportunity to play at Nebraska when he signed with the Royals (by scout Matt Price).
- Enjoys fishing and hunting and listening to Tim McGraw.
   Favorite movie is The Sandlot and TV show is How I Met Your Mother. His favorite baseball player is Darin Erstad.
- · Roots for his own fantasy football team.

							V	ΑT	T ST	RAI	HM C	ARI	EER	PIT	CHI	NG									
Season	Team	League	W	L	ERA	G	GS	CG	SHO	SV	IP	Н	R	ER	HR	НВ	BB	S0	WHIP	AVG	AB	WP	GIDP	TBF	NP-S
2012	IDF	ROK	1	3	5.64	19	0	0	0	0	30.1	34	29	19	1	4	17	42	1.68	.268	127	5	1	151	N/A/N/
2014	IDF	ROK	1	0	2.29	10	1	0	0	1	19.2	10	6	5	1	1	10	27	1.02	.149	67	1	1	79	N/A/N/
2015	LEX	A(Full)	2	1	2.08	14	0	0	0	4	26.0	12	7	6	1	2	12	38	0.92	.140	86	0	1	100	153/10
	WIL	A(Adv)	1	6	2.78	15	11	0	0	1	68.0	48	25	21	7	5	19	83	0.99	.194	247	5	2	275	953/64
	2 Teams	Minors	3	7	2.59	29	11	0	0	5	94.0	60	32	27	8	7	31	121	0.97	.180	333	5	3	375	1106/75
2016	KC	MLB	2	2	1.23	21	0	0	0	0	22.0	13	4	3	0	1	11	30	1.09	.173	75	1	3	88	433/25
	NWA	AA	3	8	3.43	22	18	0	0	0	102.1	102	47	39	14	6	23	107	1.22	.260	393	1	8	425	1633/107
2017	KC	MLB	2	5	5.45	24	3	0	0	0	34.2	30	22	21	6	3	22	37	1.50	.236	127	3	4	154	647/39
	OMA	AAA	0	0	0.00	4	0	0	0	0	5.0	2	0	0	0	0	0	7	0.40	.118	17	0	0	17	63/42
2018	SD	MLB	3	4	2.05	41	5	0	0	0	61.1	39	16	14	6	3	21	69	0.98	.178	219	2	2	245	998/66
	SA	AA	1	0	2.51	9	2	0	0	0	14.1	14	5	4	1	2	4	22	1.26	.259	54	1	1	61	255/174
2019	SD	MLB	6	11	4.71	46	16	0	0	0	114.2	121	61	60	22	7	22	118	1.25	.267	453	3	7	487	1789/124
2020	SD	MLB	0	1	2.61	19	0	0	0	0	20.2	14	6	6	3	5	4	15	0.87	.189	74	1	1	83	308/199
Career	Multiple	MLB	13	23	3.69	151	24	0	0	0	253.1	217	109	104	37	19	80	269	1.17	.229	948	10	17	1057	4175/276
Career	Multiple	Minors	9	18	3.18	93	32	0	0	6	265.2	222	119	94	25	20	85	326	1.16	.224	991	13	14	1108	3057/20
										V	NILD	CA	RD												
Season	Team	League	W	L	ERA	G	GS	CG	SHO	SV	IP	Н	R	ER	HR	НВ	BB	S0	WHIP	AVG	AB	WP	GIDP	TBF	NP-S
2020	SD	MLB	0	0	6.75	2	0	0	0	0	1.1	2	1	1	0	0	1	2	2.25	.333	6	0	0	7	38/28
										DIV	ISIO	N SI	ERII	ES											
Season	Team	League	W	L	ERA	G	GS	CG	SHO	SV	IP	Н	R	ER	HR	НВ	BB	SO	WHIP	AVG	AB	WP	GIDP	TBF	NP-S
2020	SD	MLB	0	0	18.00	2	0	0	0	0	1.0	5	2	2	0	0	1	0	6.00	.714	7	0	0	9	24/16
								P	OST	SE	ASOI	ı (C	OM	BIN	ED)										
Season	Team	League	W	L	ERA	G	GS	CG	SHO	SV	IP	Н	R	ER	HR	НВ	ВВ	SO	WHIP	AVG	AB	WP	GIDP	TBF	NP-S
2020	SD	MLB	0	0	11.57	4	0	0	0	0	2.1	7	3	3	0	0	2	2	3.86	.538	13	0	0	16	62/44

2020	SD	MLB	0	0	11.5/	4	0	0	0	0	2.1	/	3	3	0	0	2	2	3.86	.538	13	0	0	16	62/44
		CAREER	TRA	NS	ACTI	ONS	S														0	PTI	DNS	USI	ED: 1/3
2012		Signed by K	C as a	21st	-round	l sele	ectio	n in t	he Fi	rst-Ye	ear Pla	ayer I	Draft,	June	7										
2017		Acquired by July 24	SD fr	om k	(C alor	ıg wi	th Tra	avis \	Nood	l and	Esteu	ry Ru	iiz in	excha	ange	for F	Ryan	Buch	iter, Tr	evor (	Cahill	and	Bran	don M	aurer,



NON-ROSTER INVITEE

Height: 6-0

Weight: 211 Throws: R

Full Name Date of Birth **Current Residence** 2021 Opening Day Age **MLB Service Time How Obtained Contract Status**  Nicklaus Daniel Tanielu

September 4, 1992 in Huntsville, Alabama

Pullman, Washington

Signed as a minor league free agent on November 17, 2020

Signed through 2021

TAN-ih-loo

@TanieluN

nick\_tanielu

### **QUICK HITS**

 Owned a career .295 AVG (134-for-454) with 129 2B, 13 3B, 48 HR, 330 RBI and a .346 OBP in 534 games in the Astros minor league system from 2014-19.

### 2020 SEASON

· Spent the season at the Astros' alternate training site but did not appear on the active roster in 2020.

### 2019

- Spent the entire campaign at Round Rock (AAA), where he ranked T-2nd in the Pacific Coast League in 2B with 39...hit .295 with 19 HR, 84 RBI and an .880 OPS.
- Named PCL Player of the Week on June 9 following his 5-hit game on June 8...hit multiple homers on back-to-back days June 5-6.
- Posted multiple hits in 6 straight games from July 31-Aug. 7.
- Batted .327 with a .999 OPS (.386 OBP/.613 SLG) in 45 games following the All-Star Break.

### 2018

- After missing most of the 2017 season following knee surgery, he returned to game action in 2018 and combined to hit .288 (113-for-392) with 22 2B, 9 HR and 59 RBI in 105 games between Fresno (AAA) and Corpus Christi (AA)... made starts at 3B (72 g), 2B (15 g) and 1B (9 g).
- Began the season at CC, hitting .287 (33-for-115) in 29 games...promoted to FRE on May 17 and finished his season with the Grizzlies...combined to hit .288 (113-for-392) with 22 2B, 9 HR and 59 RBI in 105 games on the season...made starts at 3B (72 g), 2B (15 g) and 1B (9 g).
- Appeared in 9 games in Fresno's postseason run as the starting third baseman, hitting .382 (13-for-34) with two doubles, two home runs, five RBI and a 1.079 OPS.

### 2017

 Missed virtually all of the season while recovering from right knee injury...played in 2 games with the GCL Astros, going 2-for-5 with a 2B and an RBI.

### **ACCOLADES**

Pacific Coast League Player of the Week (June 9, 2019 - Round Rock)

MiLB Organization All-Star (2016, HOU)

Midwest League Mid-Season All-Star (2015, Quad Cities)

Midwest League Post-Season All-Star (2015, Quad Cities)

New York-Penn League Mid-Season All-Star (2014, Tri-City)

New York-Penn League All-Star Game Top Star (2014)

### 2016

- Hit .285 (145-for-508) with 24 2B, 3 3B, 11 HR, 76 RBI and a .327 OBP in 130 games between CC (95 g) and Class A Advanced Lancaster (35 g).
- · Named the Lancaster Player of the Month in April after hitting .301 (22-for-73) with 6 2B, 1 3B, 2 HR, 11 RBI, 2 steals and an .835 OPS in 19 games.

### 2015

- Spent the season at Quad Cities (A), batting .308 (129-for-419) with 27 2B, 70 RBI and a .354 OBP in 110 games.
- Earned Midwest League Mid-Season and Post-Season All-Star honors...also named Quad Cities Player of the Month for July.

### 2014

- Was a New York-Penn League Midseason All-Star after hitting .300 (70-for-233) with 16 2B and a .353 OBP in 62 games with Tri-City in his first professional season.
- · Named the Top Star of the New York-Penn League All-Star Game after going 3-for-3 with an RBI as the starting DH.

### **PERSONAL**

- · Lettered in baseball and football at Federal Way High School (WA)...was a four-time All- State selection and set school records for homers and RBI in his sophomore year.
- Attended Washington State University...hit .340 in 2014, receiving All-Pac-12 Conference Team honors.

### NICK TANIELU



						N	IICK	TAN	IELL	J CA	REE	R BA	Ш	NG									
Season	Team	League	AVG	G	AB	R	Н	2B	3B	HR	RBI	BB	S0	SB	CS	OBP	SLG	OPS	PA	НВР	SAC	SF	GIDE
2014	TRI	A(Short)	.300	62	233	29	70	16	2	3	40	16	48	2	1	.353	.425	.778	256	4	1	2	8
2015	QC	A(Full)	.308	110	419	55	129	27	4	6	70	30	65	2	8	.354	.434	.789	463	5	0	9	16
2016	LAN	A(Adv)	.372	35	137	23	51	9	2	4	29	7	22	5	1	.405	.555	.960	148	2	0	2	2
	CC	AA	.253	95	371	35	94	15	1	7	47	22	60	1	1	.298	.356	.654	403	3	2	3	9
2017	AST	ROK	.400	2	5	0	2	1	0	0	1	0	0	0	0	.500	.600	1.100	6	1	0	0	2
2018	CC	AA	.287	29	115	16	33	5	0	4	22	9	12	1	0	.336	.435	.771	125	0	0	1	5
	FRE	AAA	.289	76	277	40	80	17	1	5	37	19	38	2	2	.337	.412	.748	301	2	1	2	6
2019	RR	AAA	.295	125	454	71	134	39	3	19	84	44	86	2	3	.360	.520	.880	503	3	0	2	12
Career	Multiple	Minors	.295	534	2011	269	593	129	13	48	330	147	331	15	16	.346	.444	.789	2205	20	4	21	60

	CAREER TRANSACTIONS	OPTIONS USED: 0/3
2014	Signed by HOU as a 14th-round selection in the First-Year Player Draft, June 13	
2020	Signed by SD as a minor league free agent, November 17	



Weight: 203 Throws: R

fernando tatis21

@tatis ir

Full Name Date of Birth

Current Residence 2021 Opening Day Age

MLB Service Time MLB Debut

**How Obtained** 

**Contract Status** 

Fernando Gabriel Tatis Medina Jr.

January 2, 1999 in San Pedro De Macoris, Dominican Republic

San Pedro De Macoris, Dominican Republic

2.000

March 28, 2019 vs. SF (with SD)

Acquired from CWS along with Erik Johnson in exchange for James Shields and cash considerations on June 4, 2016

Signed through 2034

### **QUICK HITS**

BOOM, SIGNED On February 22, 2021, the Padres signed Tatis to a 14-year contract through the 2034 season, the longest contract in MLB history.

LESS SPACE ON THE MANTLE Tatis earned the following awards for his 2020 performance: NL Silver Slugger, All-MLB First Team, NL Player of the Month (July-August) and NL Player of the Week (Aug. 10).

WELCOME TO THE SHOW On Feb. 1, 2021, Sony's MLB® The Show™ 21 announced that Tatis would grace the cover of the video game, becoming the youngest player to do so and the 1st Padre (game debuted in '06).

MR. POPULAR Was ranked as having the 4th-most popular jersey in baseball after the 2020 season (based on jersey sales from MLBShop.com).

**TOPP HIM OFF** On Jan. 28, 2021, Topps announced that Tatis was Card No. 1 in 2021 Topps Series 1 Baseball. In the past 5 seasons, he joins Mike Trout (2020), Ronald Acuña Jr. (2019), Aaron Judge (2018) and Kris Bryant (2017) who have earned the honor.

THROUGH 143 G Entering 2021, Tatis was the only player who debuted in the Modern Era to have as many HR (39) and SB (27) within his 1st 143 career G...his .956 OPS was T-13th highest among all MLB players (since 1900) in their 1st 143 games (min. 500 ABs).

**CHECK THE LEADERBOARD** Finished 2020 ranking 2nd in the NL in HR (17) and R (50) and 4th in RBI (45).

POSTSEASON PLAY Played in all 6 Postseason games for the Padres in 2020, batting .318 (7-for-22).

HISTORY LESSON In the 2020 Postseason, homered in the 6th and 7th innings in Game 2 of the Wild Card Series vs. STL and Wil Myers homered in the 7th and 8th innings, which was the 2nd time in MLB history that teammates homered multiple times in the same Postseason game. The other time was 88 years ago exactly by NYY's Babe Ruth and Lou Gehrig on October 1, 1932 in Game 3 of World Series @ CHC, which was the fabled game in which Ruth called his shot in the 5th.

KEEP IT 100 Through his 1st 100 career games, he was the 1st player in ML history to have 30+ HR and 20+ SB.

**RE-WRITING THE RECORD BOOKS** On August 17, 2020 @ TEX, Tatis hit his 10th and 11th HR of 2020, becoming the fastest player in SD history (24 team G) to reach the double-digit HR mark.

### **ACCOLADES**

All MLB First Team (SS, 2020)

NL Silver Slugger Award (2020)

NL MVP Voting (2020, finished 4th)

NL Player of the Month (July-August, 2020)

NL Player of the Week (Aug. 10, 2020)

MLBPAA Padres Heart and Hustle Award (2019, SD)

Baseball America Major League All-Rookie Team (2019, SD)

Rookie of the Year Voting (2019, finished 3rd)

Futures Game Selection (2018, SD)

### 2020 SEASON

- Finished his sophomore season ranking 2nd in the NL in HR (17) and R (50), 4th in RBI (45) & SB (11), 5th in TB (128) & 6th in XBH (30)...his fWAR of 2.9 ranked 3rd in the NL behind just Mookie Betts (3.0) and Freddie Freeman (3.4).
- Led the Majors in average exit velocity (95.9 mph), hard hit % (62.2), and in balls hit 95+ MPH (102).
- Per Statcast, his 7 outs above average led all MLB shortstops and tied with COL's Nolan Arenado for the most of any infielder in 2020.
- After making 18 errors in 731.1 inn. in 2019 at SS, he made 3 errors in 473.1 inn. at SS in 2020...his 3 errors tied for the 2nd fewest of any NL SS who played 400.0+ inn. at SS (tied with MIL's Orlando Arcia, behind ATL's Dansby Swanson's 2).
- In his 1st 43 G of the season (until Sept. 7), Tatis hit .314 (53-for-169) with a .405 OBP, .663 SLG and 1.068 OPS (his OPS ranked 3rd in MLB in that span behind Ian Happ's 1.079 & Mike Trout's 1.071)...in his final 16 G, he hit .164 (9for-55) with 12B and 2 HR for a .533 OPS.
- His .937 OPS in 2020 ranked 3rd among all shortstops (behind Corey Seager's .943 OPS and Trea Turner's .982).
- On August 9 vs. ARI, played his 100th career game, after which he had 127 career hits, 30 HR, .320 AVG, .385 OBP, .625 SLG, 1,010 OPS, 71 RBI, 248 total bases, 54 XBH and 20 stolen bases...through his 1st 100 career G, he became the 1st SS in the Modern Era (since 1900) to hit 30+ HR and the 1st player in MLB history to hit 30+ HR and steal 20+ bases...became the 9th player in MLB history to hit 30+ HR in his 1st 100 G, joining Mark McGwire (37), Cody

### FERNANDO TATIS JR.





Bellinger (34), Pete Alonso (33), Gary Sanchez (33), Rudy York (33), Jose Abreu (31), Ryan Braun (30), and Aaron Judge (30)....among those who played their 1st 100 G as a Padre, Tatis had the most HR (30) and TB (248), the highest SLG (.625), and OPS (1.010), and ranked 2nd in AVG (.320, behind Gary Sheffield's .324) and hits (127, behind Steve Finley's 131)...among players 21-or-younger in their 1st 100 G, Tatis had the most HR, highest SLG, highest OPS, T-6th most hits and the 9th-highest AVG...his .625 SLG was 4th among all player's 1st 100 G: Rudy York (.640), Mark McGwire (.638), Ryan Braun (.628), and Tatis (.625).

- On Aug. 10, earned his 1st-career NL Player of the Week honor, becoming the 1st Padre winner since his Manuel Margot in July 2017 and the 1st SD infielder since Chase Headley in Aug. 2011...In 6 G, he hit .435 (10-for-23) with a 1.261 SLG and 1.741 OPS with 7 R, 6 HR and 9 RBI.
- On August 17, @ TEX, hit his 10th and 11th HR of 2020, became the fastest player in SD history (24 team games) to reach the double-digit HR mark...his 2nd home run was also his 1st-career grand slam, which came on a 3-0 count with 1 out in the top of the 8th with the bases loaded and the Padres leading 10-3...since detailed pitch data became available in 1988, there have been 16 instances of a homer being hit in a 3-0 count with a 6+ run lead...within the list are 25 All-Star appearances, 8 Silver Slugger Awards, 2 MVP Awards and 1 World Series MVP...before then, the last player to do so was Manny Machado on Aug. 17, 2018 @ SEA while with LAD (was its 2-year anniversary).
- On Aug. 17, became the youngest Padre to ever have a 7 RBI game, and since RBI started being tracked in 1920, was the 6th player in MLB history under the age of 22 to have a 7 RBI game, and was just the 3rd player to have 7 RBI and 2 HR in a game (joined SF's Orlando Cepeda on June 4, 1959 and CHC's Ron Santo on June 28, 1961).

- On August 19 vs. Texas, hit his MLB-leading 12th HR of the year, which were the most HRs by any 21-year-old in his team's 1st 26 games of a season in the Modern Era (since 1900)...Mel Ott was 2nd behind Tatis with 10 HR in 1929.
- On Sept. 2, was named NL Player of the Month for July-August, his 1st-career monthly award and the 1st Padre winner since Wil Myers in June 2016...over 37 games in July/Aug., Tatis slashed .313/.395/.660 with 38 R, 46 hits, 8 2B, 2 3B, 13 HR, 33 RBI and 7 SB.
- Hit 2 leadoff HRs in 2020...his 8 leadoff HR between 2019-20 rank 2nd in SD history behind Will Venable's 10 (2008-15).
- Had a 1.285 OPS with RISP, the 5th-best mark in MLB.
- His 5 opposite field home runs ranked T-2nd in the NL with Kyle Schwarber, behind Juan Soto's 6.
- Homered on Sept. 25 @ SF for the 1st time since Sept. 6
   @ OAK (span of 15 G)...went 458 ft, 2nd longest HR of his career (longest: 468 on July 20, 2019 @ CHC).
- After going hitless in 3 straight games for the 1st time in his career, he finished the season hitting safely in 6 of his last 7 games (.292, 7-for-24) with 1 double, 2 HR and 5 RBI.

**POSTSEASON**: Played in all 6 Postseason games for the Padres in 2020, batting .318 (7-for-22) with 2 2B, 2 HR, 5 RBI, 5 BB and 5 R.

 Both Tatis Jr. and Wil Myers hit their 1st and 2nd career Postseason home runs in Game 2 of the Wild Card Series vs. STL, and Manny Machado homered in the 6th, following Tatis' 1st HR...was the 2nd time in SD Postseason history in which they hit back-to-back HRs (Tony Gwynn and Greg Vaughn on Oct. 17, 1998 @ NYY).

## FERNANDO TATIS JR.

- Tatis Jr. homered in the 6th and 7th innings in Game 2 of the Wild Card Series vs. STL, and Wil Myers homered in the 7th and 8th innings, which was the 2nd time in MLB history that teammates homered multiple times in the same Postseason game...the other time was 88 years ago exactly by NYY's Babe Ruth and Lou Gehrig on October 1, 1932 in Game 3 of World Series @ CHC...was the fabled game in which Ruth called his shot in the 5th, with the game tied 4-4 and Charlie Root pitching.
- Became the youngest Padre to ever homer in a Postseason game (21 and 273 days old) and the 3rd-youngest player in MLB history to homer twice in a game, behind Carlos Correa (21 and 20 days old) on Oct. 12, 2015 and Andruw Jones (19 years and 180 days old) on Oct 20, 1996.
- His 5 RBI on Oct. 2 vs. STL (Game 2) tied with Steve Garvey for the most RBI in a Postseason game by a Padre (Garvey had 5 on Oct. 6, 1984 vs. CHC).
- Hit safely in 5 of the Padres' 6 playoff games, including a 4 game hitting streak to being his Postseason career (hit .400; 6-for-15)...was the 1st player in Padres history open his Postseason career with a 4-game hitting streak, and his 6 hits in that time were also the most by any Padre in their 1st 4 career Postseason games.
- In Game 2 of the NL Division Series vs. LAD, CF Cody Bellinger robbed Tatis of a 7th inning, go-ahead home run.

- Selected to the ML roster on Opening Day and was the 8th-youngest position player to start on Opening Day in the past 50 seasons...became the youngest Padre (20 years, 85 days old) to play on Opening Day and the youngest Padre to play in any game since Roberto Alomar (20 years, 77 days) in 1988.
- 31 different position players have started Opening Day at Tatis' age-or-younger in the Modern Era (since 1900)...in the previous 42 years, only 3 players younger than Tatis have started on Opening Day, 2 of whom are in the Hall of Fame (Adrian Beltre, Alan Trammell and Ken Griffey Jr.).
- The youngest player with 2 hits on Opening Day since Robin Young (1975) and the 1st 20-year old with an Opening Day hit since Bryce Harper & Manny Machado (2013).
- Poduced a 3.6 WAR in 84 games during his rookie campaign. Prior to 2019, in the 12 seasons since the Padres last postseason appearance (2006), Padres shortstops had combined for a 3.1 WAR (FanGraphs).
- Was 1 of 11 players in 2019 to play in at least 84 games and have a .969+ OPS...full list includes 7 2019 All-Stars: Tatis Jr., Christian Yelich, Mike Trout, George Springer, Anthony Rendon, Ketel Marte, Mitch Garver, Nelson Cruz, Alex Bregman, Cody Bellinger and Yordan Alvarez...he was the 4th player in baseball history to produce a .969+ OPS in at least 84 games played in a single season prior to turning 21, joining Alex Rodriguez, Ted Williams and Mel Ott in their age-20 seasons.
- Joined Nomar Garciaparra (1997) as the only rookie SS to

- record 20+ HR and 15+ SB in a season..his 22 HR were the most for any SS in ML history in a season before turning 21 (besting Alex Rodriguez's previous record of 21 HR in 1996 as a 20-year-old)...with 22 HR and 16 SB, he was the 6th player since 1960 to post 20 HR/15 SB before turning 21, joining Ronald Acuña Jr. (2018), Mike Trout (2012), Bryce Harper (2012), Rodriguez (1996) and Ken Griffey Jr. (1990).
- Among those who played more than 10 games for the Padres in 2019, led the team in AVG (.317), OBP (.379), SLG (.590), OPS (.969), wOBA (.417) and BABIP (.410)...despite playing just 84 games (11th-most on the club), he ranked 1st on the team in 3B (6), T-2 in SB (16), 3rd in hits (106) and runs created (74), 4th in runs scored (61), T-4 in HR (22), XBH (41) and RBI (53) and 7th in BB (30).
- Hit .526 (10-for-19) in the Padres 4-game series @ COL from June 13-16, tying with Manny Machado for the 3rdhighest clip in a 4-game set in all of 2019 (behind Charlie Blackmon's .625 AVG and Starlin Castro's .579).
- In SD's win on June 14 @ COL, the Padres faced a 6-run deficit in the 9th before mounting the greatest 9th inning comeback in team history, tying the game at 11-11...Tatis contributed a pair of hits in the inning, and later tripled in the 12th, scoring the eventual game-winning run...SD had never before overcome a deficit of 6+ runs in the 9th inn. (win or loss), and Tatis' 2nd hit in the inning off Wade Davis was 115.9 mph, the hardest hit ball of any Padre in 2019.
- Had his 1st-career multi-HR game on July 7 at Dodger Stadium...in doing so, he and his dad, Fernando Tatis Sr. became the 1st father/son duo to post multi-HR efforts at the same ballpark since Bobby and Barry Bonds in 1999 and then 2003 at Shea Stadium.
- Had team-long 14-game hit streak from July 26-Aug. 10.
- At the time of his last game on Aug. 13, led all ML rookies in OPS (.969) and SLG (.590)...2nd in OBP (.379), AVG (.317) and SB (16), and was among ML leaders in BABIP (2nd, .410), OPS (9th, .969), AVG (9th, .317) and SLG (9th, .590).
- Hit 4 leadoff HR's in an 11-day span and in back-to-back games on July 29-30 and August 7-8...finished the season with a franchise record 6 leadoff HRs, breaking Will Venable's record of 5 leadoff dingers in 2011.
- Missed 77 G across 2 separate stints on the IL...placed on the 10-day IL with a left hamstring strain on April 30 (retro: April 29) after stretching for a throw on a force play at 2B on April 28 @ WSH....had slashed .300/.360/.550 with 12 XBH (5 2B, 1 3B, 6 HR), 13 RBI, 8 BB, 6 SB and a .910 OPS in 27 games prior to the injury...reinstated from the IL on June 6 after missing 34 G.
- Slashed .325/.387/.607 with a .994 OPS in 57 G before landing on the 10-day IL on Aug. 16, sustaining a seasonending stress reaction in his lower back on August 13 vs. TB...transferred to the 60-day IL on Sept. 3.
- Entered his rookie season in 2019 rated as the No. 1 overall prospect by ESPN.com and No. 2 by Baseball America.

## FERNANDO TATIS JR.





### 2018

- Spent the entire campaign with San Antonio (AA), slashing .286/.355/.507 with 16 HR and 43 RBI...had season-ending surgery to repair a fractured left thumb in July.
- After slashing .177/.231/.333 with 4 2B, 3 HR and 10 RBI in his 24 games played in April, earned Texas League Player of the Month honors in May.
- On July 19, he fractured his left thumb sliding headfirst into second base on a steal attempt...at the time of his seasonending injury, his 77 runs scored led the TL and ranked 2nd across the minors.
- Earned TL Mid and Post-Season All-Star honors and named an MiLB.com Organizational All-Star for SD.
- Selected to the World Team roster representing the Dominican Republic for his 1st All-Star Futures Game appearance on July 15 at Nationals Park...hit a 107.1 MPH single to left field on a 102.3 MPH fastball off CIN prospect RHP Hunter Greene...stole second after his next at-bat.
- Following the season, played for Estrellas Orientales in his hometown of San Pedro de Marcois in the Dominican Winter League...led the club to their 1st championship in more than half a century, slashing .263/.379/.488 with 3 home HR in the reg. season...hit 3 HR in the playoffs and earned MVP honors in the playoffs.

### 2017

- Spent the majority of the season with Fort Wayne (A) and became the 1st 18-year-old in Midwest League history to post a 20-20 season (21 HR, 29 SB).
- His 21 HR set a FW record and he led the MWL in BB (75) and OBP (.390).

- Earned MWL Mid-Season All-Star honors...twice named MWL Player of the Week (May 15-21 and June 26-July 2).
- Named Minor League and Low Class-A All-Star by Baseball America, Organizational All-Star for SD by MiLB. com and Minor League Player of the Year by the Padres.
- Promoted to San Antonio (AA) on August 21 and was the youngest player in the Texas League by season's end.
- Following the season, drafted 1st overall in the Dominican Republic Winter League Draft by Estrellas Orientales.
- Named best power hitter by Baseball America after the season...entered 2018 rated as the No. 3 prospect by ESPN. com, No. 8 by MLB.com and No. 9 by Baseball America.

### 2016

 Made his professional debut with the AZL Padres (R) and hit .273 (48-for-176) in 43 games before also hitting .273 (12-for-44) in 12 games for Tri-City (A).

### **PERSONAL**

- Son of Maria and Fernando Tatis Sr. His dad is a former 11-year MLB veteran infielder, widely known for hitting 2 grand slams in 1 inning on April 23, 1999 @ LAD (with STL) off Chan Ho Park.
- Has 3 brothers, Joshua, Elijiah and Daniel, and 1 sister, Maria. Elijiah is currently in the White Sox organization.
- · Goes by the nickname "El Niño."

# FERNANDO TATIS JR.

FERNANDO TATIS JR. CAREER BATTING																							
Season	Team	League	AVG	G	AB	R	Н	2B	3B	HR	RBI	BB	S0	SB	CS	OBP	SLG	OPS	PA	HBP	SAC	SF	GIDP
2016	PAD	ROK	.273	43	176	35	48	13	1	4	20	10	44	14	2	.312	.426	.738	188	0	1	0	3
	TRI	A(Short)	.273	12	44	4	12	4	2	0	5	3	13	1	1	.306	.455	.761	49	0	0	2	1
	2 Teams	Minors	.273	55	220	39	60	17	3	4	25	13	57	15	3	.311	.432	.742	237	0	1	2	4
2017	SA	AA	.255	14	55	6	14	1	0	1	6	2	17	3	0	.281	.327	.608	57	0	0	0	0
	FW	A(Full)	.281	117	431	78	121	26	7	21	69	75	124	29	15	.390	.520	.910	518	6	0	6	6
	2 Teams	Minors	.278	131	486	84	135	27	7	22	75	77	141	32	15	.379	.498	.877	575	6	0	6	6
2018	SA	AA	.286	88	353	77	101	22	4	16	43	33	109	16	5	.355	.507	.862	394	6	0	2	8
2019	SD	MLB	.317	84	334	61	106	13	6	22	53	30	110	16	6	.379	.590	.969	372	5	0	3	4
	AMA	AA	.400	2	5	2	2	0	0	0	0	3	1	1	0	.625	.400	1.025	8	0	0	0	0
2020	SD	MLB	.277	59	224	50	62	11	2	17	45	27	61	11	3	.366	.571	.937	257	5	0	1	6
Career	Multiple	MLB	.301	143	558	111	168	24	8	39	98	57	171	27	9	.374	.582	.956	629	10	0	4	10
Career	Multiple	Minors	.280	276	1064	202	298	66	14	42	143	126	308	64	23	.360	.487	.847	1214	12	1	10	18
									WII	LD C	ARD												
Season	Team	League	AVG	G	AB	R	Н	2B	3B	HR	RBI	BB	S0	SB	CS	OBP	SLG	OPS	PA	НВР	SAC	SF	GIDP
2020	SD	MLB	.455	3	11	5	5	1	0	2	5	3	3	0	0	.571	1.091	1.662	14	0	0	0	0
								D	IVIS	ON	SER	ES											
Season	Team	League	AVG	G	AB	R	Н	2B	3B	HR	RBI	BB	SO	SB	CS	OBP	SLG	OPS	PA	НВР	SAC	SF	GIDP
2020	SD	MLB	.182	3	11	0	2	1	0	0	0	2	4	1	1	.308	.273	.580	13	0	0	0	0
							PO	STS	EAS	ONL	CON	IBIN	ED)										
Season	Team	League	AVG	G	AB	R	Н	2B	3B	HR	RBI	ВВ	SO	SB	CS	OBP	SLG	OPS	PA	HBP	SAC	SF	GIDP
2020	SD	MLB	.318	6	22	5	7	2	0	2	5	5	7	1	1	.444	.682	1.126	27	0	0	0	0

	CAREER TRANSACTIONS	OPTIONS USED: 0/3
2015	Signed by CWS as an international free agent, July 2	
2016	Acquired by SD from CWS along with Erik Johnson in exchange for James Shields and cash consideration	ons, June 4
2021	Signed by SD to a 14-year contract through the 2034 season, February 22	





### MASON THOMPSON



Height: 6-6 Weight: 229 Bats: R Throws: R

RIGHT-HAND

**PITCHER** 

Full Name
Date of Birth
Current Residence
2021 Opening Day Age
MLB Service Time
How Obtained

**Contract Status** 

Mason Lane Thompson

February 20, 1998 in Round Rock, Texas

Round Rock, Texas

23

0.000

Signed as a third-round selection in the 2016 First-Year Player Draft on June 20, 2016

Signed through 2021

### mason\_thompson22@MasonThompson22

#### QUICK HITS

- Had his contract selected during this past offseason and was added to the 40-man roster.
- Was born and still resides in Central Texas, the same region as fellow right-hander Chris Paddack.
- His fastball ran up to 98 mph during the 2020 fall instructional league.

#### 2020 SEASON

 Did not appear in the Padres' 60-man player pool during the regular season.

#### 2019

- Was limited to just 22.1 IP (7.66 ERA) for Lake Elsinore (A) due to a combacker off his leg.
- Tossed 5.0 total IP and allowed 3 runs across 3 outings (2 starts) for the Arizona League Rookie-Level Padres.
- His start of 5.0 innings on April 18, his 3rd start of the season, was his only start of the campaign longer than 4.0 IP (his debut on April 6)

#### 2018

 Posted career highs across the board for Fort Wayne (A) with 6 wins, 93.0 IP, 97 strikeouts, a .255 opponent clip across 22 appearances (20 starts).

- Made 10 starts of at least 5.0 innings and allowed 3 earned runs-or-fewer in each of those outings with a 5-3 record.
- On the season, allowed 3 earned runs-or-fewer in 17 of his 20 starts.
- Tossed a career-high 6.0 scoreless innings in his 5th start of the campaign on May 1 vs. Beloit.
- Limited hitters to a .238 AVG with RISP, but 17 of his 37 walks came in those scenarios.
- Missed time on the 7-day IL from July 20-August 13 due to a right triceps strain.

#### 2016-17

- Tossed just 27.0 innings (4.67 ERA) for FW in 2017 due to a stint on the injured list from July 28 to September 26.
- Made his profesisonal debut in 2016 with the AZL Padres (R), posting a 2.25 ERA (3 ER, 12.0 IP) across 5 starts.

#### **PERSONAL**

- Was drafted in the 3rd round by the Padres in the 2016 First-Year Player Draft out of Round Rock High School (TEX) despite throwing just one inning his senior year.
- Said Padres minor league pitching coordinator Eric Junge (pronounced: Young): "He's been a prospect his whole life and he's just been frustrated with all the nicks and annoying injuries, even going back to his junior year when he blew out in high school. I think there's a lot of untapped potential. I think he's ready to put all that in his rearview mirror"

	MASON THOMPSON CAREER PITCHING																								
Season	Team	League	W	L	ERA	G	GS	CG	SHO	SV	IP	Н	R	ER	HR	НВ	BB	S0	WHIP	AVG	AB	WP	GIDP	TBF	NP-S
2016	PAD	ROK	0	0	2.25	5	5	0	0	0	12.0	8	3	3	0	2	5	12	1.08	.186	43	2	0	50	N/A/N/A
2017	FW	A(Full)	2	4	4.67	7	7	0	0	0	27.0	23	17	14	2	1	12	28	1.30	.237	97	2	0	115	474/290
2018	FW	A(Full)	6	8	4.94	22	20	0	0	0	93.0	95	61	51	8	8	37	97	1.42	.255	373	9	5	425	1635/1008
2019	SD1	ROK	0	0	0.00	1	0	0	0	0	1.0	0	0	0	0	0	0	0	0.00	.000	3	0	0	3	3-Mar
	SD2	ROK	0	0	6.75	2	2	0	0	0	4.0	6	4	3	1	0	3	3	2.25	.353	17	0	1	20	39/24
	LE	A(Adv)	0	5	7.66	7	6	0	0	0	22.1	22	21	19	3	3	19	22	1.84	.253	87	2	1	109	432/253
	2 Teams		0	0	5.40	3	2	0	0	0	5.0	6	4	3	1	0	3	3	1.80	.300	20	0	1	23	42/27
Career	Multiple	Minors	8	17	5.08	44	40	0	0	0	159.1	154	106	90	14	14	76	162	1.44	.248	620	15	7	722	2583/1578

#### **CAREER TRANSACTIONS**

OPTIONS USED: 0/3



Height: 6-8

Weight: 255 Throws: R **RIGHT-HANDED PITCHER** 

Full Name Date of Birth **Current Residence** 2021 Opening Day Age **MLB Service Time How Obtained** 

**Contract Status** 

Dauris Valdez Mercedes

October 22, 1995 in Bani, Dominican Republic Bani, Dominican Republic

Signed as an international free agent on February 12, 2016

Signed through 2021

#### dow-REESE daurivaldez22

#### **OUICK HITS**

- Measuring in at 6 foot 8 inches, Valdez is the tallest player in the Padres farm system.
- Features a fastball in the 98-101 MPH range.

### 2020 SEASON

 Received his 1st career invite to Major League Spring Training, making 3 relief appearances (6.00 ERA)...was not a part of the Padres 60-man player pool at the alternate training site during the regular season.

#### 2019

- Spent the entire season in Amarillo (AA), posting a 2-0 record with a 4.23 ERA (26 ER, 55.1 IP) and 68 SO against 28 BB in 43 appearances as a reliver.
- Had a record of 2-0 at home with a 2.22 ERA (7 ER, 28.1 IP) in 21 appearances compared to a 6.33 ERA (19 ER, 27.0 IP) in 22 outings on the road.
- From July 28 to August 25, allowed only 1 R in 10 appearances posting a 0.71 ERA with 18 SO and a .098 opponent AVG in 12.2 IP over the stretch.
- Posted a 1.91 ERA (6 ER, 28.1 IP) after the Texas League All-Star break, limiting opposing batters to a 192 AVG during the second half compared to a 6.67 ERA (20 ER, 27.0 IP) and .282 AVG during the 1st half.

 Pitched in 3 games during the postseason to help Amarillo claim the TL Championship...posted a 3.86 ERA (1 ER, 2.1 IP) with 4 SO during the TL Semifinals against Midland.

#### 2018

- Spent the entire season at Lake Elsinore (A), going 1-4 with a 4.39 ERA across 48 appearances and setting career highs in app. (48), saves (13), SO (76) and SO/9 (12.8).
- · Limited opposing batters to a .186 AVG at home versus a .272 AVG on the road.
- Earned the 1st save of his professional career on May 12 against the Modesto Nuts after striking out 2 in 1.0 inning of work to secure the Storm's 4-1 win.
- Went on to convert 13 of his 15 save opportunities.
- Tossed 1.1 IP for San Antonio (AA) in the postseason allowing 0 runs, 1 hit, 2 SO and 1 BB over 2 appearances.
- Following the season, appeared in 10 games for the Peoria Javelinas of the Arizona Fall League and posted a 1-0 record with a 4.50 ERA (5 ER, 10.0 IP) with 15 SO against 4 BB and 2 saves.

#### 2016-2017

- Made his professional debut in 2016 with the DSL Padres (R), going 4-3 with a 3.51 ERA (22 ER, 56.1 IP), 56 SO to only 14 BB while limiting hitters to a .238 AVG in 14 games (9 starts)...split the 2017 season between Tri-City (A) and Fort Wayne (A), posting a combined 1-2 record with a 3.67 ERA (14 ER, 34.1 IP), 45 SO and only 12 BB with a .213 opponent AVG in 17 games (3 starts).

							DA	<b>NUR</b>	IS V	ALI	DEZ (	CAR	EEF	R PI	TCH	ING	ì								
Season	Team	League	W	L	ERA	G	GS	CG	SHO	SV	IP	Н	R	ER	HR	НВ	BB	S0	WHIP	AVG	AB	WP	GIDP	TBF	NP-S
2016	DSL PAD	ROK	4	3	3.51	14	9	0	0	0	56.1	50	29	22	1	6	14	56	1.14	.238	210	11	6	234	N/A/N/A
2017	FW	A(Full)	0	1	2.38	7	0	0	0	0	11.1	7	3	3	0	0	7	14	1.24	.171	41	3	0	48	194/119
	TRI	A(Short)	1	1	4.30	10	3	0	0	0	23.0	20	12	11	3	1	5	31	1.09	.233	86	6	2	93	311/197
	2 Teams	Minors	1	2	3.67	17	3	0	0	0	34.1	27	15	14	3	1	12	45	1.14	.213	127	9	2	141	505/316
2018	LE	A(Adv)	1	4	4.39	48	0	0	0	13	53.1	46	32	26	4	3	29	76	1.41	.224	205	17	2	237	931/559
2019	AMA	AA	2	0	4.23	43	0	0	0	1	55.1	51	33	26	11	1	28	68	1.43	.238	214	17	3	247	1024/628
Career	Multiple	Minors	8	9	3.97	122	12	0	0	14	199.1	174	109	88	19	11	83	245	1.29	.230	756	54	13	859	2460/1503

#### **CAREER TRANSACTIONS**

**OPTIONS USED: 0/3** 

2016 Signed by SD as an international free agent, February 12



### RYAN WEATHERS



Height: 6-2 Weight: 222 Bats: R Throws: L

y

@RyanDWeathers25

ryanweathers25

40
LEFT-HANDED
PITCHER

Full Name
Date of Birth
Current Residence
2021 Opening Day Age
MLB Service Time
MLB Debut
How Obtained
Contract Status

Ryan David Weathers

December 17, 1999 in Loretto, Tennessee

Loretto, Tennessee

21

0.000

October 6, 2020 @ LAD (with SD, NLDS G1)

Signed as a 1st-round selection (7th overall) in the 2018 First-Year Player Draft

Signed through 2021

#### **QUICK HITS**

- The 7th overall pick in 2018, who hadn't pitched above A ball, made his ML debut in Game 1 of the NLDS vs. LAD on October 6, 2020 (1.1 IP, 2 BB, SO).
- At 20 years and 294 days old, he became the 1st Padre to ever make their ML debut in the Postseason, the 5th player in ML history to debut in the Postseason and the 2nd-youngest to ever debut in the Postseason (KC's Adalberto Mondesi, 20.095 in '15).
- Is the son of 19-season MLB veteran and 1996 NYY's World Series Champion, David Weathers.
- The Gatorade Tennessee Baseball High School Player of the Year went 10-0 with a 0.09 ERA and 148 strikeouts in 76.0 innings as a senior in 2018.
- Won a gold medal with Team USA at the 2017 U-18 World Cup in Canada, posting two scoreless outings.

#### 2020 SEASON

 Spent the campaign at the club's alternate training site before being added to the Padres' NLDS roster due to injuries to Mike Clevinger and Dinelson Lamet.

**POSTSEASON:** Made his ML debut in Game 1 of the NLDS vs. LAD on Oct. 6...did not allow a hit across 1.1 scoreless IP (2 BB, SO)...was the 3rd ML player to debut in the 2020 Postseason (MIN Alex Kirilloff on Sept. 30 and TB Shane McClanahan on Oct. 5) and the 2nd pitcher in MLB history to debut in the Postseason (MCclanahan).

#### **ACCOLADES**

Midwest League Post-Season All-Star (2019, Fort Wayne)

#### 2019

- Made 22 starts for Fort Wayne in '19, striking out 22.8% of opposing batters while walking just 4.6%, en route to a 3.84 ERA and 3.17 FIP.
- Allowed 2 earned runs-or-fewer in each of his 1st 7 starts, posting a 1.78 ERA (6 ER, 30.1 IP) from April 4-May 26.
- His ERA never got above 3.84, the mark he finished the campaign at after 5 straight starts of 3 earned runs-orfewer to close out the season.

#### 2018

 Began his 1st professional season with the Rookie-Level AZL Padres 2, making 4 starts (3.86 ERA, .211 opp, AVG) before a promotion to FW (3.00 ERA in 3 starts).

#### **PERSONAL**

On the morning of G1 of the NLDS, was taking his scheduled COVID-19 test next to A.J. Preller. How did he find out about he was going to be making his ML debut?: "He asked me which pile I usually get my COVID test from. I was like, 'I just grab one, I don't think they really care.' He told me to grab one out of the big league pile."

							RY	AN	WEA	lΤΗ	ERS	CAF	REE	R PI	TCH	HINC	G								
Season	Team	League	W	L	ERA	G	GS	CG	SH0	SV	IP	Н	R	ER	HR	НВ	BB	SO	WHIP	AVG	AB	WP	GIDP	TBF	NP-S
2018	FW	A(Full)	0	1	3.00	3	3	0	0	0	9.0	11	8	3	0	0	1	9	1.33	.282	39	0	1	41	157/105
	SD2	ROK	0	2	3.86	4	4	0	0	0	9.1	8	8	4	2	1	3	9	1.18	.211	38	1	0	42	N/A/N/A
	2 Teams	Minors	0	3	3.44	7	7	0	0	0	18.1	19	16	7	2	1	4	18	1.25	.247	77	1	1	83	157/105
2019	FW	A(Full)	3	7	3.84	22	22	0	0	0	96.0	101	45	41	6	7	18	90	1.24	.275	367	4	11	395	1446/979
Career	Multiple	Minors	3	10	3.78	29	29	0	0	0	114.1	120	61	48	8	8	22	108	1.24	.270	444	5	12	478	1603/1084

1											DIVI	ISIO	N SI	RH	ES											
	Season	Team	League	W	L	ERA	G	GS	CG	SHO	SV	IP	Н	R	ER	HR	НВ	BB	S0	WHIP	AVG	AB	WP	GIDP	TBF	NP-S
	2020	SD	MLB	0	0	0.00	1	0	0	0	0	1.1	0	0	0	0	0	2	1	1.50	.000	4	0	0	6	30/16

#### CAREER TRANSACTIONS

**OPTIONS USED: 0/3** 



# LIAMS

Height: 5-11

Weight: 190

Throws: R



@twillyflash

freetwilly

**RIGHT-HANDED PITCHER** 

Full Name Date of Birth **Current Residence MLB Service Time** 

2021 Opening Day Age MI R Debut How Ohtained Contract Status Taylor Grant Williams

July 21, 1991 in Vancouver, Washington

Phoenix, Arizona

September 6, 2017 @ CIN (with MIL)

Acquired by SD from SEA in exchange for a PTBNL (Matt Brash) on August 31, 2020 Signed through 2021

#### **QUICK HITS**

- Acquired by SD from SEA in the club's 6th and final trade during the 2020 Trade Deadline.
- Converted all 6 of his save opportunities in '20 for the Mariners prior to being acquired by the Friars.

#### 2020 SEASON

- Began the Spring in Brewers' Major League camp before being claimed off waivers from SEA on February 21.
- · Made his 2nd consecutive Opening Day roster.
- · Was scoreless in 11 of his 14 outings with SEA.
- · His penultimate appearance for SEA came at SD, allowing a season-high 5 runs during the Padres' 7-run, 7th inning 10-7 comeback victory in Game 1 of the Aug. 27 doubleheader.
- · Acquired by SD from SEA in exchange for a PTBNL (Matt Brash) on Aug. 30.
- Recalled from SD's alternate training site on 3 occassions and made his only appearance for the Friars on Sept. 28 vs. COL (1 IP. 2 H, ER, SO).
- Did not appear on the club's Wild Card or NLDS rosters.

#### 2019

- Went 1-1 with a 9.82 ERA in 10 relief appearances with Milwaukee...made his 1st-career Opening Day roster and had 5 stints with the big league team.
- Retired 5 of 10 first batters faced (50.0%).
- Tossed a career-high 4.0 innings on May 4 vs. NYM, allowing 1 run on 3 hits (0 BB, 3 SO) to earn his only win of the season in the 4-3, 18-inning victory.
- Went 3-3 with a 2.83 ERA and 6 saves in 46 relief appearances at Triple-A San Antonio.

#### 2018

- Went 1-3 with a 4.25 ERA in 56 relief app. with MIL
- Had 3 stints with the team (April 8-Aug.3, Aug. 14-29 and Sept. 9-end)...Opponents batted .260...had 57 SO in 53.0 IP.

#### **ACCOLADES**

Midwest League Mid-Season All-Star (2014, Wisconsin)

Midwest League Pitcher of the Week (August 4, 2014, Wisconsin)

Baseball America Low Class A All-Star (2014, Wisconsin)

- Retired 38 of 56 first batters faced (67.9%) and stranded 9 of 12 inherited runners (75.0%).
- Was on the 10-day DL from Aug. 4-13 with right elbow soreness.
- · Earned his 1st ML win on Sept. 25 @ STL.
- Appeared in 2 games at Triple-A Colorado Springs (0-0, 4.50 ERA, 1 save).
- Was not on the NLDS or NLCS rosters.

#### 2017

- Had a 3.09 ERA in 22 app. (14 GS) with Biloxi (AA)...held opponents to a .243 AVG with 57 strikeouts in 46.2 IP.
- Was 0-2 with a 3.48 ERA as a starter (13 ER, 33.2 IP) and 0-0 with a 2.08 ERA in relief (3 ER, 13 IP).
- · His last 7 outings came in relief after making 14 of his first 15 appearances as a starter.
- Was recalled by MIL on Sept. 1 and went 0-0 with a 1.93 ERA in 5 relief appearances...made his ML debut on Sept. 6 at CIN (0.2 IP).

#### 2013-16

- Missed the 2016 season after undergoing Tommy John surgery.....was added to the 40-man roster on November 18.
- Entered **2015** as the 8th-best prospect in the organization according to Baseball America...did not pitch after undergoing Tommy John surgery on his right elbow on Aug. 11 (performed by Dr. William Raasch).
- In 2014, went 9-3 with a 2.72 ERA in 27 games (17 starts) between Wisconsin (A) and Brevard County (A)...earned Midwest League All-Star honors and was named Brewers Minor League Co-Pitcher of the Month for June after going 4-0 with a 1.57 ERA and 1 save in 5 app. (4 ER, 23.0 IP).
- Went 3-1 with a 4.25 ERA in 12 app. (6 starts) during his first professional season in 2013 at Helena (R).

# TAYLOR WILLIAMS



#### **PERSONAL**

- · Wife's name is Ariana.
- Graduated from Camas (WA) High School, where he also played tennis.
- Began his collegiate career at Washington State University

in 2011.

- Attended Mount Hood Community College in Gresham, Oregon, where he was named 2012 Northwest Athletic Association of Community Colleges South Division Player of the Year.
- Transferred to Kent State University, where he was a First Team All-Mid- American Conference selection as a junior

	TAYLOR WILLIAMS CAREER PITCHING																								
Season	Team	League	W	L	ERA	G	GS	CG	SH0	SV	IP	Н	R	ER	HR	НВ	BB	S0	WHIP	AVG	AB	WP	GIDP	TBF	NP-S
2013	HEL	ROK	3	1	4.25	12	6	0	0	0	42.1	42	22	20	5	2	17	42	1.39	.258	163	9	2	183	N/A/N/A
2014	WIS	A(Full)	8	1	2.36	22	12	1	0	4	107.0	78	34	28	4	6	23	112	0.94	.201	389	8	3	425	872/581
	BRV	A(Adv)	1	2	4.26	5	5	1	0	0	25.1	29	14	12	4	1	5	25	1.34	.290	100	2	0	108	N/A/N/A
	2 Teams	Minors	9	3	2.72	27	17	2	0	4	132.1	107	48	40	8	7	28	137	1.02	.219	489	10	3	533	872/581
2017	MIL	MLB	0	0	1.93	5	0	0	0	0	4.2	4	1	1	0	0	2	4	1.29	.222	18	0	0	20	78/49
	BLX	AA	0	2	3.09	22	14	0	0	0	46.2	42	22	16	2	1	21	57	1.35	.243	173	7	4	199	827/507
2018	MIL	MLB	1	3	4.25	56	0	0	0	0	53.0	53	28	25	6	1	25	57	1.47	.260	204	4	3	236	940/586
	COS	AAA	0	0	4.50	2	0	0	0	1	2.0	2	1	1	0	0	1	2	1.50	.250	8	0	0	9	37/21
2019	MIL	MLB	1	1	9.82	10	0	0	0	0	14.2	22	17	16	1	2	7	15	1.98	.344	64	1	1	73	267/166
	SA	AAA	3	3	2.83	46	0	0	0	6	54.0	40	24	17	8	4	21	57	1.13	.204	196	2	6	225	834/539
2020	SEA	MLB	1	1	5.93	14	0	0	0	6	13.2	12	9	9	1	3	7	19	1.39	.231	52	6	1	62	250/148
	SD	MLB	0	0	9.00	1	0	0	0	0	1.0	2	1	1	0	0	0	1	2.00	.400	5	0	0	5	22/14
	2 Teams	MLB	1	1	6.14	15	0	0	0	6	14.2	14	10	10	1	3	7	20	1.43	.246	57	6	1	67	272/162
Career	Multiple	MLB	3	5	5.38	86	0	0	0	6	87.0	93	56	52	8	6	41	96	1.54	.271	343	11	5	396	1557/963
Career	Multiple	Minors	15	9	3.05	109	37	2	0	11	277.1	233	117	94	23	14	88	295	1.16	.226	1029	28	15	1149	2570/1648

	CAREER TRANSACTIONS	OPTIONS USED: 4/4
2013	Signed by MIL as a fourth-round selection in the First-Year Player Draft, June 10	
2020	Claimed off waivers by SEA from MIL, February 21	
	Acquired by SD from SEA for a PTBNL (Matt Brash), August 31	



N-ROSTER INVITEE

Height: 6-4 Bats: R

@Swilson2436

swilson2436

Weight: 213

Throws: R

RIGHT-HANDED

PITCHER

Full Name Date of Birth **Current Residence** 2021 Opening Day Age MLB Service Time **How Obtained Contract Status** 

Steven Christopher Wilson

August 24, 1994 in Littleton, Colorado

Littleton, Colorado

Signed as an eighth-round selection in the 2018 First-Year Player Draft on June 14, 2018 Signed through 2021

#### **QUICK HITS**

- 2019 marked his 1st full professional campaign. Led Lake Elsinore (A) pitchers with a 0.93 ERA (min. 6 appearances) and posted a 4.11 ERA and .206 opponent AVG with El Paso (AAA).
- Attended Santa Clara University (CA) and underwent Tommy John surgery in 2017. In his final year for the Broncos, he was named an All-West Coast Conference Honorable Mention and to the WCC All-Academic Team, leading the team with a 3.07 ERA and 58 strikeouts in 44.0 IP.

- · Received an invite to Major League Spring Training and made 2 scoreless relief appearances.
- · Was not a part of the Padres 60-man player pool during the regular season.

#### 2020 SEASON

#### 2019

- Split his 1st full professional campaign between El Paso (AAA) and Lake Elsinore (A), owning a 2.67 ERA (19 ER, 64.0 IP) in 42 appearances (all in relief).
- Began the season with LE, where he made 17 relief app. from April 6-June 16, posting a 0.93 ERA (3 ER, 29.0 IP), a .183 opponent clip (19-for-104) and .227 opp. OBP.
- While with the Storm, had 43 SO with 4 BB for a 13.3 SO/9.
- Bypassed the Double-A level and was promoted to ELP on June 17...made his ELP debut on June 18 and proceeded to make 25 app. out of the bullpen to finish the season.

- Did not allow a single earned run in both May and June, tossing 22.2 IP in that time and making 13 app. with 9 hits and 1 unearned run allowed.
- ELP went 14-11 in games in which he appeared, and he owned a 4.11 ERA (16 ER, 35.0 IP), owning a .206 opp. AVG.
- With ELP, had 42 SO and 10.8 SO/9...fanned at least 1 batter in 23 of his 25 app. and fanned multiple 13 times.
- · With RISP, Single-A opponents hit .038 against him (1-for-26) and Triple-A opponents hit .220.

#### 2018

- Split the year between Tri-City (A) and Lake Elsinore (A). appearing in just 5 G for a 7.88 ERA (7 ER, 8.0 IP).
- Made his professional debut with TRL making 3 app, from June 18-July 4 for a 1.80 ERA in 5.0 IP and a .235 opp. AVG.
- In just 2 games with LE, worked a total of 3.0 IP and allowed 3 ER and 4 hits in both app.

#### **PERSONAL**

- Son of Robert and Debra, Robert is an NCAA umpire. Steven has five siblings: Michael Roan, Brandon Wilson, Greg Schar, Nick Schar and Spencer Schar.
- · Graduated from Dakota Ridge High School in Littleton, Col. in 2012. Named League MVP, First-Team All-Conference, Academic All-State and Athlete of the Year as a senior.
- Attended Santa Clara University (CA) and underwent Tommy John surgery in 2017.

							ST	EVI	EN W	/ILS	SON	CAR	EE	R PI	TCH	IINC	ì								
Season	Team	League	W	L	ERA	G	GS	CG	SHO	SV	IP	Н	R	ER	HR	НВ	BB	S0	WHIP	AVG	AB	WP	GIDP	TBF	NP-S
2018	LE	A(Adv)	0	0	18.00	2	0	0	0	0	3.0	8	6	6	2	0	3	3	3.67	.471	17	1	0	21	84/45
	TRI	A(Short)	1	0	1.80	3	0	0	0	0	5.0	4	2	1	0	0	1	6	1.00	.235	17	1	0	19	76/49
	2 Teams	Minors	1	0	7.88	5	0	0	0	0	8.0	12	8	7	2	0	4	9	2.00	.353	34	2	0	40	160/94
2019	LE	A(Adv)	2	0	0.93	17	0	0	0	0	29.0	19	3	3	2	2	4	43	0.79	.184	103	2	1	110	405/258
	ELP	AAA	1	3	4.11	25	0	0	0	0	35.0	26	19	16	5	0	22	42	1.37	.213	122	2	4	148	588/357
	2 Teams	Minors	3	3	2.67	42	0	0	0	0	64.0	45	22	19	7	2	26	85	1.11	.200	225	4	5	258	993/615
Career	Multiple	Minors	4	3	3.25	47	0	0	0	0	72.0	57	30	26	9	2	30	94	1.21	.220	259	6	5	298	1153/709

CAREER TRANSACTIONS

**OPTIONS USED: 0/3** 

2018



### TREY **WINGENTER**



Height: 6-7

Bats: R

Weight: 236 Throws: R

@treywing16treywing\_16

58
RIGHT-HANDED
PITCHER

Full Name
Date of Birth
Current Residence
2021 Opening Day Age
MLB Service Time
MLB Debut
How Obtained

**Contract Status** 

Anthony James Wingenter

April 15, 1994 in Huntsville, Alabama

Madison, Alabama

20

August 7, 2018 @ MIL (with SD)

Signed as a 17th-round selection in the 2015 First-Year Player Draft on June 16, 2015

Signed through 2021

#### **QUICK HITS**

- His 36.2% swing and miss rate finished the 2019 season as the highest on the Friars pitching staff and his 6.00 H/9 rate finished 1st among active pitchers on the club.
- Made his ML debut on August 7, 2018 at MIL, recording the final 3 outs of SD's 11-5 win and retiring each of the 3 batters he faced.

#### **2020 SEASON**

 Was held out of action in SD's Major League Spring Training with right shoulder inflammation...shut down with iritation in his elbow in summer camp and ultimately underwent Tommy John surgery in mid-July.

#### 2019

- Made his 1st-career Opening Day roster and spent the majority of the season with SD, ranking 2nd in the SD bullpen in opponent AVG (187) and holds (16) and 3rd in appearances (51)
- Earned his 1st-career save in his 7th outing of the season on April 11 at ARI.
- Owned a career-best 6.1-innings scoreless streak from April 20-30 during which hitters went 1-for-19 (.053) with 2 BB and 8 SO.
- Missed 13 games while on the 10-Day Injured List with a right shoulder strain from May 5 (retro: May 4) to May 18.
- Recorded his 1st ML decision (a loss) on June 11 at SF after giving up 3 ER on 2 hits and 2 BB in 1.0 IP...recorded a losing decision in 2 consecutive appearances from July 14-18...earned his 1st-career ML win on July 6 at LAD after pitching 1.1-scoreless innings.
- Optioned to El Paso (AAA) on July 21 where he tossed 3.1-scoreless innings across 3 relief appearances before being recalled on July 31...was optioned for the 2nd time in 2019 on August 29 to Amarillo (AA) before being recalled again on Sept. 8.
- Prior to the All-Star break, he posted a 3.44 ERA while holding opponents scoreless in 25 of his 34 games... posted a 10.06 ERA while holding opponents scoreless in just 10 of his 17 games after the ASG.
- Made his 1st professional start on August 28 vs. LAD after

#### **ACCOLADES**

MiLB.com Organization All-Star (2017, SD)

Texas League Mid-Season All-Star (2017, San Antonio)

Texas League Post-Season All-Star (2017, San Antonio)

68 ML relief outings and 143 MiLB outings...gave up 3 runs (earned) off 1 hit and 2 BB in 1.1 IP with 2 SO.

- Posted a 3.08 ERA with 38 SO and a .157 opponent AVG over 26 games on the road, while he pitched to a 8.39 ERA with 34 SO and a .215 AVG over 25 games at home.
- In 10 games vs. the NL Central, he posted a 1.54 ERA (2 ER, 11.2 IP) with a .083 opponent AVG and 17 SO against 7 BB.
- Lefties hit .140 while righties hit .236...4 of the 5 HR he allowed came off RHB.
- Opponents hit .141 off his slider with 46 of his 72 SO, posting a 41.8 SO% and a 46.9 whiff % off this pitch.
- His 36.2% swing and miss rate finished the season as the highest on the pitching staff and his 6.00 H/9 rate finished 1st among active pitchers on the club.

#### 2018

- Spent the majority of the season with EL Paso (AAA) before making his ML debut with SD on August 7...made 22 appearances out of the SD bullpen.
- Posted a 3.45 ERA (17 ER, 44.1 IP) and ranked 2nd among ELP relievers in appearances (40) and SO (53), 3rd in saves (4) and 4th in IP (44.1).
- Was scoreless in 15 of his final 16 outings with ELP, converting all 6 of his save opportunities while posting a 1.06 ERA (2 ER, 17.0 IP) with a .155 opponent AVG before earning his 1st big league call up on August 5.
- Made his ML debut on August 7 at MIL, recording the final 3 outs of SD's 11-5 win and retiring each of the 3 batters he faced.
- Struck out each of the 3 batters he faced on September 12 at SEA...his 3 strikeouts were part of a franchise-best 9 consecutive strikeouts among relievers, along with Jose Castillo, Robert Stock and Craig Stammen.
- Allowed 2 runs on just 1 occasion, 1 run 6 times and no runs 15 times.

### TREY **WINGENTER**

 Limited lefties to a .152 AVG (5-for-33) and righties to a .229 clip (8-for-35).

#### 2017

- Spent the entire regular season with San Antonio (AA), earning several league honors throughout the year...led the Texas League in saves after converting 20 of his 26 opportunities and ranked 2nd in games finished (37).
- Named an MiLB.com Organizational All-Star for San Diego as well as a TL Mid and Post-Season All-Star.
- Limited right-handed hitters to a .194 AVG while lefties hit just .192 against him.
- Received the 1st postseason action of his career, tossing a scoreless 9th inning to earn the save in the Missions' 4-3 Game 2 victory to even the series against 3-time defending champion Midland...blew the save in the club's 6-3 Game 4 loss, allowing 2 earned runs without recording an out.
- Promoted to ELP for their postseason run, tossing 3.0 scoreless IP over 3 appearances.

#### 2015-2016

• Split the 2016 season between Fort Wayne (A), Lake Elsinore (A) and SA, pitching to a combined 3-1 record and a 1.70 ERA (11 ER, 58.1 IP) with 65 SO against 20 BB over 39 relief appearances...split his first professional season in 2015 between the AZL Padres (R) and Tri-City (A), posting a combined 1-2 record with a 7.23 ERA (15 ER, 18.2 IP) over 12 relief appearances.

#### **PERSONAL**

- Son of Tony and Rhonda. Has one sister, Kathryn. 1 of his grandfathers served in the US Army.
- Attended Auburn University (AL) where he struck out 22 batters in 24.1 IP during his sophomore year (2014).
- Graduated from Bob Jones High School (AL) where he threw 5 shutouts and 3 no-hitters. Named 2012 Huntsville Pitcher of the Year and 2012 ASWA All-State 6A First Team Pitcher.
- Has a dog named Lucy. His favorite TV show is Westworld.
   His favorite movie is Pulp Fiction, and is a fan of all Samuel
   L. Jackson movies. Roots for the Carolina Panthers and enjoys listening to Pearl Jam.


							T	REY	W	NGE	NT	ER (	CAR	EEF	R PI	TCH	HING	ì								
SEASON	TEAM	W	L	ERA	G	GS	CG	SHO	SV	IP	Н	R	ER	HR	НВ	BB	IBB	S0	WHIP	AVG	AB	WP	BK	GIDP	TBF	NP-S
2015	PAD (R)	1	1	2.79	6	0	0	0	0	9.2	10	7	3	0	1	3	0	5	1.34	.250	40	4	0	1	44	N/A - N/A
	TRI (A)	0	1	12.00	6	0	0	0	0	9.0	14	12	12	0	0	4	0	11	2.00	.350	40	0	0	1	44	N/A - N/A
2016	SA (AA)	0	0	0.00	1	0	0	0	1	3.0	0	0	0	0	0	1	0	5	0.33	.000	9	1	0	0	10	46 - 29
	LE (A)	2	1	2.03	30	0	0	0	4	44.1	36	10	10	0	3	17	0	46	1.20	.229	157	2	0	5	178	698 - 434
	FW (A)	1	0	0.82	8	0	0	0	4	11.0	6	3	1	0	1	2	0	14	0.73	.162	37	1	1	1	41	164 - 113
2017	SA (AA)	2	1	2.45	49	0	0	0	20	47.2	33	16	13	6	2	19	0	64	1.09	.193	171	6	0	4	194	825 - 514
2018	SD	0	0	3.79	22	0	0	0	0	19.0	13	8	8	3	1	11	0	27	1.26	.191	68	1	0	0	81	322 - 209
	ELP (AAA)	3	3	3.45	40	0	0	0	4	44.1	29	19	17	4	6	24	0	53	1.20	.186	156	4	0	4	187	755 - 460
2019	SD	1	3	5.65	51	1	0	0	1	51.0	34	32	32	5	5	28	0	72	1.22	.187	182	4	0	3	218	906 - 573
	AMA (AA)	0	1	54.00	1	0	0	0	0-	0.2	2	4	4	1	1	1	0	1	4.50	.500	4	0	0	0	6	27 - 16
	ELP (AAA)	0	0	0.00	3	0	0	0	1	3.1	1	0	0	0	0	0	0	7	0.30	.091	11	0	0	0	11	47 - 32
MLB Totals		1	3	5.14	73	1	0	0	1	70.0	47	40	40	8	6	39	0	99	1.23	.188	250	5	0	3	299	1,228 - 782
Minors Totals		9	8	3.12	144	0	0	0	34	173.0	131	71	60	11	14	71	0	206	1.17	.210	625	18	1	16	715	2,562 - 1,598

#### **CAREER TRANSACTIONS**

**OPTIONS USED: 1/3** 

Signed by SD as a 17th-round selection in the First-Year Player Draft, June 16

2015



# LIVE LOOK-INS AND ANALYSIS ON MLB TONIGHT

LIVE GAMES EVERY WEEK









#### PADRES HALL OF FAME PRESENTED BY SONY

During the Padres' 30th anniversary season in 1999, the ball club established the San Diego Padres Hall of Fame. The Padres set guidelines on how to first nominate then add players to their Hall of Fame using a two-stage process. Fourteen of the 15 current members of Padres Hall of Fame were inducted using those selection guidelines.

The lone exception was National Baseball Hall of Fame member and native San Diegan Ted Williams. A graduate of Hoover High and a member of the original 1936 minor league Padres of the Pacific Coast League, Williams was inducted into the Padres Hall of Fame at the discretion of club management in 2016.

The Padres Hall of Fame presented by Sony opened at Petco Park on July 1, 2016, showcasing the history of the San Diego Padres and baseball in San Diego.



### **NATE COLBERT**

INDUCTED 1999

Nate Colbert emerged as the first bona fide star to wear a Padres uniform, becoming one of the game's premier power hitters of the early 1970s. The first baseman made three All-Star appearances (1971-73) as a Padres player and led the team in home runs the first five years of its existence.

Colbert's greatest achievement was on August 1, 1972, when he hit five home runs and drove in 13 runs in a doubleheader in Atlanta. The RBI total established a record that has since been tied by St. Louis' Mark Whiten (September 7, 1993 at CIN), and the five home runs tied Stan Musial's Major League record in 1954. To this day, Colbert's 163 home runs are the most in Padres history, while his .469 SLG ranks fifth on the club's all-time list.



#### **RANDY JONES**

INDUCTED 1999

Randy Jones was the first Padres pitcher to win the Cy Young award, and he earned tremendous popularity among Padres fans, a relationship that remains strong to this day. The left-handed starter claimed the Cy Young award in 1976 after going 22-14 with a 2.74 ERA and 25 complete games, and he remains the club leader in IP (1766.0), starts (253), complete games (71) and shutouts (18).

The southpaw established a unique rapport with Padres fans, who gave him a standing ovation as he approached the mound for every start. An All-Star in 1975 and 1976, Jones remains an active ambassador for the Padres in the community, making dozens of annual appearances.



#### **RAY KROC**

INDUCTED 1999

Ray Kroc purchased the Padres franchise on January 25, 1974, when the club was packed and prepared to move to Washington, D.C. An entrepreneur who created the McDonald's fast-food empire, Kroc ensured that the Padres would remain in San Diego.

He oversaw the club's rise from a perennial loser in the standings to a viable franchise that would eventually win the National League pennant in 1984. After attendance only reached a season-high of at 644,272 before he purchased the club, the Padres drew more than one million fans every year (except the strike-shortened 1981 season). Kroc passed away in January 1984 and would not see his team reach the World Series that year — with the club carrying an "RAK" emblem on its uniform that season. Kroc's wife, Joan, assumed the role of owner after his death, until her sale of the club in 1990.



### **DAVE WINFIELD**

INDUCTED 200

Dave Winfield jumped directly into the Padres lineup off the University of Minnesota campus in 1973. In eight Padres seasons, he was named to four National League All-Star teams (1977-80), led the club in home runs on five occasions (1976-80) and paced the team in RBI six times (1974-75, 1977-80). The team MVP in 1978 and 1979, Winfield batted .284 with 154 HR, 626 RBI and 133 stolen bases for San Diego, the start of a 22-year Major League career which culminated in his election to the National Baseball Hall of Fame in January 2001. Winfield was inducted into the Hall of Fame August 5, 2001, the first player to enter Cooperstown as a Padres player.





#### **BUZZIE BAVASI**

INDUCTED 200

Already a veteran of nearly 30 years in the game, Bavasi joined C. Arnholt Smith's effort to attract a National League franchise to San Diego in 1967. After securing a team, he served as the Padres first president from the birth of the franchise until 1977.

Bavasi was one of baseball's most respected executives. He began his career with the Brooklyn Dodgers in 1939, serving the organization in a variety of roles. Following a stint in the military as an infantry machine gunner from 1943-46, Bavasi became the general manager of the Dodgers Triple-A club in Montreal. In 1951, he was appointed vice president and general manager of the Brooklyn Dodgers, a post he held through the club's move to Los Angeles, until he resigned to join the effort to bring the Major Leagues to San Diego. Bavasi passed away on May 1, 2008 in San Diego at the age of 93.



### **JERRY COLEMAN**

INDUCTED 200

Jerry Coleman was the voice of the Padres for 42 seasons, stirring loyal fans across the region with his patented "Oh Doctor!" and "Hang a Star" calls, trademarks of Padres broadcasts from 1972-2013. In 1999, Coleman was recognized by the Padres with a jersey retired in honor of his contributions, not only to the club but also to the San Diego community. The Padres unveiled a star under the press box at Petco Park during the 2004 season, and in 2005, he was inducted into the United States Marine Corps Sports Hall of Fame while also receiving the prestigious Ford C. Frick Award from the National Baseball Hall of Fame in Cooperstown. He was inducted into the National Radio Hall of Fame in Chicago as a member of the 2007 class. In January of 2010, he received a Lifetime Achievement award at the 60th annual Golden Mike Awards. On September 15, 2012, the Padres honored Coleman's 70 years in baseball and 40 with the Padres with a pre-game ceremony

at Petco Park, during which the club unveiled a statue of Coleman at the park while the mayor of San Diego proclaimed the day "Jerry Coleman Day."

Coleman's distinguished broadcasting career included stops with the Yankees and 22 seasons calling the CBS Radio Network's "Game of the Week." A former Major Leaguer, who left the broadcast booth in 1980 to become the Padres manager for one season, he played on six World Series clubs in nine seasons (1949-57) with the New York Yankees, a key member of the greatest dynasty in baseball history. The second baseman made his big-league debut in 1949, earning Associated Press Rookie of the Year honors. The following season, Coleman was an AL All-Star and the World Series Most Valuable Player, as the Yankees swept the Phillies in four games.

Coleman, whose playing career was interrupted twice when he was called upon to serve the United States as a Marine Corps pilot in World War II and in Korea, retired with a lifetime .263 average, 16 HR and 217 RBI in 723 games. He is the only Major League player to see active combat in two wars, and Coleman's distinguished military service record includes 120 missions and two Distinguished Flying Crosses, 13 Air Medals and three Navy Citations. He passed away on January 5, 2014 in San Diego at the age of 89.



### **TONY GWYNN**

INDUCTED 2002

Tony Gwynn, one of the greatest hitters in the history of Major League Baseball, became the first-ever unanimous selection to the Padres Hall of Fame upon his retirement at the conclusion of the 2001 season. In 20 seasons (1982-2001), the man who will forever be known as "Mr. Padre" won a National League-record tying eight batting titles and was selected to 16 All-Star teams.

He retired with a .338 career batting average and 3,141 hits in 2,440 games. Gwynn's hit count includes 543 doubles, 85 triples and 135 HR, and he finished with 1,138 RBI and 319 stolen bases. The Padres career leader in virtually every offensive category, Gwynn retired 17th on the all-time Major League hit list, 17th on the doubles list and eighth on the all-time singles

category, Gwynn retired 17th on the all-time Major League hit list, 17th on the doubles list and eighth on the all-time singles list. His .338 career average, the highest by any Major Leaguer since Ted Williams, is 22nd-best all-time.

Gwynn played on each of the first three Padres Division Championship clubs (1984, 1996, 1998) and batted .371 in the club's two World Series appearances in 1984 against the Tigers and in 1998 against the Yankees. Upon his retirement, he became the 17th player in baseball history to spend his entire career of 20-or-more seasons with one club. Gwynn's unwavering loyalty to the Padres and his undying devotion to the San Diego community further cemented his standing as "Mr. Padre" and one of the greatest ambassadors the game of baseball has ever known.

Gwynn was inducted into the National Baseball Hall of Fame in July of 2007. He passed away on June 16, 2014 in Poway, CA at the age of 54.



#### **DICK WILLIAMS**

INDUCTED 2009

Serving as Padres manager from 1982-85, Dick Williams led the Friars to a 337-311 record and .520 winning percentage over four years, finishing at .500 or better each season. In the club's 13 seasons prior to his arrival, the team had posted just one winning season (1978), but under Williams' guidance, the Padres went 92-70 in 1984, reaching the playoffs for the first time in franchise history and advancing to the World Series.



#### TREVOR HOFFMAN

INDUCTED 2014

The most successful closer in Padres franchise history and one of the best ever in the history of Major League Baseball, Trevor Hoffman was inducted into the National Baseball Hall of Fame in July 2018 and into the Padres Hall of Fame on August 30, 2014.

Hoffman, who now serves as the Padres' senior advisor to baseball operations, retired as MLB's all-time saves leader with 601 in 677 opportunities, a 61-75 record, 2.87 ERA (347 ER, 1089.1 IP), .211 opponent batting average and 1,133 strikeouts in 1,035 relief appearances. The seven-time all-star (1998, 99, 2000, 02, 06, 07, 09) also finished in the top 10 in Cy Young voting (1996, 98, 99, 2005) and in the top 25 in MVP voting (1996, 98, 2005, 06).

Over his 16 seasons with San Diego, Hoffman compiled a 54-64 record with 552 saves in 618 opportunities (.893 save percentage), a 2.76 ERA, .211 opponent clip and 1,029 strikeouts in 902 relief appearances. He was the first player in MLB history to reach the 500 and 600 save milestones, and his nine seasons of 40-plus saves are tied with Mariano Rivera for the most, all time. He twice had 40+ saves in four consecutive seasons (1998-2001 and 2004-07), the only pitcher to ever accomplish the feat twice. He also recorded a single season franchise-record 53 saves during the 1998 National League title season.

A California native and San Diego resident, Hoffman has been heavily involved in the local community since joining the Padres in 1993. He was named the local recipient of the Roberto Clemente Award on six occasions and was honored with both the Lou Gehrig Award and Teammates for Kids Award in 2006. In addition, he received the Hutch Award in 2005 and was named the 1999 recipient of the Padres Chairman's Award.



Trevor Hoffman, **inducted into the Padres Hall of Fame on August 30, 2014**, addresses the media on the day of his election to the National Baseball Hall of Fame in January of 2018.



#### **BENITO SANTIAGO**

INDUCTED 2015

Benito Santiago was unanimously named National League Rookie of the Year in 1987, the first Padre to ever receive the accolade. A five-time National League All-Star, including four with the Padres (1989-92), he played seven of his first 20 Major League seasons for San Diego, hitting .264 (758-for-2872) with 124 doubles, 15 triples, 85 HR and 375 RBI over 789 games from 1986-92.

His four starts behind the plate for the National League All-Star team are the second-most starting nods at the Mid-Summer Classic in franchise history behind only Tony Gwynn and his 12 starts.

The Puerto Rico native also received four Louisville Silver Slugger Awards (1987-88, 1990-91) and three Rawlings Gold Gloves (1988-90) in his career, all with San Diego. His career-best and franchise-record 34-game hitting streak during his rookie season in 1987 still stands as the longest hitting streak in Major League history by a rookie and the longest by a catcher.



### **GARRY TEMPLETON**

INDUCTED 2015

Garry Templeton, who played 10 of his 16 Major League seasons with San Diego from 1982-1991, was the first shortstop inducted into the Padres Hall of Fame. The switch-hitter hit .252 with 195 doubles, 36 triples, 43 HR and 427 RBI over 1,286 games for the Padres.

Templeton ranks second to Tony Gwynn among franchise leaders in several offensive categories, including games played, at-bats, hits and doubles, and he ranks fourth in triples, seventh in RBI and eighth in runs scored. He was named a National League All-Star for the Padres and team MVP in 1985 and earned a Louisville Silver Slugger Award in 1984. Over his 10 seasons in San Diego, he posted a .965 fielding percentage at shortstop, the best fielding percentage in club history at the position.





#### **KEN CAMINITI**

INDUCTED 201

Ken Caminiti played four seasons in San Diego (1995-1998), in which he won Gold Glove Awards three straight years (1995-1997), and he also earned three All-Star honors (in 1994 with the Astros and in 1996 and 1997 with the Padres). Caminiti became the first Padre to win the National League MVP award when he was unanimously recognized in 1996, the same year he won the Silver Slugger Award. In 1998, he helped lead the Padres to the World Series.

Caminiti had a career-year in 1996, hitting .326 with 40 HR, 109 runs scored and a club-record 130 RBI, helping the Padres win the National League West Division and sending San Diego to the playoffs for just the second time in franchise history.

He passed away on October 10, 2004 at the age of 41.



### **TED WILLIAMS**

INDUCTED 2016

Ted Williams, a 17-time All-Star and Hall of Famer, was a San Diego native who played with the Pacific Coast League Padres before playing for the Boston Red Sox. A graduate of Herbert Hoover High School in San Diego, he signed with the Padres at age 17. During the club's inaugural 1936 season in the Pacific Coast League, he .271 over 42 games. Williams hit .291 with 23 HR over 138 games the next year, helping lead the Padres to the PCL championship before signing with the Red Sox.

In 1939, he started in his 19-year career with Boston that included a .344 career clip and 521 HR, in addition to serving in both World War II and the Korean War. Williams passed away on July 5, 2002 at the age of 83.



#### **JACK MCKEON**

INDUCTED 201

"Trader Jack" McKeon spent 11 seasons as general manager of the Padres (1980-90), including parts of three seasons in which he served in a dual role of GM and field manager (1988-90). He earned the sobriquet "Trader Jack" for his renowned ability to instigate and complete transactions. McKeon was 49 when he began his role as general manager, and he made a multitude of the trades and signings that helped lead to the club's 1984 National League title, including a 11-player trade with the St. Louis Cardinals. His most notable trade acquisitions included Garry Templeton, Terry Kennedy, Graig Nettles, Carmelo Martinez and Dave Dravecky, During the 1988 season, McKeon assumed the managerial title after the Padres got off to a 16-30 start, becoming the 12th manager in franchise history. For parts of three seasons, he led the Padres 193 victories, boasting an .541 winning percentage.



### **KEVIN TOWERS**

INDUCTED 2018

Kevin Towers, a former Padres player, scout and front office executive, was posthumously inducted on May 12, 2018 in a special pregame ceremony as part of a weekend-long celebration of the 20th anniversary of the 1998 National League Championship team.

Towers was honored for his nearly thirty years of service with the Padres, most notably as general manager of the club from 1995-2009. Dubbed a "gunslinger" for his fearlessness in making trades, Towers was 34-years-old when he began his role as general manager after serving as the club's director of scouting the previous two seasons. Under Towers, the Padres enjoyed some of the most successful years in club history, including four National League West titles (1996, 1998, 2005, 2006) and a National League pennant in 1998.

The '98 club, which set a franchise record for victories (98), was comprised of a number of Towers' acquisitions, including Wally Joyner, Chris Gomez, Greg Vaughn, Quilvio Veras, Sterling Hitchcock and Kevin Brown. During his tenure in San Diego, Towers was also responsible for acquiring Phil Nevin, Ryan Klesko, Brian Giles, Adrian Gonzalez, David Wells and Heath Bell, as well as drafting future Cy Young Award Winner Jake Peavy.

#### **PADRES RETIRED NUMBERS**



STEVE GARVEY (1989)

DAVE WINFIELD (2001)

**42** JACKIE ROBINSON (1997)

19 TONY GWYNN (2004)

**35** *RANDY JONES* (1997)

TREVOR HOFFMAN (2011)

#### PADRES IN COOPERSTOWN



#### NATIONAL BASEBALL HALL OF FAME AND MUSEUM

25 Main Street, Cooperstown, New York 13326 Phone: (607) 547-7200 Public Relations: (607) 547-0215 E-mail address: info@baseballhall.org Website: baseballhall.org

Summer Hours: Memorial Day Wee orial Day Weekend - Labor Day Weekend: 9 a.m. to 9 p.m. Regular Hours: 9 a.m. to 5 p.m.

Holiday Closings: Thanksgiving Day, Christmas Day, and New Year's Day.

DIRECTORY: Jane Forbes Clark (Chairman), Tim Mead (President), Jeff Jones (Senior Vice President of Finance and Administration), Sean Gahagan (Vice President, Retail Merchandising & Licensing), Erik Strohl (Vice President, Exhibitions and Collections), Ken Meifert (Vice President, Sponsorship & Development) PR CONTACTS: Jon Shestakofsky (Vice President, Communications & Education) and Craig Muder (Comm. Director)

HALL OF FAME INDUCTION 2021: Sunday, July 25 Class of 2020: Derek Jeter, Marvin Miller, Ted Simmons and Larry Walker

PADRES IN THE HALL OF FAME
Thirteen players and managers who have worn a San Diego Padres uniform have earned enshrinement into the National Baseball Hall of Fame, including 2018 electee Trevor Hoffman, who is the third Padres player to have a Padres logo on his plaque cap following Dave Winfield and Tony Gwynn. Other Hall of Famers with ties to the Padres include Roberto Alomar, Ozzie Smith, Rollie Fingers, Goose Gossage, Rickey Henderson, Wille McCovey, Gayrof Perry, Mike Paizza, Grey Maddux and Dick Williams. For more information on San Diego Padres in the Hall of Fame, visit the "Hall of Famers" team pages at <a href="https://www.baseballhall.org">www.baseballhall.org</a>.

- NOTABLE PADRES ARTIFACTS IN COOPERSTOWN

  Helmet worn by Eric Hosmer on Aug. 20, 2020, when he hit a grand slam, the team's fourth game in a row with a grand slam
- Padded cap worn by pitcher Alex Torres on June 21, 2014, becoming the first pitcher wear the new padded cap in a game
- padded dap in a game.

  Manager Bud Black 1983 throwback uniform with memorial jersey patch worn as a tribute on July 14, 2011 to Hall of Famer Dick Williams during the team's first home game after he passed away. Glove used by Kevin Kouzmannfd furing the 2009 season when he set a single-eason record for NL third basemen with a 901 felding percentage, making only three errors in 309 total chances. Bat used by Joderuth tal eadoff home run in the first game at CIE Fleich, the first time in that the
- first batter of the first regular-season game at a new ballpark has hit a home run.

  Ticket from the final Hall of Fame Game, which was to be played June 16, 2008 against the Padres
- Jersey worn by Greg Maddux during his 350<sup>th</sup> career win on May 10, 2008. se signed by manager Bud Black from the 2008 China Series against the
- Ball, ticket and a base Dodgers in March 2008. Dedgare in March 2008. "Similar by misrage bod black not in the 2006 Critisal series signates to the March 2008." Ball signed by 2007 BBWAA Hall of Fame electee Tony Gwyn.

  Jersey, cap, spikes, glove and filinal out all used by Trevor Hoffman on June 6, 2007, when he recorded his 50°C areer saw, the first reliever to achieve the milestone.

  Ball, cap, jersey and spikes from Trevor Hoffman's 479° save on Sept. 24, 2008, which surpassed Lee Smith for the all-time lead.

  Jersey worn by Mike Plazza on April 26, 2008 when he hit his 400° career home run.

  Uniform, spikes, ball and tickets from Trevor Hoffman's 400° career save on May 6, 2005.

  Balt used by Brian Glies to record the first hit at PETCO Park on April 8, 2004.

  Homer run ball thy Pickey Henderson for his crecord 2.247° career wall, breaking Babe Ruth's record, April 25, 2001.

  Jersey worn by Rickey Henderson for his 2005° career walls, theating title.

  Jersey worn by Tony Gwynn to record his 5.000° career his on April 8, 198 NL. batting title.

  Jersey worn by Tony Gwynn during the 1994 season when he recorded his 5° NL batting title.

  Jersey worn by Steve Garvey to set Nt. record for consecutive games played, April 16, 1983.

  Balt from Nate Colbert's record 13 RBI in a doubleheader on Aug. 1, 1972.

A LOOK AHEAD TO 2022
Ballots for the 2022 Hall of Fame/BBWAA election will be distributed following the 2021 season with results from the voting scheduled to be announced in January 2022. A partial list of first-year candidates for election includes Prince Fielder, David Ortiz. Alex Rodriguez and Mark Teixeira. Historical information on past BBWAA elections and the election process can be accessed at <a href="https://www.baseballmal.org">www.baseballmal.org</a> or you contacting the Hall of Fame Communications department.

- CONNECT TO COOPERSTOWN

   For up-to-the-minute news from Cooperstown, visit at <a href="www.baseballhall.org">www.baseballhall.org</a>. Stay up-to-date on all the activity at the Hall of Fame's official site, on Twitter @baseballhall and through social networking on Facebook, Instagram and YouTube.

   If you would like to receive interesting stories and timely news items direct from the Hall of Fame and get the inside track on the latest happenings in Cooperstown, sign up for Inside Pitch. There's no cost to receive our weekly electronic newsletter in your e-latest happenings in Cooperstown, sign up for Inside Pitch. There's no cost to receive our weekly electronic newsletter in your e-
- mail box at home or work and it's easy to entrol! Just log on to <u>www.baseballhall.org/media/museum-facts</u>.

  If you have an interest in receiving *Around The Horn*, the Hall's monthly media newsletter, please send an e-mail to <u>info@baseballhall.org</u>, Be sure to include your name, name of organization and e-mail address. Or visit <u>www.baseballhall.org/media-info</u>.

RESEARCH ASSISTANCE
The Hall of Fame is pleased to provide assistance in baseball research and members of the media are encouraged to utilize this valuable baseball resource whenever necessary by calling the Public Relations department at (607) 547-0215, or the Library Reference desk and the control of th



**Dave Winfield Inducted August 5, 2001** 



Tony Gwynn Inducted July 29, 2007



when he hit a grand slam on Aug. 20. 2020, the team's fourth game

Trevor Hoffman Inducted July 29, 2018

Other players who played for the Padres and earned Cooperstown plaques are Rollie Fingers, Gaylord Perry, Willie McCovey, Ozzie Smith, Rich "Goose" Gossage, Rickey Henderson, Roberto Alomar, Greg Maddux and Mike Piazza. Former manager Dick Williams was also inducted into the Hall of Fame in 2008, and the 1978-79 Padres featured four players who would ultimately earn election to the Hall of Fame: Fingers, Perry, Smith and Winfield.

#### **LOCAL AWARD WINNERS**

#### PADRES MVP

Selected annually by the San Diego Chapter of the

Selected annua Baseball Writers	lly by the San Diego Chapter of the S' Association of America (BBWAA).
Year	Name
1969	Nate Colbert
1970	Cito Gaston
1971	Clay Kirby
1972	Nate Colbert
1973	Fred Kendall
1974	Bobby Tolan
1975	Randy Jones
1976	Randy Jones
1977	George Hendrick
1978	Dave Winfield
1979	Dave Winfield
1980	Gene Richards
1981	Juan Bonilla
1982	Terry Kennedy
1983	Alan Wiggins
1984	Tony Gwynn
1985	Garry Templeton
1986	Tony Gwynn
1987	Tony Gwynn
1988	Tony Gwynn
1989	Mark Davis
1990	Bip Roberts
1991	Fred McGriff
1992	Gary Sheffield
1993	Phil Plantier
1994	Tony Gwynn
1995	Tony Gwynn
1996	Ken Caminti
1997	Tony Gwynn
1998	Greg Vaughn
1999	Phil Nevin
2000	Phil Nevin
2001	Phil Nevin
2002	Ryan Klesko Mark Loretta
2003	Mark Loretta
2004	Mark Loreπa Brian Giles
2005 2006	Adrian Gonzalez
2000	Khalil Greene
2007	Adrian Gonzalez
2009	Adrian Gonzalez
2010	Adrian Gonzalez
2011	Cameron Maybin
2012	Chase Headley
2012	Will Venable
2014	Rene Rivera
2015	Matt Kemp
2016	Wil Myers
2017	Jose Pirela
2018	Hunter Renfroe
2019	Fernando Tatis Jr.
2020	Manny Machado

#### CHAIRMAN'S AWARD

The Padres' Community Relations Department founded The Chairman's Award in 1995 to honor the Padres player or coach who best exemplifies the community spirit of the club.

	7 7 1
Year	Name
1995	Tony Gwynn
1996	Brian Johnson
1997	Steve Finley
1998	Greg Vaughn
1999	Trevor Hoffman
2000	Woody Williams
2001	Ryan Klesko
2002	Mark Kotsay
2003	Bruce Bochy
2004	Brian Giles
2005	Woody Williams
2006	Jake Peavy
2007	Adrian Gonzalez
2008	Chris Young
2009	Bud Black
2010	Nick Hundley
2011	Luke Gregerson
2012	Will Venable
2013	Bud Black
2014	lan Kennedy
2015	Tyson Ross
2016	Jon Jay
2017	Craig Stammen
2018	Hunter Renfroe
2019	Austin Hedges

#### DARREL AKERFELDS BULLPEN AWARD

Established in 2006 as the Fireman's Award, it was renamed to the Darrel Akerfelds Bullpen Award following the 2012 season to honor the most outstanding member of the Padres bullpen, as voted on by his peers. It was named for the Padres former bullpen coach who passed away on June 24, 2012 after a battle with pancreatic cancer. "Ak" was a coach, mentor and friend to the Padres family from 1997-2012.

Year	Name
2006	Trevor Hoffman
2007	Heath Bell
2008	Trevor Hoffman
2009	Heath Bell
2010	Heath Bell
2011	Heath Bell
2012	Luke Gregerson
2013	Huston Street
2014	Joaquin Benoit
2015	Craig Kimbrel
2016	Brad Hand
2017	Brad Hand
2018	Kirby Yates
2019	Kirby Yates
2020	Drew Pomeranz

### CLYDE McCULLOUGH PITCHER OF THE YEAR

The Clyde McCullough Award for Padres Pitcher of the Year, selected annually by the San Diego Chapter of the Baseball Writers Association of America (BBWAA), is named in honor of the former San Diego bullpen coach who passed away on September 18, 1982. McCullough, whose career as a player, coach, instructor and scout spanned nearly five decades, was an inspirational and popular figure. The award originally honored the Padres' top rookie, but since 1990, it has come to recognize the club's best pitcher.

come to reci	ognize the club's best pitcher.
Year	Name
1982	Luis DeLeon
1983	Mark Thurmond
1984	Carmelo Martinez
1985	Lance McCullers
1986	John Kruk
1987	Benito Santiago
1988	Roberto Alomar
1989	Greg Harris
1990	Ed Whitson
1991	Andy Benes
1992	Bruce Hurst
1993	Andy Benes
1994	Trevor Hoffman
1995	Andy Ashby
1996	Trevor Hoffman
1997	Trevor Hoffman
1998	T. Hoffman & K. Brown
1999	Trevor Hoffman
2000	Woody Williams
2001	Trevor Hoffman
2002	Trevor Hoffman
2003	Rod Beck
2004	Jake Peavy
2005	Jake Peavy
2006	Trevor Hoffman
2007	Jake Peavy
2008	Jake Peavy
2009	Heath Bell
2010	Heath Bell
2011	Heath Bell
2012	Clayton Richard
2013	Andrew Cashner
2014	Tyson Ross
2015	Tyson Ross
2016	Brad Hand
2017	Brad Hand
2018	Kirby Yates
2020	Dinelson Lamet



	NL MVP			SPORTING NEWS AL	I-I EAGUETEAM
Year	NL MVP Name	Voting outlet	Veer		L-LEAGUE IEAM
1996	Ken Caminiti	BBWAA	<b>Year</b> 1975	Name	
1330			1976	Randy Jones (LHP) Randy Jones (LHP)	
	NL CY YOUNG AV	VARD	1978	Gaylord Perry (RHP)	
Year	Name	Voting outlet	1979	Dave Winfield (OF)	
1976	Randy Jones	BBWAA	1984	Tony Gwynn (OF), Mark T	hurmond (LHP)
1978	Gaylord Perry	BBWAA	1986	Tony Gwynn (OF)	namona (Em )
1989	Mark Davis	BBWAA	1987	Tony Gwynn (OF), Benito	Santiago (C)
2007	Jake Peavy	BBWAA	1989	Tony Gwynn (OF), Benito	
	RAWLINGS GOLD GLO	VF AWARD	1994	Tony Gwynn (OF)	
Year	Name	VE ANAIID	1995	Ken Caminiti (3B)	
1979	Dave Winfield (OF)		1996	Ken Caminiti (3B)	
1980	Dave Winfield (OF), Ozzie Smit	h (SS)	2007	Jake Peavy (RHP)	
1981	Ozzie Smith (SS)	. ,	2012	Chase Headley (3B)	
1986	Tony Gwynn (OF)		2020	Manny Machado (3B), Fe	rnando Tatis Jr. (SS)
1987	Tony Gwynn (OF)			NI DLAVED OF	THE VEAD
1988	Benito Santiago, (C)		Vec	NL PLAYER OF	
1989	Tony Gwynn (OF), Benito Santi	ago (C)	Year	Name	Voting outlet
1990	Tony Gwynn (OF), Benito Santi	ago (C)	1992 1996	Gary Sheffield (3B) Ken Caminiti (3B)	The Sporting News ESPN
1991	Tony Gwynn (OF)		1990	Ken Caminii (3B)	ESPIN
1995	Ken Caminiti (3B), Steve Finley	/ (CF)		NL PITCHER OF	THE YEAR
1996	Ken Caminiti (3B), Steve Finley	(CF)	Year	Name	Voting outlet
1997	Ken Caminiti (3B)		1976	Randy Jones (LHP)	The Sporting News
2006	Mike Cameron (0F)		1989	Mark Davis (LHP)	The Sporting News
2007	Greg Maddux (RHP)		2007	Jake Peavy (RHP)	The Sporting News
2008	Adrian Gonzalez (1B)			NL MANAGER O	E THE VEAD
2009	Adrian Gonzalez (1B)		Year	Name Name	Voting outlet
2012	Chase Headley (3B)		1996	Bruce Bochy	BBWAA, The Sporting Ne
2020	Trent Grisham (CF)		1998	Bruce Bochy	The Sporting News
	NL SILVER SLUG	GER	2010	Bud Black	BBWAA, The Sporting Ne
Year	Name				
1983	Terry Kennedy (C)			NL ROOKIE OF	
1984	Tony Gwynn (OF), Garry Templ	eton (SS)	Year	Name	Voting outlet
1986	Tony Gwynn (OF)		1987	Benito Santiago	BBWAA, The Sporting Ne
1987	Tony Gwynn (OF), Benito Santi	ago (C)	2004	Khalil Greene	Baseball America
1988	Benito Santiago (C)			NL RELIEVER O	F THE YEAR
1989	Tony Gwynn (OF)		Year	Name	Voting outlet
1990	Benito Santiago (C)		1977	Rollie Fingers	The Sporting News, Rola
1991	Benito Santiago (C)		1978	Rollie Fingers	The Sporting News, Rola
1992	Fred McGriff (1B), Gary Sheffiel	d (3B)	1980	Rollie Fingers	The Sporting News, Rola
1994	Tony Gwynn (OF)			Tom Hume	The Sporting News
1995	Tony Gwynn (OF)		1989	Mark Davis	The Sporting News, Rola
1996	Ken Caminiti (3B)		1996	Trevor Hoffman	The Sporting News
1997	Tony Gwynn (OF)		1998	Trevor Hoffman	The Sporting News, Rola
1998	Greg Vaughn (OF)		2006	Trevor Hoffman	The Sporting News, Rola
2004	Mark Loretta (2B)		2009	Heath Bell	Rolaids
2012	Chase Headley (3B)		2010	Heath Bell	MLB, The Sporting News, Ro
2020	Manny Machado (3B), Fernand	do Tatis Jr. (SS)			
				NL ROOKIE PITCHE	
	ROBERTE CLEMENT	E AWARD	Year	Name	Voting outlet
Year	Name		1976	Butch Metzger	BBWAA, The Sporting Ne
rear				Pat Zachary	BBWAA
1999	Tony Gwynn		1977	Bob Owchinko	The Sporting News

	NLCS MVP
Year	Name
1984	Steve Garvey
1998	Sterling Hitchcock
	NL PLAYER OF THE MONTH
Vers	
Year	Name
June, 1978	Dave Winfield
April, 1983	Terry Kennedy
April, 1984	Tony Gwynn
June, 1987	Tony Gwynn
July, 1988	Tony Gwynn
August, 1992	Gary Sheffield
August, 1993	Tony Gwynn
August, 1996	Ken Caminiti
September, 1996	Ken Caminiti
May, 1997	Tony Gwynn
August, 2012	Chase Headley
September, 2012	Chase Headley
June, 2016	Wil Myers
July-August, 2020	Fernando Tatis Jr.

ALL MLB TEAM				
Year	Name			
2019	Kirby Yates (RP, 1st team)			
2020	Fernando Tatis Jr. (SS, 1st team), Manny Machado (3B, 1st team)			
	Dinelson Lamet (SP, 2nd team)			

	NL PITCHER OF THE MONTH
Year	Name
April, 1976	Randy Jones
May, 1976	Randy Jones
September, 1978	Gaylord Perry
May, 1985	Andy Hawkins
April, 1989	Mark Davis
August, 2004	Jake Peavy
May, 2005	Trevor Hoffman
June, 2006	Chris Young
May, 2007	Jake Peavy
August, 2007	Jake Peavy
September, 2007	Jake Peavy

Year	Name				
July, 2017	Brad Hand				
May, 2018	Brad Hand				
April, 2019	Kirby Yates				
NL ROOKIE OF THE MONTH					
	NL ROOKIE OF THE MONTH				
Year	NL ROOKIE OF THE MONTH  Name				
Year May, 2003					
	Name				

May, 2003	Xavier Nady (RF)
April, 2004	Khalil Greene (SS)
August, 2004	Khalil Greene (SS)
July, 2006	Josh Barfield (2B)
July, 2016	Ryan Schimpf (2B)
April, 2018	Christian Villanueva (3B)
July-August, 2020	Jake Cronenworth (2B)

	NL ALL-STAR	SELECTIONS		
Year	Name	Year	Name	
1969	Chris Cannizzaro (C)	1995	Tony Gwynn (OF)	
1970	Cito Gaston (OF)	1996	Tony Gwynn (OF, injured DNP), Ken Caminiti (3B)	
1971	Nate Colbert (1B), Preston Gomez (Coach)		Tony Gwynn (OF), Ken Caminiti (3B),	
1972	Nate Colbert (1B)	1997	Steve Finley (OF), Bruce Bochy (Coach)	
1973	Nate Colbert (1B)		Tony Gwynn (OF), Kevin Brown (P),	
1974	Johnny Grubb (OF)	1998	Trevor Hoffman (P), Greg Vaughn (OF)	
1975	Randy Jones (P)		Tony Gwynn (OF, injured DNP), Andy Ashby (P),	
1976	Randy Jones (P), John McNamara (Coach)	1999	Trevor Hoffman (P), Bruce Bochy (Manager)	
1977	Dave Winfield (OF)	2000	Trevor Hoffman (P)	
1978	Rollie Fingers (P), Dave Winfield (OF)	2000	. ,	
1979	Dave Winfield (OF), Gaylord Perry (P)	2001	Ryan Klesko (1B), Phil Nevin (3B), Tony Gwynn (OF, special All-Star "quest"),	
1980	Dave Winfield (OF)	2001	Bruce Bochy (Coach), Todd Hutcheson (Trainer)	
1981	Terry Kennedy (C), Ozzie Smith (SS)	2002	Trevor Hoffman (P)	
1982	Ruppert Jones (OF)	2002	Rondell White (OF)	
1983	Dave Dravecky (P), Terry Kennedy (C)	2003	Mark Loretta (2B)	
	Steve Garvey (1B), Tony Gwynn (OF),	2004	Jake Peavy (P)	
	Rich Gossage (P), Dick Dent (Trainer)	2005	Trevor Hoffman (P)	
	Steve Garvey (1B), Tony Gwynn (OF), LaMarr Hoyt (P), Terry Kennedy (C), Graig Nettles (3B), Rich Gossage (P),	2007	Trevor Hoffman (P), Jake Peavy (P), Chris Young (P)	
1985		2008	Adrian Gonzalez (1B), Bud Black (Coach)	
	Garry Templeton (SS), Dick Williams (Manager)	2009	Adrian Gonzalez (1B), Heath Bell (P)	
1986	Tony Gwynn (OF)	2010	Adrian Gonzalez (1B), Heath Bell (P), Bud Black (Coach)	
1987	Tony Gwynn (OF)	2011	Heath Bell (P)	
1988	Mark Davis (P)	2012	Huston Street (P)	
1989	Tony Gwynn (OF), Mark Davis (P)	2013	Everth Cabrera (SS)	
	Benito Santiago (C, injured DNP),	2014	Tyson Ross (P), Huston Street (P)	
1990	Roberto Alomar (2B), Tony Gwynn (OF)	2015	Justin Upton (OF)	
1991	Tony Gwynn (OF), Benito Santiago (C)	2016	Andy Green (Coach), Wil Myers (DH), Drew Pomeranz (P)	
1001	• • • • • • • • • • • • • • • • • • • •	2017	Brad Hand (P)	
1992	Tony Gwynn (OF), Fred McGriff (1B), Benito Santiago (C), Tony Fernandez (SS), Gary Sheffield (3B), Bob Day (Trainer)	2018	Brad Hand (P)	
1993	Andy Benes (P), Tony Gwynn (OF)	2019	Kirby Yates (P)	
1994	Tony Gwynn (OF)	Those bolded de	enote All-Star starters.	



		7.111107	IL STANDINGS AN	D II Q III E AL TE			
Year	Home W-L	Away W-L	Total W-L	W%	Position	GB	Home Attendar
1969	28-53	24-57	52-110	.321	6	41.0	613,327
1970	31-50	32-49	63-99	.389	6	39.0	633,439
1971	33-48	28-52	61-100	.379	6	28.5	549,085
1972	26-54	32-41	58-95	.379	6	36.5	644,272
1973	31-50	29-52	60-102	.370	6	39.0	611,826
1974	36-45	24-57	60-102	.370	6	42.0	1,075,399
1975	38-43	33-48	71-91	.438	4	37.0	1,281,747
1976	42-38	31-51	73-89	.451	5	29.0	1,458,478
1977	35-46	34-47	69-93	.426	5	29.0	1,376,269
1978	50-31	34-47	84-78	.519	4	11.0	1,670,107
1979	39-42	29-51	68-93	.422	5	22.0	1,456,967
1980	45-36	28-53-1	73-89-1	.451	6	19.5	1,139,026
1981	20-35	21-34	41-69	.373	6	26.0	519,161
1982	43-38	38-43	81-81	.500	4	8.0	1,607,516
1983	47-34-1	34-47	81-81-1	.500	4	10.0	1,539,819
1984	48-33	44-37	92-70	.568	1	12.0	1,983,904
1985	44-37	39-42	83-79	.512	T3	12.0	2,210,352
			74-88		4	22.0	
1986	43-38	31-50		.457			1,805,776
1987	37-44	28-53	65-97	.401	6	25.0	1,454,061
1988	47-34	36-44	83-78	.516	3	11.0	1,506,896
1989	46-35	43-38	89-73	.549	2	3.0	2,009,032
1990	37-44	38-43	75-87	.463	T4	16.0	1,856,395
1991	42-39	42-39	84-78	.519	3	10.0	1,804,289
1992	45-36	37-44	82-80	.506	3	16.0	1,722,102
1993	34-47	27-54	61-101	.377	7	43.0	1,375,432
1994	26-31	21-39	47-70	.402	4	12.5	953,857
1995	40-32	30-42	70-74	.486	3	8.0	1,041,805
1996	45-36	46-35	91-71	.562	1	1.0	2,187,886
1997	39-42	37-44	76-86	.469	4	14.0	2,089,333
1998	54-27	44-37	98-64	.604	1	9.5	2,555,901
1999	46-35	28-53	74-88	.457	4	26.0	2,523,538
2000	41-40	35-46	76-86	.469	5	21.0	2,423,149
2001	35-46	44-37	79-83	.488	4	13.0	2,378,116
2002	41-40	25-56	66-96	.407	5	32.0	2,220,601
2003	35-46	29-52	64-98	.395	5	36.5	2,027,020
2004	42-39	45-36	87-75	.537	3	6.0	3,016,752
2005	46-35	36-45	82-80	.506	1	5.0	2,869,787
2006	43-38	45-36	88-74	.543	TI	0.0	2,659,757
2007	47-34	42-40	89-74	.546	3	1.5	2,790,074
2008	35-46	28-53	63-99	.389	5	21.0	2,427,535
2009	42-39	33-48	75-87	.463	4	20.0	1,922,603
2010	45-36	45-36	90-72	.556	2	2.0	2,131,774
2010	35-46	36-45	71-91	.438	5	23.0	2,143,018
2012	42-39	34-47	76-86	.469	4	18.0	2,123,721
2012	45-36	31-50	76-86	.469	T3	16.0	2,166,691
2013	48-33	29-52	77-85	.409	3	17.0	2,195,373
					4		
2015	39-42	35-46	74-88	.457		18.0	2,459,742
2016	39-42	29-52	68-94	.420	5	23.0	2,351,422
2017	43-38	28-53	71-91	.438	4	33.0	2,138,491
2018	31-50	35-46	66-96	.407	5	25.5	2,168,536
2019	36-45	34-47	70-92	.432	5	36.0	2,396,399
2020	21-11	16-12	37-23	.617	2	6.0	

ANNUAL STANDINGS AND HOME ATTENDANCE							
Year	Home W-L	Away W-L	Total W-L	W%			
1969	28-53	24-57	52-110	.321			
1970	31-50	32-49	63-99	.389			
1971	33-48	28-52	61-100	.379			
1972	26-54	32-41	58-95	.379			
1973	31-50	29-52	60-102	.370			
1974	36-45	24-57	60-102	.370			
1975	38-43	33-48	71-91	.438			
1976	42-38	31-51	73-89	.451			
1977	35-46	34-47	69-93	.426			
1978	50-31	34-47	84-78	.519			
1979	39-42	29-51	68-93	.422			
1980	45-36	28-53-1	73-89-1	.451			
1981	20-35	21-34	41-69	.373			
1982	43-38	38-43	81-81	.500			
1983	47-34-1	34-47	81-81-1	.500			
1984	48-33	44-37	92-70	.568			
1985	44-37	39-42	83-79	.512			
1986	43-38	31-50	74-88	.457			
1987	37-44	28-53	65-97	.401			
1988	47-34	36-44	83-78	.516			
1989	46-35	43-38	89-73	.549			
1990	37-44	38-43	75-87	.463			
1991	42-39	42-39	84-78	.519			
1992	45-36	37-44	82-80	.506			
1993	34-47	27-54	61-101	.377			
1994	26-31	21-39	47-70	.402			
1995	40-32	30-42	70-74	.486			
1996	45-36	46-35	91-71	.562			
1997	39-42	37-44	76-86	.469			
1998	54-27	44-37	98-64	.604			
1999	46-35	28-53	74-88	.457			
2000	41-40	35-46	76-86	.469			
2001	35-46	44-37	79-83	.488			
2002	41-40	25-56	66-96	.407			
2003	35-46	29-52	64-98	.395			
2004	42-39	45-36	87-75	.537			
2005	46-35	36-45	82-80	.506			
2006	43-38	45-36	88-74	.543			
2007	47-34	42-40	89-74	.546			
2008	35-46	28-53	63-99	.389			
2009	42-39	33-48	75-87	.463			
2010	45-36	45-36	90-72	.556			
2011	35-46	36-45	71-91	.438			
2012	42-39	34-47	76-86	.469			
2013	45-36	31-50	76-86	.469			
2014	48-33	29-52	77-85	.475			
2015	39-42	35-46	74-88	.457			
2016	39-42	29-52	68-94	.420			
2017	43-38	28-53	71-91	.438			
2018	31-50	35-46	66-96	.407			
2019	36-45	34-47	70-92	.432			
2020	21-11	16-12	37-23	.617			
Totals	2,048-2,054-1	1,736-2,358-1	3,784-4,412-2	.462			



ALL-TIME PADRES HOME ATTENDANCE RECORDS						
Occasion	Attendance	Opponent	Date			
Single Game—Day	61,277	SF	April 10, 2001			
Single Game—Day (at Petco Park)	45,496	LAD	April 6, 2009			
Single Game—Night	61,674	ARI	April 24, 1999			
Single Game—Night (at Petco Park)	45,567	LAD	March 30, 2014			
Doubleheader	43,473	PHI	June 13, 1976			
Opening Day/Night	61,277	SF	April 10, 2001			
Opening Day/Night (at Petco Park)	45,567	LAD	March 30, 2014			
All-Star Game	59,372	AL vs. NL	July 14, 1992			
Division Series	65,235	HOU (G3)	October 3, 1998			
NL Championship Series	65,042	ATL (G4)	October 11, 1998			
World Series	65,427	NYY (G4)	October 21, 1998			
4-Game Series	197,225	LAD	September 19-22, 1996			
4-Game Series (at Petco Park)	168,171	SF	April 9 - April 12, 2015			
3-Game Series	165,929	NYY	June 21-23, 2002			
3-Game Series (at Petco Park)	133,456	LAD	May 3-5, 2019			
2-Game Series	81,037	SF	April 15-16, 1985			
2-Game Series (at Petco Park)	79,380	LAD	April 20-21, 2005			
Memorial Day	41,414	CHC	May 29, 2017			
Independence Day	61,148	COL	July 4, 1998			
Labor Day	36,535	STL	September 3, 2001			
Week Night (Non-holiday)	54,490	SF	(Monday) April 15, 1985			
Week Day (Non-Opening Day)	47,482	LAD	(Thursday) June 27, 1985			
Friday Night	60,918	SEA	June 15, 2001			
Saturday Day	60,021	NYY	June 22, 2002			
Saturday Night	61,674	ARI	April 24, 1999			
Sunday	60,103	COL	*October 7, 2001			
Road Game (Largest)	63,661	@COL	June 20, 1993			
Road Game (Smallest)	987	@SF	April 14, 1975			
Home Game (Smallest)	1,413	HOU	September 11, 1973			
Home Game (Smallest) at Petco Park	13,646	COL	May 5, 2009			
Home Day Game (Smallest) at Petco Park	14,224	TEX	May 9, 2017			

\*Tony Gwynn's final game

TOP 10 HOME ATTENDANCE SEASON RECORDS		
Rank	Year	Home Attendance
1	2004	3,016,752
2	2005	2,869,787
3	2007	2,790,074
4	2006	2,659,757
5	1998	2,555,901
6	1999	2,523,538
7	2015	2,459,742
8	2008	2,427,535
9	2000	2,423,149
10	2019	2,396,399

TOP 5 PETCO PARK SINGLE-GAME ATTENDANCE RECORDS			
Rank	Date	Attendance	Opponent
1	March 30, 2014	45,567	LAD
2	April 6, 2009	45,496	LAD
3	September 30, 2004	45,389	SF
4	May 16, 2015	45,282	WSH
5	April 9, 2015	45,149	SF

TOP 5 PETCO PARK SERIES IN ATTENDANCE			
4-GAME SERIES			
Rank	Dates	Opponent	Attendance
1	April 9-12, 2015	SF	168,171
2	July 14-17, 2005	ARI	164,395
3	July 26-29, 2004	SF	160,942
4	March 28-31, 2019	SF	158,767
5	June 2-5, 2005	CHC	155,762

3-GAME SERIES			
Rank	Dates	Opponent	Attendance
1	May 3-5, 2019	LAD	133,456
2	June 22-24, 2007	BOS	133,311
3	Aug. 2-4, 2013	NYY	131,812
4	April 24-26, 2015	LAD	130,765
5	July 30-Aug. 1, 2004	LAD	130,448

2-GAME SERIES			
Rank	Dates	Opponent	Attendance
1	April 20-21, 2005	LAD	79,380
2	May 5-6, 2017	LAD	70,657
3	April 5-6, 2011	SF	67,514
4	April 3-5, 2006	SF	67,488
5	June 19-20, 2018	OAK	65,710

	OPENING DAY RECURDS
Padres Record on Opening Day, All-Time	23-29
Padres Record on Opening Day, at Home	14-12
Padres Record on Opening Day, on Road	9-17
Padres Record on Opening Day, as Home Team at Neutral Site	0-1
Padres Record on Opening Day, at Petco Park	5-4
Padres Record on Home Opener	27-25

April 8, 1969		
SD	2	
vs. HOU	1	
Attendance	23,370	
Rafael Robles	SS	
Roberto Pena	2B	
Tony Gonzalez	CF	
Ollie Brown	RF	
Bill Davis	1B	
Larry Stahl	LF	
Ed Spiezio	3B	
Chris Cannizzaro	С	
Dick Selma	RHP	

April 7, 1970		
SD	8	
vs. ATL	3	
Attendance	28,215	
Tommy Dean	SS	
Van Kelly	3B	
Ollie Brown	RF	
Nate Colbert	1B	
Clarence Gaston	CF	
Jerry Morales	LF	
Dave Campbell	2B	
Chris Cannizzaro	С	
Pat Dobson	RHP	

April 6, 1971		
SD	0	
vs. SF	4	
Attendance	34,554	
Dave Campbell	2B	
Larry Stahl	LF	
Clarence Gaston	CF	
Nate Colbert	1B	
Ollie Brown	RF	
Ed Spiezio	3B	
Chris Cannizzaro	С	
Tommy Dean	SS	
Tom Phoebus	RHP	

April 15, 197	2
SD	6
vs. ATL	5
Attendance	16,555
Enzo Hernandez	SS
Derrel Thomas	2B
Leron Lee	LF
Nate Colbert	1B
Larry Stahl	RF
Jose Morales	CF
Bob Barton	С

SAN DIEGO RAINOUTS & DELAYS San Diego Rainouts (18)		
Date	Opponent	
April 27, 1970	MON	
April 14, 1971	CHC	
May 7, 1971	CIN	
May 28, 1971	NYY	
June 5, 1972	PIT	
June 6, 1972	PIT	
April 8, 1975	SF	
April 9, 1975	SF	
September 10, 1976 (DH)	HOU	
May 8, 1977 (DH)	MON	
April 15, 1978	SF	
April 28, 1980	ATL	
April 29, 1980	ATL	
April 20, 1983	ATL	
May 12, 1998	NYM	
April 4, 2006	SF	
July 19, 2015	COL	
May 7, 2017	LAD	

•		
Petco Park Delays (8)		
Date	Opponent	
May 23, 2008	CIN	
April 10, 2009	SF	
July 2, 2009 (bees)	HOU	
September 30, 2010	CHC	
April 8, 2011	LAD	
May 14, 2015	WSH	
September 20, 2016	ARI	
lune 2 2019 (hees)	MIΔ	

30	U
vs. ATL	5
Attendance	16,555
Enzo Hernandez	SS
Derrel Thomas	2B
Leron Lee	LF
Nate Colbert	1B
Larry Stahl	RF
Jose Morales	CF
Bob Barton	С
Dave Campbell	3B
Clay Kirby	DHD



April 6, 1973		
SD	4	
vs. LAD	2	
Attendance	32,019	
Enzo Hernandez	SS	
John Grubb	CF	
Leron Lee	LF	
Nate Colbert	1B	
Clarence Gaston	RF	
Dave Hilton	3B	
Dave Roberts	2B	
Bob Davis	С	
Clay Kirby	RHP	

	OPENING	DAY HISTORY
April 5,	1974	Apri
SD	0	SD
@ LAD	8	vs. SF
Attendance	31,556	Attendance
Bobby Tolan	RF	Bobby Tolan
Glenn Beckert	2B	Tito Fuentes
John Grubb	CF	Dave Winfiel
Willie McCovey	1B	Willie McCov
Nate Colbert	LF	John Grubb
Fred Kendall	С	Glenn Becke
Dave Hilton	3B	Randy Hund
Enzo Hernandez	SS	Enzo Hernan
Bill Greif	RHP	Randy Jones

April 10, 1975		
SD	0	
vs. SF	2	
Attendance	17,670	
Bobby Tolan	LF	
Tito Fuentes	2B	
Dave Winfield	RF	
Willie McCovey	1B	
John Grubb	CF	
Glenn Beckert	3B	
Randy Hundley	С	
Enzo Hernandez	SS	
Randy Jones	LHP	

April 9, 1976		
SD	8	
vs. ATL	2	
Attendance	44,728	
John Grubb	LF	
Tito Fuentes	2B	
Willie Davis	CF	
Dave Winfield	RF	
Mike Ivie	1B	
Doug Rader	3B	
Hector Torres	SS	
Bob Davis	С	
Randy Jones	LHP	

April 6, 1977		
SD	3	
@ CIN	5	
Attendance	51,869	
Gene Richards	LF	
Mike Champion	2B	
Dave Winfield	RF	
George Hendrick	CF	
Gene Tenace	С	
Mike Ivie	1B	
Doug Rader	3B	
Bill Almon	SS	
Randy Jones	LHP	

April 7, 1978		
SD	3	
@ SF	2	
Attendance	36,131	
Gene Richards	1B	
Derrel Thomas	2B	
Oscar Gamble	LF	
Dave Winfield	RF	
George Hendrick	CF	
Gene Tenace	С	
Bill Almon	3B	
Ozzie Smith	SS	
Gaylord Perry	RHP	

April 5, 1979		
SD	4	
@ LAD	3	
Attendance	46,536	
Gene Richards	CF	
Ozzie Smith	SS	
Mike Hargrove	1B	
Dave Winfield	RF	
Jerry Turner	LF	
Barry Evans	3B	
Gene Tenace	С	
Fernando Gonzalez	2B	
Gaylord Perry	RHP	

April 10, 1980	
SD	6
vs. SF	4
Attendance	29,535
Ozzie Smith	SS
Dave Cash	2B
Gene Richards	LF
Dave Winfield	RF
Jerry Mumphrey	CF
Gene Tenace	1B
Bill Fahey	С
Aurelio Rodriguez	3B
Randy Jones	LHP

April 9, 1981		
SD	4	
@ SF	1	
Attendance	54,520	
Gene Richards	LF	
Ozzie Smith	SS	
Rupert Jones	CF	
Luis Salazar	3B	
Randy Bass	1B	
Dave Edwards	RF	
Terry Kennedy	С	
Juan Bonilla	2B	
John Curtis	LHP	

April 6, 1982		
SD	0	
vs. ATL	1	
Attendance	30,188	
Gene Richards	LF	
Juan Bonilla	2B	
Garry Templeton	SS	
Ruppert Jones	CF	
Sixto Lezcano	RF	
Terry Kennedy	С	
Luis Salazar	3B	
Broderick Perkins	1B	
Juan Eichelberger	RHP	

April 5, 1983		
SD	16	
@ SF	13	
Attendance	49,519	
Gene Richards	LF	
Juan Bonilla	2B	
Steve Garvey	1B	
Terry Kennedy	С	
Sixto Lezcano	RF	
Ruppert Jones	CF	
Garry Templeton	SS	
Luis Salazar	3B	
Tim Lollar	LHP	

April 3, 1984		
	SD	5
	vs. PIT	1
	Attendance	44,553
	Alan Wiggins	2B
	Tony Gwynn	RF
	Graig Nettles	3B
	Steve Garvey	1B
	Terry Kennedy	С
	Carmelo Martinez	LF
	Kevin McReynolds	CF
	Garry Templeton	SS
	Eric Show	RHP

April 9, 1985	
SD	3
@ SF	4
Attendance	52,714
Jerry Davis	LF
Mario Ramirez	2B
Tony Gwynn	RF
Steve Garvey	1B
Kevin McReynolds	CF
Terry Kennedy	С
Jerry Royster	3B
Garry Templeton	SS
LaMarr Hoyt	RHP

April 7, 1986		
SD April 1, 1300	1	
@ LAD	2	
Attendance	49,444	
Bip Roberts	2B	
Tony Gwynn	RF	
Kevin McReynolds	CF	
Steve Garvey	1B	
Carmelo Martinez	LF	
Garry Templeton	SS	
Terry Kennedy	С	
Jerry Royster	3B	
Eric Show	RHP	

April 6, 1987		
SD	3	
@ SF	4	
Attendance	52,020	
Marvell Wynne	CF	
Garry Templeton	SS	
Tony Gwynn	RF	
Carmelo Martinez	LF	
Kevin Mitchell	3B	
Steve Garvey	1B	
Benito Santiago	С	
Joey Cora	2B	
Eric Show	RHP	

April 5, 1988		
SD	3	
@ HOU	6	
Attendance	39,906	
Stan Jefferson	CF	
Tony Gwynn	RF	
Keith Moreland	LF	
John Kruk	1B	
Randy Ready	2B	
Benito Santiago	С	
Chris Brown	3B	
Garry Templeton	SS	
Ed Whitson	RHP	

April 3, 1989		
SD	3	
vs. SF	5	
Attendance	52,763	
Roberto Alomar	2B	
Tim Flannery	3B	
Tony Gwynn	CF	
Jack Clark	1B	
Carmelo Martinez	LF	
John Kruk	RF	
Benito Santiago	С	
Garry Templeton	SS	
Eric Show	RHP	

April 9, 1990		
SD	2	
@ LAD	4	
Attendance	48,686	
Bip Roberts	3B	
Roberto Alomar	2B	
Tony Gwynn	RF	
Jack Clark	1B	
Joe Carter	CF	
Fred Lynn	LF	
Benito Santiago	С	
Garry Templeton	SS	
Bruce Hurst	LHP	

April 9, 1991		
SD	7	
vs. SF	4	
Attendance	48,089	
Bip Roberts	2B	
Tony Fernandez	SS	
Tony Gwynn	RF	
Fred McGriff	1B	
Benito Santiago	С	
Jack Clark	LF	
Jim Presley	3B	
Shawn Abner	CF	
Ed Whitson	RHP	

April 6, 1992	
SD	4
@ CIN	3
Attendance	55,356
Tony Fernandez	SS
Tony Gwynn	RF
Gary Sheffield	3B
Fred McGriff	1B
Benito Santiago	С
Jerald Clark	LF
Darrin Jackson	CF
Kurt Stillwell	2B
Bruce Hurst	LHP

April 6, 1993	
SD	4
@ PIT	9
Attendance	44,103
Tony Gwynn	RF
Jeff Gardner	2B
Gary Sheffield	3B
Fred McGriff	1B
Phil Plantier	LF
Derek Bell	CF
Dan Walters	С
Craig Shipley	SS
Andy Benes	RHP

April 4, 1994		
SD	1	
vs. ATL	4	
Attendance	42,251	
Bip Roberts	2B	
Ricky Gutierrez	SS	
Tony Gwynn	RF	
Phil Plantier	LF	
Derek Bell	CF	
Archi Cianfrocco	3B	
Dave Staton	1B	
Brad Ausmus	С	
Andy Benes	RHP	

April 26, 1995		
SD	2	
vs. HOU	10	
Attendance	38,124	
Bip Roberts	LF	
Steve Finley	CF	
Tony Gwynn	RF	
Eddie Williams	1B	
Ken Caminiti	3B	
Andujar Cedeno	SS	
Jody Reed	2B	
Brad Ausmus	С	
Andy Benes	RHP	

April 1, 1996	
SD	4
@ CHC	5
Attendance	38,734
Rickey Henderson	LF
Steve Finley	CF
Tony Gwynn	RF
Ken Caminiti	3B
Wally Joyner	1B
Brad Ausmus	С
Andujar Cedeno	SS
Jody Reed	2B
Andy Ashby	RHP

April 1, 1997	
SD	12
vs. NYM	5
Attendance	43,005
Quilvio Veras	2B
Tony Gwynn	RF
Steve Finley	CF
Ken Caminiti	3B
Greg Vaughn	LF
Wally Joyner	1B
John Flaherty	С
Chris Gomez	SS
Joey Hamilton	RHP

March 31, 1998		
SD	10	
@ CIN	2	
Attendance	54,578	
Quilvio Veras	2B	
Steve Finley	CF	
Tony Gwynn	RF	
Ken Caminiti	3B	
Greg Vaughn	LF	
Wally Joyner	1B	
Carlos Hernandez	С	
Chris Gomez	SS	
Kevin Brown	RHP	

April 4, 1999 (Monterrey, MX)	
SD	2
vs. COL	8
Attendance	27,104
Quilvio Veras	2B
Reggie Sanders	LF
Tony Gwynn	RF
Wally Joyner	1B
Greg Myers	С
George Arias	3B
Ruben Rivera	CF
Chris Gomez	SS
Andy Ashby	RHP

April 3, 2000	
SD	1
@ NYM	2
Attendance	52,308
Al Martin	LF
Damian Jackson	SS
Tony Gwynn	RF
Phil Nevin	3B
Ryan Klesko	1B
Bret Boone	2B
Ruben Rivera	CF
Carlos Hernandez	С
Sterling Hitchcock	LHP

2
3
40,930
2B
CF
1B
3B
RF
LF
С
SS
RHP

April 1, 2002		
SD	0	
@ ARI	2	
Attendance	47,025	
D'Angelo Jimenez	2B	
Mark Kotsay	CF	
Ron Gant	LF	
Phil Nevin	1B	
Bubba Trammell	RF	
Deivi Cruz	SS	
Wiki Gonzalez	С	
Ramon Vazquez	3B	
Kevin Jarvis	RHP	

March 31, 2003	
SD	2
vs. SF	5
Attendance	61,707
Mark Loretta	2B
Mark Kotsay	CF
Rondell White	LF
Ryan Klesko	1B
Xavier Nady	RF
Sean Burroughs	3B
Gary Bennett	С
Ramon Vazquez	SS
Brian Lawrence	RHP

April 5, 2004	
SD	8
@ LAD	2
Attendance	53,850
Sean Burroughs	3B
Mark Loretta	2B
Brian Giles	RF
Phil Nevin	1B
Ryan Klesko	LF
Jay Payton	CF
Ramon Hernandez	С
Khalil Greene	SS
Brian Lawrence	RHP



April 4, 2005	
SD SD	10
@ COL	12
Attendance	47,661
Khalil Greene	SS
Mark Loretta	2B
Brian Giles	RF
Phil Nevin	1B
Ryan Klesko	LF
Ramon Hernandez	С
Xavier Nady	CF
Sean Burroughs	3B
Woody Williams	RHP

April 3, 2006		
SD	6	
vs. SF	1	
Attendance	43,767	
Dave Roberts	CF	
Eric Young	LF	
Brian Giles	RF	
Mike Piazza	С	
Adrian Gonzalez	1B	
Khalil Greene	SS	
Vinny Castilla	3B	
Josh Barfield	2B	
Jake Peavy	RHP	

April 3, 2007	
SD	7
@ SF	0
Attendance	42,773
Marcus Giles	2B
Brian Giles	RF
Mike Cameron	CF
Adrian Gonzalez	1B
Josh Bard	С
Khalil Greene	SS
Kevin Kouzmanoff	3B
Jose Cruz Jr.	LF
Jake Peavy	RHP

March 31, 2008	
SD	4
vs. HOU	0
Attendance	44,965
Brian Giles	RF
Tadahito Iguchi	2B
Kevin Kouzmanoff	3B
Adrian Gonzalez	1B
Scott Hairston	CF
Khalil Greene	SS
Josh Bard	С
Paul McAnulty	LF
Jake Peavy	RHP

April 6, 2009	
SD	1
vs. LAD	4
Attendance	45,496
Jody Gerut	CF
David Eckstein	2B
Brian Giles	RF
Adrian Gonzalez	1B
Kevin Kouzmanoff	3B
Chase Headley	LF
Henry Blanco	С
Luis Rodriguez	SS
Jake Peavy	RHP

March 31, 2011		
SD	5	
@ STL	3	
Attendance	46,368	
Will Venable	RF	
Jason Bartlett	SS	
Orlando Hudson	2B	
Brad Hawpe	1B	
Ryan Ludwick	LF	
Chase Headley	3B	
Cameron Maybin	CF	
Nick Hundley	С	
Tim Stauffer	RHP	

April 5, 2012		
SD	3	
vs. LAD	5	
Attendance	42,941	
Cameron Maybin	CF	
Chris Denorfia	RF	
Chase Headley	3B	
Jesus Guzman	LF	
Nick Hundley	С	
Yonder Alonso	1B	
Orlando Hudson	2B	
Jason Bartlett	SS	
Edinson Volquez	RHP	

April 1, 2013	
SD	2
@ NYM	11
Attendance	41,053
Chris Denorfia	RF
Everth Cabrera	SS
Yonder Alonso	1B
Carlos Quentin	LF
Jedd Gyorko	2B
Nick Hundley	С
Cameron Maybin	CF
Cody Ransom	3B
Edinson Volquez	RHP

March 30, 2014		
SD	3	
vs. LAD	1	
Attendance	45,567	
Everth Cabrera	SS	
Chris Denorfia	RF	
Chase Headley	3B	
Jedd Gyorko	2B	
Yonder Alonso	1B	
Tommy Medica	LF	
Will Venable	CF	
Rene Rivera	С	
Andrew Cashner	RHP	

April 6, 2015	
SD	3
@ LAD	6
Attendance	53,518
Wil Myers	CF
Derek Norris	С
Matt Kemp	RF
Justin Upton	LF
Will Middlebrooks	3B
Jedd Gyorko	2B
Yonder Alonso	1B
Clint Barmes	SS
James Shields	RHP

April 4, 2016		
	SD	0
	@ LAD	15
	Attendance	44,317
	Jon Jay	CF
	Derek Norris	С
	Matt Kemp	RF
	Wil Myers	1B
	Alexei Ramirez	SS
	Yangervis Solarte	3B
	Melvin Upton Jr.	LF
	Cory Spangenberg	2B
	Tyson Ross	RHP

April 3, 2017		
SD	3	
@ LAD	14	
Attendance	53,701	
Manuel Margot	CF	
Wil Myers	1B	
Yangervis Solarte	2B	
Hunter Renfroe	RF	
Ryan Schimpf	3B	
Austin Hedges	С	
Erick Aybar.	SS	
Jhoulys Chacin	RHP	
Travis Jankowski	LF	

March 29, 2018		
SD	1	
vs. MIL	2	
Attendance	44,649	
Manuel Margot	CF	
Wil Myers	RF	
Eric Hosmer	1B	
Jose Pirela	LF	
Carlos Asuaje	2B	
Chase Headley	3B	
Freddy Galvis.	SS	
Austin Hedges	С	
Clayton Richard	LHP	

March 28, 2019	
SD	2
vs. SF	0
Attendance	44,655
Ian Kinsler	2B
Wil Myers	LF
Manny Machado	3B
Franmil Reyes	RF
Eric Hosmer	1B
Fernando Tatis Jr.	SS
Manuel Margot	CF
Austin Hedges	С
Eric Lauer	LHP

July 24, 202	20
SD	7
vs. ARI	2
Attendance	
Fernando Tatis Jr.	SS
Manny Machado	3B
Tommy Pham	LF
Jurickson Profar	2B
Eric Hosmer	1B
Wil Myers	RF
Ty France	DH
Francisco Mejía	С
Trent Grisham	CF
Chris Paddack	RHP

	Opening Day Rookie Start	ters
Year	Name	Position
1969	Rafael Robles*	SS
1970	Van Kelly	3B
	Jerry Morales	LF
1972	Derrel Thomas	2B
1973	Bob Davis*	С
	John Grubb	CF
	Dave Hilton	3B
1977	Bill Almon	SS
	Mike Champion	2B
	Gene Richards*	LF
1978	Ozzie Smith*	SS
1979	Barry Evans	3B
1981	Randy Bass	1B
	Juan Bonilla*	2B
1984	Carmelo Martinez	LF
1985	Gerry Davis	LF
1986	Bip Roberts*	2B
1987	Joey Cora*	2B
	Benito Santiago	С
1993	Jeff Gardner	2B
1994	Dave Staton	1B
2002	Ramon Vazquez	3B
2003	Xavier Nady	RF
2004	Khalil Greene	SS
2006	Josh Barfield*	2B
2007	Kevin Kouzmanoff	3B
2012	Yonder Alonso	1B
2013	Jedd Gyorko*	2B
2014	Tommy Medica	LF
2017	Manuel Margot	CF
	Hunter Renfroe	RF
2019	Fernando Tatis Jr.*	SS
* made MLB debu	ut as an Opening Day starte	r for San Diego



On March 28, 2019, **Fernando Tatis Jr.** made his Major League debut and became the youngest Padre (20 years, 85 days old) to play on Opening Day.



			ΔΝΝΙΙΔ	L BATTING 1	TOTALS			
Year	AVG	Runs	Hits	2B	3B	HR	RBI	SB
1969	.225	468	1,203	180	42	99	431	45
1970	.246	681	1,353	208	36	172	629	60
1971	.233	486	1,250	184	31	96	447	70
1972	.227	488	1,181	168	38	102	452	78
1973	.244	548	1,330	198	26	112	516	88
1974	.229	541	1,239	196	27	99	506	85
1975	.244	552	1,324	215	22	78	505	85
1976	.247	570	1,327	216	37	64	528	92
1977	.249	692	1,397	245	49	120	652	133
1978	.252	591	1,349	208	42	75	542	152
1979	.242	603	1,316	193	53	93	559	100
1980	.255	591	1,410	195	43	67	546	*239
1981	.256	382	963	170	35	32	350	83
1982	.257	675	1,435	217	#52	81	611	165
1983	.250	653	1,384	207	34	93	592	179
1984	.259	686	1,425	207	42	109	629	152
1985	.255	650	1,405	241	28	109	611	60
1986	.261	656	1,442	239	25	136	629	96
1987	.260	668	1,419	209	48	113	621	198
1988	.247	594	1,325	205	35	94	566	123
1989	.251	642	1,360	215	32	120	598	136
1990	.257	673	1,429	243	35	123	628	138
1991	.244	636	1,321	204	36	121	591	101
1992	.255	617	1,396	255	30	135	576	69
1993	.252	679	1,386	239	28	153	633	92
1994	.275	479	1,117	200	19	92	445	79
1995	.272	668	1,345	231	20	116	618	124
1996	.265	771	1,499	285	24	147	718	109
1997	.271	795	1,519	275	16	152	761	140
1998	.253	749	1,390	292	30	167	715	79
1999	.252	710	1,360	256	22	153	671	*174
2000	.254	752	1,413	279	37	157	714	131
2001	.252	789	1,379	273	26	161	753	129
2002	.253	662	1,393	243	29	136	627	71
2003	.261	678	1,442	257	32	128	641	76
2004	.273	768	1,521	304	32	159	722	52
2005	.257	684	1,416	269	39	130	655	99
2006	.263	731	1,465	298	38	161	698	123
2007	.251	741	1,408	322	31	171	704	55
2008	.250	637	1,390	264	27	154	615	36
2009	.242	638	1,315	265	31	141	605	82
2010	.246	665	1,338	236	24	132	630	124
2011	.237	593	1,284	247	42	91	563	*170
2012	.247	651	1,339	272	43	121	610	155
2013	.245	618	1,349	246	26	146	578	118
2014	.226	535	1,199	224	30	109	500	91
2015	.243	650	1,324	260	36	148	623	82
2016	.235	686	1,275	257	26	177	654	125
2017	.234	604	1,251	227	31	189	576	89
2018	.235	617	1,289	250	30	162	583	95
2019	.238	682	1,281	224	24	219	652	70
2020	.257	325	506	103	12	95	312	*55

<sup>\*</sup> Led League

#Tied for League Lead

				Δ	ΝΝΙΙΔΙΙ	PITCHIN	G TOTAL	s				
Year	W	L	ERA	CG	SV	SHO	H	R	ER	HR	BB	S0
1969	52	110	4.24	16	25	9	1,454	746	670	113	592	764
1970	63	99	4.24	24	32	9	1,483	788	697	149	611	886
1971	61	100	3.22	47	17	10	1,351	610	515	93	559	923
1972	58	95	3.78	39	19	17	1,350	665	589	121	618	960
1973	60	102	4.16	34	23	10	1,461	770	661	157	548	845
1974	60	102	4.58	25	19	7	1,536	830	736	124	715	855
1975	71	91	3.48	40	20	12	1,494	683	566	99	521	713
1976	73	89	3.65	47	18	11	1,368	662	581	87	543	652
1977	69	93	4.43	6	44	5	1,556	834	722	160	673	827
1978	84	78	3.28	21	*55	10	1,385	598	522	74	483	744
1979	68	93	3.69	29	25	7	1,438	681	596	108	513	779
1980	73	89	3.65	19	39	9	1,474	654	595	97	536	728
1981	41	69	3.72	9	23	6	1,013	455	414	64	414	492
1982	81	81	3.52	20	41	11	1,348	658	578	139	502	765
1983	81	81	3.62	23	44	5	1,389	653	590	144	528	850
1984	92	70	3.48	13	44	*17	1,327	634	565	122	563	812
1985	83	79	3.40	26	44	19	1,399	622	549	127	*443	727
1986	74	88	3.99	13	32	7	1,406	723	640	150	607	934
1987	65	97	4.27	14	33	10	1,402	763	680	175	602	897
1988	83	78	3.28	30	39	9	1,332	583	528	112	439	885
1989	89	73	3.38	21	52	11	1,359	626	547	133	481	933
1990	75	87	3.68	21	35	12	1,437	673	597	147	507	928
1991	84	78	3.57	14	47	11	1,385	646	577	139	457	921
1992	82	80	3.56	9	46	11	1,444	636	578	111	439	971
1993	61	101	4.23	8	32	6	1,470	772	675	148	558	957
1994	47	70	4.08	8	27	6	1,008	531	474	99	393	862
1995	70	74	4.13	6	35	10	1,242	672	590	142	512	1,047
1996	91	71	3.72	5	47	11	1,395	682	616	147	506	1,194
1997	76	86	4.98	5	43	0	1,581	891	802	172	596	1,059
1998	98	64	3.63	14	*59	11	1,384	635	587	139	501	1,217
1999	74	88	4.47	5	43	6	1,454	781	705	193	529	1,078
2000	76	86	4.52	5	46	5	1,443	815	733	191	649	1,071
2001	79	83	4.52	5	46	1	1,519	812	724	219	476	1,088
2002	66	96	4.62	5	40	2	1,522	815	737	177	582	1,108
2003	64	98	4.87	2	31	10	1,458	831	774	208	611	1,091
2004	87	75	4.03	3	44	8	1,460	705	645	184	422	1,079
2005	82	80	4.13	4	45	8	1,452	726	668	146	503	1,133
2006	88	74	*3.87	4	*50	11	1,385	*679	*629	176	468	1,097
2007	89	74	*3.70	1	45	*20	1,406	*666	*611	119	*474	1,136
2008	63	99	4.41	3	30	6	1,466	764	714	165	561	1,100
2009	75	87	4.37	2	45	9	1,422	769	704	167	603	1,187
2010	90	72	3.39	2	49	20	1,305	*581	549	139	517	1,295
2011	71	91	3.42	0	44	10	1,324	611	551	125	521	1,139
2012	76	86	4.01	4	43	11	1,356	710	640	162	539	1,205
2013	76	86	3.98	3	40	6	1,407	700	643	156	525	1,171
2014	77	85	3.27	4	41	10	1,300	577	523	117	462	1,284
2015	74	88	4.09	1	41	6	1,371	731	655	171	516	1,393
2016	68	94	4.43	1	35	9	1,425	770	708	183	569	1,222
2017	71	91	4.67	2	45	12	1,417	816	742	226	554	1,325
2018	66	96	4.40	0	36	5	1,430	767	713	185	519	1,399
2019	70	92	4.60	0	47	6	1,394	789	732	215	463	1,475
2020	37	23	3.86	1	13	5	456	241	223	70	170	565

<sup>\*</sup> Led League

#Tied for League Lead



			ANNI	JAL BATTING LEA	NERS			
	AVG	_	ANNO	Hits	IDEIIS		HR	
1969	Ollie Brown	.264	1969	Ollie Brown	150	1969	Nate Colbert	24
1970	Clarence Gaston	.318	1970	Clarence Gaston	186	1970	Nate Colbert	38
1971	Ollie Brown	.273	1971	Nate Colbert	149	1971	Nate Colbert	27
1972	Clarence Gaston	.269	1972	Nate Colbert	141	1972	Nate Colbert	38
1973	Dave Roberts	.286	1973	Colbert and Kendall	143	1973	Nate Colbert	22
1974	John Grubb	.286	1974	Dave Winfield	132	1974	Willie McCovey	22
1975	Tito Fuentes	.280	1975	Tito Fuentes	158	1975	Willie McCovey	23
1976	Mike Ivie	.291	1976	Dave Winfield	139	1976	Dave Winfield	13
1977	George Hendrick	.311	1977	Dave Winfield	169	1977	Dave Winfield	25
1978	Dave Winfield	.308	1978	Dave Winfield	181	1978	Dave Winfield	24
1979	Dave Winfield	.308	1979	Dave Winfield	184	1979	Dave Winfield	34
1980	Gene Richards	.301	1980	Gene Richards	193	1980	Dave Winfield	20
1981	Luis Salazar	.303	1981	Luis Salazar	121	1981	Jim Lefebvre	8
1982	Terry Kennedy	.295	1982	Terry Kennedy	166	1982	Terry Kennedy	21
1983	Terry Kennedy	.284	1983	Terry Kennedy	156	1983	Terry Kennedy	17
1984	Tony Gwynn	*.351	1984	Tony Gwynn	*213	1984	McReynolds and Nettles	20
1985	Tony Gwynn	.317	1985	Tony Gwynn	197	1985	Carmelo Martinez	21
1986	Tony Gwynn	.329	1986	Tony Gwynn	*211	1986	Kevin McReynolds	26
1987	Tony Gwynn	*.370	1987	Tony Gwynn	*218	1987	John Kruk	20
1988	Tony Gwynn	*.313	1988	Tony Gwynn	163	1988	Carmelo Martinez	18
1989	Tony Gwynn	*.336	1989	Tony Gwynn	*203	1989	Jack Clark	26
1990	Gwynn and Roberts	.309	1990	Tony Gwynn	177	1990	Jack Clark	25
1991	Tony Gwynn	.317	1991	Tony Gwynn	168	1991	Fred McGriff	31
1992	Gary Sheffield	*.330	1992	Gary Sheffield	184	1992	Fred McGriff	*35
1993	Tony Gwynn	.358	1993	Tony Gwynn	175	1993	Phil Plantier	34
1994	Tony Gwynn	*.394	1994	Tony Gwynn	*165	1994	Phil Plantier	18
1995	Tony Gwynn	*.368	1995	Tony Gwynn	#197	1995	Ken Caminiti	26
1996	Tony Gwynn	*.353	1996	Steve Finley	195	1996	Ken Caminiti	40
1997	Tony Gwynn	*.372	1997	Tony Gwynn	*220	1997	Steve Finley	28
1998	Tony Gwynn	.321	1998	Greg Vaughn	156	1998	Greg Vaughn	50
1999	Tony Gwynn	.339	1999	Tony Gwynn	139	1999	Reggie Sanders	26
2000	Phil Nevin	.303	2000	Eric Owens	171	2000	Phil Nevin	31
2001	Phil Nevin	.306	2001	Phil Nevin	167	2001	Phil Nevin	41
2002	Ryan Klesko	.300	2002	Mark Kotsay	169	2002	Ryan Klesko	29
2003	Mark Loretta	.314	2003	Mark Loretta	185	2003	Ryan Klesko	21
2004	Mark Loretta	.335	2004	Mark Loretta	208	2004	Phil Nevin	26
2005	Brian Giles	.301	2005	Brian Giles	164	2005	Ryan Klesko	18
2006	Adrian Gonzalez	.304	2006	Adrian Gonzalez	173	2006	Adrian Gonzalez	24
2007	Adrian Gonzalez	.282	2007	Adrian Gonzalez	182	2007	Adrian Gonzalez	30
2008	Brian Giles	.306	2008	Adrian Gonzalez	172	2008	Adrian Gonzalez	36
2009	Adrian Gonzalez	.277	2009	Adrian Gonzalez	153	2009	Adrian Gonzalez	40
2010	Adrian Gonzalez	.298	2010	Adrian Gonzalez	176	2010	Adrian Gonzalez	31
2011	Cameron Maybin	.264	2011	Bartlett and Maybin	136	2011	Ryan Ludwick	11
2012	Chase Headley	.286	2012	Chase Headley	173	2012	Chase Headley	31
2013	Chris Denorfia	.279	2013	Chris Denorfia	132	2013	Jedd Gyorko	23
2014	Seth Smith	.266	2014	Seth Smith	118	2014	Yasmani Grandal	15
2015	Yangervis Solarte	.270	2015	Matt Kemp	158	2015	Justin Upton	26
2016	Wil Myers	.259	2016	Wil Myers	155	2016	Wil Myers	28
2017	Manuel Margot	.263	2017	Wil Myers	138	2017	Wil Myers	30
2018	Eric Hosmer	.253	2018	Eric Hosmer	155	2018	Hunter Renfroe	26
2019	Eric Hosmer	.265	2019	Eric Hosmer	164	2019	Hunter Renfroe	33
2020	Manny Machado	.304	2020	Manny Machado	68	2020	Fernando Tatis Jr.	17

<sup>3.1</sup> PA/Team G

<sup>\*</sup>League Leader

			ANNUAL	BATTING LEADER	S			
	2B			3B			RBI	
1969	Al Ferrara	22	1969	Nate Colbert	9	1969	Nate Colbert	(
1970	Ollie Brown	34	1970	Clarence Gaston	9	1970	Clarence Gaston	9
1971	Nate Colbert	25	1971	Clarence Gaston	9	1971	Nate Colbert	8
1972	Nate Colbert	27	1972	Lee and Morales	7	1972	Nate Colbert	1
1973	Nate Colbert	25	1973	Clarence Gaston	4	1973	Nate Colbert	8
1974	Derrel Thomas	24	1974	Derrel Thomas	6	1974	Dave Winfield	
1975	John Grubb	36	1975	Bobby Tolan	4	1975	Dave Winfield	
1976	Dave Winfield	26	1976	Willie Davis	10	1976	Mike Ivie	
1977	Ivie and Winfield	29	1977	Almon and Richards	11	1977	Dave Winfield	
1978	Dave Winfield	30	1978	Gene Richards	*12	1978	Dave Winfield	
1979	Dave Winfield	29	1979	Dave Winfield	10	1979	Dave Winfield	,
1980	Gene Richards	26	1980	Gene Richards	8	1980	Dave Winfield	
1981	Ruppert Jones	34	1981	Gene Richards	12	1981	Gene Richards	
1982	Terry Kennedy	42	1982	Richards and Templeton	8	1982	Terry Kennedy	
1983	Terry Kennedy	27	1983	Juan Bonilla	4	1983	Terry Kennedy	
1984	Carmelo Martinez	28	1984	Tony Gwynn	10	1984	Steve Garvey	
1985	Steve Garvey	34	1985	Steve Garvey	6	1985	Steve Garvey	
1986	Tony Gwynn	33	1986	Tony Gwynn	7	1986	Kevin McReynolds	
1987	Tony Gwynn	36	1987	Tony Gwynn	13	1987	John Kruk	
1988	Roberto Alomar	24	1988	Garry Templeton	7	1988		
1989				- · ·			Tony Gwynn	
	Alomar and Gwynn	27	1989	Bip Roberts	8	1989	Jack Clark	
1990	Bip Roberts	36	1990	Tony Gwynn	10	1990	Joe Carter	
1991	Fernandez and Gwynn	27	1991	Tony Gwynn	11	1991	Fred McGriff	
1992	Gary Sheffield	34	1992	Jerald Clark	6	1992	Fred McGriff	
1993	Tony Gwynn	41	1993	Jeff Gardner	7	1993	Phil Plantier	
1994	Tony Gwynn	35	1994	Bip Roberts	5	1994	Tony Gwynn	
1995	Caminiti and Gwynn	33	1995	Steve Finley	8	1995	Ken Caminiti	
1996	Steve Finley	45	1996	Steve Finley	9	1996	Ken Caminiti	
1997	Tony Gwynn	49	1997	Steve Finley	5	1997	Tony Gwynn	
1998	Steve Finley	40	1998	Steve Finley	6	1998	Greg Vaughn	
1999	Gwynn and Nevin	27	1999	Eric Owens	3	1999	Phil Nevin	
2000	Phil Nevin	34	2000	Eric Owens	7	2000	Phil Nevin	
2001	Phil Nevin	41	2001	Jackson and Klesko	6	2001	Phil Nevin	
2002	Ryan Klesko	39	2002	Mark Kotsay	7	2002	Ryan Klesko	
2003	Kotsay and Loretta	28	2003	Sean Burroughs	6	2003	Mark Loretta	
2004	Brian Giles	33	2004	Brian Giles	7	2004	Phil Nevin	
2005	Brian Giles	38	2005	Dave Roberts	10	2005	Brian Giles	
2006	Adrian Gonzalez	38	2006	Dave Roberts	13	2006	Cameron and Giles	
2007	Adrian Gonzalez	46	2007	Mike Cameron	6	2007	Adrian Gonzalez	
2008	Brian Giles	40	2008	Gerut, Giles and Kouzmanoff	4	2008	Adrian Gonzalez	
2009	Headley and Kouzmanoff	31	2009	Everth Cabrera	8	2009	Adrian Gonzalez	
2010	Adrian Gonzalez	33	2010	Will Venable	7	2010	Adrian Gonzalez	
2011	Chase Headley	28	2011	Cameron Maybin	8	2011	Ryan Ludwick	
2012	Yonder Alonso	39	2012	Will Venable	8	2012	Chase Headley	
2013	Chase Headley	35	2013	Will Venable	8	2013	Jedd Gyorko	
2014	Seth Smith	31	2014	Seth Smith	5	2014	Jedd Gyorko	
2015	Norris and Solarte	33	2015	Cory Spangenberg	5	2015	Matt Kemp	
2016	Wil Myers	29	2016	Ryan Schimpf	5	2016	Wil Myers	
2017	Wil Myers	29	2017	Manuel Margot	7	2017	Wil Myers	
2018	Galvis and Hosmer	31	2018	Manuel Margot	8	2018	Eric Hosmer	
2019	Eric Hosmer	29	2019	Fernando Tatis Jr.	6	2019	Eric Hosmer	
2020	Jake Cronenworth	15	2020	Cronenworth and Grisham	3	2020	Manny Machado	

<sup>\*</sup>League Leader #tied for League Lead



			ANNUAL B	ATTING LEADE	RS			
	ХВН			Runs			SB	
1969	Nate Colbert	53	1969	Ollie Brown	76	1969	Jose Arcia	14
1970	Nate Colbert	61	1970	Clarence Gaston	92	1970	Dave Campbell	18
1971	Nate Colbert	55	1971	Nate Colbert	81	1971	Enzo Hernandez	21
1972	Nate Colbert	67	1972	Nate Colbert	87	1972	Enzo Hernandez	24
1973	Nate Colbert	49	1973	Nate Colbert	73	1973	Hernandez and Thomas	15
1974	McCovey and Winfield	42	1974	Dave Winfield	57	1974	Enzo Hernandez	37
1975	John Grubb	42	1975	Dave Winfield	74	1975	Dave Winfield	23
1976	Dave Winfield	43	1976	Dave Winfield	81	1976	Dave Winfield	26
1977	Dave Winfield	61	1977	Dave Winfield	104	1977	Gene Richards	56
1978	Dave Winfield	59	1978	Gene Richards	90	1978	Ozzie Smith	40
1979	Dave Winfield	71	1979	Dave Winfield	97	1979	Ozzie Smith	28
1980	Dave Winfield	51	1980	Gene Richards	91	1980	Gene Richards	61
1981	Ruppert Jones	39	1981	Jones and Smith	53	1981	Ozzie Smith	22
1982	Terry Kennedy	64	1982	Garry Templeton	76	1982	Alan Wiggins	33
1983	Terry Kennedy	45	1983	Alan Wiggins	83	1983	Alan Wiggins	66
1984	Kevin McReynolds	52	1984	Alan Wiggins	106	1984	Alan Wiggins	70
1985	Steve Garvey	57	1985	Tony Gwynn	90	1985	Garry Templeton	16
1986	Kevin McReynolds	63	1986	Tony Gwynn	#107	1986	Tony Gwynn	37
1987	Tony Gwynn	56	1987	Tony Gwynn	119	1987	Tony Gwynn	56
1988	Roberto Alomar	39	1988	Roberto Alomar	84	1988	Tony Gwynn	26
1989	Jack Clark	46	1989	Alomar and Gwynn	82	1989	Roberto Alomar	42
1990	Joe Carter	52	1990	Bip Roberts	104	1990	Bip Roberts	46
1991	Fred McGriff	51	1991	Fred McGriff	84	1991	Bip Roberts	26
1992	Gary Sheffield	70	1992	Gary Sheffield	87	1992	Tony Fernandez	20
1993	Fred McGriff	68	1993	Ricky Gutierrez	76	1993	Derek Bell	26
1993		48	1994	-	79	1993	Derek Bell	
	Tony Gwynn			Tony Gwynn				24
1995 1996	Ken Caminiti	59 84	1995 1996	Steve Finley	104 126	1995 1996	Steve Finley Rickey Henderson	36 37
	Steve Finley			Steve Finley			,	
1997	Tony Gwynn	68	1997	Steve Finley	101	1997	Quilvio Veras	33
1998	Greg Vaughn	82	1998	Greg Vaughn	112	1998	Quilvio Veras	24
1999	Reggie Sanders	57	1999	Quilvio Veras	95	1999	Reggie Sanders	36
2000	Phil Nevin	66	2000	Ryan Klesko	88	2000	Eric Owens	29
2001	Phil Nevin	72	2001	Ryan Klesko	105	2001	Rickey Henderson	25
2002	Ryan Klesko	69	2002	Ryan Klesko	90	2002	Mark Kotsay	11
2003	Mark Loretta	45	2003	Mark Loretta	74	2003	Gary Matthews Jr.	12
2004	Mark Loretta	65	2004	Mark Loretta	108	2004	Kerry Robinson	11
2005	Brian Giles	61	2005	Brian Giles	92	2005	Dave Roberts	23
2006	Mike Cameron	65	2006	Mike Cameron	88	2006	Dave Roberts	49
2007	Adrian Gonzalez	79	2007	Adrian Gonzalez	101	2007	Mike Cameron	18
2008	Adrian Gonzalez	69	2008	Adrian Gonzalez	103	2008	Tadahito Iguchi	8
2009	Adrian Gonzalez	69	2009	Adrian Gonzalez	90	2009	Everth Cabrera	25
2010	Adrian Gonzalez	64	2010	Adrian Gonzalez	87	2010	Will Venable	29
2011	Cameron Maybin	41	2011	Cameron Maybin	82	2011	Cameron Maybin	40
2012	Chase Headley	64	2012	Chase Headley	95	2012	Everth Cabrera	*44
2013	Will Venable	52	2013	Chris Denorfia	67	2013	Everth Cabrera	37
2014	Seth Smith	48	2014	Seth Smith	55	2014	Everth Cabrera	18
2015	Matt Kemp	57	2015	Justin Upton	85	2015	Justin Upton	19
2016	Wil Myers	61	2016	Wil Myers	99	2016	Travis Jankowski	30
2017	Wil Myers	62	2017	Wil Myers	80	2017	Wil Myers	20
2018	Eric Hosmer	51	2018	Eric Hosmer	72	2018	Travis Jankowski	24
2019	Manny Machado	55	2019	Manny Machado	81	2019	Manuel Margot	20
2020	Wil Myers	31	2020	Fernando Tatis Jr.	50	2020	Fernando Tatis Jr.	11

<sup>\*</sup>League Leader

			ANNIIA	L PITCHING LEADERS				
	ERA		AIIIIUA	Wins			S0	
1969	Joe Niekro	3.70	1969	Niekro and Santorini	8	1969	Clay Kirby	113
1970	Danny Coombs	3.30	1970	Pat Dobson	12	1970	Pat Dobson	185
1971	Dave Roberts	2.10	1971	Clay Kirby	15	1971	Clay Kirby	231
1972	Clay Kirby	3.13	1972	Clay Kirby	12	1972	Clay Kirby	175
1973	Bill Greif	3.21	1973	Steve Arlin	11	1973	Clay Kirby	129
1974	Dave Freisleben	3.65	1974	Freisleben, Greif, Hardy and Spillner	9	1974	Bill Greif	137
1975	Randy Jones	*2.24	1975	Randy Jones	20	1975	Dan Spillner	104
1976	Randy Jones	2.74	1976	Randy Jones	*22	1976	Brent Storm	103
1977	Bob Shirley	3.70	1977	Bob Shirley	12	1977	Bob Shirley	146
1978	Gaylord Perry	2.72	1978	•	21	1978	Gaylord Perry	154
1979		3.05	1979	Gaylord Perry	12	1979		140
1980	Gaylord Perry John Curtis	3.51	1980	Gaylord Perry Shirley and Fingers	11	1980	Gaylord Perry Steve Mura	107
1980		3.51	1980		8	1981	Juan Eichelberger	81
	Juan Eichelberger			Juan Eichelberger			ů	
1982	Tim Lollar	3.13	1982 1983	Tim Lollar	16 15	1982 1983	Tim Lollar Tim Lollar	150
1983	Dave Dravecky	3.58		Eric Show				135
1984	Mark Thurmond	2.97	1984	Eric Show	15	1984	Tim Lollar	131
1985	Dave Dravecky	2.93	1985	Andy Hawkins	18	1985	Eric Show	141
1986	Dave Dravecky	3.07	1986	Hawkins and McCullers	10	1986	Andy Hawkins	117
1987	Eric Show	3.84	1987	Ed Whitson	10	1987	Ed Whitson	135
1988	Eric Show	3.26	1988	Eric Show	16	1988	Eric Show	144
1989	Ed Whitson	2.66	1989	Ed Whitson	16	1989	Bruce Hurst	179
1990	Ed Whitson	2.60	1990	Ed Whitson	14	1990	Bruce Hurst	162
1991	Andy Benes	3.03	1991	Benes and Hurst	15	1991	Andy Benes	167
1992	Andy Benes	3.35	1992	Bruce Hurst	14	1992	Andy Benes	169
1993	Andy Benes	3.35	1993	Andy Benes	15	1993	Andy Benes	179
1994	Joey Hamilton	2.98	1994	Joey Hamilton	9	1994	Andy Benes	*189
1995	Andy Ashby	2.94	1995	Andy Ashby	12	1995	Andy Ashby	150
1996	Fernando Valenzuela	3.62	1996	Joey Hamilton	15	1996	Joey Hamilton	184
1997	Andy Ashby	4.13	1997	Joey Hamilton	12	1997	Andy Ashby	144
1998	Kevin Brown	2.38	1998	Kevin Brown	18	1998	Kevin Brown	257
1999	Andy Ashby	3.80	1999	Andy Ashby	14	1999	Sterling Hitchcock	194
2000	Woody Williams	3.75	2000	Matt Clement	13	2000	Matt Clement	170
2001	Kevin Jarvis	4.79	2001	Kevin Jarvis	12	2001	Kevin Jarvis	133
2002	Brian Lawrence	3.69	2002	Brian Lawrence	12	2002	Brian Lawrence	149
2003	Adam Eaton	4.08	2003	Jake Peavy	12	2003	Jake Peavy	156
2004	Jake Peavy	*2.27	2004	Lawrence and Peavy	15	2004	Jake Peavy	173
2005	Jake Peavy	2.88	2005	Jake Peavy	13	2005	Jake Peavy	*216
2006	Chris Young	3.46	2006	Woody Williams	12	2006	Jake Peavy	215
2007	Jake Peavy	*2.54	2007	Jake Peavy	*19	2007	Jake Peavy	*240
2008	Jake Peavy	2.85	2008	Jake Peavy	10	2008	Jake Peavy	166
2009	Kevin Correia	3.91	2009	Kevin Correia	12	2009	Kevin Correia	142
2010	Mat Latos	2.92	2010	Garland, Latos and Richard	14	2010	Mat Latos	189
2011	Mat Latos	3.47	2011	Aaron Harang	14	2011	Mat Latos	185
2012	Clayton Richard	3.99	2012	Clayton Richard	14	2012	Edinson Volquez	174
2013	Andrew Cashner	3.09	2013	Eric Stults	11	2013	Eric Stults	131
2014	Tyson Ross	2.81	2014	Ian Kennedy and Tyson Ross	13	2014	Ian Kennedy	207
2015	Tyson Ross	3.26	2015	James Shields	13	2015	James Shields	216
2016	Brad Hand	2.92	2016	Luis Perdomo	9	2016	Drew Pomeranz	115
2017	Brad Hand	2.16	2017	Jhoulys Chacin	13	2017	Jhoulys Chacin	153
2018	Matt Strahm	2.05	2018	Lucchesi and Stammen	8	2018	Joey Lucchesi	145
2019	Kirby Yates	*1.19	2019	Joey Lucchesi	10	2019	Joey Lucchesi	158
2020	Dinelson Lamet	2.09	2020	Zach Davies	7	2020	Dinelson Lamet	93

ERA is minimum 60 IP.

\*League Leader #tied for League Lead



				NNUAL PITCHING LE	ADED	e		
	IP				AUER	<b>3</b>	Shutouts	
1969		215.2	1969	Complete Games	8	1969		3
1970	Clay Kirby Pat Dobson	215.2	1970	Joe Niekro Pat Dobson	8	1970	Joe Niekro David A. Roberts	2
1971	Dave Roberts	269.2	1970	Dave Roberts	14	1970	Steve Arlin	4
1972	Steve Arlin	250.0	1971	Steve Arlin	12	1971	Fred Norman	6
1972	Bill Greif	199.1	1972	Bill Greif	9	1972	Arlin and Greif	3
					7			
1974 1975	Bill Greif	226.0 285.0	1974 1975	Bill Greif	18	1974 1975	Dan Spillner	2
	Randy Jones			Randy Jones			Randy Jones	
1976 1977	Randy Jones	*315.1	1976 1977	Randy Jones	*25 3	1976 1977	Randy Jones	5
1977	Bob Shirley	214.0 260.2	1977	Bob Owchinko	7	1977	Bob Owchinko	
1978	Gaylord Perry	263.0	1978	Randy Jones Gaylord Perry	10	1978	Jones, Perry and Rasmus	2
1980	Randy Jones John Curtis	187.0	1980	John Curtis	6	1979	Eric Rasmussen	3
1980	Juan Eichelberger	141.1	1980	Chris Welsh	4	1980	Randy Jones Chris Welsh	2
	ŭ							
1982 1983	Tim Lollar Eric Show	232.2	1982 1983	Juan Eichelberger	9	1982 1983	Lollar and Show Eric Show	2
1983		200.2		Dave Dravecky		1983		
	Eric Show	206.2	1984	Dravecky, Lollar and Show	3		Dravecky and Lollar	2
1985	Eric Show	233.0	1985	LaMarr Hoyt	8	1985	LaMarr Hoyt	3
1986	Andy Hawkins	209.1	1986	Dravecky and Hawkins			Dravecky, Hawkins, Jones and Thurmond	1
1987	Eric Show	206.1	1987	Eric Show	5	1987	Eric Show	3
1988	Eric Show	234.2	1988	Eric Show	13	1988	Andy Hawkins	2
1989	Bruce Hurst	244.2	1989	Bruce Hurst	10	1989	Bruce Hurst	2
1990	Ed Whitson	228.2	1990	Bruce Hurst	9	1990	Bruce Hurst	4
1991	Andy Benes	223.0	1991	Benes and Hurst	4	1991	Greg Harris	2
1992	Andy Benes	231.1	1992	Bruce Hurst	6	1992	Bruce Hurst	4
1993	Andy Benes	230.2	1993	Benes and Gr. Harris	4	1993	Andy Benes	2
1994	Andy Benes	172.1	1994	Andy Ashby	4	1994	Andy Benes	2
1995	Joey Hamilton	204.1	1995	Ashby and Hamilton	2	1995	Ashby and Hamilton	2
1996	Joey Hamilton	211.2	1996	Joey Hamilton	3	1996	Joey Hamilton	1
1997	Andy Ashby	200.2	1997	Andy Ashby	2	1997	none	_
1998	Kevin Brown	257.0	1998	Kevin Brown	7	1998	Kevin Brown	3
1999	Woody Williams	208.1	1999	Andy Ashby	4	1999	Andy Ashby	3
2000	Matt Clement	205.0	2000	Woody Williams	4	2000	none	_
2001	Bobby Jones	195.0	2001	Adam Eaton	2	2001	Kevin Jarvis	1
2002	Brian Lawrence	210.0	2002	Brett Tomko	3	2002	Brian Lawrence	2
2003	Brian Lawrence	210.2	2003	Eaton and Lawrence	1	2003	none	_
2004	Brian Lawrence	203.0	2004	Brian Lawrence	2	2004	Brian Lawrence	1
2005	Jake Peavy	203.0	2005	Jake Peavy	3	2005	Jake Peavy	3
2006	Jake Peavy	202.1	2006	Jake Peavy	2	2006	Hensley and Park	1
2007	Jake Peavy	223.1	2007	Greg Maddux	1	2007	none	_
2008	Jake Peavy	173.2	2008	Banks, Peavy and Young	1	2008	none	_
	Kevin Correia	198.0		Correia and Peavy		2009	Kevin Correia	1
2010	Clayton Richard	201.2	2010	Latos and Richard	1	2010	Latos and Richard	1
2011	Mat Latos	194.1	2011	none	-	2011	none	_
2012	Clayton Richard	218.2	2012	Bass, Marquis, Richard and Volquez	1	2012	Marquis, Richard and Volquez	1
2013	Eric Stults	203.2	2013	Eric Stults	2	2013	Andrew Cashner	1
2014	lan Kennedy	201.0	2014	Cashner and Ross	2	2014	Andrew Cashner	2
2015	James Shields	202.1	2015	Tyson Ross	•	2015	none	_
2016	Luis Perdomo	146.2	2016	Luis Perdomo	1	2016	none	_
2017	Clayton Richard	197.1	2017	Clayton Richard	2	2017	Clayton Richard	1
2018	Clayton Richard	158.2	2018	none	_	2018	none	_
2019	Joey Lucchesi	163.2	2019	none Mile Classianes	-	2019	none Miles Clavinger	-
2020	Zach Davies	69.1	2020	Mike Clevinger	1	2020	Mike Clevinger	1

<sup>\*</sup>League Leader

Saves				ΙΔΙΙΝΙΔ	. PITCHING LEADERS	•			
1970   Tom Dukes   10		Saves	_	AIIIIOAL				Annearances	
1970   Non Dubles   10   1970   Worthy and Dubboon   34   1970   Ron Herbell   64   1971   Al Severinsen   8   1971   Clay Wirthy   36   1971   Al Severinsen   64   1972   Sever Afrin   37   1972   Servinsen   69   1973   Milke Caldwell   10   1973   Geref and Kirby   31   1973   Gary Ross   60   1974   Milke Caldwell   10   1973   Geref and Kirby   31   1973   Gary Ross   58   1974   Larry ktardy   76   1975   Friedles and Feref   9   1975   Bandy Jones   36   1975   Dave Domlin   67   1975   Rolla Feref   9   1975   Randy Jones   36   1975   Dave Domlin   67   1976   Rolla Metager   77   1976   Rolla Feregres   15   1977   Rolla Feregres   15   1977   Rolla Feregres   15   1977   Rolla Feregres   15   1977   Rolla Feregres   13   1979   Rolla Feregres   14   1970   Rolla Feregres   14   1970   Rolla Feregres   15   1980   Rolla Feregres   13   1981   Rolla Feregres   14   1980   Rolla Feregres   13   1981   Rolla Feregres   14   1980   Rolla Feregres   13   1981   Rolla Feregres   14   1980   Rolla Feregres   15   1980   Gary Lucas   13   1981   Rolla Feregres   24   1981   Gary Lucas   15   1982   Gary Lucas   17   1983   Fire Show   35   1984   Gassage and Lefferts   62   1985   Gary Lucas   17   1983   Fire Show   35   1984   Gassage and Lefferts   62   1985   Rolla Feregres   1986   Rolla Feregres   1986   Rolla Feregres   1988   Rolla Fe	1969		7	1969		35	1060		61
1971   Al-Severinssen   8   1971   Clay Kirby   36   1971   Al-Severinsen   59   1972   Mike Corkins   6   1972   Seve Arin   37   1972   Gary Ross   60   1973   Mike Corkins   10   1973   Mike Corkins   10   1973   Mike Corkins   10   1973   Mike Corkins   10   1974   Bill Gref   35   1974   Larry Hardy   76   1975   Entella and Greef   19   1974   Bill Gref   35   1974   Larry Hardy   76   1975   Butch Motzper   16   1976   Randy Jones   36   1975   Dav Contini   67   1977   Rollie Fingers   125   1977   Rollie Fingers   13   1978   Randy Jones   35   1977   Rollie Fingers   78   1978   Rollie Fingers   13   1979   Randy Jones   39   1979   Rollie Fingers   67   1978   Randy Jones   39   1979   Rollie Fingers   67   1980   Randy Jones   39   1979   Rollie Fingers   54   1980   Randy Jones   30   1981   Gary Lucas   57   1980   Randy Jones   30   1981   Randy Jones   30   1981   Randy Jones   30   1981   Randy Jones   30   1981   Randy Jones   3		-							
1972   Milac Corkinis   6   1972   Steve Arlin   37   1972   Gary Ross   60   1973   Milac Coldwell   10   1973   Gref and Kriby   31   1973   Gary Ross   58   1974   Vicente Romo   9   1974   Bill Gref   3   5   1974   Larry Harry   76   1975   Frisella and Gref   9   1975   Randy Jones   36   1975   Dave Tomlin   67   1976   Randy Jones   40   1976   Butch Mattger   77   1977   Rollie Fingers   15   1977   Bob Shirley   35   1977   Rollie Fingers   78   1978   Rollie Fingers   78   1978   Rollie Fingers   78   1978   Rollie Fingers   67   1979   Rollie Fingers   67   1970   Rollie Fingers   70   1970   Rollie Fingers   70   1970   Rollie Fingers   70   1970   Rollie Fingers   70   1970   Rollie Fing					•				
1973   Mile Caldwell   10   1973   Greif and Kirby   31   1973   Gary Ross   58   1974   Vicente Romon   9   1974   Bill Greif   35   1974   Larry Hurby   76   1975   Fiscilla and Greif   9   1975   Randy Jones   36   1975   Dave Tomilin   67   1976   Butch Mutzger   16   1976   Randy Jones   40   1976   Butch Mutzger   77   Rollie Fingers   135   1977   Rollie Fingers   137   1978   Randy Jones   39   1979   Rollie Fingers   78   1977   Rollie Fingers   13   1979   Randy Jones   39   1979   Rollie Fingers   54   1981   Gary Lucas   13   1981   Juan Eichelberger   24   1981   Gary Lucas   13   1981   Juan Eichelberger   24   1981   Gary Lucas   57   1982   Gary Lucas   13   1982   Tim Lollar   34   1982   Gary Lucas   65   1984   Gary Lucas   17   1983   Eric Show   35   1984   Gossage and Lefferts   62   1984   Rich Gossage   25   1984   Eric Show   35   1984   Gossage and Lefferts   62   1986   Rich Gossage   26   1985   Lollar and Whitson   34   1982   Craig Lefferts   63   1987   Lance McCullers   16   1987   Anny Benues   1988   Craig Lefferts   83   1987   Lance McCullers   16   1987   Anny Benues   1989   Mark Davis   28   1988   Hurst, Rasmussen and Whitson   33   1989   Mark Davis   28   1988   Hurst, Rasmussen and Whitson   33   1989   Mark Davis   66   1989   Andy Benues   34   1982   Randy Myers   66   1989   Randy Bayers   38   1932   Andy Benue   34   1992   Randy Myers   66   1999   Randy Myers   38   1932   Andy Benue   34   1993   Rand Mark Davis   27   1990   Randy Myers   38   1932   Andy Benue   34   1939   Randy Myers   66   1939   Randy Myers   38   1939   Mark Davis   27   1939   Randy Myers   38   1932   Andy Benue   34   1939   Randy Myers   66   1939   Randy Myers   38   1939   Randy Myers   39   1939   Randy Myers   67   1939   Randy Myers   67   1939   Randy Myers   68   Randy Myers   38   1932   Randy Myers   39   1939   Randy Myers   69   Randy My									
1974   Vicente Romo   9   1974   Bill Gref   35   1974   Larry Hardy   76     1975   Frisella and Gref   9   1975   Randy Jones   36   1975   Dave Tomito   67     1977   Rollie Fingers   **55   1977   Bob Shirley   35   1977   Rollie Fingers   78     1978   Rollie Fingers   **35   1977   Bob Shirley   35   1977   Rollie Fingers   78     1978   Rollie Fingers   **37   1978   Rondy Jones   39   1979   Rollie Fingers   78     1979   Rollie Fingers   **37   1978   Rondy Jones   39   1979   Rollie Fingers   67     1987   Rollie Fingers   **3   1989   Durat and Wise   27   1980   Rollie Fingers   66     1988   Gary Lucas   13   1982   Tim Lollar   34   1982   Gary Lucas   67     1982   Gary Lucas   13   1982   Tim Lollar   34   1982   Gary Lucas   67     1983   Gary Lucas   17   1983   Eric Show   33   1983   Luis DeLeon   63     1984   Rich Gossage   25   1984   Eric Show   35   1984   Gossage and Lufferts   60     1985   Rich Gossage   25   1984   Eric Show   35   1984   Gossage and Lufferts   60     1986   Rich Gossage   27   1986   Show and Whitson   31   1985   Craig Lufferts   60     1987   Lance McCullers   16   1987   Anny Hawkins   34   1987   Lance McCullers   78     1988   Mark Davis   24   1988   Hurst, Resmussen and Whitson   31   1988   Mark Davis   62     1989   Mark Davis   24   1989   Hurst, Resmussen and Whitson   33   1998   Mark Davis   62     1990   Craig Lufferts   23   1990   Bruce Hurst   33   1990   Greg Harris   73     1991   Craig Lufferts   23   1993   Greg Harris   35   1933   Gene Harris   73     1992   Craig Lufferts   23   1993   Greg Harris   35   1933   Gene Harris   74     1991   Trever Hoffman   42   1994   Andy Benes   33   1999   Mark Davis   66     1993   Gree Harris   23   1993   Greg Harris   35   1993   Gene Harris   57     1994   Trever Hoffman   42   1996   Ramilton and Tewbolsh Davis   33   1999   Dan Micel   66     2000   Trever Hoffman   43   2000   Brian Lawrence   34   2000   Trever Hoffman   70     2001   Trever Hoffman   42   2007   Maddux and Peavy   34   2007   T									
1975					,			•	
1976   Butch Metzger   16   1976   Randy Jones   40   1976   Butch Metzger   77   1977   Rolle Fingers   78   1977   Bob Shirley   35   1977   Rolle Fingers   67   1978   Randy Jones   39   1979   Rolle Fingers   67   1979   Rolle Fingers   67   1979   Rolle Fingers   67   1979   Rolle Fingers   67   1980   Rolle Fingers   54   1981   Randy Jones   39   1979   Rolle Fingers   54   1982   Gary Lucas   57   1982   Gary Lucas   57   1982   Gary Lucas   57   1983   Gary Lucas   13   1982   Tim Lollar   34   1982   Gary Lucas   57   1983   Gary Lucas   17   1983   Fric Show   33   1983   Lisi DeLeon   63   1984   Glossage   25   1984   Bric Show   35   1984   Glossage   26   1985   Lollar and Whitson   31   1985   Craig Lefferts   62   1986   Rich Gossage   27   1986   Rolle Fingers   38   1987   Lance McCullers   16   1987   Andy Hawkins   34   1987   Lance McCullers   18   1988   Hawkins   34   1987   Lance McCullers   78   1988   Mark Davis   23   1988   Hawkins   30   1989   Mark Davis   62   1989   Rolle Fingers   33   1990   Greg Harris   73   1991   Craig Lefferts   23   1990   Bruce Hurst   33   1990   Greg Harris   73   1991   Craig Lefferts   23   1991   Andy Benes   34   1992   Randy Myers   36   1992   Randy Myers   36   1993   Gene Harris   59   1993   Gene Harris   59   1994   Rever Hoffman   20   1994   Andy Benes   24   1995   Rever Hoffman   37   1997   Andy Ashaby   30   1997   Rever Hoffman   40   1999   Hamilton and Revisbury   33   1996   Rever Hoffman   43   2000   Roll Benes   34   1992   Rever Hoffman   45   1996   Rever Hoffman   46   2006   Rahe Peavy   37   2006   Rever Hoffman   47   2000   Rahe Revery   37   2001   Rever Hoffman   48   2001   Robby Jones   33   2001   Rever Hoffman   49   2005   Rever Hoffman   40   1999   Rever Hoffman   40   1999   Rever Hoffman   41   2004   Rever Hoffman									
1977   Rollie Fingers   *35   1977   Bob Shirley   35   1977   Rollie Fingers   78   1978   Golfor Perry   37   1978   Rollie Fingers   57   1978   Golfor Perry   37   1978   Rollie Fingers   54   1979   Randy Jones   39   1979   Rollie Fingers   54   1980   Rollie Fingers   56   1981   Gary Lucas   57   1980   Gurlia and Wise   27   1980   Rollie Fingers   66   1981   Gary Lucas   57   1982   Gary Lucas   57   1982   Gary Lucas   65   1984   Gary Lucas   65   1984   Gary Lucas   67   1983   Eric Show   33   1983   Luis DeLeon   63   1984   Gary Lucas   67   1983   File Show   33   1983   Luis DeLeon   63   1984   Gary Lucas   67   1985   Rich Gessage   26   1985   Lollar and Whitson   31   1985   Craig Lefferts   60   1986   Rich Gessage   27   1986   Show and Whitson   31   1985   Craig Lefferts   60   1986   Rich Gessage   27   1986   Show and Whitson   34   1986   Craig Lefferts   83   1987   Lance McCullers   78   Randy Rows   28   1988   Hawkins and Whitson   33   1988   Mark Davis   62   1989   Mark Davis   28   1988   Hawkins and Whitson   33   1989   Mark Davis   62   1989   Mark Davis   62   1989   Mark Davis   70   1999   Craig Lefferts   23   1990   Bruce Hurst   33   1990   Greg Harris   73   1991   Craig Lefferts   23   1991   Andy Benes   34   1992   Randy Myers   38   1992   Andy Benes   34   1992   Randy Myers   38   1992   Andy Benes   34   1992   Randy Myers   38   1992   Andy Benes   25   1994   Pedro Hoffman   55   1998   Gene Harris   59   1994   Revort Hoffman   42   1996   Hamilton and Towksbury   33   1996   Greyor Hoffman   70   1997   Tevor Hoffman   42   1996   Hamilton and Towksbury   33   1996   Tevor Hoffman   45   2000   Robby Jones   33   2001   Tevor Hoffman   47   2000   Robby Jones   33   2001   Tevor Hoffman   40   1999   Hitchcock and Williams   33   1999   Dan Midel   66   1999   Revort Hoffman   49   2000   Robby Jones   33   2001   Tevor Hoffman   40   20					•				
1978   Rollie Fingers   13   1979   Randy Jones   39   1979   Rollie Fingers   67   1979   Rollie Fingers   13   1979   Randy Jones   39   1979   Rollie Fingers   66   1981   Gary Lucas   13   1981   Juan Eicheberger   24   1981   Gary Lucas   57   1982   Gary Lucas   13   1982   Tim Lollar   34   1982   Gary Lucas   57   1983   Eric Show   33   1983   Luis Deleton   63   1984   Rollie Fingers   66   63   1984   Rollie Fingers   67   1983   Eric Show   35   1984   Gossage and Lefferts   62   1985   Rich Gossage   25   1984   Eric Show   35   1984   Gossage and Lefferts   62   1985   Rich Gossage   25   1985   Lollar and Whitson   31   1985   Craig Lefferts   62   1985   Rich Gossage   27   1986   Show and Whitson   34   1986   Craig Lefferts   63   1987   Lance McCullers   16   1987   Andy Hawkins   34   1987   Lance McCullers   78   1988   Hawkins and Whitson   33   1988   Mark Davis   28   1988   Hawkins and Whitson   33   1989   Mark Davis   70   1990   Craig Lefferts   23   1990   Bruce Hurst   33   1999   Greg Harris   70   1990   Craig Lefferts   23   1991   Andy Benes   33   1991   Maddux and Rodriguez   64   1992   Randy Myers   66   1993   Greg Harris   79   Revort Hoffman   20   1994   Andy Benes   34   1992   Randy Myers   66   1993   Greg Harris   79   Perfor Martinez   48   1995   Trevort Hoffman   20   1994   Andy Benes   35   1993   Gene Harris   50   1995   Trevort Hoffman   70   1997   Revort Hoffman   70   1998   Trevort Hoffman   70   1999   Trevort Hoffman   70   1999   Trevort Hoffman   70   1999   Trevort Hoffman   70   1990   Trevort Hoffman   70   19					•				
1979   Rollie Fingers   13   1979   Randy Jones   39   1979   Rollie Fingers   54		=			•			-	
1980   Rollie Fingers   23   1980   Curtis and Wise   27   1980   Rollie Fingers   66   1981   Gary Lucas   13   1981   Juan Eichelberger   24   1981   Gary Lucas   65   1982   Gary Lucas   65   1983   Gary Lucas   67   1984   Gary Lucas   68   1985   Gary Lucas   67   1984   Gary Lucas   67   1984   Gary Lucas   67   1986   Gary Lucas   67   1988   Mark Davis   28   1988   Hawkins and Whitson   33   1988   Mark Davis   67   1989   Mark Davis   44   1989   Hurst, Rasmussen and Whitson   33   1989   Mark Davis   67   1989   Gary Harris   67   1989   Gary Harris   70   1989   Gary Harri		<u>-</u>							
1981   Gary Lucas   13   1981   Juan Eichelberger   24   1981   Gary Lucas   57   1982   Gary Lucas   13   1982   Tim Lollar   34   1982   Gary Lucas   65   1984   Eric Show   33   1983   Luis Deleon   63   1984   Rich Gossage   25   1984   Eric Show   35   1984   Gossage and Lefferts   62   1985   Rich Gossage   26   1985   Lollar and Whitson   31   1985   Craig Lefferts   60   1986   Rich Gossage   26   1985   Show and Whitson   34   1986   Craig Lefferts   60   1986   Craig Lefferts   83   1987   Lance McCullers   16   1987   Andy Hawkins   34   1987   Lance McCullers   78   1988   Mark Davis   28   1988   Hurst, Rasmussen and Whitson   33   1988   Mark Davis   62   1989   Mark Davis   62   1990   Grag Harris   33   1998   Mark Davis   62   1990   Grag Harris   73   1991   Craig Lefferts   23   1990   Bruce Hurst   33   1990   Grag Harris   73   1991   Craig Lefferts   23   1990   Bruce Hurst   33   1991   Maddux and Rodriguez   64   1992   Andy Benes   33   1991   Maddux and Rodriguez   64   1992   Andy Benes   34   1992   Randy Myers   66   1993   Gene Harris   23   1993   Grag Harris   35   1993   Gene Harris   59   1994   Trevor Hoffman   20   1994   Andy Benes   25   1994   Pedro Martinez   48   1995   Trevor Hoffman   42   1996   Hamilton and Tewksbury   33   1996   Trevor Hoffman   70   1997   Trevor Hoffman   42   1996   Hamilton and Tewksbury   33   1995   Trevor Hoffman   70   1999   Trevor Hoffman   43   2000   Matt Clement   34   2000   Hoffman   40   1999   Hitchcock and Williams   33   1999   Dan Miceli   66   2000   Trevor Hoffman   43   2000   Bobby Jones   33   2001   Trevor Hoffman   70   1997   Trevor Hoffman   43   2001   Bobby Jones   33   2001   Trevor Hoffman   70   1994   Trevor Hoffman   43   2000   Bobby Jones   33   2001   Trevor Hoffman   70   1999   Trevor Hoffman   43   2000   Bobby Jones   33   2001   Trevor Hoffman   70   1999   Trevor Hoffman   43   2001   Bobby Jones   33   2001   Trevor Hoffman   70   1999   Trevor Hoffman   44   2004   Brian Lawrence   34   2004   Line E		•			,			•	
1982   Gary Lucas   13   1982   Tim Lollar   34   1982   Gary Lucas   65     1983   Gary Lucas   17   1983   Eric Show   33   1983   Luis DeLeon   63     1984   Rich Gossage   25   1984   Eric Show   35   1984   Gossage   1985     1985   Rich Gossage   26   1985   Lular and Whitson   31   1985   Craig Lefferts   62     1986   Rich Gossage   21   1986   Show and Whitson   34   1986   Craig Lefferts   83     1987   Lance McCullers   16   1987   Andy Hawkins   34   1986   Craig Lefferts   83     1988   Mark Davis   28   1988   Hawkins and Whitson   33   1988   Mark Davis   62     1989   Mark Davis   28   1998   Hawkins and Whitson   33   1989   Mark Davis   70     1990   Craig Lefferts   23   1990   Bruce Hurst   33   1990   Greg Harris   73     1991   Craig Lefferts   23   1991   Andy Benes   33   1991   Mady and Rodriguez   64     1992   Randy Myers   38   1992   Andy Benes   34   1992   Randy Myers   66     1993   Gene Harris   23   1993   Greg Harris   35   1993   Gene Harris   59     1994   Trevor Hoffman   20   1994   Andy Benes   25   1994   Pedro Martinez   48     1995   Trevor Hoffman   42   1996   Hamilton and levisbury   31   1995   Trevor Hoffman   70     1998   Trevor Hoffman   42   1996   Hamilton and levisbury   33   1995   Trevor Hoffman   70     1998   Trevor Hoffman   43   2000   Mat Clement   34   2000   Hoffman and Malker   70     1999   Trevor Hoffman   43   2000   Mat Clement   34   2000   Hoffman and Malker   70     2001   Trevor Hoffman   43   2001   Bobby Jones   33   2001   Trevor Hoffman   70     2001   Trevor Hoffman   43   2001   Bobby Jones   33   2001   Trevor Hoffman   62     2002   Trevor Hoffman   43   2002   Bret Tombo   32   2002   Jeremy Fikac   65     2003   Rod Beck   20   2003   Brian Lawrence   34   2004   Linebrink and Usuka   73     2005   Trevor Hoffman   43   2001   Garland and Richard   33   2001   Trevor Hoffman   70     2006   Trevor Hoffman   42   2007   Maddus and Peavy   34   2006   Embree and Linebrink   73     2006   Trevor Hoffman   42   2007   Maddus and Pea									
1983   Gary Lucas   17   1983   Eric Show   33   1983   Luis DeLeon   63     1984   Rich Gossage   25   1984   Eric Show   35   1984   Gossage and Lefferts   62     1985   Rich Gossage   26   1985   Lollar and Whitson   31   1986   Craig Lefferts   83     1987   Lance McCullers   16   1987   Andy Hawkins   34   1986   Craig Lefferts   83     1988   Mark Davis   28   1988   Hawkins and Whitson   33   1988   Mark Davis   70     1989   Mark Davis   *44   1989   Hurst, Rasmussen and Whitson   33   1989   Mark Davis   70     1989   Craig Lefferts   23   1989   Bruce Hurst   33   1989   Mark Davis   70     1990   Craig Lefferts   23   1991   Andy Benes   33   1991   Maddux and Rodriguez   64     1992   Randy Myers   38   1992   Andy Benes   33   1991   Maddux and Rodriguez   64     1992   Randy Myers   38   1992   Andy Benes   34   1992   Randy Myers   66     1993   Gene Harris   23   1993   Greg Harris   35   1993   Gene Harris   59     1994   Trevor Hoffman   20   1994   Andy Benes   25   1994   Pedro Martinez   48     1995   Trevor Hoffman   42   1996   Hamilton and Tewsbury   33   1996   Trevor Hoffman   70     1997   Trevor Hoffman   42   1996   Hamilton and Tewsbury   33   1999   Trevor Hoffman   70     1998   Trevor Hoffman   43   2000   Matt Clement   34   2000   Hoffman and Micali   67     1999   Trevor Hoffman   43   2000   Matt Clement   34   2000   Hoffman and Micali   67     2001   Trevor Hoffman   43   2000   Matt Clement   34   2000   Hoffman and Micali   67     2002   Trevor Hoffman   43   2000   Bobby Jones   33   2001   Trevor Hoffman   70     2004   Trevor Hoffman   43   2000   Bobby Jones   33   2000   Hoffman and Micali   67     2005   Trevor Hoffman   43   2000   Bobby Jones   33   2000   Hoffman and Micali   67     2006   Trevor Hoffman   43   2000   Bobby Jones   33   2000   Hoffman and Micali   67     2007   Trevor Hoffman   44   2004   Brian Lawrence   34   2000   Hoffman and Micali   67     2006   Trevor Hoffman   43   2000   Brian Lawrence   34   2000   Hoffman   67     2007   Heath Bell		•			· ·			•	
1984   Rich Gossage   25   1984   Eric Show   35   1984   Gossage and Lefferts   62     1985   Rich Gossage   26   1985   Lollar and Whitson   31   1986   Craig Lefferts   63     1986   Rich Gossage   21   1986   Show and Whitson   34   1986   Craig Lefferts   83     1987   Lance McCullers   16   1987   Andy Hawkins   34   1987   Lance McCullers   78     1988   Mark Davis   28   1988   Hawkins and Whitson   33   1988   Mark Davis   62     1989   Mark Davis   24   1989   Hurst, Rasmussen and Whitson   33   1989   Mark Davis   70     1990   Craig Lefferts   23   1990   Bruce Hurst   33   1990   Greg Harris   73     1991   Craig Lefferts   23   1991   Andy Benes   33   1991   Maddux and Rodriguez   64     1992   Randy Myers   38   1992   Andy Benes   34   1992   Randy Myers   66     1993   Gene Harris   23   1993   Greg Harris   35   1993   Gene Harris   59     1994   Trevor Hoffman   20   1994   Andy Benes   25   1994   Pedro Martinez   48     1995   Trevor Hoffman   31   1995   Andy Ashby   31   1995   Trevor Hoffman   50     1996   Trevor Hoffman   42   1996   Hamilton and Tewksbury   33   1996   Trevor Hoffman   70     1997   Trevor Hoffman   45   1998   Kevin Brown   35   1998   Dan Miceli   67     1999   Trevor Hoffman   43   2000   Matt Clement   34   2000   Hoffman   40   1999   Hitchcock and Williams   33   1999   Dan Miceli   67     2001   Trevor Hoffman   43   2001   Bobby Jones   33   2001   Trevor Hoffman   62     2002   Trevor Hoffman   43   2001   Bobby Jones   33   2001   Trevor Hoffman   62     2003   Rod Beck   20   2003   Brian Lawrence   34   2004   Linebrink   73     2004   Trevor Hoffman   43   2005   Brian Lawrence   34   2006   Berbrea and Linebrink   73     2007   Trevor Hoffman   44   2006   Bake Peavy   27   2008   Heath Bell   74     2009   Heath Bell   47   2010   Garland and Richard   33   2010   Luke Gregerson   72     2011   Heath Bell   47   2010   Garland and Richard   33   2010   Luke Gregerson   72     2011   Heath Bell   47   2010   Garland and Richard   33   2010   Luke Greg		,							
1986   Rich Gossage   26   1985		•							
1986   Rich Gossage   21   1986   Show and Whitson   34   1986   Craig Lefferts   83     1987   Lance McCullers   16   1987   Andy Hawkins   34   1987   Lance McCullers   78     1988   Mark Davis   28   1988   Hawkins and Whitson   33   1988   Mark Davis   62     1989   Mark Davis   *44   1989   Hurst, Rasmussen and Whitson   33   1999   Mark Davis   70     1990   Craig Lefferts   23   1990   Bruce Hurst   33   1990   Greg Harris   73     1991   Craig Lefferts   23   1991   Andy Benes   33   1991   Madux and Rodriguez   64     1992   Randy Myers   38   1992   Andy Benes   34   1992   Randy Myers   66     1993   Gene Harris   23   1993   Greg Harris   35   1993   Gene Harris   59     1994   Trevor Hoffman   20   1994   Andy Benes   25   1994   Pedro Martinez   48     1995   Trevor Hoffman   31   1995   Andy Ashby   31   1995   Trevor Hoffman   55     1996   Trevor Hoffman   42   1996   Hamilton and Tewksbury   33   1996   Trevor Hoffman   70     1997   Trevor Hoffman   37   1997   Andy Ashby   30   1997   Trevor Hoffman   70     1998   Trevor Hoffman   40   1999   Hitchcock and Williams   33   1999   Dan Miceli   66     2000   Trevor Hoffman   43   2000   Matt Clement   34   2000   Hoffman and Walker   70     2001   Trevor Hoffman   43   2001   Bobby Jones   33   2001   Trevor Hoffman   70     2001   Trevor Hoffman   43   2001   Bobby Jones   33   2001   Trevor Hoffman   70     2001   Trevor Hoffman   43   2001   Bobby Jones   33   2001   Trevor Hoffman   70     2001   Trevor Hoffman   43   2001   Bobby Jones   33   2001   Trevor Hoffman   70     2001   Trevor Hoffman   41   2004   Brian Lawrence   34   2004   Linebrink   73     2005   Trevor Hoffman   42   2007   Maddux and Peavy   34   2007   Heath Bell   81     2006   Trevor Hoffman   42   2007   Maddux and Peavy   34   2007   Heath Bell   81     2008   Trevor Hoffman   42   2007   Maddux and Peavy   34   2007   Heath Bell   81     2009   Heath Bell   47   2010   Garland and Richard   33   2010   Like Gregerson   74     2010   Heath Bell   43   2011   Latos		<u>-</u>						-	
1987   Lance McCullers   16   1987   Andy Hawkins   34   1987   Lance McCullers   78   78   78   78   78   78   78   7		-						-	
1988   Mark Davis   28   1988   Hawkins and Whitson   33   1988   Mark Davis   62     1989   Mark Davis   *44   1989   Hurst, Rasmussen and Whitson   33   1989   Mark Davis   70     1990   Craig Lefferts   23   1990   Bruce Hurst   33   1990   Greg Harris   73     1991   Craig Lefferts   23   1991   Andy Benes   34   1992   Randy Myers   66     1992   Randy Myers   38   1992   Andy Benes   34   1992   Randy Myers   66     1993   Gene Harris   23   1993   Greg Harris   35   1993   Gene Harris   59     1994   Trevor Hoffman   20   1994   Andy Benes   25   1994   Pedro Martinez   48     1995   Trevor Hoffman   31   1995   Andy Ashby   31   1995   Trevor Hoffman   70     1996   Trevor Hoffman   42   1996   Hamilton and Tewksbury   33   1996   Trevor Hoffman   70     1997   Trevor Hoffman   *53   1998   Kevin Brown   35   1998   Dan Micell   67     1998   Trevor Hoffman   40   1999   Hitchcock and Williams   33   1999   Dan Micell   67     2000   Trevor Hoffman   43   2000   Matt Clement   34   2000   Hoffman and Walker   70     2001   Trevor Hoffman   43   2001   Bobby Jones   33   2001   Trevor Hoffman   62     2002   Trevor Hoffman   43   2002   Brett Tomko   32   2002   Jeremy Fikac   65     2003   Rod Beck   20   2003   Brian Lawrence   33   2003   Mike Matthews   77     2004   Trevor Hoffman   44   2004   Brian Lawrence   34   2004   Linebrink   73     2005   Trevor Hoffman   42   2007   Maddux and Pearvy   32   2006   Embree and Linebrink   73     2006   Trevor Hoffman   42   2007   Maddux and Pearvy   27   2008   Heath Bell   74     2009   Heath Bell   47   2010   Garland and Richard   33   2011   Like Gregerson   72     2010   Heath Bell   47   2010   Garland and Richard   33   2014   They great   70     2011   Heath Bell   47   2010   Garland and Richard   33   2014   They great   70     2016   Ferrando Rodney   17   2015   Christian Friedrich   23   2016   Brad Hand   72     2016   Ferrando Rodney   17   2016   Christian Friedrich   32   2017   Brad Hand   72     2017   Brad Hand   21   2017   Chacin an									
1989   Mark Davis   *44   1989   Hurst, Rasmussen and Whitson   33   1989   Mark Davis   70     1990   Craig Lefferts   23   1990   Bruce Hurst   33   1990   Greg Harris   73     1991   Craig Lefferts   23   1991   Andy Benes   33   1991   Maddux and Rodriguez   64     1992   Randy Myers   38   1992   Andy Benes   34   1992   Randy Myers   66     1993   Gene Harris   23   1993   Greg Harris   35   1993   Gene Harris   59     1994   Trevor Hoffman   20   1994   Andy Benes   25   1994   Pedro Martinez   48     1995   Trevor Hoffman   31   1995   Andy Ashby   31   1995   Trevor Hoffman   70     1996   Trevor Hoffman   42   1996   Hamilton and Tewksbury   33   1996   Trevor Hoffman   70     1997   Trevor Hoffman   *53   1998   Kevin Brown   35   1998   Dan Miceli   67     1999   Trevor Hoffman   40   1999   Hitchcok and Williams   33   1999   Dan Miceli   67     1999   Trevor Hoffman   43   2000   Matt Clement   34   2000   Hoffman and Walker   70     2001   Trevor Hoffman   43   2001   Bobby Jones   33   2001   Trevor Hoffman   62     2002   Trevor Hoffman   43   2001   Bobby Jones   33   2001   Trevor Hoffman   62     2003   Rod Beck   20   2003   Brian Lawrence   34   2004   Linebrink   73     2005   Trevor Hoffman   43   2006   Brian Lawrence   34   2004   Linebrink   73     2006   Trevor Hoffman   44   2004   Brian Lawrence   33   2005   Scott Linebrink   73     2005   Trevor Hoffman   44   2004   Brian Lawrence   34   2004   Linebrink   73     2006   Trevor Hoffman   44   2004   Brian Lawrence   34   2006   Embree and Linebrink   73     2006   Trevor Hoffman   46   2006   Jake Peavy   32   2006   Embree and Linebrink   73     2007   Trevor Hoffman   47   2016   Garland and Richard   33   2010   Luke Gregerson   72     2010   Heath Bell   47   2010   Garland and Richard   33   2010   Luke Gregerson   72     2011   Heath Bell   47   2010   Garland and Richard   33   2010   Luke Gregerson   73     2015   Craig Kimbrel   24   2017   Chacin and Richard   32   2016   Brad Hand   72     2016   Fernando Rodney   17					•				
1990   Craig Lefferts   23   1990   Bruce Hurst   33   1990   Greg Harris   73   1991   Craig Lefferts   23   1991   Andy Benes   33   1991   Maddux and Rodriguez   64   1992   Randy Myers   66   68   68   68   69   68   68   69   68   68									
1991   Craig Lefferts   23   1991   Andy Benes   33   1991   Maddux and Rodriguez   64     1992   Randy Myers   38   1992   Andy Benes   34   1992   Randy Myers   66     1993   Gene Harris   23   1993   Greg Harris   35   1993   Gene Harris   59     1994   Trevor Hoffman   20   1994   Andy Benes   25   1994   Pedro Martinez   48     1995   Trevor Hoffman   31   1995   Andy Ashby   31   1995   Trevor Hoffman   55     1996   Trevor Hoffman   42   1996   Hamilton and Tewksbury   33   1996   Trevor Hoffman   70     1997   Trevor Hoffman   43   1997   Andy Ashby   30   1997   Trevor Hoffman   70     1998   Trevor Hoffman   43   1998   Kevin Brown   35   1998   Dan Miceli   67     1999   Trevor Hoffman   43   2000   Matt Clement   34   2000   Hoffman and Walker   70     2001   Trevor Hoffman   43   2000   Matt Clement   34   2000   Hoffman and Walker   70     2002   Trevor Hoffman   38   2002   Brett Tomko   32   2002   Jeremy Fikac   65     2003   Rod Beck   20   2003   Brian Lawrence   33   2003   Mike Matthews   77     2004   Trevor Hoffman   43   2006   Brian Lawrence   34   2000   Linebrink and Otsuka   73     2006   Trevor Hoffman   43   2005   Brian Lawrence   34   2006   Embree and Linebrink   73     2006   Trevor Hoffman   44   2006   Jake Peavy   32   2006   Embree and Linebrink   73     2007   Trevor Hoffman   42   2007   Maddux and Peavy   34   2007   Heath Bell   81     2008   Trevor Hoffman   42   2007   Maddux and Reavy   34   2007   Like Gregerson   72     2010   Heath Bell   44   2009   Kevin Correia   33   2010   Like Gregerson   73     2011   Heath Bell   47   2010   Garland and Richard   33   2013   Luke Gregerson   73     2012   Huston Street   23   2012   Clayton Richard   33   2013   Luke Gregerson   73     2014   Huston Street   24   2014   Latos and Stauffer   31   2011   Chad Qualls   77     2016   Fernando Rodney   17   2016   Christian Friedrich   23   2016   Brad Hand   *82     2017   Brad Hand   21   2017   Chacin and Richard   32   2017   Brad Hand   *82     2017   Brad Hand   21   20									
1992   Randy Myers   38   1992   Andy Benes   34   1992   Randy Myers   66     1993   Gene Harris   23   1993   Greg Harris   35   1993   Gene Harris   59     1994   Trevor Hoffman   20   1994   Andy Benes   25   1994   Pedro Martinez   48     1995   Trevor Hoffman   31   1995   Andy Ashby   31   1995   Trevor Hoffman   70     1996   Trevor Hoffman   42   1996   Hamilton and Tewksbury   33   1996   Trevor Hoffman   70     1997   Trevor Hoffman   45   1998   Kevin Brown   35   1998   Dan Miceli   67     1999   Trevor Hoffman   40   1999   Hitchcock and Williams   33   1999   Dan Miceli   67     1999   Trevor Hoffman   43   2000   Matt Clement   34   2000   Hoffman and Walker   70     2001   Trevor Hoffman   43   2001   Bobby Jones   33   2001   Trevor Hoffman   62     2002   Trevor Hoffman   43   2001   Bobby Jones   33   2001   Trevor Hoffman   62     2003   Rod Beck   20   2003   Brian Lawrence   33   2003   Mike Matthews   77     2004   Trevor Hoffman   41   2004   Brian Lawrence   34   2004   Linebrink and Otsuka   73     2005   Trevor Hoffman   43   2005   Brian Lawrence   33   2005   Scott Linebrink   73     2006   Trevor Hoffman   42   2007   Maddux and Peavy   34   2007   Heath Bell   81     2008   Trevor Hoffman   30   2008   Jake Peavy   27   2008   Heath Bell   74     2009   Heath Bell   42   2009   Kevin Correia   33   2010   Luke Gregerson   72     2010   Heath Bell   44   2010   Garland and Richard   33   2011   Latos and Stauffer   31   2011   Chad Qualls   77     2012   Huston Street   23   2012   Clayton Richard   33   2015   Joaquin Benoit   67     2016   Fernando Rodney   17   2016   Christian Friedrich   23   2016   Brad Hand   72     2017   Brad Hand   21   2017   Chacin and Richard   32   2017   Brad Hand   72     2017   Brad Hand   21   2017   Chacin and Richard   32   2017   Brad Hand   72     2017   Brad Hand   21   2017   Chacin and Richard   32   2017   Brad Hand   72     2018   Fernando Rodney   17   2016   Christian Friedrich   23   2017   Brad Hand   72     2017   Brad Hand   21		<del>_</del>							
1993   Gene Harris   23   1993   Greg Harris   35   1993   Gene Harris   59     1994   Trevor Hoffman   20   1994   Andy Benes   25   1994   Pedro Martinez   48     1995   Trevor Hoffman   31   1995   Andy Ashby   31   1995   Trevor Hoffman   55     1996   Trevor Hoffman   42   1996   Hamilton and Tewksbury   33   1995   Trevor Hoffman   70     1997   Trevor Hoffman   37   1997   Andy Ashby   30   1997   Trevor Hoffman   70     1998   Trevor Hoffman   *53   1998   Kevin Brown   35   1998   Dan Miceli   67     1999   Trevor Hoffman   40   1999   Hitchcock and Williams   33   1999   Dan Miceli   66     2000   Trevor Hoffman   43   2000   Matt Clement   34   2000   Hoffman and Walker   70     2001   Trevor Hoffman   43   2001   Bobby Jones   33   2001   Trevor Hoffman   62     2002   Trevor Hoffman   38   2002   Brett Tomko   32   2002   Jeremy Fikac   65     2003   Rod Beck   20   2003   Brian Lawrence   33   2003   Mike Matthews   77     2004   Trevor Hoffman   41   2004   Brian Lawrence   33   2005   Scott Linebrink   73     2005   Trevor Hoffman   43   2005   Brian Lawrence   33   2005   Scott Linebrink   73     2006   Trevor Hoffman   44   2006   Jake Peavy   32   2006   Embree and Linebrink   73     2007   Trevor Hoffman   42   2007   Maddux and Peavy   34   2007   Heath Bell   81     2008   Trevor Hoffman   42   2009   Kevin Correia   33   2009   Luke Gregerson   74     2010   Heath Bell   47   2010   Garland and Richard   33   2010   Luke Gregerson   75     2011   Heath Bell   43   2011   Latos and Stauffer   31   2011   Chad Qualls   77     2012   Huston Street   23   2012   Clayton Richard   33   2014   Thayer and Torres   76     2016   Grajd Kimbrel   39   2015   Ross and Shields   33   2015   Joaquin Benolt   67     2016   Fernando Rodney   17   2016   Christian Friedrich   23   2016   Brad Hand   78     2017   Brad Hand   21   2017   Chacin and Richard   32   2017   Brad Hand   78     2017   Brad Hand   21   2017   Chacin and Richard   32   2017   Brad Hand   78     2018   Fernando Rodney   17   201		-			•			-	
1994   Trevor Hoffman   20   1994   Andy Benes   25   1994   Pedro Martinez   48   1995   Trevor Hoffman   31   1995   Andy Ashby   31   1995   Trevor Hoffman   55   1996   Trevor Hoffman   42   1996   Hamilton and Tewksbury   33   1996   Trevor Hoffman   70   1997   Trevor Hoffman   37   1997   Andy Ashby   30   1997   Trevor Hoffman   70   1998   Trevor Hoffman   40   1999   Hitchcock and Williams   33   1999   Dan Miceli   67   1999   Trevor Hoffman   40   1999   Hitchcock and Williams   33   1999   Dan Miceli   66   2000   Trevor Hoffman   43   2000   Matt Clement   34   2000   Hoffman and Walker   70   2001   Trevor Hoffman   43   2001   Bobby Jones   33   2001   Trevor Hoffman   62   2002   Trevor Hoffman   38   2002   Brett Tomko   32   2002   Jeremy Fikac   65   2003   Rod Beck   20   2003   Brian Lawrence   33   2003   Mike Matthews   77   2004   Trevor Hoffman   41   2004   Brian Lawrence   34   2004   Linebrink and Otsuka   73   2006   Trevor Hoffman   43   2005   Brian Lawrence   34   2004   Linebrink and Otsuka   73   2006   Trevor Hoffman   44   2006   Jake Peavy   32   2006   Embree and Linebrink   73   2007   Trevor Hoffman   42   2007   Maddux and Peavy   34   2007   Heath Bell   81   2008   Trevor Hoffman   30   2008   Jake Peavy   27   2008   Heath Bell   74   2009   Kevin Correia   33   2009   Luke Gregerson   72   2001   Heath Bell   44   2009   Kevin Correia   33   2010   Luke Gregerson   75   2011   Heath Bell   43   2011   Latos and Stauffer   31   2011   Chad Qualls   77   2012   Huston Street   23   2013   Eric Stults   33   2014   Thayer and Torres   70   2015   Craig Kimbrel   39   2015   Ross and Shields   33   2016   Brad Hand   72   2016   Fernando Rodney   17   2016   Christian Friedrich   23   2016   Brad Hand   72   2016   Fernando Rodney   17   2016   Christian Friedrich   23   2017   Brad Hand   72   2017   Chacin and Richard   32   2017   Brad Hand   72   2017   Chacin and Richard   32   2017   Brad Hand   72   2017   Chacin and Richard   32   2017   Brad Hand   72   2017									
1995   Trevor Hoffman   31   1995   Andy Ashby   31   1995   Trevor Hoffman   55   1996   Trevor Hoffman   42   1996   Hamilton and Tewksbury   33   1996   Trevor Hoffman   70   1997   Trevor Hoffman   37   1997   Andy Ashby   30   1997   Trevor Hoffman   70   1998   Trevor Hoffman   53   1998   Kevin Brown   35   1998   Dan Miceli   67   1999   Trevor Hoffman   40   1999   Hitchcock and Williams   33   1999   Dan Miceli   66   67   67   67   67   67   67   6					•				
Trevor Hoffman   42   1996   Hamilton and Tewksbury   33   1996   Trevor Hoffman   70   1997   Trevor Hoffman   37   1997   Andy Ashby   30   1997   Trevor Hoffman   70   1998   Trevor Hoffman   *53   1998   Kevin Brown   35   1998   Dan Miceli   67   1999   Trevor Hoffman   40   1999   Hitchcock and Williams   33   1999   Dan Miceli   66   66   66   66   66   66   66	1995	Trevor Hoffman			•				
1997   Trevor Hoffman   37   1997   Andy Ashby   30   1997   Trevor Hoffman   70   1998   Trevor Hoffman   *53   1998   Kevin Brown   35   1998   Dan Miceli   67   1999   Trevor Hoffman   40   1999   Hitchcock and Williams   33   1999   Dan Miceli   66   2000   Trevor Hoffman   43   2000   Matt Clement   34   2000   Hoffman and Walker   70   2001   Trevor Hoffman   43   2001   Bobby Jones   33   2001   Trevor Hoffman   62   2002   Trevor Hoffman   38   2002   Brett Tomko   32   2002   Jeremy Fikac   65   2003   Rod Beck   20   2003   Brian Lawrence   33   2003   Mike Matthews   77   2004   Trevor Hoffman   41   2004   Brian Lawrence   34   2004   Linebrink and Otsuka   73   2005   Trevor Hoffman   43   2005   Brian Lawrence   33   2005   Scott Linebrink   73   2006   Trevor Hoffman   43   2005   Brian Lawrence   33   2005   Scott Linebrink   73   2006   Trevor Hoffman   44   2006   Jake Peavy   32   2006   Embree and Linebrink   73   2007   Trevor Hoffman   42   2007   Maddux and Peavy   34   2007   Heath Bell   81   2008   Trevor Hoffman   30   2008   Jake Peavy   27   2008   Heath Bell   74   2009   Heath Bell   47   2010   Garland and Richard   33   2010   Luke Gregerson   72   2011   Heath Bell   43   2011   Latos and Stauffer   31   2011   Chad Qualls   77   2012   Huston Street   23   2012   Clayton Richard   33   2014   Thayer and Torres   70   2015   Craig Kimbrel   39   2015   Ross and Shields   33   2016   Brad Hand   72   2016   Fernando Rodney   17   2016   Christian Friedrich   23   2016   Brad Hand   72   2017   Brad Hand   72   2017   Brad Hand   72   2017   Chacin and Richard   32   2017   Brad Hand   72   2017   Brad Hand   21   2017   Chacin and Richard   32   2017   Brad Hand   72   2017   Brad Hand   73   2017   Brad Hand   74   2017   2018   Christian Friedrich   23   2017   Brad Hand   72   2017   Brad Hand   74   2017   C									
Trevor Hoffman   *53   1998   Kevin Brown   35   1998   Dan Miceli   67		Trevor Hoffman			<u>-</u>	30		Trevor Hoffman	
1999         Trevor Hoffman         40         1999         Hitchcock and Williams         33         1999         Dan Miceli         66           2000         Trevor Hoffman         43         2000         Matt Clement         34         2000         Hoffman and Walker         70           2001         Trevor Hoffman         43         2001         Bobby Jones         33         2001         Trevor Hoffman         62           2002         Trevor Hoffman         38         2002         Brett Tomko         32         2002         Jeremy Fikac         65           2003         Rod Beck         20         2003         Brian Lawrence         33         2003         Mike Matthews         77           2004         Trevor Hoffman         41         2004         Brian Lawrence         34         2004         Linebrink and Otsuka         73           2005         Trevor Hoffman         43         2005         Brian Lawrence         33         2005         Scott Linebrink         73           2005         Trevor Hoffman         43         2005         Brian Lawrence         33         2005         Embrea and Linebrink         73           2007         Trevor Hoffman         42         2007					• •				
2000         Trevor Hoffman         43         2000         Matt Clement         34         2000         Hoffman and Walker         70           2001         Trevor Hoffman         43         2001         Bobby Jones         33         2001         Trevor Hoffman         62           2002         Trevor Hoffman         38         2002         Brett Tomko         32         2002         Jeremy Fikac         65           2003         Rod Beck         20         2003         Brian Lawrence         33         2003         Mike Matthews         77           2004         Trevor Hoffman         41         2004         Brian Lawrence         34         2004         Linebrink and Otsuka         73           2005         Trevor Hoffman         43         2005         Brian Lawrence         33         2005         Scott Linebrink         73           2006         Trevor Hoffman         46         2006         Jake Peavy         32         2006         Embree and Linebrink         73           2007         Trevor Hoffman         42         2007         Maddux and Peavy         34         2007         Heath Bell         81           2008         Trevor Hoffman         30         2008         Jake	1999	Trevor Hoffman	40	1999	Hitchcock and Williams	33	1999	Dan Miceli	66
2002         Trevor Hoffman         38         2002         Brett Tomko         32         2002         Jeremy Fikac         65           2003         Rod Beck         20         2003         Brian Lawrence         33         2003         Mike Matthews         77           2004         Trevor Hoffman         41         2004         Brian Lawrence         34         2004         Linebrink and Otsuka         73           2005         Trevor Hoffman         43         2005         Brian Lawrence         33         2005         Scott Linebrink         73           2006         Trevor Hoffman         46         2006         Jake Peavy         32         2006         Embree and Linebrink         73           2007         Trevor Hoffman         42         2007         Maddux and Peavy         34         2007         Heath Bell         81           2008         Trevor Hoffman         30         2008         Jake Peavy         27         2008         Heath Bell         41           2009         Heath Bell         42         2009         Kevin Correia         33         2009         Luke Gregerson         72           2010         Heath Bell         47         2010         Garland and Richard </td <td></td> <td></td> <td></td> <td></td> <td></td> <td></td> <td></td> <td>Hoffman and Walker</td> <td></td>								Hoffman and Walker	
2002         Trevor Hoffman         38         2002         Brett Tomko         32         2002         Jeremy Fikac         65           2003         Rod Beck         20         2003         Brian Lawrence         33         2003         Mike Matthews         77           2004         Trevor Hoffman         41         2004         Brian Lawrence         34         2004         Linebrink and Otsuka         73           2005         Trevor Hoffman         43         2005         Brian Lawrence         33         2005         Scott Linebrink         73           2006         Trevor Hoffman         46         2006         Jake Peavy         32         2006         Embree and Linebrink         73           2007         Trevor Hoffman         42         2007         Maddux and Peavy         34         2007         Heath Bell         81           2008         Trevor Hoffman         30         2008         Jake Peavy         27         2008         Heath Bell         74           2009         Heath Bell         42         2009         Kevin Correia         33         2009         Luke Gregerson         72           2010         Heath Bell         47         2010         Garland and Richard </td <td>2001</td> <td>Trevor Hoffman</td> <td>43</td> <td>2001</td> <td>Bobby Jones</td> <td>33</td> <td>2001</td> <td>Trevor Hoffman</td> <td>62</td>	2001	Trevor Hoffman	43	2001	Bobby Jones	33	2001	Trevor Hoffman	62
2003         Rod Beck         20         2003         Brian Lawrence         33         2003         Mike Matthews         77           2004         Trevor Hoffman         41         2004         Brian Lawrence         34         2004         Linebrink and Otsuka         73           2005         Trevor Hoffman         43         2005         Brian Lawrence         33         2005         Scott Linebrink         73           2006         Trevor Hoffman         *46         2006         Jake Peavy         32         2006         Embree and Linebrink         73           2007         Trevor Hoffman         42         2007         Maddux and Peavy         34         2007         Heath Bell         81           2008         Trevor Hoffman         30         2008         Jake Peavy         27         2008         Heath Bell         74           2009         Heath Bell         *42         2009         Kevin Correia         33         2009         Luke Gregerson         72           2010         Heath Bell         47         2010         Garland and Richard         33         2010         Luke Gregerson         77           2012         Huston Street         23         2012         Clayton Ri	2002	Trevor Hoffman	38	2002	•	32	2002	Jeremy Fikac	65
2005         Trevor Hoffman         43         2005         Brian Lawrence         33         2005         Scott Linebrink         73           2006         Trevor Hoffman         *46         2006         Jake Peavy         32         2006         Embree and Linebrink         73           2007         Trevor Hoffman         42         2007         Maddux and Peavy         34         2007         Heath Bell         81           2008         Trevor Hoffman         30         2008         Jake Peavy         27         2008         Heath Bell         74           2009         Heath Bell         *42         2009         Kevin Correia         33         2009         Luke Gregerson         72           2010         Heath Bell         47         2010         Garland and Richard         33         2010         Luke Gregerson         80           2011         Heath Bell         43         2011         Latos and Stauffer         31         2011         Chad Qualls         77           2012         Huston Street         23         2012         Clayton Richard         #33         2012         Luke Gregerson         77           2013         Huston Street         23         2013         Eric Stults		Rod Beck			Brian Lawrence			•	
2006         Trevor Hoffman         *46         2006         Jake Peavy         32         2006         Embree and Linebrink         73           2007         Trevor Hoffman         42         2007         Maddux and Peavy         34         2007         Heath Bell         81           2008         Trevor Hoffman         30         2008         Jake Peavy         27         2008         Heath Bell         74           2009         Heath Bell         *42         2009         Kevin Correia         33         2009         Luke Gregerson         72           2010         Heath Bell         47         2010         Garland and Richard         33         2010         Luke Gregerson         80           2011         Heath Bell         43         2011         Latos and Stauffer         31         2011         Chad Qualls         77           2012         Huston Street         23         2012         Clayton Richard         #33         2012         Luke Gregerson         77           2013         Huston Street         23         2013         Eric Stults         33         2013         Luke Gregerson         77           2014         Huston Street         24         2014         Ian Kennedy	2004	Trevor Hoffman	41	2004	Brian Lawrence	34	2004	Linebrink and Otsuka	73
2006         Trevor Hoffman         *46         2006         Jake Peavy         32         2006         Embree and Linebrink         73           2007         Trevor Hoffman         42         2007         Maddux and Peavy         34         2007         Heath Bell         81           2008         Trevor Hoffman         30         2008         Jake Peavy         27         2008         Heath Bell         74           2009         Heath Bell         *42         2009         Kevin Correia         33         2009         Luke Gregerson         72           2010         Heath Bell         47         2010         Garland and Richard         33         2010         Luke Gregerson         80           2011         Heath Bell         43         2011         Latos and Stauffer         31         2011         Chad Qualls         77           2012         Huston Street         23         2012         Clayton Richard         #33         2012         Luke Gregerson         77           2013         Huston Street         23         2013         Eric Stults         33         2013         Luke Gregerson         77           2014         Huston Street         24         2014         Ian Kennedy	2005	Trevor Hoffman	43	2005	Brian Lawrence	33	2005	Scott Linebrink	73
2008         Trevor Hoffman         30         2008         Jake Peavy         27         2008         Heath Bell         74           2009         Heath Bell         *42         2009         Kevin Correia         33         2009         Luke Gregerson         72           2010         Heath Bell         47         2010         Garland and Richard         33         2010         Luke Gregerson         80           2011         Heath Bell         43         2011         Latos and Stauffer         31         2011         Chad Qualls         77           2012         Huston Street         23         2012         Clayton Richard         #33         2012         Luke Gregerson         77           2013         Huston Street         23         2013         Eric Stults         33         2013         Luke Gregerson         73           2014         Huston Street         24         2014         Ian Kennedy         33         2014         Thayer and Torres         70           2015         Craig Kimbrel         39         2015         Ross and Shields         33         2015         Joaquin Benoit         67           2016         Fernando Rodney         17         2016         Christian Fried		Trevor Hoffman	*46			32	2006	Embree and Linebrink	
2009         Heath Bell         *42         2009         Kevin Correia         33         2009         Luke Gregerson         72           2010         Heath Bell         47         2010         Garland and Richard         33         2010         Luke Gregerson         80           2011         Heath Bell         43         2011         Latos and Stauffer         31         2011         Chad Qualls         77           2012         Huston Street         23         2012         Clayton Richard         #33         2012         Luke Gregerson         77           2013         Huston Street         33         2013         Eric Stults         33         2013         Luke Gregerson         73           2014         Huston Street         24         2014         Ian Kennedy         33         2014         Thayer and Torres         70           2015         Craig Kimbrel         39         2015         Ross and Shields         33         2015         Joaquin Benoit         67           2016         Fernando Rodney         17         2016         Christian Friedrich         23         2016         Brad Hand         *82           2017         Brad Hand         21         2017         Chacin and	2007	Trevor Hoffman	42	2007	Maddux and Peavy	34	2007	Heath Bell	81
2010         Heath Bell         47         2010         Garland and Richard         33         2010         Luke Gregerson         80           2011         Heath Bell         43         2011         Latos and Stauffer         31         2011         Chad Qualls         77           2012         Huston Street         23         2012         Clayton Richard         #33         2012         Luke Gregerson         77           2013         Huston Street         33         2013         Eric Stults         33         2013         Luke Gregerson         73           2014         Huston Street         24         2014         Ian Kennedy         33         2014         Thayer and Torres         70           2015         Craig Kimbrel         39         2015         Ross and Shields         33         2015         Joaquin Benoit         67           2016         Fernando Rodney         17         2016         Christian Friedrich         23         2016         Brad Hand         *82           2017         Brad Hand         21         2017         Chacin and Richard         32         2017         Brad Hand         72	2008	Trevor Hoffman	30	2008	Jake Peavy	27	2008	Heath Bell	74
2011         Heath Bell         43         2011         Latos and Stauffer         31         2011         Chad Qualls         77           2012         Huston Street         23         2012         Clayton Richard         #33         2012         Luke Gregerson         77           2013         Huston Street         33         2013         Eric Stults         33         2013         Luke Gregerson         73           2014         Huston Street         24         2014         Ian Kennedy         33         2014         Thayer and Torres         70           2015         Craig Kimbrel         39         2015         Ross and Shields         33         2015         Joaquin Benoit         67           2016         Fernando Rodney         17         2016         Christian Friedrich         23         2016         Brad Hand         *82           2017         Brad Hand         21         2017         Chacin and Richard         32         2017         Brad Hand         72	2009	Heath Bell	*42	2009	Kevin Correia	33	2009	Luke Gregerson	72
2012         Huston Street         23         2012         Clayton Richard         #33         2012         Luke Gregerson         77           2013         Huston Street         33         2013         Eric Stults         33         2013         Luke Gregerson         73           2014         Huston Street         24         2014         Ian Kennedy         33         2014         Thayer and Torres         70           2015         Craig Kimbrel         39         2015         Ross and Shields         33         2015         Joaquin Benoit         67           2016         Fernando Rodney         17         2016         Christian Friedrich         23         2016         Brad Hand         *82           2017         Brad Hand         21         2017         Chacin and Richard         32         2017         Brad Hand         72	2010	Heath Bell	47	2010	Garland and Richard	33	2010	Luke Gregerson	80
2013         Huston Street         33         2013         Eric Stults         33         2013         Luke Gregerson         73           2014         Huston Street         24         2014         Ian Kennedy         33         2014         Thayer and Torres         70           2015         Craig Kimbrel         39         2015         Ross and Shields         33         2015         Joaquin Benoit         67           2016         Fernando Rodney         17         2016         Christian Friedrich         23         2016         Brad Hand         *82           2017         Brad Hand         21         2017         Chacin and Richard         32         2017         Brad Hand         72	2011	Heath Bell	43	2011	Latos and Stauffer	31	2011	Chad Qualls	77
2014         Huston Street         24         2014         Ian Kennedy         33         2014         Thayer and Torres         70           2015         Craig Kimbrel         39         2015         Ross and Shields         33         2015         Joaquin Benoit         67           2016         Fernando Rodney         17         2016         Christian Friedrich         23         2016         Brad Hand         *82           2017         Brad Hand         21         2017         Chacin and Richard         32         2017         Brad Hand         72	2012	Huston Street	23	2012	Clayton Richard	#33	2012	Luke Gregerson	77
2015         Craig Kimbrel         39         2015         Ross and Shields         33         2015         Joaquin Benoit         67           2016         Fernando Rodney         17         2016         Christian Friedrich         23         2016         Brad Hand         *82           2017         Brad Hand         21         2017         Chacin and Richard         32         2017         Brad Hand         72	2013	Huston Street	33	2013	Eric Stults	33	2013	Luke Gregerson	73
2016         Fernando Rodney         17         2016         Christian Friedrich         23         2016         Brad Hand         *82           2017         Brad Hand         21         2017         Chacin and Richard         32         2017         Brad Hand         72	2014	Huston Street	24	2014	Ian Kennedy	33	2014	Thayer and Torres	70
2017         Brad Hand         21         2017         Chacin and Richard         32         2017         Brad Hand         72	2015	Craig Kimbrel	39	2015	Ross and Shields	33	2015	Joaquin Benoit	67
	2016	Fernando Rodney	17	2016	Christian Friedrich	23	2016	•	*82
	2017	Brad Hand	21	2017	Chacin and Richard	32	2017	Brad Hand	72
	2018	Brad Hand	24	2018	Clatyon Richard	27	2018	Craig Stammen	
2019 Kirby Yates* 41 2019 Joey Lucchesi 30 2019 Craig Stammen 76	2019	Kirby Yates*	41	2019	Joey Lucchesi	30	2019	Craig Stammen	76
2020 Pomeranz and Rosenthal 4 2020 Davies/Lamet/Paddack 12 2020 Stammen and Johnson 24	2020	Pomeranz and Rosenthal	4	2020	Davies/Lamet/Paddack	12	2020	Stammen and Johnson	24

<sup>\*</sup>League Leader #Tied for League Lead



			CAF	REER BATTING LEA	DERS_			
	Games			Hits			Runs Scored	
1	Tony Gwynn	2,440	1	Tony Gwynn	3,141	1	Tony Gwynn	1,383
2	Garry Templeton	1,286	2	Garry Templeton	1,135	2	Dave Winfield	599
3	Dave Winfield	1,117	3	Dave Winfield	1,134	3	Gene Richards	484
4	Tim Flannery	972	4	Gene Richards	994	4	Brian Giles	470
5	Gene Richards	939	5	Chase Headley	879	5	Adrian Gonzalez	464
6	Chase Headley	935	6	Brian Giles	872	6	Ryan Klesko	449
7	Will Venable	918	7	Adrian Gonzalez	856	7	Nate Colbert	442
8	Nate Colbert	866	8	Phil Nevin	842	8	Garry Templeton	430
9	Terry Kennedy	835	9	Terry Kennedy	817	9	Phil Nevin	428
10	Brian Giles	833	10	Ryan Klesko	786	10	Steve Finley	423
	AVG			2B			AB	
1	Tony Gwynn	.338	1	Tony Gwynn	543	1	Tony Gwynn	9,288
2	Mark Loretta	.314	2	Garry Templeton	195	2	Garry Templeton	4,512
3	Bip Roberts	.298	3	Brian Giles	189	3	Dave Winfield	3,997
4	Ken Caminiti	.295	4	Chase Headley	187	4	Gene Richards	3,414
5	Gene Richards	.291	5	Dave Winfield	179	5	Chase Headley	3,338
6	Wally Joyner	.291	6	Adrian Gonzalez	176	6	Brian Giles	3,129
7	Adrian Gonzalez	.288		Ryan Klesko	176	7	Nate Colbert	3,080
8	Phil Nevin	.288	8	Terry Kennedy	158	8	Terry Kennedy	2,987
9	Johnny Grubb	.286		Phil Nevin	158	9	Adrian Gonzalez	2,975
10	Dave Winfield	.284	10	Khalil Greene	150	10	Phil Nevin	2,928
	OBP			3B			ВВ	
1	Gene Tenace	.403	1	Tony Gwynn	85	1	Tony Gwynn	790
2	Tony Gwynn	.388	2	Gene Richards	63	2	Brian Giles	509
3	Fred McGriff	.388	3	Dave Winfield	39	3	Ryan Klesko	470
4	Ken Caminiti	.384		Will Venable	39	4	Dave Winfield	463
5	Ryan Klesko	.381	5	Garry Templeton	36	5	Gene Tenace	423
6	Brian Giles	.380	6	Cito Gaston	29	6	Adrian Gonzalez	403
7	Mark Loretta	.377	7	Steve Finley	28	7	Chase Headley	383
8	Wally Joyner	.376	8	Tim Flannery	25	8	Nate Colbert	350
9	Adrian Gonzalez	.374		Brian Giles	25	9	Gene Richards	338
10	Quilvio Veras	.366	10	Luis Salazar	24	10	Carmelo Martinez	327
	SLG			HR			SO	
1	Ken Caminiti	.540	1	Nate Colbert	163	1	Chase Headley	864
2	Fred McGriff	.519	2	Adrian Gonzalez	161	2	Nate Colbert	773
3	Adrian Gonzalez	.514	3	Phil Nevin	156	3	Will Venable	722
4	Phil Nevin	.503	4	Dave Winfield	154	4	Wil Myers	713
5	Ryan Klesko	.491	5	Tony Gwynn	135	5	Garry Templeton	684
6	Nate Colbert	.469	6	Ryan Klesko	133	6	Phil Nevin	669
7	Dave Winfield	.464	7	Ken Caminiti	121	7	Adrian Gonzalez	618
8	Wil Myers	.461	8	Wil Myers	110	8	Cito Gaston	595
9	Tony Gwynn	.459	9	Hunter Renfroe	89	9	Dave Winfield	585
10	Steve Finley	.458	10	Chase Headley	87	10	Khalil Greene	521
	OPS			RBI			SB	
1	Ken Caminiti	.924	1	Tony Gwynn	1,138	1	Tony Gwynn	319
2	Fred McGriff	.906	2	Dave Winfield	626	2	Gene Richards	242
3	Adrian Gonzalez	.888	3	Phil Nevin	573	3	Alan Wiggins	171
4	Ryan Klesko	.872	4	Adrian Gonzalez	501	4	Bip Roberts	148
5	Phil Nevin	.862	5	Ryan Klesko	493	5	Ozzie Smith	147
6	Tony Gwynn	.847	6	Nate Colbert	481	6	Everth Cabrera	136
7	Gene Tenace	.825	7	Garry Templeton	427	7	Dave Winfield	133
8	Dave Winfield	.821	8	Terry Kennedy	424	8	Will Venable	130
9	Mark Loretta	.815	9	Brian Giles	415	9	Enzo Hernandez	129
10	Brian Giles	.815	10	Chase Headley	405	10	Garry Templeton	101

Min. 1,500 PA for AVG., OBP, SLG and OPS

			CAR	EER PITCHING LE	ADERS			
	Wins			SHO			BB	
1	Eric Show	100	1	Randy Jones	18	1	Eric Show	593
2	Randy Jones	92	2	Steve Arlin	11	2	Clay Kirby	505
	Jake Peavy	92		Eric Show	11	3	Jake Peavy	435
4	Ed Whitson	77	4	Bruce Hurst	10	4	Randy Jones	414
5	Andy Ashby	70	5	Andy Benes	8	5	Andy Hawkins	412
6	Andy Benes	69	6	Andy Hawkins	7	6	Andy Benes	402
7	Andy Hawkins	60	Ū	Clay Kirby	7	7	Clayton Richard	356
8	Clayton Richard	58	8	Andy Ashby	6	8	Steve Arlin	351
9	Joey Hamilton	55	U	Dave Dravecky	6	9	Ed Whitson	350
3	Bruce Hurst	55		Dave Freisleben	6	10	Dave Freisleben	346
	Diuce Huist	55		Fred Normon	6	10	Dave i leisiebeii	340
	1						Onnenent AVC	
	Losses	405		Ed Whitson	6	4	Opponent AVG	011
1	Randy Jones	105		Saves		1	Trevor Hoffman	.211
2	Eric Show	87	1	Trevor Hoffman	552	2	Jake Peavy	.232
3	Clay Kirby	81	2	Heath Bell	134	3	Andy Benes	.242
4	Andy Benes	75	3	Rollie Fingers	108	4	Clay Kirby	.243
5	Ed Whitson	72	4	Goose Gossage	83	5	Dave Dravecky	.243
6	Jake Peavy	68	5	Huston Street	80	6	Bruce Hurst	.244
	Clayton Richard	68	6	Mark Davis	78	7	Eric Show	.245
8	Trevor Hoffman	64				8	Ed Whitson	.256
9	Steve Arlin	62	7	Craig Lefferts	64	9	Randy Jones	.256
	Andy Ashby	62	8	Kirby Yates	56	10	Adam Eaton	.257
			9	Gary Lucas	49			
	Winning Percentage		10	Brad Hand	46		SO/9	
1	Bruce Hurst	.591		IP		1	Trevor Hoffman	9.72
2	Jake Peavy	.575			47000	2	Jake Peavy	9.04
3	Joey Hamilton	.556	1	Randy Jones	1,766.0	3	Andy Benes	7.55
4	Eric Show	.535	2	Eric Show	1,603.1	4	Adam Eaton	7.04
5	Adam Eaton	.534	3	Ed Whitson	1,354.1	5	Clay Kirby	6.4
6	Woody Williams	.531	4	Jake Peavy	1,342.2	6	Andy Ashby	6.16
7	Andy Ashby	.530	5	Andy Benes	1,235.0	7	Joey Hamilton	6.15
8	Ed Whitson	.530	6	Andy Ashby	1,212.0	8	Bruce Hurst	6.08
9	Dave Dravecky	.517	7	Clay Kirby	1,128.0	9	Clayton Richard	5.83
10			8	Andy Hawkins	1,102.2	10	Woody Williams	5.75
10	Greg Harris	.513	9	Clayton Richard	1,046.1		rroody rriiidiiio	00
			10	Trevor Hoffman	952.1		GIDP	
	Appearances			ERA		1	Randy Jones	176
1	Trevor Hoffman	902			0.70	2	Clayton Richard	139
2	Craig Lefferts	375	1	Trevor Hoffman	2.76	3	Andy Ashby	122
3	Luke Gregerson	363	2	Dave Dravecky	3.12	4		
4	Heath Bell	354	3	Bruce Hurst	3.27		Eric Show	114
5	Eric Show	309	4	Jake Peavy	3.29	5	Ed Whitson	103
6	Scott Linebrink	306	5	Randy Jones	3.30	6	Brian Lawrence	98
7	Joe Thatcher	287	6	Andy Benes	3.57		Jake Peavy	98
8	Rollie Fingers	265	7	Eric Show	3.59	8	Joey Hamilton	97
9	Randy Jones	264	8	Andy Ashby	3.59	9	Andy Hawkins	88
10	Dale Thayer	241	9	Ed Whitson	3.69	10	Dave Dravecky	74
			10	Clay Kirby	3.73			
	GS			SO.				
1	Randy Jones	253			1010			
2	Eric Show	230	1	Jake Peavy	1,348			
3	Jake Peavy	212	2	Andy Benes	1,036			
4	Ed Whitson	208	3	Trevor Hoffman	1,029			
5	Andy Benes	186	4	Eric Show	951			
6	Andy Ashby	185	5	Andy Ashby	829			
7	Clayton Richard	175	6	Clay Kirby	802			
8	Andy Hawkins	173	7	Ed Whitson	767			
9	Clay Kirby	172	8	Clayton Richard	678			
10	Brian Lawrence	146	9	Randy Jones	677			

Min. 750.0 IP for ERA, Winning Percentage, SO/9 and Opponent AVG.



1 Dave Wir Steve Ga Joe Car Adrian Goi Freddy G G Steve Ga Steve Fia Gar Steve Ga Steve Fia Gar Steve Ga Steve Fia Gar Steve Gar Steve Fia Gar Steve Gar Steve Fia Gar Ste				SING	LE-SEASON BAT	TING L	<u>EADER</u>	S				
1 Dave Wir Steve Ga Joe Car Adrian Go Freddy G G Steve Fin Adrian Go Chase He Chase	Games Play	ved			Hits					Runs Score	ed	
Joe Car Adrian Goo Freddy G Steve Ga Steve Fi Adrian Goo Chase He Tony Gw	-	1980	162	1	Tony Gwynn	1997	220		1	Steve Finley	1996	126
Adrian Goi Freddy G Steve Ga Steve Fi Adrian Goi Chase He Chase He Chase He Chase He Chase He  1 Tony Gw 2 Tony Gw 3 Tony Gw 4 Tony Gw 5 Tony Gw 6 Tony Gw 7 Tony Gw 8 Mark Loi 9 Gary She 10 Tony Gw 2 Tony Gw 3 Brian G 4 Gene Te 5 Rickey Hen 6 Jack Cl 7 Tony Gw 8 Tony Gw 9 Ken Can 10 Adrian Goi 1 Ken Can 2 Wil My 3 Greg Vat 4 Phil Ne 5 Gary She Manny Ma 7 Fernando T 8 Tony Gw 9 Dave Wir 10 Fred Mc 11 Ken Can 2 Tony Gw 9 Tony Gw 11 Ken Can 12 Tony Gw 13 Greg Vat 14 Phil Ne 15 Gary She Manny Ma 17 Fernando T 18 Tony Gw 19 Dave Wir 10 Fred Mc 11 Ken Can 2 Tony Gw 3 Phil Ne 4 Gary She 5 Greg Vat 6 Wil My 7 Adrian Goi	Garvey	1985	162	2	Tony Gwynn	1987	218		2	Tony Gwynn	1987	119
Freddy G Steve Ga Steve Fi Adrian Goi Chase He Chase He Chase He Chase He Chase He Tony Gw Ton	Carter	1990	162	3	Tony Gwynn	1984	213		3	Greg Vaughn	1998	112
6 Steve Ga Steve Fi Adrian Go Chase He Chase He Chase He Chase He Chase He Chase He  1 Tony Gw 2 Tony Gw 3 Tony Gw 4 Tony Gw 5 Tony Gw 6 Tony Gw 7 Tony Gw 8 Mark Loo 9 Gary She 10 Tony Gw 2 Tony Gw 3 Brian G 4 Gene Ter 5 Rickey Hen 6 Jack Cl. 7 Tony Gw 8 Tony Gw 9 Ken Cam 10 Adrian Go 11 Ken Cam 10 Adrian Go 11 Ken Cam 10 Fred Mc 11 Fred Mc 11 Ken Cam 11 Ken Cam 12 Tony Gw 13 Greg Val 14 Phil Ne 15 Gary She Manny Ma 17 Fernando T 18 Tony Gw 19 Dave Wiri 10 Fred Mc 11 Ken Cam 11 Ken Cam 12 Tony Gw 13 Phil Ne 14 Gary She 15 Greg Val 16 Greg Val 17 Ken Cam 18 Greg Val 18 Greg Val 19 Dave Wiri 10 Fred Mc	Gonzalez	2008	162	4	Tony Gwynn	1986	211		4	Rickey Henderson	1996	110
Steve Fin Adrian Goo Chase He	y Galvis	2018	162	5	Mark Loretta	2004	208		5	Ken Caminiti	1996	109
Adrian Gor Chase He Chase He Chase He Chase He 2 Tony Gw 3 Tony Gw 4 Tony Gw 5 Tony Gw 6 Tony Gw 7 Tony Gw 8 Mark Loi 9 Gary She 10 Tony Gw 3 Brian Gor 1 Tony Gw 3 Brian Gor 1 Tony Gw 4 Gene Ter 5 Rickey Hen 6 Jack Cl 7 Tony Gw 8 Tony Gw 9 Ken Can 10 Adrian Gor 1 Ken Can 2 Wil My 3 Greg Vat 4 Phil Ne 5 Gary She Manny Ma 7 Fernando Tony Gw 9 Dave Wir 10 Fred Mc	Garvey	1984	161	6	Tony Gwynn	1989	203		6	Mark Loretta	2004	108
Chase He Cha	Finley	1996	161	7	Tony Gwynn	1985	197		7	Tony Gwynn	1986	107
Chase He  Tony Gw Tony	Gonzalez	2007	161		Tony Gwynn	1995	197		8	Alan Wiggins	1984	106
1 Tony Gw 2 Tony Gw 3 Tony Gw 4 Tony Gw 6 Tony Gw 6 Tony Gw 7 Tony Gw 8 Mark Lon 9 Gary She 10 Tony Gw 2 Tony Gw 2 Tony Gw 3 Brian G 4 Gene Ter 5 Rickey Hen 6 Jack Cl. 7 Tony Gw 9 Ken Can 10 Adrian Go 11 Ken Can 2 Wil My 3 Greg Vat 4 Phil Ne 5 Gary She Manny Ma 7 Fernando T 8 Tony Gw 9 Dave Wir 10 Fred Mc 11 Ken Can 2 Tony Gw 3 Phil Ne 4 Gary She 4 Gary She 5 Greg Vat 6 Wil My 7 Adrian Go	Headley	2010	161	9	Steve Finley	1996	195		9	Ryan Klesko	2001	105
2 Tony Gw 3 Tony Gw 4 Tony Gw 5 Tony Gw 6 Tony Gw 7 Tony Gw 8 Mark Long 9 Gary She 10 Tony Gw 2 Tony Gw 3 Brian G 4 Gene Te 5 Rickey Hen 6 Jack Cl 7 Tony Gw 8 Tony Gw 9 Ken Cam 10 Adrian Go 1 Ken Cam 2 Wil My 3 Greg Va 4 Phil Ne 5 Gary She Manny Ma 7 Fernando T 8 Tony Gw 9 Dave Wir 10 Fred Mc 1 Ken Cam 10 Adrian Go 11 Ken Cam 2 Tony Gw 3 Greg Va 4 Phil Ne 5 Gary She Manny Ma 7 Fernando T 8 Tony Gw 9 Dave Wir 10 Fred Mc	Headley	2012	161	10	Gene Richards	1980	193	1	10	Three Players		104
2 Tony Gw 3 Tony Gw 4 Tony Gw 5 Tony Gw 6 Tony Gw 7 Tony Gw 8 Mark Lon 9 Gary She 10 Tony Gw 2 Tony Gw 2 Tony Gw 3 Brian G 4 Gene Te 5 Rickey Hen 6 Jack Cl. 7 Tony Gw 8 Tony Gw 8 Tony Gw 10 Adrian Go 11 Ken Cam 12 Wil My 13 Greg Va 14 Phil Ne 15 Gary She Manny Ma 16 Tony Gw 17 Tony Gw 18 Tony Gw 19 Ken Cam 10 Adrian Go 11 Ken Cam 11 Ken Cam 12 Tony Gw 13 Greg Va 14 Phil Ne 15 Gary She Manny Ma 16 Tony Gw 17 Tony Gw 18 Tony Gw 19 Dave Wir 10 Fred Mc 11 Ken Cam 12 Tony Gw 13 Phil Ne 14 Gary She 15 Greg Va 16 Wil My 17 Adrian Go	AVG.				2B					AB		
2 Tony Gw 3 Tony Gw 4 Tony Gw 5 Tony Gw 6 Tony Gw 7 Tony Gw 8 Mark Long 10 Tony Gw 2 Tony Gw 2 Tony Gw 3 Brian G 4 Gene Te 5 Rickey Hen 6 Jack Cl. 7 Tony Gw 8 Tony Gw 9 Ken Cam 10 Adrian Go 1 Ken Cam 2 Wil My 3 Greg Va 4 Phil Ne 5 Gary She Manny Ma 7 Fernando T 8 Tony Gw 9 Dave Wir 10 Fred Mc 11 Ken Cam 2 Tony Gw 12 Tony Gw 13 Greg Va 14 Phil Ne 15 Gary She Manny Ma 16 Tony Gw 17 Tony Gw 18 Tony Gw 19 Dave Wir 10 Fred Mc		1994	.394	1	Tony Gwynn	1997	49		1	Steve Finley	1996	655
3 Tony Gw 4 Tony Gw 6 Tony Gw 6 Tony Gw 7 Tony Gw 8 Mark Lon 9 Gary She 10 Tony Gw 2 Tony Gw 3 Brian G 4 Gene Ter 5 Rickey Hen 6 Jack Cl. 7 Tony Gw 9 Ken Can 10 Adrian Go 1 Ken Can 2 Wil My 3 Greg Vat 4 Phil Ne 5 Gary She Manny Ma 7 Fernando T 8 Tony Gw 9 Dave Wir 10 Fred Mc 1 Ken Can 2 Tony Gw 3 Gary She Manny Ma 7 Fernando T 8 Tony Gw 9 Dave Wir 10 Fred Mc 1 Ken Can 2 Tony Gw 3 Phil Ne 4 Gary She 5 Greg Vat 6 Wil My 7 Adrian Go	-	1997	.372	2	Mark Loretta	2004	47		2	Steve Garvey	1985	654
4 Tony Gw 5 Tony Gw 6 Tony Gw 7 Tony Gw 8 Mark Loi 9 Gary She 10 Tony Gw 3 Brian G 4 Gene Tet 5 Rickey Hen 6 Jack Cl 7 Tony Gw 8 Tony Gw 9 Ken Can 10 Adrian Goi 1 Ken Can 2 Wil My 3 Greg Vau 4 Phil Ne 5 Gary She Manny Ma 7 Fernando 7 8 Tony Gw 9 Dave Wir 10 Fred Mc 1 Ken Can 2 Tony Gw 9 Dave Wir 10 Fred Mc 1 Ken Can 2 Tony Gw 9 Dave Wir 10 Fred Mc	•	1987	.370	3	Adrian Gonzalez	2007	46		3	Adrian Gonzalez	2007	646
5 Tony Gw 6 Tony Gw 7 Tony Gw 8 Mark Lot 9 Gary She 10 Tony Gw 2 Tony Gw 2 Tony Gw 3 Brian G 4 Gene Ter 5 Rickey Hen 6 Jack Cl 7 Tony Gw 8 Tony Gw 8 Tony Gw 9 Ken Can 10 Adrian Go 11 Ken Can 2 Wil My 3 Greg Vat 4 Phil Ne 5 Gary She Manny Ma 7 Fernando T 8 Tony Gw 9 Dave Wir 10 Fred Mc 11 Ken Can 2 Tony Gw 12 Tony Gw 13 Gary She Manny Ma 15 Gary She Manny Ma 16 Tony Gw 17 Fernando T 18 Tony Gw 19 Dave Wir 10 Fred Mc 11 Ken Can 2 Tony Gw 3 Phil Ne 4 Gary She 5 Greg Vat 6 Wil My 7 Adrian Go		1995	.368	4	Steve Finley	1996	45		4	Gene Richards	1980	642
6 Tony Gw 7 Tony Gw 8 Mark Lou 9 Gary She 10 Tony Gw 2 Tony Gw 2 Tony Gw 3 Brian G 4 Gene Ter 5 Rickey Hen 6 Jack Cl. 7 Tony Gw 8 Tony Gw 9 Ken Cam 10 Adrian Go 1 Ken Cam 2 Wil My 3 Greg Vau 4 Phil Ne 5 Gary She Manny Ma 7 Fernando 7 8 Tony Gw 9 Dave Wir 10 Fred Mc 1 Ken Cam 10 Adrian Go 11 Ken Cam 2 Wil My 12 Gary She Manny Ma 15 Gary She Manny Ma 16 Frenando 7 17 Fred Mc 18 Tony Gw 19 Dave Wir 10 Fred Mc	-	1993	.358	5	Khalil Greene	2007	44		i	Tony Gwynn	1986	642
7 Tony Gw 8 Mark Lot 9 Gary She 10 Tony Gw 2 Tony Gw 3 Brian G 4 Gene Ter 5 Rickey Hen 6 Jack Cl. 7 Tony Gw 8 Tony Gw 9 Ken Cam 10 Adrian Go 1 Ken Cam 2 Wil My 3 Greg Vat 4 Phil Ne 5 Gary She Manny Ma 7 Fernando 1 8 Tony Gw 9 Dave Wir 10 Fred Mc 1 Ken Cam 2 Tony Gw 3 Phil Ne 4 Gary She 4 Gary She 5 Greg Vat 6 Wil My 7 Adrian Go	,	1984	.351	6	Terry Kennedy	1982	42		6	Joe Carter	1990	634
8 Mark Lot 9 Gary She 10 Tony Gw 2 Tony Gw 3 Brian G 4 Gene Tet 5 Rickey Hen 6 Jack CL 7 Tony Gw 8 Tony Gw 9 Ken Carr 10 Adrian Go 1 Ken Carr 2 Wil My 3 Greg Vat 4 Phil Ne 5 Gary She Manny Ma 7 Fernando T 8 Tony Gw 9 Dave Wir 10 Fred Mc 1 Ken Carr 2 Tony Gw 3 Phil Ne 4 Gary She 4 Gary She 5 Greg Vat 6 Wil My 7 Adrian Go	-	1989	.336	7	Tony Gwynn	1993	41		7	Kevin Kouzmanoff	2008	624
9 Gary She 10 Tony Gw 2 Tony Gw 3 Brian G 4 Gene Tei 5 Rickey Hen 6 Jack Cl 7 Tony Gw 8 Tony Gw 9 Ken Can 10 Adrian Goi 1 Ken Can 2 Wil My 3 Greg Va 4 Phil Ne 5 Gary She Manny Ma 7 Fernando T 8 Tony Gw 9 Dave Wir 10 Fred Mc 1 Ken Can 2 Tony Gw 3 Tony Gw 3 Tony Gw 4 Gary She 5 Greg Va 4 Gary She 6 Wil My 7 Adrian Goi	-	2004	.335	8	Steve Finley	1998	40		8	Roberto Alomar	1989	623
1 Tony Gw 2 Tony Gw 3 Brian G 4 Gene Ter 5 Rickey Hen 6 Jack Cl. 7 Tony Gw 8 Tony Gw 9 Ken Cam 10 Adrian Go  1 Ken Cam 2 Wil My 3 Greg Val 4 Phil Ne 5 Gary She Manny Ma 7 Fernando T 8 Tony Gw 9 Dave Wir 10 Fred Mc  1 Ken Cam 2 Tony Gw 3 Tony Gw 4 Phil Ne 6 Gary She Gary She 6 Wil My 7 Adrian Go		1992	.330		Brian Giles	2008	40		9	Tony Gwynn	1985	622
1 Tony Gw 2 Tony Gw 3 Brian G 4 Gene Ter 5 Rickey Hen 6 Jack Cl. 7 Tony Gw 8 Tony Gw 9 Ken Cam 10 Adrian Go  1 Ken Cam 2 Wil My 3 Greg Vau 4 Phil Ne 5 Gary She Manny Ma 7 Fernando T 8 Tony Gw 9 Dave Wir 10 Fred Mc  1 Ken Cam 2 Tony Gw 3 Phil Ne 4 Gary She 5 Greg Vau 6 Wil My 7 Adrian Go		1986	.329	10	Ryan Klesko	2002	39		-	Tony Fernandez	1992	622
2 Tony Gw 3 Brian G 4 Gene Ter 5 Rickey Hen 6 Jack Cl. 7 Tony Gw 8 Tony Gw 9 Ken Cam 10 Adrian Go  1 Ken Cam 2 Wil My 3 Greg Val 4 Phil Ne 5 Gary She Manny Ma 7 Fernando 7 8 Tony Gw 9 Dave Wir 10 Fred Mc  1 Ken Cam 2 Tony Gw 3 Phil Ne 4 Gary She 5 Greg Val 6 Wil My 7 Adrian Go	,				Yonder Alonso	2012	39			,		
2 Tony Gw 3 Brian G 4 Gene Ter 5 Rickey Hen 6 Jack Cl. 7 Tony Gw 8 Tony Gw 9 Ken Cam 10 Adrian Go  1 Ken Cam 2 Wil My 3 Greg Val 4 Phil Ne 5 Gary She Manny Ma 7 Fernando 7 8 Tony Gw 9 Dave Wir 10 Fred Mc  1 Ken Cam 2 Tony Gw 3 Phil Ne 4 Gary She 5 Greg Val 6 Wil My 7 Adrian Go	OBP				3B					BB		
3 Brian G 4 Gene Ter 5 Rickey Hen 6 Jack Cl. 7 Tony Gw 8 Tony Gw 9 Ken Cam 10 Adrian Go  1 Ken Cam 2 Wil My 3 Greg Vau 4 Phil Ne 5 Gary She Manny Ma 7 Fernando T 8 Tony Gw 9 Dave Wir 10 Fred Mc  1 Ken Cam 2 Tony Gw 3 Phil Ne 4 Gary She 5 Greg Vau 4 Gary She C Mil My 7 Adrian Go	•	1994	.454	1	Tony Gwynn	1987	13		1	Jack Clark	1989	132
4 Gene Ter 5 Rickey Hen 6 Jack Cl. 7 Tony Gw 8 Tony Gw 9 Ken Cam 10 Adrian Go  1 Ken Cam 2 Wil My 3 Greg Va. 4 Phil Ne 5 Gary She Manny Ma 7 Fernando 1 8 Tony Gw 9 Dave Wir 10 Fred Mc  1 Ken Cam 2 Tony Gw 3 Phil Ne 4 Gary She 5 Greg Va. 6 Wil My 7 Adrian Go	-	1987	.447		Dave Roberts	2006	13		2	Gene Tenace	1977	125
5 Rickey Hen 6 Jack Cl. 7 Tony Gw 8 Tony Gw 9 Ken Can 10 Adrian Go 1 Ken Can 2 Wil My 3 Greg Vat 4 Phil Ne 5 Gary She Manny Ma 7 Fernando 7 8 Tony Gw 9 Dave Wir 10 Fred Mc 1 Ken Can 2 Tony Gw 3 Phil Ne 4 Gary She 5 Greg Vat 6 Wil My 7 Adrian Go		2005	.423	3	Gene Richards	1978	12			Rickey Henderson	1996	125
6 Jack Cl. 7 Tony Gw 8 Tony Gw 9 Ken Can 10 Adrian Go  1 Ken Can 2 Wil My 3 Greg Va. 4 Phil Ne 5 Gary She Manny Ma 7 Fernando 1 8 Tony Gw 9 Dave Wir 10 Fred Mc  1 Ken Can 2 Tony Gw 3 Phil Ne 4 Gary She 5 Greg Va. 6 Wil My 7 Adrian Go		1977	.415	3	Gene Richards	1981	12		4	Brian Giles	2005	119
7 Tony Gw 8 Tony Gw 9 Ken Cam 10 Adrian Go  1 Ken Cam 2 Wil My 3 Greg Vau 4 Phil Ne 5 Gary She Manny Ma 7 Fernando T 8 Tony Gw 9 Dave Wir 10 Fred Mc  1 Ken Cam 2 Tony Gw 3 Phil Ne 4 Gary She 5 Greg Vau 6 Wil My 7 Adrian Go		1996	.410	5	Bill Almon	1977	11			Adrian Gonzalez	2009	119
8 Tony Gw 9 Ken Cam 10 Adrian Go  1 Ken Cam 2 Wil My 3 Greg Vau 4 Phil Ne 5 Gary She Manny Ma 7 Fernando 7 8 Tony Gw 9 Dave Wir 10 Fred Mc  1 Ken Cam 2 Tony Gw 3 Phil Ne 4 Gary She 5 Greg Vau 6 Wil My 7 Adrian Go		1989	.410	5	Gene Richards	1977	11		6	Gene Tenace	1979	105
9 Ken Carr 10 Adrian Go  1 Ken Carr 2 Wil Myr 3 Greg Vau 4 Phil Ne 5 Gary She Manny Ma 7 Fernando 1 8 Tony Gw 9 Dave Wir 10 Fred Mc  1 Ken Carr 2 Tony Gw 3 Phil Ne 4 Gary She 5 Greg Vau 6 Wil Myr 7 Adrian Go	-	1984	.410		Tony Gwynn	1991	11			Fred McGriff	1991	105
1 Ken Cam 2 Wil Myr 3 Greg Vau 4 Phil Ne 5 Gary She Manny Ma 7 Fernando 7 8 Tony Gw 9 Dave Wir 10 Fred Mc 1 Ken Cam 2 Tony Gw 3 Phil Ne 4 Gary She 5 Greg Vau 6 Wil Myr 7 Adrian Go		1997	.409	8	Willie Davis	1976	10		8	Jack Clark	1990	104
1 Ken Cam 2 Wil Myr 3 Greg Vat 4 Phil Ne 5 Gary She Manny Ma 7 Fernando T 8 Tony Gw 9 Dave Wir 10 Fred Mc  1 Ken Cam 2 Tony Gw 3 Phil Ne 4 Gary She 5 Greg Vat 6 Wil Myr 7 Adrian Goi		1996	.408	0	Dave Winfield	1979	10			Brian Giles	2006	104
2 Wil Myr 3 Greg Vau 4 Phil Ne 5 Gary She Manny Ma 7 Fernando 1 8 Tony Gw 9 Dave Wir 10 Fred Mc 1 Ken Cam 2 Tony Gw 3 Phil Ne 4 Gary She 5 Greg Vau 6 Wil Myr 7 Adrian Go	Gonzalez	2009	.407		Tony Gwynn	1979	10	1	10	Gene Tenace	1978	101
2 Wil Myd 3 Greg Vau 4 Phil Ne 5 Gary She Manny Ma 7 Fernando 1 8 Tony Gw 9 Dave Wir 10 Fred Mc 1 Ken Cam 2 Tony Gw 3 Phil Ne 4 Gary She 5 Greg Vau 6 Wil Myd 7 Adrian Go					Tony Gwynn	1990	10					
2 Wil Myd 3 Greg Vau 4 Phil Ne 5 Gary She Manny Ma 7 Fernando 1 8 Tony Gw 9 Dave Wir 10 Fred Mc 1 Ken Cam 2 Tony Gw 3 Phil Ne 4 Gary She 5 Greg Vau 6 Wil Myd 7 Adrian Go	SLG				Dave Roberts	2005	10			SO.		
3 Greg Vau 4 Phil Ne 5 Gary She Manny Ma 7 Fernando 1 8 Tony Gw 9 Dave Wir 10 Fred Mc 1 Ken Can 2 Tony Gw 3 Phil Ne 4 Gary She 5 Greg Vau 6 Wil My 7 Adrian Goi		1996	.621		Dave hoberts	2005	10		1	Wil Myers	2017	180
4 Phil Ne 5 Gary She Manny Ma 7 Fernando T 8 Tony Gw 9 Dave Wir 10 Fred Mc  1 Ken Can 2 Tony Gw 3 Phil Ne 4 Gary She 5 Greg Vac 6 Wil My 7 Adrian Go		2020	.606		HR				2	Wil Myers	2019	168
5 Gary She Manny Ma 7 Fernando 7 8 Tony Gw 9 Dave Wir 10 Fred Mc 1 Ken Can 2 Tony Gw 3 Phil Ne 4 Gary She 5 Greg Vau 6 Wil My 7 Adrian Go	-	1998	.597	1	Greg Vaughn	1998	50		3	Eric Hosmer	2019	163
Manny Ma 7 Fernando 7 8 Tony Gw 9 Dave Wir 10 Fred Mc 1 Ken Cam 2 Tony Gw 3 Phil Ne 4 Gary She 5 Greg Vac 6 Wil My 7 Adrian Go		2001	.588	2	Phil Nevin	2001	41		4	Mike Cameron	2007	160
7 Fernando 1 8 Tony Gw 9 Dave Wir 10 Fred Mc 1 Ken Can 2 Tony Gw 3 Phil Ne 4 Gary She 5 Greg Vat 6 Wil My 7 Adrian Go		1992	.580	3	Ken Caminiti	1996	40			Wil Myers	2016	160
8 Tony Gw 9 Dave Wir 10 Fred Mc 1 Ken Can 2 Tony Gw 3 Phil Ne 4 Gary She 5 Greg Vau 6 Wil My 7 Adrian Go		2020	.580		Adrian Gonzalez	2009	40		6	Justin Upton	2015	159
9 Dave Wir 10 Fred Mc 1 Ken Cam 2 Tony Gw 3 Phil Ne 4 Gary She 5 Greg Vau 6 Wil My 7 Adrian Go		2020	.571	5	Nate Colbert	1970	38		7	Nate Colbert	1970	150
1 Ken Cam 2 Tony Gw 3 Phil Ne 4 Gary She 5 Greg Vau 6 Wil Myy 7 Adrian Go	-	1994	.568		Nate Colbert	1972	38		8	Phil Nevin	2001	147
1 Ken Cam 2 Tony Gw 3 Phil No 4 Gary She 5 Greg Vat 6 Wil My 7 Adrian Go		1979	.558	7	Adrian Gonzalez	2008	36			Matt Kemp	2015	147
<ul> <li>Tony Gw</li> <li>Phil Ne</li> <li>Gary She</li> <li>Greg Vau</li> <li>Wil My</li> <li>Adrian Go</li> </ul>	McGriff	1992	.556	8	Fred McGriff	1992	35			Freddy Galvis	2018	147
<ul> <li>Tony Gw</li> <li>Phil Ne</li> <li>Gary She</li> <li>Greg Vau</li> <li>Wil My</li> <li>Adrian Go</li> </ul>	OPS			9	Dave Winfield	1979	34			SB		
<ul> <li>Tony Gw</li> <li>Phil Ne</li> <li>Gary She</li> <li>Greg Vau</li> <li>Wil My</li> <li>Adrian Go</li> </ul>		1996	1.028		Phil Plantier	1993	34		1	Alan Wiggins	1984	70
3 Phil Ne 4 Gary She 5 Greg Vau 6 Wil My 7 Adrian Go		1994	1.020		RBI				2	Alan Wiggins	1983	66
<ul><li>4 Gary She</li><li>5 Greg Vau</li><li>6 Wil My</li><li>7 Adrian Go</li></ul>		2001	.976	1	Ken Caminiti	1996	130		3	Gene Richards	1980	61
<ul> <li>5 Greg Vau</li> <li>6 Wil My</li> <li>7 Adrian Go</li> </ul>		1992	.965	2	Phil Nevin	2001	126		4	Ozzie Smith	1980	57
6 Wil My		1998	.960	3	Tony Gwynn	1997	119		5	Gene Richards	1977	56
7 Adrian Go	-	2020	.959	J	Greg Vaughn	1998	119		5	Tony Gwynn	1987	56
		2020	.958		Adrian Gonzalez	2008	119		7	Jerry Mumphrey	1980	52
Unity GW		1987	.958	6	Dave Winfield	1979	118		8	Dave Roberts	2006	49
9 Tony Gw		1997	.957	7	Joe Carter	1990	115		9	Bip Roberts	1990	49
10 Dave Wir		1979	.953	,	Chase Headley	2012	115		9 10	Everth Cabrera	2012	44
Dave WII	vvainielu	13/3	.555	9	Ryan Klesko	2001	113		.0	FACITII Canicia	2012	44
				10	Nate Colbert	1972	111					

				SINGL	E-SEASON PITC	HING L	EADE!	RS	
	Wins				Complete Ga	ames			SO
1	Randy Jones	1976	22	1	Randy Jones	1976	25	1	Kevin Brown
2	Gaylord Perry	1978	21	2	Randy Jones	1975	18	2	Jake Peavy
3	Randy Jones	1975	20	3	Dave Roberts	1971	14	3	Clay Kirby
4	Jake Peavy	2007	19	4	Clay Kirby	1971	13	4	Jake Peavy
5	Andy Hawkins	1985	18		Eric Show	1988	13		James Shields
	Kevin Brown	1998	18	6	Steve Arlin	1972	12	6	Jake Peavy
7	Andy Ashby	1998	17	7	Steve Arlin	1971	10	7	Tyson Ross
8	Tim Lollar	1982	16		Fred Norman	1972	10	8	Ian Kennedy
	LaMarr Hoyt	1985	16		Gaylord Perry	1979	10	9	Tyson Ross
	Eric Show	1988	16		Bruce Hurst	1989	10	10	Sterling Hitchcock
	Ed Whitson	1989	16		Shutout	S			
	Losses	4074	00	1	Fred Norman	1972	6		BB Marti Olamana
1	Randy Jones	1974	22		Randy Jones	1975	6	1	Matt Clement
2	Steve Arlin	1972	21	3	Randy Jones	1976	5	2	Steve Arlin
3	Clay Kirby	1969 1971	20 19	4	Steve Arlin	1971	4	3	Clay Kirby
4	Steve Arlin Bill Greif	1974	19		Bruce Hurst	1990	4	5	Clay Kirby Dave Freisleben
	Bobby Jones	2001	19		Bruce Hurst	1992	4	6	Joey Hamilton
7	Clay Kirby	1973	18	7	13 Players		3	7	Tim Lollar
	Bob Shirley	1977	18		Saves			,	Edinson Volquez
9	Joe Niekro	1969	17	1	Trevor Hoffman	1998	53	9	Steve Arlin
	Dave Roberts	1971	17	2	Heath Bell	2010	47	9	Clay Kirby
	Bill Greif	1973	17	3	Trevor Hoffman	2006	46		oldy turby
	Matt Clement	2000	17	4	Mark Davis	1989	44		Opponent AV
	Eric Stults	2014	17	5	Trevor Hoffman	2000	43	1	Chris Young
	Winning Perce	ntage			Trevor Hoffman	2001	43	2	Chris Young
1	Gaylord Perry	1978	0.778		Trevor Hoffman	2005	43	3	Jake Peavy
	Dennis Rasmussen	1988	0.778		Heath Bell	2011	43	4	Clay Kirby
3	Jake Peavy	2007	0.760	9	Trevor Hoffman	1996	42	5	Mat Latos
4	Butch Metzger	1976	0.733		Trevor Hoffman	2007	42	6	Jake Peavy
5	Kevin Brown	1998	0.720		Heath Bell	2009	42	7	Tim Lollar
6	Jake Peavy	2004	0.714					8	Clay Kirby
7	Woody Williams	2006	0.706		IP.	4070	0454	9	Bruce Hurst
8	Andy Hawkins	1985	0.692	1	Randy Jones	1976	315.1	10	Jake Peavy
9	Adam Eaton	2005	0.688		Randy Jones Dave Roberts	1975	285.0 269.2		
	Chris Young	2006	0.688	3	Clay Kirby	1971 1971	267.1		SO/9
(mi	n. 15 decisions)			5	Randy Jones	1979	263.0	1	Andy Benes
	Appearanc			6	Gaylord Perry	1978	260.2	2	Tyson Ross
1	Craig Lefferts	1986	83	7	Kevin Brown	1998	257.0	3	Jake Peavy
2	Brad Hand	2016	82	8	Randy Jones	1978	253.0	4	James Shields
3	Heath Bell	2007	81 80	9	Pat Dobson	1970	251.0	5	Jake Peavy
4	Cla Meredith	2007 2010	80	10	Steve Arlin	1972	250.0	6 7	Jake Peavy Jake Peavy
6	Luke Gregerson Rollie Fingers	1977	78					8	lan Kennedy
U	Lance McCullers	1987	78		ERA		0.10	9	lan Kennedy
8	Butch Metzger	1976	77	1	Dave Roberts	1971	2.10	10	•
·	Mike Matthews	2003	77	2	Randy Jones	1975	2.24		Widt Editos
	Chad Qualls	2011	77	3	Jake Peavy	2004	2.27		GIDP
	Luke Gregerson	2012	77	4 5	Kevin Brown	1998	2.38	1	Randy Jones
	Games Star			6	Jake Peavy Ed Whitson	2007 1990	2.54 2.60	2	Randy Jones
1	Randy Jones	1976	40	7	Ed Whitson	1989	2.66	3	Randy Jones
2	Randy Jones	1979	39	8	Bruce Hurst	1989	2.69	4	Luis Perdomo
3	Steve Arlin	1972	37	9	Gaylord Perry	1978	2.73		Clayton Richard
	Gaylord Perry	1978	37	10	Randy Jones	1976	2.74	6	Brian Lawrence
5	Clay Kirby	1971	36	.5	. 10.103 20.100			7	
	Randy Jones	1975	36					8	Clay Hensley
	Randy Jones	1978	36					9	Clayton Richard
8	Clay Kirby	1969	35					10	
	Bill Greif	1974	35						Jon Garland
	Bob Shirley	1977	35						
	Eric Show	1985	35						
	Andy Hawkins	1986	35						

VG  .192

.208

.217

.224

.206

.216

.217

.226

.228

.229

9.87

9.67

9.58

9.73

9.61

9.56

9.30

9.21

9.36

9.27

Kevin Brown



		LOW H	IT GAMES	
		No-Hitter int	o 8 <sup>th</sup> inning +	(23)
No.	Pitcher(s)	Date	Opponent	Result
1	Clay Kirby	July 21, 1970	vs. NYM	Manager Preston Gomez lifted Kirby after 8.0 no-hit innings. Jack Baldschun allowed a single to Bud Harrelson to begin the ninth.
2	Clay Kirby	Sept. 13, 1971	@H0U	John Edwards doubled with 1 out in the eighth.
3	Clay Kirby	Sept. 18, 1971	@SF	Willie McCovey homered with 0 outs in the eighth.
4	Steve Arlin	July 18, 1972	vs. PHI	Denny Doyle singled with 2 outs in the ninth.
5	Randy Jones	July 3, 1975	vs. CIN	Bill Plummer doubled in the eighth.
6	Dave Freisleben	June 12, 1976	vs. PHI	Garry Maddox singled to lead off the eighth.
7	Tom Griffin	Sept. 13, 1976	vs. SF	Ken Reitz singled to lead of the eighth.
8	Brent Strom	Sept. 29, 1976	vs. CIN	George Foster doubled to lead off the eighth.
9	Bob Owchinko	July 16, 1977	vs. LAD	Steve Garvey reached on a bunt single with 1 out in the eighth.
10	Greg Harris	July 14, 1991	@NYM	Mackey Sasser led off the eighth with a ground-rule double.
11	Andy Benes, Mike Maddux	Aug. 3, 1991	@ATL	Andy Benes tossed 6.0 hitless innings and was relieved by Mike Maddux.  Maddux surrendered a leadoff HR to Ron Gant in the eighth.
12	Andy Benes	July 3, 1994	vs. NYM	Rico Brogna hit a leadoff double in the eighth.
13	Andy Ashby	Sept. 5, 1997	vs. ATL	Kenny Lofton led off the ninth with a single to RF on a 3-2 pitch.
14	Sterling Hitchcock	June 27, 1998	vs. ANA	Phil Nevin homers on the first pitch of the eighth.
15	Adam Eaton	July 3, 2004	vs. KC	Dee Brown doubled off the left field wall to open the eighth.
16	Chris Young	May 30, 2006	vs. COL	Brad Hawpe led off the eighth with a double to RF.
17	Chris Young	Sept. 22, 2006	vs. PIT	PH Joe Randa hit a 2-run homer to CF with 1 out in the ninth.
18	Chris Young	Sept. 7, 2008	@MIL	Gabe Kapler homered with 2 out in the eighth.
19	Aaron Harang, Josh Spence, Chad Qualls, Mike Adams and Luke Gregerson	July 9, 2011	@LAD	Luke Gregerson allowed a 2-out double to Juan Uribe in the ninth.
20	Odrisamer Despaigne	July 20, 2014	vs. NYM	Daniel Murphy doubled with 2 out in the eighth.
21	Tyson Ross	April 20, 2018	@ARI	Christian Walker doubled to CF with 1 out in the eighth inning. It was the D-Backs sole hit of the game.
22	Jordan Lyles	May 15, 2018	vs. COL	Trevor Story singled with 1 out in the eighth.
23	Chris Paddack	July 17, 2019	@MIA	Starlin Castro hit a solo home run to open the eighth.

		LOW H	IT GAMES	
		1-Hitters by Pa	dres Pitching (	(30)
No.	Pitcher(s)	Date	Opponent	Hit By/Inning
1	Dick Kelley	July 6, 1969	vs. HOU (G2)	Menke, single in second
2	Clay Kirby	September 18, 1971	@SF	McCovey, homer in eighth
3	Steve Arlin	June 23, 1972	vs. SF	Maddox, triple in second
4	Dan Spillner	June 19, 1974	@CHC	Monday, single in third
5	Randy Jones	May 19, 1975	vs. STL	Melendez, single in seventh
6	Randy Jones	July 3, 1975	vs. CIN	Plummer, double in eighth
7	Eric Rasmussen	September 28, 1979	@SF	Evans, single in second
8	Juan Eichelberger	June 2, 1982	@CHC	Thompson, infield single in second
9	Dave Dravecky	July 30, 1984	vs. LAD	Russell, double in seventh
10	Mark Thurmond	April 30, 1986	vs. STL	McGee, single in seventh
11	Jimmy Jones	September 21, 1986	@HOU	Knepper, triple in third
12	Andy Hawkins	April 24, 1988	vs. HOU	Doran, single in seventh
13	Bruce Hurst	April 10, 1989	vs. ATL	L. Smith, homer in third
14	Greg Harris, Craig Lefferts	July 14, 1991	@NYM	Sasser, double in eighth
15	Bruce Hurst	May 18, 1992	vs. NYM	Walker, infield single in sixth
16	Andy Benes, Gene Harris	July 7, 1993	@NYM	Kent, infield single in second
17	Andy Benes	July 3, 1994	vs. NYM	Brogna, double in eighth
18	Hitchcock, Hoffman	April 5, 1997	vs. PHI	Brogna, double in fifth
19	Kevin Brown	August 16, 1998	vs. MIL (G1)	Burnitz, single in seventh
20	Chris Young, Cla Meredith	September 22, 2006	vs. PIT	Randa, homer in ninth
21	Chad Gaudin, Heath Bell	June 28, 2009	@TEX	Young, single in first
22	Mat Latos, Greg Burke, Mike Ekstrom	July 29, 2009	@CIN	Hairston Jr., homer in fourth
23	Clayton Richard, Mike Adams, Luke Gregerson	September 30, 2009	vs. LAD	Kemp, single in first
24	Mat Latos	May 13, 2010	@SF	Whiteside infield single in sixth
25	Cory Luebke, Ernesto Frieri	September 19, 2011	@COL	Ellis homer in sixth
26	Edinson Volquez	July 19, 2012	vs. HOU	Downs infield single in fourth
27	Andrew Cashner	September 16, 2013	@PIT	Tabata single to lead off seventh
28	Andrew Cashner	April 11, 2014	vs. DET	Davis single to center in sixth
29	Tyson Ross, Brad Hand	April 20, 2018	@ARI	Walker double to center in eighth
30	Jordan Lyles, Kirby Yates, Brad Hand	May 15, 2018	vs. COL	Story single to left in eighth

	NO-HITTERS	BY PADRES OPPONENTS		
No.	Pitcher(s)	Date/Location	Score	Notes
1	PIT's RHP Dock Ellis	June 12, 1970/San Diego Stadium (G1)	PIT 2, SD 0	8 bb, 1 hbp
2	CHC's RHP Milt Pappas	September 2, 1972/Wrigley Field	CHC 8, SD 0	1 bb
3	ATL's RHP Phil Niekro	August 5, 1973/Fulton County Stadium	ATL 9, SD 0	3 bb, 1 error
4	ATL's RHP Kent Mercker (starter), RHP Mark Wohlers, RHP Alejandro Pena	September 11, 1991/Fulton County Stadium	ATL 9, SD 0	2 bb, 1 error
5	FL's RHP A.J. Burnett	May 12, 2001/Qualcomm Stadium	FL 3, SD 0	9 bb, 1 hbp
6	STL's LHP Bud Smith	September 3, 2001/Qualcomm Stadium	STL 2, SD 0	4 bb, 1 error
7	SF's LHP Jonathan Sanchez	July 10, 2009/AT&T Park	SF 8, SD 0	1 error
8	SF's RHP Tim Lincecum	July 13, 2013/Petco Park	SF 9, SD 0	4 bb, 1 hbp
9	SF's RHP Tim Lincecum	June 25, 2014/AT&T Park	SF 4, SD 0	1 bb
10	LAD's RHP Walker Buehler (starter), LHP Tony Cingrani, RHP Yimi Garcia, LHP Adam Liberatore	May 4, 2018/Estadio de Beisbol Monterrey	LAD 4, SD 0	5 bb



				HOME RU
	INSIDE-TH	E-PARK HR BY PAI	DRES (20)	
No.	Player	Date	Opponent	
1	Dave W. Roberts	September 29, 1973	vs. LAD	
2	Derrel Thomas	June 14, 1974	@MON	
3	Luis Salazar	July 8, 1982	@PHI	
4	Gene Richards	July 10, 1982	@NYM	
5	Gene Richards	September 26,1982	@ATL	
6	Carmelo Martinez	September 2, 1984	@NYM	
7	Garry Templeton	September 17, 1987	vs. ATL	
8	John Kruk	September 24, 1987	@CIN	
9	Tony Gwynn	July 29, 1988	vs. CIN	
10	Bip Roberts	April 28, 1990	vs. PIT	
11	Jack Howell	August 16, 1991	vs. ATL	
12	Tony Gwynn*	June 26, 1997	@LAD	
13	Bret Boone	May 11, 2000	@CIN	
14	Ruben Rivera	July 18, 2000	vs. ANA	
15	Sean Burroughs	May 16, 2003	vs. ATL	
16	Kyle Blanks	August 18, 2009	vs. CHC	
17	Tony Gwynn	June 13, 2010	vs. SEA	
18	Tony Gwynn	July 17, 2010	vs. ARI	
19	Chris Denorfia	August 5, 2010	@LAD	
20	Everth Cabrera	June 8, 2012	@MIL	
*Grand	Slam			

	ALL-TIME GRAND SLAM LEADERS								
Rk.	Player	Grand Slams							
1	Phil Nevin	7							
2	Nate Colbert	5							
	Hunter Renfroe	5							
4	Steve Finley	4							
	Adrian Gonzalez	4							

	ALL-TIME PADRES PITCHERS HOME RUN LEADERS								
Rk.	Pitcher	Home Runs							
1	Tim Lollar	8							
2	Mike Corkins	5							
3	Andy Benes	4							
	Eric Show	4							
	Joey Hamilton	4							

S	STATCAST HOME RUN DISTANCE LEADERS (SINCE '15)								
Rk.	Player	HR Distance	Date						
1	Franchy Cordero	489'	April 20, 2018 @ ARI						
2	Franmil Reyes	479'	June 5, 2018 vs. ATL						
3	Franmil Reyes	477'	August 5, 2018 @ CHC						
4	Hunter Renfroe	470'	May 11, 2019 @ COL						
5	Fernando Tatis Jr.	468'	July 20, 2019 @ CHC						

IISTO	RY		
		-PARK HR BY OPPO	ONENT (39)
No.	Player	Date	Opponent
1	Denny Doyle	July 18, 1970	vs. PHI
2	Cesar Geronimo	July 2, 1972	vs. CIN
3	Joe Morgan	May 18, 1973	@CIN
4	Pete Rose	June 29, 1973	@CIN
5	Paul Casanova	August 5, 1973	@ATL
6	Tito Fuentes	September 23, 1973	@ATL
7	Mike Schmidt	April 27, 1974	vs. PHI
8	Lou Brock	June 18, 1976	@STL
9	Heity Cruz	June 18, 1976	@STL
10	Bob Boone	July 10, 1976	@PHI
11	Ellis Valentine	May 21, 1977	@MON
12	Pete Rose	September 7, 1978	@CIN
13	Jerry White	June 12, 1980	@MON
14	Larry Bowa	August 21, 1980	@PHI
15	Tim Raines	May 7, 1981	@MON
16	Ken Caminiti	May 22, 1993	vs. HOU
17	Mitch Webster	June 21, 1994	vs. LAD
18	Reggie Sanders	April 29, 1995	vs. CIN
19	Ron Gant*	May 4, 1996	vs. STL
20	Vinny Castilla	July 13, 1996	@COL
21	Ron Gant	April 20, 1997	vs. STL
22	Kenny Lofton	May 27, 1997	vs. ATL
23	Barry Bonds	September 21, 1997	vs. SF
24	Mike Lansing	September 6, 1998	@COL
25	Luis Gonzalez	July 28, 2002	@ARI
26	Jimmy Rollins	August 4, 2004	vs. PHI
27	Dustan Mohr	July 10, 2005	@C0L
28	Kelly Stinnett	August 29, 2005	vs. ARI
29	Kazuo Matsui	April 20, 2006	vs. NYM
30	Dallas McPherson	June 17, 2006	vs. LAA
31	Garrett Atkins	September 23, 2007	vs. COL
32	Clint Barmes	September 22, 2009	@C0L
33	Stephen Drew	April 5, 2010	@ARI
34	Shane Victorino	April 24, 2011	vs. PHI
35	Justin Upton	August 25, 2012	@ARI
36	Kurt Suzuki	May 20, 2014	vs. MIN
37	Orlando Arcia	June 17, 2017	vs. MIL
38	JT Riddle	May 29, 2018	vs. MIA
39	lan Desmond	June 14, 2019	@COL
*Dana 1	O		Ç

<sup>\*</sup>Paradise Series in Honolulu, HI


	SINGLE-SEAS	ON RECORDS	
Club General			
Wins and L		One-Run C	Games
Best Record, Overall	.617 (37-23), 2020	Most Played	65, 1980
Best Record, Home	.667 (54-27), 1998	Most Won	34, 1978 and 1984
Best Record, Road	.571 (16-12), 2020	Most Lost	37, 1970
Most Wins, Home	54, 1998	Most Won, Home	25, 2014
Most Wins, Road	46, 1996	Monst Won, Road	15, 1978 and 1984
Most Losses, Home	54, 1972	Most Lost, Home	20, 1972
Most Losses, Road	57, 1969 and 1974	Most Lost, Road	22, 1970, '79 and '93
Fewest Wins, Home (min 81 games)	28, 1969	Fewest Won (non-shortened seasons)	16, 2008
Fewest Wins, Road (min 81 games)	24, 1969 and 1974	Fewest Lost	15, 2001, '04
Fewest Losses, Home		Fewest Won, Home	8, 2017
(min 81 games)	27, 1998	Fewest Won, Road	3, 2008
Fewest Losses, Road	05 4000	Fewest Lost, Home	3, 1974
(min 81 games)	35, 1996	Fewest Lost, Road	7, 1997
Most Wine Against Single Club	14, 2x (SF in 2007,		
Most Wins Against Single Club	HOU in 1990)	Extra-Inning	Games
Most Wins Against Single Club,	8, 8x, last vs. ARI, 2013	Most Played	24, 1996 & 2000
Home	5, 5x, idet var i i i, 2015	Most Won	13, 1996
Most Wins Against Single Club,	7, 10x, last @ARI, 2012	Most Lost	14, 1972, 1992
Road Most Losses Against Single Club	17, vs. Atlanta, 1974		, . ,
		Doublehe	aders
Most Losses Against Single Club, Home	9, 2x, vs. LA, 1971 and vs. ATL, 1974	Most Won	5, 1977
		Most Lost	8, 1969
Most Losses Against Single Club, Road	9, 2x, @ATL, 1980 and @ARI, 2002	Best Record	5-1-2, 1977
Most Wins In Single Month	22 in May, 2005		
Most Losses In Single Month	23 in May, 2003	1-0 Gan	nes
	, , , ,	Most Won	6, 2x, 1985 & 2010
Shutou	ts	Most Lost	6, 2011
Most Played	34, 2x, 1972 and 1976		
Most Won	20, 2x, 2007 and 2010	Vs. Right-Hand	ed Starters
Most Lost	23, 2x, 1969 and 1976	Most Won	71, 2006
Most Won, Home	14, 2007	Most Lost	93, 1969
Most Won, Road	13, 1985		
Most Lost, Home	13, 2001	Vs. Left-Hande	ed Starters
Most Lost, Road	15, 1969	Most Won	32, 1990 & 1992
Most Wins via Shutout	5, 2x, vs. HOU, 1984 and vs.	Most Lost	37, 2008 & 2018
Against Single Club	LAD, 2002		
Most Losses via Shutout	5 0 1 look by 05 0045	Starte	rs
Against Single Club	5, 9x, last by SF, 2015	Most Won	68, 1988, 1989
Fewest Wins, Road (min 81 games)	24, 1969 and 1974	Most Lost	89, 1969
Season Series Sweeps		Relieve	ers
Season Sweep by Padres	6x, last vs. SEA (4-0), 2018	Most Won	32, 1977
Season Sweep by Opposition	16x, last vs. LAA (0-3), 2018	Most Lost	35, 2002
Sweeps by Padres in San Diego	54x, last vs. MIL (3-0), 2019		
Sweeps by Opposition in San Diego	56x, last vs. LAD (0-3), 2019	Players t	Jsed
Sweeps by Padres on Road	20x, last @BAL (2-0), 2019	Most	59, 2002 and 2008
Sweeps by Oppostion on Road	72x, last @ARI (0-3), 2019	Fewest	31, 1984
		Pitchers	
		Most	37, 2002#

Fewest

12, 1973

<sup>\*</sup> Major League Record + Ties Major League Record # National League Record





		SINGLE-SEA
Club Batting	Highest/Most	Lowest/Fewest
Batting Average	.275 in 1994	.225 in 1969
At-Bats	5,655 in 1996	5,294 in 2014
Runs Scored	795 in 1997	468 in 1969
Hits	1,521 in 2004	1,199 in 2014
Singles	1,105 in 1980	804 in 2017
Doubles	322 in 2007	180 in 1969
Triples	52 in 1982	16 in 1997
Home Runs	219 in 2017	64 in 1976
Home Runs at Home	101 in 2019	29 in 1980
Home Runs on the Road	118 in 2019	34 in 1976
Grand Slams	10 in 2001	0 in 1973, '79, '82, '87
RBI	761 in 1997	431 in 1969
ХВН	524 in 2007	305 in 1980
Total Bases	2,322 in 2006	1,764 in 1969
SLG	.416 in 2006	.329 in 1969
Pinch-Hits	74 in 1986	35 in 1985, '88
PH Game-Winning RBI	9 in 2013	0 in 2011, '16
PH Batting Average	.276 in 1978	.161 in 2011
PH Home Runs	11 in 2014	1 in 1979, '87
Stolen Bases	239 in 1980	36 in 2008
Caught Stealing	91 in 1987	17 in 2008
Home Runs vs. Single NL Club	29 vs. COL, 2019	0 vs. PIT, 2014
Strikeouts	1,581 in 2019	716 in 1976
Walks	678 in 2001	401 in 1973
Left on Base	1,239 in 1980	965 in 2016
HBP	59 in 1993	9 in 1989
Sacrifice Bunts	133 in 1975	29 in 2001
Sacrifice Flies	66 in 2004	19 in 1971
GIDP	146 in 1996	81 in 1978
Shutouts	23 in 1969 & '76	3 in 2004

Club Pitching	Highest/Most	Lowest/Fewest
ERA	4.98 in 1997	3.27 in 2014
Complete Games	47 in 1976	0 in 2011, '18, '19
Strikeouts	1,475 in 2019	652 in 1976
Walks Allowed	715 in 1974	422 in 2004
Hits	1,581 in 1997	1,300 in 2014
Runs Allowed	891 in 1997	577 in 2014
Saves	59 in 1998	18 in 1976
Wild Pitches	73 in 1999 & 2017	23 in 1985
Balks	25 in 1977	2 in 2004 & 2013
Hit Batsmen	75 in 2017	12 in 1978, '80
Home Runs Allowed	226 in 2017	74 in 1978
Home Runs Allowed vs. Single NL Club	37 by COL, 2001	1, several occasions
Shutouts	20 in 2007, '10	2 in 1997

Club Fielding	Highest/Most	Lowest/Fewest
Fielding Percentage	.988 in 2010	.971 in 1975, '77
Errors Committed	189 in 1977	72 in 2010
Double Plays Turned	178 in 2017	0 in 1973
Putouts	4,467 in 1996	4,263 in 1999
Assists	2,012 in 1980	1,386 in 2019
Outfield Assists	54 in 1980	15 in 1996
Total Chances	6,543 in 1980	5,798 in 2019
Passed Balls	22 in 1987	2 in 1992

All club records are only in seasons with at least 162 games played

SINGLE-SEASON RECORDS			
Individual Batting			
Batting Average	.394, Tony Gwynn (1994)		
SLG	.621, Ken Caminiti (1996)		
Games Played	162, Dave Winfield (1980), Steve Garvey (1985), Joe Carter (1990), Adrian Gonzalez (2008), Freddy Galvis (2018)		
Runs Scored	126, Steve Finley (1996)		
Hits	220, Tony Gwynn (1997)		
Total Bases	348, Steve Finley (1996)		
Singles	177, Tony Gwynn (1984)		
Doubles	49, Tony Gwynn (1997)		
Triples	13, Tony Gwynn (1987), Dave Roberts (2006)		
Home Runs	50, Greg Vaughn (1998)		
Most Games with HR from both sides of the plate	4, Ken Caminiti (1996)		
RBI	130, Ken Caminiti (1996)		
Grand Slams	4, Phil Nevin (2001)		
Game-Winning RBI	21, Gary Sheffield (1992)		
Pinch-Hit Average (min. 20 AB)	.478, Terry Kennedy (1986)		
Pinch-Hits	21, Merv Rettenmund (1977)		
Stolen Bases	70, Alan Wiggins (1984)		
Strikeouts Most	180, Wil Myers (2017)		
Strikeouts, Fewest (min. 502 PA)	15, Tony Gwynn (1995)		
Walks	132, Jack Clark (1989)		
Intentional Walks	35, Adrian Gonzalez (2010)		
Sacrifice Bunts	28, Ozzie Smith (1978)		
Sacrifice Flies	16, Mark Loretta (2004)		
Hit Batsmen	17, Carlos Quentin (2012)		
GIDP, Most	25, Steve Garvey (1984 and 1985), Kevin Kouzmanoff (2009)		
GIDP, Fewest (min. 502 PA)	2, Alan Wiggins (1984)		





Win/Loss Percentage (min. 15 decisons)



### SINGLE-SEASON RECORDS

### **Individual Pitching**

Appearances, Most 83, Craig Lefferts (1986) Complete Games 25, Randy Jones (1976) Games Started 40, Randy Jones (1976) Games Finished 69, Rollie Fingers (1977) Shutouts 6, Fred Norman (1972), Randy Jones (1975) Wins, Most

22, Randy Jones (1976)

.778, Gaylord Perry (21-6 in 1978) and Dennis Rasmussen (14-4 in 1988)

Losses, Most 22, Randy Jones (1974) Innings Pitched 315.1, Randy Jones (1976) Runs Allowed 137, Bobby J. Jones (2001)

Earned Runs Allowed 117, Bill Greif (1974) and Matt Clement (2000) Hits Allowed

274, Randy Jones (1976) Walks Allowed 125. Matt Clement (2000) Strikeouts 257, Kevin Brown (1998) SO/9 (min. 162.0 IP) 9.87, Andy Benes (1994) ERA, Lowest (min. 162.0 IP) 2.10, Dave Roberts (1971)

Home Runs Allowed 37, Kevin Jarvis and Bobby J. Jones (2001) 53, Trevor Hoffman (1998)

Hit Batsmen 16, Matt Clement (2000) Wild Pitches 23, Matt Clement (2000) 6, Tom Griffin and Bob Shirley (1977)

### **Individual Fielding**

Errors Committed, Most 41, Bill Almon (1977) Putouts, Most 1,470, Adrian Gonzalez (2007) Double Plays Turned, Most 147, Wil Myers (2017) Fielding Percentage, First Baseman (min. 2/3 of team games played) 1.000, Steve Garvey (1984) 1.000, David Eckstein (2010) Fielding Percentage, Second Baseman (min. 2/3 of team games played) Fielding Percentage, Shortstop (min. 2/3 of team games played) .986, Freddy Galvis (2018)

.990, Kevin Kouzmanoff (2009) Fielding Percentage, Third Baseman (min. 2/3 of team games played) 1.000, Eric Owens (2000), Dave Roberts (2006), Will Venable (2014) Fielding Percentage, Outfielder (min. 2/3 of team games played) Fielding Percentage, Catcher (min. 1/2 of team games played) .998, Gene Tenace (1979)

Fielding Percentage, Pitcher (min. 1.0 IP per team game) 1.000, many times, last: Clayton Richard (2017)

	SINGLE-GAM	IE RECORDS	
Clu	ıb General	Club B	Satting (cont.)
Players Used, 9-Inning Game	24, September 26, 1997 @ SF	Most Left on Base by Padres, Extra-Inning Game	26, August 25, 1979 vs. PIT (19 innings)
Players Used, Extra-Inning Game	26, Sept. 9, 1997 vs. FLA (13 innings)	Most Left on Base by Opponent, Extra-Inning	23, May 21, 1977 @ MON (21 innings)
Players Used, Both Teams	50, September 13, 1982 @ LAD (16 innings)	Game	
ongest Game in Innings, Home	22, April 17, 2008 vs. COL	Fewest Left on Base, Padres	0, 13x, last: May 1, 2018 @ SF
ongest Game in Innings, Road	21, May 21, 1977 @ MON	Fewest Left on Base, Opponent	0, 6x, last: September 18, 2013 @ PIT
ongest 9-Inning Game in Time, Home	4:12, May 4, 2019 vs. LAD	Pinch-Hitters Used	8, September 16, 1986 vs. SF
ongest 9-Inning Game in Time, Road	4:10, July 27, 1996 @ FLA	GIDP, 9-Inning Game	5, July 23, 1999 @ HOU
hortest 9-Inning Game in Time, Home	1:29, May 4, 1977 vs. PHI	GIDP, Extra-Inning Game	6, June 5, 1997 @ COL (11 innings)
hortest 9-Inning Game in Time, Road	1:36, July 11, 1976 @ PHI	Largest Margin of Victory	16, August 23, 2002 vs. FL (18-2)
ongest Extra-Inning Game in Time, Home	6:17, August 15, 1980 vs. HOU (20 innings)	Largest Margin of Defeat	19, May 13, 1969 @ CHC (19-0), June 28, 1969 vs. Li (19-0) and September 20, 2005 @ COL (20-1)
ongest Extra-Inning Game in Time, Road	5:33, May 21, 1977 @ MON (21 innings)	Laurent Christians Man	
hortest Extra-Inning Game in Time, Home	2:00, May 19, 1975 vs. STL (10 innings)	Largest Shutout, Win	13-0, August 11, 1991 vs. CIN
nortest Extra-Inning Game in Time, Road	2:17, July 25, 1974 @ ATL	Largest Shutout, Loss	19-0, May 13, 1969 @ CHC and June 28, 1969 vs. L/
argest Margin of Victory	16, August 23, 2002 vs. FL (18-2)	Clu	ıb Pitching
argaet Margin of Dafaet	19, May 13, 1969 @ CHC (19-0), June 28, 1969 vs. LAD	Hits Allowed, 9-Inning Game	24, May 17, 1977 @ CHC
argest Margin of Defeat	(19-0) and September 20, 2005 @ COL (20-1)	Hits Allowed, Extra-Inning Game	25, May 21, 1977 @ MON (21 innings)
argest Shutout, Win	13-0, August 11, 1991 vs. CIN	Runs Allowed	23, May 17, 1977 @ CHC
argest Shutout, Loss	19-0, May 13, 1969 @ CHC and June 28, 1969 vs. LAD	Earned Runs Allowed	20, May 17, 1977 @ CHC
Cli	ub Batting	Singles Allowed, 9-Inning Game	17, August 26, 1986 vs. NYM
t-Bats, 9-Inning Game	48, August 12, 2003 @ ATL and August 11, 2009 @ MIL	Singles Allowed, Extra-Inning Game	18, August 31, 1979 vs. STL (15 innings)
t-Bats, Extra-Inning Game	75, September 24, 1971 vs. HOU (G1, 21 innings)	Doubles Allowed, 9-Inning Game	8, May 7, 2015 @ ARI and August 6, 1970 vs. HOU
uns Scored, 9-Inning Game	20, July 27, 1996 @ FL and May 19, 2001 @ MON	Doubles Allowed, Extra-Inning Game	8, June 7, 2009 vs. ARI (18 innings)
uns Scored, Extra-Inning Game	17, May 23, 1970 @ SF (15 innings)	Triples Allowed, 9-Inning Game	4, 3x, last: June 25, 2015 @ SF
uns Scored in a Loss	14, August 29, 2001 @ STL (14-16)	Triples Allowed, Extra-Inning Game	4, July 6, 1979 @ NYM (12 innings)
uns Scored by Both Teams, 9-Inning Game	32, July 27, 1996 @ FL (SD: 20 and FL: 12)	Home Runs Allowed, 9-Inning Game	7, 4x, last: September 12, 2017 @ MIN
uns Scored by Both Teams, Extra-Inning Game	33, May 23, 1970 @ SF (15 innings, SD: 17 and SF: 16)	Home Runs Allowed, Extra-Inning Game	7, September 18, 2006 @ LAD (10 innings)
its, 9-Inning Game	24, April 19, 1982 vs. SF and August 12, 2003 @ ATL	XBH Allowed, 9-Inning Game	11, 3x, last: July 8, 1994 vs. MON
	21, July 5, 1969 vs. HOU, May 23, 1970 @ SF and June	XBH Allowed, Extra-Inning Game	13, September 18, 2006 @ LAD (10 innings)
its, Extra-Inning Game	14, 2019 @ COL	Strikeouts, 9-Inning Game	18, May 22, 2006 vs. ATL and April 25, 2007 @ ARI
lits by Both Teams, 9-Inning Game	36, 3x, last: June 2, 2016 vs. SEA (SD: 20 and SEA: 16)	0.7	20, June 19, 2001 vs. SF (15 innings), July 31, 2002
its by Both Teams, Extra-Inning Game	44, May 23, 1970 @ SF (15 innings, SD: 21 and SF: 23)	Strikeouts, Extra-Inning Game	(11 innings) and April 17, 2008 vs. COL (22 innings
ingles	18, 5x, last: May 11, 2011 @ MIL	Walks Allowed, 9-Inning Game	13, 3x, last: April 28, 1997 @ FL
oubles	9, August 12, 2007 @ CIN	Walks Allowed, Extra-Inning Game	13, April 26, 2003 @ CIN (10 innings)
iples	4, June 2, 1970 @ PIT and May 5, 1978 @ STL	IBB Allowed, 9-Inning Game	4, 6x, last: August 11, 2007 @ CIN
ome Runs, 9-Inning Game	7, May 25, 2019 @ TOR	IBB Allowed, Extra-Inning Game	6, August 26, 1980 @ NYM (18 innings)
ome Runs, Extra-Inning Game	5, 5x, last: June 17, 2017 @ MIL (11 innings)	Hit Batsmen	5, August 23, 2017 @ STL
ktra-Base Hits	12, August 12, 2007 @ CIN	Wild Pitches	5, April 29, 2003 vs. PIT
otal Bases, Padres	43, May 25, 2019 @ TOR	Balks	3, September 2, 1986 @ PHI
otal Bases, Opponent	49, May 17, 1977 @ CHC	Pitchers Used, 9-Inning Game	9, September 16, 2020 vs. LAD
BI, Padres	20, July 27, 1996 @ FL	Pitchers Used, Extra-Inning Game	10, June 7, 2009 vs. ARI (18 innings)
BI, Opponent	22, May 17, 1977 @ CHC	-	
alks, 9-Inning Game	12, 4x, last: May 11, 2010 @ SF		ıb Fielding
alks, Extra-Inning Game	14, August 25, 1979 vs. PIT (19 innings)	Double Plays Turned, 9-Inning Game	6, August 28, 2016 @ MIA
B, 9-Inning Game	4, 3x, last: August 18, 1988 vs. MON	Double Plays Turned, Extra-Inning Game	6, August 25, 1979 vs. PIT (19 innings)
B, Extra-Inning Game	6, August 25, 1979 vs. PIT (19 innings)	Double Plays Turned, Both Teams	8, 3x, last: May 17, 2014 @ COL
rikeouts, 9-Inning Game	19, April 22, 1970 @ NYM and September 12, 2019 vs. CHC	Triple Plays by Padres	1, 8x, last: June 10, 2010 @ NYM (G2)
-		Triple Plays by Opponent	1, 16x, last: August 7, 2016 vs. PHI
trikeouts, Extra-Inning Game	20, 3x, last: July 8, 2018 @ ARI (16 innings)	Assists, 9-Inning Game	26, May 22, 1969 vs. PIT
tolen Bases, Padres	9, June 28, 1999 vs. COL	Assists, Extra-Inning Game	28, May 21, 1977 @ MON (21 innings)
tolen Bases, Opponent	10, May 18, 2000 @ FL	Assists, Fewest	1, July 12, 1992 vs. PHI and August 5, 2005 @ WSF
ost Left on Base by Padres, 9-Inning Game ost Left on Base by Opponent, 9-Inning Game	17, May 24, 1977 vs. ATL 18, June 27, 2008 vs. SEA	Errors Committed, 9-Inning Game	6, 6x, last: June 1, 1990 vs. ATL
, , , , , , , , ,		Errors Committed, Extra-Inning Game	6, May 7, 1972 @ NYM



Indi	vidual Batting
At-Bats, 9-Inning Game	7, 2x, Mark Kotsay and Ryan Klesko on May 19, 2001 @ MON
At-Bats, Extra-Inning Game	9, 19x, last: Adrian Gonzalez and Tadahito Iguchi on Ma 25, 2008 vs. CIN (18 innings)
Runs Scored	5, Al Martin on April 16, 2000 vs. HOU
Hits, 9-Inning Game	6, Adrian Gonzalez (6-for-6) on August 11, 2009 @ MIL
Hits, Extra-Inning Game	6, 3x, last: Tony Gwynn (6-for-7) on August 4,1993 vs. SF (12 innings)
Singles, 9-Inning Game	5, 2x, last: Adrian Gonzalez on August 11, 2009 @ MIL
Singles, Extra-Inning Game	5, 2x, last: Bill Fahey on September 5, 1979 @ HOU (10 innings)
Doubles	3, 38x, last: Everth Cabrera on April 8, 2014 @ CLE
Triples	2, 17x, last: Greg Garcia on June 16, 2019 @ COL
Home Runs	3, 11x, last: Trent Grisham on August 22, 2020 vs. HOU
Hit for the Cycle	1, 2x, Matt Kemp on August 14, 2015 @ COL and Wil Myers on April 10, 2017 @ COL
Multiple Back-to-Back Home Runs by Same Players	1, Gary Sheffield and Fred McGriff on August 6, 1992 vs. HOU (1st and 2nd innings)
Total Bases	13, 4x, last: Trent Grisham on August 22, 2020 vs. HOU
RBI	8, 2x, last: Ken Caminiti on September 19, 1995 vs. COL
Sacrifice Bunts	3, 7x, last: Greg Maddux on May 14, 2007 vs. CIN
Sacrifice Flies	2, 28x, last: Adam Rosales on September 20, 2016 vs. ARI
Hit By Pitch	2, 29x, last: Ty France on September 22, 2019 vs. ARI
Walks	5, Brian Giles on May 14, 2006 @ CHC
IBB, 9-Inning Game	3, Fernando Gonzalez on August 10, 1978 vs. CIN
IBB, Extra-Inning Game	4, Garry Templeton on July 5, 1985 @ PIT (12 innings)
Strikeouts, 9-Inning Game	5, 2x, last: Clay Hensley on May 14, 2006 @ CHC
Strikeouts, Extra-Inning Game	5, 4x, last: Chase Headley on June 7, 2009 vs. ARI (18 innings)
Stolen Bases	5, 3x, last: Damian Jackson on June 28, 1999 vs. COL
Caught Stealing	2, 40x, last: Will Venable on, May 6, 2014 vs. KC
GIDP, 9-Inning Game	3, 3x, last: Yangervis Solarte on September 16, 2015 @ ARI
GIDP, Extra-Inning Game	3, Archi Cianfrocco on June 5, 1997 @ COL (11 innings)
Indi	vidual Pitching
Hits Allowed	14, 5x, last: Clayton Richard on July 19, 2017 @ COL
Singles Allowed	13, 3x, last: Andy Ashby on August 10, 1999 @ NYM
Doubles Allowed	7, Danny Coombs on August 6, 1970 vs. HOU
Triples Allowed	3, 8x, last: James Shields on June 25, 2015 vs. SF
Home Runs Allowed	5, 2x, last: Tim Stauffer on August 13, 2011 @ CIN
Runs Allowed	11, 5x, last: Clayton Richard on July 19, 2017 @ COL
Earned Runs Allowed	11, 2x, last: Tim Stauffer on August 26, 2007 @ PHI
Hit Batsmen	4, Jhoulys Chacin on August 23, 2017 @ STL
Walks Allowed	10, Clay Kirby on July 15, 1969 @ SF
IBB Allowed	4, 3x, last: Dennis Kinney on August 21, 1980 @ PHI (17 innings)
IBB Allowed in more than 9.0 IP	4, Dennis Kinney (9.1 IP) on August 21, 1980 @ PHI (17 innings)
Strikeouts	16, 2x: Jake Peavy on May 22, 2006 vs. ATL (7.0 IP) and April 25, 2007 @ ARI (7.0 IP)
Strikeouts in more than 9.0 IP	15, Clay Kirby (15.0 IP) on September 24, 1971 vs. HOU (21 innings in G1)
Wild Pitches	4, 3x, last: Trevor Cahill on May 13, 2017 @ CWS
Balks	3, Dave LaPoint on September 2, 1986 @ PHI
Innings Pitched, Starter	15.0, Clay Kirby on September 24, 1971 vs. HOU (G1)
Innings Pitched, Reliever	9.1, Dennis Kinney on August 21, 1980 @ PHI (17 innings)

Errors Committed  3, 19x, last: Everth Cabrera on September 5, 2009 @ LAD Double Plays Turned, First Baseman  5, 5x, last: Eric Hosmer on July 3, 2018 @ OAK Double Plays Turned, Second Baseman  5, 2x, last: Jedd Gyorko on May 17, 2014 @ COL Double Plays Turned, Shortstop  6, 0zzie Smith on August 25, 1979 @ PIT (19 innings) Double Plays Turned, Third Baseman  4, Christian Villanueva on July 3, 2018 @ OAK Putouts by 0F, 9-Inning Game  10, 4x, last: Manuel Margot on May 20, 2018 @ PIT Putouts by 0F, Extra-Inning Game  11, 2x, last: Mike Ivie on August 6, 1975 vs. HOU Putouts by 18, 9-Inning Game  19, 2x, last: Mike Ivie on August 6, 1975 vs. ATL (10 Innings) Putouts by 28, 9-Inning Game  11, Tadahito Iguchi on April 17, 2008 vs. COL (22 Innings) Putouts by 28, 9-Inning Game  11, Tadahito Iguchi on April 17, 2008 vs. COL (22 Innings) Putouts by 5S, Extra-Inning Game  11, Tadahito Iguchi on April 17, 2008 vs. COL (22 Innings) Putouts by 5S, Extra-Inning Game  12, 2x, last: Chase Headley on April 20, 2014 vs. SF Putouts by 38, 9-Inning Game  13, 12, last: Chase Headley on April 20, 2014 vs. SF Putouts by 38, 5-Irning Game  14, 2x, last: Austin Hedges on September 18, 2018 vs. SF Putouts by C, 9-Inning Game  18, 2x, last: Austin Hedges on September 18, 2018 vs. SF Putouts by C, Extra-Inning Game  18, 2x, last: Justin Hedges on September 18, 2018 vs. SF Putouts by Pitcher, 9-Inning Game  22, Ben Davis on June 19, 2001 vs. SF (15 Innings) Putouts by Pitcher, 9-Inning Game  22, Ben Davis on June 19, 2001 vs. SF (16 Innings)  Assists by 0F, 9-Inning Game  3, Tony Gwynn on August 27, 1986 vs. NYM  Assists by 18, 9-Inning Game  5, 3x, last: Keith Moreland on September 19, 1988 @ CIN  Assists by 28, Extra-Inning Game  10, 2x, last: Dave Magadan on June 5, 2000 @ OAK (10 Innings)  Assists by 38, 9-Inning Game  10, 2x, last: Dave Magadan on June 5, 2000 @ OAK (10 Innings)  Assists by 38, 9-Inning Game  10, 2x, last: Gament April 22, 1980 vs. SF  Assists by 38, 9-Inning Game  10, 2x, last: Gament April 22, 1980 vs. SF  Assists	Individ	dual Fielding
Double Plays Turned, Second Baseman  5, 2x, last: Jedd Gyorko on May 17, 2014 @ COL  Double Plays Turned, Shortstop  6, Ozzie Smith on August 25, 1979 @ PIT (19 innings)  4, Christian Villanueva on July 3, 2018 @ OAK  Putouts by 0F, 9-Inning Game  10, 4x, last: Manuel Margot on May 20, 2018 @ PIT  Putouts by 0F, Extra-Inning Game  11, 2x, last: Jon Jay on May 22, 2016 vs. LAD (17 innings)  Putouts by 18, 9-Inning Game  13, 2x, last: Mike Ivie on August 6, 1975 vs. HOU  Putouts by 18, Extra-Inning Game  Putouts by 28, 9-Inning Game  9, Tim Flannery on September 29, 1985 @ ATL  Putouts by 28, 9-Inning Game  11, Tadahito Iguchi on April 72 2008 vs. COL (22 innings)  Putouts by 5S, Extra-Inning Game  Putouts by 5S, Extra-Inning Game  8, 0zzie Smith on July 7, 1979 @ NYM  7, 4x, last: Everth Cabrera on September 16, 2009 vs. ARI (10 innings)  Putouts by 38, 9-Inning Game  5, 7x, last: Chase Headley on April 20, 2014 vs. SF  Putouts by C, 9-Inning Game  18, 2x, last: Austin Hedges on September 18, 2018 vs. SF  Putouts by C, 9-Inning Game  18, 2x, last: Austin Hedges on September 18, 2018 vs. SF  Putouts by Pitcher, 9-Inning Game  22, Ben Davis on June 19, 2001 vs. SF (16 innings)  Putouts by Pitcher, 9-Inning Game  5, 2x, last: Jimmy Jones on April 22, 1988 vs. HOU  Assists by 18, 9-Inning Game  5, 3x, last: Keith Moreland on September 19, 1988 @ CIN  Assists by 28, 9-Inning Game  10, 2x, last: Emando Gonzalez on June 15, 1979 vs. CHC  Assists by SS, Extra-Inning Game  10, 2x, last: Castin Dave Magadan on June 5, 2000 @ OAK (10 innings)  Assists by 38, 9-Inning Game  10, 2x, last: Fermando Gonzalez on June 15, 1979 vs. CHC  Assists by 38, 9-Inning Game  10, 2x, last: Castin On April 22, 1980 vs. SF  Assists by 38, 9-Inning Game  10, 2x, last: Castin On April 22, 1980 vs. SF  Assists by 38, 9-Inning Game  10, 2x, last: Castin On April 22, 1980 vs. SF  Assists by 38, 9-Inning Game  10, 2x, last: Castin On April 22, 1980 vs. SF  Assists by 38, 9-Inning Game  10, 2x, last: Castin On April 22, 1980 vs. SF  Assists by 38,	Errors Committed	3, 19x, last: Everth Cabrera on September 5, 2009 @ LAD
Double Plays Turned, Shortstop  6, Ozzie Smith on August 25, 1979 @ PIT (19 innings)  4, Christian Villanueva on July 3, 2018 @ OAK  Putouts by 0, F., 9-Inning Game  10, 4x, last: Manuel Margot on May 20, 2018 @ PIT  Putouts by 0, F., Extra-Inning Game  11, 2x, last: Jon Jay on May 22, 2016 vs. LAD (17 innings)  Putouts by 18, 9-Inning Game  13, 2x, last: Mike Ivie on August 6, 1975 vs. HDU  Putouts by 18, Extra-Inning Game  Putouts by 28, 9-Inning Game  9, Tim Flannery on September 29, 1985 @ ATL  Putouts by 28, Extra-Inning Game  Putouts by 5S, Extra-Inning Game  Putouts by 38, 9-Inning Game  Putouts by 38, 9-Inning Game  7, 4x, last: Everth Cabrera on September 16, 2009 vs. ARI (10 innings)  Putouts by 38, 9-Inning Game  5, 7x, last: Chase Headley on April 20, 2014 vs. SF  Putouts by C, 9-Inning Game  18, 2x, last: Austin Hedges on September 18, 2018 vs. SF  Putouts by C, 9-Inning Game  18, 2x, last: Austin Hedges on September 18, 2018 vs. SF  Putouts by Pitcher, 9-Inning Game  22, Ben Davis on June 19, 2001 vs. SF (16 innings)  Putouts by Pitcher, 9-Inning Game  5, 2x, last: Jose Pirela on April 32, 2018 vs. COL  Assists by 18, 9-Inning Game  5, 3x, last: Keith Moreland on September 19, 1988 @ CIN  Assists by 28, 9-Inning Game  10, 2x, last: Fermando Gonzalez on June 15, 1979 vs. CHC  Assists by 28, 9-Inning Game  10, 2x, last: Castin Dave Magadan on June 5, 2000 @ OAK  (10 innings)  Assists by 38, 9-Inning Game  10, 2x, last: Castin On April 12, 1980 vs. SF  Assists by 38, 9-Inning Game  11, 0zzie Smith on April 12, 1980 vs. SF  Assists by 38, 9-Inning Game  10, 2x, last: Castin On April 12, 1980 vs. SF  Assists by 38, 9-Inning Game  11, 2x, last: Castin On April 22, 1980 vs. SF  Assists by 38, 9-Inning Game  11, 2x, last: Castin On April 22, 1980 vs. SF  Assists by 38, 9-Inning Game  12, 2x, last: Castin On April 22, 1980 vs. SF  Assists by 38, 9-Inning Game  10, 2x, last: Rainhy Jones on June 24, 1975 vs	Double Plays Turned, First Baseman	5, 5x, last: Eric Hosmer on July 3, 2018 @ OAK
Double Plays Turned, Third Baseman  4, Christian Villanueva on July 3, 2018 @ OAK  Putouts by OF, 9-Inning Game  10, 4x, last: Manuel Margot on May 20, 2018 @ PIT  Putouts by OF, Extra-Inning Game  11, 2x, last: Jon Jay on May 22, 2016 vs. LAD (17 innings)  Putouts by 18, 9-Inning Game  19, 2x, last: Mike Ivie on August 6, 1975 vs. HOU  Putouts by 18, Extra-Inning Game  Putouts by 28, 9-Inning Game  Putouts by 28, 9-Inning Game  Putouts by SS, 9-Inning Game  Putouts by SS, 9-Inning Game  Putouts by SS, Extra-Inning Game  5, 7x, last: Chase Headley on April 20, 2014 vs. SF  Putouts by SS, Extra-Inning Game  18, 2x, last: Austin Hedges on September 18, 2018 vs. SF  Putouts by C, Petra-Inning Game  18, 2x, last: Austin Hedges on September 18, 2018 vs. SF  Putouts by Pitcher, 9-Inning Game  22, Ben Davis on June 19, 2001 vs. SF (16 innings)  Putouts by Pitcher, 9-Inning Game  2, many times, last: Jose Pirela on April 22, 1988 vs. HOU  Assists by OF, Extra-Inning Game  2, many times, last: Jose Pirela on April 3, 2018 vs. COL  Assists by 28, 9-Inning Game  3, Tony Gwynn on August 27, 1986 vs. NYM  Assists by 28, 9-Inning Game  10, 2x, last: Fermando Gonzalez on June 15, 1979 vs. CHC  Assists by SS, Extra-Inning Game  11, Ozzie Smith on April 12, 1980 vs. SF  Assists by SS, Extra-Inning Game  12, 2x, last: Ozzie Smith on April 12, 1980 vs. SF  Assists by SS, Extra-Inning Game  11, Ozzie Smith on September 1, 1978 vs. MON  Assists by SS, Extra-Inning Game  9, Revin Kouzmanoff on September 4, 2008 @ MIL  Assists by Pitcher, 9-Inning Game  6, Bill Fahey on May 15, 1980 ws. SF L	Double Plays Turned, Second Baseman	5, 2x, last: Jedd Gyorko on May 17, 2014 @ COL
Putouts by 0F, 9-Inning Game 10, 4x, last: Manuel Margot on May 20, 2018 @ PIT Putouts by 0F, Extra-Inning Game 11, 2x, last: Jon Jay on May 22, 2016 vs. LAD (17 innings) 19, 2x, last: Mike Ivie on August 6, 1975 vs. HOU Putouts by 18, 9-Inning Game 23, Derrel Thomas on June 20, 1978 vs. ATL (10 innings) Putouts by 28, 9-Inning Game Putouts by 28, 9-Inning Game 11, Tadahito Iguchi on April 72, 2008 vs. COL (22 innings) Putouts by 5S, 9-Inning Game Putouts by 5S, Extra-Inning Game Putouts by 5S, Extra-Inning Game Putouts by 5S, Extra-Inning Game Putouts by 38, 9-Inning Game Putouts by 38, 9-Inning Game 7, 4x, last: Everth Cabrera on September 16, 2009 vs. ARI (10 innings) Putouts by 38, 9-Inning Game 5, 7x, last: Chase Headley on April 20, 2014 vs. SF Putouts by 6, 9-Inning Game 18, 2x, last: Austin Hedges on September 18, 2018 vs. SF Putouts by C, Extra-Inning Game 18, 2x, last: Austin Hedges on September 18, 2018 vs. SF Putouts by Pitcher, 9-Inning Game 22, Ben Davis on June 19, 2001 vs. SF (16 innings) Putouts by Pitcher, 9-Inning Game 2, many times, last: Jose Pirela on April 22, 1988 vs. HOU Assists by 0F, Extra-Inning Game 2, many times, last: Jose Pirela on April 3, 2018 vs. COL Assists by 18, 9-Inning Game 3, Tony Gwynn on August 27, 1986 vs. NYM Assists by 28, 9-Inning Game 10, 2x, last: Fermando Gonzalez on June 15, 1979 vs. CHC Assists by 28, 9-Inning Game 11, 0zzie Smith on April 12, 1980 vs. SF Assists by SS, Extra-Inning Game 12, 2x, last: Ozzie Smith on April 12, 1980 vs. SF Assists by 38, 9-Inning Game 11, 0zzie Smith on September 1, 1978 vs. MON Assists by 38, 9-Inning Game 12, 2x, last: Ozzie Smith on April 12, 1980 vs. SF Assists by 38, 9-Inning Game 19, Put Dade on July 27, 1979 vs. SF (11 innings) Assists by 98, Extra-Inning Game 4, Selist by Pitcher, 9-Inning Game 6, Beil Fahey on May 15, 1980 w. MIL Assists by Pitcher, 9-Inning Game 7, Andrew Cashner on July 23, 2013 vs. LAD 7, 2x, last: Randy Jones on June 24, 1975 vs. SF (10	Double Plays Turned, Shortstop	6, Ozzie Smith on August 25, 1979 @ PIT (19 innings)
Putouts by 0F, Extra-Inning Game Putouts by 1B, 9-Inning Game Putouts by 1B, 9-Inning Game Putouts by 1B, 9-Inning Game Putouts by 1B, Extra-Inning Game Putouts by 1B, Extra-Inning Game Putouts by 2B, 9-Inning Game Putouts by 5S, Extra-Inning Game Putouts by 3B, 9-Inning Game Putouts by 3B, 9-Inning Game Putouts by 5B, 9-Inning Game Putouts by 5B, 9-Inning Game Putouts by 5B, Extra-Inning Game Putouts by 5B, 9-Inning Game Putouts by 5B, 9-Inning Game Putouts by 6B, 9-Inning Game Putouts by 6B, 9-Inning Game Putouts by 7B, 9-Inning Game Putouts by 7B	Double Plays Turned, Third Baseman	4, Christian Villanueva on July 3, 2018 @ OAK
Putouts by 18, 9-Inning Game 19, 2x, last: Mike Ivie on August 6, 1975 vs. HOU Putouts by 18, Extra-Inning Game 9, Tim Flannery on September 29, 1985 @ ATL Putouts by 28, 9-Inning Game 11, Tadahito Iguchi on April 72, 2008 vs. COL (22 innings) Putouts by SS, 9-Inning Game 8, 0, 22sie Smith on July 7, 1979 @ NYM Putouts by SS, Extra-Inning Game Putouts by SS, Extra-Inning Game Putouts by SS, Extra-Inning Game Putouts by 38, 9-Inning Game 7, 4x, last: Everth Cabrera on September 16, 2009 vs. ARI (10 innings) Putouts by 38, 9-Inning Game 5, 7x, last: Chase Headley on April 20, 2014 vs. SF Putouts by 38, Extra-Inning Game 18, 2x, last: Austin Hedges on September 18, 2018 vs. SF Putouts by C, Extra-Inning Game 18, 2x, last: Austin Hedges on September 18, 2018 vs. SF Putouts by C, Extra-Inning Game 22, Ben Davis on June 19, 2001 vs. SF (16 innings) Putouts by Pitcher, 9-Inning Game 22, Ben Davis on June 19, 2001 vs. SF (16 innings) Putouts by Pitcher, 9-Inning Game 2, many times, last: Jose Pirela on April 22, 1988 vs. HOU Assists by 0F, Extra-Inning Game 3, Tony Gwynn on August 27, 1986 vs. NYM Assists by 18, 9-Inning Game 5, 3x, last: Keith Moreland on September 19, 1988 @ CIN Assists by 28, 9-Inning Game 10, 2x, last: Dave Magadan on June 5, 2000 @ OAK (10 innings) Assists by SS, Extra-Inning Game 11, 0zzie Smith on April 12, 1980 vs. SF Assists by SS, Extra-Inning Game 12, 2x, last: Czzie Smith on April 12, 1980 vs. SF Assists by 38, 9-Inning Game 11, 0zzie Smith on September 1, 1978 vs. MON Assists by 38, 9-Inning Game 9, Revin Kouzmanoff on September 4, 2008 @ MIL Assists by 18, P-Inning Game 6, Bell Fahey on May 15, 1980 ws. SF L	Putouts by OF, 9-Inning Game	10, 4x, last: Manuel Margot on May 20, 2018 @ PIT
Putouts by 18, Extra-Inning Game Putouts by 28, 9-Inning Game Putouts by 28, 9-Inning Game Putouts by 28, 9-Inning Game Putouts by 28, Extra-Inning Game Putouts by 28, Extra-Inning Game Putouts by 58, 9-Inning Game Putouts by 58, Extra-Inning Game Putouts by 38, 9-Inning Game Putouts by 59, 9-Inning Game Putouts by 50, 9-Inning Game Putouts by 50, 9-Inning Game Putouts by 60, 9-Inning Game Putouts by 7-Inning Game Putouts by 7-Inning Game Putouts by 7-Inning Game Putouts by 9-Inning Game Putouts by 8-Inning Game Putouts 8-Inni	Putouts by OF, Extra-Inning Game	11, 2x, last: Jon Jay on May 22, 2016 vs. LAD (17 innings)
Putouts by 28, 9-Inning Game Putouts by 28, Extra-Inning Game Putouts by 28, Extra-Inning Game Putouts by 28, 5-Inning Game Putouts by 38, 9-Inning Game Putouts by 38, Extra-Inning Game Putouts by 50, 9-Inning Game Putouts by 50, 9-Inning Game Putouts by 60, 9-Inning Game Putouts by 60, 9-Inning Game Putouts by 70, 9-Inning Game Putouts 80, 8-Inning Game Putouts 8	Putouts by 1B, 9-Inning Game	19, 2x, last: Mike Ivie on August 6, 1975 vs. HOU
Putouts by 28, Extra-Inning Game Putouts by SS, 9-Inning Game Putouts by SS, 9-Inning Game Putouts by SS, 9-Inning Game Putouts by SS, Extra-Inning Game Putouts by SS, Extra-Inning Game Putouts by SS, Extra-Inning Game Putouts by 38, 9-Inning Game Putouts by 38, 9-Inning Game  7, 4x, last: Everth Cabera on September 16, 2009 vs. ARI (10 innings) Putouts by 38, 9-Inning Game Putouts by 38, Extra-Inning Game Putouts by 38, Extra-Inning Game Putouts by C, 9-Inning Game Putouts by C, Extra-Inning Game Putouts by C, Extra-Inning Game Putouts by Fitcher, 9-Inning Game Putouts by Fitcher, 9-Inning Game Putouts by 97, 9-Inning Game Putouts by 97, 9-Inning Game Putouts by 98, 9-Innin	Putouts by 1B, Extra-Inning Game	23, Derrel Thomas on June 20, 1978 vs. ATL (10 innings)
Putouts by SS, 9-Inning Game Putouts by SS, 9-Inning Game Putouts by SS, Extra-Inning Game Putouts by SS, Extra-Inning Game Putouts by SB, 9-Inning Game Putouts by SB, 9-Inning Game Putouts by SB, 9-Inning Game 5, 7x, last: Chase Headley on April 20, 2014 vs. SF Putouts by SB, Extra-Inning Game Putouts by SB, Extra-Inning Game 18, 2x, last: Alustin Hedges on September 18, 2018 vs. SF Putouts by C, Extra-Inning Game 18, 2x, last: Alustin Hedges on September 18, 2018 vs. SF Putouts by C, Extra-Inning Game 22, Ben Davis on June 19, 2001 vs. SF (15 innings) Putouts by Pitcher, 9-Inning Game 2, many times, last: Jose Pirela on April 22, 1988 vs. HOU Assists by 0F, Extra-Inning Game 3, Tony Gwynn on August 27, 1986 vs. NYM Assists by 1B, 9-Inning Game 4, 3, 1st: Keith Moreland on September 19, 1988 @ CIN Assists by 1B, Extra-Inning Game 5, 2x, last: Dave Magadan on June 5, 2000 @ OAK (10 innings) Assists by 2B, Extra-Inning Game 10, 2x, last: Permando Gonzalez on June 15, 1979 vs. CHC Assists by SB, Extra-Inning Game 11, Mark Loretta on May 7, 2003 @ MON (10 inning) Assists by SS, Pinning Game 12, 2x, last: Ozzie Smith on April 12, 1980 vs. SF Assists by 3B, 9-Inning Game 9, Kevin Kouzmanoff on September 4, 2008 @ MIL Assists by 3B, Extra-Inning Game 9, Paul Dade on July 27, 1979 vs. SF (11 innings) Assists by C, Extra-Inning Game 6, Ball Fahey on May 15, 1980 @ MON (11 innings) Assists by Pitcher, 9-Inning Game 7, Andrew Cashner on July 23, 2013 vs. LAD 7, 2x, last: Bardy Jones on June 24, 1975 vs. SF (10	Putouts by 2B, 9-Inning Game	9, Tim Flannery on September 29, 1985 @ ATL
Putouts by SS, Extra-Inning Game 7, 4x, last: Everth Cabrera on September 16, 2009 vs. ARI (10 innings)  Putouts by 3B, 9-Inning Game 5, 7x, last: Chase Headley on April 20, 2014 vs. SF  Putouts by 3B, Extra-Inning Game 5, 1, Luis Salazar on August 10, 1983 @ HOU (14 innings)  Putouts by C, 9-Inning Game 18, 2x, last: Alustin Hedges on September 18, 2018 vs. SF  Putouts by C, Extra-Inning Game 22, Ben Davis on June 19, 2001 vs. SF (15 innings)  Putouts by Pitcher, 9-Inning Game 22, Ben Davis on June 19, 2001 vs. SF (15 innings)  Putouts by OF, Extra-Inning Game 2, many times, last: Jose Pirela on April 22, 1988 vs. HOU  Assists by 0F, Extra-Inning Game 3, Tony Gwynn on August 27, 1986 vs. NYM  Assists by 1B, 9-Inning Game 5, 3x, last: Keith Moreland on September 19, 1988 @ CIN  Assists by 2B, Extra-Inning Game 5, 2x, last: Dave Magadan on June 5, 2000 @ OAK (10 innings)  Assists by 2B, Extra-Inning Game 10, 2x, last: Permando Gonzalez on June 15, 1979 vs. CHC  Assists by SS, 9-Inning Game 11, 0zzie Smith on April 12, 1980 vs. SF  Assists by 3B, 9-Inning Game 11, 0zzie Smith on September 1, 1978 vs. MON  Assists by 3B, Extra-Inning Game 9, Kevin Kouzmanoff on September 4, 2008 @ MIL  Assists by C, Extra-Inning Game 6, Brill Fahey on May 15, 1980 vs. STL  Assists by C, Extra-Inning Game 7, Andrew Cashner on July 23, 2013 vs. LAD  7, 2x, last: Bathy Jones on June 24, 1975 vs. SF (10	Putouts by 2B, Extra-Inning Game	11, Tadahito Iguchi on April 17, 2008 vs. COL (22 innings)
Putouts by Ss, Extra-Inning Game  Putouts by 38, 9-Inning Game  5, 7x, last: Chase Headley on April 20, 2014 vs. SF  Putouts by 38, Extra-Inning Game  5, Luis Salazar on August 10, 1983 @ HOU (14 innings)  Putouts by C, 9-Inning Game  18, 2x, last: Austin Hedges on September 18, 2018 vs. SF  Putouts by C, Extra-Inning Game  22, Ben Davis on June 19, 2001 vs. SF (15 innings)  Putouts by Pitcher, 9-Inning Game  22, Ben Davis on June 19, 2001 vs. SF (15 innings)  Putouts by OF, Extra-Inning Game  2, many times, last: Jose Pirela on April 3, 2018 vs. COL  Assists by OF, Extra-Inning Game  3, Tony Gwynn on August 27, 1986 vs. NYM  Assists by 18, 9-Inning Game  5, 3x, last: Keith Moreland on September 19, 1988 @ CIN  Assists by 18, Extra-Inning Game  5, 2x, last: Dave Magadan on June 5, 2000 @ OAK  (10 innings)  Assists by 28, 9-Inning Game  10, 2x, last: Permando Gonzalez on June 15, 1979 vs. CHC  Assists by SS, 9-Inning Game  12, 2x, last: Ozzie Smith on April 12, 1980 vs. SF  Assists by 38, 9-Inning Game  11, Ozzie Smith on September 1, 1978 vs. MON  Assists by 38, Extra-Inning Game  9, Kevin Kouzmanoff on September 4, 2008 @ MIL  Assists by C, Extra-Inning Game  6, Bill Fahey on May 15, 1980 vs. STL  Assists by C, Extra-Inning Game  7, Andrew Cashner on July 23, 2013 vs. LAD  7, 2x, last: Bardy Jones on June 24, 1975 vs. SF (10	Putouts by SS, 9-Inning Game	8, Ozzie Smith on July 7, 1979 @ NYM
Putouts by 38, Extra-Inning Game 18, 2x, last: Austin Hedges on September 18, 2018 vs. SF Putouts by C, 9-Inning Game 18, 2x, last: Austin Hedges on September 18, 2018 vs. SF Putouts by C, Extra-Inning Game 22, Ben Davis on June 19, 2001 vs. SF (15 innings) Putouts by Pitcher, 9-Inning Game 5, 2x, last: Jimmy Jones on April 22, 1988 vs. HOU Assists by 0F, Extra-Inning Game 2, many times, last: Jose Pirela on April 3, 2018 vs. COL Assists by 18, 9-Inning Game 3, Tony Gwynn on August 27, 1986 vs. NYM Assists by 18, 9-Inning Game 5, 3x, last: Keith Moreland on September 19, 1988 @ CIN Assists by 18, Extra-Inning Game 5, 2x, last: Dave Magadan on June 5, 2000 @ OAK (10 inning) Assists by 28, 9-Inning Game 10, 2x, last: Fernando Gonzalez on June 15, 1979 vs. CHC Assists by 28, Extra-Inning Game 13, Mark Loretta on May 7, 2003 @ MON (10 inning) Assists by SS, Extra-Inning Game 11, Ozzie Smith on April 12, 1980 vs. SF Assists by 38, 9-Inning Game 9, Kevin Kouzmanoff on September 4, 2008 @ MIL Assists by 38, Extra-Inning Game 9, Paul Dade on July 27, 1979 vs. SF (11 innings) Assists by C, Extra-Inning Game 6, Bill Fahey on May 15, 1980 vs. STL Assists by Pitcher, 9-Inning Game 7, Andrew Cashner on July 23, 2013 vs. LAD 7, 2x, last: Bardy Jones on June 24, 1975 vs. SF (10	Putouts by SS, Extra-Inning Game	
Putouts by C, 9-Inning Game  18, 2x, last: Austin Hedges on September 18, 2018 vs. SF Putouts by C, Extra-Inning Game  22, Ben Davis on June 19, 2001 vs. SF (15 innings)  Putouts by Pitcher, 9-Inning Game  5, 2x, last: Jimmy Jones on April 22, 1988 vs. HOU  Assists by OF, 9-Inning Game  2, many times, last: Jose Pirela on April 3, 2018 vs. COL  Assists by OF, Extra-Inning Game  3, Tony Gwynn on August 27, 1986 vs. NYM  Assists by 18, 9-Inning Game  5, 3x, last: Keith Moreland on September 19, 1988 @ CIN  5, 2x, last: Dave Magadan on June 5, 2000 @ OAK  (10 innings)  Assists by 28, 9-Inning Game  10, 2x, last: Permando Gonzalez on June 15, 1979 vs. CHC  Assists by SS, 9-Inning Game  13, Mark Loretta on May 7, 2003 @ MON (10 inning)  Assists by SS, Extra-Inning Game  11, 0zzie Smith on September 1, 1978 vs. MON  Assists by 38, 9-Inning Game  9, Kevin Kouzmanoff on September 4, 2008 @ MIL  Assists by 38, Extra-Inning Game  9, Paul Dade on July 27, 1979 vs. SF (11 innings)  Assists by C, Extra-Inning Game  6, Bell Fahey on May 15, 1980 w. STL  Assists by C, Extra-Inning Game  7, Andrew Cashner on July 23, 2013 vs. LAD  7, 2x, last: Randy Jones on June 24, 1975 vs. SF (10	Putouts by 3B, 9-Inning Game	5,7x, last: Chase Headley on April 20, 2014 vs. SF
Putouts by C, Extra-Inning Game  22, Ben Davis on June 19, 2001 vs. SF (15 innings)  Putouts by Pitcher, 9-Inning Game  5, 2x, last: Jimmy Jones on April 22, 1988 vs. HOU  Assists by OF, 9-Inning Game  2, many times, last: Jose Pirela on April 32, 2018 vs. COL  Assists by OF, Extra-Inning Game  3, Tony Gwynn on August 27, 1986 vs. NYM  Assists by 18, 9-Inning Game  5, 3x, last: Keith Moreland on September 19, 1988 @ CIN  5, 2x, last: Dave Magadan on June 5, 2000 @ OAK  (10 innings)  Assists by 28, 9-Inning Game  10, 2x, last: Pemando Gonzalez on June 15, 1979 vs. CHC  Assists by 28, 9-Inning Game  13, Mark Loretta on May 7, 2003 @ MON (10 inning)  Assists by SS, Extra-Inning Game  11, 0zzie Smith on September 1, 1978 vs. MON  Assists by 38, 9-Inning Game  11, 0zzie Smith on September 1, 1978 vs. MON  Assists by 38, Extra-Inning Game  9, Kevin Kouzmanoff on September 4, 2008 @ MIL  Assists by 38, Extra-Inning Game  6, Bill Fahey on May 15, 1980 vs. STL  Assists by C, Extra-Inning Game  6, Benito Santiago on May 15, 1989 @ MON (11 innings)  Assists by Pitcher, 9-Inning Game  7, Andrew Cashner on July 23, 2013 vs. LAD  7, 2x, last: Bandy Jones on June 24, 1975 vs. SF (10	Putouts by 3B, Extra-Inning Game	5, Luis Salazar on August 10, 1983 @ HOU (14 innings)
Putouts by Pitcher, 9-Inning Game  5, 2x, last: Jimmy Jones on April 22, 1988 vs. HOU  Assists by 0F, 9-Inning Game  2, many times, last: Jose Pirela on April 32, 2018 vs. COL  Assists by 0F, Extra-Inning Game  3, Tony Gwynn on August 27, 1986 vs. NYM  Assists by 1B, 9-Inning Game  5, 3x, last: Keith Moreland on September 19, 1988 @ CIN  5, 2x, last: Dave Magadan on June 5, 2000 @ OAK (10 innings)  Assists by 2B, 9-Inning Game  10, 2x, last: Femando Gonzalez on June 15, 1979 vs. CHC  Assists by 2B, Extra-Inning Game  13, Mark Loretta on May 7, 2003 @ MON (10 inning)  Assists by SS, Extra-Inning Game  12, 2x, last: Ozzie Smith on April 12, 1980 vs. SF  Assists by 3B, 9-Inning Game  11, Ozzie Smith on September 1, 1978 vs. MON  Assists by 3B, Extra-Inning Game  9, Kevin Kouzmanoff on September 4, 2008 @ MIL  Assists by 3B, Extra-Inning Game  6, Bill Fahey on May 15, 1980 vs. STL  Assists by C, Extra-Inning Game  6, Benito Santiago on May 15, 1989 @ MON (11 innings)  Assists by Pitcher, 9-Inning Game  7, Andrew Cashner on July 23, 2013 vs. LAD  7, 2x, last: Randy Jones on June 24, 1975 vs. SF (10	Putouts by C, 9-Inning Game	18, 2x, last: Austin Hedges on September 18, 2018 vs. SF
Assists by 0F, 9-Inning Game 2, many times, last: Jose Pirela on April 3, 2018 vs. COL Assists by 0F, Extra-Inning Game 3, Tony Gwynn on August 27, 1986 vs. NYM Assists by 1B, 9-Inning Game 5, 3x, last: Keith Moreland on September 19, 1988 @ CIN Assists by 1B, Extra-Inning Game 5, 2x, last: Dave Magadan on June 5, 2000 @ OAK (10 innings) Assists by 2B, 9-Inning Game 10, 2x, last: Femando Gonzalez on June 15, 1979 vs. CHC Assists by 2B, Extra-Inning Game 13, Mark Loretta on May 7, 2003 @ MON (10 inning) Assists by SS, 9-Inning Game 12, 2x, last: Ozzie Smith on April 12, 1980 vs. SF Assists by 3B, 9-Inning Game 11, 0zzie Smith on September 1, 1978 vs. MON Assists by 3B, 9-Inning Game 9, Revin Kouzmanoff on September 4, 2008 @ MIL Assists by 3B, Extra-Inning Game 9, Paul Dade on July 27, 1979 vs. SF (11 innings) Assists by C, Extra-Inning Game 6, Beilf Fahey on May 15, 1980 vs. STL Assists by C, Extra-Inning Game 7, Andrew Cashner on July 23, 2013 vs. LAD 7, 2x, last: Bandy Jones on June 24, 1975 vs. SF (10	Putouts by C, Extra-Inning Game	22, Ben Davis on June 19, 2001 vs. SF (15 innings)
Assists by 0F, Extra-Inning Game  3, Tony Gwynn on August 27, 1986 vs. NYM  Assists by 18, 9-Inning Game  5, 3x, last: Keith Moreland on September 19, 1988 @ CIN  Assists by 18, Extra-Inning Game  5, 2x, last: Dave Magadan on June 5, 2000 @ OAK (10 innings)  Assists by 28, 9-Inning Game  10, 2x, last: Fernando Gonzalez on June 15, 1979 vs. CHC  Assists by 28, Extra-Inning Game  13, Mark Loretta on May 7, 2003 @ MON (10 inning)  Assists by SS, Extra-Inning Game  12, 2x, last: Ozzie Smith on April 12, 1980 vs. SF  Assists by 38, 9-Inning Game  11, Ozzie Smith on September 1, 1978 vs. MON  Assists by 38, 9-Inning Game  9, Kevin Kouzmanoff on September 4, 2008 @ MIL  Assists by 38, Extra-Inning Game  9, Paul Dade on July 27, 1979 vs. SF (11 innings)  Assists by C, Extra-Inning Game  6, Beilf Fahey on May 15, 1989 @ MON (11 innings)  Assists by Pitcher, 9-Inning Game  7, Andrew Cashner on July 23, 2013 vs. LAD  7, 2x, last: Randy Jones on June 24, 1975 vs. SF (10	Putouts by Pitcher, 9-Inning Game	5, 2x, last: Jimmy Jones on April 22, 1988 vs. HOU
Assists by 18, 9-Inning Game  5, 3x, last: Keith Moreland on September 19, 1988 @ CIN  Assists by 18, Extra-Inning Game  5, 2x, last: Dave Magadan on June 5, 2000 @ OAK (10 innings)  Assists by 28, 9-Inning Game  10, 2x, last: Fernando Gonzalez on June 15, 1979 vs. CHC  Assists by 28, Extra-Inning Game  13, Mark Loretta on May 7, 2003 @ MON (10 inning)  Assists by SS, Extra-Inning Game  12, 2x, last: Ozzie Smith on April 12, 1980 vs. SF  Assists by 38, 9-Inning Game  11, 0zzie Smith on September 1, 1978 vs. MON  Assists by 38, Extra-Inning Game  9, Kevin Kouzmanoff on September 4, 2008 @ MIL  Assists by 38, Extra-Inning Game  9, Paul Dade on July 27, 1979 vs. SF (11 innings)  Assists by C, Extra-Inning Game  6, Beilf Fahey on May 15, 1989 @ MON (11 innings)  Assists by Pitcher, 9-Inning Game  7, Andrew Cashner on July 23, 2013 vs. LAD  7, 2x, last: Randy Jones on June 24, 1975 vs. SF (10	Assists by OF, 9-Inning Game	2, many times, last: Jose Pirela on April 3, 2018 vs. COL
Assists by 18, Extra-Inning Game  5, 2x, last: Dave Magadan on June 5, 2000 @ OAK (10 innings)  Assists by 28, 9-Inning Game  10, 2x, last: Fernando Gonzalez on June 15, 1979 vs. CHC  Assists by 28, Extra-Inning Game  13, Mark Loretta on May 7, 2003 @ MON (10 inning)  Assists by SS, Extra-Inning Game  12, 2x, last: Ozzie Smith on April 12, 1980 vs. SF  Assists by SS, Extra-Inning Game  11, Ozzie Smith on September 1, 1978 vs. MON  Assists by 38, 9-Inning Game  9, Kevin Kouzmanoff on September 4, 2008 @ MIL  Assists by 38, Extra-Inning Game  9, Paul Dade on July 27, 1979 vs. SF (11 innings)  Assists by C, Extra-Inning Game  6, Belli Fahey on May 15, 1980 vs. STL  Assists by Pitcher, 9-Inning Game  7, Andrew Cashner on July 23, 2013 vs. LAD  7, 2x, last: Randy Jones on June 24, 1975 vs. SF (10	Assists by OF, Extra-Inning Game	3, Tony Gwynn on August 27, 1986 vs. NYM
Assists by 28, 9-Inning Game  10, 2x, last: Fernando Gonzalez on June 15, 1979 vs. CHC Assists by 28, Extra-Inning Game  13, Mark Loretta on May 7, 2003 @ MON (10 inning) Assists by SS, 9-Inning Game  12, 2x, last: Ozzie Smith on April 12, 1980 vs. SF Assists by SS, Extra-Inning Game  11, Ozzie Smith on September 1, 1978 vs. MON Assists by 38, 9-Inning Game  9, Kevin Kouzmanoff on September 4, 2008 @ MIL Assists by 38, Extra-Inning Game  9, Paul Dade on July 27, 1979 vs. SF (11 innings) Assists by C, Extra-Inning Game  6, Beilf Fahey on May 15, 1980 vs. STL Assists by C, Extra-Inning Game  6, Benito Santiago on May 15, 1989 @ MON (11 innings) Assists by Pitcher, 9-Inning Game  7, Andrew Cashner on July 23, 2013 vs. LAD 7, 2x, last: Randy Jones on June 24, 1975 vs. SF (10	Assists by 1B, 9-Inning Game	5, 3x, last: Keith Moreland on September 19, 1988 @ CIN
Assists by 28, Extra-Inning Game  13, Mark Loretta on May 7, 2003 @ MON (10 inning)  Assists by SS, 9-Inning Game  12, 2x, last: 0zzie Smith on April 12, 1980 vs. SF  Assists by SS, Extra-Inning Game  11, 0zzie Smith on September 1, 1978 vs. MON  Assists by 38, 9-Inning Game  9, Kevin Kouzmanoff on September 4, 2008 @ MIL  Assists by 38, Extra-Inning Game  9, Paul Dade on July 27, 1979 vs. SF (11 innings)  Assists by C, 9-Inning Game  6, Brill Fahey on May 15, 1980 vs. STL  Assists by C, Extra-Inning Game  6, Benito Santiago on May 15, 1989 @ MON (11 innings)  Assists by Pitcher, 9-Inning Game  7, Andrew Cashner on July 23, 2013 vs. LAD  7, 2x, last: Randy Jones on June 24, 1975 vs. SF (10	Assists by 1B, Extra-Inning Game	
Assists by SS, 9-Inning Game  12, 2x, last: Ozzie Smith on April 12, 1980 vs. SF  Assists by SS, Extra-Inning Game  11, Ozzie Smith on September 1, 1978 vs. MON  Assists by 38, 9-Inning Game  9, Kevin Kouzmanoff on September 4, 2008 @ MIL  Assists by 38, Extra-Inning Game  9, Paul Dade on July 27, 1979 vs. SF (11 innings)  Assists by C, 9-Inning Game  6, Bill Fahey on May 15, 1980 vs. STL  Assists by C, Extra-Inning Game  6, Benito Santiago on May 15, 1989 @ MON (11 innings)  Assists by Pitcher, 9-Inning Game  7, Andrew Cashner on July 23, 2013 vs. LAD  4ssists by Pitcher, Fytra-Inning Game  7, Zx, last: Randy Jones on June 24, 1975 vs. SF (10	Assists by 2B, 9-Inning Game	10, 2x, last: Fernando Gonzalez on June 15, 1979 vs. CHC
Assists by SS, Extra-Inning Game 11, 0zzie Smith on September 1, 1978 vs. MON Assists by 38, 9-Inning Game 9, Kevin Kouzmanoff on September 4, 2008 @ MIL Assists by 38, Extra-Inning Game 9, Paul Dade on July 27, 1979 vs. SF (11 innings) Assists by C, 9-Inning Game 6, Bill Fahey on May 15, 1980 vs. STL Assists by C, Extra-Inning Game 6, Benito Santiago on May 15, 1989 @ MON (11 innings) Assists by Pitcher, 9-Inning Game 7, Andrew Cashner on July 23, 2013 vs. LAD Assists by Pitcher Extra-Inning Game 7, Zx, last: Randy Jones on June 24, 1975 vs. SF (10	Assists by 2B, Extra-Inning Game	13, Mark Loretta on May 7, 2003 @ MON (10 inning)
Assists by 38, 9-Inning Game 9, Kevin Kouzmanoff on September 4, 2008 @ MIL Assists by 38, Extra-Inning Game 9, Paul Dade on July 27, 1979 vs. SF (11 innings) Assists by C, 9-Inning Game 6, Bill Fahey on May 15, 1980 vs. STL Assists by C, Extra-Inning Game 6, Benito Santiago on May 15, 1989 @ MON (11 innings) Assists by Pitcher, 9-Inning Game 7, Andrew Cashner on July 23, 2013 vs. LAD Assists by Pitcher Extra-Inning Game 7, 2x, last: Randy Jones on June 24, 1975 vs. SF (10	Assists by SS, 9-Inning Game	12, 2x, last: Ozzie Smith on April 12, 1980 vs. SF
Assists by 38, Extra-Inning Game 9, Paul Dade on July 27, 1979 vs. SF (11 innings)  Assists by C, 9-Inning Game 6, Bill Fahey on May 15, 1980 vs. STL  Assists by C, Extra-Inning Game 6, Benito Santiago on May 15, 1989 @ MON (11 innings)  Assists by Pitcher, 9-Inning Game 7, Andrew Cashner on July 23, 2013 vs. LAD  Assists by Pitcher Extra-Inning Game 7, 2x, last: Randy Jones on June 24, 1975 vs. SF (10	Assists by SS, Extra-Inning Game	11, Ozzie Smith on September 1, 1978 vs. MON
Assists by C, 9-Inning Game 6, Bill Fahey on May 15, 1980 vs. STL  Assists by C, Extra-Inning Game 6, Benito Santiago on May 15, 1989 @ MON (IT innings)  Assists by Pitcher, 9-Inning Game 7, Andrew Cashner on July 23, 2013 vs. LAD  Assists by Pitcher Extra-Innino Game 7, 2x, last: Randy Jones on June 24, 1975 vs. SF (10	Assists by 3B, 9-Inning Game	9, Kevin Kouzmanoff on September 4, 2008 @ MIL
Assists by C, Extra-Inning Game 6, Benito Santiago on May 15, 1989 @ MON (11 innings)  Assists by Pitcher, 9-Inning Game 7, Andrew Cashner on July 23, 2013 vs. LAD  Assists hy Pitcher Eytra-Innino Gama 7, 2x, last: Bandy Jones on June 24, 1975 vs. SF (10	Assists by 3B, Extra-Inning Game	9, Paul Dade on July 27, 1979 vs. SF (11 innings)
Assists by Pitcher, 9-Inning Game 7, Andrew Cashner on July 23, 2013 vs. LAD Assists by Pitcher, 9-Inning Game 7, 2x, last: Randy Jones on June 24, 1975 vs. SF (10	Assists by C, 9-Inning Game	6, Bill Fahey on May 15, 1980 vs. STL
Assists by Pitcher Eytra-Inning Game 7, 2x, last: Randy Jones on June 24, 1975 vs. SF (10	Assists by C, Extra-Inning Game	6, Benito Santiago on May 15, 1989 @ MON (11 innings)
	Assists by Pitcher, 9-Inning Game	7, Andrew Cashner on July 23, 2013 vs. LAD
	Assists by Pitcher, Extra-Inning Game	

	SINGLE-INI
	Club Batting
Plate Appearances	17, May 31, 1994 vs. PIT (2nd inning)
Runs Scored	13, 2x, last: May 31, 1994 vs. PIT (2nd inning)
Hits	10, 2x, last: September 12, 2004 @ COL (9th inning)
Doubles	4, 5x, last: June 4, 2018 vs. ATL (5th inning)
Triples	2, 24x, last: July 26, 2017 vs. SEA (7th inning)
Home Runs	4, May 17, 2001 @ NYM (3rd inning)
RBI	13, August 24, 1993 vs. STL (1st inning)
Walks	6, 2x, last: June 28, 2002 @ KC (1st inning)
Stolen Bases	5, 2x, last: October 2, 1999 @ ARI (7th inning)
	Club Pitching
Hits Allowed	10, August 6, 2007 @ STL (5th Inning)
Runs Allowed	13, July 15, 1997 vs. SF (7th Inning)
Earned Runs Allowed	12, July 15, 1997 vs. SF (7th Inning)
Singles Allowed	8, 4x, last: June 2, 2016 vs. SEA (7th inning)
Doubles Allowed	4, 12x, last: June 16, 2019 @ COL (6th Inning)
Triples Allowed	3, 4x, last: April 9, 2006 vs. COL (5th Inning)
Home Runs Allowed	4, 2x, last: June 9, 2019 vs. WSH (8th Inning)
Walks Allowed	7, August 30, 2011 @ LAD (2nd Inning)
Wild Pitches	4, June 28, 1969 vs. LAD (3rd inning)
Pitchers Used	5, 3x, last: September 20, 2012 @ ARI (9th inning)
	Club Fielding
Errors Committed	4, September 15, 1977 vs. ATL (8th inning)
Passed Balls	2, 7x, last: May 6, 2012 vs. MIA (8th inning)

G RECORDS		
	Individual Batting	
Hits	2, many times, last: Eric Hosmer on September 2, 2020 @ LAA (8th inning)	
Singles	2, many times, last: Fernando Tatis Jr. on June 14, 2019 @ COL (9th inning)	
Doubles	2, 2x, last: Phil Stephenson on June 4, 1990 vs. HOU (8th inning)	
Triples	1, many times	
Home Runs	1, many times	
RBI	5, Bret Boone on June 26, 2000 @ LAD (2nd inning)	
Stolen Bases	3, Wil Myers on August 16, 2017 vs. PHI (4th inning)	
Individual Pitching		
Hits Allowed	8, 5x, last: Robbie Erlin on September 8, 2018 @ CIN (2nd inning)	
Runs Allowed	9, 2x, last: Brett Tomko on August 9, 2002 @ CIN (1st inning)	
Earned Runs Allowed	9, Brett Tomko on August 9, 2002 @ CIN (1st inning)	
Singles Allowed	7, 5x, last: Robbie Erlin on September 8, 2018 @ CIN (2nd inning)	
Doubles Allowed	4, 7x, last: Phil Maton on June 16, 2019 @ COL (6th inning)	
Triples Allowed	3, 2x, last: Tim Scott on May 15, 1997 @ CHC (7th inning)	
Home Runs Allowed	4, Craig Stammen on June 9, 2019 vs. WSH (8th Inning)	
Walks Allowed	6, Tim Stauffer on August 30, 2011 @ LAD (2nd inning)	

	DOUBLEHE!
C	lub General
Padres Players Used, Both Games	41 on May 30, 1977 @ SF
Opposing Players Used, Both Games	43 on September 21, 1988 @ LAD
Players Used by Both Teams, Both Games	75 on September 25, 1986 @ LAD
Longest Games, Innings	30 on September 24, 1971 vs. HOU (G1: 21 innings and G2: 9 innings)
Longest Games, Time	7:39 on September 24, 1971 vs. HOU (G1 at 5:25 and G2 at 2:14)
С	lub Batting
Strikeouts	23 on September 2, 2017 vs. LAD (G1: 9 and G2: 14)
Strikeouts, Extra-Inning Games	23, 2x, last: May 8, 1970 @ MON (G1: 11 and G2: 12)
Strikeouts, Both Teams	43 on July 8, 1995 @ HOU (G1: 31 and G2: 12)
CI	ub Pitching
Strikeouts	26 on May 29, 1971 vs. NYM (G1: 10 and G2: 16)
Strikeouts, Both Teams	43 on July 8, 1995 @ HOU (G1: 31 and G2: 12)
Pitchers Used, Padres	13 on May 30, 1977 @ SF (G1:6 and G2:7)
Pitchers Used, Padres in Extra-Innings	15 on June 16, 1985 @ SF (G1: 5 and G2: 10 in 13 innings
Strikeouts, Both Teams	43 on July 8, 1995 @ HOU (G1: 31 and G2: 12)

DER RECORDS		
	Individ	lual Batting
	Hits	7, 6x, last: Tony Gwynn on September 29, 1999 @ STL
	Doubles	5, Mike Ivie on May 30, 1977 @ SF
	Home Runs	5, Nate Colbert on August 1, 1972 @ ATL
	RBI	13, Nate Colbert on August 1, 1972 @ ATL
	XBH	5, 3x, last: Sixto Lezcano on July 31, 1982 @ CIN
	Total Bases	22, Nate Colbert on August 1, 1972 @ ATL
	Individ	ual Pitching
	Won Both Games	Bob Miller on June 23, 1971 vs. HOU
	Lost Both Games	Mark Thurmond on June 16, 1985 @ SF
	Saves in Both Games	Fernando Rodney on May 11, 2016 @ CHC
	Runs Scored in a Loss	14, August 29, 2001 @ STL (14-16)





### **CONSECUTIVE RECORDS**

Cl	ub General
Games Won, Overall	14 (June 18-July 2, 1999)
Games Won, Home	11 (May 2-31, 2005)
Games Won, Road	8 (April 19-May 14, 2006)
Games Won vs. Any One Club, Home	15 (April 16, 1993-August 12, 1995 vs. STL)
Games Won vs. Any One Club, Road	11 (September 19, 2009-August 11, 2012 @ PIT)
Games Lost, Overall	13 (May 8-21, 1994)
Games Lost, Home	12 (May 22-June 10, 1972)
Games Lost, Road	13 (April 25-May 18, 1971)
Games Lost vs. Any One Club, Home	14 (April 8, 1973-September 26, 1974 vs. LAD)
Games Lost vs. Any One Club, Road	14 (May 4,1993-May 24, 1995 @ MON)

Hits in One Game, Padres	8, 4x, last: September 8, 2017 @ ARI
Hits in One Game, Opponent	10 (August 6, 2007 @ STL)
Batters Hitting Home Runs, Padres	3, 4x, last: April 1, 1997 vs. NYM (Gomez, Henderson, Veras in 6th inning)
Rattore Pasching Raca Safaly Opponente	10 2v Jact: Contambor 9 2017 @ ADI

**Club Batting** 

Cita	7 i itoliling
Shutouts, Won	4 (July 28-31, 1984)
Shutouts vs. One Club	2, 20x, last: May 1 and 2, 2012 vs. MIL
Strikeouts in One Game, Relievers	9, September 12, 2018 @ SEA (José Castillo and Craig Stammen, Trey Wingenter, Robert Stock)
Scoreless Innings Pitched, Padres	40.2, July 28 (7th inning) - August 1 (1st inning), 1984
Scoreless Innings Pitched, Opponents	37.2, July 21-24, 1971
Scoreless Innings Pitched vs. Single Club	31.0, April 22 (4th inning)-July 26 (8th inning), 1988 vs. HOU
Hitless Innings To Start Game	8.2, 2x, last: July 9, 2011 @ LAD (five pitchers)

Club Pitching					
Shutouts, Won	4 (July 28-31, 1984)				
Shutouts vs. One Club	2, 20x, last: May 1 and 2, 2012 vs. MIL				
Strikeouts in One Game, Relievers	9, September 12, 2018 @ SEA (José Castillo and Craig Stammen, Trey Wingenter, Robert Stock)				
Scoreless Innings Pitched, Padres	40.2, July 28 (7th inning) - August 1 (1st inning), 1984				
Scoreless Innings Pitched, Opponents	37.2, July 21-24, 1971				
Scoreless Innings Pitched vs. Single Club	31.0, April 22 (4th inning)-July 26 (8th inning), 1988 vs. HOU				
Hitless Innings To Start Game	8.2. 2x. last: July 9. 2011 @ I AD (five pitchers)				

ı	Club Fleiding						
	Games Without an Error	11, 2x, last: April 14-26, 2013					
	Games Without an Error to Begin a Season	5 (April 5-9, 1988)					
	Innings without an Error	108.0, August 16 (4th inning)-August 29 (2nd inning), 2010					
	Most Errorless Games, Single Season	107 (2010)					
	Games With 1+ Error	18 (June 5-22, 1971)					
	Games with a Double Play, Padres	14, 2x, last: September 3-17, 2002					
	Compos with a Double Play Opponents	10 (May 12 Juno 2 1096)					

Games Played	305, Steve Garvey (1984-1986)
Successful Stolen Base Attempts	28, Everth Cabrera (September 25, 2010 - August 25, 2012)

**Individual General** 

IIIUIVIC	iuai battiily
Hitting Streak	34 games, Benito Santiago (August 25-October 2, 1987)
Hits Without Making an Out	8, 5x, last: Kevin Kouzmanoff (August 12-13, 2009)
Times Reaching Base Safely (via H, BB and HBP)	13, Brian Giles (June 19-22, 2005)
Games with a Home Run	6, Graig Nettles (August 11-22, 1984)
At Bats with a Home Run, Same Batter	3, 11x, last: Hunter Renfroe (July 24-25, 2018)
Hits as a Pinch Hitter	6, 2x, last: Brett Wallace (August 23 -September

Individual Pitching							
Winning Decisions, Starter	11, 3x, last: Kevin Brown (May 26-August 5, 1998)						
Winning Decisions, Reliever	11, Butch Metzger (September 22, 1975-August 8, 1976)						
Losing Decisions	11, Gary Ross (May 4-August 20, 1969)						
Complete Games	5, 2x, last: Randy Jones (1976)						
Winning Decisions vs. Single Club	11, Jake Peavy (September 22, 2004-September 25, 2008 vs. LAD)						
Hitless Innings to Start Game	8.2, Steve Arlin (July 18,1972 vs. PHI)						
Hitless Innings	12.1, Bill Laxton (July 14-August 12, 1974)						
Shutouts	3, 2x, last: Randy Jones (May 6-16, 1980)						
Scoreless Innings, Starter	30.0, Randy Jones (1980)						
Scoreless Innings, Reliever	33.2, Cla Meredith (2006)						
Strikeouts	9, Jake Peavy (April 25, 2007)						
Batters Retired	28, 2x, last: Mike Adams (March 31-April 20, 2011)						
Batters Retired, Single Game	25, Bob Shirley (April 22, 1977 vs. HOU)						
Walkless Innings	68.0, Randy Jones (May 17-June 22, 1976)						

					OONOFOUTIVE	DECOR	20				
					CONSECUTIVE		JS				
					Longest Hitting	Streak					
	Rank		Playe	r			Games			Year	
	1		Benito Sar	ntiago			34			1987	
	2		John Flah	erty			27			1996	
	3		Tony Gw	ynn			25			1983	
	4		Bip Rob	erts			23			1994	
	5		Bobby Br	own			21			1983	
			Steve Fir				21			1996	
	7		Tony Gw	•			20			1997	
	8		Tony Gw	-			19			1997	
	-		Tony Ferna				19			1992	
	10		Eric Ow				18			1999	
	10		Tony Gw				18			1988	
			Chris Jar	-			18			1989	
			Gary She				18			1989	
			uary sile	inclu			10			1332	
					Longest Winning	Streaks					
	Rank		Game	S			Dates			Year	
	1		14			J	une 18-July 2	1999		1987	
	2		11				June 7-19, 19	198		1996	
			11				April 14-27, 1	982		1983	
	4		10			Ju	ly 25-August	4, 1978		1994	
			10			M	ay 15-May 25	, 2009		1983	
	6		9				pril 30-May 8			1996	
				R	OOKIE BATTING	RECOR	RDS				
	Games				Doubles				Runs Score		
1	Ozzie Smith	1978	159	- 1	Yonder Alonso	2012	39	1	Roberto Alomar	1988	84
2	Bill Almon	1977	155	2	Benito Santiago	1987	33	2	Gene Richards	1977	79
	Yonder Alonso	2012	155	3	Josh Barfield	2006	32	3	Ricky Gutierrez	1993	76
4 5	Dave Campbell Josh Barfield	1970 2006	154 150	4 5	Khalil Greene Kevin Kouzmanoff	2004 2007	31 30	4 5	Bill Almon Josh Barfield	1977 2006	75 72
o O	Mike Champion	1977	150	5	Kevin Kouzmanon	2007	30	5	JOSH Barrield  AB	2006	12
	wine onampion	1377	100		Triples			1	Bill Almon	1977	613
	AVG			1	Bill Almon	1977	11	2	Ozzie Smith	1978	590
1	Benito Santiago	1987	.300		Gene Richards	1977	11	3	Dave Campbell	1970	581
2	Juan Bonilla	1981	.290	3	Everth Cabrera	2009	8	4	Enzo Hernandez	1971	549
3	Gene Richards	1977	.290	4	Cito Gaston	1969	7		Yonder Alonso	2012	549
4 5	Josh Barfield	2006 2007	.280 .275		Stan Jefferson	1987	7				
5	Kevin Kouzmanoff	2007	.2/5		Jerry Morales	1972	7		BB		
	OBP				Luis Salazar	1980	7	1	Carmelo Martinez	1984	68
1	Gene Richards	1977	.363		Manuel Margot	2017	7	2	Yonder Alonso	2012	62
2	Khalil Greene	2004	.349					3	Gene Richards	1977	60
3	Yonder Alonso	2012	.348		Home Run		00	4	Enzo Hernandez	1971	54
4	Carmelo Martinez	1984	.340	1	Hunter Renfroe	2017 2013	26 23	5	Khalil Greene	2004	53
5	Juan Bonilla	1981	.337	3	Jedd Gyorko Fernando Tatis Jr.	2013	23		S0		
	SLG			4	Ryan Schimpf	2019	20	1	Hunter Renfroe	2017	140
1	Benito Santiago	1987	.467	4	Christian Villanueva	2018	20	2	Jedd Gyorko	2013	123
1 2	Kevin Kouzmanoff	2007	.457			_,,,		3	Cito Gaston	1969	117
3	Khalil Greene	2007	.446		RBI			4	Dave Campbell	1970	115
3 4	Jedd Gyorko	2013	.444	1	Benito Santiago	1987	79	5	Bill Almon	1977	114
5	Josh Barfield	2006	.423	2	Kevin Kouzmanoff	2007	74				
				3	Carmelo Martinez	1984	66		SB		
	Hits			4	Khalil Greene	2004	65	1	Gene Richards	1977	56
1	Benito Santiago	1987	164	5	Jedd Gyorko	2013	63	2	Ozzie Smith	1978	40
2	Bill Almon	1977	160					3	Stan Jefferson	1987	34
3	Gene Richards	1977	152					4	Alan Wiggins	1982	33

Travis Jankowski

Ozzie Smith

Josh Barfield

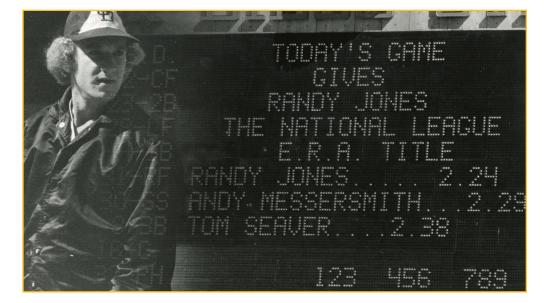
151

2006



				RO	OKIE PITCHING	RECO	RDS				
	Wins				Complete Gan	nes			S0		
1	Bob Shirley	1977	12	1	Steve Arlin	1971	10	1	Steve Arlin	1971	156
2	Butch Metzger	1976	11	2	Dave Freisleben	1974	6	2	Cory Luebke	2011	154
3	Matt Clement	1999	10		Randy Jones	1973	6	3	Chris Paddack	2019	153
	Eric Show	1982	10	4	Dan Spillner	1974	5	4	Bob Shirley	1977	146
5	11 tied with		9	5	Four tied with		4	5	Joey Lucchesi	2018	145
	Losses				Shutouts				ВВ		
1	Clay Kirby	1969	20	1	Steve Arlin	1971	4	1	Dave Freisleben	1974	112
2	Steve Arlin	1971	19	2	Eight tied with		2	2	Steve Arlin	1971	103
3	Bob Shirley	1977	18					3	Clay Kirby	1969	100
4	Bill Greif	1972	16		Saves				Bob Shirley	1977	100
5	Joe McIntosh	1975	15	1	Butch Metzger	1976	16	5	Matt Clement	1999	86
				2	Luis DeLeon	1982	15				
	Winning Perce	ntage		3	Al Severinsen	1971	8		Opponent A	/G	
1	Butch Metzger	1976	.733	4	Dale Thayer	2012	7	1	Dave Freisleben	1974	.242
2	Eric Show	1982	.625	5	Frank Reberger	1969	6	2	Steve Arlin	1971	.244
3	Joey Hamilton	1994	.600		Greg Harris	1989	6	3	Clay Kirby	1969	.252
4	Jimmy Jones	1987	.563		Kevin Quackenbush	2014	6	4	Bob Shirley	1977	.259
	Chris Paddack	2019	.563					5	Dave Roberts	1970	.261
					IP						
	Appearance			- 1	Steve Arlin	1971	227.2		SO/9		
1	Butch Metzger	1976	77	2	Clay Kirby	1969	215.2	1	Matt Clement	1999	6.73
2	Larry Hardy	1974	76	3	Bob Shirley	1977	214.0	2	Steve Arlin	1971	6.17
3	Akinori Otsuka	2004	73	4	Dave Freisleben	1974	211.2	3	Bob Shirley	1977	6.14
4	Luke Gregerson	2009	72	5	Al Santorini	1969	184.2	4	Mike Caldwell	1972	5.61
5	Kevin Walker	2000	70					5	Dave Freisleben	1974	5.53
					ERA						
	Games Start			1	Steve Arlin	1971	3.48				
1	Clay Kirby	1969	35	2	Dave Freisleben	1974	3.66				
	Bob Shirley	1977	35	3	Joe McIntosh	1975	3.69				
3	Steve Arlin	1971	34	4	Bob Shirley	1977	3.70				
4	Matt Clement	1999	31	5	Chris Welsh	1981	3.78				
	Dave Freisleben	1974	31						P for SO/9, ERA and		

Min. 15 decisions for Winning Percentage



151
162
157
157
159
160

159

1989

1984

2012

2018

2004 1986

1994

2006

1992

2004

1996

.456

.514

.557

.623

	Batting AV	G	
С	Terry Kennedy	1981	.303
1B	Wally Joyner	1997	.324
2B	Mark Loretta	2004	.335
3B	Gary Sheffield	1992	.330
SS	Everth Cabrera	2013	.283
0F	Tony Gwynn	1994	.396
	OBP		
С	Gene Tenace	1977	.448
1B	Jack Clark	1990	.438
2B	Mark Loretta	2004	.391
3B	Ken Caminiti	1996	.409
SS	Everth Cabrera	2013	.355

Benito Santiago

Steve Garvey

Roberto Alomar

Alan Wiggins

Chase Headley

Freddy Galvis

Brian Giles

Tony Gwynn

Tony Gwynn

Mike Piazza

Fred McGriff

Mark Loretta

Ken Caminiti

Khalil Greene

C 1B

2B

3B

SS

C

3B

SS

1B

0F	Greg Vaughn	1998	.590
	Hits		
С	Benito Santiago	1987	164
1B	Steve Garvey	1985	184
2B	Mark Loretta	2004	208
3B	Gary Sheffield	1992	183
SS	Tony Fernandez	1992	171
0F	Tony Gwynn	1987	217


### **BATTING RECORDS BY POSITION**

	Doubles		
С	Terry Kennedy	1982	40
1B	Adrian Gonzalez	2007	46
2B	Mark Loretta	2004	47
3B	Ken Caminiti	1996	37
SS	Khalil Greene	2007	44
0F	Tony Gwynn	1997	48
	Triples		
С	Nick Hundley	2011	5
	Benito Santiago	1990	5
1B	Ryan Klesko	2001	6
	Steve Garvey	1985	6
2B	Jeff Gardner	1993	7
	Alan Wiggins	1984	7
3B	Sean Burroughs	2003	6
	Luis Salazar	1980	6
SS	Bill Almon	1977	11
0F	Tony Gwynn	1987	13
	Dave Roberts	2006	13
	HR		
С	Mike Piazza	2006	20
1B	Adrian Gonzalez	2009	39
2B	Jedd Gyorko	2013	23
3B	Phil Nevin	2001	41
SS	Khalil Greene	2007	27
0F	Greg Vaughn	1998	48
	RBI		
C	Terry Kennedy	1983	93
1B	Adrian Gonzalez	2008	119
2B	Mark Loretta	2004	76
3B	Ken Caminiti	1996	130
SS	Khalil Greene	2007	97
OF	Dave Winfield	1979	118

	Runs Score	-	
С	Terry Kennedy	1982	70
1B	Ryan Klesko	2001	105
2B	Mark Loretta	2004	108
3B	Ken Caminiti	1996	109
SS	Khalil Greene	2007	89
0F	Steve Finley	1996	124
	AB		
С	Benito Santiago	1991	577
1B	Steve Garvey	1985	654
2B	Roberto Alomar	1989	622
3B	Kevin Kouzmanoff	2008	624
SS	Tony Fernandez	1992	622
0F	Steve Finley	1996	653
	BB		
С	Gene Tenace	1977	88
1B	Jack Clark	1989	120
2B	Quilvio Veras	1998	83
3B	Chase Headley	2012	86
SS	Ozzie Smith	1980	71
0F	Rickey Henderson	1996	121
	S0		
С	Derek Norris	2016	135
1B	Wil Myers	2017	180
2B	Damian Jackson	2001	124
3B	Chase Headley	2012	155
SS	Freddy Galvis	2018	147
0F	Mike Cameron	2007	160
	SB		
С	Benito Santiago	1987	21
1B	Alan Wiggins	1983	28
	Wil Myers	2016	28
2B	Alan Wiggins	1984	68
3B	Luis Salazar	1982	29
SS	Ozzie Smith	1980	57
0F	Gene Richards	1980	61







				RE	LIEF PITCHING	i RECO	RDS				
	Wins				IP				Opponent A	<b>IVG</b>	
1	Butch Metzger	1976	11	1	Rollie Fingers	1977	132.1	1	Tim Worrell	1996	.137
	Rollie Fingers	1980	11	2	Butch Metzger	1976	123.1	2	Joaquin Benoit	2014	.151
3	Goose Gossage	1984	10		Lance McCullers	1987	123.1	3	Mike Adams	2011	.155
	Dan Miceli	1998	10	4	Dan Spillner	1977	123.0	4	Joaquin Benoit	2015	.159
5	Six tied with		9	5	Greg Harris	1990	117.1	5	Ryan Buchter	2016	.160
	Losses				ERA				\$0/9		
1	Rollie Fingers	1978	13	1	Cla Meredith	2006	1.07	- 1	Kirby Yates	2019	14.98
2	Gary Lucas	1982	10	2	Kirby Yates	2019	1.19	2	Kirby Yates	2017	14.07
	Lance McCullers	1987	10	3	Bob Miller	1971	1.41	3	Craig Kimbrel	2015	13.20
	Mark Davis	1988	10	4	Trevor Hoffman	1998	1.48	4	Brad Hand	2018	13.20
5	Three tied with		9	5	Joaquin Benoit	2014	1.49	5	Kirby Yates	2018	12.86
	Winning Perce	entage			S0						
1	Scott Linebrink	2005	.889	1	Lance McCullers	1987	126				
2	Kevin Walker	2000	.875	2	Rollie Fingers	1977	113				
	Rudy Seanez	2005	.875	3	Trevor Hoffman	1996	111				
4	Mark Grant	1989	.800		Trevor Hoffman	1997	111				
5	Two tied with		.778		Brad Hand	2016	111				
	Appearance	es			BB						
1	Craig Lefferts	1986	83	1	Dan Spillner	1977	60				
2	Brad Hand	2016	82	2	Lance McCullers	1987	59				
3	Heath Bell	2007	81	3	John D'Acquisto	1979	57				
4	Luke Gregerson	2010	80	4	Lance McCullers	1988	55				
	Cla Meredith	2007	80	5	Butch Metzger	1976	52				

### **LAST TIME IT HAPPENED**

### **Batting**

Hit For the Cycle Wil Myers (April 10, 2017 @ COL) Hit For the Cycle, Opponent Greg Colbrunn (September 18, 2002 vs. ARI)

Inside-the-Park Home Run Everth Cabrera (June 8, 2012 @ MIL, 3rd inning, off Shaun Marcum) Inside-the-Park Home Run, Opponent lan Desmond (June 14, 2019 @ COL, 6th inning, off Miguel Diaz)

Home Runs from Both Sides of the Plate Yangervis Solarte (May 27, 2016 vs. ARI) Two Home Runs, Single Game Wil Myers (October 1, 2020 vs. STL, Wild Card) Three Home Runs, Single Game Trent Grisham (August 22, 2020 vs. HOU)

Leadoff Home Run Trent Grisham (August 22, 2020 vs. HOU, off Brandon Bielak)

Grand Slam Wil Myers (September 8, 2020 vs. COL, 1st inning, off Jose Mujica) Grand Slam, Opponent Jose Marmolejos (August 22, 2020 vs. SEA, 1st inning, off Garrett Richards) Pinch-Hit Grand Slam Hunter Renfroe (May 5, 2019 vs. LAD, 9th inning, off Kenley Jansen) Pat Valaika a(September 16, 2017 @ COL, 7th inning, off Cory Mazzoni) Pinch-Hit Grand Slam, Opponent

Two Grand Slams in Single Game, Opponent Moises Alou (1st inning) and Gary Sheffield (5th inning), April 28, 1997 @ FL Mike Corkins (September 4, 1970 @ CIN, 4th inning, off Jim Merritt) Grand Slam by Pitcher Walk-Off Home Run Manny Machado (August 19, 2020 vs. TEX, 10th inning, off Rafael Montero)

Home Run by Pitcher Clayton Richard (April 9, 2018 @ COL, 4th inning, off Jon Gray)

Home Run by Pitcher, Opponent Zack Greinke (April 2, 2019 vs. ARI, 4th inning off Eric Lauer and 6th inning off Adam Warren) Back-to-Back Home Runs Tommy Pham and Mitch Moreland (September 26, 2020 vs. SF, 9th inning, off Tony Watson)

Back-to-Back-to-Back Home Runs Chris Gomez, Rickey Henderson, Quilvio Veras (April 1, 1997 vs. NYM) Back-to-Back-to-Back Home Runs to Start a Game Marvell Wynne, Tony Gwynn and John Kruk (April 13, 1987 vs. SF)

Four Home Runs, Single Inning May 17, 2001 at New York-NL (3rd inning)

Three Players with Four-or-More Hits Carlos Asuaje, Jose Pirela, Matt Szczur (July 21, 2017 @ SF)

Five Hits, Single Game Manuel Margot (July 8, 2018 @ ARI) Six Hits, Single Game Adrian Gonzalez (August 11, 2009 @ MIL) Six RBI, Single Game Trent Grisham (August 22, 2020 vs. HOU) Fernando Tatis Jr. (August 17 @ TEX) Seven RBI, Single Game Three-or-More Steals, Single Game Fernando Tatis Jr., 3, (April 19, 2019 vs. CIN) Eric Hosmer (September 2, 2020 @ LAA, 8th inning) Two-Hits, Single Inning Two-Singles, Single Inning Fernando Tatis Jr. (June 14, 2019 @ COL, 9th inning) Two Doubles, Single Inning Phil Stephenson (June 4, 1990 vs. HOU, 8th inning)

Two Triples, Single Inning Never Two Home Runs, Single Inning

Five RBI, Single Inning Bret Boone (June 26, 2000 @ LAD, 2nd inning) Five Strikeouts, Single Game Chase Headley (June 7, 2009 vs. ARI, 18 innings) 10-or-More Runs, Single Inning 10 (April 12, 2010 vs. ATL, 4th inning)

### Pitchina

No-Hitter

No-Hitter, Opponent Walker Buehler, Tony Cingrani, Yimi Garcia and Adam Liberatore (May 4, 2018 vs. LAD)

No-Hitter, Petco Park Tim Lincecum (July 13, 2013 vs. SF) Jordan Lyles, Kirby Yates and Brad Hand (May 15, 2018 vs. COL)

Chris Stratton and Derek Law (April 12, 2018 vs. SF) One-Hitter, Opponent

Two Consecutive Complete Games May 26, 2005 @ ARI (Jake Peavy) and May 27, 2005 @ SF (Brian Lawrence)

September 24-25, 1988 vs. HOU and September 26-27, 1988 vs. LAD (4 complete games) Three Consecutive Complete Games

Back-to-Back Shutouts May 11, 2016 @ CHC and May 12, 2016 @ MII Back-to-Back-to-Back Shutouts April 23-24, 1988 vs. HOU and April 26, 1988 vs. STL July 28-29, 1984 vs. HOU and July 30-31, 1984 vs. LAD Back-to-Back-to-Back Shutouts

Back-to-Back Complete Games May 26, 2005 @ ARI (Jake Peavy) and May 27, 2005 @ SF (Brian Lawrence)

Back-to-Back Complete Game Shutouts August 14-16, 1998 vs. MIL, Sterling Hitchcock and Kevin Brown

One-Hitter



August 28, 2016 @ MIA

# LAST TIME IT HAPPENED Defensive Triple Play June 10, 2010 @ NYM (62), turned by Chase Headley (3B), Lance Zawadzki (2B) and Adrian Gonzalez (1B). Triple Play, Opponent August 7, 2016 vs. PHI (Jabari Blash in the 7th) Committed Four Errors April 18, 2017 vs. ARI Committed Five Errors May 17, 2002 vs. NYM Committed Six Errors June 1, 1990 vs. ATL Turned Five Double Plays July 3, 2018 @ OAK

### Baserunning

Straight Steal of Home
Straight Steal of Home, Opponent
Steal of Home, Opponent
Steal of Home in a Double Steal
Steal of Home in a Double Steal
Steal of Home in a Double Steal, Opponent
Stolen Base by a Pitcher
Tyson Ross (July 1, 2018 vs. PIT)
Stolen Base by a Pitcher, Opponent
Shohei Ohtani (August 14, 2018 vs. LAA)

Turned Six Double Plays



All-Time Triple Plays Turned by San Diego (8)											
Date	Opponent	Batter	Inn.	Players Involved							
August 13, 1969	vs. CHC	Williams	1	J. Niekro (P) to Dean (SS)							
August 1, 1971	vs. ATL	Brown	7	Mason (2B) to Colbert (1B) to Hernandez (SS)							
June 4, 1972	vs. CHC	Hundley	9	Robles (SS) to Thomas (2B) to Colbert (1B)							
April 11, 1978	@ ATL	P. Niekro	2	Almon (3B) to Thomas (2B) to Richards (1B)							
July 31, 1983	vs. ATL	Hubbard	4	Templeton (SS) to Flannery (2B) to Bevacqua (1B)							
April 9, 1989	@ HOU	Caminiti	8	Salazar (3B) to Alomar (2B) to Clark (1B) to Parent (C)							
May 19, 1997	@ CIN	Taubensee	1	Ashby (P) to Gomez (SS) to Cianfrocco (1B)							
June 10, 2010 (G2)	@ NYM	Tejada	2	Headley (3B) to Zawadzki (2B) to Gonzalez (1B)							

### 1984 NL CHAMPIONSHIP SERIES

The 1984 Padres became the first team in NLCS play and only the second team in Championship Series history to come back from a 2-0 deficit to win the series (1982 Miliwaukee Brewers in the ALCS). The Chicago Cubs hit six home runs in the first two games at Wrigley Field, winning 13-0 and 4-2. But in their return home to San Diego, consecutive record-breaking crowds filled San Diego/Jack Murphy Stadium as the Padres swept the trio of home games, advancing to their first-ever World Series. First baseman Steve Garvey hit .400 (8-for-20) in the five games en route to his second-career NLCS MVP Award. In Game 4, Garvey went 4-for-5 with a dramatic two-run HR off Cubs' ace reliever Lee Smith in the bottom of the ninth. The Padres rallied from a three-run deficit in the fifth game, with Craig Lefferts earning the win in each of the final two games.



1984	SAN D	ed statio.VI	PEV MV9 DRES
(a)	<b>(3)</b>	<b>(3)</b>	A CONTRACTOR OF THE PARTY OF TH
23 - Dick Williams	33 - Harry Dunlop	29 - Deacon Jones	34 - Jack Krgl
46 - Norm Sherry	32 - Ozzie Virgil	7 - Kurt Bevacqua	- Bobby Brown

Game 1												
October 2 @ CHC												
	1	2	3	4	5	6	7	8	9	R	Н	Е
SD CHC	0	0	0	0	0	0	0	0	0	0	6	1
CHC	2	0	3	0	6	2	0	0	х	13	16	0
WP (Sutcliffe) LP (Show) SV (none)												

Game 2												
October 3 @ CHC												
	1	2	3	4	5	6	7	8	9	R	Н	Е
SD	0	0	0	1	0	1	0	0	0	2	5	0
SD CHC	1	0	2	1	0	0	0	0	х	4	8	1
WP (Trout) LP (Thurmond) SV (Smith)												

Game 3												
October 4 vs. CHC												
	1	2	3	4	5	6	7	8	9	R	Н	Е
CHC	0	1	0	0	0	0	0	0	0	1	5	0
SD	0	0	0	0	3	4	0	0	x	7	11	0
WP (Trout) LP (Thurmond) SV (Smith)												

	Game 4											
October 6 vs. CHC												
	1	2	3	4	5	6	7	8	9	R	Н	Е
CHC SD	0	0	0	3	0	0	0	2	0	5	8	1
SD	0	0	2	0	1	0	2	0	2	7	11	0
WP (Lefferts) LP (Smith) SV (none)												

	Game 5											
October 7 vs. CHC												
	1	2	3	4	5	6	7	8	9	R	Н	Е
CHC	2	1	0	0	0	0	0	0	0	3	5	1
SD	0	0	0	0	0	2	4	0	x	6	8	0
WP (Lefferts) LP (Sutcliffe) SV (Gossage)												





### **1984 WORLD SERIES**

In San Diego's first trip to the World Series, the Padres went head-to-head with the Detroit Tigers, who finished the regular season with a Major League-best 104-58 record. The Tigers won Game 1 at San Diego's Jack Murphy Stadium, with the Padres tying the series with a 5-3 win in Game 2. Kurt Bevacqua went 3-for-4 in Game 2 with a fifth-inning, three-run home run, and he hit .412 (7-for-17) with two doubles, two homers and four RBI in the series. Andy Hawkins earned the win in Game 2, working 5.1 shutout innings of one-hit relief. Following the Padres Game 2 victory, the Tigers swept the final three contests to win their fourth World Championship in Detroit Tigers' history.









Game 1												
October 9 vs. DET												
	1	2	3	4	5	6	7	8	9	R	Н	Е
DET SD	1	0	0	0	2	0	0	0	0	3	8	0
SD	2	0	0	0	0	0	0	0	0	2	8	1
WP (Morris) LP (Thurmond) SV (none)												

	Game 2													
	October 10 vs. DET													
	1	1 2 3 4 5 6 7 8 9 R H E 3 0 0 0 0 0 0 0 0 0 3 7 3 1 0 0 1 3 0 0 0 x 5 11 0												
DET	3	0	0	0	0	0	0	0	0	3	7	3		
SD	1	0	0	1	3	0	0	0	x	5	11	0		
WP (Ha														

				G	an	ne:	3								
	October 12 @ DET														
	1	1 2 3 4 5 6 7 8 9 R H E 0 0 1 0 0 0 0 1 0 0 2 10 0 0 4 1 0 0 0 0 0 0 x 5 7 0													
SD	0	0	1	0	0	0	1	0	0	2	10	0			
DET	0	4	1	0	0	0	0	0	х	5	7	0			
WP (W															

	Game 4														
Octob	October 13 @ DET														
	1	1 2 3 4 5 6 7 8 9 R H E 0 1 0 0 0 0 0 0 1 2 5 2 2 0 2 0 0 0 0 0 0 x 4 7 0													
SD	0	1	0	0	0	0	0	0	1	2	5	2			
DET	2	0	2	0	0	0	0	0	x	4	7	0			
WP (Me															

	Game 5														
Octob	October 14 @ DET														
	1	2 3 4 5 6 7 8 9 R H E 0 0 1 2 0 0 0 1 0 4 10 1 1 0 0 0 1 0 1 3 x 8 11 1													
SD	0	0	1	2	0	0	0	1	0	4	10	1			
DET	3	0	0	0	1	0	1	3	х	8	11	1			
WP (Lo															



### 1996 NL DIVISION SERIES

After winning the West on the last day of the regular season, the Padres were swept in the Division Series by the St. Louis Cardinals, the National League Central Champions. In Game 3, a sellout crowd of 53,899 fans at Jack Murphy Stadium cheered wildly as the Padres erased 1-0 and 5-4 deficits. Following the heartbreaking loss, San Diego fans stood and cheered the Padres, who returned to the field from the clubhouse and recognized the fans for keeping the faith during an unforgettable 1996 season.



	Game 1														
October 1 @ STL															
	1	1 2 3 4 5 6 7 8 9 R H E													
SD	0	0 0 0 0 0 1 0 0 0 1 8 1 3 0 0 0 0 0 0 0 0 x 3 6 0													
STL	3	0	0	0	0	0	0	0	x	3	6	0			
WP (St															

				G	an	ie:	2								
October 3 @ STL															
	1	1 2 3 4 5 6 7 8 9 R H E 0 0 0 0 1 2 0 1 0 4 6 0 0 0 1 0 3 0 0 1 x 5 5 1													
SD	0	0	0	0	1	2	0	1	0	4	6	0			
STL	0	0	1	0	3	0	0	1	x	5	5	1			
WP (Ho															

				G	an	ie:	3					
Octob												
	1	2	3	4	5	6	7	8	9	R	Н	Е
STL												
SD	۱.	2	1	1	0	0	0	1	0	5	11	2

WP (Mathews) LP (Hoffman) SV (Eckersley)





### 1998 NL DIVISION SERIES

After winning the NL West by 9.5 games with a franchise-best 98-64 record, the Padres defeated the Central Division Champion Houston Astros in four games.

In Game 1 against Randy Johnson, Padres' starter Kevin Brown fanned a Division Series-record 16 batters and allowed only two hits in 8.0 shutout innings, en route to the Padres' their first playoff win since 1984. 65;235 fans filled Qualcomm Stadium Upon their return to San Diego, and on just three day's rest, Kevin Brown limited the Astros to one run on three hits over 6.2 innings, and Trevor Hoffman struck out the side in the ninth to preserve the 2-1 win. In Game 4, Sterling Hitchcock defeated Randy Johnson, allowing one run on three hits and 11 strikeouts over 6.0 innings.




	Game 1														
	September 29 @ HOU														
	1	2 3 4 5 6 7 8 9 R H E 0 0 0 0 0 1 0 1 0 2 9 1 0 0 0 0 0 0 0 0 1 1 4 0													
SD	0	0	0	0	0	1	0	1	0	2	9	1			
HOU	0	0	0	0	0	0	0	0	1	1	4	0			
WP (Br															

				G	an	ne :	2							
Octob	October 1 @ HOU													
	1 2 3 4 5 6 7 8 9 R H E													
SD	0	0 0 0 0 0 2 0 0 2 4 8 1 1 0 2 0 0 0 0 1 1 5 11 1												
HOU	1	0	2	0	0	0	0	1	1	5	11	1		
WP (Wa	agn	er) l	P (	Mic	eli)	SV (	non	e)						

				G	an	ie:	3					
October 3 vs. HOU												
	1	1 2 3 4 5 6 7 8 9 R H E										
HOU	0	0 0 0 0 0 0 0 1 0 0 1 4 0 0 0 0 0 0 1 1 0 x 2 3 0										
SD	0	0	0	0	0	1	1	0	x	2	3	0
WP (Mi												

				G	an	ie	4							
October 4 vs. HOU														
	1	1 2 3 4 5 6 7 8 9 R H E 0 0 0 1 1 0 0 0 0 0 1 3 1 0 1 0 0 0 1 0 4 x 6 7 1												
HOU	0	0	0	1	0	0	0	0	0	1	3	1		
SD	0	1	0	0	0	1	0	4	х	6	7	1		
WP (Hi														




### 1998 NL CHAMPIONSHIP SERIES

The Padres were considerable underdogs heading to Atlanta to take on the Braves, on the Atlanta, the "team of the '90s." San Diego had not played in the NLCS in 14 years, and the start of the series opener at Turner Field was further delayed by rain by 2 hours and 1 minute. The game started at 10:16 p.m. and went into extra innings, capped by a 10th-inning solo home run from Ken Caminiti to win 3-2.

The Padres claimed Game 2 behind Kevin Brown's three-hit, complete game shutout, fanning 11 in the process. In front of 62,779 at Qualcomm Stadium in Game 3, Sterling Hitchcock and four relievers led the Friars to a 4-1 win, combining to allow one run with 12 strikeouts and out-pitching four-time Cy Young winner Greg Maddux. The Braves claimed both Games 4 and 5, and back at Turner Field, Sterling Hitchcock, the eventual NLCS MVP fanned eight in 5.0 innings of two-hit, shutout ball. The Padres plated five runs in the sixth, advancing to their second World Series with a 5-0 win.





	Game 1														
	per 7 @ ATL														
	1	1 2 3 4 5 6 7 8 9 10 R H E 0 0 0 0 1 0 0 1 0 1 3 7 0 0 0 1 0 0 0 0 0 1 0 2 8 3													
SD	0	0	0	0	1	0	0	1	0	1	3	7	0		
ATL	0	0	1	0	0	0	0	0	1	0	2	8	3		
WP (H															

				G	an	ne	2						
Octol													
	1	2	3	4	5	6	7	8	9	R	Н	Е	
SD ATL	0	0	0	0	0	1	0	0	2	3	11	0	
ATL	0	0	0	0	0	0	0	0	0	0	3	1	
WO (B	row	n) L	P (0	Glav	ine)	SV	(no	ne)					

				G	an	ne	3						
Octol													
	1	2	3	4	5	6	7	8	9	R	Н	Е	
ATL SD	0	0	1	0	0	0	0	0	0	1	8	2	
SD	0	0	0	0	2	0	0	2	х	4	7	0	
WO (H	litch	coc	k) L	P (I	Mad	ldux	s) S\	/ (H	offn	nan)	)		

				G	an	ne	4						
Octob													
	1	2	3	4	5	6	7	8	9	R	Н	Е	
ATL SD	0	0	0	1	0	1	6	0	0	8	12	0	Г
SD	0	0	2	0	0	1	0	0	0	3	8	0	
WP (N													

				G	an	ne	5						
Octol													
	1	2	3	4	5	6	7	8	9	R	Н	Е	
ATL SD	0	0	0	1	0	1	0	5	0	7	14	1	Г
SD	2	0	0	0	0	2	0	0	2	6	10	1	
WP (R	ock	er) I	Р(	Bro	wn)	sv	(Ma	ddi	ıx)				

				G	an	ne	6						
Octol	oer	14	@ /	ATL									Ī
	1	2	3	4	5	6	7	8	9	R	Н	Е	
SD ATL	0	0	0	0	0	5	0	0	0	5	10	0	Г
ATL	0	0	0	0	0	0	0	0	0	0	2	1	
W/D /H													



# \$

### **HISTORY & RECORDS**

### 1998 WORLD SERIES

The Padres made their first World Series appearance in 14 years in taking on the New York Yankees, who had tied the American League record with 114 regular season wins. In the series opener at Yankee Stadium, the Friars stormed to a 5-2 lead on a two-run home run off the bat of Greg Vaughn in the third and back-to-back homers by Tony Gwynn and Vaughn in the fifth. In the seventh, New York plated seven runs with Chuck Knoblauch's game-tying, three-run homer and Tino Martinez's game-winning grand slam.

In the second game, New York scored nine runs on 14 hits in the first five innings on the way to a 9-3 win, shifting the series to the West Coast. Game 3 went scoreless until the sixth, when San Diego struck first with an RBI single by Tony Gwynn. The Padres went up 3-0, but Yankees retaliated with two runs in the seventh and three in the eighth. The Padres closed to within 5-4 in the eighth before Mariano Rivera ended the Friars' threat. In Game 4, before the largest crowd to ever see a baseball game in San Diego (65,427) the Padres and Yankees were locked in a scoreless tie until the sixth, when New York broke through against Kevin Brown on an RBI groundout. Then in the eighth, the Yanks extended the lead on an RBI single by Brosius and a sac fly by Ricky Ledee. Rivera worked out of a bases-loaded jam in the eighth and shut down the Padres in the ninth as the Yankees closed out their 24th World Series Championship.





				G	an	ne	1						
Octob	er 1	17 (	D N	IYY									
	1	2	3	4	5	6	7	8	9	R	Н	Е	
SD NYY	0	0	2	0	3	0	0	1	0	6	8	1	Г
NYY	0	2	0	0	0	0	7	0	x	9	9	1	
WP (W													

				G	an	ne :	2						
Octob													
	1	2	3	4	5	6	7	8	9	R	Н	Е	
SD NYY	0	0	0	0	1	0	0	2	0	3	10	1	
NYY	3	3	1	0	2	0	0	0	x	9	16	0	
WP (He													

				ч	all	16	J						
Octob	er 2	۱ 20	۷S،	NY	Υ								
					5								
NYY SD	0	0	0	0	0	0	2	3	0	5	9	1	
SD	0	0	0	0	0	3	0	1	0	4	7	1	
WP (Me	end	oza)	LP	(Ho	offm	an)	SV	(Riv	era)				

				_	٠	•							
Octob	er 2	21 v	s. ľ	۱Y۱	/								
					5								
NYY SD	0	0	0	0	0	1	0	2	0	3	9	0	
SD	0	0	0	0	0	0	0	0	0	0	7	0	
WD (D-		- \ 1	D /F		\	~ / /	n:						



### 2005 NL DIVISION SERIES

The Padres, crowned National League West Champions with an 82-80 record, traveled to St. Louis to face the NL Central Champion Cardinals in the second postseason meeting between the two clubs (first: 1996 NLDS). NL strikeout leader Jake Peavy was tagged for eight runs on eight hits over 4.1 innings, and he was forced from the game by a previously injured fractured rib. The Padres plated three runs in the ninth to cut the lead to 8-5 before Ramon Hernandez struck out with the bases loaded to end the game.

Pedro Astacio started Game 2 at Busch Stadium, and though he allowed just three hits, he issued three walks. Though the Padres scored two late runs and out-hit St. Louis for a second consecutive game, they fell by a score of 6-2. The Padres returned to San Diego two days later, hosting their firstever postseason game at Petco Park, though the Friars fell 7-4 in the final game of the series.





				G	an	2	1					
					ш		•					
Octob	er 4	4 @	) S1	ΓL								
	1	2	3	4	5	6	7	я	q	R	Н	F
SD	0	0	0	0	0	0	1	1	3	5	13	1
STL	١,	^	2		4		_			۰	10	
SIL	٠.	U	3	U	*	U	U	U		0	10	

WP (Carpenter) LP (Peavy) SV (none)

				G	an	ne :	2					
Octob												
	1	2	3	4	5	6	7	8	9	R	Н	Е
SD STL	0	0	0	0	0	0	1	1	0	2	10	1
STL	0	0	2	2	0	0	2	0	x	6	6	0
WP (M	ulde	r) L	P (A	sta	cio)	SV	(no	ne)				

Game 3												
Octob	er 8	3 vs	s. S	TL								
	1	2	3	4	5	6	7	8	9	R	Н	Е
STL	1	4	0	0	2	0	0	0	0	7	13	1
											9	

WP (Morris) LP (Williams) SV (Isringhausen)

### 2006 NL DIVISION SERIES

In winning its second straight National League West Division title in 2006, the Padres made back-to-back trips to the postseason for the first time in franchise history. The Padres finished with an identical 88-74 record as the Los Angeles Dodgers, but they claimed the crown after winning the season series, 13-5.

The Friars drew the St. Louis Cardinals in the first-round of the playoffs for the second consecutive year, marking the third playoff meeting between the two clubs since 1996. In Game 1, Jake Peavy took the mound, blanking the Cardinals for 3.0 innings before giving up five runs over the next 2.1 frames. 2005 National League Cy Young Award winner Chris Carpenter limited San Diego to one run in the Padres' 5-1 loss. In Game 2, veteran David Wells held St. Louis to two runs over 5.0 innings, but STL's Jeff Weaver combined with four relievers to blank San Diego 2-0 in front of 43,463 at Petco Park, In Game 3 in St. Louis, Chris Young shut out the Cardinals for 6.2 innings at the new Busch Stadium, and Trevor Hoffman pitched a perfect ninth for his first postseason save since the 1998 NLCS. The 3-1 win was the first postseason victory for the Padres since clinching the National League Pennant in 1998. In Game 4, Chris Carpenter tossed 6.0 scoreless frames against San Diego, and the eventual World Series Champion Cardinals bested the Friars 6-2.



	Game 1													
October 3 vs. STL														
		2 3 4 5 6 7 8 9 R H E												
STL	0													
SD	STL 0 0 0 3 1 1 0 0 0 5 12 0 SD 0 0 0 0 0 1 0 0 0 1 6 0													
WP (Carpenter) LP (Peavy) SV (none)														

	Game 2													
Octob	October 5 vs. STL													
	1	1 2 3 4 5 6 7 8 9 R H E 0 0 0 2 0 0 0 0 0 0 0 2 10 0 0 0 0 0 0 0 0 0 0 0 0 0 0 4 0												
STL	0	0	0	2	0	0	0	0	0	2	10	0		
SD	0	0	0	0	0	0	0	0	0	0	4	0		

WP (Weaver) LP (Wells) SV (Wainwright)

Game 3														
October 7 @ STL														
	1	2 3 4 5 6 7 8 9 R H E 0 0 3 0 0 0 0 0 3 10 0 0 0 0 0 0 1 1 5 2												
SD	0	0	0	3	0	0	0	0	0	3	10	0		
STL	0	0	0	0	0	0	0	1	0	1	5	2		
WP (Young) LP (Suppen) SV (Hoffman)														

Game 4														
Octob	October 8 @ STL													
	1	2 3 4 5 6 7 8 9 R H E 0 0 0 0 0 0 0 0 0 0 0 2 9 1 0 0 0 0 0 4 0 0 x 6 7 0												
SD	2	0	0	0	0	0	0	0	0	2	9	1		
STL	2	0	0	0	0	4	0	0	x	6	7	0		

WP (Carpenter) LP (Williams) SV (none)



### **2020 NL WILD CARD SERIES**

In the 60-game regular season, shortened by the COVID-19 pandemic, the Padres clinched their 1st Postseason berth since 2006 with their 7-4 win on September 20 vs. Seattle. The Padres faced off against the St. Louis Cardinals in the Wild Card Series, losing the first game 7-4 before winning the next two 11-9 and 4-0, respectively.

In Game 2, both Fernando Tatis Jr. and Wil Myers hit two homers apiece, marking the 2nd time in MLB history that teammates homered multiple times in the same Postseason game. The other time was 88 years ago exactly by NYY's Babe Ruth and Lou Gehrig on October 1, 1932 in Game 3 of World Series @ CHC, which was the fabled game in which Ruth called his shot in the 5th inning.

The San Diego bullpen worked 6.2-or-more innings in all three games for just the second time in MLB Postseason history, and they became the 1st team in Postseason history to use 8+ pitchers in three straight games. It marked the Padres first Postseason series win since they defeated Atlanta in the 1998 NL Championship Series.



### 2020 NL DIVISION SERIES

The Padres faced the eventual World Series Champion Los Angeles Dodgers in the best-of-five series at Globe Life Field in Arlington, Texas. Due to the pandemic, the two teams quarantined prior to their travel to Texas, and they also stayed at the same hotel in Dallas.

In Game 1, starter Mike Clevinger (acquired by SD from Cleveland on August 31, 2020) was unable to make it out of the 2nd inning, leaving the game with an injury (would later undergo Tommy John surgery on November 17, 2020). LHP Ryan Weathers made his Major League debut in the third inning, and he worked 1.1 IP of hitless, scoreless ball while striking out 1 with 2 walks.

In Game 2, center fielder Cody Bellinger robbed Fernando Tatis Jr. of a 7th inning, go-ahead home run. Despite cutting the deficit to 6-5 in the 9th inning, the Padres had their come-from-behind threat end with the bases loaded.

In the final game of the series, San Diego fell 12-3 to the Dodgers to end the Friars' World Series bid. Adrian Morejon got the start, and the Padres used a MLB Postseason record 11 pitchers in the game. On a postgame Zoom interview, Fernando Tatis Jr. said: "This is a growing pain. We're just getting started"



### NATIONAL LEAGUE 20 WILD CARDEN

Game 1															
September 30 vs. STL															
	1	1 2 3 4 5 6 7 8 9 R H E													
STL	4	4 0 2 0 0 0 0 0 1 7 13 0													
SD	4 0 2 0 0 0 0 0 1 7 13 0 1 1 1 0 0 1 0 0 x 4 8 0														
WP (Gallegos) LP (Paddack) SV (Reyes)															

	Game 2														
Octob	October 1 vs. STL														
	1	1 2 3 4 5 6 7 8 9 R H E													
STL	1	3	0	0	0	2	0	2	1	9	10	1			
SD	STL 1 3 0 0 0 2 0 2 1 9 10 1 SD 0 0 0 2 0 4 3 2 x 11 15 2														
WP (Pagán) LP (Ponce de Leon) SV (Rosenthal)															

	Game 3														
October 2 vs. STL															
	1	2 3 4 5 6 7 8 9 R H E													
STL	0	0 0 0 0 0 0 0 0 0 0 4 2													
SD	0	0 0 0 0 0 0 0 0 0 0 0 0 4 2 0 0 0 0 1 0 2 1 x 4 8 1													
WP (Adams) LP (Flaherty) SV (none)															



Game 1														
October 6 @ LAD														
	1	2 3 4 5 6 7 8 9 R H E												
SD	0	0	0	1	0	0	0	0	0	1	3	1		
LAD	0	0 0 0 1 0 0 0 0 1 3 1 0 0 0 0 1 4 0 0 x 5 4 0												
WP (May) LP (Richards) SV (none)														

Game 2														
October 7 @ LAD														
	1	1 2 3 4 5 6 7 8 9 R H E												
SD	0	0 1 0 0 0 2 0 0 2 5 9 0 0 0 3 1 0 0 2 0 x 6 11 0												
LAD	0	0	3	1	0	0	2	0	x	6	11	0		
WP (Kershaw) LP (Davies) SV (Kelly)														

Game 3														
October 8 vs. LAD														
	1	2 3 4 5 6 7 8 9 R H E												
LAD	0 1 5 1 1 0 0 0 4 12 14 1 0 2 0 0 0 1 0 0 0 3 6 2													
SD	SD 0 2 0 0 0 1 0 0 0 3 6 2													
WP (Urías) LP (Morejon) SV (none)														

### **ALL-TIME ROSTER (1969-2020)**

Through the end of the 2020 season, 1,050 players have appeared in at least one game for the Padres.

A (44)
Abner, Shawn (1987-91)
Acosta, Ed (1971-72)
Adams, Austin (2020)
Adams, Mike (2008-11)
Adkins, Jon (2006)
Aldrete, Mike (1991)
Alexander, Manny (2005-20

Alexander, Manny (2005-2006) Alfonzo, Eliezer (2009) Allen, Austin (2019) Allen, Dusty (2000) Allen, Greg (2020) Allen, Logan (2019)

Almanzar, Carlos (1999-2000) Almon, Bill (1974-79)

Almonte, Abraham (2014-15, 2020) Alomar, Roberto (1988-90)

Alomar Jr., Sandy (1988-89) Alonso, Yonder (2012-2015) Alou, Matty (1974)

Altavilla, Dan (2020) Alvarez, Gabe (2000) Alvarez, R.J. (2014)

Amarista, Alexi (2012-2016) Ambres, Chip (2008) Ambriz, Hector (2014)

Andersen, Larry (1991-92) Anderson, Dwain (1973) Antonelli, Matt (2008-10)

Arcia, Jose (1969-70)

Arcia, Oswaldo (2016) Arias, Alex (2001) Arias, George (1997-99)

Arlin, Steve (1969-74)
Armstrong, Mike (1980-81)
Asadoor, Bandy (1986)

Ashby, Andy (1993-99, 2004) Ashford, Tucker (1976-78)

Astacio, Pedro (2005) Aurilia, Rich (2004)

Asuaje, Carlos (2016-18) Ausmus, Brad (1993-96)

Avila, Pedro (2019- ) Aybar, Erick (2017) Azocar, Oscar (1991-92)

B (89)

Baek, Cha Seung (2008-09)
Baerga, Carlos (1999)
Baez, Michel (2019-2020)
Baker, Chuck (1978, 1980)
Baker, John (2012-13)
Baldschun, Jack (1969-70)
Banks, Josh (2008-09)

Bard, Josh (2006-08) Barfield, Josh (2006)

Barker, Kevin (2002) Barmes, Clint (2015)

Barrett, Marty (1991) Barrett, Michael (2007-08)

Bartlett, Jason (2011-12) Barton, Bob (1970-72, 1974)

Bass, Anthony (2011-13) Bass, Randy (1980-82)

Batchelor, Rich (1997) Baumann, Buddy (2016-18)

Baxter, Mike (2010) Bay, Jason (2003)

Beamon, Trey (1997) Bean, Billy (1993-95)

Beck, Rod (2003-04) Beckert, Glenn (1974-75)

Bednar, David (2019-2020) Bell, Derek (1993-94)

Bell, Heath (2007-11) Bellhorn, Mark (2006) Benes, Andy (1989-95)

Benoit, Joaquin (2014-15) Bennett, Gary (2003)

Bergman, Sean (1996-97) Bernal, Victor (1977)

Berumen, Andres (1995-96) Beswick, Jim (1978)

Bethancourt, Christian (2016-17)

Bevacqua, Kurt (1979-80, 1982-85) Bilardello, Dann (1991-92)

Blair, Dennis (1980) Blair, Willie (1995-96) Blanco, Henry (2009)

Blanks, Kyle (2009-2014)

Blash, Jabari (2016-17) Blefary, Curt (1972)

Blum, Geoff (2005, 2006-2007) Bocachica, Hiram (2007)

Bochtler, Doug (1995-97)

Bochy, Bruce (1983-87) Boehringer, Brian (1998-2000)

Bolaños, Ronald (2019- ) Bones, Ricky (1991)

Bonilla, Juan (1981-83) Booker, Greg (1983-89)

Boone, Bret (2000) Boone, Dan (1981-82)

Bowen, Rob (2006-2007) Boxberger, Brad (2012-13) Boyd, Jason (2002)

Boyer, Blaine (2014) Brach, Brad (2011-13) Bradley, Milton (2007) Bragg, Darren (2004)

Branyan, Russell (2006-2007)

Bravo, Angel (1971) Brazelton, Dewon (2006)

Breslow, Craig (2005) Brewer, Colten (2018) Briggs, Dan (1979)

Brocail, Doug (1992-94, 2007)

Brower, Jim (2006) Brown, Bobby (1983-85)

Brown, Chris (1987-88) Brown, Emil (2001) Brown, Jarvis (1993)

Brown, Kevin (1998) Brown, Ollie (1969-72)

Bruske, Jim (1997, 1998) Buchanan, Brian (2002-04)

Buckner, Ryan (2016-17) Buckner, Billy (2014) Bumbry, Al (1985)

Burke, Chris (2009) Burke, Greg (2009) Burns, Cory (2012)

Burroughs, Sean (2002-05) Burrows, Terry (1997)

Byers, Randell (1987-88) Bynum, Mike (2002-04)

### C (75

Cabrera, Everth (2009-2014) Cahill, Trevor (2017)

Caldwell, Mike (1971-73) Cameron, Kevin (2007-08)

Cameron, Mike (2006-2007) Caminiti, Ken (1995-98)

Campbell, Dave (1970-73)

Campbell, Mike (1994) Campos, Leonel (2014-16)

Campos, Leonel (2014-16) Campusano, Luis (2020)

Cannizzaro, Chris (1969-71, 1974) Cantu, Jorge (2011)

Capps, Carter (2017) Cardona, Javier (2002) Carlin, Luke (2008)

Carlyle, Buddy (1999-2000) Carpenter, Andrew (2011)

Carrillo, Cesar (2009-10) Carter, Joe (1990)

Cash, Dave (1980) Cashner, Andrew (2012-16) Cassel, Jack (2007)

Cassidy, Scott (2005-2006) Castilla, Vinny (2006) Castillo, José (2018- )

Castillo, Tony (1978)
Castro, Jason (2020)

Cedeno, Andujar (1995-96)

Cedeno, Ronny (2013) Chacin, Jhoulys (2017)

Champion, Mike (1976-78) Chiffer, Floyd (1982-84)

Chiffer, Floyd (1982-84) Cianfrocco, Archi (1993-98)

Cimber, Adam (2018)

Ciriaco, Pedro (2013) Cirillo, Jeff (2004)

Clark, Brady (2007) Clark, Jack (1989-90)

Clark, Jerald (1988-92)

Clark, Jermaine (2003) Clark, Phil (1993-95)

Clark, Tony (2008) Clarke, Horace (1974)

Clemens, Paul (2016) Clement, Matt (1998-2000)

Clements, Pat (1989-92) Clevinger, Mike (2020)

Colangelo, Mike (2001) Colbert, Nate (1969-74)

Coleman, Dusty (2017) Comstock, Keith (1987-88)

Condrey, Clay (2002-03)
Conrad. Brooks (2014)

Coolbaugh, Scott (1991) Coombs, Danny (1970-71)

Coombs, Danny (1970-71) Cora, Joey (1987, 1989-90)

Cordero, Franchy (2017-) Córdoba, Allen (2017-)

Corey, Bryan (2008) Corkins, Mike (1969-74) Corrales, Pat (1972-73) Correia, Kevin (2009-10)

Cosart, Jarred (2016-17) Costello, John (1991) Couchee, Mike (1983)

Crabbe, Callix (2008) Crespo, Cesar (2001-02)

Cronenworth, Jake (2020) Cruz, Deivi (2002) Cruz Jr., Jose (2007)

Cunnane, Will (1997-2000)
Cunningham, Aaron (2010-2011)
Curtis, John (1980-82)

Cust, Jack (2006) Cyr, Eric (2002)



### ALL-TIME ROSTER (1969-2020)

### D (44)

D'Acquisto, John (1977-80) d'Arnaud, Chase (2017) Dade, Paul (1979-80) Darnell, James (2011-12) Darr. Mike (1999-2001) Dascenzo, Doug (1996) DaVanon, Jerry (1969) Davey, Tom (2000-02) Davies, Zach (2020) Davis, Ben (1998-01) Davis, Bill (1969) Davis, Bob (1973, 1975-78) Davis, Jerry (1983, 1985) Davis, John (1990) Davis, Mark (1987-89, 1993-94) Davis, Storm (1987)

Davis, Willie (1976) Deago, Roger (2003) Decker, Cody (2015) Dean, Tommy (1969-71)

Decker, Jaff (2013) Decker, Marty (1983)

Deduno, Samuel (2011) Deer, Rob (1996) De Haan, Kory (2000-02)

De La Cruz, Eulogio (2009) DeLeon, Luis (1982-85)

Denorfia, Chris (2010-2014)

DeWitt, Matt (2002)

Deshaies, Jim (1992) Despaigne, Odrisamer (2014-15)

Diaz, Miguel (2017-)

Dickerson, Alex (2015-19) Dilone, Miguel (1985)

Dishman, Glenn (1995-96)

Dobson, Pat (1970)

Dominguez, Jose (2016)

Dorsett, Brian (1991) Dovle, Paul (1970)

Dravecky, Dave (1982-87)

Dukes, Tom (1969-70)

Dunne, Mike (1990)

Dupree, Mike (1976)

Durango, Luis (2009-10)

Eaton, Adam (2000-05) Eckstein, David (2009-10) Edmonds, Jim (2008) Edwards, Dave (1981-82) Edwards, Jon (2015) Edwards Jr., Carl (2019) Eichelberger, Juan (1978-82) Eiland, David (1992-93) Ekstrom, Mike (2008-09) Elliott, Donnie (1994-95)

Elliott, Randy (1972, 1974)

Ellis, A.J. (2018) Embree, Alan (2002, 2006) Ensberg, Morgan (2007) Erdos, Todd (1997, 2000)

Erlin, Robbie (2013-19) Esch. Jake (2017)

Estes, Shawn (2006, 2008) Ettles, Mark (1993)

Evans, Barry (1978-81) Everitt, Leon (1969)

Fahey, Bill (1979-80) Falkenborg, Brian (2005, 2008) Falu, Irving (2014) Faries, Paul (1990-92) Fernandez, Tony (1991-92) Ferrara, Al (1969-71) Fick, Robert (2004-05) Fikac, Jeremy (2001-2002) Fingers, Rollie (1977-80) Finley, Steve (1995-98) Fiore, Mike (1972) Fireovid, Steve (1981, 1983) Flaherty, John (1996-97) Flannery, Tim (1979-89) Florie, Bryce (1994-96) Floyd, Cliff (2009) Folkers, Rich (1975-76) Forsythe, Logan (2011-13) Foster, Alan (1975-76) France, Tv (2019-2020) Francoeur, Jeff (2014) Franklin, Jav (1971) Freisleben, Dave (1974-78) Friedrich, Christian (2016-17) Frieri, Ernesto (2009-12) Frisella, Danny (1975) Fuentes, Reymond (2013) Fuentes, Tito (1975-76) Fulchino, Jeff (2011)

Gale, Rocky (2015-2017)

Gallagher, Sean (2009-10)

Garvey, Steve (1983-87)

Gaspar, Rod (1971, 1974)

Galvis, Freddy (2018) Gamble, Oscar (1978) Gant, Ron (2002) Garces, Frank (2014-16) Garcia, Carlos (1999) Garcia, Greg (2019-2020) Garcia, Jesse (2005) Garcia, Ralph (1972, 1974) Gardner, Jeff (1992-93) Gardner, Wes (1991) Garland, Jon (2010)

Gaston, Clarence (1969-74)

Gaudin, Chad (2009) Geer, Josh (2008-09)

Geren, Bob (1993) Gerhardt, Rusty (1974)

Germano, Justin (2003-05, 2007-08)

Gerut, Jody (2008-09)

Giles, Brian (2003-09)

Giles, Marcus (2007) Giovanola, Ed (1998-99)

Goddard, Joe (1972)

Goebbert, Jake (2014)

Gomez, Chris (1996-2001)

Gomez, Pat (1993)

Gonzalez, Adrian (2006-10)

Gonzalez, Alberto (2011)

Gonzalez, Alex (2004) Gonzalez, Edgar (2008-09)

Gonzalez, Enrique (2008)

Gonzalez, Fernando (1978-79)

Gonzalez, Tony (1969)

Gonzalez, Wiki (1999-2003)

Gorman, Tom (1987)

Gossage, Rich (1984-87)

Grandal, Yasmani (2012-14) Grant, Mark (1987-90)

Green, Gary (1986, 1989) Greene, Khalil (2003-08)

Greer, Brian (1977, 1979)

Gregerson, Luke (2009-13)

Greif, Bill (1972-76) Griffin, Mike (1982)

Griffin, Tom (1976-77)

Grisham, Trent (2020)

Grubb, John (1972-76)

Guerra, Javy (2018-20)

Guerrero, Tayron (2016)

Guevara, Carlos (2008)

Gutierrez, Ricky (1993-94)

Guzman, Domingo (1999-2000)

Guzman, Freddy (2004)

Guzman, Jesus (2011-13)

Gwosdz, Doug (1981-84)

Gwynn, Chris (1996)

Gwynn, Tony (1982-2001)

Gwynn Jr., Tony (2009-10)

Gyorko, Jedd (2013-2015)

### H (67)

Hackman, Luther (2003) Haeger, Charlie (2008) Hahn, Don (1975) Hahn, Jesse (2014) Hairston, Scott (2007-09, 2010) Hairston Jr., Jerry (2010) Hamilton, Joey (1994-98)

Hammaker, Atlee (1990-91)

Hammond, Chris (2005)

Hampson, Justin (2007-08)

Hamren, Erik (2011)

Hand, Brad (2016-18) Hansen, Dave (2003-04)

Harang, Aaron (2011)

Hardy, Larry (1974-75)

Hargrove, Mike (1979)

Harris, Gene (1992-94)

Harris, Grea (1984)

Harris, Greg W. (1988-93)

Hawkins, Andy (1982-88)

Hawpe, Brad (2011)

Hayhurst, Dirk (2008)

Hayward, Ray (1986-87)

Headley, Chase (2007-14, 18)

Hedges, Austin (2015-2020)

Henderson, Rickey (1996-97, 2001

Hendrick, George (1977-78)

Henn, Sean (2008)

Hensley, Clay (2005-08)

Herbel, Ron (1970)

Herges, Matt (2003)

Hermanson, Dustin (1995-96)

Hermida, Jeremy (2011-12)

Hernandez, Carlos (1997-2000)

Hernandez, Enzo (1971-77)

Hernandez, Jeremy (1991-93)

Hernandez, Ramon (2004-05)

Herndon, Junior (2001)

Hessler, Keith (2016)

Higgins, Kevin (1993)

Hilton, Dave (1972-75)

Hill. Shawn (2009)

Hill, Tim (2020)

Hinshaw, Alex (2012)

Hinshaw, George (1982-83)

Hitchcock, Sterling (1997-2001, 2004)

Hoffman, Trevor (1993-2008)

Holbert, Ray (1994-95)

Holtz, Mike (2002)

Hosmer, Eric (2018-2020)

Howard, Ben (2002-03)

Howard, Thomas (1990-92)

Howell, Jack (1991)

Hoyt, LaMarr (1985-86)

Hriniak, Walt (1969) Hubbard, Trenidad (2002)

Huber, Justin (2008)

Hudson, Orlando (2011-12) Hughes, Phil (2018)

Hundley, Nick (2008-14)

Hundley, Randy (1975)

Hunter, Cedric (2011)

Huntz, Steve (1970, 1975)

Hurst, Bruce (1989-93) Hvers, Tim (1994-95)

Hynes, Colt (2013)

Hyzdu, Adam (2005)

### **ALL-TIME ROSTER (1969-2020)**

### 1(3)

Iguchi, Tadahito (2008) lorg, Dane (1986) Ivie. Mike (1971, 1974-77)

### 1 (32)

Jackson, Damian (1999-2001, 2005) Jackson, Danny (1997) Jackson, Darrin (1989-92) Jackson, Edwin (2016) Jackson, Jav (2015) Jackson, Roy Lee (1985) James, Chris (1989) Jankowski, Travis (2015-19)

Jarvis, Kevin (2000-03) Jay. Jon (2016) Jefferson, Stan (1987-88) Jestadt, Garry (1971-72) Jeter, John (1971-72) Jimenez, D'Angelo (2001-02)

Jodie, Brett (2001) Johnson, Ben (2005-2006) Johnson, Brian (1994-96) Johnson, Erik (2016)

Johnson, Jerry (1975-76) Johnson, Jonathan (2002) Johnson, Mike (1974) Johnson, Pierce (2020) Johnson, Rob (2011)

Johnstone, Jav (1979) Jones, Bobby J. (2001-02) Jones, Bobby M. (2002)

Jones, Chris (1997) Jones, Jimmy (1986-88)

Jones, Randy (1973-80) Jones, Ruppert (1981-83)

Joshua, Von (1980) Jovner, Wally (1996-99)

Kazmar, Sean (2008) Keisler, Randy (2003) Kelley, Dick (1969-71) Kellley, Shawn (2015) Kelly, Casey (2012-15) Kelly, Van (1969-70) Kemp, Matt (2015-16) Kendall, Fred (1969-76, 1979-80) Kennedy, Brett (2018-) Kennedy, Ian (2013-2015) Kennedy, Terry (1981-86) Kershner, Jason (2002) Kilkenny, Mike (1972) Kimbrel, Craig (2015) Kingman, Dave (1977)

Kingsale, Gene (2002)

Kinney, Dennis (1978-80)

Kinsler, Ian (2019) Kirby, Clay (1969-73) Kirkman, Michael (2016) Kiylehan, Patrick (2016) Klesko, Rvan (2000-2006) Knott, Jon (2004, 2006) Kolb. Brandon (2000) Kotsay, Mark (2001-03, 2012-13) Kouzmanoff, Kevin (2007-09) Kroon, Marc (1995, 1997-98) Krueger, Bill (1994-95) Krug, Chris (1969) Kruk, John (1986-89)

Kubiak, Ted (1975-76) Kuhaulua, Fred (1981) L (58) LaForest, Pete (2007) Lamet, Dinelson (2017-20) Lampkin, Tom (1990-92, 2002) Lancellotti, Rick (1982) Lane, Jason (2007, 2014-15) Langston, Mark (1998) Lankford, Ray (2001-02) Lansford, Joe (1982-83) LaPoint, Dave (1986) LaRocca, Greg (2000) Latos, Mat (2009-2011) Lauer, Eric (2018-19) Lawrence, Brian (2001-05) Laxton, Bill (1971, 1974) Lavne, Tommy (2012-13) LeBlanc, Wade (2008-11) Ledezma, Wil (2007-08) Lee, David (2001) Lee, Derrek (1997) Lee, Leron (1971-73) Lee. Mark (1978-79) Lee. Zach (2017) Lefebyre, Joe (1981-83) Lefferts, Craig (1984-87, 1990-92) Leiper, Dave (1987-89) Leone, Justin (2006) Lewis, Jim (1991) Leyritz, Jim (1998-99) Lezcano, Sixto (1982-83) Libran, Francisco (1969) Lilliquist, Derek (1990-91) Linebrink, Scott (2003-2007) Liriano, Rymer (2014) Littlefield, John (1981) Livingstone, Scott (1994-97)

Llovd, Kyle (2017)

Lobaton, Jose (2009)

Lockett, Walker (2018)

Lockhart, Keith (1994, 2003)

Locklear, Gene (1973-76)

Lolich, Mickey (1978-79) Lollar, Tim (1981-84) Long. Joey (1997) Long, Terrence (2004) Lopez, Arturo (2009) Lopez, Luis (1993-94, 1996) Lopez, Raffy (2018) Lopez, Rodrigo (2000) Loretta, Mark (2003-05) Loup, Aaron (2019) Lucas, Gary (1980-83) Lucchesi, Joey (2018-20) Ludwick, Ryan (2010-11) Luebke, Cory (2010-12) Lundquist, David (2001-02) Lyles, Jordan (2017-18)

Loewer, Carlton (2001, 2003)

### M (100)

Lynn, Fred (1990) Mabry, John (2000) Machado, Manny (2019-2020) Macias, Drew (2007-09) Mack, Shane (1987-88) Mackowiak, Rob (2007) Maddux, Greg (2007-08) Maddux, Mike (1991-92) Magadan, Dave (1999-2001) Makita, Kazuhisa (2018-19) Manuel, Jerry (1982) Margevicius, Nick (2019) Margot, Manuel (2016-19) Marguis, Jason (2012-13) Marshall, Dave (1973) Martin, Al (2000) Martinez, Carmelo (1984-89) Martinez, Jose (1994) Martinez, Luis (2011) Martinez, Pedro (1993-94) Martini, Nick (2019) Mason, Don (1971-73) Mason, Roger (1993) Mateo, Jorge (2020) Mateo, Marcos (2015) Maton, Phil (2017-19) Matos, Julius (2002) Matthews, Mike (2003) Matthews Jr., Gary (1999, 2003) Maurer, Brandon (2015-17) Maurer, Dave (2000-01) Mauser, Tim (1993-95) May, Darrell (2005) Maybin, Cameron (2011-14)

Mazzoni, Corv (2015-17)

McAnulty, Paul (2005-08)

McAndrew, Jim (1974)

McBean, Alvin (1969)

McCovey, Willie (1974-76) McCullers, Lance (1985-88) McDavid, Ray (1994-95) McElrov. Chuck (2001) McGrath, Kyle (2017-) McGriff, Fred (1991-93) McIntosh, Joe (1974-75) McLeary, Marty (2004) McReynolds, Kevin (1983-86) Meadows, Brian (2000) Medica, Tommy (2013-14) Meiía, Francisco (2018-2020) Mejias-Brean, Seth (2019) Melendez, Jose (1991-92) Melendez, Luis (1976-77) Mellville, Tim (2017) Mendez, Donaldo (2001, 2003) Menhart, Paul (1997) Meredith, Cla (2006-09) Merloni, Lou (2003) Metzger, Butch (1975-77) Miceli, Dan (1998-99) Middlebrook, Jason (2001-02) Middlebrooks, Will (2015) Mikolas, Miles (2012-13) Miller, Bob (1971, 1973) Miller, Ed (1984) Mirabelli, Doug (2006) Mitchell, Bryan (2018-19) Mitchell, Kevin (1987) Monge, Sid (1983-84) Montanez, Willie (1980) Montefusco, John (1982-83) Montgomery, Steve (2000) Moore, Adam (2014) Morales, Jerry (1969-73) Morales, Rich (1973-74) Morejon, Adrian (2019-20) Moreland, Keith (1988) Moreland, Mitch (2020) Moreno, Edwin (2009) Moreno, Jose (1981) Moreno, Juan (2002) Morrow, Brandon (2015-16) Morton, Colt (2007-08) Moseley, Dustin (2011-12) Moses, Jerry (1975) Mota, Jose (1991) Mouton, James (1998) Muiica, Edward (2009-10) Mulligan, Sean (1996) Mumphrey, Jerry (1980) Muñoz, Andres (2019-) Mura, Steve (1978-81) Murphy, Dan (1989) Murray, Heath (1997, 1999)

McCool, Billy (1969)



### ALL-TIME ROSTER (1969-2020)

Murrell, Ivan (1969-73)
Myers, Greg (1998-99)
Myers, Randy (1992, 1998)
Myers, Rodney (2000-02)
Myers, Wil (2015-2020)
Myrow, Bryan (2007-08)

N (25)

Nadv. Xavier (2000, 2003-05, 2014) Nagy, Charles (2003) Navlor, Josh (2019-2020) Neal, Blaine (2004) Nelson, Chris (2014) Nelson, Rob (1987-90) Neshek, Pat (2011) Nettles, Graig (1984-86) Nevin, Phil (1999-05) Newfield, Marc (1995-96) Newhan, David (1999-2000) Nicholson, Kevin (2000) Nickle, Doug (2002) Niekro, Joe (1969) Nieves, Melvin (1993-95) Nieves, Wil (2002, 2015) Nix, Jacob (2018) Nola, Austin (2020) Nolte, Eric (1987-89, 1991) Noonan, Nick (2016)

O (18)

Norman, Fred (1971-73)

Norris, Derek (2015-2016)

Nunez, Jose (2001-2002)

Nyman, Gerry (1970)

Norris, Bud (2015)

Ohlendorf, Ross (2012) Ojeda, Miguel (2003-05) Olivares, Edward (2020) Olivo, Miguel (2005) Oña, Jorge (2020) Oquist, Mike (1996) Oropesa, Eddie (2004) Orosco, Jesse (2003) Osting, Jimmy (2001) O'Sullivan, Sean (2013) Osuna, Al (1996) Osuna, Antonio (2004) Otsuka, Akinori (2004-05) Overton, Dillon (2017-19) Owchinko, Bob (1976-79) Owens, Eric (1999-2000) Owings, Micah (2012) Oxspring, Chris (2005)

P (46)

Paddack, Chris (2019-20) Pagán, Emilio (2020)

Pagliarulo, Mike (1989-90) Palacios, Vicente (2000) Palmer, Lowell (1974) Palmer, Matt (2012) Parent, Mark (1986-90) Park, Chan Ho (2005-2006) Parrino, Andy (2011-12) Patiño, Luis (2020) Patterson, Bob (1985) Patterson, Eric (2011) Patterson, Scott (2008) Patton, Troy (2014) Payton, Jay (2004) Pearson, Jason (2002) Peavy, Jake (2002-09) Pelaez, Alex (2002) Pena, Roberto (1969) Perdomo, Luis (2009-10) Perdomo, Luis (2016-20) Perez, Oliver (2002-03) Perez, Santiago (2001) Perkins, Broderick (1978-82) Perlozzo, Sammy (1979) Perry, Gaylord (1978-79) Petagine, Roberto (1995) Peterson, Adam (1991) Peterson, Jace (2014) Pettis, Gary (1992) Phillips, Kyle (2011) Phillips, Mike (1981) Phoebus, Tom (1971-72) Piazza, Mike (2006) Pickford, Kevin (2002) Pirela, Jose (2016-19) Pittman, Joe (1982) Plantier, Phil (1993-95, 1997) Podres, Johnny (1969) Pomeranz, Drew (2016, 2020) Poreda, Aaron (2009) Pham, Tommy (2020) Presley, Jim (1991) Profar, Jurickson (2020) Puffer, Brandon (2004) Pyznarski, Tim (1986)

Q (6) Quackenbush, Kevin (2014-17) Qualls, Chad (2011)

Quantrill, Cal (2019-20)
Quantrill, Paul (2005)
Quentin, Carlos (2012-2014)

Quintero, Humberto (2003-04)

R (73)

Rader, Doug (1976-77) Rakers, Aaron (2007) Ramirez, Alexei (2016) Ramirez, Mario (1981-85) Ramirez, Roberto (1998) Ramos, Cesar (2009-10) Randa, Joe (2005)

Ransom, Cody (2013)
Rasmussen, Dennis (1983, 1988-91)
Rasmussen, Eric (1978-80)

Rea, Colin (2015-16) Ready. Randy (1986-89)

Rearick, Chris (2015) Reberger, Frank (1969)

Redding, Tim (2005) Redding, Tim (2005)

Reed, Steve (2002) Reineke, Chad (2008)

Relaford, Desi (2000) Renfroe, Hunter (2016-19)

Rettenmund, Merv (1976-77)

Reyes, Carlos (1998, 1999, 2000)

Reyes, Dennys (2005) Reyes, Gerardo (2019-)

Reynolds, Don (1978-79) Reyes, Franmil (2018-19)

Reynolds, Ken (1976) Reynolds, Ronn (1990)

Richard, Clayton (2009-13, 2016-18) Richards, Garrett (2019-20)

Richards, Gene (1977-83)

Riggs, Adam (2001) Ring, Royce (2007) Riyera, Mike (2003)

Rivera, Rene (2013-14)

Rivera, Roberto (1999) Rivera, Ruben (1997-2000)

Rizzo, Anthony (2011) Roa, Joe (2003)

Roach, Donn (2014)

Roberts, Dave A. (1969-71) Roberts, Dave R. (2005-2006)

Roberts, Dave W. (1972-75, 1977-78)

Roberts, Leon (1986, '88-91, '94-95) Robinson, Chris (2013)

Robinson, Dave (1970-71) Robinson, Kerry (2004)

Robles, Oscar (2007) Robles, Rafael (1969-70, 1972)

Rodney, Fernando (2016) Rodriguez, Aurelio (1980)

Rodriguez, Eddy (2012) Rodriguez, Edwin (1983, 1985)

Rodriguez, Luis (2008-09) Rodriguez, Rich (1990-93) Rodriguez, Roberto (1970)

Roenicke, Ron (1984) Romero, Mandy (1997-98)

Romo, Vicente (1973-74) Rondon, Jose (2016) Rosenberg, Steve (1991)
Rosenthal, Trevor (2020)
Roskos, John (2000)
Ross, David (2005)
Ross, Gary (1969-74)
Ross, Tyson (2013-16, '18)
Royster, Jerry (1985-86)
Ruberto, Sonny (1969)
Ruiz, Jose (2017)

Rusch, Glendon (2008)

Russell, Adam (2009-10)

Rzepczynski, Marc (2015)

Rosales, Adam (2016)

S (94)

Sager, A.J. (1994) Salazar, Luis (1980-84, 1987, 1989) Salazar, Oscar (2009-10) Sanchez, Duaner (2009) Sanchez, Hector (2016-17) Sanders, Reggie (1999) Sanders, Scott (1993-96, 1998) Santiago, Benito (1986-92) Santorini, Al (1969-71) Sardinas, Luis (2016-17) Sawver, Rick (1976-77) Scanlon, Pat (1977) Schaeffer, Mark (1972) Schimpf, Ryan (2016-17) Schiraldi, Calvin (1989-90) Schulze, Don (1989)

Scribner, Evan (2011) Seanez, Rudy (1993, 2001, 2005, 2006)

Sears, Todd (2003) Selma, Dick (1969)

Seminara, Frank (1992-93) Serafini, Dan (2000)

Scott, John (1974-75)

Scott, Tim (1991-93, 1997)

Serrano, Wascar (2001) Severinsen, Al (1971-72) Sharon, Dick (1975)

Sheets, Andy (1998) Sheffield, Gary (1992-93) Sherman, Darrell (1993)

Shields, James (2015-16) Shiell, Jason (2002)

Shipley, Craig (1991-94, 1996-97) Shirley, Bob (1977-80)

Show, Eric (1981-90) Shumpert, Terry (1997) Siebert, Paul (1977)

Siebert, Sonny (1975) Sierra, Candy (1988)

Sikorski, Brian (2006) Silva, Walter (2009) Simpson, Steve (1972)

### **ALL-TIME ROSTER (1969-2020)**

Sipin, John (1969) Sisk, Tommy (1969) Slaught, Don (1997) Sledge, Terrmel (2006-2007) Slocum, Ron (1969-71) Slocumb, Heathcliff (2000) Smith, Burch (2013) Smith, Jake (2016) Smith, Ozzie (1978-81) Smith. Pete (1997-98) Smith, Seth (2014) Snook, Frank (1973)

Solarte, Yangervis (2014-17) Solis, Ali (2012) Sosa, Elias (1983)

Spangenberg, Cory (2014-18) Spence, Josh (2011-12) Spencer, Stan (1998-2000) Spiezio, Ed (1969-72)

Spillner, Dan (1974-78) Sprague, Ed (2000) Stablein, George (1980)

Stahl, Larry (1969-72) Stairs, Matt (2010) Stammen, Craig (2017-20)

Stanley, Fred (1972) Stansberry, Craig (2007-09)

Staton, Dave (1993-94) Stauffer, Tim (2005-2014) Steels, James (1987)

Stephenson, Phil (1989-92)

Steverson, Todd (1996) Stewart, Chris (2010)

Stilwell, Kurt (1992-93) Stimac, Craig (1980-81) Stock, Robert (2018-19)

Stoddard, Bob (1986)

Stoddard, Tim (1985-86) Stone, Ricky (2004)

Strahm, Matt (2018-20) Street, Huston (2012-2014) Strom, Brent (1975-77)

Stults, Eric (2012-2014)

Summers, Champ (1984) Suppan, Jeff (2012)

Sutherland, Gary (1977)

Sweeney, Brian (2004, 2006) Sweeney, Mark (1997-98, 2002, 2005)

Sweet, Rick (1978) Swisher, Steve (1981-82)

Szczur, Matt (2017-18)

Szuminski, Jason (2004)

### T (37)

Tabaka, Jeff (1994-95) Tankersley, Dennis (2002-2004) Tatis Jr., Fernando (2019-2020) Tatum, Jim (1996)

Taylor, Kerry (1993-94)

Taylor, Ron (1972)

Tejada, Miguel (2010) Tekotte, Blake (2011-12)

Tellman, Tom (1979-80)

Templeton, Garry (1982-91) Tenace, Gene (1977-80)

Terrell, Walt (1989)

Teufel, Tim (1991-93) Tewksbury, Bob (1996)

Thatcher, Joe (2007-13)

Thaver, Dale (2012- 2015) Thomas, Derrel (1972-74, 1978)

Thompson, Jason (1996) Thompson, Mike (2006-2007)

Thon, Dickie (1988)

Thornton, Matt (2016) Thurmond, Mark (1983-86)

Tingley, Ron (1982)

Tolan, Bobby (1974-75, 1979) Toliver, Fred (1989)

Tollberg, Brian (2000-2003) Tomko, Brett (2002, 2007, 2008)

Tomlin, Dave (1974-77)

Torrealba, Yorvit (2010)

Torrens, Luis (2017, 2019-20) Torres, Alex (2014)

Torres, Hector (1975-76) Torres, Jose (2016-17)

Trammell, Bubba (2001-03)

Troedson, Rich (1973-74)

Truiillo, J.J. (2002) Turner, Jerry (1974-81, 1983)

Upton, Justin (2015) Upton, Melvin (2015-16) Urías, Luis (2018-19) Urrea, John (1981)

Valdez, Ismael (2004) Valdez, Jose (2017) Valdez, Rafael (1990) Valdez, Wilson (2005) Valentine, Bobby (1975-77) Valenzuela, Fernando (1995-97) Vander Wal, John (1998-99) VanRyn, Ben (1998) Vargas, Cesar (2016) Vatcher, Jim (1991-92) Vaughn, Greg (1996-98) Vazquez, Ramon (2002-04) Velandia, Jorge (1997)

Velasquez, Guillermo (1992-93) Venable, Will (2008-2015)

Veras, Dario (1996-97)

Veras, Quilvio (1997-99)

Victorino, Shane (2003)

Villafuerte, Brandon (2002-2003)

Villanueva, Carlos (2016)

Villanueva, Christian (2017-18)

Villone, Ron (1995-96) Vincent, Nick (2012-15) Vitiello, Joe (2000)

Volquez, Edinson (2012-13) Vosberg, Ed (1986, 1998-99)

### W (60)

Walker, Kevin (2000-03) Walker, Pete (1996) Walker, Todd (2006) Wall, Donne (1998-2000) Wallace, Brett (2015-16) Walter, Gene (1985-86)

Walters, Dan (1992-93) Ward, Kevin (1991-92) Warren, Adam (2019) Wasinger, Mark (1986)

Watkins, Steve (2004) Weaver, Jered (2017) Webb, Ryan (2009-10)

Webb, Tyler (2018) Weber, Thad (2013)

Webster, Ramon (1970-71) Weeks, Jemile (2016)

Wehrmeister, Dave (1976-78) Wells, David (2004, 2006-2007) Wells, Jared (2008)

Wells, Kip (2012) Welsh, Chris (1981-83)

Wengert, Don (1998)

Werner, Andrew (2012) Whisenant, Matt (1999-2000)

White, Rondell (2003) Whitehurst, Wally (1993-94)

Whiteside, Matt (1999-2000)

Whitson, Ed (1983-84, 1986-91) Wick, Rowan (2018)

Wieck, Brad (2018-19) Wieland, Joe (2012-14)

Wiggins, Alan (1981-85) Wiley, Mark (1978)

Wilhelm, Jim (1978-79) Wilkins, Rick (2001)

Williams, Bernie (1974) Williams, Brian (1995)

Williams, Eddie (1990, 1994-95, 1998) Williams, George (2000)

Williams, Jim (1969-70)

Williams, Randy (2005)

Williams, Taylor (2020)

Williams, Woody (1999-01, 2005-06)

Williamson, Scott (2006)

Willis, Ron (1970) Wilson, Earl (1970)

Wilson, Josh (2009)

Winfield, Dave (1973-80) Wingenter, Trey (2018-)

Wise, Rick (1980-82) Wisler, Matt (2019)

Witasick, Jay (2000-01, 2003-04)

Witt, Kevin (2001)

Woina, Ed (1985-87)

Wolf, Randy (2008) Wood, Travis (2017)

Worrell, Tim (1993-97)

Wright, Jaret (2003)

Wynne, Marvell (1986-89)

Yardley, Eric (2019) Yates, Kirby (2017-20) Young, Chris (2006-10) Young, Eric (2005-06)

Zawadzki, Lance (2010)

### Managers (19)

Black, Bud (2007-2015) Bochy, Bruce (1995-2006) Boros, Steve (1986)

Bowa, Larry (1987-88)

Coleman, Jerry (1980) Craig, Roger (1978-79)

Dark, Alvin (1977)

Gomez, Preston (1969-72)

Green, Andy (2016-19) Howard, Frank (1981)

McKeon, Jack (1988-90) McNamara, John (1974-77)

Murphy, Pat (2015) Riddoch, Greg (1990-92)

Riggleman, Jim (1992-94) Skinner, Bob (1977)

Tingler, Jayce (2020)

Williams, Dick (1982-85) Zimmer, Don (1972-73)



### ALL-TIME ROSTER (1969-2020)

Moon, Wally (1969)

### Coaches (95)

Akerfelds, Darrel (2001-12) Alomar, Sandy (1986-90) Amalfitano, Joe (1976-77) Anderson, Sparky (1969) Balsley, Darren (2003-19) Barajas, Rod (2019-20) Bialas, Dave (1993-94) Blair, Willie (2013- 2015) Bloomfield, Jack (1974) Bochy, Bruce (1993-94) Bochtler, Doug (2016-19) Booker, Greg (1997-2003) Brinkman, Eddie (1981) Brock, Tarrik (2016) Cisco, Galen (1985-87) Colbert, Craig (2007-08) Craig, Roger (1969-72, 1976-78) Davenport, Jim (1974-75) Dickerson, Bobby (2020) Dobson, Pat (1988-90) Dunlop, Harry (1983-87) Easley, Damion (2019-20) Espy, Duane (2000-02)

Estrada, Chauck (1978-81) Flannery, Tim (1996-2002) Fritz, Ben (2020) Garcia, Dave (1970-73) Heist, Al (1980) Herman, Billy (1978-79) Hoffman, Glenn (2006-20) Johnson, Josh (2018) Jones, Deacon (1984-87) Jones, Jimmy (2012) Joyner, Wally (2007-08) Kimm, Bruce (1991-92) Kirby, Wayne (2020) Kotsay, Mark (2015) Krol, Jack (1981-86) Lefebvre, Jim (2009) Little, Grady (1996) Lopes, Davey (1995-99, 2003-05) Mathews, Jonathan (2017) Magadan, Dave (2003-2006) Maloof, Jack (1990) McCullough, Clyde (1980-82) McGwire, Mark (2016-18) Meacham, Bobby (2007)

Morgan, Tom (1975) Muser, Tony (2003-2006) Nettles, Graig (1995) Oglivie, Ben (2000) Otis, Amos (1988-90) Phillips, Dick (1980) Picciolo, Rob (1990-2005) Plantier, Phil (2012-2014) Podres, Johnny (1973) Posedel, Bill (1974) Powell, Alonzo (2012-15) Rader, Doug (1978-79) Radison, Dan (1993-94) Ready, Randy (2009-11) Rettenmund, Merv (1991-99, 2006-07) Renteria, Rick (2008-13) Riddoch, Greg (1987-90) Rigney, Bill (1975) Roarke, Mike (1991-93) Roberts, Dave (2011-2015) Rodriguez, Eddie (2016) Roof, Phil (1978) Rothschild, Larry (2020)

Schumaker, Skip (2018-20) Sherry, Norm (1982-84) Siebert, Sonny (1994-95) Simmons, Ted (2009-10) Sisler, Dick (1975-76) Skinner, Bob (1970-73, 1977) Smith, Dave (1999-01) Snyder, Jim (1991-92) Sommers, Denny (1988-90) Stairs, Matt (2018) Stevens, Ed (1981) Stewart, Dave (1998) Tolan, Bobby (1980-83) Trammell, Alan (2000-02) Valentin, Jose (2014-15) Vazquez, Ramon (2017) Virgil, Ozzie (1982-85) Waller, Tye (1995, 2006) Warthen, Dan (1996-97) Washington, Johnny (2017-19) Wietelmann, Whitey (1969-79) Williams, Don (1977-80) Zimmer, Don (1972) Zinter, Alan (2016-17)





Team	ALL-TIME RECORDS	Away	Overall
ARI	117-87	70-129	187-216 (.464)
ATL	152-166	125-191	277-357 (.437)
BAL	4-8	6-3	10-11 (.476)
BOS	4-8	3-6	7-14 (.333)
cws	1-2	4-5	5-7 (.417)
CHC	121-125	102-144	223-269 (.453)
CIN	157-161	133-181-1	290-342-1 (.459)
CLE	1-2	5-7	
COL	118-111^	97-128	6-9 (.400)
			222-242 (.478)
DET	6-6	0-3	6-9 (.400)
HOU	163-141	123-173	286-314 (.477)
КС	8-4	1-2	9-6 (.600)
LAA	6-10	10-9	16-19 (.457)
LAD	213-228-1%	190-255	403-483-1 (.455)
MIA	49-45	53-50	102-95 (.518)
MIL	42-29	37-44	79-73 (.520)
MIN	2-8	3-7	5-15 (.250)
NYM	137-114+	113-131	250-245 (.505)
NYY	5-4	2-7	7-11 (.389)
OAK	6-12	6-12	12-24 (.333)
PHI	114-130	104-141	218-271 (.446)
PIT	112-130	113-134	225-264 (.460)
SF	222-219	193-247	415-466 (.471)
SEA	31-30	26-29	57-59 (.491)
STL	118-126*	84-162	202-288 (.412)
ТВ	1-5	6-9	7-14 (.333)
TEX	11-10	11-13	22-23 (.489)
TOR	4-5	3-3	7-8 (.467)
WSH	120-128	109-130	229-258 (.470)

<sup>+</sup> Includes a 2-1 record at Monterrey Stadium in Monterrey, Mexico from August 16-18, 1996

<sup>\*</sup> Includes a 1-2 record at Aloha Stadium in Honolulu, Hawaii from April 19-20, 1997

<sup>^</sup> Inludes an O-1 record at Monterrey Stadium in Monterrey, Mexico on April 4, 1999

<sup>%</sup> Includes a 2-1 record at Monterrey Stadium in Monterrey, Mexico from May 4-6, 2018



											ANNI	JAL	REC	ORD:	s vs	. OP	PON	ENT:	S										
	ARI	ATL	BAL	BOS	CWS	CHC	CIN	CLE	COL	DET	HOU	KC	LAA	LAD	MIA	MIL	MIN	NYY	NYM	OAK	PHI	PIT	SF	SEA	STL	ТВ	TEX	TOR	WSH
'69	-	5-13	-	-	-	1-11	7-11	-	-	-	8-10	-	-	6-12	-	-	-	-	1-11	-	4-8	2-10	6-12	-	4-8	-	-	-	8-4
'70	-	9-9	-	-	-	3-9	10-8	-	-	-	4-14	-	-	7-11	-	-	-	-	6-6	-	3-9	6-6	5-13	-	4-8	-	-	-	6-6
'71	-	7-11	-	-	-	3-9	8-10	-	-	-	8-10	-	-	5-13	-	-	-	-	5-7	-	8-4	3-9	5-13	-	4-8	-	-	-	5-6
'72	-	11-6	-	-	-	3-9	10-8	-	-	-	2-12	-	-	5-13	-	-	-	-	5-7	-	6-6	2-10	4-10	-	4-8	-	-	-	6-6
'73	-	6-12	-	-	-	5-7	5-13	-	-	-	8-10	-	-	9-9	-	-	-	-	4-8	-	3-9	4-8	7-11	-	4-8	-	-	-	5-7
'74	-	1-17	-	-	-	6-6	6-12	-	-	-	7-11	-	-	2-16	-	-	-	-	6-6	-	7-5	3-9	11-7	-	5-7	-	-	-	6-6
'75	-	11-7	-	-	-	7-5	7-11	-	-	-	9-9	-	-	7-11	-	-	-	-	4-8	-	5-7	4-8	8-10	-	4-8	-	-	-	5-7
'76	-	8-10	-	-	-	6-6	5-13	-	-	-	8-10	-	-	12-6	-	-	-	-	5-7	-	4-8	5-7	8-10	-	4-8	-	-	-	8-4
'77	-	7-11	-	-	-	5-7	7-11	-	-	-	10-8	-	-	6-12	-	-	-	-	6-6	-	3-9	2-10	8-10	-	8-4	-	-	-	7-5
′78	-	10-8	-	-	-	5-7	9-9	-	-	-	10-8	-	-	9-9	-	-	-	-	7-5	-	4-8	7-5	8-10	-	9-3	-	-	-	6-6
'79	-	12-6	-	-	-	3-9	7-10	-	-	-	4-14	-	-	9-9	-	-	-	-	8-4	-	3-9	5-7	8-10	-	4-8	-	-	-	5-7
'80	-	6-12	-	-	-	8-4	3-15	-	-	-	7-11	-	-	9-9	-	-	-	-	11-1	-	4-8	6-6	10-8	-	7-5	-	-	-	2-10
'81	-	6-9	-	-	-	3-3	2-10	-	-	-	3-11	-	-	5-6	-	-	-	-	5-2	-	2-4	4-6	6-7	-	3-7	-	-	-	2-4
'82	_	7-11	_	_	_	8-4	12-6	_	_	_	9-9	_	_	9-9	_	_	-	_	6-6	_	5-7	6-6	10-8	_	4-8	_	-	_	5-7
'83	-	9-9	-	-	-	7-5	9-9	-	_	-	7-11	_	-	12-6	-	-	-	-	6-6	-	7-5	3-9	11-7	-	6-6	-	-	_	4-8
'84	_	11-7	_	_	_	6-6	11-7	_	-	_	12-6	_	_	8-10	_	_	-	_	6-6	_	5-7	8-4	13-5	_	7-5	_	_	_	5-7
'85	-	11-7	_	-	-	4-8	9-9	-	-	-	6-12	_	-	10-8	_	-	-	-	5-7	-	7-5	8-4	12-6	-	4-8	-	_	_	7-5
'86 '87	_	6-12 12-6	_	_	_	6-6 3-9	9-9	_	_	_	8-10	_	_	12-6 7-11	_	_	_	_	2-10 4-8	_	6-6 4-8	4-8	8-10	_	5-7 4-8	_	_	_	8-4 3-9
'88	_	10-8	_	_	_	3-9 4-8	6-12 8-10	_	_	_	13-5	_	_	11-7	_	_	_	_	5-7	_	7-4	4-8 4-8	5-13 8-10	_	6-6	_	_	_	8-4
'89		11-7				4-8	9-9				10-8			12-6					7-5		10-2	9-3	8-10		2-10				7-5
'90		10-8				4-8	9-9				14-4			9-9					7-5		5-7	2-10	7-11		3-9				5-7
<b>'91</b>	_	7-11	_	_	_	8-4	10-8	_	_	_	12-6	_	_	8-10	_	_		_	5-7	_	3-9	5-7	11-7	_	9-3	_	_	_	6-6
'92	_	5-13	_	_	_	7-5	7-11	_	_	_	11-7	_	_	9-9	_	_	_	_	8-4	_	9-3	7-5	11-7	_	4-8	_	_	_	4-8
'93	_	4-9	_	_	_	4-8	4-9	_	7-6	_	5-8	_	_	4-9	5-7	_	_	_	7-5	_	6-6	3-9	3-10	_	7-5	_	_	_	2-10
'94	_	1-6	_	_	_	3-6	2-8	_	5-5	_	5-5	_	_	4-6	1-5	_	_	_	6-6	_	8-4	3-3	5-2	_	4-2	_	_	_	0-12
'95	_	2-5	_	_	_	7-5	6-3	_	4-9	_	4-7	_	_	6-7	2-3	_	_	_	7-6	_	6-6	8-4	6-7	_	7-5	_	_	_	5-7
'96	_	4-9	_	_	_	6-6	3-9	_	5-8	_	6-6	_	_	8-5	9-3	_	_	_	10-3	_	8-4	9-4	11-2	_	4-8	_	_	_	8-4
'97	_	3-8	_	_	_	5-6	6-5	_	8-4	_	5-6	_	2-2	7-5	6-5	_	_	_	6-5	1-3	4-7	6-5	4-8	3-1	5-6	_	2-2	_	3-8
'98	9-3	4-5	_	-	-	4-5	11-1	_	7-5	_	4-5	_	2-1	7-5	5-4	6-3	-	_	5-4	1-2	8-1	4-5	8-4	2-2	6-3	_	1-2	_	4-4
'99	2-11	4-5	-	-	-	3-6	3-6	-	9-4	-	1-8	_	3-0	9-3	6-3	5-3	-	-	2-7	2-1	3-6	6-3	5-7	4-2	2-7	_	2-1	_	3-5
'00	4-9	1-8	-	-	-	5-3	5-4	-	6-7	-	7-2	-	1-2	5-8	7-2	7-2	-	-	6-3	0-3	5-2	2-7	5-7	3-3	0-9	-	1-2	-	6-3
'01	7-12	3-3	-	-	-	4-2	4-2	-	10-9	-	6-3	-	1-2	10-9	4-3	5-1	-	-	5-1	1-2	2-5	4-2	5-14	2-4	1-5	-	2-1	-	3-3
'02	7-12	3-3	1-2	1-2	-	4-2	1-5	-	8-11	-	2-4	1-2	-	9-10	1-5	1-5	-	1-2	4-3	-	4-2	4-2	5-14	2-1	1-5	2-1	-	-	4-3
'03	10-9	1-6	-	-	1-2	2-4	3-3	1-2	7-12	1-2	3-3	-	-	11-8	1-5	1-5	1-2	-	3-3	-	3-4	2-4	5-14	4-2	2-4	-	-	-	2-4
'04	12-7	3-3	-	1-2	-	2-4	4-2	-	9-10	-	4-2	3-0	-	9-10	2-4	4-2	-	1-2	3-3	-	1-5	3-3	12-7	2-1	2-4	0-3	-	1-2	6-1
'05	9-10	5-1	-	-	1-2	3-4	2-4	1-2	11-7	0-3	3-4	-	-	7-11	4-2	4-3	2-1	-	2-4	-	0-6	4-3	12-6	3-3	4-3	-	-	-	5-1
'06	10-9	2-7	-	-	-	7-0	4-2	-	9-10	-	3-3	-	2-1	13-5	3-3	3-4	-	-	2-5	2-1	4-2	5-1	7-12	1-5	4-2	-	2-1	-	5-1
'07	8-10	2-5	1-2	1-2	-	5-3	4-2	-	8-11	-	3-4	-	-	10-8	4-3	5-2	-	-	4-2	-	3-4	6-1	14-4	2-4	3-4	2-1	-	-	4-2
'08	8-10	1-5	-	-	-	2-5	3-4	1-2	9-9	1-2	3-3	-	-	7-11	2-4	3-4	0-3	0-3	5-2	-	2-4	4-3	1-6	1-5	5-13	-	-	-	5-1
'09	7-11	3-3	-	-	-	5-4	6-1	-	8-10	-	1-6	-	0-3	8-10	2-4	4-2	-	-	5-2	1-2	2-5	4-3	10-8	2-4	1-6	-	2-1	-	4-2
'10	10-8	2-4	2-1	-	-	5-3	4-2	-	6-12	-	5-2	-	-	10-8	6-3	4-3	-	-	3-3	-	2-5	6-0	12-6	4-2	3-4	2-1	-	1-2	3-3
'11	7-11	5-4	-	2-1	-	3-3	2-4	-	9-9	-	5-3	3-0	-	5-13	7-0	2-3	0-3	-	3-4	-	1-7	4-2	6-12	1-5	3-3	-	-	-	3-4
'12	11-7	3-4	-	-	-	3-3	2-6	-	10-8	-	5-3	-	2-1	7-11	1-5	4-5	-	-	3-4	1-2	3-4	5-1	6-12		3-3	-	0-3	-	2-3
																			3-4										
																			3-3										3-4
									12-7										4-2										2-5
																			3-4										
																			4-3							-		-	
	7-12																		2-4									-	2-4
																			1-2						4-2			2-1	4-3
.50	5-5	-	-	-	-	-	-	-	7-3	-	3-0	_	1-3	4-6	-	-	-	-	-	2-1	-	-	8-2	3-3	_	-	4-0	-	_





#### ATLANTA BRAVES

~ ~	
2019 vs. ATL	2-5 (.286)
Best Season vs. ATL	5-1 (.833) in 2005, 2013
Most runs in game by SD	17, April 12, 2010
Most runs in game by ATL	16, June 1, 1990
Longest Winning Streak	7 games, June 28 - September 10, 1972
Longest Losing Streak	15 games, April 18 - September 15, 1974
Last Time t	he Padres Swept
3-game series in SD (6x)	August 17-19, 2015



3-game series @ ATL (3x)

4-game series in SD (2x)

4-game series @ ATL (2x)

#### CINCINNATI REDS

August 1-3, 1989

May 29-31, 1979

July 25-27, 1975

2019 vs. CIN 2-5 (.286) Best Season vs. CIN 11-1 (.917) in 1998 Most runs in game by SD 15. 4x. last: August 14. 1987 Most runs in game by CIN 15, 2x, last: August 4, 2002 **Longest Winning Streak** 10 games, April 7, 1998 - May 14, 1999 **Longest Losing Streak** 9 games, 2x, last: September 18, 1992 - June 25, 1993 **Last Time the Padres Swept** 

3-game series in SD (10x)

June 12 - June 14, 2017 3-game series @ CIN (4x) May 4-6, 2001 4-game series in SD never 4-game series @ CIN never



#### LOS ANGELES DODGERS

2020 vs. LAD 4-6 (.400) Best Season vs. LAD 9-3 (.750) in 1999 Most runs in game by SD 14 (2x), last: June 27, 1995 Most runs in game by LAD 19, June 29, 1969 **Longest Winning Streak** 10 games, September 26, 1996 - June 28, 1997 **Longest Losing Streak** 16 games, September 9, 1973 - September 20, 1974

**Last Time the Padres Swept** 3-game series in SD (10x)

September 6-8, 2010 3-game series @ LAD (11x) April 15-17, 2013 4-game series in SD (2x) April 15-18, 1982 June 20-23, 1983 4-game series @ LAD (1x)



#### ARIZONA DIAMONDBACKS

5-5 (.500) 2020 vs. ARI Best Season vs. ARI 9-3 (.750) in 1998 Most runs in game by SD 14, 2x, last: May 17, 2006 Most runs in game by ARI 20 on July 7, 2018 **Longest Winning Streak** 7 games, July 2 - September 7, 2012 **Longest Losing Streak** 8 games, April 25 - September 30, 1999 **Last Time the Padres Swept** 3-game series in SD (8x) May 20-22, 2019 3-game series @ ARI (2x) Aug. 24-26, 2012



4-game series in SD (1x)

4-game series @ ARI

4-game series @ CHC (1x)

#### CHICAGO CUBS

April 10-13, 1998

never

August 16-19, 2010

2019 vs. CHC 3-4 (.429) Best Season vs. CHC 7-0 (1.000) in 2006 Most runs in game by SD 14, May 10, 1987 Most runs in game by CHC 23, May 17, 1977 Longest Winning Streak 7 games, 5/5-14/2006 **Longest Losing Streak** 9 games, August 19, 1970 - May 16, 1971 Last Time the Padres Swept May 29-31, 2017 3-game series in SD (6x) 3-game series @ CHC (4x) May 12-14, 2006 4-game series in SD (1x) May 5-8, 2006



#### **COLORADO ROCKIES**

2020 vs. COL 7-3 (.700) Best Season vs. COL 7-3 (.700) in 2020 Most runs in game by SD 16, 4x, last: June 14, 2019 Most runs in game by COL 20, September 20, 2005 **Longest Winning Streak** 7 games, 2x, last: May 1 - August 15, 2015 **Longest Losing Streak** 7 games, June 3 - September 16, 2017 **Last Time the Padres Swept** 3-game series in SD (7x) September 7-9, 2020

3-game series @ COL (2x) September 19-21, 2011 4-game series in SD (1x) June 25-28, 1999 4-game series @ COL never



#### MIAMI MARLINS

2019 vs. MIA 2-4 (.333) Best Season vs. MIA 7-0 (1.000) in 2011 Most runs in game by SD 20, July 27, 1996 Most runs in game by MIA 15, April 9, 1994 **Longest Winning Streak** 8 games, August 1, 2010 - August 21, 2011 **Longest Losing Streak** 7 games, April 9, 1994 - July 4, 1995 **Last Time the Padres Swept** 3-game series in SD (1x) May 6-8, 2013

3-game series @ MIA (3x) July 19-21, 2011 4-game series in SD (1x) August 18-21, 2011 4-game series @ MIA nevei





#### MILWAUKEE BREWERS

 2019 vs. MIL
 4-3 (,571)

 Best Season vs. MIL
 5-1 (.833) in 2001

 Most runs in game by SD
 13, 6x, last: August 3, 2015

 Most runs in game by MIL
 12, 3x, last: August 13, 2009

 Longest Winning Streak
 7 games, August 27, 2000 - July 22, 2001

 Longest Losing Streak
 7 games, May 31, 2002 - May 27, 2003

#### Last Time the Padres Swept

 3-game series in SD (4x)
 June 17-19, 2019

 3-game series @ MIL
 never

 4-game series @ MIL
 never



2019 vs. PHI

3-game series @ PHI (2x)

4-game series in SD (1x)

4-game series @ PHI

#### PHILADELPHIA PHILLIES

3-3 (.500)

August 25-27, 1998

July 9-12, 1992

never

 Best Season vs. PHI
 8-1 (.889) in 1998

 Most runs in game by SD
 16, July 26, 1970

 Most runs in game by PHI
 18, August 24, 1999

 Longest Winning Streak
 6 games, Zx, Iast: July 9-21, 1992

 Longest Losing Streak
 11 games, May 23, 2004 - July 4, 2006

 Last Time the Padres Swept

 3-game series in SD (8x)
 August 14-16, 2017



#### SAN FRANCISCO GIANTS

 2020 vs. SF
 8-2 (.800)

 Best Season vs. SF
 11-2 (.846) in 1996

 Most runs in game by SD
 17, May 23, 1970

 Most runs in game by SF
 18, June 23, 1986

 Longest Winning Streak
 10 games, May 1 - September 16, 1996

 Longest Losing Streak
 9 games, April 25 - May 25, 2016

 Last Time the Padres Swept

 3-game series in SD (13x)
 September 10-13, 2020

 3-game series @ SF (7x)
 September 12-14, 2016

 4-game series in SD (3x)
 July 4-7, 1996

 4-game series @ SF (1x)
 June 27-30, 1996



#### **WASHINGTON NATIONALS**

 2019 vs. WSH
 4-3 (.571)

 Best Season vs. WSH
 6-1 (.8877) in 2004

 Most runs in game by SD
 20, May 19, 2001

 Most runs in game by MON/WSH
 15, May 13, 1990

 Longest Winning Streak
 5 games, 4x, last: May 29, 2008 - July 24, 2009

 Longest Losing Streak
 15 games, July 25, 1993 - May 24, 1995

#### Last Time the Padres Swer

 3-game series in SD (7x)
 August 31 - September 2, 2009

 3-game series @ MON/WSH (7x)
 September 19-21, 2008

 4-game series in SD (tx)
 April 26-29, 2004

 4-game series @ MON/WSH
 never



#### **NEW YORK METS**

2019 vs NVM 3-3 (.500) Best Season vs. NYM 11-1 (.917) in 1980 Most runs in game by SD 18, May 31, 2010 Most runs in game by NYM 14, April 29, 2018 **Longest Winning Streak** 9 games, June 16, 1980 - May 1, 1981 **Longest Losing Streak** 11 games, May 28 - August 27, 1969 **Last Time the Padres Swept** 3-game series in SD (4x) August 14-16, 2001 3-game series @ NYM (3x) August 13-15, 2002 4-game series in SD (2x) June 5-8, 2008



4-game series @ NYM (1x)

2019 vs. PIT

Best Season vs. PIT

4-game series @ PIT (1x)

#### PITTSBURGH PIRATES

August 23-26, 2004

1-6 (.143)

6-0 (1.000) in 2010

August 8-11, 1996

 Most runs in game by SD
 17, July 18, 1989

 Most runs in game by PIT
 16, July 28, 2000

 Longest Winning Streak
 9 games, September 19, 2009 - August 12, 2010

 Longest Losing Streak
 10 games, August 29, 1992 - August 22, 1993

 Last Time Headres Swept

 3-game series in SD (10x)
 August 20-22, 2012

 3-game series @ PIT (6x)
 August 5-7, 2011

 4-game series in SD (1x)
 September 17-20, 2007



#### ST. LOUIS CARDINALS

 2019 vs. STL
 4-2 (.667)

 Best Season vs. STL
 9-3 (.750) in 1978, 1991

 Most runs in game by SD
 17, August 24, 1993

 Most runs in game by STL
 17, May 7, 1987

 Longest Winning Streak
 9 games, June 22, 1991 - May 1, 1992

 Longest Losing Streak
 11 games, September 29, 1999 - September 28, 2000

#### **Last Time the Padres Swept**

 3-game series in SD (13x)
 September 10-12, 2012

 3-game series @ STL (tx)
 May 23-25, 1980

 4-game series in SD
 never

 4-game series @ STL
 never





# **BOSTON RED SOX**

2019 vs. BOS	1-2 (.333)
Best Season vs. BOS	2-1 (.667) in 2011
Most runs in game by SD	8, June 9, 2004
Most runs in game by BOS	14, June 20, 2011
<b>Longest Winning Streak</b>	2 games, June 22 - July 2, 2011
Longest Losing Streak	4 games, September 6, 2016 - August 24, 2019

#### Last Time the Padres Swept

3-game series in SD	never
3-game series @ BOS	never
4-game series in SD	never
4-game series @ BOS	never



#### **CLEVELAND INDIANS**

2017 vs. CLE	2-1 (.667)
Best Season vs. CLE	2-1 (.667) in 2017
Most runs in game by SD	9, June 12, 2003 @ CLE
Most runs in game by CLE	11, July 6, 2017 @ CLE
Longest Winning Streak	3 games, April 9, 2014 (Game 2) - July 5, 2017
Longest Losing Streak	3 games, June 15, 2008 - April 9, 2014 (Game 1)

#### **Last Time the Padres Swept**

3-game series in SD	never
3-game series @ CLE	never
4-game series in SD	never
4-game series @ CLE	never



#### **HOUSTON ASTROS**

2020 vs. HOU 3-0 (1.000) Best Season vs. HOU 3-0 (1.000) in 2020 Most runs in game by SD 18, July 29, 2007 @ HOU Most runs in game by HOU 15, September 16, 1997 @ HOU **Longest Winning Streak** 8 games, 2x, last: July 29-September 18, 1990 **Longest Losing Streak** 9 games, June 22-September 17, 1979

#### **Last Time the Padres Swept**

3-game series in SD	August 21-23, 2020
3-game series @ HOU	May 21-23, 2001
4-game series in SD	August 6-9, 1992
4-game series @ HOU	never



#### **BALTIMORE ORIOLES**

2019 vs. BAL	3-1 (.750)				
Best Season vs. BAL	3-1 (.750) in 2019				
Most runs in game by SD	12, June 19, 2007				
Most runs in game by BAL	12, June 29, 2016				
Longest Winning Streak	3 games, 2x, last: June 25-July 29, 2019				
Longest Losing Streak	3 games, June 22-29, 2016				
Last Time the Padres Swept					
3-game series in SD	May 20-22, 2019				

3-game series in SD	May 20-22, 2019
3-game series @ BAL	Aug. 24-26, 2012
4-game series in SD	April 10-13, 1998





#### CHICAGO WHITE SOX

<b>X</b>					
2017 vs. CWS	1-2 (.333)				
Best Season vs. CWS	2-1 (.667) in 2014				
Most runs in game by SD	6, May 12, 2017 @ CWS				
Most runs in game by CWS	9, May 14, 2017 @ CWS				
Longest Winning Streak	2 games, May 30-31, 2014				
Longest Losing Streak	2 games, 2x, last: May 13-14, 2017				
Last Time the Padres Swept					
2 game corios in SD	never				





#### **DETROIT TIGERS**

2017 vs. DET 2-1 (.667) 2-1 (.667) in 2014, 2017 Best Season vs. DET 7. June 24, 2017 vs. DET Most runs in game by SD Most runs in game by DET 8, 2x, last: June 15, 2005 @ DET **Longest Winning Streak** 3 games, April 13, 2014 - June 24, 2017 **Longest Losing Streak** 3 games, June 14, 2005 - June 16, 2005

#### **Last Time the Padres Swept**

3-game series in SD	never
3-game series @ DET	never
4-game series in SD	never
4-game series @ DET	never



#### KANSAS CITY ROYALS

2017 vs. KC 1-2 (.333) Best Season vs. KC 3-0 (1.000) in 2004, 2011 Most runs in game by SD 10, June 28, 2002 @ KC Most runs in game by KC 14, June 28, 2002 @ KC **Longest Winning Streak** 7 games, July 2, 2004 - May 5, 2014 **Longest Losing Streak** 2 games, 2x, last: June 10-11, 2017 **Last Time the Padres Swept** 3-game series in SD 2x, last: June 27-29, 2011

3-game series @ KC never 4-game series in SD never 4-game series @ KC never





#### LOS ANGELES ANGELS

2020 vs. LAA	1-3 (.250)
Best Season vs. LAA	3-0 (1.000) in 1999
Most runs in game by SD	11, September 2, 2020 @ LAA
Most runs in game by LAA	11, 2 x, last: June 12, 2009 @ LAA
Longest Winning Streak	4 games, July 18, 1999 - July 16, 2000
Longest Losing Streak	4 games, June 12, 2009 - May 18, 2012
Last Time the	Padres Swept
3-game series in SD	never

3-game series @ LAA

4-game series in SD

4-game series @ LAA

#### **NEW YORK YANKEES**

July 18-20, 1999

never

2019 vs. NYY	1-2 (.333)	
Best Season vs. NYY	2-1 (.667) in 2013, 2016	
Most runs in game by SD	10, June 11, 2004	
Most runs in game by NYY	8, 2x, last: June 18, 2008	
Longest Winning Streak	3 games, August 4, 2013 - July 2, 2016	
Longest Losing Streak	5 games, June 12, 2004 - June 19, 2008	
Last Time the Padres Swept		
3-game series in SD	never	
3-game series @ NYY	never	
4-game series in SD	never	
4-game series @ NYY	never	



#### **SEATTLE MARINERS**

2020 vs. SEA 3-3 (.500) 4-0 (1.000) in 2018 Best Season vs. SEA Most runs in game by SD 14, June 1, 2016 Most runs in game by SEA 16, 2x, last: June 2, 2016 Longest Winning Streak 7 games, August 28, 2018 - August 6, 2019 7 games, May 17, 2008 - June 17, 2009 **Longest Losing Streak Last Time the Padres Swept** never

3-game series in SD

3-game series @ SEA June 12-14, 2012 4-game series in SD never 4-game series @ SEA never

#### **TEXAS RANGERS**

2020 vs. TEX 4-0 (1.000) Best Season vs. TEX 4-0 (1.000) in 2020 Most runs in game by SD 17, June 7, 1998 @ TEX Most runs in game by TEX 12, June 26, 2009 @ TEX **Longest Winning Streak** 5 games, Sept. 16-2018 - Aug. 20, 2020 **Longest Losing Streak** 4 games, 2x, last: May 9, 2017 - June 25, 2018

**Last Time the Padres Swept** 

3-game series in SD never 3-game series @ TEX 4-game series in SD 4-game series @ TEX

#### **MINNESOTA TWINS**

——————————————————————————————————————			
2017 vs. MIN	1-3 (.250)		
Best Season vs. MIN	2-1 (.667) in 2005		
Most runs in game by SD	9, June 8, 2003 vs. MIN		
Most runs in game by MIN	16, September 12, 2017 @ MIN		
<b>Longest Winning Streak</b>	2 games, 2x, last: August 6, 2014 - August 1, 2017		
Longest Losing Streak	9 games, June 24, 2008 - August 5, 2014		
Last Time the Padres Swept			
3-game series in SD	never		
3-game series @ MIN	never		
4-game series in SD	never		
4-name series @ MIN	never		



2020 ve 04K

#### OAKLAND ATHLETICS

2020 VS. UAN	2-1 (.007)		
Best Season vs. OAK	2x, last: 2-1 (.667) in 2020		
Most runs in game by SD	15, June 30, 1997 @ OAK		
Most runs in game by OAK	y OAK 16, June 17, 2015 @ OAK		
Longest Winning Streak	3 games, June 14, 2001 - June 28, 2006		
Longest Losing Streak	5 games, June 5, 2000 - June 13, 2001		
Last Time the Padres Swept			
3-game series in SD	never		
3-game series @ OAK	never		
4-game series in SD	never		
4-game series @ OAK	never		



#### TAMPA BAY RAYS

2019 vs. TB 1-2 (.333) 2-3 (.667) in 2002, 2007, 2010 Best Season vs. TB Most runs in game by SD 9 (2x), last: June 13, 2007 Most runs in game by TB 15, August 16, 2016 Longest Winning Streak 4 games, June 13, 2007 - June 23, 2010 **Longest Losing Streak** 9 games, June 24, 2010 - August 13, 2019 **Last Time the Padres Swept** 

3-game series in SD	never
3-game series @ TB	never
4-game series in SD	never
4-game series @ TB	never



#### PLAYER DEVELOPMENT



SAM GEANEY

Senior Director, Player
Development



RYLEY WESTMAN

Director, Player

Development




CÉSAR RIZIK

Director, International
Operations



STEVE LYONS

Director, Pitching
Development



ERIC JUNGE

Minor League Pitching
Coordinator



Minor League Hitting Coordinator



Minor League Infield Coordinator



VINNY LOPEZ

Minor League Outfield &
Baserunning Coordinator



BRIAN WHATLEY

Minor League Catching
Coordinator



Special Assistant, Player Development



Manager, Minor League Administration & Peoria Operations



Manager, Minor League Equipment & Clubhouse



### PLAYER DEVELOPMENT



Manager, PD Video Operations & Professional Scout



PAUL PORTER

Minor League Athletic
Training Coordinator



JOJO TARANTINO

Minor League Medical
Administration Coordinator



ERIC WOOD

Minor League Strength &
Conditioning Coordinator



DREW HEITHOFF
Minor League Assistant
Strength & Conditioning
Coordinator



AARON WENGERTSMAN

Minor League Physical
Therapist



Minor League Equipment
Assistant



Coordinator, English Instruction



JASON AMOROSO

Director, Professional
Development



ROSA POU

Mental Skills Coach



VICENTE CAFARO

Coordinator, International
Player Development

**NOT PICTURED** 

#### TAYLOR MCWILLIAMS

Minor League Physical Therapist

#### **SCOUTING**



PETE DEYOUNG

Vice President, Professional
Scouting



CHRIS KEMP

Vice President, International Scouting & Field Coordinator



MARK CONNER

Director, Amateur Scouting



ACEY KOHROGI

Director, Pacific Rim
Operations



KURT KEMP
Assistant Scouting Director



CHIP LAWRENCE
National Crosschecker



Scouting Crosschecker, Advisor to Baseball Operations



Manager, Amateur Scouting



BRETT BECKER

Manager, Professional
Scouting & Minor League
Operations



Coordinator, Arizona Video Operations



Assistant, Player Development Technology & Video



### **AMATEUR SCOUTING**



YANCY AYRES
South Central Supervisor



NICK BRANNON

Northeast Supervisor



JOSH EMMERICK
West Coast Supervisor



CHRIS KELLY
Southeast Supervisor



Upper Midwest Supervisor



MATT HAAS
Amateur Crosschecker



TIM ADKINS

Advisor, Amateur Scouting



STEPHEN BAKER
Area Scout, Gulf States



Area Scout, Northwest & Hawaii



CARLOS FISHER

Area Scout, Los Angeles



Area Scout, South Texas & South Louisiana



TROY HOERNER

Area Scout, Upper Midwest



Area Scout, Carolinas/ International Crosschecker



Area Scout, San Diego & Orange County



Area Scout, Ohio Valley



Area Scout, North Florida

#### **AMATEUR SCOUTING**



JOHN MCNAMARA

Area Scout, Northeast



Area Scout, Plains States



JAMES PARKER

Area Scout, Four Corners



TIM REYNOLDS

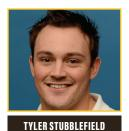
Area Scout, Northern
California




Area Scout, Mid-Atlantic



Area Scout, North Texas &



Area Scout, Georgia & Eastern Tennessee



Scout, Puerto Rico



Scout, Canada



CLINT HARRISON



### **INTERNATIONAL SCOUTING**



TREVOR SCHUMM
International Supervisor



International Crosschecker/ Supervisor, Mexico



LUIS PRIETO
Supervisor, Venezuela



ALVIN DURAN

Supervisor, Dominican
Republic



ANTONIO ALEJOS Scout, Venezuela



ANDRES CABADIAS
Scout, Colombia



EMENEJILDO DIAZ
Scout, Dominican Republic



JHONATHAN FELIZ
Scout, Dominican Republic



PO-HSUAN KENG

Scout, Taiwan



VICTOR MAGDALENO

Scout, Venezuela



RICARDO MONTENEGRO

Scout, Panama



HOON NAMGUNG

Scout, Korea and Taiwan



YSRAEL ROJAS

Scout, Dominican Republic



JOSE SALADO

Scout, Dominican Republic



DAMIAN SHANAHAN

Scout, Australia



Scout, Curacao

#### KEIJI UEZONO

Scout, Japan

#### CARLOS TAVERAS

Scout, Dominican Republic

#### **PROFESSIONAL SCOUTS**



SPENCER GRAHAM
Special Assistant to



MIKE JUHL
Professional Scouting
Crosschecker



CHUCK LAMAR

Professional Scouting
Crosschecker



DOMINIC VIOLA

Professional Scouting
Crosschecker



KEITH BOECK
Professional Scout




PATRICK COGHLAN

Professional Scout



KIMBALL CROSSLEY

Professional Scout



Professional Scout



Professional Scout



Professional Scout



Professional Scout



Professional Scout



CORY WADE

**Professional Scout** 

#### **NOT PICTURED**

**CHRIS KUSIOLEK** 

**Professional Scout** 

SPIKE LUNDBERG

Professional Scout

		GUE AWARD WINNERS
	PLAYER OF THE YEAR	2006
1993	Homer Bush	2007
1994	Raul Casanova	2008
1995	Derrek Lee	2009
1996	Derrek Lee	2010
1997	Mike Darr	2011
1998	George Arias	2012
1999	Sean Burroughs	2013
2000	Mike Darr/Jeremy Owens	2014
2001	Xavier Nady	2015
2002	Josh Barfield/Jon Knott	2016
2003	Josh Barfield	2017
2004	Paul McAnulty	2018
2005	Ben Johnson	2019
2006	Will Venable	2020
2007	Chase Headley	
2008	Kyle Blanks	JAC
2009	James Darnell	1995
2010	Jason Hagerty, Luis Martinez, Jeudy Valdez	1996
2011	Jedd Gyorko, Rico Noel, Rymer Liriano	1997
2012	Jedd Gyorko, Rico Noel, Rico Noel	1998
2013	Tommy Medica, Austin Hedges, Travis Jankowski	1999
2014	Fernando Perez, Trea Turner, Mallex Smith	2000
2015	Nick Torres	2001
2016	Hunter Renfroe	2002
2017	Fernando Tatis Jr.	2003
2018	Josh Naylor	2004
2019	Luis Campusano	2005
2020	N/A	2006
	PITCHER OF THE YEAR	2007
1993	Bryce Florie	2008
1994	Glenn Dishman	2009
1995	Heath Murray	2010
1996	Shane Dennis	2011
1997	Matt Clement	2012
1998	Harry Herndon, Jr.	2013
1999	Ricky Guttormson	2014
2000	Brian Lawrence, Jake Peavy	2015
2001	Dennis Tankersley	2016
2002	Justin Germano	2017
2003	Gabe Ribas	2018
2004	Tim Stauffer, Brad Baker	2019
2005	Jared Wells	2020

2013	Matt Wisler
2014	James Needy
2015	Colin Rea
2016	Walker Lockett
2017	Joey Lucchesi
2018	Chris Paddack
2019	MacKenzie Gore
2020	N/A
JACK I	KROL AWARD
1995	Jim Daniel
1996	Jerry Royster
1997	Tony Franklin
1998	Darrel Akerfelds
1999	Don Werner
2000	Craig Colbert, Darren Balsley
2001	Craig Colbert
2002	George Hendrick
2003	Gary Jones
2004	Gary Jones
2005	Rick Renteria
2006	Carlos Lezcano
2007	Randy Ready
2008	Steve Webber
2009	Doug Dascenzo
2010	Gary Jones
2011	Tom Tornincasa
2012	Nelson Cruz
2013	Rich Dauer
2014	Michael Collins
2015	Anthony Contreras
2016	Rod Barajas

Vinny Lopez
Dan Byrne
Phillip Wellman
Maritza Castro

Mike Ekstrom
Josh Geer
Jeremy Hefner
Simon Castro
Brad Brach
Keyvius Sampson
Matt Wisler



#### **PADRES AFFILIATE HISTORY**

ALL-TIME TRIPLE-A AFFILIATES		
1969	0maha	American Association
1970	Salt Lake City	Pacific Coast League
1971-82	Honolulu	Pacific Coast League
1983-2000	Las Vegas	Pacific Coast League
2001-10	Portland	Pacific Coast League
2011-13	Tucson	Pacific Coast League
2014 - present	El Paso	Pacific Coast League

ALL-TIME DOUBLE-A AFFILIATES		
1969	Elmira	Eastern League
1972-75	Alexandria	Texas League
1976-82	Amarillo	Texas League
1983-86	Beaumont	Texas League
1987-94	Wichita	Texas League
1995-96	Memphis	Southern League
1997-2006	Mobile	Southern League
2007-2018	San Antonio	Texas League
2019 - 2020	Amarillo	Texas League
2021 - present	San Antonio	Central League

ALL-TIME HIGH-A AFFILIATES		
1969	Key West	Florida State League
1970-71	Lodi	California League
1972	Kinston	Carolina League
1975-87	Reno	California League
1981-83	Salem	Carolina League
1983-94	Miami	Florida State League
1988-90	Riverside	California League
1991-92	High Desert	California League
1993-2000	Rancho Cuc.	California League
2001 - 2020	Lake Elsinore	California League
2021 - present	Fort Wayne	Midwest League

ALL-TIME LOW-A AFFILIATES		
1985-92	Charleston	South Atlantic League
1989-94	Waterloo	Midwest League
1993-99	Clinton	Midwest League
1999 - 2020	Fort Wayne	Midwest League
2020 - present	Lake Elsinore	California League

ALL-TIME SHORT-A AFFILIATES			
1969-70	Elmira	Eastern League	
1970-72	Tri Cities	Northwest League	
1973-82	Walla Walla	Northwest League	
1980	Grays Harbor	Northwest League	
1983-94	Spokane	Northwest League	
2001-14	Eugene	Northwest League	
2015 - 2020	Tri-City	Northwest League	

ALL-TIME ROOKIE AFFILIATES				
1969	Salt Lake City	Pioneer League		
1981	Bradenton	Gulf Coast League		
1982	Sarasota	Gulf Coast League		
1989-92	Scottsdale	Arizona Rookie League		
1993-2000	Peoria	Arizona Rookie League		
1995-2003	Idaho Falls	Pioneer League		
2004 - present	Padres 1	Arizona Rookie League		
2017 - present	Padres 2	Arizona Rookie League		

#### **EL PASO CHIHUAHUAS (TRIPLE-A)**



League Pacific Coast League (Triple-A) Division Pacific Southern Division President Alan Ledford PR Contact and Email Tim Hagerty - thagerty@epchihuahuas.com

(915) 242-2028 Phone Website www.milb.com/el-paso Padres Affiliate Since

Ballpark Southwest University Park

#### SAN ANTONIO MISSIONS (DOUBLE-A)



Texas League (Double-A) League Division Central League President Burl Yarbrough - burly@samissions.com PR Contact and Email

(210) 675-7275

Website www.milb.com/san-antonio **Padres Affiliate Since** 2007-18, 2021-present Ballpark Wolff Stadium

Phone

Ballpark

#### FORT WAYNE TINCAPS (HIGH-A)



League Midwest League Division Eastern Division President Mike Nutter PR Contact and Email John Nolan - nolan@tincaps.com Phone (260) 482-6400 Website www.milb.com/fort-wayne Padres Affiliate Since

#### **LAKE ELSINORE STORM (LOW-A)**

Parkview Field



California League League Division South Division General Managers Shaun Brock and Christine Kavic PR Contact and Email Alexandra Ortiz - aortiz@stormbaseball.com Phone (951) 245-4487 Website www.milb.com/lake-elsinore

#### MANAGERS

Ballpark The Diamond





Padres Affiliate Since







#### **PITCHING COACHES**







LEO ROSALES



CHRISTIAN WONDERS



#### **HITTING COACHES**











FIELDING COACHES











#### ATHLETIC TRAINERS









DREW GARNER



ALLYSE KRAMER



#### STRENGTH COACHES









**NOT PICTURED** MARK SPADAVECCHIA

#### **DOMINICAN SUMMER LEAGUE PADRES**



League Division 2019 Record 2019 Finish Phone

Padres affiliate since

Ballpark

Dominican Summer League

Baseball City

5th in DSL Baseball City

(809) 685-5000

Padres Dominican Republic Baseball Park

#### **2021 DSL PADRES COACHING STAFF**



Pitching Coach



Pitching Coach









NOT PICTURED

**AUSTIN HARRIS** Strength & Conditioning Coach

JAIRO GARCIA







#### PADRES DOMINICAN REPUBLIC BASEBALL PARK

Location	Najayo, San Cristobal, Dominican Republic
Design	HOK Sport
Local Architect	Jose Mella Febles & Assoc., S.A.
Construction Management	RALCO Construction Management Services
Contractors	Ing. Cristian Ciccone y Asociados, C. Por A.
Gross Square Footage	15 acres (653,400 square feet)

The Padres set new standards for Major League Baseball training facilities with their state-of-the-art Dominican Republic Baseball Park in Najayo, San Cristobal. Officially opened on April 30, 2008, the complex serves as the hub of the Padres Latin American operations where international players live and train year-round. The complex is also the home of the Dominican Summer League Padres. It served as the host location for the 2013 Padres' Instructional League.

The facility boasts two regulation-size playing fields and a half field, batting tunnels, covered pitching mounds and a clubhouse containing Major League-caliber weight and training rooms. The complex has housing for over 60 players as well as managers and coaches, including a kitchen and dining facilities. In an effort to create the ultimate facility, the Padres have incorporated on-site classrooms, a librar, computer learning centers and a first-rate player education program.

In conjunction with the construction of its Dominican Republic Baseball Park, the Padres have pioneered a community outreach program aimed at improving the quality of basic public education in the Dominican Republic. The Padres have partnered with SDSU, UCSD, SurFuturo, USAID and the American Chamber of Commerce Dominican Republic to improve four local community schools and incorporate after-school programs for students.

### **FEATURES**

Two Regulation-Size Playing Fields

One Half Field

**Batting Tunnels** 

20,000 sq. ft. Clubhouse

18,000 sq. ft. Players Residence

5,000 sq. ft. managers/coaches residence

**Administrative Offices** 

**Weight and Training Rooms** 

Dining Hall

Classrooms







#### PEORIA SPORTS COMPLEX

8131 W. Paradise Lane, Peoria, AZ 85382 | (623) 486-7000

Owner	City of Peoria		
First Game	Padres vs. Mariners, March 2, 1994		
Seating Capacity	12,339		
Outfield Dimensions			
Left Field	340 ft. Right-Center	385 ft.	
Left-Center	385 ft. Right Field	340 ft.	
Center Field	410 ft		

The Padres began preparations for the 2021 season in Peoria, Ariz. for their 28th Spring Training at the Peoria Sports Complex. The complex, located 20 miles northwest of downtown Phoenix, serves as the spring home for both the Padres and the Seattle Mariners. It is the premier Cactus League venue on the west side of Phoenix, providing easy access from the 101 Loop and is within walking distance to Peoria's P83 entertainment district featuring shopping dining and entertainment. The complex provides separate state-of-the-art facilities for the two clubs, and both the Padres and Mariners clubhouses received over a combined 31 million dollars in renovations prior to the 2014 season. Each team's facility has six full fields, two-half fields for infield and base running drills, a bunting field, four covered batting tunnels and eight open air batting tunnels. Both clubhouses are over 55,000 square feet and include administrative offices, full-service kitchens and cafeterias, weight and training rooms and media workrooms.

Prior to the 2017 season, Peoria Stadium also underwent large LED and audio system upgrades including the following: New 2,100 square foot LED display, which was the largest in baseball's Cactus and Grapefruit Leagues and the first to feature 13HD LED. New display will measure approximately 35 feet high by 61 feet wide and feature a 13HD pixel layout to provide high-resolution imagery. Upgraded audio system includes fully-distributed sound, providing full-range sound reproduction for a powerful audio experience. Additional transformations preceding the 2014 season included the following: New 2,400 square foot team store along with renovated entrance gates and administrative offices. New fixed seats with cup holders as well as new seats along the first and third baselines and field level seating behind home plate.

The Colonnade, a new group space down the third base line was installed in 2016 featuring an upscale catering menu, TV's, private restrooms, full bar and viewing patio for groups of up to 200. New outfield pavilion in left field to accommodate groups of 20-300 as well as widened pedestrian walkway around the outfield. Accessible seating platforms added as well as an ADA accessible ramp to the stadium field. Public restroom upgrades. Infrastructure upgrades to water, fiber and information technology.

The working press box at Peoria Stadium has space for 35 writers and five separate broadcast booths. To reserve broadcast booth space, please contact JP Nolan in the Padres Media Relations Department at jnolan@padres.com.

Canina To	aining Danayd and (	Manual anno
Year	aining Record and I	
1969	10-15	Home Attendance 14,987
1970	14-12	17,991
1971	11-14	16.540
1972	12-8	13.437
1973	6-16	13.735
1974	10-10	15,748
1975	10-10	16.462
1976	8-7	10,462
1977	16-10	24,279
1978	15-13	
		30,270
1979	9-11	35,180
1980	8-10	27,881
1981	12-13	30,972
1982	15-8	29,788
1983	12-13	47,000
1984	13-17	50,262
1985	11-15	61,421
1986	16-14	62,103
1987	13-16	59,531
1988	11-16	59,485
1989	18-8	69,541
1990	12-2	23,481
1991	15-12	63,298
1992	13-15	63,071
1993	13-15	64,142
1994	11-18	91,011
1995	3-8-1	38,375
1996	20-13	75,385
1997	20-11	82,752
1998	19-10-3	104,995
1999	20-12-1	104,975
2000	16-14	96,359
2001	17-11	77,035
2002	18-15	83,777
2003	8-17-2	88,709
2004	11-20	77,918
2005	16-14	96,522
2006	17-11	85,443
2007	17-14	100,063
2008	12-14-4	132,361
2009	10-21	88,794
2010	18-10	79,671
2011	13-17-1	75,906
2012	20-16	87,962
2013	16-21	92,638
2014	11-13-6	81,212
2015	17-12-1	106,328
2016	10-21-2	95,410
2017	11-21-1	89,874
2018	15-10-5	82,421
2019	18-11-2	87,153
2020	12-8	N/A
Total	688-663-72	3,224,074



Year	Month	Player	Position	Year	Month	Player	Position
1969	June	Randy Elliott	INF/OF	1992	June	none	
1970	January	John Scott	0F	1993	June	Derrek Lee	INF
	June	Mike Ivie	С	1994	June	Dustin Hermanson	RHP
1971	January	Dave Hilton	INF	1995	June	Ben Davis	С
	,	*John Grubb	0F	1996	June	Matt Halloran	INF
	June	Jay Franklin	RHP	1997	June	Kevin Nicholson	INF
1972	January	Cliff Butcher	RHP	1998	June	Sean Burroughs	INF
		*Rich Troedson	LHP	1999	June	Vince Faison	0F
	June	Dave Roberts	INF			Gerik Baxter	RHP
1973	January	Dave Wehrmeister	RHP			Omar Ortiz	RHP
	June	Dave Winfield	0F	2000	June	Mark Phillips	LHP
1974	January	Tucker Ashford	INF	2001	June	Jake Gautreau	INF
	June	Bill Almon	INF	2002	June	Khalil Greene	INF
1975	January	Gene Richards	0F	2003	June	Tim Stauffer	RHP
		*Juan Eichelberger	RHP	2004	June	Matt Bush	INF
	June	Mike Lentz	LHP	2005	June	Cesar Carrillo	RHP
1976	January	Keith Miller	C			*Cesar Ramos	LHP
		Bob Shirley	LHP	2006	June	Matt Antonelli	INF
	June	Bob Owchinko	LHP			*Kyler Burke	0F
1977	January	Kevin Chapman	RHP	2007	June	Nick Schmidt	LHP
	June	Brian Greer	0F			* Kellen Kulbacki	0F
1978	January	Don Johnson	LHP			* Drew Cumberland	SS
	June	Andy Hawkins	RHP			* Mitch Canham	C
1979	January	John Stevenson	INF			* Corv Luebke	LHP
1070	June	Joe Lansford	INF			* Daniel Payne	OF.
	54110	Bob Geren	C	2008	June	Allan Dykstra	INF
1980	January	Ricky McMullen	INF	2000	34110	*Jaff Decker	0F
	June	Jeff Pyburn	0F			* Logan Forsythe	INF
1981	June	Kevin McReynolds	0F	2009	June	Donavan Tate	0F
1501	Julio	Frank Castro	C	2010	June	# Karsten Whitson	RHP
1982	January	*Scott Parsons	RHP	2011	June	Cory Spangenberg	INF
1502	June	Jimmy Jones	RHP	2011	Julio	Joe Ross	RHP
	Julio	*Kevin Towers	RHP			*Michael Kelly	RHP
1983	June	Ray Hayward	LHP			*# Brett Austin	C
1000	Julio	*Craig Reid	INF			*Jace Peterson	INF
1984	January	Larry Martin	0F	2012	June	Max Fried	LHP
	Junuary	*Randell Byers	0F	2012	34110	*Zach Eflin	RHP
	June	Shane Mack	0F			*Travis Jankowski	0F
	Julio	*Robert Grandstaff	INF			*Walker Weickel	RHP
1985	June	Joey Cora	INF	2013	June	Hunter Renfroe	0F
1986	January	Doug Brocail	RHP	2014	June	Trea Turner	SS
.000	Junuary	*Brian Harrison	LHP	2015	June	none	55
	June	Thomas Howard	0F	2016	June	Cal Quantrill	RHP
	Julie	*Pete Roberts	LHP	2010	Julie	Hudson Potts	INF
1987	June	Kevin Garner	RHP			Eric Lauer	LHP
1988	June	Andy Benes	RHP	2017	June	MacKenzie Gore	LHP
1989	June	none	niir	2018	June	Ryan Weathers	LHP
1989	June	Robbie Beckett	LHP	2018	June	C.J. Abrams	SS
1990	June June		RHP	2019	June June	C.J. Abrams Robert Hassell III	55 0F
1331	Julic	Joey Hamilton	niir	*Selected in the Secon		HONGLLHassellIII	UI.

\*Selected in the Secondary Phase #Did Not Sign

NUMBER ONE OVERALL DRAFT PICKS TO APPEAR WITH THE PADRES				
Draft	Player	Original Team	Years with San Diego	
1970	Mike Ivie (1B)	SD	1971, 1974-1977	
1972	Dave Roberts (3B)	SD	1972-75, 1977-78	
1974	Bill Almon (INF)	SD	1974-1978	
1984	Shawn Abner (OF)	NYM	1987-1990	
1988	Andy Benes (RHP)	SD	1989-1994	
1992	Phil Nevin (INF)	HOU	1999-2004	
2000	Adrian Gonzalez (1B)	FL	2006-2009	
2005	Justin Upton (LF)	ARI	2014	

### MATT ACOSTA OF

HEIGHT BATS
5-11 L
WEIGHT THROWS

Full Name
Date of Birth
2021 Opening Day Age
How Obtained

Matthew Gabriel Acosta
April 1, 1998 in Upland, California
22
Signed as a 12th-round selection in the 2019 First-Year Player Draft
University of Southern California (CA)

# **VICTOR ACOSTA INF**

HEIGHT S S

WEIGHT T70 R

Full Name
Date of Birth
2021 Opening Day Age
How Obtained
School

School

Victor Manuel Acosta Cabrera
June 10, 2004 in Samana, Dominican Republic
16
Signed as an international free agent on January 15, 2021
international

### **KELVIN ALARCON INF**

HEIGHT S

WEIGHT THROWS
155 R

Full Name
Date of Birth
2021 Opening Day Age
How Obtained
School

Kelvin De Jesus Alarcon Oropeza

March 6, 1999 in Villa de Cura, Venezuela
22

Signed as an international free agent on July 2, 2015
international

# JONATHAN ALCANTARA RHP

HEIGHT R

WEIGHT THROWS
R

R

Date of Birth
2021 Opening Day Age
How Obtained
School

Jonathan Alcantara De La Cruz
September 16, 2001 in Puerto Plata, Dominican Republic

19
Signed an an international free agent on August 3, 2018
international

# **LUIS ALMANZAR INF**

HEIGHT BATS R

WEIGHT 180 R

Full Name
Date of Birth
2021 Opening Day Age
How Obtained
School

Luis Jose Almanzar Amesquita

November 1, 1999 in Santo Domingo, Dominican Republic

21

Signed as an international free agent on July 2, 2016

international

## JARED ALVAREZ-LOPEZ c

HEIGHT BATS R

WEIGHT THROWS R

Full Name
Date of Birth
2021 Opening Day Age
How Obtained
School

Jared Elijah Alvarez-Lopez
January 18, 2001 in Houston, Texas

20

Signed as a 17th-round selection in the 2019 First-Year Player Draft
Cypress Ranch High School (TX)

# **EURIBIEL ANGELES INF**

HEIGHT BATS
5-11 R

WEIGHT THROWS
175 R

Full Name
Date of Birth
2021 Opening Day Age
How Obtained
School

Euribiel Angeles Mercedes
May 11, 2002 in Higuey, Dominican Republic
18
Signed as an international free agent on July 2, 2018
international

# **MINOR LEAGUERS**

# **NEIFI ANTUNEZ INF**

HEIGHT BATS
5-10 R

WEIGHT THROWS
160 R

Full Name
Date of Birth
2021 Opening Day Age
How Obtained
School

Neifi David Antunez Rico
April 21, 2002 in Rio Tucani, Venezuela
18
Signed as an international free agent on July 2, 2018
international

# **CHARLIS AQUINO INF**

HEIGHT BATS
6-2 R

WEIGHT THROWS
165 R

Full Name
Date of Birth
2021 Opening Day Age
How Obtained
School

Charlis Esteban Aquino Arias November 18, 2001 in San Cristobal, Dominican Republic 19 Signed as an international free agent on July 2, 2018 international

## ANDELSON ARIAS a

HEIGHT BATS S

WEIGHT THROWS
170 R

Full Name
Date of Birth
2021 Opening Day Age
How Obtained
School

Andelson Junior Arias Echavarria June 14, 2000 in Bani, Dominican Republic 20 Signed as an international free agent on July 2, 2017 international

# **LUARBERT ARIAS RHP**

HEIGHT BATS R

WEIGHT THROWS R

Full Name
Date of Birth
2021 Opening Day Age
How Obtained
School

Luarbert Elias Arias Zambrano
December 12, 2000 in Aragua, Venezuela
20
Signed as an international free agent on July 2, 2017
international

# **EUDI ASENCIO RHP**

HEIGHT BATS
6-1 R

WEIGHT THROWS
170 R

Full Name
Date of Birth
2021 Opening Day Age
How Obtained

international

Eudi Asencio Marte
June 18, 1999 in San Cristobal, Dominican Republic
21
Signed as an international free agent on July 2, 2017

# MANUEL AVILA RHP

HEIGHT BATS R

WEIGHT THROWS R

Full Name
Date of Birth
2021 Opening Day Age
How Obtained
School

Manuel Emilio Avila Castrillo January 27, 2001 in Guarico, Venezuela 20 Signed as an international free agent on July 2, 2018 international

# JOSE AZOCAR OF

HEIGHT BATS R

WEIGHT THROWS R

Full Name
Date of Birth
2021 Opening Day Age
How Obtained
School

Jose Enrique Azocar Perez May 11, 1996 in Guirina, Venezuela 24 Signed as a minor league free agent on November 9, 2020 international

### LAKE BACHAR RHP

HEIGHT BATS
6-2 R

WEIGHT THROWS

Full Name
Date of Birth
2021 Opening Day Age
How Obtained

Lake David Bachar

June 3, 1995 in Winfield, Illinois

25

Signed as a fifth-round selection in the 2016 First-Year Player Draft
University of Wisconsin-Whitewater (WI)

### HENRY BAEZ RHP

HEIGHT BATS
6-3 R

WEIGHT THROWS
175 R

Full Name
Date of Birth
2021 Opening Day Age
How Obtained
School

School

Henry Manuel Baez Aquino
October 12, 2002 in San Cristobal, Dominican Republic
18
Signed as an international free agent on July 2, 2019
international

### BLAKE BAKER RHP

HEIGHT BATS R
WEIGHT THROWS R

Full Name
Date of Birth
2021 Opening Day Age
How Obtained
School

Blake Edward Baker
January 10, 1999 in Davenport, Iowa
22
Signed as a 25th-round selection in the 2019 First-Year Player Draft
Miami Dade CC Kendall (FL)

## SAM BALLARD LHP

HEIGHT L

WEIGHT THROWS
200 L

Full Name
Date of Birth
2021 Opening Day Age
How Obtained
School

Sam Cole Ballard
January 16, 1998 in Alton, Iowa
23
Signed as a 28th-round selection in the 2019 First-Year Player Draft
Parkland College (IL)

# JORDY BARLEY INF

HEIGHT BATS R

WEIGHT THROWS R

Full Name
Date of Birth
2021 Opening Day Age
How Obtained
School

Jordy Barley
December 3, 1999 in San Pedro De Macoris, Dominican Republic
21
Signed as an international free agent on July 2, 2016

## **OLIVIER BASABE INF**

HEIGHT BATS R

WEIGHT THROWS R

Full Name
Date of Birth
2021 Opening Day Age
How Obtained
School

Olivier Enrrique Basabe
July 15, 1997 in Maracaïbo, Venezuela
23
Signed as an eighth-round selection in the 2017 First-Year Player Draft
Faulkner University (AL)

# MATTHEW BATTEN INF

HEIGHT BATS
5-11 R

WEIGHT THROWS
180 R

Full Name
Date of Birth
2021 Opening Day Age
How Obtained
School

Matthew Albert Batten
June 22, 1995 in Shelton, Connecticut
25
Signed as a 32nd-round selection in the 2017 First-Year Player Draft
Quinnipiac University (CT)

# **MINOR LEAGUERS**

### CARLOS BELEN RHP

HEIGHT 6-1	<b>BATS</b> R	
WEIGHT 213	THROWS R	

Full Name Date of Birth 2021 Opening Day Age How Obtained School

Carlos Reynaldo Belen Guante
February 28, 1996 in Santo Domingo, Dominican Republic
25
Signed as a international free agent on July 2, 2012
international

# **EDDY BELTRE** OF

HEIGHT	BATS
5-11	R
WEIGHT	THROWS
165	R

Full Name Date of Birth 2021 Opening Day Age How Obtained School Eddy Manuel Beltre Encarnacion
April 16, 2004 in Santo Domingo, Dominican Republic
17
Signed as a international free agent on January 15, 2021
international

### EDWUIN BENCOMO RHP

HEIGHT	BATS
6-2	R
WEIGHT	THROWS
165	R

Full Name
Date of Birth
2021 Opening Day Age
How Obtained
School

Edwuin Miguel Bencomo Hernandez
April 14, 1999 in Rio Chico, Venezuela
21
Signed as an international free agent on March 3, 2016

# JASON BLANCHARD LHP

HEIGHT	BATS
6-0	R
WEIGHT	THROWS
185	L

Full Name
Date of Birth
2021 Opening Day Age
How Obtained
School

Jason Randall Blanchard
June 25, 1997 in Austin, Texas
23
Signed as a ninth-round selection in the 2019 First-Year Player Draft
Lamar University (TX)

# CALEB BOUSHLEY RHP

HEIGHT	<b>BATS</b>
6-3	R
WEIGHT	THROWS
180	R

Full Name
Date of Birth
2021 Opening Day Age
How Obtained
School

Caleb Boushley
October 1, 1993 in Hortonville, Wisconsin
27
Signed as a 33rd-round selection in the 2017 First-Year Player Draft
University of Wisconsin-La Crosse (WI)

# MICHAEL CANTU c

HEIGHT	BATS
6-3	R
WEIGHT	THROWS
235	R

Full Name
Date of Birth
2021 Opening Day Age
How Obtained
School

Michael Everett Cantu August 28, 1995 in Corpus Christi, Texas 25 Signed as a non-drafted free agent on August 18, 2017 University of Texas (TX)

# ALFREDO CASTANEDA RHP

HEIGHT	BATS
6-2	R
WEIGHT	THROWS
175	R

Full Name
Date of Birth
2021 Opening Day Age
How Obtained
School

Alfredo Dasaeth Castaneda Chairez July 10, 2000 in Mexicali, Mexico 20 Signed as an international free agent on July 6, 2017 international

# WILTON CASTILLO RHP

HEIGHT BATS
6-7 R

WEIGHT THROWS

Full Name

Date of Birth

2021 Opening Day Age

How Obtained

Wilton Jorge Castillo Franco February 12, 2000 in Havana, Cuba 21 Signed as an international free agent on October 14, 2020

international

## NERWILIAN CEDENO INF

HEIGHT BATS
5-11 S

WEIGHT THROWS
175 R

Full Name
Date of Birth
2021 Opening Day Age
How Obtained
School

School

Nerwilian Enrique Cedeno Soto

March 16, 2002 in Rio Tucani, Venezuela

19

Signed as an international free agent on July 2, 2018
international

### CESAR CERVANTES RHP

HEIGHT R

WEIGHT THROWS
190 R

Full Name
Date of Birth
2021 Opening Day Age
How Obtained
School

Cesar Jesus Cervantes Nieto
July 2, 2003 in Sinaloa, Mexico

17

Signed as an international free agent on July 2, 2019
international

# JAVIER CHACON LHP

HEIGHT BATS L

WEIGHT THROWS L

Full Name
Date of Birth
2021 Opening Day Age
How Obtained
School

Javier Martin Chacon Alfonso
December 24, 2002 in Havana, Cuba
18
Signed as an international free agent on January 18, 2021
international

# JESUS CISNEROS RHP

HEIGHT BATS R

WEIGHT THROWS R

Full Name
Date of Birth
2021 Opening Day Age
How Obtained
School

Jesus Manuel Cisneros Nino

December 7, 2000 in Aragua, Venezuela

20

Signed as an international free agent on July 2, 2017
international

## KEEGAN COLLETT RHP

HEIGHT BATS R

WEIGHT THROWS R

Full Name
Date of Birth
2021 Opening Day Age
How Obtained

School

Keegan Anthony Collett
July 27, 1998 in Waxahachie, Texas
22
Signed as a 35th-round selection in the 2019 First-Year Player Draft
Florida Gulf Coast University (FL)

# EFRAIN CONTRERAS RHP

 HEIGHT
 BATS

 5-10
 R

 WEIGHT
 THROWS

 185
 R

Full Name
Date of Birth
2021 Opening Day Age
How Obtained
School

Efrain Contreras Covarrubias
January 2, 2000 in Chihuahua, Mexico
21
Signed as an international free agent on July 8, 2017
international

# **MINOR LEAGUERS**

# JOSE CORDERO OF

HEIGHT	BATS	Full Name	Jose Karin Cordero Valdez
6-1	R	Date of Birth	May 24, 2003 in San Cristobal, Dominican Republic
		2021 Opening Day Age	17
WEIGHT	THROWS	How Obtained	Signed as an international free agent on July 2, 2019
165 R	н	School	international

# ALLEN CÓRDOBA INF

HEIGHT	BATS	Full Name	Allen Octavio Córdoba Pose
6-1	R	Date of Birth	December 6, 1995 in Changuinola, Panama
		2021 Opening Day Age	25
WEIGHT	THROWS	How Obtained	Selected from STL in the 1st round (3rd overall) of ML phase of the 2016 Rule 5 Draft on Dec. 8, 2016
175	R	School	international

# TOM COSGROVE LHP

HEIGHT	BATS	Full Name	Thomas Cosgrove
6-2	L	Date of Birth	June 14, 1996 in Staten Island, New York
		2021 Opening Day Age	24
WEIGHT	THROWS	How Obtained	Signed as a 12th-round selection in the 2017 First-Year Player Draft
190 L	School	Manhattan College (NY)	

# LUIS CRISOSTOMO RHP

HEIGHT	BATS	Full Name	Luis David Crisostomo Lopez
6-2	R	Date of Birth	August 18, 2000 in Santo Domingo, Dominican Republic
		2021 Opening Day Age	20
WEIGHT	THROWS	How Obtained	Signed as an international free agent on July 19, 2018
175	R	School	international

# MICHAEL CURRY OF

HEIGHT BATS	Full Name	Michael Aaron Curry	
6-1	R	Date of Birth	July 4, 1997 in West Palm Beach, Florida
		2021 Opening Day Age	23
WEIGHT	THROWS	How Obtained	Signed as a 16th-round selection in the 2018 First-Year Player Draft
212	R	School	University of Georgia (GA)

# **JARRYD DALE INF**

HEIGHT BATS	Full Name	Jarryd James Dale	
6-1	R	Date of Birth	September 11, 2000 in Melbourne, Australia
		2021 Opening Day Age	20
WEIGHT	THROWS	How Obtained	Signed as an international free agent on July 2, 2017
180 R	К	School	McKinnon Secondary College (AU)

# **CULLEN DANA LHP**

HEIGHT	BATS	Full Name	Cullen Frederick Dana
6-4	R	Date of Birth	August 7, 1997 in Goshen, New York
		2021 Opening Day Age	23
WEIGHT	THROWS	How Obtained	Signed as a 30th-round selection in the 2018 First-Year Player Draft
210	L	School	Seton Hall University (NJ)

## DANNY DENZ LHP

<b>HEIGHT</b> 5-10	BATS L
WEIGHT 195	THROWS

Full Name
Date of Birth
2021 Opening Day Age
How Obtained
School

Daniel Salvatore Denz

May 20, 1998 in Elk Grove Village, Illinois

22

Signed as a minor league free agent on June 15, 2020

University of Memphis (TN)

## JOSTTIN DIAZ INE

HEIGHT	<b>BATS</b>
6-0	S
WEIGHT	THROWS
170	R

Full Name
Date of Birth
2021 Opening Day Age
How Obtained
School

Josttin Samuels Diaz Familia
May 18, 2002 in Santo Domingo, Dominican Republic
18
Signed as an international free agent on July 2, 2018
international

### REGGIE DOWSTON OF

<b>HEIGHT</b> 5-11	BATS R
WEIGHT	THROWS
170	R

Full Name
Date of Birth
2021 Opening Day Age
How Obtained
School

Reginald Rodwick Dowston Tejeda
June 28, 2002 in Santo Domingo, Dominican Republic

18

Signed as an international free agent on July 2, 2018
international

## **VICTOR DUARTE INF**

<b>HEIGHT</b> 5-11	BATS R
WEIGHT	THROWS
170	R

Full Name
Date of Birth
2021 Opening Day Age
How Obtained
School

Victor Andres Duarte
February 23, 2001 in Tucupita, Venezuela
20
Signed as an international free agent on July 2, 2018
international

# NATE EASLEY OF

<b>HEIGHT</b> 5-10	BATS R
WEIGHT	THROWS
170	R

Full Name
Date of Birth
2021 Opening Day Age
How Obtained
School

Nathaniel Jacob Easley
January 11, 1996 in Glendale, Arizona
25
Signed as a 23rd-round selection in the 2016 First-Year Player Draft
Yavapai College (AZ)

## **VLADIMIR ECHAVARRIA INF**

<b>HEIGHT</b> 5-11	BATS R
WEIGHT	THROWS
160	R

Full Name
Date of Birth
2021 Opening Day Age
How Obtained
School

Vladimir Echavarria Esquea
April 12, 2000 in Santo Domingo, Dominican Republic
20
Signed as an international free agent on July 2, 2017
international

# YERISSON ENCARNACION LHP

HEIGHT	BATS
5-11	L
WEIGHT	THROWS
165	L

Full Name Date of Birth 2021 Opening Day Age How Obtained School Yerisson Encarnacion Padilla
August 5, 2000 in Samana, Dominican Republic
20
Signed as an international free agent on October 31, 2019
international

# **MINOR LEAGUERS**

### ALBERT FABIAN OF

HEIGHT BATS L

WEIGHT THROWS L

Full Name Date of Birth 2021 Opening Day Age How Obtained School

Albert De Jesus Fabian Florentino
December 21, 2001 in Santiago, Dominican Republic

19

Signed as an international free agent on July 2, 2018
international

## RAFAEL FERMIN INF

HEIGHT BATS R

WEIGHT THROWS R

Full Name
Date of Birth
2021 Opening Day Age
How Obtained
School

Rafael Fermin Payano
December 25, 2001 in Samana, Dominican Republic
19
Signed as an international free agent on July 4, 2019
international

# OMAR FERNANDEZ IHP

HEIGHT BATS L

WEIGHT THROWS L

Full Name
Date of Birth
2021 Opening Day Age
How Obtained
School

Omar Miguel Fernandez Rojas
April 20, 1999 in Carora, Venezuela
21
Signed as an international free agent on October 8, 2015
international

## RUBEN GALINDO RHP

HEIGHT BATS R

WEIGHT THROWS R

Full Name
Date of Birth
2021 Opening Day Age
How Obtained
School

Ruben Antonio Galindo Naar
January 24, 2001 in Antioquia, Colombia
20
Signed as an international free agent on July 2, 2019
international

# JEFERSON GARCIA RHP

HEIGHT BATS R

WEIGHT THROWS R

Full Name
Date of Birth
2021 Opening Day Age
How Obtained
School

Jeferson Jesus Garcia Gonzalez February 4, 2000 in Turmero, Venezuela 21 Signed as an international free agent on July 6, 2017

international

# JOSE GARCIA LHP

HEIGHT BATS
5-11 L

WEIGHT THROWS
169 L

Full Name
Date of Birth
2021 Opening Day Age
How Obtained
School

Jose Gregorio Garcia Sanchez
February 19, 1998 in Coro, Venezuela
23
Signed as an international free agent on December 21, 2016
international

# JOSE GERALDO RHP

HEIGHT BATS R

WEIGHT THROWS R

Full Name
Date of Birth
2021 Opening Day Age
How Obtained
School

Jose Manuel Geraldo Garcia
January 30, 1999 in Azua, Dominican Republic
22
Signed as an international free agent on January 12, 2018

# **CHRIS GIVIN INF**

HEIGHT BATS
6-2 R

WEIGHT THROWS

Full Name
Date of Birth
2021 Opening Day Age
How Obtained

School

Christopher Brian Givin

March 21, 1997 in St. Paul, Minnesota

24

Signed as a 19th-round selection in the 2019 First-Year Player Draft

Xavier University (OH)

### JESUS GONZALEZ IHP

HEIGHT BATS
5-10 L

WEIGHT THROWS
160 L

Full Name
Date of Birth
2021 Opening Day Age
How Obtained
School

Jesus Andres Gonzalez Ascanio
June 12, 2001 in Aragua, Venezuela
19
Signed as an international free agent on July 2, 2017
international

### MICHAEL GREEN OF

HEIGHT L

WEIGHT THROWS
190

Full Name
Date of Birth
2021 Opening Day Age
How Obtained
School

Michael Jeffrey Green
June 10, 1998 in Augusta, Georgia
22
Signed as a minor league free agent on June 15, 2020
Clemson University (SC)

# CARLOS GUARATE RHP

HEIGHT BATS
6-2 R

WEIGHT THROWS
R

Full Name
Date of Birth
2021 Opening Day Age
How Obtained
School

Carlos Antonio Guarate Montilla

March 30, 2001 in Cojedes, Venezuela

19

Signed as an international free agent on July 2, 2017

international

# JORDAN GUERRERO RHP

HEIGHT BATS R

WEIGHT THROWS R

Full Name
Date of Birth
2021 Opening Day Age
How Obtained
School

Jordan Marcelo Guerrero
August 1, 1996 in Sarasota, Florida
24
Signed as a sixth-round selection in the 2015 First-Year Player Draft
Polk State University (FL)

## **SEAN GUILBE INF**

HEIGHT BATS R

WEIGHT THROWS R

Full Name
Date of Birth
2021 Opening Day Age
How Obtained
School

Sean Angel Francis Guilbe
December 3, 1999 in Philadelphia, Pennsylvania
21
Signed as a 12th-round selection in the 2018 First-Year Player Draft
Muhlenberg High School (PA)

# LUIS GUTIERREZ LHP

HEIGHT BATS
6-0 L

WEIGHT THROWS
175 L

Full Name
Date of Birth
2021 Opening Day Age
How Obtained
School

Luis Alejandro Gutierrez Malave
July 31, 2003 in Zuilia, Venezuela
17
Signed as an international free agent on July 31, 2019
international

# **MINOR LEAGUERS**

# MANNY GUZMAN RHP

ĺ	HEIGHT		HEIGHT BATS Full Name	Full Name	Jose Manuel Guzman Pena
	6-4		Date of Birth	November 1, 1999 in Bonao, Dominican Republic	
ı			2021 Opening Day Age	21	
	WEIGHT THROWS 180 R	How Obtained	Signed as an international free agent on July 2, 2016		
		School	international		

# JAWUAN HARRIS OF

HEIGHT BATS	Full Name	Jawuan Maurice Harris	
5-9	R	Date of Birth	November 3, 1996 in Tallahassee, Florida
	WEIGHT THROWS 195 R	2021 Opening Day Age	24
		How Obtained	Signed as a seventh-round selection in the 2018 First-Year Player Draft
195		School	Rutgers University (NJ)

# HENRY HENRY RHP

HEIGHT BATS	Full Name	Henry Henry Montas	
6-4	R	Date of Birth	December 17, 1998 in San Cristobal, Dominican Republic
		2021 Opening Day Age	22
WEIGHT THROWS 178 R	How Obtained	Signed as an international free agent on July 2, 2015	
	School	international	

# CRISTIAN HEREDIA OF

HEIGHT BATS	Full Name	Cristian Jesus Heredia Mateo	
6-3	R	Date of Birth	April 12, 2001 in Madrid, Spain
		2021 Opening Day Age	19
WEIGHT THROWS 175 R	How Obtained	Signed as an international free agent on July 2, 2017	
	School	international	

# **ALEJANDRO HERNANDEZ INF**

HEIGHT	HEIGHT BATS 5-11 R	Full Name	Alejandro Hernandez
		Date of Birth	October 19, 1999 in Carabobo, Venezuela
	THROWS	2021 Opening Day Age	21
WEIGHT		How Obtained	Signed as an international free agent on January 15, 2021
175 R	School	international	

# JOSE HERNANDEZ RHP

HEIGHT BATS	Full Name	Jose Manuel Hernandez Garza	
6-0	R	Date of Birth	December 10, 2002 in Monterrey, Mexico
		2021 Opening Day Age	18
WEIGHT THROWS 160 R	How Obtained	Signed as an international free agent on July 17, 2019	
	School	international	

# **OSVALDO HERNANDEZ LHP**

HEIGHT	HEIGHT BATS 6-0 L	Full Name	Osvaldo Hernandez Herrera
		Date of Birth	May 15, 1998 in Havana, Cuba
	THROWS	2021 Opening Day Age	22
WEIGHT		How Obtained	Signed as an international free agent on May 13, 2017
175 L	School	international	

# EDUARD HIDALGO OF

HEIGHT BATS
5-10 L

WEIGHT THROWS

Full Name
Date of Birth
2021 Opening Day Age
How Obtained
School

Eduard Miguel Hidalgo Escalona
May 25, 2002 in Barinas, Venezuela
18
Signed as an international free agent on July 2, 2018
international

## JONNY HOMZA INF

HEIGHT BATS R

WEIGHT THROWS R

Full Name
Date of Birth
2021 Opening Day Age
How Obtained
School

Jonathan Brooks Homza
June 13, 1999 in Anchorage, Alaska
21
Signed as a fifth-round selection in the 2017 First-Year Player Draft
South High School (AK)

### REINALDO ILARRAZA INF

Full Name
Date of Birth
2021 Opening Day Age
How Obtained
School

Reinaldo Andres llarraza Betancourt
January 12, 1999 in Yaracuy, Venezuela
22
Signed as a non-drafted free agent on July 2, 2015
international

# JAIRO IRIARTE RHP

HEIGHT BATS
6-2 R

WEIGHT THROWS
160 R

Full Name Date of Birth 2021 Opening Day Age How Obtained School Jairo Alejandro Iriarte Mayora
December 15, 2001 in Vargas, Venezuela
19
Signed as an international free agent on July 2, 2018
international

# PIERCE JONES OF

HEIGHT BATS R

WEIGHT THROWS R

Full Name
Date of Birth
2021 Opening Day Age
How Obtained
School

Pierce Cameron Jones

June 15, 2001 in Chicago, Illinois

19

Signed as a 26th-round selection in the 2019 First-Year Player Draft

Marian Catholic HS (IL)

## SAM KEATING RHP

HEIGHT BATS R

WEIGHT THROWS R

Full Name
Date of Birth
2021 Opening Day Age
How Obtained

School

Sam Patrick Keating
August 31, 1998 in Fort Meyers, Florida
22
Signed as a fourth-round selection in the 2017 First-Year Player Draft
Canterbury High School (FL)

# JERRY KEEL LHP

HEIGHT BATS
6-6 L

WEIGHT THROWS
240 L

Full Name
Date of Birth
2021 Opening Day Age
How Obtained
School

Jerry Wesley Keel
September 26, 1993 in Lancaster, California
27
Signed as a ninth-round selection in the 2015 First-Year Player Draft
Cal State Northridge (CA)

# **MINOR LEAGUERS**

# **BRETT KENNEDY RHP**

HEIGHT BATS	Full Name	Brett Kennedy	
6-0	R	Date of Birth	August 4, 1994 in Pomona, New Jersey
		2021 Opening Day Age	26
WEIGHT		How Obtained	Signed as an 11th-round selection in the 2018 First-Year Player Draft
200 R	School	Fordham University (NY)	

# **ADAM KERNER** c

	HEIGHT	BATS	Full Name	Adam Joseph Kerner
	5-10		Date of Birth	July 31, 1998 in Tarzana, California
	WEIGHT 195		2021 Opening Day Age	22
		THROWS R	How Obtained	Signed an a non-drafted free agent on June 19, 2020
			School	University of San Diego (CA)

# TAYLOR KOHLWEY OF

HEIGHT	BATS L	Full Name	Taylor Scott Kohlwey
6-3		Date of Birth	July 20, 1994 in Holmen, Wisconsin
		2021 Opening Day Age	26
WEIGHT	THROWS	How Obtained	Signed as a 21st-round selection in the 2016 First-Year Player Draft
200	L	School	University of Wisconsin at La Crosse (WI)

# **BRANDON KOMAR BHP**

Full Name		Full Name	Book to the March
HEIGHT	BATS	Full Name	Brandon Joseph Komar
6-0 R		Date of Birth	May 8, 1999 in Mukwonago, Wisconsin
	THROWS R	2021 Opening Day Age	21
WEIGHT		How Obtained	Signed as a 13th-round selection in the 2019 First-Year Player Draft
195		School	Madison Area Technical College (WI)

# **NICK KUZIA RHP**

HEIGHT	BATS R	Full Name	Nicholas Edward Kuzia
6-4		Date of Birth	February 7, 1996 in Seymour, Connecticut
	THROWS R	2021 Opening Day Age	25
WEIGHT		How Obtained	Signed as a minor league free agent on June 23, 2017
190		School	University of Massachusetts-Lowell (MA)

# YERRY LANDINEZ INF

HEIGHT 6-1	BATS S	Full Name  Date of Birth	Yerry Dionaiker Landinez Ilarraza January 20, 2001 in San Felipe, Venezuela
		2021 Opening Day Age	20
WEIGHT	THROWS	How Obtained	Signed as an international free agent on July 2, 2017
170	н	School	international

# **CONNOR LEHMANN RHP**

HEIGHT BATS		Full Name	Connor Donovan Lehmann
6-6	R	Date of Birth	August 15, 1996 in New Brunswick, New Jersey
WEIGHT THROWS 205 R	2021 Opening Day Age	24	
		How Obtained	Signed as a seventh-round selection in the 2019 First-Year Player Draft
	В	School	Saint Louis University (MO)

# WALKI LEZAN RHP

HEIGHT BATS
6-0 R

WEIGHT THROWS

Full Name
Date of Birth
2021 Opening Day Age
How Obtained
School

Walki Lezan Pedro
April 24, 2002 in San Cristobal, Dominican Republic

19
Signed as an international free agent on January 8, 2020
international

## OSWALDO LINARES a

HEIGHT BATS R

WEIGHT THROWS R

Full Name
Date of Birth
2021 Opening Day Age
How Obtained
School

Oswaldo Javier Linares Medina
April 28, 2003 in Aragua, Venezuela
17
Signed as an international free agent on July 2, 2019
international

### CHRISTOPHER LINCOLN RHP

HEIGHT BATS R

WEIGHT THROWS R

Full Name
Date of Birth
2021 Opening Day Age
How Obtained
School

Christopher Rene Lincoln
January 2, 1998 in Anaheim, California
23
Signed as a fifth-round selection in the 2019 First-Year Player Draft
UC Santa Barbara (CA)

# **GRANT LITTLE OF**

HEIGHT BATS
6-0 R

WEIGHT THROWS
175 R

Full Name
Date of Birth
2021 Opening Day Age
How Obtained
School

Grant Lee Little
July 8, 1997 in Abilene, Texas
23
Signed in the Competitive Balance Round B in the 2018 First-Year Player Draft
Texas Tech University

# **CARTER LOEWEN RHP**

HEIGHT BATS R

WEIGHT THROWS R

Full Name
Date of Birth
2021 Opening Day Age
How Obtained
School

Carter Douglas Loewen

September 28, 1998 in Vancouver, British Columbia, Canada
22

Signed as an undrafted free agent on June 15, 2020

University of Hawai'i (HI)

## TAYLOR LOMACK OF

HEIGHT BATS R

WEIGHT THROWS
185 R

Full Name
Date of Birth
2021 Opening Day Age
How Obtained

School

Taylor Jefferson Lomack August 22, 1999 in Atlanta, Georgia 21 Signed as a 24th-round selection in the 2019 First-Year Player Draft Tallahassee Community College (FL)

# FRANK LOPEZ RHP

HEIGHT BATS
6-1 R

WEIGHT THROWS
170 R

Full Name
Date of Birth
2021 Opening Day Age
How Obtained
School

Frank D' Jesus Lopez De La Motta
April 23, 2001 in San Felipe, Venezuela
19
Signed as an international free agent on July 2, 2017
international

# **MINOR LEAGUERS**

## GREIBER LOPEZ RHP

HEIGHT	<b>BATS</b>
6-1	R
WEIGHT	THROWS
175	R

Full Name Date of Birth 2021 Opening Day Age How Obtained School

Greiber Alejandro Lopez Vasquez
February 23, 2000 in Caracas, Venezuela
21
Signed as an international free agent on February 15, 2020
international

## **JUSTIN LOPEZ INF**

HEIGHT	BATS
6-2	S
WEIGHT	THROWS
170	R

Full Name Date of Birth 2021 Opening Day Age How Obtained School Justin Daniel Lopez Rodriguez
May 9, 2000 in Bobare, Venezuela
20
Signed as an international free agent on July 2, 2016
international

### ALEJANDRO LUGO RHP

HEIGHT	BATS
6-0	R
WEIGHT	THROWS
165	R

Full Name Date of Birth 2021 Opening Day Age How Obtained School

Alejandro Alejandro Lugo Sosa
August 20, 2002 in Maracay, Venezuela
18
Signed as an international free agent on December 16, 2018

# JESUS LUGO RHP

<b>HEIGHT</b> 5-11	BATS R
WEIGHT	THROWS
170	R

Full Name
Date of Birth
2021 Opening Day Age
How Obtained
School

Jesus Manuel Lugo
January 27, 1998 in Santo Domingo, Dominican Republic
23
Signed as an international free agent on January 8, 2019
international

# MOISES LUGO RHP

HEIGHT	BATS
6-1	R
WEIGHT	THROWS
185	R

Full Name
Date of Birth
2021 Opening Day Age
How Obtained

Moises Lugo
January 20, 1999 in San Cristobal, Dominican Republic
22
Signed as an international free agent on March 15, 2017

# **CARLOS LUIS INF**

HEIGHT	BATS
6-2	L
WEIGHT	THROWS
160	R

Full Name
Date of Birth
2021 Opening Day Age
How Obtained
School

Carlos Andres Luis Valdez
September 4, 1999 in Tamayo, Dominican Republic
21
Signed as an international free agent on July 2, 2016
international

# ADRIAN LUNA RHP

HEIGHT	BATS
6-0	R
WEIGHT	THROWS
160	R

Full Name
Date of Birth
2021 Opening Day Age
How Obtained
School

Adrian Jesus Luna Malaver July 27, 2001 in Nueva Esparta, Venezuela 19 Signed as an international free agent on July 14, 2019 international

### **TYLER MALONE** c

HEIGHT BATS
5-11 L
WEIGHT THROWS

Full Name
Date of Birth
2021 Opening Day Age
How Obtained

School

Tyler Jacob Malone

November 4, 1997 in Roseville, California

23

Signed as a 27th-round selection in the 2019 First-Year Player Draft

Oregon State University (OR)

### ADRIAN MARTINEZ RHP

HEIGHT BATS R

WEIGHT THROWS R

Full Name
Date of Birth
2021 Opening Day Age
How Obtained
School

Adrian Misael Martinez Garcia

December 10, 1996 in Mexicali, Baja California, Mexico

24

Signed as an international free agent on March 6, 2015
international

### EDGAR MARTINEZ RHP

HEIGHT BATS R

WEIGHT THROWS R

Full Name
Date of Birth
2021 Opening Day Age
How Obtained
School

Edgar Alberto Martinez Palmero
February 26, 2001 in Havana, Cuba
20
Signed as an international free agent on July 4, 2017
international

## **ZACK MATHIS INF**

HEIGHT BATS L

WEIGHT THROWS R

Full Name
Date of Birth
2021 Opening Day Age
How Obtained
School

Zachary Logan Mathis
October 11, 1998 in Los Gatos, California
22
Signed as an undrafted free agent on June 15, 2020
Louisiana State University (LA)

## DWAYNE MATOS RHP

HEIGHT BATS R

WEIGHT THROWS R

Full Name
Date of Birth
2021 Opening Day Age
How Obtained
School

Dwayne Matos Cuevas

November 7, 2000 in Cabral, Dominican Republic

20

Signed as an international free agent on January 9, 2019

international

### SETH MAYBERRY RHP

HEIGHT BATS R

WEIGHT THROWS R

Full Name Date of Birth 2021 Opening Day Age How Obtained

School

Seth Aubry Mayberry
June 22, 2000 in Petersburg, Virginia
20
Signed as a 39th-round selection in the 2018 First-Year Player Draft
Dinwiddie High School (VA)

## KYLE MCGRATH LHP

HEIGHT BATS
6-2 L

WEIGHT THROWS
185 L

Full Name
Date of Birth
2021 Opening Day Age
How Obtained
School

Kyle Daniel McGrath July 31, 1992 in Louisville, Kentucky 28 Signed as a 36th-round selection in the 2014 First-Year Player Draft University of Louisville (KY)

# \$

## **MINOR LEAGUERS**

## **DEACON MEDDERS** RHP

	BATS	HEIGHT
D	R	6-4
2021 0		
Ho	THROWS	WEIGHT
	К	200

Full Name
Date of Birth
2021 Opening Day Age
<b>How Obtained</b>
School

Deacon Payne Medders
September 2, 1996 in Northport, Alabama
24
Signed as a 20th-round selection in the 2019 First-Year Player Draft
University of Alabama (AL)

## **BRAYAN MEDINA RHP**

HEIGHT	BATS
6-1	R
WEIGHT	THROWS
180	R

Full Name
Date of Birth
2021 Opening Day Age
<b>How Obtained</b>
School

Brayan Imanol Medina Estanga
October 6, 2002 in Bolivar, Venezuela
18
Signed as an international free agent on July 2, 2019
international

## **KELVIN MELEAN INF**

HEIGHT	BATS
6-0	R
WEIGHT	THROWS
165	R

Kelvin Oswaldo Melean Perez	
September 5, 1998 in Guatire, Venezuela	
22	
Signed as an international free agent on July 2, 2015	
international	

## MICHELL MILIANO RHP

HEIGHT	BATS
6-3	R
WEIGHT	THROWS
170	R

Full Name
Date of Birth
2021 Opening Day Age
How Obtained
School

Michell Antonio Miliano Alvarez	
December 22, 1999 in Santo Domingo, Dominican Republic	
21	
Signed as an international free agent on July 2, 2016	
international	

## FELIX MINJAREZ RHP

HEIGHT	BATS
6-3	R
WEIGHT	THROWS
210	R

Felix Antonio Minjarez
September 13, 1996 in Riverside, California
24
Signed as a non-drafted free agent on June 15, 2018
University of Padlands (CA)

## DANIEL MONTESINO OF

HEIGHT	BATS
6-0	L
WEIGHT 180	THROWS

Full Name
Date of Birth
2021 Opening Day Age
How Obtained
School

Daniel Jes	us Montesino Alvarado
February 1	12, 2004 in Guarico, Venezuela
17	
Signed as	an international free agent on January 15, 2021
internation	nal

## GABRIEL MORALES LHP

HEIGHT	BATS
6-3	L
WEIGHT	THROWS
175	L

Full Name
Date of Birth
2021 Opening Day Age
How Obtained
School

Gabriel Jose Morales Bravo
April 14, 1999 in Maracaibo, Venezuela
21
Signed as an international free agent on September 26, 2016
international

## YARIEL MORENO RHD

HEIGHT WEIGHT

BATS **THROWS** 

Full Name Date of Birth

2021 Opening Day Age **How Obtained** School

Yariel Moreno June 28, 2004 in Darien, Panama

Signed as an international free agent on Junuary 15, 2021

international

international

## GABE MOSSER RHP

HEIGHT RATS WEIGHT THROWS

**Full Name** Date of Birth 2021 Opening Day Age **How Obtained** School

Gabriel Michael Mosser June 8, 1996 in Allentown, Pennsylvania Signed as a 27th-round selection in the 2018 First-Year Player Draft Shippensburg University (PA)

### ALAN MUNDO RHP

HEIGHT BATS 6-2 WEIGHT THROWS

Full Name Date of Birth 2021 Opening Day Age How Obtained School

Alan Mundo Saenz May 27, 2000 in Chihuahua, Mexico Signed as an international free agent on July 8, 2017

## ANTHONY NUÑEZ INF

HEIGHT WEIGHT

Full Name Date of Birth 2021 Opening Day Age **How Obtained** School

Anthony Nuñez July 10, 2001 in Miami, Florida Signed as a 29th-round selection in the 2019 First-Year Player Draft Miami Springs Senior High School (FL)

## DUILIO OCHOA RHP

HEIGHT BATS 6-0 WEIGHT THROWS

Full Name Date of Birth 2021 Opening Day Age **How Obtained** School

Duilio Renan Ochoa August 2, 1998 in Culiacan, Sinaloa, Mexico Signed as an international free agent on October 4, 2016 international

### TIRSO ORNELAS OF

HEIGHT RATS 6-4 WEIGHT THROWS

Full Name Date of Birth 2021 Opening Day Age **How Obtained** School

Tiren Ahraham Ornalae March 11, 2000 in Tijuana, Baja California, Mexico Signed as an international free agent on July 2, 2016 international

## KYLE OVERSTREET a

HEIGHT BATS WEIGHT THROWS

**Full Name** Date of Birth 2021 Opening Day Age How Obtained School

William Kyle Overstreet September 4, 1993 in Birmingham, Alabama Signed as a 14th-round selection in the 2015 First-Year Player Draft University of Alabama (AL)

# \$

## **MINOR LEAGUERS**

## **CRISTIAN PACHECO INF**

HEIGHT BATS
5-9 R

WEIGHT THROWS
160 R

Full Name Date of Birth 2021 Opening Day Age How Obtained School

Cristian Leonardo Pacheco
January 2, 2002 in Coahula, Mexico

19

Signed as an international free agent on July 4, 2019
international

### LUIS PAEZ INF

HEIGHT BATS
5-10 L

WEIGHT THROWS
160 R

Full Name
Date of Birth
2021 Opening Day Age
How Obtained
School

Luis Dario Paez Segura September 3, 2000 in Santo Domingo, Dominican Republic 20 Signed as an international free agent on July 2, 2017 international

## **ENRIQUE PAGE RHP**

HEIGHT BATS R

WEIGHT THROWS R

Full Name Date of Birth 2021 Opening Day Age How Obtained School

Enrique Natanael Page De Jesus
January 7, 2001 in Villa Altagracia, Dominican Republic
20
Signed as an international free agent on August 3, 2018
international

### REINIER PARRA RHP

HEIGHT BATS R

WEIGHT THROWS 155 R

Full Name
Date of Birth
2021 Opening Day Age
How Obtained
School

Reinier Parra

May 31, 2001 in Puerto Plata, Dominican Republic

19

Signed as an international free agent on July 4, 2019
international

## MANUEL PARTIDA LHP

HEIGHT BATS L

WEIGHT THROWS L

Full Name
Date of Birth
2021 Opening Day Age
How Obtained
School

Manuel Partida Valenzuela September 25, 2000 in Tepic, Nayarit, Mexico 20 Signed as an international free agent on July 2, 2017

international

## WILLMERT PAULA INF

HEIGHT BATS
6-1 L

WEIGHT THROWS
165 R

Full Name
Date of Birth
2021 Opening Day Age
How Obtained
School

Willmert Eliezer Paula September 30, 2001 in Santo Domingo, Dominican Republic 19 Signed as an international free agent on July 2, 2018 international

## JOSHUA PAULINA RHP

HEIGHT BATS R

WEIGHT THROWS R

Full Name
Date of Birth
2021 Opening Day Age
How Obtained
School

Joshua Tyler Paulina
February 9, 2002 in Bryn Mawr, Pennsylvania
19
Signed as a non-drafted free agent on July 25, 2020
Malvern Preparatory School (PA)

## **AXCEL PERALTA OF**

HEIGHT BATS 6-4 L	Full Name	Axcel Manaces Peralta Caceres	
	L	Date of Birth	October 24, 2001 in San Cristobal, Dominican Republic
WEIGHT 190	THROWS L	2021 Opening Day Age	19
		How Obtained	Signed as an international free agent on July 2, 2018
		School	international

## **ADRIAN PEREZ INF**

HEIGHT 5-9	BATS R	Full Name Date of Birth	Adrian Perez Henriquez October 3, 2002 in Santo Domingo, Dominican Republic
WEIGHT TH		2021 Opening Day Age	18
	THROWS R	How Obtained	Signed as an international free agent on July 15, 2019
		School	international

## JAKE PEREZ INF

HEIGHT BATS 6-0 R	Full Name	Jake Perez Correa	
	Date of Birth	July 5, 2000 in San Jose, Costa Rica	
WEIGHT THROV		2021 Opening Day Age	20
	THROWS R	How Obtained	Signed an an international free agent on October 14, 2020
		School	international

## RAMON PEREZ LHP

HEIGHT BATS 6-0 L	Full Name	Ramon Ernesto Perez Favier	
	Date of Birth	July 2, 1999 in Baracoa, Cuba	
WEIGHT THROWS 195 L	2021 Opening Day Age	21	
	THROWS	How Obtained	Signed as an international free agent on December 19, 2016
	L	School	international

## ROBBIE PODORSKY OF

HEIGHT E	BATS	Full Name	Robbie Aaron Podorsky
	R	Date of Birth	January 27, 1995 in Baton Rouge, Louisiana
WEIGHT 170	THROWS R	2021 Opening Day Age	26
		How Obtained	Signed as a 25th-round selection in the 2017 First-Year Player Draft
		School	McNeese State University (LA)

## MATIAS POLANCO c

<b>HEIGHT</b> 5-11	BATS L	Full Name Date of Birth	Matias Jose Polanco September 18, 2000 in Barcelona, Venezuela
	THROWS R	2021 Opening Day Age	20
WEIGHT		How Obtained	Signed as an international free agent on July 2, 2017
175		School	international

## JOSE QUEZADA RHP

HEIGHT	HEIGHT BATS 5-9 R	Full Name	Jose Antonio Quezada
7		Date of Birth	September 7, 1995 in Chihuahua, Mexico
		2021 Opening Day Age	25
WEIGHT	THROWS R	How Obtained	Signed as a 10th-round selection in the 2018 First-Year Player Draft
175		School	Texas Tech University (TX)

# \$

## **MINOR LEAGUERS**

## HAZAHEL QUIJADA LHP

HEIGHT 6-2	BATS L	Full Name Date of Birth	Hazahel Soto Quijada September 18, 1997 in Redlands, California
		2021 Opening Day Age	23
WEIGHT	THROWS	How Obtained	Signed as a 17th-round selection in the 2018 First-Year Player Draft
185	L	School	UC Riverside (CA)

## **ALISON QUINTERO** c

HEIGHT	BATS R	Full Name	Alison Enrique Quintero
5-11		Date of Birth	April 24, 2000 in Valencia, Venezuela
		2021 Opening Day Age	20
WEIGHT	THROWS R	How Obtained	Signed as an international free agent on July 2, 2016
175		School	international

## **ALEX RAMIREZ** c

HEIGHT	BATS R	Full Name	Alex Gabriel Ramirez Briceno
5-9		Date of Birth	January 16, 2002 in Ciudad Ojeda, Venezuela
	THROWS R	2021 Opening Day Age	19
WEIGHT 170		How Obtained	Signed as an international free agent on July 2, 2018
		School	international

## **IGNACIO RAMOS INF**

HEIGHT	BATS R	Full Name	Ignacio Emmanuel Ramos Valdez
6-2		Date of Birth	January 18, 2003 in San Cristobal, Dominican Republic
	THROWS R	2021 Opening Day Age	18
WEIGHT 175		How Obtained	Signed as an international free agent on July 2, 2019
		School	international

## **BODI RASCON LHP**

	HEIGHT 6-5	BATS L	Full Name	Bodi Williams Rascon
			Date of Birth	February 3, 2001 in El Paso, Texas
	WEIGHT 205	THROWS L	2021 Opening Day Age	20
			How Obtained	Signed as a 14th-round selection in the 2019 First-Year Player Draft
			School	Decatur High School (TX)

## JOSE REYES RHP

	HEIGHT 6-3	BATS R	Full Name	Jose Luis Reyes Gil
			Date of Birth	August 20, 2002 in Mexicali, Mexico
	WEIGHT 190	THROWS R	2021 Opening Day Age	18
			How Obtained	Signed as an international free agent on September 10, 2020
			School	International

## RIPKEN REYES INF

HEIGHT	BATS	Full Name	Ripken Matthew George Reyes
5-10	S	Date of Birth	April 1, 1997 in Bremerton, Washington
	THROWS R	2021 Opening Day Age	23
WEIGHT		How Obtained	Signed as a 30th-round selection in the 2019 First-Year Player Draft
180		School	University of San Diego (CA)

## JASON REYNOLDS RHP

HEIGHT BATS
6-3 R

WEIGHT THROWS

Full Name Date of Birth 2021 Opening Day Age How Obtained

School

Jason Patrick Reynolds
September 25, 1998 in Voorhees, New Jersey
22
Signed as a 32nd-round selection in the 2019 First-Year Player Draft
Lehigh University (PA)

### BRADGLEY RODRIGUEZ RHP

HEIGHT BATS R

WEIGHT THROWS R

Full Name
Date of Birth
2021 Opening Day Age
How Obtained
School

Bradgley Eduardo Rodriguez

November 16, 2003 in Miranda, Venezuela

17

Signed as an international free agent on January 15, 2021

international

### CARLOS RODRIGUEZ c

HEIGHT S

WEIGHT THROWS
155 R

Full Name
Date of Birth
2021 Opening Day Age
How Obtained
School

Carlos Eduardo Rodriguez Betancourt
May 12, 2003 in Sucre, Venezuela
17
Signed as an international free agent on July 2, 2019
international

### EMMANUEL RODRIGUEZ OF

HEIGHT BATS R

WEIGHT THROWS R

Full Name Date of Birth 2021 Opening Day Age How Obtained School Emmanuel Rodriguez Garcia
November 17, 2001 in Santo Domingo, Dominican Republic
19
Signed as an international free agent on July 2, 2018
international

## YORMAN RODRIGUEZ c

HEIGHT BATS R

WEIGHT THROWS R

Full Name
Date of Birth
2021 Opening Day Age
How Obtained
School

Yorman Agustin Rodriguez Gonzalez
July 23, 1997 in Aragua, Venezuela
23

Selected from TOR in the first round of the Triple-A phase of the Rule 5 Draft on December 10, 2020 international

## **EDWIN ROJAS** OF

HEIGHT BATS R

WEIGHT THROWS R

Full Name
Date of Birth
2021 Opening Day Age
How Obtained
School

Edwin Romas Rojas Bolivar

November 12, 2001 in Maturin, Venezuela

19

Signed as an international free agent on July 2, 2018

international

## JORGE ROMERO RHP

 Full Name
Date of Birth
2021 Opening Day Age
How Obtained
School

Jorge Humberto Romero Valdez September 9, 2000 in Tijuana, Baja California, Mexico 20 Signed as an international free agent on July 5, 2019 international

# \$

## **MINOR LEAGUERS**

### MIGUEL RONDON RHP

HEIGHT BATS
5-11 R

WEIGHT THROWS
150 R

Full Name
Date of Birth
2021 Opening Day Age
How Obtained
School

Miguel Elias Rondon Caro
January 26, 2001 in Maracay, Venezuela
20
Signed as an international free agent on July 2, 2017

### RODRIGO ROSARIO RHP

HEIGHT BATS R

WEIGHT THROWS R

Full Name
Date of Birth
2021 Opening Day Age
How Obtained
School

Rodrigo Ryan Rosario Hidalgo December 10, 1998 in Higuey, Dominican Republic 22 Signed as an international free agent on July 16, 2018 International

### **AGUSTIN RUIZ OF**

HEIGHT BATS L

WEIGHT THROWS
175 R

Full Name
Date of Birth
2021 Opening Day Age
How Obtained
School

Agustin Ruiz Aguilar

September 23, 1999 in Villahermosa, Mexico

21

Signed as an international free agent on July 3, 2016
international

### **ESTEURY RUIZ INF**

HEIGHT BATS R

WEIGHT THROWS R

Full Name
Date of Birth
2021 Opening Day Age
How Obtained
School

Esteury Ruiz Reyes February 15, 1999 in Azua, Dominican Republic 22 Acquired from KC with Travis Wood & Matt Strahm for Trevor Cahill, Brandon Maurer & Ryan Buchter on 7/24/17 international

## BEN RUTA OF

HEIGHT BATS
6-2 L

WEIGHT THROWS
190 R

Full Name
Date of Birth
2021 Opening Day Age
How Obtained

Ben Ruta
June 8, 1994 in West Windsor, New Jersey
26
Selected from NYY in the second round of the Triple-A phase of the Rule 5 Draft on Dec 10, 2020
Wagner College (NY)

## ERIK SABROWSKI LHP

HEIGHT BATS R

WEIGHT THROWS L

Full Name
Date of Birth
2021 Opening Day Age
How Obtained
School

Erik Wayne Thomas Sabrowski October 31, 1997 in Alberta, Canada 23 Signed as a 14th-round selection in the 2018 First-Year Player Draft Cloud County CC (KS)

## ZAYED SALINAS OF

HEIGHT BATS R

WEIGHT THROWS L

Full Name
Date of Birth
2021 Opening Day Age
How Obtained
School

Ruben Zayed Salinas Hernandez January 13, 2003 in Guerrero Negro, Baja California, Mexico 18 Signed an an international free agent on November 15, 2019 International

## **JOSE SANABRIA INF**

HEIGHT	BATS	Full Name	Jose Armando Sanabria Romero	
5-10	R	Date of Birth	October 30, 2002 in La Victoria, Aragua, Venezuela	
		2021 Opening Day Age	18	
WEIGHT	THROWS	How Obtained	Signed as an international free agent on November 2, 2019	
150	R	School	international	

## FERNANDO SANCHEZ LHP

HEIGHT	BATS L	Full Name	Fernando Jose Sanchez Navarro
6-0		Date of Birth	September 13, 2000 in Ciudad Obregon, Sonora, Mexico
WEIGHT 198	THROWS L	2021 Opening Day Age	20
		How Obtained	Signed as a minor league free agent on March 29, 2019
		School	international

## **HUGO SANCHEZ INF**

	HEIGHT	BATS	Full Name	Hugo Sanchez Valdivia
	6-0	L	Date of Birth	November 16, 2002 in Guadalajara, Mexico
	WEIGHT TH		2021 Opening Day Age	18
		THROWS R	How Obtained	Signed as an international free agent on July 3, 2019
			School	international

## FRED SCHLICHTHOLZ LHP

HEIGHT	BATS	Full Name	Fred C. Schlichtholz
6-3	R	Date of Birth	September 18, 1995 in Chula Vista, CA
		2021 Opening Day Age	25
WEIGHT	THROWS	How Obtained	Signed as a 13th-round selection in the 2017 First-Year Player Draft
215	L	School	Fraction State (CA)

## JESSE SCHOLTENS RHP

HEIGHT	BATS	Full Name	Jesse Martin Scholtens
6-4	R	Date of Birth	April 6, 1994 in Fairfield, California
		2021 Opening Day Age	26
WEIGHT	THROWS	How Obtained	Signed as a ninth-round selection in the 2016 First-Year Player Draft
235	R	School	Wright State University (OH)

## **CHANDLER SEAGLE** c

HEIGHT	BATS	Full Name	Chandler Mackenzie Seagle
6-0	R	Date of Birth	May 23, 1996 in New Bern, North Carolina
		2021 Opening Day Age	24
WEIGHT	THROWS	How Obtained	Signed as a 30th-round selection in the 2017 First-Year Player Draft
190	R	School	Appalachian State (NC)

## **ETHAN SKENDER INF**

HEIGHT	BATS	Full Name	Ethan Michael Skender
5-11		Date of Birth	December 22, 1996 in Peoria, Illinois
		2021 Opening Day Age	24
WEIGHT	THROWS	How Obtained	Signed as a 28th-round selection in the 2016 First-Year Player Draft
175	75 R	School	State College of Florida (FL)

# S

## **MINOR LEAGUERS**

## **AUSTIN SMITH RHP**

HEIGHT 6-4	<b>BATS</b> R	Full Name Date of Birth	Austin Nathaniel Smith July 9, 1996 in Boynton Beach, Florida
		2021 Opening Day Age	24
WEIGHT	THROWS	How Obtained	Signed as a second-round selection in the 2015 First-Year Player Draft
220	R	School	Park Vista High School (FL)

## ANGEL SOLARTE OF

HEIGHT	BATS	Full Name	Angel David Solarte Ramirez
5-11	R	Date of Birth	March 29, 2001 in Zulia, Venezuela
		2021 Opening Day Age	19
WEIGHT	THROWS	How Obtained	Signed as an international free agent on July 2, 2017
155	R	School	international

## **LEE SOLOMON INF**

HEIGHT	BATS	Full Name	Lee Solomon
5-10	R	Date of Birth	August 6, 1996 in Columbus, Ohio
		2021 Opening Day Age	24
WEIGHT	THROWS	How Obtained	Signed as a 25th-round selection in the 2018 First-Year Player Draft
195	R	School	Linscomh University (TN)

## JACK STRONACH OF

HEIGHT	DATE	Full Name	Jack Charles Stronach
6-3	L	Date of Birth	August 2, 1997 in Chicago, Illinois
		2021 Opening Day Age	23
WEIGHT	BATS L THROWS R	How Obtained	Signed as a 21st-round selection in the 2019 First-Year Player Draft
200	R	School	UC Los Angeles (CA)

## MICHAEL SUAREZ INF

HEIGHT	BATS	Full Name	Michael Oscar Suarez
6-2	L	Date of Birth	May 21, 2000 in Miami, Florida
		2021 Opening Day Age	20
WEIGHT	THROWS	How Obtained	Signed as a 38th-round selection in the 2018 First-Year Player Draft
200	L	School	Miami Sunset High School (FL)

## **WEN-HUA SUNG RHP**

HEIGHT	BATS	Full Name	Wen-Hua Sung
6-1	R	Date of Birth	September 2, 1996 in Taitung, Taiwan
		2021 Opening Day Age	24
WEIGHT	THROWS	How Obtained	Signed as an international free agent on July 3, 2016
198	R	School	international

## JACK SUWINSKI OF

HEIGHT	BATS	Full Name	Jack William Suwinski
6-2	L	Date of Birth	July 29, 1998 in Chicago, Illinois
		2021 Opening Day Age	22
WEIGHT	THROWS	How Obtained	Signed as a 15th-round selection in the 2016 First-Year Player Draft
195	L	School	Taft High School (IL)

## **EVAN SWEETING RHP**

HEIGHT 6-1	BATS R	
WEIGHT 185	THROWS R	

Full Name	Evan William Sweeting
Date of Birth	October 4, 2001 in New Providence, Bahamas
2021 Opening Day Age	19
How Obtained	Signed as an international free agent on January 20, 2021
School	international

## RAINIER TAVERAS RHP

<b>HEIGHT</b> 5-11	BATS R
WEIGHT	THROWS
175	R

Full Name
Date of Birth
2021 Opening Day Age
<b>How Obtained</b>
School

Rainier Onasis Taveras Medina
May 14, 2001 in Santiago, Dominican Republic
19
Signed as an international free agent on October 31, 2019
international

## LEVI THOMAS RHP

<b>HEIGHT</b> 5-11	BATS R
WEIGHT	THROWS
210	R

Full Name
Date of Birth
2021 Opening Day Age
How Obtained
School

Ī	David Levi Thomas
	June 29, 1998 in Birmingham, Alabama
	22
	Signed as a fourth-round selection in the 2020 First-Year Player Draft
	Troy University (AL)

## **NICHOLAS THWAITS RHP**

HEIGHT	BATS
6-2	R
WEIGHT	THROWS
195	R

Full Name
Date of Birth
2021 Opening Day Age
How Obtained
School

Nicholas William Thwaits
June 27, 1999 in Sacramento, California
21
Signed as a 15th-round selection in the 2018 First-Year Player Draft
Fort Recovery High School (OH)

## **BRYAN TORRES INF**

HEIGHT	BATS
5-9	R
WEIGHT	THROWS
165	R

Full Name
Date of Birth
2021 Opening Day Age
How Obtained
School

Bryan David Torres
December 11, 1999 in Maracay, Venezuela
21
Signed as an international free agent on July 2, 2016
international

## **WILFREDO TOVAR** c

HEIGHT	<b>BATS</b>	
6-0	R	
WEIGHT	THROWS	
174	R	

Full Name
Date of Birth
2021 Opening Day Age
How Obtained
School

Wilfredo Jose Miguel Tovar Flores	
November 13, 2001 in Barcelona, Venezuela	
19	
Signed as an international free agent on July 2, 2016	
international	

## **CODY TYLER LHP**

HEIGHT	BATS
6-0	L
WEIGHT	THROWS
180	L

Full Name
Date of Birth
2021 Opening Day Age
How Obtained
School

	Cody Tyler
	October 26, 1994 in Dallas, Texas
е	26
	Signed as a 32nd-round selection in the 2018 First-Year Player Draft
	Wichita State (KS)

# \$

## **MINOR LEAGUERS**

## SAMUEL VALLEJO OF

HEIGHT 6-0	BATS R	Full Name Date of Birth	Samuel Vallejo Cabrera June 17, 2003 in San Cristobal, Dominican Republic
	THROWS R	2021 Opening Day Age	17
WEIGHT		How Obtained	Signed as an international free agent on July 4, 2019
160		School	international

## FRANKLIN VAN GURP RHP

HEIGHT	BATS	Full Name	Franklin Percy Van Gurp
6-1	R	Date of Birth	October 26, 1995 in Philipsburg, Saint Maarten
	THROWS R	2021 Opening Day Age	25
WEIGHT		How Obtained	Acquired from SF in exchange for Alex Dickerson on June 10, 2019
215		School	Florida International University (FL)

## **ALEXUAN VEGA LHP**

HEIGHT	BATS	Full Name	Alexuan Jamel Vega Baez
6-2	L	Date of Birth	June 22, 1999 in Mayaguez, Puerto Rico
		2021 Opening Day Age	21
WEIGHT	THROWS	How Obtained	Signed as a sixth-round selection in the 2018 First-Year Player Draft
160	L	School	Leonides Morales Bodriquez High School (PB)

## NOEL VELA LHP

HEIGHT 6-1	BATS L	Full Name Date of Birth	Noel Vela December 21, 1998 in Mission, Texas
	THROWS L	2021 Opening Day Age	22
WEIGHT		How Obtained	Signed as a 28th-round selection in the 2017 First-Year Player Draft
165		School	Veterans Memorial High School (TX)

## JOSE VELEZ OF

HEIGHT	BATS R	Full Name	Jose Miguel Velez Jimenez
5-11		Date of Birth	October 21, 2001 in Santo Domingo, Dominican Republic
	THROWS	2021 Opening Day Age	19
WEIGHT		How Obtained	Signed as an international free agent on July 2, 2018
170	R	School	international

## CARLOS VERGARA OF

HEIGHT 6-3	BATS R	Full Name	Carlos Lenyn Vergara Pereira			
		Date of Birth	January 7, 2002 in Trujillo, Venezuela			
WEIGHT 170	THROWS R	2021 Opening Day Age	19			
		How Obtained	Signed as an international free agent on July 2, 2018			
		School	international			

## **HEBER VILLALOBOS** c

	<b>HEIGHT</b> 5-11	BATS R	Full Name	Heber Jibran Villalobos Castaneda		
			Date of Birth	September 24, 2003 in Baja California, Mexico		
ı	WEIGHT 190	THROWS R	2021 Opening Day Age	17		
			How Obtained	Signed as an international free agent on Januray 15, 2021		
			School	international		

### GILBERTO VIZCARRA

HEIGHT WEIGHT

BATS THROWS

Full Name Date of Birth

2021 Opening Day Age How Obtained School

Gilberto Vizcarra Leon March 1, 1999 in Baja California, Mexico Signed as an international free agent on October 26, 2016

### MATTHEW WALDRON RHP

HEIGHT WEIGHT

BATS THROWS

Date of Birth 2021 Opening Day Age **How Obtained** School

Matthew Lawrence Waldron September 26, 1997 in Omaha, Nebraska Acquired from Cleveland as the PTBNL on November 9, 2020 University of Nebraska (NE)

### CHASE WALTER RHP

HEIGHT WEIGHT

THROWS

**Full Name** Date of Birth 2021 Opening Day Age **How Obtained** School

Chase Walter July 26, 1998 in Peachtree City, Georgia Signed as a non-drafted free agent on June 14, 2020 Western Carolina University (GA)

## SAM WILLIAMS LHP

HEIGHT WEIGHT

BATS THROWS

Full Name 2021 Opening Day Age How Obtained

Samuel Donald Williams June 26, 1996 in Canton, Ohio Signed as a non-drafted free agent on June 12, 2019 Northern Kentucky University (KY)

### DWANYA WILLIAMS-SUTTON OF

HEIGHT WEIGHT

BATS THROWS

Full Name Date of Birth 2021 Opening Day Age How Obtained School

Dwanya Malik-Lesean Williams-Sutton July 10, 1997 in Wilson, North Carolina Signed as a fifth-round selection in the 2018 First-Year Player Draft East Carolina University (NC)

## SAMUEL ZAVALA OF

HEIGHT WEIGHT

THROWS

Full Name Date of Birth 2021 Opening Day Age **How Obtained** School

Samuel Elias Zavala Brito July 15, 2004 in Miranda, Venezuela Signed as an international free agent on January 15, 2021 international

### JAVIER ZENIZO RHP

HEIGHT WEIGHT

BATS THROWS

Full Name Date of Birth 2021 Opening Day Age **How Obtained** School

Javier Zenizo January 13, 2003 in Mexicali, Mexico Signed as an international free agent on January 2, 2020 international



## **BRAD ZUNICA INF**

HEIGHT	BATS L	Full Name	Bradley Lawrence Zunica	
6-6		Date of Birth	October 21, 1995 in Harvey, Illinois	
	THROWS R	2021 Opening Day Age	25	
WEIGHT 256		How Obtained	Signed as a 15th-round selection in the 2015 First-Year Player Draft	
		R	R	School



#### PETCO PARK GROUND RULES

#### **DUGOUT AND PHOTOGRAPHER AREAS**

 Ball enters warning track adjacent to either side of the dugout seats: In Play.

#### **OUTFIELD**

#### Left Field

- Ball in flight striking fair side of the Western Metal Supply Building, including yellow side of metal facing attached to the corner of the building: Home Run.
- Ball in flight striking foul side of the Western Metal Supply Building, including non-yellow side of metal facing attached to the corner of the building: Foul Ball.
- Fair bounding ball bouncing into the seating area of the fair side of the Western Metal Supply Building and back onto the playing field: Out of Play.
- Ball in flight striking recessed batter's eye in left-center field: Home Run.

#### **Right Field**

- Ball striking the top of the right field videoboard wall (including both the padding and concrete portions on the top of the wall), regardless of whether it continues into the stands, stays on the top of the wall or rebounds onto the playing field:
  - · Batted ball in flight: Home Run.
  - Batted bounding ball or thrown ball: Out of Play.
- Ball in flight striking metal safety railing at the Right Field Porch and rebounding onto the playing field: In Play.
- Ball in flight striking the top of the metal safety railing at the Right Field Porch and bounding into the stands: Home Run.
- Ball in flight striking to the left of the vertical yellow line of the metal safety railing at the Right Field Porch above padding: Home Run.
- Ball in flight striking on or to the right of the vertical yellow line of the metal safety railing at the Right Field Porch at a point above the padding and bounding over the padding: Home Run.
- Ball in flight striking plexiglass partition above yellow line of the metal safety railing at the Right Field Porch: Home Run.
- Bounding ball striking plexiglass partition above yellow line of the metal safety railing at the Right Field Porch: Two Bases.





#### **PETCO PARK INFORMATION**

#### PETCO PARK ADDRESS

19 Tony Gwynn Drive. San Diego, CA 92101

The Padres announced the address during post-game ceremonies honoring "Mr. Padre," Tony Gwynn, following the last game of his 20-year playing career on October 7, 2001. The frontage road between Park Blvd. and Seventh Avenue was officially renamed Tony Gwynn Drive on March 11, 2004.

#### **OFFICE ADDRESS**

100 Park Blvd. San Diego, CA 92101

#### **OWNERSHIP**

Owned 70 percent by the City of San Diego and 30 percent by the San Diego Padres for 30 years (through 2034), and 100 percent by the City thereafter.

#### **BALLPARK OPERATOR**

San Diego Padres Baseball Club, under a Joint Use and Management Agreement (JUMA) with the City of San Diego.

#### **NAMING RIGHTS SPONSOR**

Petco Animal Supplies, Inc., San Diego, CA.

#### **CAPACITY**

40,019 fixed seats, plus ADA accessible seating, ticking for numerous group/social spaces, and additional "Park Passes" that provide access to standing room locations throughout the ballbark and lawn seating in the Park at the Park.

#### SECURITY

Prior to the 2015 season, as part of a Major League Baseball initiative to strengthen and standardize security practices across the League, CEIA walk-through metal detectors were installed at all Petco Park entry gates and access points. In addition to pre-existing bag checks prior to entry, all guests must now be screened prior to entering the ballpark, with no exceptions.

In August of 2020, Petco Park received the SAFETY Act designation by the U.S. Department of Homeland Security. The SAFETY Act serves as one of the highest levels of accreditation offered and promotes the development and deployment of effective anti-terrorism measures.

#### **PLAYING SURFACE**

Latitude 36 Bermudagrass

#### **FIELD DIMENSIONS**

Prior to the 2013 season, the Padres altered the dimensions of Petco Park. From the right field porch to the right center gap, the wall was moved in 11 feet, and at the deepest point in left center field, the fence was moved in from 402 feet to 390 feet. After the 2014 season, the club improved the left field seating area and in doing so, brought in the left field and left center field wall four feet.

Left-Field Foul Line: 336 feet

Left-Center: 386 feet

Left-Center Wall Pad: 343 feet Straightaway Center Field: 396 feet

Right-Center: 391 feet

Right-Field Foul Line: 322 feet

#### **OUTFIELD FENCES**

Five feet tall from the Down the Line Suite presented by AMR in the corner of the Western Metal Supply Co. Building to the left field wall. Seven feet tall from the left-field wall to the door that leads to the Padres bullpen at which point it increases to eight feet tall to the right side of the batter's eye. Prior to the 2016 season, the wall in front of the Toyota Beach and the Craft Pier presented by Ballast Point was reduced from seven feet, ten inches tall to five feet, two inches tall. At the right field wall, it goes back to eight feet tall for the 140-foot length of the wall and LED display. The fence tapers down to seven feet, six inches tall along the side of the trapezoid that forms the Home Run Porch in right field. It remains at seven feet, six inches tall along the front of the Home Run Porch, and tapers back up to 10 feet tall along the side of the trapezoid that connects to the right field foul pole (the length of the fence that forms the Home Run Porch is 15 feet, 9 inches along the side nearest to center field, 25 feet, 3 inches along the front of the Home Run Porch at the first row of seats, and 15 feet, 9 inches along the side that connects to the right field foul pole).

#### LIGHTING

Petco Park took another major step toward energy efficiency and sustainability prior to the 2016 season, with the installation of Musco's SportsCluster® LED™ system, in partnership with Cisterra Development. The Padres became the first team in the National League to install LED lighting. With specially designed optics, the new system cuts glare both inside and outside the ballpark, enhances television broadcasts and provides a stage-like atmosphere for spectators. Petco Park is now 100 percent LED.

The park features ten "racks," encompassing 460 light fixtures, all with 1,200-watt bulbs, except for 110, 130-watt housekeeping bulbs. The tallest light standards, which are in a vertical configuration, are atop the First Base and Third Base Towers – 205 feet above the playing field. Other light standards, in a conventional horizontal configuration, are 190 feet above the field.

#### SIGHT LINES

Designed to provide the best and closest views of the game in Major League Baseball, re-directed seating angles maximize sight lines for baseball and comfort...all seats down the lines are angled toward home plate, to maximize views of the field from every seat...the top two decks are built on extended, 56-foot cantilevers to bring all seats lower and closer to the field

#### SEAT SPECIFICATIONS

Prior to the 2016 season, 222 new seats manufactured by American Seating were installed in the Lexus Home Plate Club. Fixed seats elsewhere around the ballpark are manufactured by Hussey Seating and measure 19, 20 or 21 inches in width, depending on location. All seats are Pacific Blue in color.

#### #SDinHD

Prior to the 2018 season, a second HD video board was added in upper right field. Manufactured by Daktronics, the new 55.2' by 31.2' (1722.24 sq. ft.) video board uses 13mm HD product that boasts a max 11,000 nits, allowing for optimal viewing during bright sunny days. The second video board allows for mirroring of the main board in left field for replays, features and crowd shots, as well as independent operation and unique content. Prior to the 2016 season, a new LED ribbon board (3.5-feet tall by 70-feet wide) manufactured by Daktronics was installed along the fascia of the top level of The Pier in right-center field. Prior to the 2015 season, the Padres installed a state-of-the-art high-definition video board The board measures 61.2-feet tall by 123.6-feet wide, covering 7,564.32 square feet, the third-largest in Major League Baseball and the largest in the National League (Safeco Field, 56.7' x 201.5' - 11,425 sq. ft. and Kauffman Stadium, 105' x 84' - 8,820 sq. ft.).

The video board itself, provided by Daktronics, is nearly five times the size of the previous video screen (30-feet tall by 53-feet wide; 1,590 square feet), which was in place since 2004 when Petco Park opened. The entire board can be run full-screen to show live action or video replays, or it can be split into sections for statistical information, graphics and animations. The video board's resolution is 1224x2472, with 3,025,728 total pixels. New LED ribbon boards accompanied the new video board spanning nearly 750 feet along the first and third base lines on the Terrace Level (3.6-feet tall), as well as on the left field grandstand fascia (7.5 feet tall by 130-feet wide). Sony also provided a state-of-the-art HD control room, including in-house production, broadcast and entertainment systems.

#### **GALLAGHER SQUARE VIDEO BOARD**

Upgraded in 2014, the video board on the back of the Batter's Eye, facing Gallagher Square (formerly Park at the Park), is 17-feet high by 29-feet wide.

#### RIGHT FIELD LED RIBBON BOARD

In 2013, new LED ribbon boards were added to right field. Upper right field board measures 6-feet high by 192-ft. wide and the right field wall board measures 7-feet high by 104-feet wide. Both boards were provided by Daktronics.

#### **AUDIO SYSTEM**

Prior to the start of the 2014 season, Daktronics installed several new distributed loudspeakers in numerous locations, replaced speakers in other areas of the park as well as completely retuned the entire sound system to provide a base level of uniform system operations. All systems are tied together using the latest state-of-the-art Digital Signal Processing Systems.

#### **CONCOURSE FLOORING**

Between 2014 and 2015, approximately 255,000 square feet of concourse flooring was replaced with decorative waterproof, flake flooring system manufactured by Neogard and installed locally by KTM Coating.

#### **DUGOUTS**

The Padres dugout is located on the first-base side and is 57 feet long by 14 feet wide. The visitor dugout, on the third-base side, is 46 feet long by 14 feet wide. Both dugouts have steps that lead to the field for half their length and have a rail on the other half

#### PROTECTIVE NETTING

The Padres extended the protective netting prior to the 2018 season, separating spectators behind home plate and down the foul lines from the field of play. The netting, manufactured by Promats® Athletics, features the latest technology to minimize the appearance of the net and provide an optimal viewing experience, while maintaining high safety standards. In 2020, the netting was heightened behind the backstop and over both dugouts to 29-feet before tapering down along the foul lines. The end points will remain the same at Section 116 in left field and Section 115 in right field, which surpasses the existing guidelines issued by Major League Baseball.


#### **BULLPENS**

The Padres bullpen in left field is 87' 8" long by 27' 8" wide, and elevated 3' 6" above field level. The visitors' bullpen was relocated from the field before the 2013 season, and it is now tiered behind the home bullpen, elevated another 3' 6". It is 80' 11" long and 27' wide. The visiting team pitches east to west, while the home team pitches west to east. Each bullpen has a separate entrance to the playing field.

#### **BATTER'S EYE**

Background for batters in center field is painted Pacific Blue, except for the side facing Gallagher Square, which is covered with green ivy. The structure houses an equipment





storage room on the Field Level and "The Batter's Eye Porch," a pre- and post-game and special event area 30 feet high by 80 feet long in Gallagher Square. Above this is a security command post and a 10-foot rotational sign that provides a solid background when batters are at home plate and offsets rotating panels between innings.

#### **RETIRED NUMBERS**

Prior to the 2016 season, the Padres retired numbers were relocated from the top of the batter's eye to a more prominent location inside Home Plate Plaza, where fans can see them up close and take photos with them. In addition, retired numbers are now positioned on the upper deck façade behind home plate, above the Jerry Coleman Broadcast Center and adjacent press box. The numbers – Steve Garvey's No. 6, Tony Gwynn's No. 19, Dave Winfield's No. 31, Randy Jones' No. 35, Trevor Hoffman's No. 51 and Jackie Robinson's No. 42, which was retired throughout Major League Baseball in 1997 – are flanked by the players' first and last name in white in a ring of honor around the upper deck.

#### **PADRES HALL OF FAME**

The Padres Hall of Fame, presented by Sony and which showcases the history of the Padres and baseball in San Diego, opened at Petco Park on July 1, 2016. Located on K St. just inside the Gaslamp Gate, it features a five-panel media wall, an 80-foot-long, in-depth timeline, a state-of-the-art 4K interactive theater, and historical memorabilia throughout. The centerpiece of the space is 13 two-sided illuminated panels dedicated to each current member of the Padres Hall of Fame. The panels depict imagery of these legendary Padres, while telling the story of their career highlights and personal achievements.

#### **TEAM CLUBHOUSE FACILITIES**

Clubhouses are located on the Field Level, with direct access to the dugouts and service corridor. The home clubhouse is

approximately 16,500 square ft, including a 3,560 square foot locker room with 40 cubicles (four ft. wide), configured in a circle. The home clubhouse includes a 240 square ft. video coaching area located near the home (first base) dugout, with access from inside and outside the clubhouse. Other facilities include a 7,580 square ft. fully-equipped weight and exercise room, dry sauna, hydrotherapy room, player lounge and kitchen, manager's office, coaches locker room, rehab room, medical facilities, offices, laundry, media interview room and storage.

The visitors clubhouse is approximately 8,990 square ft., including a 2,140 square ft. locker room with 40 cubicles, training room, manager's office, coaches locker room, weight and exercise room, player lounge and kitchen, laundry and storage.

Internal batting and pitching tunnels (two for the home team, one for the visiting team) are located on the Service Level with access to the clubhouses and are fully-equipped, including cameras for video recording. Tunnels are sized to accommodate two batters and/or two pitchers. Views to the home batting tunnel are available from the Lexus Home Plate Club through one-way glass so club patrons can observe players at work. Additional facilities include an auxiliary locker room (approximately 2,040 square ft.), with an operable partition, the umpires' locker room (approximately 910 square ft.), a home team family waiting room, a visiting team family waiting room and a greenroom/VIP dressing room.

#### **SEATING DECKS**

Petco Park has three main seating decks: Field Level, Terrace Level and Upper Deck.

#### **GALLAGHER SQUARE**

Gallagher Square, formerly known as the Park at the Park, features a landscaped park of 2.8 acres beyond the outfield fence, including a video board on the back of the Batter's Eye, Picnic Hill (gently sloped area for lawn seating with views

of the game and video board), "tot lot" play area, children's baseball diamond and portable concessions.

Petco Park is the 1st Major League ballpark since Forbes Field in Pittsburgh (closed in 1970) to have a park adjacent to the outfield. Gallagher Square is a ticketed area and vital part of the baseball experience on game days, including admission to conveniences and amenities of the seating bowl with a Park Pass during ticketed events. It functions as a special events venue when there is no game and daily as a neighborhood park.

#### **WESTERN METAL SUPPLY CO. BUILDING**

The historic brick warehouse that housed the Western Metal Supply Company, which dates to 1909 and has ties to the Old West, was renovated and incorporated into the ballpark, with the left-field foul pole attached to its southeastern corner. The building holds the Padres '47 Brand Team Store on the first floor, 12 party suites (available on an individual game basis) on the second and third floors, a restaurant with terrace dining on the fourth floor, and another restaurant and group space on the rooftop, 80 feet above field level.

#### WI-FI

Introduced in 2012, the Padres provide wireless internet access to fans at Petco Park in partnership with Verizon.

## THE GALLAGHER CHAIRMAN'S CLUB & CUTWATER CORONADO CLUB

The Padres debuted the latest premium seating options prior to the 2020 season in the Gallagher Chairman's Club and the Cutwater Coronado Club. The Gallagher Chairman's Club is located next to the Padres Ownership suite and allows fans to watch the game from one of the best views behind home plate at the ballpark while enjoying all-inclusive premium food and beverage. The Coronado Club offers stunning views of Coronado Island and the iconic Coronado Bridge from the comfort of a private open-air club while enjoying complimentary food and non-alcoholic beverages. Guests also have a dedicated seat to watch the game from their own luxury loge box.

#### SYCUAN STAGE AT GALLAGHER SQUARE

In March of 2019, the Padres unveiled the latest addition to Petco Park with the debut of the Sycuan Stage at Gallagher Square. As the premier concert venue in America's Finest City, the Sycuan Stage will host a minimum of eight national touring acts per year in partnership with Live Nation. The venue is the first amongst Major League ballparks to offer a unique outdoor setting inside of a downtown ballpark. The stage also has a state-of-the-art roof system with the capability to withstand more than 90,000 pounds of production and measures 64' x 28' x 5', allowing for a fully customizable space depending on artist requests.

#### TOYOTA BEACH AND CRAFT PIER

In 2016, the Padres unveiled a two-level social space in right-center field inspired by San Diego's beach lifestyle, featuring

pilings and decking constructed from environmentally friendly recycled composite wood. The lower level, the Sun Diego Beach, is utilized as a group space, and the upper level, The Craft Pier presented by Ballast Point, is a multi-use area. In total, the space accommodates nearly 600 people in a standing-room-only capacity. The space was constructed in the location previously occupied by The Beachers seating area and The Toyota Beach play area. As part of the design, the children's sand play area was preserved and relocated to a space along K Street, further removed from the playing field and safe from balls in play. Partners on this project were San Diego-based architecture firm Larimer Design and Clark Construction.

#### THE BARKYARD

Unveiled in 2016, The Barkyard (presented by Petco) consists of six semi-private, premium dog-friendly box seats in Petco Park's left-center field, available for every Padres home game. Each of the six boxes in The Barkyard can accommodate up to four people and two dogs. The Barkyard features a designated entrance from K Street in the Park at the Park, a check-in area staffed by a Petco brand ambassador, and a watering station near check-in. A Padres pet concierge is onhand to escort fans and their dogs to and from The Barkyard. Conveniently located just a short walk from the designated Pet Relief Area in the Park at the Park, The Barkyard is tailored to a dog's needs. Each box offers umbrellas to protect dogs from the sun and specially selected easy-to-clean artificial turf that does not retain heat, to ensure every pup's paws stay cool.

#### **ADDITIONAL FEATURES**

2015's left field renovation project included the debut of several new social spaces and seating areas, including The Landing presented by Estrella Jalisco, a private 300-person group space immediately below the video board and the Down the Line Suite presented by AMR on the ground floor of the Western Metal Supply Co. Building. Also introduced in 2015 was the Hideaway (presented by Deep Eddy Vodka) down the left field line on the Terrace level.

The Omni Hotel On-Deck Suite, introduced in 2014, is an eight-person suite next to the visitor's dugout, giving fans an unprecedented view of the action...closer to the batter's box than the pitcher on the mound is. The T-Mobile Home Run Deck, created in 2013, is nestled just beyond the wall in right field and houses 56 seats. Picnic Terraces, to the left of the Batter's Eye, have tiered picnic tables and are intended primarily as a group sales area. Palm Court Plaza, with 13 palm trees and 13,588 bricks, of which 10,842 are personalized, commemorative bricks. The Omni San Diego Hotel and The Metropolitan (36 luxury condominiums on the top 11 floors of the hotel) connect to the main concourse by a pedestrian skybridge.

#### ADDITIONAL FEATURES (CONT.)

The audio and video graphics to celebrate Padres players' home runs at Petco Park have a distinct military and nautical flavor. The sound of a ship's horn is an actual recording of



the horn of the Navy's USS Ronald Reagan (CVN-76) nuclear aircraft carrier, which was formerly home-ported in San Diego. To accompany the horn, fireworks blast from the top of the video board during night games.

#### **BIGGER THAN BASEBALL**

In addition to serving as the home of the Padres, Petco Park also hosts concerts, special events and other sporting events. In November 2020, it hosted the sixth annual ninehole golf event, The Links at Petco Park, in partnership with Callaway Golf. The venue transitioned into an outdoor hoops arena in 2015 for the Bill Walton Basketball Festival, featuring a week of community events, tournaments and high school games, culminating in the SDSU vs. USD men's basketball game. In early 2020, the park welcomed monster trucks and dirt bikes back, as host of Monster Jam and Monster Energy Supercross. The inaugural World Baseball Classic semi-finals and final were played at Petco Park in 2006, with the site playing host to second-round games in 2009 and 2017. Petco

#### **ARCHITECTURAL FEATURES**

Seating bowl "fractured" by first base and third base Towers housing vertical light standards and other elements to create distinctive "seating neighborhoods." First base and third base Garden Buildings house concession areas, premium seating club membership lounges, offices, restrooms and other programming elements usually housed inside a ballpark. Spacious concourses and terraces afford outstanding views of San Diego Bay, Coronado Bay Bridge, downtown skyline, Pacific sunsets, glimpses of Balboa Park and mountains to the east.

#### **LANDSCAPE**

The entire ballpark is designed and landscaped to resemble a garden. The landscape includes plants both inside and outside the park and vines and flowering vegetation spilling over bridges, walkways and trellises. The wall of flowing water at the Home Plate Plaza captures the spirit of San Diego's casual, coastal lifestyle. Garden Buildings feature







Park has hosted the 2014 Davis Cup, the USA SEVENS Rugby tournament and international soccer matches including the Tijuana Xolos. Petco Park also serves as a year-round concert venue, having hosted The Rolling Stones (Nov. 2005 & May 2015), Madonna (Nov. 2008), Taylor Swift (Aug. 2015), Billy Joel (May 2016), Metallica (Aug. 2017), The Eagles, Zac Brown Band, Journey and Def Leppard (Sept. 2018) and Sir Paul McCartney (2014, June 2019).

#### **SOCIALLY DISTANCED**

In coordination with local and state health officials, Petco Park continued to serve as a place where memories are made even in the midst of the COVID-19 pandemic. In June of 2020, the Lexus Lot hosted drive-thru high school graduations, drive-in style movie screenings and the first drive-in concert in California since stay-at-home orders were issued in March. Following the successful drive-in format, Padrescontrolled lots were transformed into watch party sites where thousands of fans cheered on the Padres during their playoff run. Gallagher Square also hosted the first ever Halloween Trail and Holiday Market & Trail events allowing guests to partake in the holiday festivities as part of a socially-distant, safe environment. All events were executed with the utmost regard for healthy & safety precautions.

bougainvillea and colorful planters. Jacaranda trees line the main entrance, Home Plate Plaza features coral trees at the top of the staircase and palms, and Palm Court Plaza feature signature palm trees.

Gallagher Square features a landscaped lawn, flowering trees, shrubs, gardens with perennials and annuals selected to bloom in sequence throughout the year. Plantings evoke the gardens of Balboa Park and the flower fields of Carlsbad.

The landscape and vegetation selected are "water-wise," low allergenic and environmentally responsible, requiring minimal use of pesticides and toxic chemicals.

#### **ENVIRONMENTAL FEATURES**

An agreement with the Environmental Health Coalition comprehensively addressed issues of air and water quality, urban runoff, removal of hazardous materials, and use of pesticides and toxic chemicals in the construction and operation of the ballpark. Progressive recycling and waste management programs help make Petco Park one of the greenest ballparks in Major League Baseball.

#### **GOING SOLAR**

Prior to the 2018 season, the Padres and Petco Park continued their efforts as industry leaders in energy sustainability with the installation of a 336,520-watt Sullivan Solar Power system. The project consisted of 716 high-efficiency, 470-watt solar modules and will generate 330 kilowatts of solar power, enough to power the entire Padres front office. The solar power system serves as the largest solar power system in Major League Baseball.

## CONCESSIONAIRE/FOOD SERVICE AND RETAIL PROVIDER

Delaware North Companies' Sportservice Corporation.

#### **PADRES '47 BRAND TEAM STORE**

The Padres '47 Brand Team Store is located on the ground floor of the Western Metal Supply Co. Building, with entrances from Seventh Ave. and Palm Court Plaza.

#### **ENTRANCE/EXIT GATES**

Home Plate Plaza at Park Blvd. and Tony Gwynn Drive

Palm Court Plaza at Gaslamp Gate, Seventh Ave. and K St.

East Village Gate at 10th Avenue and K Street

Park Boulevard Gate at 10th Avenue

Downtown Gate to Park at the Park at Eighth Ave. and J St. Balboa Gate to Park at the Park at Ninth Avenue and J St.

#### **POINTS OF ENTRY: 44**

TICKET WINDOWS: 35 total

30 open to the street and five internal

Home Plate Plaza: 17 windows, street level, shaded

Western Metal Building: nine windows, all open to street

East Village/Power Alley: six windows, four open to street, two to concourse

The Mercado: three windows, advance sales, ticket resolution, open to Main Concourse

#### **ACCESSIBILITY**

At least 1 percent of all fixed seats are semi-ambulant, and at least 1 percent are reserved for wheelchair and companion with removable arm seats. Wheelchair and companion seating is available in all seating categories, dispersed proportionately throughout the three seating levels, and equally distributed in areas exposed to the sun and in shade. All concession stands are accessible. All restrooms are equipped with accessible water closets. All ramps and elevators were designed to exceed federal and state requirements for people with disabilities.

#### **ARCHITECTS**

HOK Sport+Venue+Event, Kansas City, MO, Executive Architect. (Joseph E. Spear, AIA, Senior Principal)

Antoine Predock Architect, Albuquerque, NM, Design Architect

Spurlock Poirier, San Diego, CA, Landscape Architect. (Andrew J. Spurlock, Principal)

ROMA Design Group, San Francisco, CA, Master Plan Architect, Ballpark District. (Boris Dramov, President)

Heritage Architecture & Planning, San Diego, CA, Restoration Architect

(Milford Wayne Donaldson, AIA, Principal)

#### **DEVELOPMENT MANAGER**

Hines, Houston, TX. (Rick Vogel, Vice President, Project Manager)

#### **GENERAL CONTRACTOR**

San Diego Ballpark Builders – A Joint Venture of Clark Construction Group, Inc., Roel Construction Company, and douglas e. barnhart, inc. (Officer In Charge: Alan Petrasek, Senior Vice President, Clark Construction. Project Executive: Jim McLamb, Vice President, Clark Construction).

**BALLPARK CONSTRUCTION COST-\$298 million** 

**BALLPARK PROJECT COST**-\$474 million, including land assemblage, infrastructure work and implementation agreement obligations.

#### **BALLPARK DISTRICT**

26 blocks bordered by Market Street to the north, Harbor Drive and Sixth Avenue to the west, 12th Ave. to the east, and Imperial Ave. to the south.

HISTORIC RESOURCES: In addition to the Western Metal Supply Co. Building, several other historic resources in the Ballpark District are being preserved in accordance with a 1999 Settlement Agreement between the National Trust for Historic Preservation, the Save Our Heritage Organization (SOHO), the Padres, the City of San Diego, the Centre City Development Corporation and JMI Realty. Schieffer & Sons Warehouse on J Street and Showley Brothers Candy Factory (Bumble Bee Foods), parts of Levi Wholesale Grocery Building (Kvaas Construction) and Wellman Peck Warehouse (TR Produce) on the north side of J Street are to be preserved and adaptively re-used.




#### **COVID-19 VACCINATION SUPER STATION**

As the COVID-19 epidemic raged on throughout 2020 and into 2021, Petco Park and the Padres continued to serve as a community pillar for San Diego and beyond. In early January, the County of San Diego announced that the Petco Park Tailgate Lot would be the site of the State of California's first Vaccination Super Station. In partnership with the City of San Diego, UC San Diego Health and the Padres, the vaccination site allowed for up to 5,000 individuals to be vaccinated daily. Operating from 7:00 a.m. to 7:00 p.m. seven days a week, the drive-up site opened on Monday, January 11, 2021, and a total of 225,000 vaccines were administered.

The Padres provided the lot to act as the host site for the super station along with operational support from the organization's event staff. "Petco Park is more than a ballpark, and we are honored to help the San Diego community by providing the needed space and operation support to the County for their critical COVID-19 vaccination efforts," said Padres CEO Erik Greupner. "Through the work of the County and our partners at UC San Diego Health, the important step of vaccinating San Diegans will help us move forward and save lives."





#### #BrownIsBack

On November 9, 2020, the Friar Faithful witnessed the unveiling of the team's new brown and gold uniforms. Nearly 4,000 fans were on hand as Padres shortstop Fernando Tatis Jr., 1B Eric Hosmer and third baseman Manny Machado modeled the new threads. The new primary home pinstriped uniform features "PADRES" across the chest in brown with a gold outline, brown and gold piping and the return of the Swingin' Friar in the form of a sleeve patch. The road uniform is brown with a gold "SAN DIEGO" across the chest along with gold piping and the Swingin' Friar patch. The road alternate features a lighter sand brown color scheme with pinstripes and a brown with gold outlined "SAN DIEGO" across the chest. With the new road color scheme, the Padres are now the only team in Major League Baseball to not utilize any gray road uniform.

In bringing back the brown, Padres ownership made a point to seek out the feedback of their loyal fanbase and implement this change that signifies a new era in Padres baseball. The unique color scheme also sets the club apart from the rest of Major League Baseball. In addition to the three new brown and gold uniforms, the Padres also unveiled new Sunday military brown camouflage jerseys to be worn as part of their Military Salute Sunday home games.

PI	ETCO PARK FIRSTS			
Game	April 8, 2004 vs. SF			
Attendance	41,400 (sellout)			
First Pitch	7:08 pm PDT			
Game Time Temperature	64 degrees			
Padres Starting Lineup	3B Sean Burroughs, 2B Mark Loretta, RF Brian Giles, 1B Phil Nevin, LF Ryan Klesko, CF Jay Payton, C Ramon Hernandez, SS Khalil Greene, P David Wells			
Batter	SF's 2B Ray Durham			
Hit	SD's RF Brian Giles single to CF in the B-1st.			
Run Scored	SD's SS Khalil Greene in B-3rd.			
Singles	SD's Brian Giles in the B-1st			
Double	SD's 3B Sean Burroughs in B-3rd			
Triple	SD's Brian Giles in B-4th on April 11, 2004 vs. SF			
Home Run	SF's CF Marquis Grissom in T-10th			
Padres Home Run	SD's Mark Loretta in B-1st on April 15, 2004 vs. LAD			
Stolen Base	SD's Adam Eaton and Sean Burroughs double steal in B- 7th on April 13 vs. LAD			
Strikeout	SD's Jay Payton in B-2nd			
Error Committed	SF's Durham in B-4th on April 11, 2004			
Pitch	SD's David Wells (called strike)			
Winning Pitcher	SD's Eddie Oropesa			
Losing Pitcher	SF's Matt Herges			
Save	SD's Trevor Hoffman on April 10, 2004 vs. SF			
Day Game	April 18, 2004 vs. ARI			
Non-MLB Event	University of Houston vs. San Diego State University (Men's Baseball) on March 11, 2004			
Concert	The Rolling Stones on November 11, 2005			

#### \* Firsts are from April 8, 2004 unless noted.



#### **PETCO PARK STATUES**

TONY CWYN

#### **MR. PADRE**

The nine-foot, 1,200-pound bronze likeness of "Mr. Padre" was unveiled prior to the Padres vs. Phillies game on July 21, 2007 as part of "Tribute to Tony Weekend," honoring the 2007 National Baseball Hall of Fame inductee. The statue was molded by sculptor William Behrends, whose artistic credits include a statue of Willie Mays at San Francisco's AT&T Park. The statue and surrounding plaza includes bricks with personalized messages from fans to Gwynn.

#### **THE COLONEL**

On September 15, 2012, the Padres honored the late Jerry Coleman's 70 years in baseball and his 40 years with the Padres in a pre-game ceremony at Petco Park, during which the club unveiled a bronze statue of Coleman at the ballpark, standing at 7.5' tall, weighing 650 lbs. It depicts Coleman in the uniform he wore as a pilot in the Marine Corps. San Diego Mayor Jerry Sanders proclaimed the day "Jerry Coleman Day."

#### TREVOR TIME

"Hells Bells" blared through the speakers at Petco Park on August 18, 2018 as the club celebrated one of its most iconic figures in Trevor Hoffman, After his induction into the National Baseball Hall of Fame, Hoffman's statue was unveiled prior to the Padres vs. D-Backs game as part of a weekend-long celebration for the closer, William Behrends sculpted the nine-foot, 1,000 lb. likeness, which overlooks the bullpen in left-centerfield and depicts Hoffman's signature high TREVOR leg kick.

HOFFMAN









Tom Seidler Senior Vice President, Community & Military Affairs



Connor Novak Senior Manager, Community Outreach



Sarah Wiggins Coordinator, Community Outreach

The San Diego Padres are committed to making a meaningful impact by supporting youth, the military, first responders and under-served communities throughout the San Diego and Baja region.

#### **PADRES PEDAL THE CAUSE**

Padres Pedal the Cause has quickly become one of San Diego's leading cancer fundraisers and is the signature charitable event for the San Diego Padres. In 2019, Padres Pedal the Cause continued to grow its cycling and running event, raising more than \$3.1 million for translational cancer research and clinical trials. All expenses are underwritten so that 100% of the funds raised go directly to local cancer research. The Padres contribute a variety of resources to Padres Pedal the Cause, including the use of Petco Park, resulting in increases in funding, participants, volunteers and



community engagement. The Padres are proud to have played a significant role in helping the organization raise more than \$13 million for collaborative, ground-breaking cancer research that will accelerate cures at San Diego's world-class cancer institutions. Padres Pedal the

Cause will host a virtual fundraising event on Saturday, May 8, 2021. For information about how you can get involved, visit www.gopedal.org.

#### **PADRES VOLUNTEER TEAM**

The Padres Volunteer Team is a regional volunteer force which calls upon Padres fans to donate their time to the San Diego and Baja region's non-profits and civic organizations. The mission of the Padres Volunteer Team is to build awareness of, and inspire participation in serving the greater San Diego community. Launched in February 2015, the Padres Volunteer Team consists of more than 6,400 volunteers who have collectively given upwards of 30,000 hours to over 85 local non-profit organizations. For more information visit www.padres.com/volunteer.

#### **COVID-19 RELIEF EFFORTS**

During the Covid-19 pandemic year of 2020, the Padres focused on two priorities: support front-line workers and combat the growing problem of food insecurity throughout San Diego County. Throughout the 2020 season, the Padres provided meals to Covid-19 front line workers ranging from health care professionals to first responders. Padres pitchers Drew Pomeranz and Craig Stammen helped underwrite the



initiative, boosting the number of recipients.

The Padres Volunteer Team adopted two weekly routes for Mama's Kitchen, delivering groceries to San Diegans battling life-threatening illness. In 2020 the PVT team delivered food on nearly 65 occasions, totaling more than 650 food bundles to families across San Diego. The PVT support continues in 2021.

To help the growing number of local cancer patients who were not able to shop for groceries due to their compromised immune systems and the threat posed by COVID-19, The Padres Foundation teamed up with local non-profit organizations Padres Pedal the Cause and Susan G. Komen to create the Groceries4Good program. The Padres, US Bank and others pooled together resources to purchase and deliver groceries for these patients so they could remain at home recovering from cancer treatment and thereby avoid or minimize the risk of COVID-19 infection through public interaction. As of January, 2021, Groceries for Good has delivered 800 food bundles to families across San Diego County.

## FUTURE PADRES: YOUTH BASEBALL AND SOFTBALL

In 2020, the #FuturePadres Youth Baseball and Softball Program powered by UC San Diego Health, provided more than 21,000 youth baseball and softball uniforms at no cost to local leagues.

With support from UC San Diego Health and US Bank, the Padres' investment in local youth baseball and softball has saved leagues over \$4 million. By providing jerseys, caps and visors, these youth leagues reallocate funds towards other areas of need such as field maintenance, purchasing equipment and concession stand improvements. In some cases, leagues have been able to significantly lower or eliminate registration fees, creating an opportunity for more kids to play baseball and softball.

#### **PADRES BASEBALL & SOFTBALL CAMPS**

Launched in 2016, Padres Summer Baseball and Softball camps feature five action-packed days of individualized instruction, marquee competitions, and special events for all skill levels, ages 4-12.



In 2021, campers can look forward to another year of character development and a unique Major League experience that creates lasting memories. Camp is offered at various locations throughout San Diego and includes an official camp uniform and a meet and greet with a current or former Padres player. The Padres Camp curriculum has adjusted to ensure safety for campers and staff while still offering a highly engaging, and fun experience for kids when they need camp more than ever. For more information, visit padres.com/playball.

#### RBI (REVIVING BASEBALL IN INNER CITIES)

The Padres are proud to provide free baseball and softball opportunities to more than 1,300 underserved youth through the RBI program. The RBI program engages kids ages 5 to 18 in a program designed to teach life lessons and build self-esteem through both baseball and softball. The Padres host Jr. RBI and RBI through relationships with military and community organizations throughout the region, including the only RBI site on a local military installation. For more information, visit padres.com/playball.

#### HONORING THOSE WHO SERVE

Since joining Major League Baseball in 1969, the San Diego Padres have prioritized honouring and supporting San Diego's over 900,000 veterans, active duty and retired service members and their families. The Padres are widely regarded as MLB's "Team of the Military," and the club is known as the first Major League team to have a dedicated Military Affairs department. In the city with the largest military footprint in the world, the Padres are committed to ensuring that baseball in San Diego will continue to remain an affordable family venue for our entire military community. For more information about the Padres' military outreach initiatives and military ticket discounts, visit www.padres.com/military.

#### **MARINE RECRUIT SUNDAYS**

The Padres look forward to a return to their long-standing tradition of hosting recruits from the Marine Corps Recruit Depot at Sunday home games prior to their graduation from boot camp. These visits are significant because they represent the first time the recruits are permitted to attend a



social event away from their rigorous training schedule and wear their USMC uniforms in public. When the health and safety environment allows, Marine recruits will once again become a fixture at Petco Park on Sundays.

#### REENLISTMENTS & PROMOTIONS

The Padres are proud to host service members who choose to reenlist and continue to serve our country. Formal reenlistment and promotion ceremonies can be held on the field at Petco Park prior to a home game—another small way in which the Padres thank our service members and their families for their continued dedication to our nation.

#### **FIRST RESPONDERS**

The Padres are proud to support and recognize the outstanding contributions made by San Diego's First Responder community, including San Diego County's many police officers, firefighters, Sheriff's deputies, Custom and Border Protection officers and agents, and many others. This multifaceted program includes special pre-game ceremonies, in-game recognition, ticket donations, financial support, as well as an annual Recruitment/Job Fair for all agencies. The Padres and their sponsors also support and raise awareness for the non-profit organizations dedicated to helping those who serve and protect San Diego County on a daily basis. For more information, visit www.padres.com/firstresponder.

#### QUE PADRE ("HOW COOL")

Traditionally , the Padres showcase Baja California and Hispanic culture and traditions at Petco Park with food, drinks, exhibitions, performances, recognitions and many other fun activities for all to enjoy. Hispanic Heritage Weekend typically takes place each September, with activations and events planned throughout the weekend.

#### PADRES "ESTRELLAS" PRESENTED BY ARCO

The Padres, in partnership with local school districts and nonprofits, recognize and celebrate students who go above and beyond in the areas of civic leadership, academic excellence and improvement. Once a month, the Padres Estrellas will be hosted by the team to watch batting practice, meet Padres players and be recognized during a pre-game ceremony. The Padres look forward to bringing back this exciting program in 2021 if/when COVID-19 restrictions allow.

#### **COMUNIDAD AWARDS**

In 2021, the Padres will celebrate the 10th anniversary of the annual Hispanic Heritage Comunidad Awards and hope to celebrate both the 2020 and 2021 winners during a pre-game ceremony this season. The awards honor community leaders or organizations that have made significant contributions to the region's Hispanic community within the Padres Foundation's four focus areas: LIVE (health & mentorship), LEARN (education), PLAY (recreation) and SERVE (volunteerism, military and first responders). Each nominee is selected from each category by the Padres Hispanic Community Advisory Council with the Padres Foundation making a donation to each of the four non-profits chosen.

#### **CROSS BORDER PARTNERSHIP**

In 2020 the Padres partnered with Tijuana non-profit organizations through virtual appearances by players, and donations to different organizations. This included a virtual Zoom call during which Dominican-born pitcher Dinelson Lamet spoke with child cancer patients from El Patronato. Eduardo Ortega, the Mexican-born longtime Spanish voice of the Padres, served as moderator and assisted as Lamet fielded questions from the dozens of kid participants. The goal in 2021 is for the Padres to resume in-person visits from players, the Swingin' Friar and Pad Squad, to continue supporting the community in Baja California. Our Tijuana community partners include: local Boys and Girls Clubs, youth baseball and softball leagues, the local sports institute IMDET (Instituto Municipal del Deporte en Tijuana), Fundación Castro Limon, Fundación Teletón, Hospital General, Hospital Infantil de las Californias, local food bank Banati and others.

The Padres will also aim to resume their annual baseball and softball clinic in Tijuana to support youth baseball and softball in the region. During this event, Padres branded jerseys and hats are distributed to over 200 boys and girls in partnership with IMDET (Tijuana's Sports Institute). For more information, visit www.padresbeisbol.com.

#### **CHARITY TICKET PROGRAM**

The Padres Charity Ticket Program provides complimentary tickets to non-profit organizations with a primary focus on disadvantaged youth who otherwise would not be able to attend a baseball game. Each season, the Padres team up with Major League Baseball's "Commissioner's Community Initiative" and "Players Give Back" to donate complimentary tickets to deserving non-profit organizations. The Padres are proud to work with Tickets for Kids to assist with the distribution of our charity tickets. For more information, visit https://www.mlb.com/padres/community/padres-foundation.



#### **COMMUNITY APPEARANCES**

Padres players and alumni make hundreds of appearances in the San Diego and Baja Community in support of club initiatives and local non-profits. These appearances give fans a chance to connect with players and alumni and tighten the bond between the Padres and their community. Appearances include the Padres Holiday Giving initiative, the annual Padres Thanksgiving Turkey Distribution, the Celebration of Champions and Shoot to Cure HD. During the season, Padres players visit with members of the Armed Forces both at Petco Park and on military bases, ships and hospitals located throughout San Diego County. Community appearances will resume as soon as deemed safe by local health officials.

#### PADRES FANTASY CAMP

Re-launched in 2019, the Padres Fantasy Camp offers an annual week-long experience at the Peoria Sports Complex in Peoria, AZ. Campers spend the week getting the full bigleague Spring Training experience while receiving instruction from notable Padres alumni and coaches. As part of this once-in-a-lifetime opportunity, each participant begins their day by putting on their own authentic Padres uniform in the Padres clubhouse and ends the day sharing stories at the


local watering hole with Padre greats. All net proceeds from Fantasy Camp benefit the Padres Foundation. 2022 Fantasy Camp is currently scheduled for the week of January 17, for more information visit, padres.com/fantasycamp.

#### SUPPORT FOR FRONTLINE WORKERS

With support from players and local restaurant partners, the Padres helped provide meals to over 2,000 frontline workers battling the Covid-19 pandemic. Recipient organizations included healthcare workers at UC San Diego, Sharp Mary Birch, Rady Children's Hospital, San Diego Blood Bank and many others. The Padres also showed support for those on the frontlines of the pandemic by displaying words of encouragement through building wraps and on ballpark video boards.

#### PADRES FOUNDATION

The Padres Foundation, a 501(c)(3), compliments the club's outreach initiatives in the areas of Live, Learn, Play and Serve. The Foundation raises funds through a number of programs in which fans can participate including the 50/50 Raffle, Broadcast Auction, the annual Garage Sale, Shirts Off Their Backs, Mystery Ball fundraiser, and many others.



#### **PADRES FOUNDATION 50/50 RAFFLE**

During select Padres home games, fans can purchase 50/50 raffle tickets for a chance to win 50% of the raffle jackpot. Net proceeds support various Padres Foundation community initiatives, including the \$500,000 'Padres Thank SD' series

of grants in 2019. Tickets may be purchased at raffle kiosks located on each level of Petco Park or from roaming raffle sales representatives. Raffle tickets are on sale from the time gates open until the end of the sixth inning. Participants must be at least 18 years old to play. To learn more, visit padres.com/raffle.









## PADRES COMMUNICATIONS



Craig Hughner Vice President, Communications



**Danny Sanchez** Senior Manager, Business Communications and Spanish Media Relations



Darren Feeney Senior Manager, Media Relations



JP Nolan Manager, Media Relations

#### **MEDIA GUIDELINES**

**CREDENTIALS** Media credentials are only issued to working members of the media and are non-transferable. The Padres will issue full-season credentials to media members who will cover the club on a regular basis throughout the season. Credentials will be issued on a game-by-game basis to members of the media who expect to cover the team periodically throughout the season. Credentials provide access to areas of Petco Park as designated on each individual credential. Any unauthorized use of a credential shall result in confiscation of the credential and ejection from Petco Park.

**HOW TO APPLY** Credential requests can be made online at https://credentials.mlb.com no later than 24 hours before the requested date. All questions and inquiries regarding credentials should be directed to the Padres Communications office at credential@padres.com.

**CREDENTIAL PICK UP LOCATION** Beginning four hours before game time, credentials may be picked up from the Suite Entrance located near the Ticket Office lobby. The entrance is near the intersection of Park Blvd. and Imperial Ave.

**PARKING** Media parking is available on a limited basis in the Padres Parkade on 10th Ave and MTS Garage on the corner of Park Boulevard and Imperial Avenue, conveniently located near the VIP/Media Gate. Please contact the Padres Communications Department to request parking passes that provide complimentary admission to a parking lot.

**CLUBHOUSE ACCESS** Due to COVID-19 health & safety protocols, the Padres clubhouse will be closed to media to start the 2021 regular season. Should conditions return to normal at any given point in time during the season, the Padres clubhouse will only open to media with approved credentials. The clubhouse will open for a period of at least 50 minutes before each game, typically around 3.5 hours before game time, but it's often earlier on days with early batting practice. Please check with the Padres Communications department for timing, which will be posted on Twitter @PadresPR. The clubhouse will always close once the team takes the field for batting practice. No still photographers will be granted pregame clubhouse access. Following all games, the clubhouse opens no later than 10 minutes after the final out.

The Padres clubhouse is located on the first base side and the visitor's clubhouse on the third base side, and access to the visiting clubhouse shall be regulated by the visiting team's PR representative. The Padres clubhouse may be closed at any time at the discretion of the manager or a club Communications representative.

**FIELD ACCESS** Field access will be prohibitied to media until further notice due to COVID-19 health & safety protocols. Should field access be reinstated at any point during the season, media whose credentials provide for field access are asked to be respectful of players and coaches who are preparing for a game, and, for their own safety, to remain in foul territory, between first and third base at all times. Members of the media are asked to refrain from conducting interviews during stretch and batting practice. No one under the age of 18 is permitted on the field.

PRESS BOX The Petco Park press box is located on the Terrace Club Level. To access the press box from the media entrance, take the Suite elevator to the Terrace Level. Press box seating will be assigned by Padres PR and is only available to accredited members of the working media on assignment. Media may not switch seats, sit in areas without an assigned seating placard or congregate in any area of the press box. Masks must also be worn and physical distancing measures adhered to at all times until further notice. The Padres ask for the cooperation of the media in maintaining a professional working environment. Cheering, rooting or clapping of any kind for either team in the press box shall result in credential revocation and ejection from the ballbark.

**GAME INFORMATION** To reduce the number of touch points and combat the spread of COVID-19, all infomration that is typically printed and distributed in working media areas (game notes, statistics, lineups, press releases, etc.) will only be made available digitally at <a href="https://www.padrespressbox.com">www.padrespressbox.com</a> at least two hours prior to game time.

**WIRELESS INTERNET** Complimentary Wireless Internet access is available in the press box. Please contact the Communications Department for Network and Password details.

**INTERVIEW REQUESTS** Requests to interview Padres players or coaches should be made at least one day in advance through the Padres Communications Department

**AUTOGRAPHS/PHOTOS PROHIBITED** At all times, all credentialed members of the media are prohibited from requesting autographs, equipment or photos from a player or coach. Any violation of these guidelines will result in immediate revocation of the credential and could bar future use.

**PHONE USAGE/LIVE TRANSMISSIONS** The use of cellular phones, including text messaging, is prohibited in the dugout and in both clubhouses. Live transmissions are permitted from Petco Park by non-rightsholders prior to and after every game telecast.

## **MEDIA**

Name

Jay Posner

Kevin Acee Jeff Sanders Bryce Miller Kirk Kennev

A.J. Cassavell Shaun O' Neill

Donnie I in

Kyle Glaser

Kazumi Gillespie

Scott Miller (Chairman)

Bernie Wilson (Vice Cha

John Maffei (Secretary/



BA	SEBALL WRITERS ASSOCIATIO	N O	F AMERICA, S	
	Outlet		Lifetime Members	
	At-Large		Nick Canepa	
airman)	Associated Press		Bill Center	
Treasurer)	San Diego Union Tribune		Gary Hyvonen	
	San Diego Union Tribune		Tom Krasovic	
	San Diego Union Tribune			
	San Diego Union Tribune			
	San Diego Union Tribune			
	San Diego Union Tribune			

MI B.com

MI B.com

J Sports

The Athletic

Baseball America



MERICA, SAN DIEGO CHAPTER

#### **BROADCAST**



Bally Sports San Diego enters its first season as telecast partner with the San Diego Padres and will televise approximately 160 games during the 2021 regular season. **Don Orsillo** returns for television play-by-play duties, alongside former Padres starting pitcher, **Mark Grant**. Also returning to the Bally Sports San Diego team in 2021 is sideline reporter, and former big-league pitcher, **Bob Scanlan**. Originating live from Petco Park and on the road, "Padres Live" returns to provide unmatched access to the Padres. Hosted by **Mike Pomeranz**, with expert analysis from **Mark Sweeney**, the 30-minute pre-game and full post-game coverage is a true extension of the game that keeps Padres fans entertained and informed.

Live game coverage of the Padres on Bally Sports San Diego will also feature the Grass Valley Super slow-mo camera system to create opportunities for analysts

to share perspective and expertise with an up-to-the-moment illustration. Bally Sports San Diego will break down plays throughout the game as it provides 3D replays and virtual enhancements. Additional technological enhancements include Statcast, which provides high-speed, high-accuracy, automated tool developed to analyze player movements and Pitchcast, which tracks the speed and trajectory of pitched baseballs.

In addition to game-day coverage, Bally Sports San Diego will deliver two weekly shows including "Padres POV" every Sunday and "Inside San Diego Sports" on Tuesday nights. Bally Sports San Diego can be seen locally in San Diego on AT&T U-Verse channels 776 and 1776 (HD), COX channels 56 and 1056 (HD), DIRECTV channel 694 and Spectrum channel 322. For complete sports news, provocative opinions, telecast schedules and updated statistics, download the Bally Sports App and follow on Twitter: @BallySports and Instagram: @ballysportsand and like on Facebook: facebook.com/BallySports.



After switching over to the FM broadcast for the first time in the team's history in 2017, the San Diego Padres enter their fourth season on their English flagship station, The Fan, in 2021. All Padres regular season games will be broadcast live on 97.3 The Fan with Jesse Agler and Tony Gwynn Jr. providing the play-by-play and color commentary. The Fan will once again be home to expanded one-hour pre- and post-game shows this season with all podcasts and digital content available at 973thefansd.com.



All regular-season Padres games will air live in Spanish on XEMO 860 AM, which is in its 19th season as the club's Spanish flagship station. **Eduardo Ortega** returns for his 35th season calling Padres games and will be joined again by **Carlos Hernandez**, who returns for his ninth season, to provide the play-by-play and color commentary. **Pedro Gutierrez** returns as the host of Spanish pre- and post-game shows in 2021.

## PADRES BROADCASTERS



## **JESSE AGLER**

2021 marks Jesse Agler's eighth season as a member of the Padres' broadcast team and his first as the lead play-by-play broadcaster for Padres radio broadcasts on the club's flagship station 97.3 The Fan. Prior to assuming the lead play-by-play role, Agler served as a primary voice on the radio broadcasts for the past five seasons and as the fill-in announcer on Padres telecasts on FOX Sports San Diego.

Agler joined the Padres front office in February of 2014 as a broadcaster and as director of content, a role in which he oversaw all club digital and social operations.

During the baseball offseason, Agler calls play-by-play of national radio broadcasts on Compass Media Networks for NFL, NCAA football and NCAA basketball games. Having come to San Diego by way of Miami, Agler spent four seasons as the pregame, halftime and postgame host on the Dolphins Radio Network. In 2013, he did television play-by-play for the Dolphins' preseason games on CBS-4.

Agler began his professional career in 2005. His experience includes serving as pregame and postgame radio host for the then-Florida Marlins, the Florida Panthers and the University of Miami Hurricanes' football and basketball teams. Agler has also previously been the fill-in play-by-play announcer for the Marlins.

A graduate of the University of Miami, Agler's first job out of college was calling baseball games for the Elkhart (KS) Dusters of the Jayhawk League. Agler and his wife, Tovah, reside in San Marcos with their son, Jonah, and daughter Ellie.



### TONY GWYNN JR.

Tony Gwynn Jr. returns for his fifth season as part of the Padres' broadcast team in 2021 after returning to San Diego prior to the 2017 season. Gwynn Jr. will take over the full-time color analyst role during the season.

Son of legendary "Mr. Padre," Gwynn Jr. played for the Padres from 2009-10. Originally selected by the Milwaukee Brewers in the 2nd round of the June 2003 draft out of San Diego State, he played parts of eight Major League seasons with Milwaukee, San Diego, Los Angeles and Philadelphia. Gwynn Jr. batted a career .238 (381-for-1,600) with 48 doubles, 23 triples, seven home runs, 98 RBI and 192 runs scored in 685 games played.

Gwynn Jr. began his broadcasting career in 2016 after joining the broadcast team for the Dodgers' postgame show on AM 570 LA Sports Radio. Most recently, he has served as co-host of "Gwynn & Chris" on 97.3 The Fan and resides in San Diego with his wife, Alyse, their son Trey, and three daughters, Makayla, Jordan and Leighton.



# PADRES BROADCASTERS





### DON ORSILLO

Don Orsillo made his debut as a member of the Padres' broadcast team in 2016, calling games for both television and radio broadcasts. After assuming the full-time television play-by-play duties in 2017, Orsillo returns in 2021 for his sixth season in San Diego.

In addition to his work for the Padres, Orsillo also calls nationally broadcasted MLB games for FOX, FS1 and TBS during the regular season. Orsillo came to San Diego from Boston, where he spent 15 seasons with NESN as the primary play-by-play announcer for the Red Sox. While at NESN, he also hosted the weekly Red Sox Report, as well as the offseason weekly program Hot Stove Live.

In addition to his postseason experience with the Red Sox, Orsillo has called nine MLB post seasons as a broadcaster for TBS. His postseason work includes the National and American League Divisional Series from 2007 to 2013, 2018 and again in 2020. Orsillo's broadcasting repertoire also includes college basketball and hockey, having called both Boston College basketball games and

Hockey East matches on NESN, as well as Providence College basketball games on the Big East Network/ESPN PLUS.

Orsillo's numerous accolades include four Emmy Awards for outstanding play-by-play (2003 and 2004 with Boston, 2018 and 2019 with the Padres) and two New England Sports Best Play-by-Play awards (2014 and 2015). He was named Massachusetts Broadcaster of the year twice in 2005 and 2015. Through his role with the Red Sox, Orsillo has appeared in a number of motion pictures, including 2013's The Heat, 2010's The Town and 2005's Fever Pitch.

A graduate of Northeastern University, Orsillo began his broadcasting career in minor league baseball, calling games for the Pittsfield Mets (1991-92), Binghamton Mets (1993-95), and Pawtucket Red Sox (1996-2000). He also has previously called minor league hockey games for the American Hockey League (Springfield Indians/Falcons 1991-96).

Orsillo has two daughters; Sydney, 21, and Madison, 18, He and his wife Kathy reside in Coronado.



### MARK GRANT

Mark "Mud" Grant returns to FOX Sports San Diego in 2021 for his 26th season as color analyst for Padres television broadcasts.

No stranger to San Diego baseball, Grant pitched for the Padres from 1987-90. Originally selected by the San Francisco Giants with the 10th pick in the first round of the 1981 Draft out of Joliet (IL) Catholic High School, he played parts of eight Major League seasons with San Francisco, San Diego, Atlanta, Seattle, Houston and Colorado. Grant went 22-32 with eight saves and a 4.31 ERA in 233 games (58 starts). He recorded a career-high eight wins and posted a 3.33 ERA for the Padres in

Grant began his broadcasting career at KFMB Radio in 1994 as a sports anchor and talk show host. After retiring from baseball in 1995, he provided analysis of Prime Sports' Padres broadcasts in 1996, then joined Channel 4 San Diego upon its inception in 1997. In 2012, he was part of the on-air team

that helped launch the new regional sports network FOX Sports San Diego.

Grant is active in the community, where he works with the Down Syndrome Association of San Diego and has been associated with the Cystic Fibrosis Foundation of San Diego since 1987. Additionally, he serves as a spokesperson for St. Madeleine Sophie's Center in El Cajon, a vocational and educational center for developmentally disabled adults.

Grant and his wife, Mary, reside in Alpine with their daughter, Alexis, and two sons, Andrew and Aidan.



## PADRES BROADCASTERS





## **EDUARDO ORTEGA**

Eduardo Ortega, the Spanish-language voice of the Padres, will be calling Padres games for his 35th season in 2021, his 41st year in the broadcasting business. Ortega does play-by-play for both Spanish radio (XEMO) and Spanish television (FOX Deportes) broadcasts.

One of the most highly regarded Spanish-language sports broadcasters in the business, Ortega has broadcast postseason baseball since 1993 for various outlets, including CBS Hispanic Radio Network, Cadena Caracol, LBC Radio Network and ESPN Deportes radio.

He has called 20 MLB All-Star Games, 25 World Series and five no-hitters. Milestones Ortega has called include Tony Gwynn's and Ricky Henderson's 3,000th hits, Randy Johnson's 4,000th strikeout, Mark McGwire's 500th homerun, Barry Bonds' 700th and 755th home runs, Trevor Hoffman's breaking of the all-time saves record, Hoffman's 500th career save, Greg Maddux's 350th victory, both cycles in Padres history and four of San Diego's five division titles.

Ortega handled the play-by-play worldwide telecasts of the Caribbean Series for Galavision and Fox Sports for 12 seasons and was the lead Spanish play-by-play voice for the World Baseball Classic in 2006, 2009, 2013 and 2017. He has broadcast official Padres games from 50 different venues and 73 total different venues when including Spring Training and other exhibition games.

In addition to his time with the Padres, Ortega served one season (1991) as the voice of the San Francisco Giants, four years as play-by-play announcer for the Tijuana Potros of the Mexican-Pacific Winter League, two seasons broadcasting for Tijuana's team in the northern Sonora Double-A Summer League, and one year as the voice of the Cotton Growers of Torreon, in the Mexican Summer League. Since 2005, he has been the radio voice of the Mexicali Aguilas in the Liga Mexicana del Pacifico and starting in 2015, on the national cable television network Megacable. Ortega celebrated his 22nd anniversary broadcasting on television and radio for the Liga Mexicana del Pacifico after the SKY Sports networked debuted winter ball broadcasts throughout eight Latin American countries in 2020.

In 2015, Ortega was inducted into the Hispanic Heritage Baseball Museum Hall of Fame. Prior to that, in 2012, he was inducted into the Tijuana Sports Hall of Fame. He also was honored in 2004 by the Tijuana sports media with a Career Achievement Award, and the Mexican Federation of Sportscasters celebrated his 25th anniversary in broadcasting and his multiple contributions to the industry.

In addition, Ortega was named Sportscaster of the Year by the Sportswriters Association of Tijuana in 1997, Sports Ambassador of Tijuana by the city's mayor in 1998, the Broadcasting Award by ACDN (National Sports Writers of Nicaragua) in 2012 and more recently, the 2017 Abelardo Raidi Career Achievement Award, named after the pioneer and founder of AIPS American, a worldwide sports media organization.

Ortega is a Tijuana native and a long-time San Diego resident.

## PADRES BROADCASTERS/CONTENT





### **CARLOS HERNANDEZ**

In 2021, Carlos Hernandez enters his 10th season as the main Padres color analyst on FOX Deportes, following a Major League playing career that spanned 11 seasons with the Los Angeles Dodgers (1990-96), San Diego Padres (1997-2000) and St. Louis Cardinals (2000).

Signed by the Dodgers as a free agent in 1984, Hernandez became the second Venezuelan catcher in MLB history, following Bo Díaz. He made his Major League debut in 1990 with the Los Angeles Dodgers. A highly skilled defensive player, he spent his Dodgers career (1990-96) mainly as a backup catcher to Mike Scioscia and Mike Piazza, appearing in 230 games, with 133 starts. He signed with the Padres as a free agent and in his first full season as a regular catch for the organization, Hernandez batted .262 with 9 home runs and 52 RBI in 129 games played.

Hernandez finished his career batting .253 (315-1244) with 24 home runs, 141 RBI, 102 runs, 51 doubles, one triple and one stolen base in 488 games played. In 22 postseason games, he hit .299

(20-67) with one home run and two RBI.

In 2004, Hernandez led the Toros de Tijuana to the playoffs as manager of the Mexican Summer League team. Hernandez returned to the Padres organization in 2005, serving as the club's catching coordinator until 2007. He served as manager of the prestigious Leones del Caracas Venezuelan Winter League club from 2006-08 and was the catching coordinator for the Arizona Diamondbacks from 2010-13.



## **PEDRO GUTIÉRREZ**

Pedro Gutiérrez enters his eighth season as a Spanish Broadcaster for the Padres in 2021. Gutiérrez hosts the Padres' Spanish pregame and postgame show for the entire 162 game schedule, as well as handles fill-in play-by-play duties on both Spanish radio (XEMO) and Spanish television (FOX Deportes) broadcasts.

During his career, Gutiérrez has spent seven seasons in the Mexican Winter League, where he has called three Championship Series and playoff games during six seasons while doing play-by-play for Megacable, the largest cable network provider in the country. He worked for the Aguilas de Mexicali for five seasons before working with the Charros de Jalisco the past two years. Previously, he served as producer for the Padres Spanish radio broadcasts from 2006 to 2012.

Prior to joining the Padres, Gutiérrez served for two years as the director of media relations for the Mexican Pacific League, coordinating all aspects of the league's communication platforms. In his two

years there, he was part of two Caribbean Series championships won by Mexico's representing team. Gutiérrez and his wife Ericka reside in Tijuana with their daughter Natalia and son Ricardo.

#### PADRES CONTENT



Nicky Patriarca
Senior Director, Content



Michael Alcaraz Manager, Content



Matt Thomas Team Photographer



Bill Center Analyst, Multimedia

## PETCO PARK SEATING CHART





# 争 | 2021 SCHEDULE



JULY									
SUN	MON	TUE	WED	THU	FRI	SAT			
				1 4:10 <sub>РМ</sub> <b>СІN</b>	3:05 <sub>РМ</sub> РНІ	3 1:05рм РНІ			
4 10:05ам <b>РНІ</b>	5 7:10рм <b>WSH</b>	6 7:10 <sub>РМ</sub> <b>WSH</b>	7 7:10 <sub>РМ</sub> <b>WSH</b>	8 6:10рм <b>WSH</b>	9 7:10 <sub>PM</sub> COL	7:10 <sub>РМ</sub> <b>COL</b>			
1:10pm COL	12	ALL STAR	14	15	16 4:05рм <b>WSH</b>	4:05 <sub>PM</sub> WSH			
18 10:05am <b>WSH</b>	4:20 <sub>PM</sub> ATL	4:20pm ATL	9:20am ATL	22 4:10 <sub>PM</sub> <b>MIA</b>	23 4:10 <sub>PM</sub> <b>MIA</b>	3:10 <sub>PM</sub> <b>MIA</b>			
25 10:10am <b>MIA</b>	26	27 7:10 <sub>PM</sub> OAK	28 1:10 <sub>PM</sub> OAK	29 7:10 <sub>PM</sub> <b>COL</b>	30 7:10 <sub>РМ</sub> <b>COL</b>	31 5:40рм <b>СОL</b>			



AUGUST									
SUN	MON	TUE	WED	THU	FRI	SAT			
1:10pm COL	2	3 6:40 <sub>РМ</sub> ОАК	12:37 <sub>PM</sub> OAK	5	6 7:10рм <b>ARI</b>	7 5:40pm <b>ARI</b>			
8 1:10рм <b>ARI</b>	9 7:10 <sub>РМ</sub> МІА	7:10 <sub>РМ</sub> М I A	11 1:10 <sub>РМ</sub> МІА	6:40 <sub>РМ</sub> <b>ARI</b>	6:40 <sub>PM</sub> <b>ARI</b>	5:10 <sub>PM</sub> ARI			
15 1:10 <sub>PM</sub> <b>ARI</b>	5:40 <sub>PM</sub> <b>COL</b>	5:40 <sub>PM</sub> COL	18 12:10 <sub>PM</sub> COL	19	20 7:10 <sub>РМ</sub> РНІ	21 5:40 <sub>PM</sub> PHI			
22 12:40 <sub>РМ</sub> РНІ	23	24 7:10рм <b>LAD</b>	25 7:10рм <b>LAD</b>	26 6:10pm LAD	6:38 <sub>PM</sub> LAA	28 6:07 <sub>PM</sub> <b>LAA</b>			
29	30 6:40pm <b>ARI</b>	31 6:40pm <b>ÄRI</b>	1 12:40 <sub>РМ</sub> <b>ARI</b>	2	3 7:10pm <b>HOU</b>	4 5:40ри <b>НОÜ</b>			

JUNE									
SUN	MON	TUE	WED	THU	FRI	SAT			
		5:05 <sub>PM</sub> CHC	2 11:20am CHC	3 7:10рм <b>NYM</b>	4 7:10рм <b>NYM</b>	5 7:10рм <b>NYM</b>			
6 1:10рм <b>NYM</b>	7 7:10 <sub>PM</sub> CHC	8 7:10 <sub>PM</sub> CHC	9 1:10pm CHC	10	4:10 <sub>PM</sub> NYM	12 1:10 <sub>PM</sub> <b>NYM</b>			
13 10:10am <b>NYM</b>	5:40 <sub>PM</sub> COL	5:40 <sub>PM</sub> COL	16 12:10 <sub>PM</sub> <b>COL</b>	17 7:10вм <b>СІN</b>	18 7:10рм СIN	19 4:15рм <b>СІ</b> N			
20 1:10pm CIN	7:10pm LAD	22 7:10pm LAD	23 7:10pm LAD	24	25 7:10pm <b>ARI</b>	26 7:10рм <b>ARI</b>			
27 1:10pm <b>ARI</b>	28	29 4:10 <sub>PM</sub> CIN	30 4:10 <sub>PM</sub> CIN						

SEF	SEPTEMBER/OCTOBER									
SUN	MON	TUE	WED	THU	FRI	SAT				
1:10pm HOU	6	7 7:10рм <b>LAA</b>	8 5:10 <sub>PM</sub> LAA	9	7:10 <sub>PM</sub> LAD	6:10 <sub>PM</sub> LAD				
12	13	14	15	16	17	18				
1:10 <sub>PM</sub> LAD	6:45рм <b>SF</b>	6:45рм <b>SF</b>	6:45рм <b>SF</b>	12:45 <sub>РМ</sub> <b>SF</b>	5:15PM STL	4:15 <sub>PM</sub> STL				
19 11:15am <b>STL</b>	20	7:10pm SF	22 7:10рм <b>SF</b>	23 1:10pm SF	24 7:10pm <b>ATL</b>	25 5:40pm ATL				
26 1:10pm ATL	27	7:10 <sub>PM</sub> LAD	7:10 <sub>PM</sub> LAD	7:10 <sub>PM</sub> LAD	6:45 <sub>PM</sub> <b>SF</b>	2 1:05pm <b>SF</b>				
3 12:05рм <b>SF</b>										

HOME

AWA

All times listed are Pacific time. All elements of this schedule are subject to change.

619.795.5555

PADRES.COM

**PADRESBEISBOL.COM** 











