RAYS X 2020 AMERICAN LEAGUE CHAMPIONS 2020 AMERICAN LEAGUE CHAMPIONS TAMPA BAY RAYS × 2020 AMERICAN GUE CHAMPIONS x TAM RAYS x 2020 AMERICAN LEAGUE CHAMPIO 2020 AMERICAN LEAGU AMPA BAY



# TABLE OF CONTENTS

ORGANIZATION	3
Front Office Directory	4
Business Operations	7
Baseball Operations	14
Ballpark Efforts	20
Rays in the Community	21
COACHES & STAFF	24
Cash, Kevin	25
Boroski, Stan	30
Erlichman, Jonathan	31
Hoover, Paul	32
Linares, Rodney	34
Mottola, Chad	36
Quatraro, Matt	38
Snyder, Kyle	40
Timmons, Ozzie	42
Major League Staff	44
Team Doctors	49
40-MAN ROSTER	50
Adames, Willy	51
Anderson, Nick	55
Archer, Chris	59
	59 65
Arozarena, Randy	65 70
Arozarena, Randy Beeks, Jalen	65 70 73
Arozarena, Randy Beeks, Jalen Brosseau, Mike	65 70
Arozarena, Randy Beeks, Jalen Brosseau, Mike Bruján, Vidal	65 70 73
Arozarena, Randy Beeks, Jalen Brosseau, Mike Bruján, Vidal Castillo, Diego Chirinos, Yonny	65 70 73 77
Arozarena, Randy Beeks, Jalen Brosseau, Mike Bruján, Vidal Castillo, Diego Chirinos, Yonny	65 70 73 77 79
Arozarena, Randy Beeks, Jalen Brosseau, Mike Bruján, Vidal Castillo, Diego Chirinos, Yonny Choi, Ji-Man Díaz, Yandy	65 70 73 77 79 83
Arozarena, Randy Beeks, Jalen Brosseau, Mike Bruján, Vidal Castillo, Diego Choi, Ji-Man Diaz, Yandy Drake, Oliver	65 70 73 77 79 83 86
Arozarena, Randy Beeks, Jalen Brosseau, Mike Bruján, Vidal Castillo, Diego Choi, Ji-Man Diaz, Yandy Drake, Oliver	65 70 73 77 79 83 86 90
Arozarena, Randy Beeks, Jalen Brosseau, Mike Bruján, Vidal Castillo, Diego Chirinos, Yonny Choi, Ji-Man Diaz, Yandy Drake, Oliver Fairbanks, Pete	65 70 73 77 79 83 86 90 94
Arozarena, Randy Beeks, Jalen Brosseau, Mike Bruján, Vidal Castillo, Diego Chirinos, Yonny Choi, Ji-Man Díaz, Yandy Drake, Oliver Fairbanks, Pete Fleming, Josh	65 70 73 77 79 83 86 90 94 98
Arozarena, Randy Beeks, Jalen Brosseau, Mike Bruján, Vidal Castillo, Diego Chirinos, Yonny Choi, Ji-Man Díaz, Yandy Drake, Oliver Fairbanks, Pete Fleming, Josh Glasnow, Tyler	65 70 73 77 79 83 86 90 94 98 101
Arozarena, Randy Beeks, Jalen Brosseau, Mike Bruján, Vidal Castillo, Diego Chirinos, Yonny Choi, Ji-Man Díaz, Yandy Drake, Oliver Fairbanks, Pete Fleming, Josh Glasnow, Tyler Hill, Rich	65 70 73 77 79 83 86 90 94 98 101 104
Arozarena, Randy Beeks, Jalen Brosseau, Mike Bruján, Vidal Castillo, Diego Chirinos, Yonny Choi, Ji-Man Díaz, Yandy Drake, Oliver Fairbanks, Pete Fleming, Josh Glasnow, Tyler Hill, Rich Honeywell Jr., Brent Kiermaier, Kevin	65 70 73 77 79 83 86 90 94 98 101 104 109
Arozarena, Randy Beeks, Jalen Brosseau, Mike Bruján, Vidal Castillo, Diego Chirinos, Yonny Choi, Ji-Man Díaz, Yandy Drake, Oliver Fairbanks, Pete Fleming, Josh Glasnow, Tyler Hill, Rich Honeywell Jr., Brent Kiermaier, Kevin	65 70 73 77 79 83 86 90 94
Archer, Chris Arozarena, Randy Beeks, Jalen Brosseau, Mike Bruján, Vidal Castillo, Diego Chirinos, Yonny Choi, Ji-Man Díaz, Yandy Drake, Oliver Fairbanks, Pete Fleming, Josh Glasnow, Tyler Hill, Rich Honeywell Jr., Brent Kiermaier, Kevin Lowe, Brandon Lowe, Josh	65 70 73 77 79 83 86 90 94 98 101 104 109 114

Mazza, Chris	134
McClanahan, Shane	137
McHugh, Collin	139
McKay, Brendan	143
Meadows, Austin	147
Mejía, Francisco	153
Padlo, Kevin	156
Patiño, Luis	158
Phillips, Brett	160
Poche, Colin	164
Reed, Cody	167
Richards, Trevor	170
Roe, Chaz	173
Sherriff, Ryan	177
Springs, Jeffrey	180
Strotman, Drew	182
Thompson, Ryan	183
Tsutsugo, Yoshi	186
Wacha, Michael	190
Walls, Taylor	195
Wendle, Joey	197
Yarbrough, Ryan	202
Zunino, Mike	207
NON-ROSTER INVITES	213
Spring Training Roster	211
How the Rays Were Built	212
Non-Roster Players	214
RECORDS & HISTORY	251
Team Records	252
Individual Records	259
Rookie Records	264
Career Leaders	265
Single-Season Leaders	268
Rays Records at Tropicana Field	271
Opponent Leaders vs. TB	273
Monthly Records	274
Fielding Records	276
Home Run Records	279
Attendance Records	283
Miscellaneous Records	285

Award Winners	289
Streaks & Opponents	292
All-Time Roster (Alphabetical)	293
All-Time Roster (Numerical)	299
All-Time Trades	304
2020 Transactions	309
2020 Day-by-Day	312
Yearly Comparison	314
Season Summaries	316
Rays Chronology	319
Opening Day Lineups	323
Historic Box Scores	325
Historic Firsts	327
MLB in St. Petersburg	328
2020 Postseason Review	329
2019 Postseason Review	331
2013 Postseason Review	333
2011 Postseason Review	335
2010 Postseason Review	337
2008 Postseason Review	339
	00,
OPPONENTS	341
OPPONENTS MINOR LEAGUE OPS.	341
	341 352
MINOR LEAGUE OPS.	<b>341 352</b> 353
MINOR LEAGUE OPS. Player Development & Staff	<b>341 352</b> 353
MINOR LEAGUE OPS. Player Development & Staff Affiliates	352 353 354 362
MINOR LEAGUE OPS. Player Development & Staff Affiliates Schedules	352 353 354 362 363
MINOR LEAGUE OPS. Player Development & Staff Affiliates Schedules Single-Season Leaders	352 353 354 362 363 364
MINOR LEAGUE OPS. Player Development & Staff Affiliates Schedules Single-Season Leaders Awards & Honors	352 353 354 362 363 364 367
MINOR LEAGUE OPS.  Player Development & Staff  Affiliates Schedules Single-Season Leaders  Awards & Honors  Minor League Players	341 352 353 354 362 363 364 367 416
MINOR LEAGUE OPS.  Player Development & Staff Affiliates Schedules Single-Season Leaders Awards & Honors Minor League Players Scouting Staff & Int'l. Ops.	352 353 354 362 363 364 367 416 420
MINOR LEAGUE OPS.  Player Development & Staff Affiliates Schedules Single-Season Leaders Awards & Honors Minor League Players Scouting Staff & Int'l. Ops. Amateur Draft History	352 353 354 362 363 364 367 416 420
MINOR LEAGUE OPS. Player Development & Staff Affiliates Schedules Single-Season Leaders Awards & Honors Minor League Players Scouting Staff & Int'l. Ops. Amateur Draft History BROADCAST INFO	341 352 353 354 362 363 364 416 420 424
MINOR LEAGUE OPS.  Player Development & Staff Affiliates Schedules Single-Season Leaders Awards & Honors Minor League Players Scouting Staff & Int'l. Ops. Amateur Draft History  BROADCAST INFO  TROPICANA FIELD  Tropicana Field Information	341 352 353 362 363 364 416 420 429 430
MINOR LEAGUE OPS.  Player Development & Staff Affiliates Single-Season Leaders Awards & Honors Minor League Players Scouting Staff & Int'l. Ops. Amateur Draft History  BROADCAST INFO  TROPICANA FIELD  Tropicana Field Information Ticket Information	341 352 353 363 363 363 367 410 420 429 430 431
MINOR LEAGUE OPS.  Player Development & Staff Affiliates Schedules Single-Season Leaders Awards & Honors Minor League Players Scouting Staff & Int'l. Ops. Amateur Draft History  BROADCAST INFO  TROPICANA FIELD  Tropicana Field Information	

The 2021 Rays Media Guide was published by the Rays Communications department: Dave Haller, Ryan Sheets, Craig Vanderkam, Karly Fisher and Alex Kryah. Layout and design by Erik Ruiz. Additional data provided by the National Baseball Hall of Fame, Elias Sports Bureau, Stats LLC, SABR and Baseball Reference. Printed by MLI Integrated Graphic Solutions. Cover and back cover photos by Will Vragovic / Tampa Bay Rays; Matt Thomas/MLB Photos via Getty Images; Sean M. Haffey/Getty Images; Ronald Martinez/Getty Images.




# DID YOU KNOW?

162 Landing	
Active Roster Limits	21
All-Star Balloting	4
All-Star Games	3
Birthdays	3
Catwalks	24
Community Leaders	1
Cuba and the Rays	21
Debut, Rays to Win MLB	26
Doubleheaders, 7-Inning	27
Doubleheaders, All-Time	24
Draft, 2021 Amateur	18
Ejection Leaders, All-Time	3
Employee Community Outreach Team (ECOT)	
Erik Walker Community Champion	36
Executive, Top Baseball	
Extra-Inning Rules, 2020-21	14
Expansion Draft Selections	31
Former Rays to Manage	2
Ground Rules, Tropicana Field	4
Holidays, Rays Records on	31
Home Run, First At-Bat as Ray	30
Home Run, First PA at Tropicana Field	25
Home Runs, Both Sides of Plate	23
Home Runs, Rays Touch Tank	28
Homegrown Rays	28
Hurricanes	27
Instant Replay	3

Interleague Play	227
International MLB Players	19
Local Rays Players	43
Non-Roster Invites on Opening Day Roster	284
Organization Cycles	364
Organization Hitting Streaks	355
Organization League Champs	365
Organization League MVPs	354
Organization No-Hitters	236
Original Rays	272
Postseason Leaders	82
Pregame Schedule	228
Qualifying Numbers	276
Reiner, Andrés	415
Roberto Clemente Award	49
Rookie Qualifications	103
Save Rule	48
Service Time with Rays, Longest	298
Shortened Seasons	408
Smith, Paul C. and Lopez, Al	291
Special Seats	231
Spring Training Invites	215
Statistics, How to Figure	37
Steal Home, Rays to	266
Three-Batter Minimum	223
Triple Plays	39
Waiver Rules	241
Youngest Rays to Debut	311

— | T<sub>B</sub> |





# RAYS ORGANIZATION



In 2020, the Rays advanced to the second World Series in club history. Globe Life Field in Arlington served as the neutral site for the entire series due to the COVID-19 pandemic. Despite the challenges the pandemic presented, the Rays continued to make an impact on the field and in the community. On June 2, 2020, the organization pledged to commit \$100,000 per year to supporting causes in the fight against systemic racism. Funding is distributed by the Diversity and Inclusion Committee.

WILL VRAGOVIC / TAMPA BAY RAYS

# FRONT OFFICE DIRECTORY

**OFFICERS** 

PRINCIPAL OWNER

Stuart Sternberg

Matt Silverman, Brian Auld

SR. V.P., BASEBALL OPERATIONS/GENERAL MGR. **Erik Neander** 

CHIEF DEVELOPMENT OFFICER

Melanie Lenz

SR. V.P., ADMINISTRATION/GENERAL COUNSEL John Higgins

V.P./CHIEF FINANCIAL OFFICER

Rob Gagliardi

V.P., PUBLIC AFFAIRS &

CORPORATE COMMUNICATIONS

Rafaela Amador

V.P. RASERALI DEVELOPMENT

Peter Bendix V.P., COMMUNICATIONS

**Dave Haller** 

V.P., INFORMATION TECHNOLOGY

Juan Ramirez

V.P. CORPORATE PARTNERSHIPS

**Brian Richeson** 

V.P., PLAYER DEVELOPMENT & INT'L, SCOUTING

**Carlos Rodriguez** 

V.P., TICKET SALES & SERVICE

Jeff Tanzer

V.P., HR & ORGANIZATIONAL ENGAGEMENT

Jennifer Lyn Tran

V.P., STRATEGY & DEVELOPMENT

William Walsh

V.P., MARKETING & CREATIVE SERVICES

Eric Weisberg

V.P., EMPLOYEE & COMMUNITY DEVELOPMENT Bill Wiener Jr.

#### BASEBALL OPERATIONS

SPECIAL ASST. TO THE GENERAL MGR.

**Bobby Heck** 

SR. ADVISOR, SCOUTING/BASEBALL OPERATIONS

R.J. Harrison

SR. ADVISOR, PLAYER DEVELOPMENT & RASERALL OPERATIONS

**Mitch Lukevics** 

SR. DIR., PRO PERSONNEL & PRO SCOUTING

**Kevin Ibach** 

SR DIR AMATEUR SCOUTING

Poh Metzler

SR. DIR., BASEBALL SYSTEMS

**Rrian Plexico** 

DIR., BASEBALL RESEARCH & DEVELOPMENT

Will Cousins

DIR., STAFF DEVELOPMENT & RECRUITING Chanda Lawdermilk

DIR RASERALI OPERATIONS

**Hamilton Marx** DIR., BASEBALL PERFORMANCE SCIENCE

Joe Myers DIR., DEVELOPMENT STRATEGY

Sandy Sternberg

DIR., TEAM TRAVEL & LOGISTICS

**Chris Westmoreland** 

ASST. DIR., PRO PERSONNEL & PRO SCOUTING

Rvan Bristow

ASST. DIR., BASEBALL RESEARCH & DEVELOPMENT

Anirudh Kilambi

SPECIAL ASST., BASEBALL OPERATIONS **Denard Span** 

PRO PERSONNEL SPECIALIST

Mike Brown, Jason Cole,

Jason Grey, Michael Langill

SPECIAL ASSIGNMENT SCOUT

Fred Repke

PRO SCOUT

Ken Califano, Max Cohen, J.D. Elliby, Jose Gomez, Carlos Herazo, Nate Howard, Ken Kravec, Dave

Myers, Jaylon Pimentel, Eduardo Sanchez, Jeff Stewart

PRO SCOUT, PART-TIME Wood Myers, Tyler Stohr

MGR., BASEBALL ADMINISTRATION Samantha Bireley

MGR., MAJOR LEAGUE OPERATIONS Jeremy Sowers

MGR., PERFORMANCE SCIENCE

Ryan Pennell

SR. DATABASE ARCHITECT, BASEBALL SYSTEMS

Clayton Elger

DEVELOPER III. BASEBALL SYSTEMS

Brandon Cordell, Daniel Nolan

UI/UX DEVELOPER II. BASEBALL SYSTEMS

Luke Fair

DEVELOPER II. BASEBALL SYSTEMS

Ryan Kelley, Avery Wilkening PRODUCT DESIGNER II. BASEBALL SYSTEMS

Lauren Griffin

BIOMECHANIST

Mike McNally

DEVOPS ENGINEER Louis Palma

ANALYST, PERFORMANCE SCIENCE

Keegan Henderson

ANALYST, BASEBALL DEVELOPMENT

Jeff Sullivan LEAD ANALYST, BASEBALL

RESEARCH & DEVELOPMENT

**David Marshall, Taylor Smith** ANALYST, BASEBALL RESEARCH & DEVELOPMENT

Salem Marrero, Michael McClellan, Jason Pellettiere, Michael Topol, John Williams

ANALYST, PRO PERSONNEL & PRO SCOUTING

Tyler Chamberlain-Simon

JUNIOR ANALYST, RESEARCH & DEVELOPMENT Vibhor Agarwal, Josh Arthurs, Emmie Dolfi

JUNIOR DATA TECHNICIAN, BASEBALL RESEARCH & DEVELOPMENT

Ben Smith

ASST., ADVANCE SCOUTING & REPLAY **Bobby Kinne** 

ASST., BASEBALL DEVELOPMENT

Brad Ballew, Dani Dockx

ASST., BASEBALL OPERATIONS Mark Watson

ASST., PERFORMANCE SCIENCE

Allison DeKuiper, Mike Lambiaso, Vishnu Sarpeshkar

ORTHOPEDIC TEAM PHYSICIAN Dr. Koco Eaton

ASST. ORTHOPEDIC PHYSICIAN

Dr. Douglas Carlan MEDICAL TEAM PHYSICIAN

Dr. John A. Gross

ASST. MEDICAL TEAM PHYSICIAN Dr. Christopher Salud

TEAM CHIROPRACTOR

Dr. Christopher Williams

MASSAGE THERAPIST Ray Allen

HEAD OF MENTAL PERFORMANCE

Justin Su'a

HEAD ATHLETIC TRAINER Joseph Benge

FIRST ASST. ATHLETIC TRAINER

Mark Vinson

ASST. ATHLETIC TRAINER Mike Sandoval

MAJOR LEAGUE MEDICAL COORD.

Paul Harker MAJOR LEAGUE STRENGTH & CONDITIONING COACH

Trung Cao

MAJOR LEAGUE STRENGTH & CONDITIONING ASST.

Joey Greany

BULLPEN CATCHER

Misha Dworken, Jean Ramirez

LEAD SPORTS DIFTITIAN

Ryan Harmon ASST., MAJOR LEAGUE FOOD SERVICES

Jonah McElwee

VIDEO COOPD **Chris Fernandez** 

HEAD HOME CLUBHOUSE & EQUIPMENT MGR.

Tyler Wall

ASST HOME CHIRHOUSE

Torian Sands

CLUBHOUSE ASST., UMPIRES Scott Cursi

ASST. HOME CLUBHOUSE MGR.

Thomas Culkin

CLUBHOUSE ATTENDANT Gerald Culkin, Tommy Kehl

HEAD VISITING CLUBHOUSE MGR.

**Brandon Richesin** 

ASST, VISITING CLUBHOUSE MGR. Tom Bernier

VISITING CLUBHOUSE STAFF Nick Cowan

#### PLAYER DEVELOPMENT & SCOUTING

DIR., MINOR LEAGUE OPERATIONS

Jeff McLerran

DIR., INT'L. OPERATIONS Patrick Walters

DIR., INT'L. SCOUTING

Steve Miller

ASST. DIR., MINOR LEAGUE OPERATIONS

**George Pappas** 

ASST. DIR., MINOR LEAGUE OPERATIONS & BASEBALL DEVELOPMENT

Simon Rosenbaum

DIR., PITCHING DEVELOPMENT **Dewey Robinson** 

ASST, DIR., PITCHING DEVELOPMENT

Winston Doom

ASST. DIR., HITTING DEVELOPMENT Cole Figueroa

ASST. DIR., INT'I., OPERATIONS

Ronnie Blanco COORD., AMATEUR SCOUTING

Jeff Johnson

MINOR LEAGUE VIDEO COORD.

**Brett Ebers** SR. ADMINISTRATOR, MINOR LEAGUE &

INT'I OPERATIONS

Giovanna Rodriguez

ADMINISTRATOR, AMATEUR SCOUTING **Sydney Malone** 

MENTAL PERFORMANCE COACH

Jenny Ferriter, Kris Goodman, Carla Hodel, Josh Kozuch

ASST., MINOR LEAGUE OPERATIONS Wilson Made, Isha Rahman

ADVISOR, PLAYER EDUCATION Milton Jamail



EMPLOYEE ASSISTANCE PROGRAM Vince Lodato

CONSULTANT, INT'L, OPERATIONS John Gilmore

FIFI D COORD

Alejandro Freire, Michael Johns

HITTING COORD.

Greg Brown, Dan DeMent, Steve Livesey

PITCHING COORD.

Rolando Garza, Jorge Moncada

CATCHING COORD

**Tomas Francisco** 

INFIFI D COORD

Ivan Ochoa

OUTFIELD & BASERUNNING COORD.

Chris Prieto

EDUCATION COORD. **Lenore Sutton** 

I ATIN AMERICA CULTURAL COORD.

Jairo De La Rosa MEDICAL COORD. **Aaron Scott** 

REHAR COORD

Joel Smith

LATIN AMERICA MEDICAL COORD Chris Tomashoff

STRENGTH & CONDITIONING COORD.

**Pat Trainor** 

MINOR LEAGUE NUTRITION COORD.

Stephanie Miezin

MINOR LEAGUE SPORT DIETITIAN

Al Roth

EQUIPMENT MGR. Tim McKechney

ASST. EQUIPMENT MGR.

Shane Rossetti

MINOR LEAGUE CATERING/CLUBHOUSE ASST.

Sean Jones NATIONAL CROSSCHECKER Chuck Ricci

PITCHING CROSSCHECKER

Ryan Henderson

REGIONAL SUPERVISOR, AMATEUR SCOUTING

Jeff Cornell, Kevin Elfering, Brian Hickman, Jake Wilson

AREA SCOUT, AMATEUR SCOUTING

Matt Alison, Steve Ames, James Bonnici, Zach Clark, Tom Couston, Rickey Drexler, Brett Foley, Tim Fortugno, David Hamlett, Luke Harrigan, Joe Hastings, Milt Hill, Jaime Jones, Paul Kirsch, Landon Lassiter, Reggie Lawson, Pat Murphy, Greg Whitworth

AMATEUR SCOUT PART-TIME

Jose Hernandez, Josh Jackson, Gilberto Martinez, Casey Onaga, Jack Sharp, David Jorn, Marcos Tovar, Lou Wieben

AREA SCOUT & INT'L. CROSSCHECKER Victor Rodriguez

INT'L. CROSSCHECKER

Brad Budzinski

BRAZIL SCOUT

Tiago Campos

COLOMBIA SCOUT

Angel Contreras, Alexander Zuniga CURAÇÃO SCOUT

Chairon Isenia

DOMINICAN REPUBLIC SCOUTING SUPERVISOR **Daniel Santana** 

DOMINICAN REPUBLIC REGIONAL CROSSCHECKER

**Rigo De Los Santos** 

DOMINICAN REPUBLIC SCOUTING COORD. Manuel Castillo

DOMINICAN REPUBLIC SCOUT

Miguel De La Cruz, Felix Fermin Jr., Remmy Hernandez, Jorge Perez

KOREA SCOUT Joe Park

ΙΔΡΔΝ SCOUT Tateki Uchibori

MEXICO SCOUT

Karla Espinoza, Jesus Valdez

PANAMA SCOUT **Gustavo Zapata** 

TAIWAN SCOUT

Keith Hsu

VENEZLIELA CROSSCHECKER

William Bergolla

VENEZUELA SCOUT

Juan Castillo, Carlos León, Marlon Roche, Frank Tineo

ADMINISTRATOR, DOMINICAN

REPUBLIC OPERATIONS

Jeremy Sanders

SUPERVISOR, DOMINICAN REPUBLIC FACILITY OPERATIONS

Yunior Medina

ASST., BASEBALL OPERATIONS, DOMINICAN REPUBLIC

Juan Polanco

ADMINISTRATIVE ASST., VENEZUELA OPERATIONS

**Heydi Nieves** DOMINICAN REPUBLIC HITTING COORD.

Rafael Guerrero DOMINICAN REPUBLIC STRENGTH &

CONDITIONING COORD.

César Gutierrez

DOMINICAN REPUBLIC ATHLETIC TRAINER Oscar Orengo

DOMINICAN REPUBLIC VIDEO ASST.

Luis Medina

ADMINISTRATION

FINANCIAL ANALYST

Juan Dominguez SR. COORD., PURCHASING

Mike Yodis

SR. COORD., MAIL SERVICES

Sam Reams

EXECUTIVE ASST. Diane Villanova

## **BROADCASTING**

SR DIR BROADCASTING Larry McCabe

MGR., BROADCASTING **Christopher Mueller** 

TELEVISION BROADCASTER **Brian Anderson, Dewayne Staats** 

RADIO BROADCASTER

Andy Freed, Dave Wills PRE- AND POSTGAME ANNOUNCER

Neil Solondz

SPANISH RADIO BROADCASTER

Enrique Oliu, Ricardo Taveras

MGR., BASEBALL COMMUNICATIONS

#### COMMUNICATIONS

DIR., COMMUNICATIONS

Ryan Sheets

Craig Vanderkam MGR., COMMUNICATIONS

**Karly Fisher** COORD., COMMUNICATIONS

Alex Kryah

SPANISH TRANSLATOR **Manny Navarro** 

JAPANESE TRANSLATOR

**Brian Tobin** KORFAN TRANSLATOR

Steve Nam

#### CORPORATE PARTNERSHIPS

DIR., CORPORATE PARTNERSHIPS **Anthony Rioles** 

DIR., CORPORATE PARTNERSHIP SERVICES Sean Liston

MGR.. CORPORATE PARTNERSHIPS SERVICES & ACTIVATIONS

**Kelsev Gomes** 

MGR., CORPORATE PARTNERSHIPS Ashlev Austin, John Pope

#### EMPLOYEE & COMMUNITY **ENGAGEMENT**

EXECUTIVE DIR., RAYS BASEBALL FOUNDATION Stephen Thomas

DIR., COMMUNITY ENGAGEMENT

**David Egles** 

MGR., COMMUNITY IMPACT

**Kimberly Couts** SR. COORD., HUMAN RESOURCES Allyson Shatz

SR. COORD., COMMUNITY ENGAGEMENT Will Wetzel

ADMINISTRATOR, EMPLOYEE ENGAGEMENT Tom Melodayo

#### **FINANCE & ACCOUNTING**

SR. DIR., CONTROLLER

Pat Smith DIR., FINANCIAL PLANNING & ANALYSIS

Jason Gray

ASST. CONTROLLER Karen Sanborn

MGR., ACCOUNTING Amanda Hudson, Rebecca Ray

MGR PAYROLL Lisa Little

ADMINISTRATOR, ACCOUNTS PAYABLE Megan Gilbertson

# **GAME OPERATIONS**

DIR GAME PRESENTATION & PRODUCTION Michael Weinman

DIR., FAN EXPERIENCE Scott Wilson

DIR., PROMOTIONS

Stephon Thomas MGR., ADVERTISING Josh White

MGR., PROMOTIONS & EVENTS **Kassidy Carlson** 

MGR., MULTIMEDIA PRODUCTION

Sterling McLean

ENGINEER, CONTROL ROOM OPERATIONS

Joe Clatch

SPECIALIST, MOTION GRAPHICS

**Bob Booth** 

SPECIALIST, MULTIMEDIA

Terra Pinckley

SR. COORD., GAME PRESENTATION

COORD., PROMOTIONS & EVENTS

Katherine Lucas COORD., FAN ENGAGEMENT

Sarah Edeker

COORD., MASCOT Will Harris

## INFORMATION TECHNOLOGY

MGR., HELP DESK

Marc Schneider

Steven Xiong

MGR., INFORMATION TECHNOLOGY Elpidio Ortega

JUNIOR ADMINISTRATOR **Nicolas Meneses** 

SR. COORD., HELP DESK Christian Ramirez COORD., HELP DESK AJ Westcott, Ty Yang



ASST., AV SVC & INFORMATION TECHNOLOGY

ASST., AV SVC & I.T. INFRASTRUCTURE **Seng Singnoth** 

# MARKETING & CREATIVE SERVICES

DIR., MARKETING & CREATIVE SERVICES **Emily Miller**MGR., MARKETING & CREATIVE SERVICES

MJ Burns, Nikki D'Aurelio

MGR., DIGITAL MARKETING

Ryan Delgado

COORD., DIGITAL MARKETING Erin Hodges

COORD., VIDEO

Bailey Inglis, Kaitlyn Young

#### **PUBLICATIONS & GRAPHICS**

DIR., CREATIVE
Warren Hypes
GRAPHIC DESIGNER
Vincent Caffiero, Erik Ruiz,
JOHN CHARLES WALESHOCK
TEAM PHOTOGRAPHER
WILL VAGOVIC

#### STADIUM OPERATIONS

SR. DIR., BUILDING OPERATIONS **George Dowling** 

SR. DIR., SECURITY & STADIUM OPERATIONS

Jim Previtera SR. DIR., PARTNER & VIP RELATIONS

Cass Halpin
HEAD GROUNDSKEEPER, RAYS &

DIR. OF OPERATIONS, CHARLOTTE SPORTS PARK

Dan Moeller

DIR., BUILDING OPERATIONS

Chris Raineri

DIR., SECURITY

Steve Esten

DIR., STADIUM OPERATIONS

DIR., STADIUM OPERATION: Mike Ferrario

MGR., SYSTEMS

Eric Kampfmann

MGR., OPERATIONS & SPECIAL EVENTS

Austin Mitchell

SR. COORD., EVENTS

Jessica Smith

COORD.. STADIUM OPERATIONS

Garrett Johnson

Elijah Flewellen

SECURITY GUARD

Moustapha Faye, Steve McHenry, Vinny Paolozzi

#### STRATEGY & DEVELOPMENT

DIR., CONCESSIONS & RETAIL

**Josh Momberg** 

DIR., PUBLIC AFFAIRS & CORPORATE COMMUNICATIONS

Devin O'Connell

DIR., STRATEGY & DEVELOPMENT

Robbie Artz

MGR., STRATEGY & DEVELOPMENT
Michael Dudek

COORD., PUBLIC AFFAIRS **Devyn Amara** 

#### **TICKET SALES & SERVICE**

DIR., TICKET OPERATIONS
Robert Rennett

DIR., TICKET SALES & SERVICE

Dan Newhart

DIR., TICKET SERVICES & TECHNOLOGY

Matt Fitzpatrick

ASST. DIR., TICKET OPERATIONS

Ken Mallory

MGR., TICKET OPERATIONS

Karen Jones

MGR., TICKET SALES STRATEGY & OPERATIONS **Jimmy Reed** 

MGR., TICKET SALES

Jeane Drury, Ryan Sullivan

SR. COORD., TICKET SALES
Victor Hagenbucher

COORD., TICKET SERVICES & TECHNOLOGY

Kayce Contatore

COORD., TICKET TECHNOLOGY

Maxine Rice

TICKET SALES ACCOUNT EXECUTIVE

Michael DeTroia, Carson Echelmeyer, Derek Ewing, Meagan Hunter, Alexa Restante, Daniel Schonborn

SEASON TICKET SERVICES SPECIALIST Emilee Bell, Kenzie Dill, Matt Gianoni, Megan Paul

#### **OWNERSHIP**

Stuart Sternberg (Principal Owner), Andrew Cader, Randy Frankel, Gary Goldring, Mobert Kleinert, Stephen Levick, MacDougald Family Limited Partnership, Gary Markel, Timothy Mullen, Arthur Nagle, Daniel O'Connell, Frank Richardson, Ken Ringhaver, Mark Ringhaver, Thomas Sansone, Gus Stavros, Stephen Waters

#### **DID YOU KNOW?**

## **162 LANDING**

In 2012, the Rays introduced a new seating area to commemorate the team's dramatic clinching of the 2011 AL Wild Card in Game 162, the final day the regular season. The Seminole Hard Rock Tampa 162 Landing is located off Left Field Street at the point where Evan Longoria's 12th-inning walk-off home run landed, clinching the Rays third postseason berth. The entrance to the area is open to the public, and includes a timeline chronicling the events at Tropicana Field and Oriole Park at Camden Yards from that historic evening. The area also features a screen with video highlights and interviews, as well as unique photos and displays, all surrounding Game 162.





# BUSINESS OPERATIONS



## STUART STERNBERG / PRINCIPAL OWNER

The 2021 season is the 16th under the leadership of Principal Owner Stuart Sternberg, who assumed control of the franchise in October 2005. Today, the massive rebranding of the club entering 2008 marks a watershed for two distinct eras of Rays baseball.

In the 13 seasons since then, the Rays own the 5th-best record in baseball at 1,081-924 (.539) and have made six trips to the postseason, including three AL East division titles (2020, 2010, 2008) and two World Series appearances (2020, 2008). During this span, only three clubs (Dodgers, Yankees, Cardinals) have reached the postseason more often than the Rays, and only two (Dodgers, Giants) have competed in more World Series. This success comes after the Devil Rays amassed the majors' worst record at 645-972 (.399) over the club's first decade of existence.

"Sternberg is the connective tissue running through the two [World Series] teams," wrote Richard Justice on MLB.com. "His taking over the Rays in 2005 began one of the great turnarounds in baseball history, from one of the least successful franchises to one of the best."

Sternberg has built an organization that encourages experimentation and nurtures new ideas. In 2008 and again in 2019, Baseball America named the Rays its MLB Organization of the Year. This environment has cultivated some of the top leadership talent across the game, including numerous managers and general managers for both small- and large-market teams.

"You want to know why they have so many innovative strategies?" wrote *Tampa Bay Times* columnist John Romano. "Because owner Stu Sternberg is not constantly looking over their shoulders, tallying up every success and failure."

The ingenuity extends to other areas of the business, as well. In June 2019, Sternberg and the Rays introduced an innovative plan for the team to build new home ballparks in both Tampa Bay and Montreal and divide its home games across both geographies.

Sternberg takes great pride in the organization's community service and commitment to its employees. Under his leadership, an employee-first culture defines the organization. It is fostered through myriad initiatives, including a wellness program and a staff-led service group, the Employee Community Outreach Team (ECOT). As part of this commitment to community, all employees are urged to spend one paid day each month volunteering. To date, total volunteer hours for the organization exceed 38,500.

Over the past four years, Sternberg and his partners have invested more than \$20 million of capital improvements to Tropicana Field—including new LED lights throughout the stadium; an overhauled food, beverage and retail space; and the Left Field Ledge. Since 2005, the Rays total investment in upgrading Tropicana Field is more than \$50 million.

Under his direction, the Rays have implemented a wide variety of fan-friendly policies. The organization was the first major league team to convert its ballpark to a cash-free facility, reducing wait times by up to 50 percent at concession and retail locations. The Rays commitment to technology and innovation has continued in recent years, and accelerated in the wake of COVID-19, with investment in new technologies and building systems to support mobile ticketing, mobile payments and promote a contactless and frictionless fan journey. The Rays also have been rated by ESPN as one of the most affordable experiences in all of sports.

Sternberg serves as chairman of MLB's Strategic Planning Committee. He is also a member of both MLB's Executive Council and its Diversity and Inclusion Board. Additionally, Sternberg is a member of the board of advisors of Moffitt Cancer Center.

Prior to his ownership of the Rays, Sternberg spent 25 years in the financial securities industry, serving as a partner in Spear, Leeds & Kellogg and then as a partner and managing director at Goldman Sachs, from which he retired in 2003. Sternberg and his wife, Lisa, have four children. He resides in St. Petersburg.



## MATT SILVERMAN / PRESIDENT

Matt Silverman enters his 18th season with the Rays and 13th as team president. Together, he and Brian Auld lead the club's operations both internally and externally, including an innovative "Sister City" plan for the team to build new home ballparks in both Tampa Bay and Montreal and share its home games across both geographies.

Silverman returned to the team president role in the fall of 2017 after serving three seasons (2015-17) as president of baseball operations. He was first promoted to team president in October 2005 at the age of 29, and over the next nine years guided the

franchise through the most progressive growth stage in its history. At the top of the list is the revitalization of the Rays. In the fall of 2007, Silverman directed a complete organizational rebranding including a new name, colors, uniforms and logo, a bright yellow sunburst.

While steering the baseball operations department, Silverman oversaw significant leadership changes, both on the field and in the front office. During this time, he and his staff engineered 36 trades involving nearly 100 players, restocking the organization's minor league pipeline (including the July 2017 signing of Dominican shortstop Wander Franco, now the game's consensus No. 1 prospect). In December 2014, he hired Kevin Cash to become the fifth manager in Rays history. In November 2016, he elevated Erik Neander and others within the baseball operations department. One year later, his move back to team president completed the transition of baseball leadership, passing the baton to Neander as the team's top-ranking baseball official. Neander and Cash would eventually be recognized as MLB Executive of the Year and AL Manager of the Year, respectively.

Silverman is board chairman of Starting Right, Now, which helps homeless high school students reach their potential. He is in his eighth year as the first chairman of the board of the Positive Coaching Alliance Tampa Bay, a national nonprofit providing youth and high school athletes a positive, character-building youth sports experience. He also serves on the board of the Rays Baseball Foundation.

Prior to joining the Rays, Silverman worked closely with Stuart Sternberg at Goldman Sachs and orchestrated Sternberg's purchase of controlling interest in the franchise. In 2018, Silverman and Auld oversaw the Rays purchase of the Tampa Bay Rowdies USL soccer team, based in St. Petersburg. They now also serve as vice chairmen of the Rowdies, overseeing all franchise operations.

The Dallas native first met Auld in high school, and they graduated one year apart. He holds a bachelor of economics degree from Harvard University. Matt and his wife, Andrea, reside in St. Petersburg with their three daughters: Alexa, Samantha and Casey.

#### **DID YOU KNOW?**

## TOP-RANKING BASEBALL EXECUTIVES

The Rays have had four top-ranking baseball executives in franchise history.

Chuck LaMar, Senior VP, Baseball Operations & General Manager	7/19/95-10/6/05
Andrew Friedman, Executive VP, Baseball Operations	11/3/05-10/14/14
Matt Silverman, President, Baseball Operations	10/14/14-11/1/17
Erik Neander, Senior VP, Baseball Operations & General Manager	11/1/17-Current







#### BRIAN AULD / PRESIDENT

Brian Auld begins his 16th season with the Rays and his seventh in his current position as team president. Together, he and Matt Silverman lead the club's operations both internally and externally, including an innovative plan for the team to build new home ballparks in both Tampa Bay and Montreal and divide its home games across both geographies.

In his tenure as team president, Auld has brought a renewed focus to the Rays mission—to energize the community through the magic of Rays baseball—by redoubling the Rays commitment to its community and to its employees.

Under Auld's leadership, the Rays have developed a thriving workplace culture. In addition to paid parental leave, adoption benefits, paid volunteer time and a wellness initiative, the Rays created a \$10 minimum wage for all part-time employees.

In 2018, Auld and Silverman oversaw the Rays purchase of the Tampa Bay Rowdies USL soccer team, based in St. Petersburg. They now also serve as vice chairmen of the Rowdies, overseeing all franchise operations.

Prior to Auld's promotion to team president, he oversaw a wide spectrum of the team's business operations, including the human resources, information technology, marketing, ticket sales, fan experience and stadium operations departments. Auld joined the Rays in June 2005 as director of planning and development, where he worked closely with Silverman to define organizational priorities and assist with the transition in ownership. Soon after, he played a key role in establishing the Employee Community Outreach Team (ECOT). All Rays staff may spend up to one paid workday each month volunteering in the community and ECOT assists by finding opportunities.

Before joining the Rays, Auld attended Harvard Business School, where he earned his MBA focusing on managing human capital, marketing and finance. Auld's previous work experience includes serving as lead teacher and director of development for the East Palo Alto Charter School in California.

Born in Berkeley, Calif., Auld received a bachelor's degree in economics and master's degree in education from Stanford University, where he also captained the lacrosse team. He and Silverman met in high school in Dallas, and graduated one year apart. Brian is proud to claim that he once trekked to the bottom of Mount Everest.

He currently serves on the board of directors of the Rays Baseball Foundation, Big Brothers Big Sisters of Tampa Bay and CEOs Against Cancer. In addition, he serves on the Heart Ball Cabinet for the American Heart Association, the Sports Advisory Council for Special Olympics Florida and the executive committees of the Tampa Bay Partnership and the St. Petersburg Economic Development Corporation, where he also serves on the Tropicana Field Site Redevelopment committee.

He and his wife, Molly, reside in St. Petersburg and are proud parents of two daughters, Lucy and Mia, and a son. Jack.

#### **DID YOU KNOW?**

#### ECOT / RAYS EMPLOYEE COMMUNITY OUTREACH TEAM

Established in April 2008, the Rays Employee Community Outreach Team provides invaluable, voluntary man hours to community service agencies that enhance or improve the quality of life in the communities it serves. ECOT's philanthropic efforts give the Rays a year-round, goodwill presence in the community. Service projects are chosen from ideas suggested by employees.

"As part of our Employee Community Outreach Team program, we encourage all employees to take one paid day each month to volunteer in the committy," said Rays President Brian Auld.

In total, Rays employees have logged more than 38,500 volunteer hours split between monthly ECOT events and other ongoing projects, including Meals On Wheels, Big Brothers Big Sisters mentoring program and time spent at the Ronald McDonald House.







## MELANIE LENZ / CHIEF DEVELOPMENT OFFICER

Melanie Lenz was named chief development officer in January 2018. Lenz joined the Rays in November 2006 and was responsible for managing the design and construction of the Rays spring training facility in Charlotte County. In addition to the management of capital projects for the Rays, she oversees the organization's key strategic initiatives including the Rays brand extension within the television market, management of key business relationships, business analytics activities and long-term facilities planning. Lenz attended the University of Pittsburgh's Graduate School of Public and International

Affairs, and received her master's degree in urban and regional planning in 1999. She earned her bachelor's degree from Duquesne University in 1995. She serves on the board of directors for the Downtown Tampa Partnership, St. Petersburg Downtown Partnership and Zoo Tampa. Melanie and her husband, Kurt, reside in St. Petersburg with their two sons.



# JOHN P. HIGGINS SENIOR VICE PRESIDENT OF ADMINISTRATION/GENERAL COUNSEL

John P. Higgins joined the Rays organization as its first employee on April 1, 1995, when he was named the team's senior vice president and general counsel. From 1999 through 2007, he also served as the organization's chief financial officer and in January 2016 he recommenced oversight of the team's accounting and finance department. Higgins has practiced law in the Tampa Bay area since 1979, specializing in corporate, commercial and real estate law. He is also a certified public accountant. For three years, he represented

Vince Naimoli and the rest of the Tampa Bay ownership group in its efforts to acquire a Major League Baseball franchise. In addition to his responsibilities with the Rays, he is "of counsel" to the Holland & Knight law firm. Higgins currently serves as a member of the board of directors of the Rays Baseball Foundation. He is also past chairman of the St. Petersburg Area Chamber of Commerce as well as PARC. He was the recipient of the 2013 Clutch Hitters Award from the Clutch Hitters of Tampa Bay organization. Higgins received his bachelor of business administration degree from the University of Notre Dame in 1975 and his juris doctorate degree from Duke University School of Law in 1979. He resides in St. Petersburg, his home since 1960, with his wife, Robin. They have two sons, Sean Patrick and Patrick Ryan, and two grandchildren, Ryan Matthew and Jordan Riley.



## ROB GAGLIARDI / VICE PRESIDENT/CHIEF FINANCIAL OFFICER

Rob Gagliardi was named chief financial officer in 2015. He oversees all accounting and finance operations for the Rays organization. Gagliardi joined the Rays in August 2007, bringing with him more than 15 years of managerial experience in developing and implementing financial-based initiatives for industry leaders Comcast and Ernst & Young. Previously, he was vice president of finance at Comcast, overseeing the Maryland, Delaware and Richmond region. Prior to Comcast, he worked for more than seven years at Ernst & Young, where he left as a senior manager in their assurance and

advisory business services group. A Philadelphia native, Gagliardi earned a bachelor's degree in accounting from Villanova University and is a certified public accountant. He serves on the governance board for the Tampa Metro YMCA and was a 2017 finalist for the Tampa Bay Business Journal's CFO of the Year award. Rob and his wife, Gabrielle, reside in Tampa with their two children, Isabella and Max.





# RAFAELA A. AMADOR VICE PRESIDENT, PUBLIC AFFAIRS & CORPORATE COMMUNICATIONS

Rafaela A. Amador Fink joined the Rays in June 2014 and was promoted to vice president in January 2019. She leads all public affairs efforts and serves as the club's government affairs liaison. Additionally, she works across departments to ensure consistent and effective communication of business issues and manages all crisis communications. Prior to joining the Rays, Rafaela served as an account director at a public relations and public affairs firm, was vice president of public affairs and communications at the

Greater Tampa Chamber of Commerce, worked in local politics and taught high school English. She received a 2009 Ford Foundation Fellowship for Regional Sustainable Development through the American Chamber of Commerce Executives and traveled to various cities in the U.S. and China throughout her course of study. Amador holds a bachelor's in international studies with a Spanish minor from the University of South Florida. She serves on the board of directors for Community Tampa Bay and the Tampa Bay Sports Commission, and is a member of the Tampa Bay Partnership's Racial Equity Task Force, the Tampa Bay Area Committee on Foreign Relations and USF's Women in Leadership and Philanthropy. She was also a founding board member of the New Leaders Council Tampa Bay chapter and served as an Honorary Commander at MacDill Air Force Base. She lives in Tampa with her husband, Jason, and son, Maddox.



# **DAVE HALLER** / VICE PRESIDENT, COMMUNICATIONS

Dave Haller begins his 14th season with the Rays, his fifth year leading the communications department and third as vice president. In this role, he oversees the club's communications efforts, including its publications and player and media relations. He joined the Rays in November 2007 as a communications coordinator and three years later was promoted to director. Dave has worked nine postseasons in various media relations capacities. Before joining the Rays, he interned for the Indians, Padres and Triple-A Columbus Clippers. He currently serves on the board of directors at Covenant Academy

in Pinellas Park. The Delaware, Ohio, native graduated from Taylor (Ind.) University with a bachelor's in business management. He and his wife, Chelsea, live in St. Petersburg with their sons, Simon and Jude.



# JUAN RAMIREZ / VICE PRESIDENT, INFORMATION TECHNOLOGY

Juan Ramirez was named vice president of information technology in January 2015. Ramirez is responsible for the Rays technology strategies and operations. He manages the Rays information technology/audio and visual department and works across all segments of the organization to best utilize technology to improve the Rays digital infrastructure. Since his arrival in 2006, he has focused on maximizing network and application performance while relying on strong network infrastructure, centralized storage and virtualization. Ramirez has achieved his Cisco CCNP. Microsoft MCSE and VMWare VCP to retain

hands-on technical skills and develop new strategies as the information technology field evolves. Ramirez earned his bachelor's degree in computer information systems and retains many top information technology certifications. He and his wife, Nelly, reside in Tampa with their three children: Christian, Nelly and Kenya.





# **BRIAN RICHESON** / VICE PRESIDENT, CORPORATE PARTNERSHIPS

Brian Richeson is entering his 15th season with the Rays and his 24th season in baseball. As vice president of corporate partnerships, he oversees the corporate partnership sales and service for both the Rays and Tampa Bay Rowdies and outreach to the business community, with a focus on developing fully integrated season-long relationships with local, regional and national companies. He joined the Rays in 2007 after eight years with the Diamondbacks as director of season ticket sales. He began his career with the Royals group sales department in 1998. Richeson earned his bachelor's degree from the University

of Missouri. He currently serves on the executive board of directors of Leadership Tampa Bay, board of directors of the Hillsborough Education Foundation and advisory board of Visit Tampa Bay, and is an Honorary Commander at MacDill Air Force Base. He and his wife, Nichole, reside in Tampa with their son, Brett.



# **JEFF TANZER** / VICE PRESIDENT, TICKET SALES & SERVICE

Jeff Tanzer was named vice president of ticket sales and service in January 2018. In this role, Tanzer oversees all areas of ticket sales, service and retention including season tickets, group tickets, suite sales, ticket operations and ticket technology. Tanzer is entering his 16th season with the Rays. He joined the Rays in 2006 after working with the Atlanta Hawks and Atlanta Thrashers (2002-06) and Marlins (1998-2002) in a variety of ticket sales and sales management roles. He began his career in minor league baseball with the Lake Elsinore Storm in 1998. Tanzer earned his bachelor's degree in

mass communication/public relations from the University of South Florida and his master's degree in sports administration from St. Thomas University. He currently serves on the executive board of directors for the Boys and Girls Clubs of the Suncoast. He and his wife, Shannon, reside in St. Petersburg.



JENNIFER LYN TRAN
VICE PRESIDENT, HUMAN RESOURCES & ORGANIZATIONAL ENGAGEMENT

Jenn Tran was named vice president of human resources and organizational engagement in January 2017. A native of south St. Petersburg, Tran will reach 25 years of service to the Rays in April. She joined the Rays organization in 1996 as a member of the finance and administration department, and has served several areas of the organization since then. She presently oversees human resources and organizational engagement, with a focus on company culture, community initiatives and employee wellness. In 1994, prior

to joining the Rays, Tran worked for the City of St. Petersburg during its pursuit of a Major League Baseball franchise. Jenn earned her bachelor's degree in business management from Eckerd College. She currently maintains her senior certified professional designation from the Society for Human Resource Management. Jenn resides in Clearwater with her three dogs and also enjoys spending time at her cabin in North Georgia.

DID YOU KNOW?

# **COMMUNITY LEADERS**

Entering the 2021 season, the Rays front office staff has representatives on more than 50 charitable advisory/foundation boards in the Tampa Bay area. Those organizations are focused on issues involving education, arts and culture, health/wellness, economic development, education, social responsibility, sports/recreation and tourism.





**BROADCAST INFORMATION** 



## **BILL WALSH** / VICE PRESIDENT, STRATEGY & DEVELOPMENT

Bill Walsh was named vice president of strategy and development in January 2015. Since joining the Rays in 2007, Bill has led a number of business development efforts for the club, including capital projects management, digital and mobile strategy, market analysis, technology investment and business analytics. Prior to his work with the Rays, Bill served as vice president of real estate development for the New York City Economic Development Corporation during the Bloomberg administration, where he worked with developers and community groups on public-private partnership projects totaling

over \$1 billion in private investment. Bill earned a master's degree from Columbia University in 2003, where he studied urban planning and development. He received a bachelor's degree from the University of Connecticut in 2001 and remains an avid fan of Huskies basketball. Bill serves on the Board of Governors of the St. Petersburg Area Chamber of Commerce and the ULI Tampa Bay Leaders Council, and was named Big Brother of the Year in 2012 through his volunteer activities with Big Brothers Big Sisters of Pinellas County. He and his wife, Audra, live in St. Petersburg with their three children: Teddy, Clara and Jacqueline.



# **ERIC WEISBERG** / VICE PRESIDENT, MARKETING & CREATIVE SERVICES

Eric Weisberg was named vice president of marketing and creative services in January 2018. Weisberg joined the Rays in 2008 as manager of customer service. He was instrumental in creating a fun, positive service culture that emphasized fan engagement. After nine years on the fan experience side, Weisberg was tabbed to restructure and help lead the marketing and creative services team. In his current role, he oversees advertising, promotions, events, digital marketing, fan experience and all creative services for the team. Prior to the Rays, Eric was the assistant director of guest services

for the Kansas City Zoo and spent nearly 12 years in broadcast marketing roles for the Radio Disney Network and Walt Disney Parks and Attractions. He earned his bachelor's degree in radio, television and film from the University of Maryland. Eric and his wife, Mindy, reside in Riverview with their two girls, Abby and Julia.



**BILL WIENER JR.**VICE PRESIDENT, EMPLOYEE & COMMUNITY DEVELOPMENT

Bill Wiener Jr. was named vice president of employee and community development in January 2015. He joined the Rays organization in 1996 as a member of the administration department, and throughout his tenure with the Rays has gained experience in many facets of the business. Wiener presently oversees employee and community development, including business services, purchasing, risk management, worker's compensation and human resources. Prior to joining the Rays, Wiener worked for the

law firm retained by the Tampa Bay ownership group to acquire a Major League Baseball franchise. Wiener earned his bachelor's degree in pre-law and criminal studies from the University of South Florida. He and his wife, Elena, reside in Clearwater with their daughters, Kaitlyn and Brenna.



# BASEBALL OPERATIONS



# ERIK NEANDER SENIOR VICE PRESIDENT, BASEBALL OPERATIONS & GENERAL MANAGER

Erik Neander (nee-ANN-der) enters his fifth season as senior vice president of baseball operations and general manager, and his fourth season as the club's top-ranking baseball official. He was named to his current post on Nov 4, 2016, and one year later Matt Silverman shifted to team president after a three-year stretch as president of baseball operations.

shifted to team president after a three-year stretch as president of baseball operations.

As the leader of baseball operations, Erik collaborates with all areas of the department to set the vision and expectations for the entire operation. In addition to

working to sustain a people-first culture, he directly oversees functional areas, including player evaluation and procurement, the major league coaching and support staff, and roster and staff management. He and his group assembled a club that proved itself as the American League champions by any measure in 2020: they went a league-best 40-20, won the powerhouse AL East by seven games and in the postseason conquered the Blue Jays, Yankees and Astros to reach the World Series. The Rays captured their third division title (2010, 2008) and second pennant (2008), and have now played in back-to-back postseasons for the second time in club history (2010-11). Since Neander moved into his current role, the Rays have improved their winning percentage in each of the last four seasons—a claim that no other team can make.

"I think that the Rays are an example of what's great about our game," Commissioner Rob Manfred told the *Tampa Bay Times* last October. "And what I mean by that is that there's lots of different ways to put together a roster that can be really, really effective. And I think the fact that the Rays have done it with more limited resources than almost any other club is a phenomenal accomplishment. It's a credit to their ingenuity, their talent, their innovation."

In just over four years as general manager, Erik and his staff have engineered 72 major league trades involving a total of 174 players, including a club-record 20 trades in 2018. Of the 40-man roster and 60-day IL, 34 players have been acquired since he was appointed GM (and 22 via trade). Among those trade acquisitions are 2020 ALCS MVP Randy Arozarena, Tyler Glasnow, Austin Meadows, Ryan Yarbrough, Nick Anderson, Ji-Man Choi, Yandy Díaz, Manuel Margot, Francisco Mejía and Luis Patiño. The 28-man 2020 World Series roster included 22 players acquired on Erik's watch, 14 of them via trade.

Even more talent is on the way. The Rays enter 2021 ranked by *Baseball America* as the No. 1 farm system in the game for a second straight season. MLB.com placed eight Rays prospects on its preseason Top 100 list, most of any team. Seven of those eight prospects were acquired by Erik's staff, including international signing Wander Franco (No. 1 overall), draft picks Brendan McKay (No. 72) and Shane McClanahan (No. 84) and trade acquisitions Patiño (No. 19), Arozarena (No. 34), Xavier Edwards (No. 85) and Shane Baz (No. 90).

Over the past three seasons, the Rays own the 5th-best record in baseball at 226-158 (.589)—a 95-win pace over a 162-game season. In 2019, the team's accomplishments—including a 96-66 record that fell one win shy of the franchise record—earned industry acclaim for both Neander and the organization. Erik was selected by his peers as the second recipient of Major League Baseball's Executive of the Year Award, following Oakland's Billy Beane (2018), and earned a similar honor as Sporting News Executive of the Year. The Rays were recognized as Baseball America's 2019 Organization of the Year.

Neander, who turns 38 in May, begins his 15th season in the Rays organization. Much of his past experience focused on player personnel, departmental administration, research and development, the amateur draft and major league operations. He joined the Rays in January 2007 as a baseball operations intern and was hired full-time in October 2007. He was later promoted to manager, baseball research and development in 2009, director of baseball operations prior to the 2012 season and vice president of baseball operations in October 2014.

Prior to joining the Rays, Erik worked for Baseball Info Solutions. The Oneonta, N.Y. native graduated from Virginia Tech with a bachelor's of science in food, nutrition and exercise. He and his wife, Jessica, reside in Tampa with their sons, Penn and Corbin; daughter, Eden; and their rescue animals.





## **PETER BENDIX** / VICE PRESIDENT, BASEBALL DEVELOPMENT

Peter Bendix was promoted to vice president of baseball development in October 2019 and begins his 13th season with the Rays. In this role, Peter assists Erik Neander in all aspects of baseball operations, including player evaluation and procurement, roster management and long-term thinking, as well as the day-to-day functions of the major league club and the department overall. He oversees the baseball systems, baseball research and development and baseball operations groups, while working closely with other departments to help facilitate learning and development. Before his promotion to vice president, Peter spent

four seasons as director of baseball development, serving as a liaison for baseball research and development to all other aspects of the organization, with a primary focus on the major league club. He first joined the Rays as an intern in January 2009, and was later promoted to assistant of baseball operations and coordinator of baseball research and development. Peter played baseball and tennis while growing up outside of Cleveland, and claims to be an excellent ping-pong player. He earned a degree in American studies from Tufts University and wrote for several publications before joining the Rays. He and his wife, Lauren, live in St. Petersburg.



# CARLOS RODRIGUEZ VICE PRESIDENT, PLAYER DEVELOPMENT & INTERNATIONAL SCOUTING

Carlos Rodriguez enters his 11th season with the Rays and his second as vice president of player development and international scouting. In this role, Rodriguez reports to Erik Neander and assists in all areas of baseball operations, while overseeing the club's player development system, baseball performance science, international scouting and academy operations. From 2015 through 2019, Rodriguez served as director of international scouting clubwing three years as director of Latin American scouting (2012-14). During

this stretch, he played a key role in scouting and signing José Alvarado, Vidal Bruján, Diego Castillo, Yonny Chirinos, Wander Franco, Moisés Gómez, Ronaldo Hernández and Jesús Sánchez, among others. Rodriguez joined the Rays in the fall of 2010 as a professional and international scout after four seasons with the Blue Jays as an area scout. In 2009, he signed Yan Gomes from Barry University, the first Brazilian-born player to reach the major leagues. Rodriguez also spent a season as an intern for the Brewers. A native of Puerto Rico, Rodriguez attended the University of North Florida where he played and served as an assistant coach. He graduated in 2004 with a degree in business, double majoring in international business and economics. He and his wife, Omayra, reside in Tampa with their daughter, Eva Marie.



# **BOBBY HECK** / SPECIAL ASSISTANT TO THE GENERAL MANAGER

Bobby Heck was named special assistant to the general manager in January 2018 and enters his ninth season in the Rays organization. He joined the Rays as a special assignment scout prior to the 2013 season, and was promoted to special assistant, baseball operations in the summer of 2015. Previously, Bobby served six years as the assistant general manager and scouting director for the Astros, during which time the Astros drafted Jason Castro, Carlos Correa, Delino DeShields, Mike Foltynewicz, Dallas Keuchel, J.D. Martinez, George Springer and many other major leaguers. He also spent

a combined 12 years scouting for the Rangers and Brewers. Bobby graduated from Florida International University, and earned a master's degree in sports management from St. Thomas (Fla.) University. A former minor league catcher in the Athletics system, he now resides in Winter Garden, Fla., with his wife, Nicole. Their daughter, Jordyn Reed, is a sportscaster for the ABC affiliate in Rochester, Minn.





## **R.J. HARRISON** / SENIOR ADVISOR, SCOUTING/BASEBALL OPERATIONS

R.J. Harrison was one of the first hires by the Rays organization when he joined the club in September 1995. He enters his 45th season in pro baseball, and 26th with the Rays. He served as director of scouting from 2005-15 after one year as assistant director of scouting. Harrison previously served the club as western U.S. crosschecker, national crosschecker and national scouting coordinator. In January 2020, he was honored as a Legend of Scouting by the Professional Baseball Scouts Foundation. Prior to joining the Rays, Harrison spent five seasons as an area scout for the Mets and eight seasons as a

manager or coach in the Mariners and Giants organizations. He was drafted as a catcher by the St. Louis Cardinals in 1975 and was a member of the Florida State League champion St. Petersburg Cardinals that season. He converted to pitcher the following year and played six more seasons in the Cardinals and Mariners systems before moving to the dugout. Harrison is a graduate of Arizona State University and played in two College World Series. He and his wife of 42 years, Jane, have two daughters, Lauren and Anna, and a granddaughter, Roxana. They reside in Phoenix, Ariz.



# MITCH LUKEVICS SENIOR ADVISOR, PLAYER DEVELOPMENT/BASEBALL OPERATIONS

Mitch Lukevics begins his 47th season in pro ball, 26th with the Rays and second in his role as senior advisor, player development/baseball operations. From 2006-19, he served as director of minor league operations. Lukevics joined the Rays in November 1995, serving as pitching coach for the Gulf Coast League team for one year before he was named assistant to player development and scouting in 1997. In 2012, Minor League Baseball presented Mitch with the prestigious Sheldon "Chief" Bender Award, presented to a base-

ball executive with distinguished service who has been instrumental in player development. In 2016, he was inducted into the Florida State League Hall of Fame. The 1975 White Sox second-round pick worked in the Chicago farm system as a pitching coach (1981-85) and minor league administrator (1986-88) before directing the Yankees minor league operations from 1989-95. As a pitcher, Lukevics was 24-5 at Penn State, where he earned a degree in health and physical education. As a freshman in 1973, he hurled 8.1 innings in a 3-1 loss to Arizona State in the Nittany Lions' College World Series opener. He spent six seasons pitching in the White Sox system. Lukevics has been a member of the board of trustees for the National Association of Professional Baseball Leagues since 2008. Mitch is the father of two children, Matt and Megan, and the grandfather of four: Matt Jr., Billy IV, Audrey and Saddie. He and his wife, Frances, were married in July 2014.



# **DENARD SPAN** / SPECIAL ASSISTANT, BASEBALL OPERATIONS

Denard Span joined the Rays full-time as special assistant of baseball operations in December 2020. In this role, he will leverage his experience as a player to help multiple departments within baseball operations build better programs and processes. He will also serve as a mentor and sounding board to players at all levels. Denard spent 11 seasons in the majors as an outfielder with the Twins (2008-12), Nationals (2013-15), Giants (2016-17), Rays (2018) and Mariners (2018). He hit a combined .281 and collected 1,498 hits, 72 3B, 71 HR and 185 SB. He tied for the NL lead with 184 hits in 2014, and led his

league in triples in 2009 and 2013. Span finished 6th in the AL Rookie of the Year voting in 2008. A Tampa native who grew up attending games at Tropicana Field, he was selected by the Twins in the first round (20th overall) of the 2002 Amateur Draft out of Tampa Catholic High School. He starred on the Crusaders 2001 state championship team, and was inducted to the school's Hall of Fame in 2010. He also created the Denard Span Foundation to serve and empower single parent households through transportation, education and grocery programs. Denard and his wife, Anne, live in Tampa with their sons, DJ and Jace.







Kevin Ibach begins his second season as senior director of pro personnel and pro scouting. and his ninth season with the Rays. He was named director of pro scouting in November 2015 after previously serving as a pro scout with the Rays since 2012. He supervises the Rays major league and professional scouting departments, managing the flow of information between scouts and the baseball operations department. Ibach is entering his 21st season in professional baseball. Before joining the Rays, he spent five years with the Marlins as a Midwest area scout, and seven years as a baseball operations coordinator

with the Orioles. Ibach graduated from La Salle University, where he majored in communication and played shortstop. He then signed a contract with the Schaumburg Flyers of the independent Northern League. Kevin and his wife, Laurie, reside in Geneva, Ill., with their three daughters: Adalyn, Kinley and Harper.



# ROB METZLER / SENIOR DIRECTOR, AMATEUR SCOUTING

Rob Metzler begins his second season as senior director of amateur scouting and his 14th season with the Rays. Following the 2015 Amateur Draft, he was promoted to director of amateur scouting after spending four seasons as the department's assistant director. He has been with the Rays since 2008, also serving as an intern in baseball operations and assistant in scouting and player development. In his current role, he is responsible for all day-to-day scouting activities within the U.S., Canada and Puerto Rico in preparation for the draft. Prior to joining the Rays, Metzler interned for the Red

Sox, Baseball Info Solutions and the Brewster Whitecaps of the Cape Cod Baseball League. He also served as an assistant coach at Roger Williams University. The West Hartford, Conn., native earned a physics degree from Bowdoin College, where he also played baseball, and a master's dual-degree from University of Massachusetts Amherst. He and his wife, Lindsey, reside in St. Petersburg with their daughter, Jordan.



# **BRIAN PLEXICO** / SENIOR DIRECTOR, BASEBALL SYSTEMS

Brian Plexico begins his 16th season with the Rays, and first as senior director of baseball systems. In this role, he is responsible for software applications for scouting, statistics and player analysis. He joined the Rays in April 2006 as a software programmer, was later promoted to architect of baseball systems and promoted to director of baseball systems in December 2015. Before joining the Rays, Plexico spent several years as a software developer for various companies, most recently a defense contractor in Charleston, S.C. He earned a degree in physical education with an emphasis in sports medicine from the

College of Charleston. Brian lives in St. Petersburg, and has three daughters: Maicie, Hollis and Laurel.



# WILL COUSINS / DIRECTOR, BASEBALL RESEARCH & DEVELOPMENT

Will Cousins enters his third season as director of baseball research and development and his seventh season with the Rays. He joined the Rays in June 2015 as an analyst in research and development and was promoted to senior data scientist in November 2017. Prior to joining the Rays, he spent three years researching ocean waves at Massachusetts Institute of Technology. Cousins, a native of Columbia, S.C., earned a degree in mathematics from Pepperdine University and a Ph.D. in applied math from North Carolina State University. He and his wife, Katelyn, live in St. Petersburg with their daughters, Margot and Meadow.



# CHANDA LAWDERMILK DIRECTOR, STAFF DEVELOPMENT & RECRUITING

Chanda Lawdermilk enters her fourth season as director of staff development and recruiting, guiding the Rays baseball operations department in its employee engagement, development and recruitment efforts. This will be her 15th season in Major League Baseball, after previously working for a private recruiting firm in the oil and gas industry. Chanda is a longtime advocate for women's professional development and previously served on the board of WISE (Women in Sports and Events) Tampa Bay. The

Texas A&M University graduate resides in St. Petersburg with her husband, Jeff.



## **HAMILTON MARX** / DIRECTOR, BASEBALL OPERATIONS

Hamilton Marx enters his seventh season with the Rays, and first as director of baseball operations. Among a variety of duties, he focuses on arbitration and serves as a communication bridge between scouts and analysts for the Amateur Draft—two of his areas of concentration since joining the department as an intern in 2015. Hamilton spent the past three seasons working in amateur scouting, including the last two as assistant director. The Midland, Texas native earned a bachelor's in business administration from Notre Dame, spent four years as a CPA with PricewaterhouseCoopers in Dallas

and earned his MBA from Duke University. He also spent a summer interning in the MLB Labor Relations Department. Hamilton and his wife, Maggie, live in Parrish with their daughters, Adeline and Maren.



# **JEFF McLERRAN** / DIRECTOR, MINOR LEAGUE OPERATIONS

Jeff McLerran was promoted to director of minor league operations in September 2019 and enters his 11th season with the Rays. In this role, he leads the day-to-day operations of the Rays minor league system. He joined the Rays minor league operations department in 2011 and was promoted to assistant director in 2015, working alongside longtime Rays farm director Mitch Lukevics. A native of Leawood, Kan., McLerran graduated from the University of North Carolina with a bachelor's in business administration. He and his wife, Meredith, live in Tampa with their daughters, Rylan and Myles.



## STEVE MILLER / DIRECTOR, INTERNATIONAL SCOUTING

Steve Miller was promoted to director of international scouting in September 2019, and oversees scouting activities and personnel outside the U.S. and Canada. He enters his eighth season with the Rays, after spending the first six as international crosschecker. Prior to joining the Rays, he spent seven years scouting for the Blue Jays, as an area scout from 2006-10 and a regional crosschecker from 2011-13. Miller earned a degree in business administration from Huntingdon (Ala.) College and earned his master's from Wichita State University. He spent 13 years as a college baseball coach before moving into

the professional ranks. Steve resides in Chicago with his wife, Salina, and their sons, Connor and Royce.



# JOSEPH MYERS / DIRECTOR, BASEBALL PERFORMANCE SCIENCE

Joseph Myers, PhD, ATC joined the Rays in January 2016 as director of baseball performance science. In this role, he works to advance the use of science and technology within the baseball operations department. Myers came to the Rays from the University of North Carolina at Chapel Hill, where he spent nine years as a professor of exercise and sports science, and an adjunct professor of orthopaedics. He received a bachelor's in athletic training from West Chester (Pa.) University, a master's in sports medicine from UNC and a Ph.D. in sports medicine from the University of Pittsburgh. He also directed

the Human Movement Science Doctoral Program while at UNC. Joe and his family reside in St. Petersburg.





# **SANDY STERNBERG** / DIRECTOR, DEVELOPMENT STRATEGY

Sandy Sternberg was named the Rays director, baseball development strategy in January 2019. In this role, he serves as an intermediary from baseball operations and other departments, working to communicate with various organizational stakeholders about new and evolving initiatives. Previously, he worked in strategy and development with Melanie Lenz and Bill Walsh to enhance the ballpark experience and evaluate long-term projects. He also worked as an analyst for Edge Principal Advisors, a real estate investment firm in New York, and Paramount Pictures in Los Angeles. Sandy

earned his bachelor's in public policy studies from Vanderbilt University and his MBA from Columbia Business School. A native of New York, he now resides in Tampa.



# PATRICK WALTERS / DIRECTOR, INTERNATIONAL OPERATIONS

Patrick Walters, who begins his 12th season with the Rays, was promoted to director of international operations in September 2019. In this role, he oversees operations and staff at the Latin American academies. Walters joined the Rays as a baseball operations intern in 2010 and has served a variety of international and player development roles since then, including two years as assistant director of international operations. The Montgomery, Ala. native earned his bachelor's and master's degrees from the University of Alabama. While attending college, he served as a volunteer student athletic trainer for the football team and interned for the Double-A Montgomery Biscuits.



# CHRIS WESTMORELAND / DIRECTOR, TEAM TRAVEL & LOGISTICS

Chris Westmoreland is entering his 24th season with the Rays organization and eighth as the Rays director of team travel and logistics. "Westy" was promoted to major league equipment and home clubhouse manager in 2003 after six years as minor league equipment manager. He was named the 2013 Equipment Manager of the Year by Major League Baseball. In November 2011, he served as equipment manager for a team of MLB All-Stars that traveled to Taiwan. In 2007, Chris was named Rays co-Employee of the Year. He served as president of the Major League Baseball Clubhouse Managers

Association from 2007-08. Prior to joining the Rays, Westy spent two seasons as minor league equipment manager for the Expos and two seasons as clubhouse manager for the Double-A Knoxville Smokies of the Blue Jays organization. He also spent a spring as a clubhouse assistant for the Rangers as well as the MLB All-Star Game at Rangers Ballpark in Arlington. Westy attended Santa Fe Community College in Gainesville and the University of Tennessee. He resides in St. Petersburg and has two daughters, Sierra and Brooklin.

**DID YOU KNOW?** 

# A GLOBAL GAME

On 2020 Opening Day, 28.1 pct. of all major leaguers were born outside the 50 United States, spanning 20 countries and territories. This figure has grown from an internationally-born figure of 16.9 pct. in 1995. On 2017 Opening Day, an all-time record 29.8 pct. of all major league players represented countries outside of the U.S. by birthplace.





# RAYS BALLPARK EFFORTS



RIGHT: Rays Principal Owner Stuart Sternberg and team presidents Matt Silverman (left) and Brian Auld (right) announced plans to explore a "Sister City" relationship with Montreal at a press conference in the Dalí Museum in St. Petersburg on June 25, 2019.

WILL VRAGOVIC / TAMPA BAY RAYS



#### ITH MLB'S PRELIMINARY APPROVAL, IN JUNE 2019 THE RAYS ANNOUNCED AN INNOVATIVE PLAN TO BUILD NEW HOME BALLPARKS IN BOTH TAMPA BAY AND MONTREAL AND DIVIDE ITS HOME GAMES ACROSS BOTH GEOGRAPHIES.

Since assuming ownership of the team in 2005, it has been Stuart Sternberg's priority to build a new ballpark and secure the team's future in Tampa Bay. In 2007, the team proposed a 35,000-seat ballpark at historic Al Lang Field in St. Petersburg; however, there was an absence of political and corporate support for the plan. Most recently, the organization attempted to build a 31,000-seat fixed-roof ballpark in Tampa's Ybor City neighborhood. That pursuit ended in December 2018 after again failing to secure the necessary public and corporate support for the ballpark.

The "Sister City" or "Shared Season" plan proposed by the Rays in June 2019 would divide its home games across Tampa Bay and Montreal. It would have the team spend spring training and the first portion of its home season in Tampa Bay, then play its remaining home games in Montreal (although no official scheduling parameters have been set). The Rays would play home games in

each city during its best weather months, and it would allow for both new venues to be intimate, open air ballparks.

Both Tampa Bay and Montreal have deep histories with Major League Baseball, and this concept offers each the opportunity to secure it permanently. Both would enjoy the best of what baseball can provide a hometown, and together they would fuel the team and improve its competitive prospects. Both markets would also benefit from the tourism, business and cultural connections that would develop between Tampa Bay and Montreal.

Many of the finer points of the concept still need to be worked out, including the future name of the team and how postseason games would be shared among the two markets. The Rays are currently exploring the feasibility of this Sister City concept. Its Tropicana Field lease with the City of St. Petersburg expires after the 2027 season.



# RAYS IN THE COMMUNITY





The Rays Baseball Foundation, a 501(c)(3) organization and the official charity of the Rays, is dedicated to improving the lives of those in need within our community, focusing primarily on education, youth development, wellness and social responsibility. Key contributors to the foundation include Rays owners, players, corporate partners, fans and employees.

## **SCHOLARSHIPS**

In response to the COVID-19 crisis, the Rays Baseball Foundation and Rowdies Soccer Fund donated \$1.4 million and counting in financial support to nonprofit organizations throughout Tampa Bay, with 81 agencies receiving funding. This includes \$275,000 through the COVID-19 Relief Grant Program, \$110,000 in Community Fund Grants and \$405.000 in Community Partnership Grants. Over 4.1 million meals were donated to Feeding Tampa Bay through the Rays and Rowdies Virtual Food Drive campaign, with over 1 million meals served through Feeding Tampa Bay's mega mobile pantry hosted in Tropicana Field's parking lots, 400 meals were provided to Ronald McDonald House Charities of Tampa Bay's St. Pete East House, while Rays concessions partner, Levy, donated \$190,000 of food and beverage items to local organizations.

Additionally, the Rays established a fund of \$1 million for Tropicana Field gameday staff who were impacted by the changes to the 2020 season due to the coronavirus pandemic.

For more information on Rays COVID-19 relief efforts, visit <u>raysbaseball.com/teamingup</u>.

# **SOCIAL JUSTICE**

The Rays committed \$100,000 annually to support causes that fight systemic racism within our country. With the goal of amplifying the important, ongoing work done by those on the front lines of this effort, the Rays launched a social justice microsite, highlighting the Racial Equity

Grant Program, BIPOC businesses in Tampa Bay, educational resources ranging from museums to print and digital media, and local social justice and community development organizations.

The inaugural Rays Equity Grants were awarded to the following organizations:

- CDC of Tampa
- Equal Justice Initiative's Remembrance Project
- League of Women Voters of the St. Petersburg Area
- NAACP Hillsborough County Branch
- Pinellas County Urban League
- People Empowering & Restoring Communities

For more information and links to these organization's sites, visit <u>raysbaseball.com/socialjustice</u>.

## **VOTING INITIATIVE**

Ahead of the November 2020 elections, the Rays launched raysbaseball.com/elections as a comprehensive guide for fans and the electorate. The page aimed to bring awareness to important dates and deadlines and provide information about various aspects of the voting process including voter registration, vote-by-mail and early voting, with links to nonpartisan, educational resources. The Rays also offered Tropicana Field to the Pinellas County Supervisor of Elections for use in any capacity to increase access to voting during an election period complicated by COVID-19, and the facility was deemed a vote-by-mail ballot drop-off site throughout early voting. Additionally, a Racial



Equity Grant was awarded by the Rays Baseball Foundation to the League of Women Voters of the St. Petersburg Area for its work to increase voting access in the underrepresented neighborhoods surrounding Tropicana Field, including a get-out-the-vote campaign entitled Roll to the Polls which encouraged mail-in ballot drop-off by all modes of transportation ahead of Election Day.

## **PROGRAMS**

#### **HOME RUN CLUB**

In 2010, the Big Game James Club was started by James and Ryane Shields. The club, later to be named the Home Run Club in 2013, consists of a donated suite for foster children and their families. Even though founders James and Ryane Shields are no longer members of the Rays organization, their legacy of advocating for children in foster care lives on. The club continues to offer a sense of stability and belonging to hundreds of foster children. Each season, over 500 foster children have become club members. Two participating organizations have hosted events resulting in numerous adoptions for local foster children.

#### **RAYS JERSEY PROGRAM**

Since 2014, the Rays Jersey Program has outfitted more than 80,000 Tampa Bay area tee-ball players and coaches with jerseys and caps. The program covers more than 80 different leagues in nine area counties and has saved the leagues more than \$1 million in equipment costs. As a result of these savings, officials from some of the participating leagues have noted that they have the ability to pass these savings along to participant families. They have also been able to repair their scoreboards, provide upgrades to dugouts, add fencing for fields, purchase additional equipment and grounds crew supplies and repair concession stands and other areas of their facilities.

#### **READING WITH THE RAYS**

Since 2006, the Rays Baseball Foundation's summer reading program, Reading with the Rays, has encouraged kids to avoid summer reading loss by participating in a fun and interactive reading program over the summer months. More than 350,000 Tampa Bay area students from nine surrounding counties have participated since its inception. The program is made possible through a partnership with the *Tampa Bay Times* Newspaper in Education, the Rays and public library systems in Charlotte, Citrus, Hernando, Hillsborough, Manatee, Pasco, Pinellas, Polk and Sarasota counties.

#### **TEAM SMILE**

Since 2018, the Rays have partnered with Team Smile, an advocacy group that partners

dental professionals with professional athletic organizations to provide life-changing dental care to underserved children in their communities. In 2018-19, the Rays hosted more than 400 children from the Boys & Girls Clubs of the Suncoast and local foster care groups for a free dental day at Tropicana Field. The children received dental work completely free of charge, including X-rays, screening and educational material on how to protect their teeth. The value of care provided totaled almost \$170.000.

The Rays, in partnership with United Concordia Dental, provided hundreds of local area children with dental hygiene kits in 2020.

# SOUTH ST. PETERSBURG NEIGHBORHOOD INITIATIVE

The Rays launched the South St. Petersburg Neighborhood Initiative in response to the tragic 2009 shooting death of 8-year-old Paris Whitehead in south St. Petersburg, an underserved community that borders Tropicana Field. This program benefits the following organizations and initiatives:

- Academy Prep Center of St. Petersburg
- Boys & Girls Clubs of the Suncoast
- Burg Baseball
- Campbell Park Elementary
  - Field Days
  - Food Pantry
  - Great American Teach In
  - Mentoring
  - Rays Room
- Feeding Tampa Bay Mobile Pantry
- Field Renovations

## **SCHOLARSHIPS**

Since 2008, the Rays Baseball Foundation has teamed up with local partners to provide more than \$2 million in college scholarships to students participating in the Take Stock in Children program in Hillsborough, Manatee, Pasco, Pinellas and Sarasota counties. The foundation also funds the Academy Prep Centers for Education Scholarships in Tampa, St. Petersburg and Lakeland, the St. Petersburg College Foundation First Generation Scholars, Barry Jones Memorial Scholarship and the Don Zimmer Memorial Scholarship.

#### GRANTS

#### **COMMUNITY FUND GRANT PROGRAM**

The Rays Community Fund Grant Program provides assistance to local nonprofits in the Tampa Bay region. These grants help enhance and



support current programs offered by communitybased nonprofit organizations. The foundation has invested more than \$1.8 million in over 350 local nonprofits through this program.

#### **COMMUNITY PARTNERSHIP PROGRAM**

The Rays Baseball Foundation is proud to maintain long-standing partnerships with key community organizations throughout Tampa Bay. The foundation provides over \$500,000 in grants each year to established community partners in support of existing programs that serve our region.

# RAYS IN THE COMMUNITY

#### **ECOT**

The Rays Employee Community Outreach Team (ECOT) was established in 2008 to provide invaluable volunteer hours to community service agencies that enhance or improve the quality of life in the communities they serve. In total, Rays employees have logged more than 38,500 volunteer hours to support nonprofits in the Tampa Bay region.

#### **IN-KIND DONATIONS**

Each year, the Rays donate thousands of tickets, suites, experiences and autographed memorabilia to assist organizations in our nine neighboring counties to raise funds for their respective causes.

The goal of Rays Play Ball is to celebrate youth baseball and softball while simultaneously encouraging participation in all forms of the game. The Rays do this through support of Rays RBI Tampa and Burg Baseball, the Rays Jersey Program, field renovations and many Play Ball events, like Play Ball Day and Play Ball Weekend.

On July 27, 2019, the Rays hosted the first Baseball Magic Clinic. Almost 100 children from Buddy Baseball and the Miracle League of Pinellas County completed various stations, receiving instruction on hitting, pitching and fielding.

# **PLAYER & RAYS** WIVES PROGRAMS

#### **TUESDAY'S CHAMPION**

Before every Tuesday home game at Tropicana Field, the Rays host a child from the Make-A-Wish Foundation or Children's Dream Fund at the ballpark as a part of a special program called "Tuesday's Champion." The kids, accompanied by their families, are invited to participate in a VIP experience which includes being on the field during batting practice, where they can meet and interact with Rays players and coaches. They are then treated to dinner in the Rays Club before

taking the field and throwing out the ceremonial first pitch. Along with these experiences, they are given a personalized jersey and a bat to commemorate the experience. The children selected for the program are battling life-threatening illnesses and occasionally come straight from the hospital for this special experience.

While Tuesday's Champions were unable to visit Tropicana Field in 2020, Rays players and coaches supported critically ill children through a virtual "Rays OFF the Runway" event, benefiting the Children's Dream Fund. The event, which would have typically been a fashion show featuring Rays players and coaches with their significant other, was reimagined into a new opportunity for the dream children and fans to meet the Rays in a virtual setting. Over 700 viewers tuned in and over \$37,000 was raised to make dreams come true for children with life-threatening illnesses.

#### **KIERMAIER'S KIDS**

In 2019, with a \$25,000 donation to the Children's Dream Fund Kevin Kiermaier and his wife Marisa, fulfilled the dreams of six children-"Kiermaier's Kids"-who are living with life-threatening illnesses. The Kiermaier's Kids' dreams included meeting Mickey Mouse, visiting Disney World to meet the princesses, setting sail on a Disney cruise. attending a Queen concert, a full car makeover and a new, fully equipped tool shed.


#### LOWE'S HOME RUNS FOR HOPE

For every home run Rays infielder Brandon Lowe hits, he and his wife, Madison, will donate \$100 to the Crisis Center of Tampa Bay. The Rays Baseball Foundation will also contribute \$100 per home run in support of Lowe's "Home Runs for Hope" campaign. The Crisis Center of Tampa Bay provides a range of services to ensure that no one in the community has to face a crisis alone. It is open 24 hours a day, 365 days a year as the community gateway to help. People who are struggling with a variety of crisis situations including sexual assault or abuse, domestic violence, financial distress, substance abuse, medical emergency, suicidal thoughts and other emotional or situational problems can connect to hope and healing.

Throughout the season, the Rays Wives support the community through various initiatives. In 2020, the Rays Wives supported the Children's Dream Fund, Girls on the Run Greater Tampa Bay and Ronald McDonald House Charities of Tampa Bay.

For the latest Rays in the Community news, please visit raysbaseball.com/community or follow @RaysCommunity on Twitter.





# COACHES & STAFF



Manager Kevin Cash, entering his seventh season at the helm of the Rays, was named the Baseball Writers' Association of America's 2020 American League Manager of the Year. He led the club to a 40-20 (.667) record, the best winning pct. in club history. Cash captured his first AL East title as manager and led the Rays to the second AL pennant in franchise history. He is baseball's 3rd-longest tenured manager with his current team behind Bob Melvin (Athletics) and Terry Francona (Indians).

WILL VRAGOVIC / TAMPA BAY RAYS



# KEVIN CASH

#### **Kevin Forrest Cash**

OPENING DAY AGE 43 POSITION PLAYED Catcher

BORN 12/6/77 in Tampa, FL RESIDES St. Petersburg, FL

TENURE This is his 22nd season in professional baseball, 19th at the major league level, seventh as a major league manager.

## X-RAY REPORT

- As manager of the defending AL champions, Cash will manage the AL All-Star Team at Truist Park in Atlanta and will get to bring the Rays coaching staff along with him...previously he was selected to join Terry Francona's staff for the 2017 All-Star Game at Marlins Park and AJ Hinch's staff for the 2018 All-Star Game at Nationals Park.
- Cash was announced as 2020 AL Manager of the Year on MLB Network by his close friend, Indians Manager Terry Francona...Tito, who had Cash as a player in Boston and bullpen coach in Cleveland, said, "I'm so proud of you. ... He's getting better and better. I'm thrilled for his family."
- Kevin and his family volunteer at Johns Hopkins All Children's Hospital in St. Petersburg...14-year-old Camden, the oldest daughter of Kevin and his wife, Emily, had openheart surgery at the same hospital in 2007, when she was only 17 months old...the couple has two other children: daughter Ella (13) and son J.D. (8).
- Became the eighth manager in major league history to lead his hometown team to the World Series—and only the second in the last 30 years joining Brooklyn native Joe Torre, who led the Yankees to six World Series from 1996–2003... others: STL Whitey Herzog (1972, 1985, 1987), MIL Harvey Kuenn (1982), PHI Dallas Green (1980), STL Red Schoendienst (1967, 1968), STL Johnny Keane (1964) and PIT Bill McKechnie (1925).
- In 2020, he made history in becoming the first person to play in the Little League World Series in Williamsport, Pa. (Northside Little League in Tampa) and manage a team to the Fall Classic... he is the only current major league manager to have played in the Little League World Series.
- He is one of six current major league managers to play in the College World Series (Florida State), joining CHC David Ross (Florida, 1998; Auburn,

1997), BOS Alex Cora (Miami, 1994-96), DET AJ Hinch (Stanford, 1995), CLE Terry Francona (Arizona, 1980) and OAK Bob Melvin (Cal, 1980).

# MANAGING & COACHING CAREER

- His career 454-416 (.522) record is the best winning pct. of any manager in club history...named the fifth manager in Rays history on Dec 5, 2014, and is the 2nd-longest tenured behind his predecessor, Joe Maddon (2006-14)...on Oct 9, 2018, agreed to a contract extension through the 2024 season with a club option for 2025...would pass Maddon in tenure on Opening Day 2024.
- In 2020, captured his first division title as a manager and steered the Rays to a second consecutive postseason and third straight winning season...their 40-20 (.667) record was the best winning pct. in franchise history...it was the fourth consecutive season the Rays improved their winning pct., all under his watch.

# 2020 A.L. MANAGER OF THE YEAR BALLOTING

	1ST	2ND	3RD	PTS
Kevin Cash, TB	22	5	1	126
Rick Renteria, CWS	5	9	9	61
Charlie Montoyo, TOR	2	10	7	47
Bob Melvin, OAK		3	8	22
Rocco Baldelli, MIN		3	4	13
Dusty Baker, HOU				

- Named AL Manager of the Year by the BBWAA, receiving 22 of 30 first-place votes...became the second manager in Rays history to win the award, following Joe Maddon in 2008 and 2011.
- His .667 winning pct. was the 3rd-highest for a BBWAA Manager of the Year since the award was introduced in 1983...trailed SEA Lou Piniella (.716) in 2001 and NYY Joe Torre (.704) in 1998.



- Became the fifth AL manager to record three consecutive top three finishes in BBWAA Manager of the Year balloting...joined MIN Ron Gardenhire (2002-04, 2008-10), LAA Mike Scioscia (2007-09), OAK Art Howe (1999-2002) and OAK Tony La Russa (1988-90)...his win in 2020 followed third-place finishes in 2018-19.
- Survived 15 different players (11 pitchers) being placed on the injured list in the shortened 2020 season, excluding the COVID-19 Related IL... this included three from their season-opening starting rotation (Chirinos, Morton, Yarbrough), seven of their planned Opening Day bullpen (Alvarado, Anderson, Beeks, Drake, Kittredge, Poche, Roe) and four starting position players (Choi, Díaz, Meadows, Zunino)...the Rays injured list peaked at 13 players on Sep 1, tying the club record...from Aug 9-Sep 1, their injured list grew from four to 13 players—and they went a major-league-best 18-4 (.818) over that stretch.

# LONGEST TENURED MANAGERS WITH CURRENT TEAM

MANAGER, TEAM	CURRENT SEASON	HIRE DATE
Bob Melvin, OAK	11th, 10th full	6/9/11
Terry Francona, CLE	9th	10/6/12
Kevin Cash, TB	7th	12/5/14
Craig Counsell, MIL	7th, 6th full	5/4/15
Scott Servais, SEA	6th	10/23/15

## **RAYS MANAGERS, ALL-TIME**

	W	L	PCT.
Kevin Cash (2015-)	454	416	.522
Joe Maddon (2006-14)	754	705	.517
Lou Piniella (2003-05)	200	285	.412
Hal McRae (2001-02)	113	196	.369
Larry Rothschild (1998-2001)	205	294	.411

- The Rays won the division despite no pitcher qualifying for the ERA leaderboard, one of five teams in major league history to do so along with the 2020 Dodgers, 2020 Braves, 2018 Dodgers and 2017 Astros...Cash used seven pitchers who entered spring training as non-roster invites, including five of them for at least 25 IP (Curtiss, Fleming, Loup, Slegers, Thompson).
- Used 12 different pitchers to record a save, tying the major league record held by the 1973 Rangers who finished 6th in the AL West...six pitchers recorded their first career save (Banda, Curtiss, García, Kittredge, Sherriff, Thompson).
- Used 59 different batting orders in 60 games.
- Served a 1-game suspension on Sep 2 at NYY, the first of his career, for his postgame comments the night before...after Aroldis Chapman threw

- at Mike Brosseau's head in the 9th inning on Sep 1, Cash stated "I have a whole damn stable full of guys that throw 98 miles per hour."
- Managed the Rays to the second AL pennant in franchise history...won "winner take all" games in the ALDS vs. NYY and ALCS vs. HOU.
- At 42 years old, was the youngest manager to reach the World Series since Ozzie Guillén (41) and the White Sox swept the Astros in 2005.
- Has been ejected 11 times as Rays manager, 3rd in club history behind Joe Maddon (37) and Larry Rothschild (15).
- Three other current managers are former members of his coaching staff: Rocco Baldelli (Twins), Charlie Montoyo (Blue Jays) and Derek Shelton (Pirates)...Montoyo and Baldelli were both hired away on Oct 25, 2018...became the first manager to lose two members of his coaching staff to big league managing jobs in one offseason since FLA Jim Leyland after winning the 1997 World Series.
- At age 41 in 2019, was the youngest AL East manager to lead his team to the postseason since 1995, when NYY Buck Showalter (age 39) and BOS Kevin Kennedy (age 41) both did it...was the 3rd-youngest manager/head coach among the three major franchises in Tampa Bay sports history to reach the postseason...Buccaneers head coach Jon Gruden won Super Bowl XXXVIII (2002-03) at age 39, and Lightning head coach Guy Boucher advanced to the 2011 NHL Eastern Conference Finals at age 39...was also the first native to the Tampa Bay area to lead one of these three franchises to the postseason.
- Spent the 2015-18 seasons as the majors' youngest manager until Rocco Baldelli was hired by the Twins...was hired the day before his 37th birthday, and became the youngest manager since AJ Hinch piloted the 2009 D-backs at the age of 34.
- Is the sixth Tampa-born manager in major league history, and second to manage the Rays... that list includes Hall of Famers Al Lopez and Tony La Russa, Lou Piniella (for whom Cash played in 2005), Dave Miley and John Hart.
- Is the second Florida State University alumnus to manage the Rays, joining the franchise's first manager, Larry Rothschild.
- For two seasons (2013-14) before joining the Rays, served as the bullpen coach for the Indians under Terry Francona, whom he played for in Boston (2007-08, 2010)...in his two seasons there, Indians pitchers posted the AL's 4th-best ERA at 3.69, just behind the Rays (3.65)...Indians pitchers also led the majors in strikeouts those two seasons and fanned a then-major-leaguerecord 1.450 batters in 2014.



- Finished his playing career with Triple-A Round Rock in the Rangers organization in 2011... after the minor league season, he served as an advance scout for the major league team for the rest of 2011 and was at Tropicana Field the night Evan Longoria hit his walk-off homer in "Game 162" to send the Rays to the postseason.
- In 2012, he was a major league advance scout for the Blue Jays.

The scrutiny you're under as a manager and the pressure you're under [is enormous]. But the way he handles it with his emotional consistency, who he is as a person and the energy he brings to the field every day, it's very, very relaxed.

TYLER GLASNOW

## **PLAYING CAREER**

- Played professionally for 12 seasons with six organizations from 2000-11, including parts of eight seasons in the majors with five different teams from 2002-10...played all but 20 games in his career with AL East teams...played for four of the five teams in the division...appeared in 241 games (189 starts), all at catcher.
- Threw out 26.7 pct. (43 of 161) of attempted base stealers in his career...the major league average during his career was 24.4 pct.
- Caught two seasons in the Rays organization, including 13 games with the major league club in 2005...became the second former Devil Rays/ Rays player to manage in the major leagues, joining Ozzie Guillén (White Sox/Marlins)... since then, Mickey Callaway (Mets), Gabe Kapler (Phillies/Giants), Dave Martinez (Nationals) and Rocco Baldelli (Twins) have joined this group.
- Started for the U.S. team in the Futures Game in Milwaukee in 2002 and later that year was a September call up by the Blue Jays.
- Delivered his first major league hit on Sep 11, 2002 at CLE, a single off Dave Burba...his first home run came the next season on Sep 27 vs. CLE off Terry Mulholland.
- Was in the Opening Day lineup for the Blue Jays in 2004 and started a career-high 50 games...was

- the Jays regular catcher until mid-May, when he went on the injured list with a rib injury... returned in June and served as a backup to Gregg Zaun the rest of the season...threw out 42.4 pct. (14 of 33) of attempted base stealers, 4th-best among major league catchers (min. 50 starts).
- Acquired by the Devil Rays from the Blue Jays for Chad Gaudin at the 2004 Winter Meetings in Anaheim...was up with the Devil Rays in 2005 for 39 days (June 13-July 22) replacing veteran Charles Johnson, who was released...homered in his first at-bat as a Ray, and remains one of 14 who have done that...it came on June 15 vs. MIL off Victor Santos...in that same game, he caught Hideo Nomo's 200th career win, automatically qualifying Nomo for Meikyukai, one of Japan's two baseball halls of fame...of his 5 hits as a Ray, two were home runs...Cash's only other homer as a Devil Ray came off Hall of Famer Randy Johnson on June 21 at NYY in a 20-11 loss.
- Was on the 40-man roster for former Rays Manager Joe Maddon's first spring training camp in 2006, but spent the entire season at Triple-A Durham and never played for Joe... signed a minor league contract with the Red Sox after the season.
- Received World Series rings from the 2007
  Red Sox and 2009 Yankees...joined the Red Sox
  for the last six weeks of the 2007 season when
  catcher Doug Mirabelli went on the injured list...
  was on the Red Sox ALDS roster, but did not play.
- Started 42 games for the Red Sox in 2008, including all 30 of Tim Wakefield's starts...homered in Game 4 of the ALCS vs. TB at Fenway Park off Andy Sonnanstine...was in the visitors' dugout at Tropicana Field when the Rays clinched the AL pennant with a 3-1 win in Game 7.
- Was up with the Yankees for two weeks in 2009 (May 12-27) and appeared in 10 games while Jorge Posada was on the injured list.
- In his last major league season in 2010, he was traded from the Astros back to the Red Sox on July 1 when catchers Jason Varitek and Victor Martinez went on the injured list...in the final start of his career on Oct 2 vs. NYY, he played a key role in a Red Sox win that helped propel the eventual AL East champion Rays into a first-place tie with the Yankees with a game to play...his bases-loaded walk in the 8th inning tied the game that was eventually won, 7-6, by the Red Sox.

# **AMATEUR CAREER**

 Played infield in high school and college...played three seasons at Florida State University...his junior year (1999), hit .317 (80-for-252) with 14 HR



- and 58 RBI, earning second team All-ACC honors... named Most Valuable Player of the Tallahassee Regional in the 1999 College World Series.
- Kevin, his father, Mike, and his late uncle, Ron, all played in the College World Series; Ron with Florida State in 1970 and Mike with Georgia Southern in 1973...all three were infielders... Mike was drafted in the 27th round by the Giants in 1974 and played five seasons in the Giants and Phillies chains...in 1976 with Fresno in the Class-A California League, he had 22 HR and 102 RBI...only one other player in the Giants organization hit more home runs that season: Bobby Murcer hit 23 with the big league club... Ron played two seasons in the majors with the Tigers (1973-74) and hit .297 in 34 career games.
- At FSU, he played in the first-ever Devil Rays game, a spring exhibition at Al Lang Field on Feb 26, 1998...Cash played first base for FSU and went 0-for-2 in the Devil Rays 6-3 win.
- Undrafted out of FSU in 1999...he spent that summer with the Falmouth Commodores in the Cape
  Cod League, where he was named the team's
  Most Valuable Player...that summer he went to
  Manager Jeff Trundy and volunteered to move
  from infielder to catcher after illness and injury

- sidelined the team's two catchers...Kevin threw out two baserunners in his first inning behind the plate, and the position switch stuck.
- On Aug 7, 1999—the same day Wade Boggs delivered his 3,000th career hit at Tropicana Field—he signed as a non-drafted free agent with the Blue Jays...he then worked with Ernie Whitt to develop his craft behind the plate.
- Graduated from Gaither High School in North Tampa, where he was All-State in 1996 under coach Frank Permuy, who retired in 2014 after 31 years at the school and passed away in April 2020...was cut from the school's fall team his sophomore season.
- Grew up in Tampa and was a member of the Tampa Northside Little League team that advanced to the 1989 Little League World Series in Williamsport, Pa...he was one of three 11-yearolds on a team of 12-year-olds...Kevin's Northside team was later invited to play in the first "game" ever played at Tropicana Field (then the Florida Suncoast Dome)...the youngsters played a Wiffle ball contest as part of the dome's opening ceremonies in February 1990...his father was an original Rays season ticket holder.

#### **DID YOU KNOW?**

## FORMER RAYS TO MANAGE MAJOR LEAGUE TEAMS

Six former Rays players have gone on to manage major league teams, including four current skippers.

Name	Years as Rays Player	Managerial Career
Ozzie Guillén	2000	White Sox (2004-11), Marlins (2012)
Kevin Cash	2005	Rays (2015-Current)
Mickey Callaway	1999, 2001	Mets (2018-19)
Gabe Kapler	2009-10	Phillies (2018-19), Giants (2020-Current)
Dave Martinez	1998-2000	Nationals (2018-Current)
Rocco Baldelli	2003-08, 2010	Twins (2019-Current)
		3





# **MANAGERIAL RECORD**

YEAR	CLUB	LEAGUE	WON	LOST	PCT.	POSITION
2015	Tampa Bay	American	80	82	.494	Fourth
2016	Tampa Bay	American	68	94	.420	Fifth
2017	Tampa Bay	American	80	82	.494	Third
2018	Tampa Bay	American	90	72	.556	Third
2019	Tampa Bay	American	96	66	.593	Second
2020	Tampa Bay	American	40	20	.667	First
Major I	eague Totals		454	416	.522	

# **CAREER BATTING**

YEAR	CLUB	AVG	G	АВ	R	н	2B	3B	HR	RBI	SH	SF	НВ	BB-I	SO	SB	cs	GDP	ОВР	SLG
2000	Hagerstown	.245	59	196	28	48	10	1	10	27	1	1	1	22-1	54	5	3	7	.323	.459
2001	Dunedin	.283	105	371	55	105	27	0	12	66	4	1	8	43-2	80	4	3	11	.369	.453
2002	Tennessee	.277	55	213	38	59	15	1	8	44	0	2	1	36-2	44	5	2	4	.381	.469
	Syracuse	.220	67	236	27	52	18	0	10	26	2	1	2	25-0	72	0	1	3	.299	.424
	Toronto	.143	7	14	1	2	0	0	0	0	0	0	0	1-0	4	0	0	1	.200	.143
2003	Syracuse	.270	93	326	37	88	28	2	8	37	0	3	2	29-1	81	1	0	14	.331	.442
	Toronto	.142	34	106	10	15	3	0	1	8	5	1	1	4-0	22	0	0	6	.179	.198
2004	Toronto	.193	60	181	18	35	9	0	4	21	0	2	4	10-0	59	0	0	3	.249	.309
2005	Durham	.293	42	147	25	43	10	0	9	27	1	2	3	12-0	42	0	0	3	.354	.544
	Tampa Bay	.161	13	31	4	5	1	0	2	2	0	0	1	1-0	13	0	0	3	.212	.387
2006	Durham	.183	78	240	17	44	10	1	2	21	3	1	5	24-0	74	1	2	7	.270	.258
2007	Pawtucket	.176	59	176	22	31	7	0	7	25	5	2	2	23-0	56	0	0	4	.276	.335
	Boston	.111	12	27	2	3	1	0	0	4	0	1	1	4-0	13	0	0	2	.242	.148
2008	Boston	.225	61	142	11	32	7	0	3	15	0	2	0	18-1	50	0	0	6	.309	.338
2009	Scranton/W-B	.221	23	68	7	15	1	0	2	9	0	0	0	9-0	23	0	0	4	.312	.324
	New York-AL	.231	10	26	1	6	2	0	0	3	0	1	1	0-0	5	0	0	1	.250	.308
2010	Round Rock	.235	10	34	3	8	0	0	0	4	0	0	0	3-0	10	0	0	1	.297	.235
	Houston	.204	20	54	3	11	1	0	2	4	2	0	0	5-0	13	0	0	2	.271	.333
	Boston	.133	29	60	1	8	1	0	0	1	1	0	1	6-0	16	0	0	2	.224	.150
	Pawtucket	.250	1	4	1	1	0	0	0	1	0	0	0	0-0	1	0	0	0	.250	.250
	Lowell	.250	1	4	0	1	1	0	0	0	0	0	0	0-0	0	0	0	0	.250	.500
2011	Round Rock	.244	85	291	36	71	15	2	6	45	0	1	4	44-0	63	0	1	7	.350	.371
Minor	League Totals	.245	678	2306	296	566	142	7	74	332	16	14	28	270-6	600	16	12	65	.330	.409
Major	League Totals	.183	246	641	51	117	25	0	12	58	8	7	9	49-1	195	0	0	26	.248	.278

# **POSTSEASON BATTING**

YEAR	SERIES	CLUB	AVG	G	AB	R	Н	2B	3B	HR	RBI	SH	SF	HB	BB-I	SO	SB	CS	GDP	OBP	SLG
2008	ALDS	BOS vs. LAA		1	0	0	0	0	0	0	0	0	0	0	0-0	0	0	0	0	-	
	ALCS	BOS vs. TB	.333	3	3	1	1	0	0	1	1	0	0	0	0-0	1	0	0	0	.333	1.333
Deeter	T-4-	Ja.	222			4	4	$\overline{}$	_			$\overline{}$	$\overline{}$	$\overline{}$	$\overline{}$	- 1	$\overline{}$	_	$\overline{}$	222	4 222

# STAN BOROSKI

Stanley Joseph Boroski Jr. (buh-ROSS-key)



OPENING DAY AGE 57

POSITION PLAYED Catcher, Pitcher

BORN 7/14/63 in Martins Ferry, OH

RESIDES St. Cloud, FL

TENURE This is his 36th season in professional baseball, 30th as a coach or scout, 12th in the Rays organization.

## **COACHING CAREER**

- Is the longest tenured member of the Rays coaching staff, as he begins his 12th season on the staff and 10th full season as bullpen coach... is the seventh bullpen coach in Rays history and the longest tenured...joined the Rays as assistant to the pitching coach on Dec 17, 2009...midway through the 2011 season began filling in for bullpen coach Bobby Ramos, who was ill, and officially replaced him on Nov 30, 2011.
- In 2020, the Rays bullpen ranked 3rd in the majors with 269.2 IP...Rays relievers recorded 25 wins, 2nd in the majors behind the Dodgers (26)...they ranked 3rd in bullpen ERA (3.37), behind the Athletics (2.72) and Dodgers (2.74)... the Rays used 12 different pitchers to record a save, tying the record held by the 1973 Rangers.
- Prior to joining the Rays, he spent 18 years with the Astros organization, where he served as either a coach or scout, including the last three seasons as pitching coach for the Double-A Corpus Christi Hooks in the Texas League.
- Was the pitching coach for the Class-A Salem Avalanche, the Astros affiliate in the Carolina League, from 2003-06...served in the same

capacity for Class-A Michigan for two seasons and had previously coached their Gulf Coast League and Appalachian League affiliates... served as a scout from 1991-93, and combined coaching and scouting duties at various other times with the Astros.

## **PLAYING CAREER**

- Selected by the Brewers in the 20th round of the 1981 Amateur Draft as a catcher out of Buckeye South High School in Rayland, Ohio.
- After two years in the Brewers system, switched to pitcher and was signed by the Royals, where he remained for four years.

## PERSONAL & MISC.

- Has a degree in biology from Ohio University.
- Was all-state in baseball, football and basketball at Buckeye South...inducted into the Ohio Valley Athletic Conference Hall of Fame in 2014.
- Resides in St. Cloud, Fla., with his wife, Carol, and their two children, Sarah and Clayton...
   Clayton is committed to pitch at the University of North Florida next year.

#### CAREER BATTING

YEAR	CLUB	AVG	G	AB	R	Н	2B	3B	HR	RBI	SH	SF	НВ	BB-I	50	SB	CS	OBP	SLG
1982	Pikeville	.288	30	66	5	19	3	0	0	7	4	0	0	7-0	16	2	1	.356	.333
1983	Beloit	.073	31	82	6	6	1	0	0	4	2	0	0	5-0	35	0	1	.126	.085
Minor	League Totals	.169	61	148	11	25	4	0	0	11	6	0	0	12-0	51	2	2	.231	.196

## CAREER PITCHING

YEAR	CLUB	W	L	ERA	G	GS	CG	SHO	SV	IP	Н	R	ER	HR	НВ	BB-I	SO	WP	BK
1985	GCL Royals	3	2	4.38	16	2	0	0	4	39.0	35	23	19	1	2	11-0	31	9	0
1986	Fort Myers	4	7	4.07	27	11	4	1	0	95.0	119	72	43	7	3	31-2	38	3	0
1987	Fort Myers	4	3	3.69	8	8	2	1	0	46.1	48	22	19	1	1	10-0	23	1	1
Minor	League Totals	11	12	4.04	51	21	6	2	4	180.1	202	117	81	9	6	52-2	92	13	1



# JONATHAN **ERLICHMAN**

Jonathan Aaron Erlichman (URR-lick-min)

**OPENING DAY AGE 30** 

BORN 4/11/90 in Toronto, CAN

RESIDES St. Petersburg, FL

TENURE This is his 10th season in professional baseball, ninth with the Rays, third as a coach.

#### COACHING CAREER

- Enters his third season coaching at the major league level...named process and analytics coach on Dec 4, 2018...in this role, he works to improve decision-making processes and practice methods, and gather feedback from players and coaches alike.
- Begins his ninth season with the Rays, eighth full-time...spent two seasons (2017-18) as director of analytics, overseeing the club's research efforts and coordinating improvements to decision-making processes.
- Joined the Rays as an intern in January 2013, before earning promotions to assistant and then analyst in baseball research and development.
- Is the first Canadian-born coach in Rays history.
- Interned with the Blue Jays baseball operations department in 2012.

## PERSONAL & MISC.

- His nickname is J-Money.
- Earned a mathematics degree from Princeton University.
- Played three years of club hockey at Princeton, primarily as a goalie and occasionally as a forward.
- His cousin, Mike Cammalleri, played 15 seasons as a center/wing in the NHL for the Kings, Canadiens, Flames, Oilers and Devils.
- In July 2019 in Toronto, he was featured on CTV National News—being interviewed by a reporter also named Jon Erlichman.

#### **DID YOU KNOW**

# RAYS ALL-TIME EJECTION LEADERS

Joe Maddon leads the list with 37 ejections while Carl Crawford and B.J. Upton lead Rays players with five. Thirty-eight of the Rays 179 ejections all-time have come against the Red Sox. The Rays had eight players/coaches ejected and the Red Sox none on Aug 29, 2000.

Joe Maddon	37
Larry Rothschild	15
Kevin Cash	11
Lou Piniella	9
Hal McRae	7
Carl Crawford	5
B.J. Upton	5
Greg Vaughn	4

Mike DiFelice	3
Yunel Escobar	3
Matt Joyce	3
Dave Martinez	3
John McLaren	3
Mike Butcher	2
José Cardenal	2
Lee Elia	2

Tom Foley	2
Jonny Gomes	2
Jim Hickey	2
Aubrey Huff	2
Julio Lugo	2
David Price	2
Derek Shelton	2

T<sub>B</sub> |



# PAUL **HOOVER**

#### **Paul Chester Hoover**

OPENING DAY AGE 44



BORN 4/14/76 in Columbus, OH

RESIDES Cuyahoga Falls, OH

TENURE This is his 24th season in professional baseball, 17th in the Rays organization, ninth as a coach or instructor, third as a major league coach.

## **COACHING CAREER**

- Enters his third season coaching at the major league level...on Dec 4, 2018, was named the Rays second major league field coordinator, replacing Rocco Baldelli who filled the newlycreated role in 2018 before he was hired as manager of the Twins...in this role, he assists Manager Kevin Cash and bench coach Matt Quatraro during games, works defensively with catchers and focuses on continued development of major league players.
- Spent the previous six seasons (2013-18) as the Rays minor league catching coordinator... entered the coaching ranks in 2012 as manager of the Gulf Coast League Rays.
- Is the sixth to join the Rays coaching staff after playing for Tampa Bay, following Rocco Baldelli, Wade Boggs, Kevin Cash, Dave Martinez and Ozzie Timmons.

## **PLAYING CAREER**

- Spent 14 seasons catching professionally, including parts of seven years in the majors with the
  Devil Rays (2001-02), Marlins (2006-08) and
  Phillies (2009-10)...appeared in a total of 40 games,
  and his rookie status was still intact during his
  seventh and final major league season...made his
  only Opening Day roster with the 2008 Marlins.
- Appeared in 8 games with the Rays...made his major league debut on Sep 8, 2001 at OAK and delivered a pinch-hit single in his first at-bat...in his first career start, Sep 23 at TOR, caught a 1-0 shutout by Joe Kennedy (7 IP) and Esteban Yan (2 IP).
- Delivered a 10th-inning walk-off single in the Phillies 2009 regular season finale, a 7-6 win... the Phillies advanced to the World Series that year, and while he wasn't included on the postseason roster he traveled with them all the way through their Game 6 loss to the Yankees in the World Series.

- Had 100 SB in the minors, including 28 SB in 1998, but never attempted one in the majors.
- Selected as a shortstop by the Devil Rays in the 23rd round of the 1997 Amateur Draft out of Kent State University...was assigned to Rookie-level Princeton where he played for Charlie Montoyo, and committed 33 errors in 65 games at shortstop...in January 1998, farm director Tom Foley called him and asked if he would come to St. Pete to give catching a try—a position he had never played in his life—working with Bill Evers...only a few weeks later, he was added to big league camp after another catcher's injury...he backed up Toby Hall in Class-A Charleston that year and eventually the position change stuck.
- Was a Durham teammate of Kevin Cash (2005), Matt Quatraro (2002) and Ozzie Timmons (2000).
- Previously selected by the Astros in the 64th round of the 1994 Amateur Draft out of Steubenville (Ohio) High School, but did not sign.

#### PERSONAL & MISC.

- Is fully adept communicating in sign language, as both his parents are deaf.
- He and his wife, Shannon, have two daughters, Cameron and McKenna



## MANAGERIAL RECORD

YEAR	CLUB	LEAGUE	WON	LOST	PCT.	POSITION
2012	GCL Rays	Gulf Coast (Rookie)	28	32	.467	Third

## CAREER BATTING

YEAR	CLUB	AVG	G	AB	R	Н	2B	3B	HR	RBI	SH	SF	НВ	BB-I	SO	SB	CS	GDP	OBP	SLG
1997	Princeton	.303	66	251	55	76	16	4	4	37	3	4	6	20-0	37	7	4	3	.363	.446
1998	Charleston	.290	40	124	24	36	10	1	3	19	0	0	5	22-1	29	2	1	0	.417	.460
	Hudson Valley	.283	73	269	51	76	20	1	4	37	0	6	11	39-3	44	26	3	5	.388	.409
1999	St. Petersburg	.272	118	408	66	111	13	6	8	54	0	4	16	54-3	81	23	7	13	.376	.392
2000	Orlando	.250	106	360	54	90	20	4	3	44	1	5	13	67-2	66	9	8	5	.382	.353
	Durham	.300	4	10	0	3	0	0	0	0	0	0	1	0-0	5	1	0	0	.364	.300
2001	Durham	.215	89	293	37	63	18	4	3	21	8	1	7	11-0	66	5	3	7	.260	.334
	Tampa Bay	.250	3	4	1	1	0	0	0	0	0	0	0	0-0	1	0	0	0	.250	.250
2002	Durham	.220	69	227	27	50	12	3	5	20	5	1	3	18-0	67	3	3	2	.285	.366
	Tampa Bay	.176	5	17	1	3	0	0	0	2	0	0	0	0-0	5	0	0	0	.176	.176
2003	Albuquerque	.270	81	256	35	69	22	2	5	40	2	1	2	18-1	62	10	3	7	.321	.430
2004	Edmonton	.289	69	194	27	56	14	1	1	20	0	2	3	20-0	46	4	0	5	.361	.387
	Durham	.296	16	54	9	16	1	0	1	8	0	1	1	4-0	15	0	0	2	.350	.370
2005	Durham	.233	79	257	32	60	17	1	5	26	4	0	5	25-1	56	5	1	7	.314	.366
2006	Albuquerque	.278	92	302	38	84	21	1	6	41	1	4	3	33-1	71	3	2	8	.351	.414
	Florida	.400	4	5	0	2	0	0	0	1	0	0	0	0-0	0	0	0	0	.400	.400
2007	Albuquerque	.292	31	96	11	28	7	1	4	21	0	2	0	7-0	18	0	1	3	.333	.510
	GCL Marlins	.440	7	25	7	11	5	0	0	4	0	1	0	0-0	5	0	0	0	.423	.640
	Florida	.375	3	8	1	3	0	0	0	0	0	0	0	0-0	2	0	0	0	.375	.375
2008	Florida	.200	13	40	1	8	1	0	0	2	0	0	0	2-1	17	0	0	2	.238	.225
	Albuquerque	.251	50	175	27	44	8	0	6	19	0	1	3	14-0	44	1	1	8	.316	.400
2009	Lehigh Valley	.253	73	245	26	62	16	1	1	28	1	5	1	29-0	66	1	1	4	.329	.339
	Philadelphia	.750	3	4	0	3	0	0	0	1	0	0	0	0-0	1	0	0	0	.750	.750
2010	Lehigh Valley	.247	77	255	23	63	13	3	2	21	1	0	4	26-1	65	0	0	10	.326	.345
	Philadelphia	.227	9	22	6	5	2	0	0	2	0	0	0	3-2	5	0	0	3	.320	.318
Minor	League Totals	.263	1140	3801	549	998	233	33	61	460	26	38	84	407-13	843	100	38	89	.344	.389
Major	League Totals	.250	40	100	10	25	3	0	0	8	0	0	0	5-3	31	0	0	5	.286	.280

#### **DID YOU KNOW?**

# **ALL-STAR GAMES**

The 2021 All-Star Game will be held on Tuesday, July 13 at Truist Park in Atlanta. As the defending American League champions, the AL team will be led by Manager Kevin Cash and the Rays coaching staff. It is the third time Atlanta has hosted the Midsummer Classic. The Rays are the only current club yet to host one.

The pandemic-shortened 2020 season was the first summer in 75 years without an All-Star Game. In 1945, no Midsummer Classic was played due to World War II.

As of 2018, there will be no ESPN Sunday Night Baseball game on the Sunday before the All-Star Game, as stipulated in the latest update to the Collective Bargaining Agreement. On Thursday, July 15, the Red Sox will visit the Yankees with the other 28 clubs resuming play on Friday. Prior to 2018, the schedule was clear the Thursday following the All-Star Game.

The 2022 All-Star Game will be played at Dodger Stadium.

ΤB



# RODNEY LINARES

Rodney Linares (lih-NAHR-ehs)

OPENING DAY AGE 44

POSITION PLAYED Infielder

BORN 8/7/76 in Brooklyn, NY RESIDES San Pedro de Macorís, DR

TENURE This is his 25th season in professional baseball, 23rd as a coach or manager, third as a major league coach.

# **COACHING CAREER**

- Named the seventh third base coach in Rays history on Nov 21, 2018, replacing Matt Quatraro who had been named bench coach...follows Greg Riddoch (1998-99), Billy Hatcher (2000), Terry Collins (2001), Tom Foley (2002-14), Charlie Montoyo (2015-17) and Quatraro (2018).
- Prior to joining the Rays, he spent 21 years in the Astros organization, including the last 12 as a manager...compiled a 761-694 (.523) record managing Triple-A Fresno (2018), Double-A Corpus Christi (2015-17), Class-A Lancaster (2012-14), Class-A Lexington (2010-11) and Rookie-level Greenville (2007-09)...managed José Altuve, Carlos Correa, Alex Bregman, J.D. Martínez and many other future big leaguers.
- In 2018, managed Fresno to an 82-57 (.590) record, winning the Pacific Coast League North Division title...named the PCL's Best Manager Prospect by Baseball America.
- Guided his teams to the postseason in six of his last seven seasons...led Corpus Christi to the two winningest seasons in franchise history (2015-16) and was named Texas League Manager of the Year in 2015...won a pair of California League

- championships (2012, 2014) and was named the league's Manager of the Year in 2012.
- Was involved with the Dominican Winter League for 13 straight seasons (2006-18)...this included time as a manager for the Aguilas Cibaenas (2018), Gigantes del Cibao (2017) and Estrellas de Oriente (2016).
- Began his coaching career in 1999 as a coach and scout for the Astros Dominican Republic operations and remained in that role through the 2004 season...served as the hitting coach at Lexington from 2005-06.

## **PLAYING CAREER**

 Former infielder was originally signed by the Tigers in 1997 and spent parts of two seasons in the minors in the Tigers and Astros (1998) systems.

## PERSONAL & MISC.

- His father, Julio Linares, is the Astros senior advisor for Latin American development and has been part of the organization since 1973.
- Has three sons: Steven, Ryan and Milan.

#### **DID YOU KNOW?**

## **INSTANT REPLAY**

The first seven years (2014-20) of expanded instant replay have allowed MLB to get more calls correct, especially in key, game-changing situations. Over these seven years, the overall timing of instant replay has been reduced from 1:46 in 2014 to 1:25 in 2020.

Of 526 reviews in the 2020 regular season leaguewide, there were 104 "confirmed" (19.8 pct.), 181 "stands" (34.4 pct.) and 223 "overturned" (42.4 pct.). An additional 18 were "rules check" or "record keeping."





# MANAGERIAL RECORD

YEAR	CLUB	LEAGUE	WON	LOST	PCT.	POSITION
2007	Greeneville	Appalachian (R)	17	51	.250	Fifth
2008	Greeneville	Appalachian (R)	30	36	.455	Fifth
2009	Greeneville	Appalachian (R)	27	40	.403	Fifth
2010	Lexington	California (A)	71	68	.511	Fourth
2011	Lexington	California (A)	59	79	.428	Sixth
2012	Lancaster	California (A)	74	66	.529	Second
2013	Lancaster	California (A)	82	58	.586	First
2014	Lancaster	California (A)	78	62	.557	First
2015	Corpus Christi	Texas (AA)	89	51	.636	First
2016	Corpus Christi	Texas (AA)	85	55	.607	First
2017	Corpus Christi	Texas (AA)	67	71	.486	Second
2018	Fresno	Pacific Coast (AAA)	82	57	.590	First
Minor	League Totals		761	694	.523	

# CAREER BATTING

YEAR	CLUB	AVG	G	AB	R	Н	2B	3B	HR	RBI	SH	SF	НВ	BB-I	SO	SB	CS	GDP	OBP	SLG
1997	GCL Tigers	.228	25	57	5	13	0	1	0	10	1	3	0	6-0	23	0	2	1	.288	.263
1998	GCL Astros	.079	14	38	1	3	0	0	0	0	1	0	0	4-0	17	0	1	0	.167	.079
Minor	League Totals	.168	39	95	6	16	0	1		10		3	0	10-0	40	0	3	1	.241	.189

# **2021 TAMPA BAY RAYS BIRTHDAYS**

# JANUARY (3)

- 13 Oliver Drake (1987)
- Colin Poche (1994)
- 18 Diego Castillo (1994)

#### FEBRUARY (3)

- Josh Lowe (1998) Vidal Bruján (1998)
- 28 Randy Arozarena (1995)

#### MARCH (4)

- Rich Hill (1980)
- Mike Brosseau (1994)
- 25 Mike Zunino (1991)
- Brent Honeywell Jr. (1995)

#### APRIL (6)

- Jonathan Erlichman (1990)
- 14 Paul Hoover (1976)
- 15 Cody Reed (1993)
- 22 Kevin Kiermaier (1990)
- Joey Wendle (1990)
- Shane McClanahan (1997)

#### MAY (6)

- 3 Austin Meadows (1995)
- Trevor Richards (1993)
- 18 Josh Fleming (1996)
- Ji-Man Choi (1991) 19
- 25 Ryan Sherriff (1990) Brett Phillips (1994)

#### **JUNE (2)**

- 19 Collin McHugh (1987)
- 26 Ryan Thompson (1992)

#### JULY (7)

- 1 Michael Wacha (1991)
- 5 Nick Anderson (1990)
- 6 Brandon Lowe (1994)
- 10 Jalen Beeks (1993)
- 10 Taylor Walls (1996)
- 14 Stan Boroski (1963)
- 15 Kevin Padlo (1996)

#### AUGUST (3)

- Rodney Linares (1976)
- Yandy Díaz (1991)
- Tyler Glasnow (1993)

#### SEPTEMBER (7)

- 2 Willy Adames (1995)
  - Drew Strotman (1996)
- Kyle Snyder (1977)
- 18 Ozzie Timmons (1970)
- Jeffrey Springs (1992) 26 Chris Archer (1988)
- Manuel Margot (1994)

#### OCTOBER (5)

- 9 Chaz Roe (1986)
- Chad Mottola (1971)
- Chris Mazza (1989)
- 26 Luis Patiño (1999)
- Francisco Mejía (1995)

# NOVEMBER (2)

- Matt Quatraro (1973)
- Yoshi Tsutsugo (1991)

#### DECEMBER (5)

- Kevin Cash (1977)
- Pete Fairbanks (1993)
- 18 Brendan McKay (1995)
- Yonny Chirinos (1993)
- Ryan Yarbrough (1991)

1 TB |



# CHAD **MOTTOLA**

Charles Edward Mottola (muh-TOLE-uh)

POSITION PLAYED Outfielder

BORN 10/15/71 in Augusta, GA RESIDES Orlando, FL

TENURE This is his 30th season in professional baseball, 14th as a coach or instructor, eighth in the Rays organization, seventh as a major league coach.

# **COACHING CAREER**

OPENING DAY AGE 49

- Enters his fifth full season as Rays hitting coach...named to the post on Sep 6, 2016, replacing Derek Shelton, and filled the role for the last 24 games of the season...is the seventh hitting coach in franchise history, following Steve Henderson (1998, 2006-09), Leon Roberts (1999– 2000), Wade Boggs (2001), Milt May (2002), Lee Elia (2003-05) and Shelton (2010-16).
- The 2020 Rays averaged 4.82 R/G, their highest since 2010 (4.95)...they finished among AL leaders with 197 XBH (2nd), 105 2B (2nd), 12 3B (tied for 1st), 243 BB (2nd) and 48 SB (4th)...the Rays led the AL in runs as late as the end of play on Sep 2 and were tied for the major league lead as late as the end of play on Aug 13.
- The Rays had 18 different players with a homer, most in the majors...from Aug 12 through season's end, the Rays ranked 3rd in the AL with 66 HR behind the White Sox (73) and Blue Jays (72).
- Joined the Rays organization in 2014 as a minor league hitting coordinator and remained in that role for three seasons until his promotion to major league hitting coach.
- Was the hitting coach for the Blue Jays under Manager John Gibbons in 2013...prior to that, spent three seasons (2010-12) as hitting coach for the Blue Jays Triple-A affiliate, the Las Vegas 51s... after his playing career ended in 2007, he served as a coach for the GCL Blue Jays for one season and a roving hitting instructor for the Jays in 2009.

### PLAYING CAREER

 During his 16-year pro career as an outfielder he played in exactly 1,800 games in the minors and 59 games in the majors over parts of five seasons with the Reds (1996), Blue Jays (2000, 2006), Marlins (2001) and Orioles (2004)...spent time in eight different organizations and was

- signed three different times as a free agent by the Blue Jays.
- Elected to the Triple-A International League Hall of Fame on Jan 28, 2020...spent nine seasons in the IL with six different franchises...won the Governors' Cup with Charlotte in 1999 and IL MVP honors with Syracuse in 2000.
- Was a 10th-round pick by the Orioles out of St.
  Thomas Aquinas High School in Fort Lauderdale,
  but attended the University of Central Florida...
  selected by the Reds in the first round (fifth
  overall) of the 1992 Amateur Draft, immediately
  before the Yankees drafted Derek Jeter.
- Was a teammate of Rays Manager Kevin Cash in 2002 at Triple-A Syracuse.
- Hit 4 HR in the majors, including 2 HR off former Cy Young Award winner Fernando Valenzuela while a rookie with the Reds in 1996...his last homer came off current Bally Sports Sun color analyst Brian Anderson, on June 30, 2004 at KC, helping the Orioles to a 13-4 win.

#### AMATFUR CARFFR

- In 1992, became the first player in UCF history to be selected in the first round of MLB's Amateur Draft...finished his collegiate career with a .331 avg., 23 HR and 148 RBI in 177 games.
- As a junior in 1992, earned first team All-American honors after leading the Knights with 52 runs, 7 3B, 14 HR and 143 total bases...his 14 HR in 1992 are still tied for 8th all-time on the school's single-season list.

### PERSONAL & MISC.

 Met his wife, Emily, at UCF, and they married in January 2005...they have two kids, Luke (15) and Elle (12).



# **CAREER BATTING**

YEAR	CLUB	AVG	G	AB	R	Н	2B	3B	HR	RBI	SH	SF	НВ	BB-I	SO	SB	CS	GDP	OBP	SLG
1992	Billings	.286	57	213	53	61	8	3	12	37	0	0	0	25-0	43	12	3	4	.361	.521
1993	Winston-Salem	.280	137	493	76	138	25	3	21	91	0	3	2	62-2	109	13	7	9	.361	.471
1994	Chattanooga	.241	118	402	44	97	19	1	7	41	2	2	1	30-1	68	9	12	12	.294	.346
1995	Chattanooga	.293	51	181	32	53	13	1	10	39	0	1	1	13-0	32	1	2	2	.342	.541
	Indianapolis	.259	69	239	40	62	11	1	8	37	1	1	0	20-0	50	8	1	6	.315	.414
1996	Indianapolis	.262	103	362	45	95	24	3	9	47	0	4	4	21-3	93	9	6	10	.307	.420
	Cincinnati	.215	35	79	10	17	3	0	3	6	0	0	0	6-1	16	2	2	0	.271	.367
1997	Indianapolis	.289	83	284	33	82	10	6	7	45	0	2	4	16-2	43	12	4	6	.333	.440
	Chattanooga	.362	46	174	35	63	9	3	5	32	1	5	1	16-1	23	7	1	3	.408	.534
1998	Indianapolis	.417	5	12	2	5	0	0	1	2	0	0	0	4-0	0	0	2	0	.563	.667
	Tulsa	.500	8	26	9	13	1	0	1	7	0	0	0	10-1	1	3	0	0	.639	.654
	Oklahoma	.265	74	257	29	68	13	1	2	22	0	2	1	18-1	49	8	3	7	.313	.346
1999	Charlotte	.321	140	511	95	164	32	4	20	94	0	7	3	60-1	83	18	6	7	.391	.517
2000	Syracuse	.309	134	505	85	156	25	3	33	102	0	5	5	37-2	99	30	15	11	.359	.566
	Toronto	.222	3	9	1	2	0	0	0	2	0	0	1	0-0	4	0	0	0	.300	.222
2001	Calgary	.295	119	457	66	135	23	2	15	66	0	1	4	30-0	85	11	5	5	.343	.453
	Florida	.000	5	7	1	0	0	0	0	1	0	1	0	2-0	2	0	0	0	.200	.000
2002	Syracuse	.261	122	476	77	124	35	1	13	67	0	7	4	51-2	87	12	2	9	.333	.420
2003	Durham	.258	56	213	24	55	7	1	6	28	1	2	1	19-1	37	6	3	4	.319	.385
	Pawtucket	.319	21	72	11	23	3	2	3	18	1	0	1	6-0	10	0	1	1	.380	.542
2004	Ottawa	.265	117	457	60	121	22	0	22	69	0	5	9	22-0	90	8	0	13	.308	.457
	Baltimore	.143	6	14	2	2	1	0	1	3	0	0	0	2-0	3	0	0	1	.250	.429
2005	Syracuse	.257	124	475	67	122	27	3	21	69	0	3	4	34-2	99	2	5	4	.310	.459
2006	Syracuse	.265	110	431	48	114	27	2	16	65	0	1	2	30-1	103	8	0	9	.315	.448
	Toronto	.250	10	16	3	4	2	0	0	0	0	0	0	0-0	3	0	0	0	.250	.375
2007	Syracuse	.267	106	405	71	108	24	3	17	56	0	3	3	33-2	78	6	1	9	.324	.467
Mino	League Totals	.280	1800	6645	1002	1859	358	43	249	1034	6	54	50	557-22	1282	183	79	131	.338	.459
Major	League Totals	.200	59	125	17	25	6	0	4	12	0	1	1	10-1	28	2	2	1	.263	.344

#### **DID YOU KNOW**

# **HOW TO FIGURE BASEBALL STATISTICS**

# Earned Run Average: (ER\*9)/IP

Earned runs multiplied by 9, then divided by innings pitched (0.1 IP=.333, 0.2 IP=.667).

# **Batting Average: H/AB**

Hits divided by at-bats.

# Slugging Percentage: TB/AB

Total bases divided by at-bats (single=1 base, double=2 bases, triple=3 bases, home run= 4 bases).

# Fielding Percentage: (PO+A)/(PO+A+E)

Putouts plus assists divided by total chances (putouts plus assists plus errors).

# On-Base Percentage: (H+BB+HBP)/(AB+BB+HBP+SF)

Hits plus walks plus hit-by-pitch divided by at-bats plus walks plus hit-by-pitch plus sacrifice flies.

#### **Win-Loss Percentage**

Wins divided by total games played.

#### **Magic Numbers**

Compute the number of games remaining, add one, then subtract the number of games ahead in the loss column of the standings of the closest opponent.





# MATT **QUATRARO**

Matthew John Quatraro (kwuh-TRAH-roe)



BORN 11/14/73 in Albany, NY

OPENING DAY AGE 47

RESIDES St. Petersburg, FL

TENURE This is his 26th season in professional baseball, 22nd in the Rays organization, 18th as a coach, manager or instructor, eighth as a major league coach.

# **COACHING CAREER**

- Named the 10th bench coach in Rays history on Oct 31, 2018, after spending a season as the third base coach...he follows Frank Howard (1998-99), Bill Russell (2000), Hal McRae (2001), Billy Hatcher (2001-02), John McLaren (2003-05), Bill Evers (2006-07), Dave Martinez (2008-14), Tom Foley (2015-17) and Charlie Montoyo (2018)... in addition to his bench coach duties, he works with outfielders on positioning.
- Rejoined the Rays organization on Oct 24, 2017 after a four-year stint (2014-17) as the assistant hitting coach on Terry Francona's staff with the Indians...over his time there, the Indians ranked 5th in the majors with 4.55 R/G, 2nd with 1,518 2B, 2nd with 2,734 BB and 5th with a .327 OBP.
- Spent four years (2010-13) as the Rays minor league hitting coordinator before joining the major league staff with the Indians...became the first Rays minor league player to join the organization's coaching staff in 2004, when he began the year as a minor league catching instructor and finished as the hitting coach for Short-A Hudson Valley...managed four seasons, making stops at Hudson Valley (2006-07), Class-A Columbus (2008) and Class-A Bowling Green (2009).

#### PLAYING CARFER

Played parts of seven seasons in the minors, all
with the Rays organization, from 1996–2002...
was primarily a catcher, and also saw time at first
base and outfield...topped out at Triple-A Durham
in 2002...went to minor league camp with the
Yankees in 2003 before ending his career...retired
with a career .286 avg. in the minors.

- Became the first player in the organization's history to hit for the cycle, on July 6, 1997 for Class-A Charleston, vs. Hickory (White Sox).
- Selected by the Rays in the eighth round of the 1996 Amateur Draft, one of 97 players selected in the club's first-ever amateur draft...others drafted by the Rays that year include Mickey Callaway (seventh round), Kyle Snyder (27th, did not sign), Dan Wheeler (34th) and Travis Phelps (89th).

# PERSONAL & MISC.

- He and his wife, Chris, reside in St. Petersburg with their two sons, George (5) and Leo (3).
- Graduated from Old Dominion University with a history degree...named the 1996 Old Dominion Male Athlete of the Year and Male Scholar Athlete of the Year...inducted into the Old Dominion Sports Hall of Fame in 2004.
- Enshrined into the Bethlehem Central (N.Y.)
   Hall of Fame in 2015, along with then-FOX
   anchor Megyn Kelly, who graduated four years
   ahead of him.



Matt Quatraro

# MANAGERIAL RECORD

YEAR	CLUB	LEAGUE	WON	LOST	PCT.	POSITION
2006	Hudson Valley	New York-Penn (SS-A)	31	43	.419	Fourth
2007	Hudson Valley	New York-Penn (SS-A)	34	42	.447	T-Third
2008	Columbus	South Atlantic (A)	67	69	.493	Sixth
2009	Bowling Green	South Atlantic (A)	64	74	.464	Eighth
Minor	League Totals		196	228	.462	

# **CAREER BATTING**

YEAR	CLUB	AVG	G	AB	R	Н	2B	3B	HR	RBI	SH	SF	HB	BB-I	SO	SB	CS	GDP	OBP	SLG
1996	Butte	.344	59	244	53	84	16	4	1	59	0	3	8	25-0	29	3	1	4	.418	.455
1997	Charleston	.299	78	294	35	88	18	2	7	42	1	5	2	18-0	55	15	5	7	.339	.446
1998	St. Petersburg	.248	73	270	36	67	14	2	4	31	1	3	2	31-1	67	4	0	12	.327	.359
1999	St. Petersburg	.261	73	218	20	57	14	2	3	23	2	0	1	14-1	47	3	1	6	.309	.385
	Orlando	.250	1	4	1	1	0	0	1	2	1	0	0	0-0	2	0	0	0	.250	1.000
2000	St. Petersburg	.204	15	49	6	10	1	1	1	3	0	0	0	2-0	14	0	0	4	.235	.327
2001	Orlando	.325	81	271	38	88	24	2	6	35	1	4	7	17-0	60	4	1	2	.375	.494
2002	Durham	.198	35	101	12	20	4	1	0	7	1	1	2	5-0	26	0	0	4	.248	.257
Minor	League Totals	.286	415	1451	201	415	91	14	23	202	7	16	22	112-2	300	29	8	39	.343	.416

#### **DID YOU KNOW?**

# **TRIPLE PLAYS**

The Rays have pulled off three triple plays in club history. The most recent came on Sep 27, 2011 vs. NYY when Russell Martin grounded into a 5-4-3 triple play (Evan Longoria to Ben Zobrist to Sean Rodríguez).

On Sep 2, 2006 vs. SEA, the Rays pulled off their second triple play, the first at Tropicana Field, in the top of the 1st inning. With runners on first and third, J.P. Howell threw a strike on a 3-2 count to Raul Ibañez for the first out. Catcher Dioner Navarro threw the ball to shortstop Ben Zobrist to get Adrián Beltré, who was running from first on the pitch. Zobrist then threw back to Navarro to nail José López as he tried to score from third to complete the triple play. It was the first 2-6-2 triple play in major league history.

On Sep 13, 2002 at TOR, the Rays executed the first triple play in club history (L-4-6-3) with Dewon Brazelton on the mound in his major league debut.

Rays opponents have also turned three triple plays, and Sean Rodríguez was the batter in the two most recent. Both of Rodríguez's were of the 5-4-3 variety–April 17, 2014 vs. NYY and Aug 16, 2011 at BOS–making him the first player to hit into a pair of triple plays since ATL Chipper Jones (2007, 1996) and before that, SD Tony Gwynn (1995, 1991). In 2011, Rodríguez became the first player since STL Gregg Jefferies in 1993 to hit into a triple play and participate in one defensively in the same season.

On June 11, 2006 at KC, the Royals turned a 8-1-6-5 triple play when Russell Branyan's apparent sacrifice fly was nullified upon appeal, when it was ruled that Aubrey Huff had left third base early on the tag-up. Rocco Baldelli was also caught on the play trying to advance from first to second base.





# KYIF SNYDER

# OPENING DAY AGE 43

POSITION PLAYED Pitcher

BORN 9/9/77 in Houston, TX RESIDES St. Petersburg, FL

TENURE This is his 23rd season in professional baseball, 10th as a coach or instructor, fourth as a major league coach.

# **COACHING CAREER**

- Begins his fourth season as the Rays pitching coach...hired on Oct 3, 2017 as the eighth pitching coach in franchise history, following Rick Williams (1998–2000), Bill Fischer (2000-01), Jackie Brown (2002), Chris Bosio (2003), Chuck Hernandez (2004-05), Mike Butcher (2006) and Jim Hickey (2007-17).
- The 2020 Rays ranked 3rd in the majors with a 3.56 ERA...this marked the second consecutive season the Rays finished among the majors' top three in ERA, and the fourth straight season they finished among the top ten.
- No Rays pitcher qualified for the ERA leader-board...Tyler Glasnow led the club with 57.1 IP...the Rays became one of four teams in major league history to win a pennant without a qualifying pitcher, along with the 2020 Dodgers, 2018 Dodgers and 2017 Astros...the Rays used 12 starting pitchers, tied for 4th in the majors... they used 12 pitchers to record a save, tying the major league record held by the 1973 Rangers.
- During his three years as pitching coach, the Rays have a 3.68 ERA and .231 opp avg., both 3rd in the majors behind the Dodgers and Astros... the Rays introduced the opener concept in May 2018 and since then have gone 65-43 in 108 games when using one (including postseason).
- Spent three seasons (2015-17) as the pitching coach for Triple-A Durham...in three seasons under Snyder, Bulls pitchers combined for a 3.61 ERA and twice established strikeout records... in 2016, they set an International League record with 1,287 SO...in 2017, they shattered their own record with 1,421 SO—an all-time mark for Minor League Baseball...this mark has been passed by other clubs in recent seasons.
- In his five seasons as a minor league pitching coach, he worked with 23 pitchers who would later graduate to the major leagues.

 Has spent the entirety of his coaching career in the Rays system...began as the pitching coach for Short-A Hudson Valley in 2012...promoted to Class-A Bowling Green in 2013...served as a pitching coordinator in 2014.

# **PLAYING CAREER**

- Pitched professionally for 11 seasons, including parts of five years in the majors with the Royals (2003, 2005-06) and Red Sox (2006-08)...in 2007, his only full season in the majors, compiled a 3.81 ERA over 46 relief apps and was named to the Red Sox World Series roster...did not pitch in their 4-game sweep over the Rockies.
- He and Kevin Cash were teammates for the Red Sox during the 2007-08 seasons, and Cash caught him for 6 games in 2007.
- Underwent five surgeries in his playing career, including two that sidelined him for an entire season...missed 2001 due to Tommy John surgery, and 2004 due to a torn right labrum repair.
- Selected by the Royals in the first round (seventh overall) of the 1999 Amateur Draft out of the University of North Carolina.
- Originally selected by the Rays in the 27th round of the 1996 Amateur Draft out of Riverview High School in Sarasota, but did not sign...lettered in baseball, basketball, swimming and golf in high school.

# PERSONAL & MISC.

- His father, Donald, played basketball at Rice University from 1970-72.
- · Switch-hit all the way through college.
- He and his wife, Victoria, have one son, Luke (4).



# **CAREER PITCHING**

YEAR	CLUB	W	L	ERA	G	GS	CG	SHO	SV	IP	Н	R	ER	HR	НВ	BB-I	SO	WP	BK
1999	Spokane	1	0	4.13	7	7	0	0	0	24.0	20	13	11	1	2	7-0	25	1	0
2000	GCL Royals	0	0	0.00	1	1	0	0	0	2.0	1	0	0	0	0	0-0	4	0	0
	Wilmington	0	0	-	1	1	0	0	0	0.0	0	1	0	0	0	1-0	0	0	0
2001									Inj	jured-Did	Not P	itch							
2002	Wilmington	0	2	2.98	15	15	0	0	0	48.1	49	19	16	1	5	11-0	48	2	0
	Wichita	2	2	4.21	6	6	0	0	0	25.2	21	12	12	4	1	7-1	18	3	0
2003	Omaha	3	0	2.79	5	5	0	0	0	29.0	28	9	9	3	1	6-0	15	0	0
	Kansas City	1	6	5.17	15	15	0	0	0	85.1	94	52	49	11	2	21-3	39	4	0
	AZL Royals	0	0	4.50	1	1	0	0	0	2.0	3	1	1	0	0	0-0	1	0	0
	Wichita	0	0	0.00	1	1	0	0	0	5.0	2	0	0	0	1	0-0	2	0	0
2004									In	jured-Did	Not P	itch							
2005	Omaha	2	3	3.55	15	12	0	0	0	66.0	61	32	26	3	3	22-0	48	2	1
	Kansas City	1	3	6.75	13	3	0	0	0	36.0	55	29	27	3	1	10-1	19	1	0
	Wichita	1	0	5.40	1	1	0	0	0	5.0	5	3	3	1	0	1-0	1	0	0
2006	Omaha	0	4	3.88	10	9	0	0	1	60.1	63	36	26	4	1	9-0	43	5	2
	Kansas City	0	0	22.50	1	1	0	0	0	2.0	10	9	5	1	0	1-0	2	0	0
	Boston	4	5	6.02	16	10	0	0	0	58.1	77	42	39	11	2	19-3	55	3	0
	Pawtucket	1	1	3.54	3	3	0	0	0	20.1	24	8	8	1	1	2-0	7	0	0
2007	Boston	2	3	3.81	46	0	0	0	0	54.1	45	29	23	7	6	32-2	41	4	0
2008	Boston	0	0	21.60	2	0	0	0	0	1.2	2	4	4	1	0	2-0	1	1	0
	Pawtucket	1	4	5.26	14	7	0	0	1	37.2	34	23	22	5	6	12-0	30	3	1
	GCL Red Sox	0	0	3.38	6	3	0	0	0	10.2	8	4	4	1	0	1-0	12	2	0
	Lowell	0	0	0.00	1	1	0	0	0	2.1	1	2	0	0	0	0-0	1	0	0
2009	Buffalo	3	8	4.23	33	14	0	0	1	104.1	115	54	49	12	1	32-0	74	7	1
Minor	League Totals	14	24	3.80	120	87	0	0	3	442.2	435	217	187	36	22	111-1	329	25	5
Major	League Totals	8	17	5.57	93	29	0	0	0	237.2	283	165	147	34	11	85-9	157	13	0

#### **DID YOU KNOW?**

# **2021 TROPICANA FIELD GROUND RULES**

#### **BULLPEN AREA**

- Ball lodging on, under or in the bullpen seating area: out of play. A ball is deemed to be lodged when it goes in or behind equipment or seating or, in the umpire's judgment, is deemed otherwise unplayable.
- Ball enters the bullpen seating area and rebounds out of the seating area: in play.

#### **CATWALKS, LIGHTS AND SUSPENDED OBJECTS**

- Batted ball strikes catwalk, light or suspended object over fair territory:
  - Batted ball that strikes either of the lower two catwalks, lights or suspended objects in fair territory: home run.
  - Batted ball that is not judged a home run and remains on a catwalk, light or suspended object: two bases.
  - Batted ball that is not judged a home run and strikes a catwalk, light or suspended object in fair territory shall be judged fair or foul in relation to where it strikes the ground or is touched by a fielder. If caught by fielder, batter is out and runners advance at own risk.
- Batted ball strikes catwalk, light or suspended object over foul territory: dead ball.





# OZZIE **TIMMONS**

### Osborne Llewellyn Timmons

POSITION PLAYED Outfielder

BORN 9/18/70 in Tampa, FL

OPENING DAY AGE 50

RESIDES Tampa, FL

TENURE This is his 31st season in professional baseball, 16th in the Rays organization, 15th as a coach, fourth as a major league coach.

# **COACHING CAREER**

- Named the seventh first base coach in Rays history on Nov 3, 2017, following Billy Hatcher (1998-99, 2003-05), José Cardenal (2000-01), Lee May (2001-02), George Hendrick (2006-14), Dave Martinez (2007, as a fill-in for Hendrick, who was recovering from knee surgery) and Rocco Baldelli (2015-17)...also serves as an assistant hitting coach alongside Chad Mottola and provides baserunning instruction.
- Has spent his entire coaching career in the Rays system...before being named to the major league staff, spent two seasons as the hitting coach for Triple-A Durham (2016-17)...coached seven seasons with Double-A Montgomery (2009-15), one with Class-A Columbus (2008) and one with Short-A Hudson Valley (2007).
- Is one of four major league coaches in Rays history who were born in the Tampa Bay area, following Manager Kevin Cash (Tampa), former Manager Lou Piniella (Tampa) and former pitching coach Chuck Hernandez (Tampa).

### PLAYING CAREER

- Played 16 seasons professionally as an outfielder, highlighted by parts of five seasons in the majors with the Cubs (1995-96), Reds (1997), Mariners (1999) and Devil Rays (2000)...this included stints in the Japanese Central League (2001), Mexican League (2005) and independent Atlantic League (2003-06).
- Played his final stint in the majors with the Devil Rays in 2000, finishing his major league career on a 9-game hitting streak and batting .341 (14-for-41) with 4 HR and 13 RBI in 12 games... earned a September call up with the Rays after a career year for Durham, where he hit 29 HR and led the International League with 104 RBI and 100 runs to earn IL All-Star honors.

- His final career home run came on Sep 28, 2000 at Tropicana Field, off NYY Roger Clemens.
- In his first career plate appearance, on Opening Day 1995 at CIN, drew a pinch-hit, bases-loaded walk against Chuck McElroy...according to Stats LLC, was the third player since data is available (1974) to draw a pinch-hit, bases-loaded walk in his first career plate appearance, along with BOS Carlos Quintana on Sep 16, 1988 vs. NYY and MTL Bob Pate on June 2, 1980 vs. CHC.
- Was in uniform for the opening of Safeco Field, on July 15, 1999 vs. SD, after being called up from Triple-A Tacoma earlier that day.
- Hit 301 HR in his professional career, including independent ball, Mexico and Japan.

# PERSONAL & MISC.

- Since May 29, 2018 at OAK, when he began doing 10 push-ups in the dugout for every run the Rays score, he has tallied 16,560 push-ups... that includes postseason.
- Has an unofficial fan club in the seats closest to his first base coaching box...they've brought him cupcakes, ordered Timmons jerseys and worn masks with his likeness
- Selected by the Cubs in the fifth round of the 1991 Amateur Draft out of the University of Tampa, where he was a two-time NCAA Division II All-American selection.
- Selected by the White Sox in the 44th round of the 1988 Amateur Draft out of Brandon (Fla.) High School, but did not sign.



# **CAREER BATTING**

YEAR	CLUB	AVG	G	AB	R	Н	2B	3B	HR	RBI	SH	SF	НВ	BB-I	SO	SB	CS	GDP	OBP	SLG
1991	Geneva	.221	73	294	35	65	10	1	12	47	0	4	2	18-0	39	4	3	1	.267	.384
1992	Winston-Salem	.282	86	305	64	86	18	0	18	56	4	4	2	58-3	46	11	0	5	.396	.518
	Charlotte	.213	36	122	13	26	7	0	3	13	1	0	1	12-0	26	2	2	2	.289	.344
1993	Orlando	.284	107	359	65	102	22	2	18	58	2	1	2	62-3	80	5	11	6	.392	.507
1994	Iowa	.264	126	440	63	116	30	2	22	66	3	2	1	36-0	93	0	3	12	.319	.491
1995	Chicago-NL	.263	77	171	30	45	10	1	8	28	0	1	0	13-2	32	3	0	8	.314	.474
1996	Chicago-NL	.200	65	140	18	28	4	0	7	16	1	0	1	15-0	30	1	0	1	.282	.379
	Iowa	.249	59	213	32	53	7	0	17	40	0	2	3	28-0	42	1	1	9	.341	.521
1997	Cincinnati	.333	6	9	1	3	1	0	0	0	0	0	0	0-0	1	0	0	0	.333	.444
	Indianapolis	.253	125	407	46	103	14	1	14	55	0	5	2	60-5	100	1	4	11	.348	.396
1998	Indianapolis	.263	117	327	46	86	21	3	12	36	2	2	4	29-0	65	2	2	7	.329	.456
1999	Tacoma	.273	82	297	56	81	22	0	21	66	0	3	2	53-1	81	0	2	9	.383	.559
	Seattle	.114	26	44	4	5	2	0	1	3	0	0	0	4-0	12	0	1	0	.188	.227
2000	Durham	.300	137	506	100	152	32	1	29	104	0	5	7	73-5	105	5	4	6	.393	.540
	Tampa Bay	.341	12	41	9	14	3	0	4	13	0	0	0	1-0	7	0	0	2	.357	.707
2001	Chunichi (Japan)	.228	83	272	30	62	9	1	12	45	3	1	1	22-0	73	1	1	7	.287	.401
2002	Richmond	.258	131	496	55	128	23	1	15	76	1	8	1	39-0	90	6	1	10	.309	.399
2003	Reynosa (MEX)	.281	35	121	23	34	9	0	3	25	0	0	2	23-2	22	0	0	3	.404	.430
	Atlantic City (IND)	.205	14	44	14	9	0	0	3	8	0	0	0	10-1	7	1	1	0	.352	.409
	El Paso	.306	63	216	31	66	17	1	6	40	1	2	1	22-1	31	0	3	6	.369	.477
2004	Atlantic City (IND)	.373	77	287	57	107	22	2	21	73	0	4	3	36-5	47	2	1	8	.442	.683
	Norfolk	.274	30	106	13	29	6	0	4	18	1	2	1	12-0	18	0	0	3	.347	.443
2005	Campeche (MEX)	.192	8	26	1	5	1	0	1	4	0	0	1	7-0	5	0	0	0	.382	.346
	Monclova (MEX)	.208	5	24	1	5	0	0	0	1	0	0	0	0-0	8	0	0	1	.208	.208
	Atlantic City (IND)	.280	107	386	66	108	27	1	31	80	2	6	1	63-6	65	3	0	13	.377	.596
2006	Atlantic City (IND)	.269	113	412	62	111	29	0	19	63	1	3	2	50-5	72	1	0	7	.349	.478
Mino	r League Totals	.267	1172	4088	619	1093	229	12	191	675	15	40	29	502-18	816	37	36	87	.349	.469
Major	r League Totals	.235	186	405	62	95	20	1	20	60	1	1	1	33-2	82	4	1	11	.293	.437
Mexic	can League Totals	.257	48	171	25	44	10	0	4	30	0	0	3	30-2	35	0	0	4	.377	.386

#### **DID YOU KNOW?**

# **LOCAL RAYS**

Nineteen Tampa Bay-born players have worn a Rays uniform. Kevin Cash is the second to manage the club, joining Lou Piniella (Tampa).

### Bradenton

RHP Lance Carter, 2002-05

#### Clearwater

RHP Ryan Garton, 2016-17 RHP Ryan Webb, 2016

#### Dunedin

C Bobby Wilson, 2015, 2016

# Lakeland

INF Steve Pearce, 2016 LHP Ryan Yarbrough, 2018-19

#### Plant City

OF Kenny Kelly, 2000

#### Seminole

OF Brett Phillips, 2020

#### St. Petersburg

1B Casey Kotchman 2011 RHP Doug Waechter, 2003-06 RHP Ryan Weber, 2018

### Tampa

INF Christian Arroyo, 2018 C Kevin Cash, 2005 RHP Dwight Gooden, 2000 OF Matt Joyce, 2009-14 1B Tino Martinez, 2004 1B Fred McGriff, 1998-2001, 2004 INF Jason Romano, 2004 OF Ozzie Timmons, 2000

| T<sub>B</sub>



# MAJOR LEAGUE STAFF



# JOSEPH BENGE / HEAD ATHLETIC TRAINER

Joseph, 43, begins his 11th season in the Rays organization, fourth as head athletic trainer. He is the fourth head athletic trainer in club history, following Jamie Reed (1997–2002), Ken Crenshaw (2003-05) and Ron Porterfield (2006-17). He spent the previous six years (2012-17) as minor league medical coordinator, overseeing all minor league athletic trainers and rehabilitation with minor league players while assisting the major league club. Joe joined the organization in 2011 as the athletic trainer for Triple-A Durham, following 10 seasons as an athletic trainer in the Orioles system (2001-10),

reaching Double-A Bowie during his final four seasons there. He was named the 2015 Minor League Athletic Trainer of the Year by the Professional Baseball Athletic Trainers Society (PBATS) and served as athletic trainer for the World Team at the All-Star Futures Game in San Diego the following year. He graduated from Loyola (Md.) College with a bachelor's degree in biology in 1999, and received his master's degree in kinesiology from Fresno Pacific University in 2010. Joe resides in Sarasota and has one daughter, Isla (10).



## MARK VINSON / FIRST ASSISTANT ATHLETIC TRAINER

Mark, 44, begins his 11th season as assistant athletic trainer for the major league club and fourth as first assistant athletic trainer. He enters his 16th season in the Rays organization. Before joining the major league staff, he spent three seasons (2008-10) as the medical athletic training coordinator, overseeing all minor league athletic trainers and rehabilitation with minor league players while assisting the major league club. Prior to serving as athletic trainer for Triple-A Durham in 2007 and Double-A Montgomery in 2006, Mark spent four years (2001-04) as an athletic trainer in the Rangers system.

He received a degree in athletic training from Bluefield (Va.) College and earned a master's degree at the University of Virginia in 1999. He has been a certified athletic trainer (ATC) since 1998 through the National Athletic Trainers' Association as well as a Certified Strength and Conditioning Specialist (CSCS) since 2000. Mark and his wife, Mary Carolyn, reside in St. Petersburg.



# MIKE SANDOVAL / ASSISTANT ATHLETIC TRAINER

Mike, 55, begins his 10th season in the Rays organization, fourth as assistant athletic trainer for the major league club. Before joining the major league club, he spent the previous six years (2012-17) as an athletic trainer with Triple-A Durham. He enters his 35th season in professional baseball, including 25 years with the Pirates organization. From 2001-11, he was the Pirates assistant athletic trainer and major league rehab coordinator. During that time, the Pirates medical staff was named the 2002 Major League Athletic Training Staff of the Year as well as the 2008 Dick Martin Award Major League

Athletic Training Staff of the Year. He also worked for Team Mexico in the World Baseball Classic in 2006 and 2009. He began his professional career in 1987 as athletic trainer for the Watertown Pirates of the New York-Penn League. He has also worked with Rookie-level Princeton (1988), Class-A Salem (1989), Double-A Harrisburg (1990), Double-A Carolina (1991, 1997-98), Triple-A Buffalo (1992-94), Triple-A Calgary (1995) and Double-A Altoona (1999–2000). Mike graduated from New Mexico State University in 1988 with a degree in physical education and sports medicine. He and his wife, Dodie, have a son, Michael Jr.





# PAUL HARKER / MAJOR LEAGUE MEDICAL COORDINATOR

Paul, 53, is entering his fourth season as major league medical coordinator. This will be his 25th year in the Rays organization and 31st in professional baseball. Paul assists the major league athletic training staff in a variety of ways, with a focus on the rehabilitation of major league players on the injured list and reviewing medical records to help the club prepare for the amateur draft. Prior to his current role, he spent 12 seasons (2006-17) as an assistant athletic trainer for the major league club. In 2015, he served as a trainer at the All-Star Game in Cincinnati. Paul spent three years (2003-05) as the Rays minor

league athletic training and rehabilitation coordinator, five years as the athletic trainer for Triple-A Durham (1998–2002) and one year as the athletic trainer for Class-A St. Petersburg (1997). He previously spent six seasons as an athletic trainer in the Mariners organization (1991-96). He is also entering his 12th year as a member of the Electronic Medical Records Committee of the Professional Baseball Athletic Trainers Society (PBATS). He graduated from Florida State University in April 1991 with a bachelor's degree in food and nutrition. Paul and his wife, Julie, reside in Parrish, Fla. They have two sons, Derek and Cameron, and a daughter, Paige.



# TRUNG CAD / STRENGTH & CONDITIONING COORDINATOR

T.C., 54, begins his 26th season in professional baseball, fifth as the Rays strength and conditioning coordinator. Last December, he was selected by his peers as the 2020 Strength Coach of the Year. Prior to joining the major league staff, he spent 11 seasons as the organization's minor league strength and conditioning coordinator. He served as the White Sox's minor league strength and conditioning coordinator from 1996–2005. He received his bachelor's degree in physical education studies from the University of Delaware. He resides in Bradenton with his wife, Helen, and their children, Ethan (13) and Eli (11).



# **JOEY GREANY** / STRENGTH & CONDITIONING ASSISTANT

Joey, 37, enters his fifth season with the Rays and 14th in professional baseball. He spent the previous nine seasons (2008-16) with the Royals as their minor league strength and conditioning coach. He is a five-time recipient of the Professional Baseball Strength and Conditioning Coaches Society Minor League Baseball Strength and Conditioning Coach of the Year Award. Joey played baseball at Alfred State (N.Y.) College and Martin Methodist (Tenn.) College while earning his degree in physical education. He received his master's degree in exercise science at California University of Pennsylvania and was inducted into

Alfred State College Athletic Hall of Fame in 2011 and Valley Central High School Athletic Hall of Fame in 2018. Joey and his wife, Ellen, reside in Tampa with their son, Joseph (3), and daughter, Cora (1).



# JUSTIN SU'A / HEAD OF MENTAL PERFORMANCE

Su'a (SOO-uh), 38, enters his third season in the Rays organization and first as head of mental performance after two seasons as mental skills coach. Under his new title, Justin continues to oversee the entire mental performance training program for the organization—which includes four mental skills coaches for the team's minor league affiliates and player development program—in addition to his primary focus as mental performance coach for the major league club. Prior to joining the organization, he previously served four seasons as mental skills coordinator for the Red Sox and three seasons as mental

performance coach for the NFL's Cleveland Browns. He also served as the head of mental conditioning at IMG Academy in Bradenton, Fla. and as a performance enhancement expert for the U.S. Army. A former pitcher at Brigham Young University, Justin earned his master's degree in sports psychology from the University of Utah. He resides in Bradenton with his wife, Melissa, and their three children.





# CHRIS FERNANDEZ / MAJOR LEAGUE VIDEO COORDINATOR

"Chico" is in his 24th season with the Rays. He held positions with the Cardinals, Reds and Blue Jays organizations before joining the Rays. Prior to that, the St. Petersburg native coached high school baseball for five years, winning the Florida state championship in 1997 with Naples Barron Collier High School. Chris has one son, Chad Joseph.



# TYLER WALL / HEAD HOME CLUBHOUSE & EQUIPMENT MANAGER

Tyler enters his 13th season in the Rays organization and first as the head home clubhouse and equipment manager. He previously served as home equipment manager for three seasons (2018-20) and umpires' locker room attendant and home clubhouse attendant for eight seasons (2010-17). Tyler first joined the organization as a bat boy during the 2009 season. He graduated from Southern New Hampshire University with a bachelor's degree in sport management and business studies. He and his wife, Regina, reside in Tampa with their son. Caleb (3). and newborn daughter. Vivian.



# BRANDON RICHESIN / HEAD VISITING CLUBHOUSE MANAGER

"Tank," 45, begins his 22nd season in the Rays organization and first as visitors' clubhouse manager. Prior to 2021, he served as a visitors' clubhouse attendant upon joining the organization in 2000. He has been selected to work six All-Star Games and the 2013 and 2017 World Baseball Classic. Tank graduated from Florida State University in 1998 with a bachelor's degree in social science and worked four years as a student manager for the Seminoles football team. Tank resides in Gulfport.

#### **DID YOU KNOW?**

### **ALL-STAR BALLOTING**

In 2019, Major League Baseball introduced a revamped All-Star balloting process that features two phases of fan voting to determine the starting position players. The top three vote-getters at each position (and top nine outfielders) from the primary phase advance to The Starters Election. Fans then elect nine starters to the AL All-Star Team and eight to the NL squad.

The pitchers and reserves for both All-Star teams—totaling 23 for the AL and 24 for the NL—will be determined through a combination of player balloting and selections made by the Commissioner's Office. The managers of the teams that played in the previous year's World Series then choose the batting orders and starting pitchers.

Also introduced in 2019, should the All-Star Game go to extra innings, both clubs begin the 10th inning—and all subsequent innings—with a runner on second base.

Since the first All-Star Game in 1933, selection of the All-Stars has shifted on several occasions between fans, players, managers and MLB. In 1933-34, selection of the All-Star teams was up to the fans, who could vote for All-Stars through newspaper ads featuring official ballots. From 1935-46, each league's eight managers selected the participants while the All-Star managers chose the starters. Balloting for the starting lineups, tabulated by the Associated Press, returned to the fans from 1947-57. However, a case of ballot-stuffing by Cincinnati fans in 1957 prompted Commissioner Ford Frick to make player selection the privilege of managers, players and coaches from 1958-69.

Commissioner Bowie Kuhn returned voting to the fans in 1970. Since then, All-Star fan balloting has developed into the largest voter participation program in the U.S. outside of state and national elections.



# **HOME CLUBHOUSE & BASEBALL OPERATIONS STAFF**













**TORIAN** SANDS HOME CLUBHOUSE ASSISTANT (23rd SEASON)

SCOTT CURSI CLUBHOUSE ASSISTANT, UMPIRES (23rd SEASON)

**THOMAS** CULKIN ASSISTANT HOME CLUBHOUSE MANAGER (6th SEASON)

**GERALD** CULKIN CLUBHOUSE ATTENDANT (5th SEASON)

TOMMY **KEHL** CLUBHOUSE ATTENDANT

(3rd SEASON)

RAY ALLEN MASSAGE THERAPIST (4th SEASON)





**JONAH** RYAN **HARMON MCELWEE** LEAD SPORTS ASSISTANT, DIETITIAN, **FOOD SERVICES** RASERALI (7th SEASON) PERFORMANCE SCIENCE

# **VISITORS' CLUBHOUSE STAFF**



(5th SEASON)



TOM **BERNIER** (16th SEASON)

NICK COWAN (10th SEASON)



#### MISHA DWORKEN / BULLPEN CATCHER / 99

Misha, 43, begins his seventh season as a Rays bullpen catcher. Prior to joining the Rays, he spent two summers managing the Torrington (Conn.) Titans of the Futures Collegiate Baseball League. After catching at Sarasota High School and St. Petersburg Community College, he signed with the Astros and played independent ball for seven years. Misha and his wife, Leigh Merritt, reside in Sarasota with their son, Carter, and daughter, Catherine.



# JEAN RAMIREZ / BULLPEN CATCHER / 98

Jean, 27, begins his third season as a Rays bullpen catcher. He was selected by the Rays in the 28th round of the 2016 Amateur Draft out of Illinois State University and spent three seasons in the Rays system from 2016-18, appearing in a total of 66 minor league games before his release. He graduated from Illinois State in 2016 with a bachelor's degree in science. A native of Bayamón, Puerto Rico, Jean resides in Fort Worth, Texas.



# **DAN MOELLER**HEAD GROUNDSKEEPER/DIRECTOR OF OPERATIONS, CHARLOTTE SPORTS PARK

Dan, 62, begins his first season as director of operations, Charlotte Sports Park, in addition to his responsibilities as head groundskeeper at both Tropicana Field and Charlotte Sports Park. Entering his 24th season with the Rays and 21st as head groundskeeper, Dan handles year-round management of security, ticketing, promotions, sponsorships and budget at Charlotte Sports Park, in addition to field maintenance, landscaping, coordination of major and minor league spring training, extended spring training, Gulf

Coast League, instructional league and county-sponsored tournaments held at Charlotte Sports Park. He is also a key advisor and consultant in the fields at the Rays Dominican Republic Academy and the Rays Field Renovation Program. Dan joined the Rays in December 1997 as the assistant head groundskeeper. Born in Largo, Fla., Dan and his wife, Karen, have three children, two daughters-in-law—Scott (Amber), Rose and Jesse (Kilie)—and four grandchildren: Madison, Asher, Ava and Emmett.

**DID YOU KNOW?** 

# THE SAVE RULE / ADOPTED IN 1969

#### Rule 10.20: Saves for Relief Pitchers

Credit a pitcher with a save when he meets all three of the following conditions:

- [1] He is the finishing pitcher in a game won by his club; and
- [2] He is not the winning pitcher; and
- [3] He qualified under one of the following conditions:
  - (a) He enters the game with a lead of no more than three runs and pitches for at least one inning.
  - (b) He enters the game, regardless of the count, with the potential tying run either on base, or at-bat, or on deck (that is, the potential tying run is either already on base or is one of the first two batsmen he faces); or
  - (c) He pitches effectively for at least three innings.

-| T<sub>B</sub> |-----



# TEAM DOCTORS



# DR. KOCO EATON / ORTHOPEDIC TEAM PHYSICIAN

Dr. Koco Eaton enters his 24th season with the Rays. He has a private practice in sports medicine and orthopedic surgery in St. Petersburg. Dr. Eaton has also served as the team physician for the NFL's Tampa Bay Buccaneers and the USL's Tampa Bay Rowdies. He graduated from Columbia University in 1983 and Johns Hopkins School of Medicine in 1987 before completing his fellowship in sports medicine at the American Sports Medicine Institute in Birmingham, Ala., and his orthopedic surgery residency at the Union Memorial Hospital in Baltimore. He and his wife, Karen, reside in St. Petersburg.



# DR. JOHN GROSS / HEAD PRIMARY CARE TEAM PHYSICIAN

Dr. John A. Gross enters his 14th season in the Rays organization and his fourth as the head primary care team physician. Dr. Gross is board-certified in family medicine and sports medicine and has a full-time practice taking care of high-level athletes, Ironman triathletes and other patients in St. Petersburg. He participated in Leadership St. Pete, Class of 2008, and is currently on the executive board for the Florida Academy of Family Physicians and a chair member for the Florida Family Medicine Political Action Committee. He resides in St. Petersburg.

### **DID YOU KNOW?**

# **ROBERTO CLEMENTE AWARD**


Since 1971, Major League Baseball has annually presented an award that recognizes a player who best exemplifies the game of baseball through sportsmanship, community involvement and positive contributions to his team.

In 1973, following the tragic death of Roberto Clemente, the award was named to honor the man whose spirit and goodwill will always be remembered. The 12-time All-Star and Hall of Famer was killed in a plane crash in 1972 delivering food and medical supplies to earthquake victims of Nicaragua. The award recognizes those individuals who truly understand the value of helping others.

A panel of baseball dignitaries, including Vera Clemente and Commissioner Rob Manfred, annually selects the winner from a list of 30 candidates, one from each major league club. These local winners are announced in September on Roberto Clemente Day. The winner of the national Roberto Clemente Award is announced during a pregame ceremony at the World Series. Past winners include Edgar Martínez, Jamie Moyer, Jim Thome, Derek Jeter, Curt Schilling, Al Leiter, Tony Gwynn, Willie Mays, Ozzie Smith and Cal Ripken Jr. The Rays were represented on the ballot by Charlie Morton in 2020.







# 40-MAN ROSTER



The Rays used their entire roster in 2020, employing 59 different lineups in 60 games—including the first lineup in modern major league history to feature exclusively left-handed hitters. They had a major-league-leading 18 different players hit a homer and finished among American League leaders with 197 extra-base hits (2nd), 243 walks (2nd) and 48 stolen bases (4th). Entering the 2021 season, the Rays will lean on ALCS MVP Randy Arozarena and All-Stars Brandon Lowe and Austin Meadows.

WILL VRAGOVIC / TAMPA BAY RAYS; TOM PENNINGTON / GETTY IMAGES

# WII I Y **ADAMES**

Willy Rafael Adames Luna (ah-DAH-mes)



OPENING DAY AGE 25

**HEIGHT 6'0"** 

MAJOR LEAGUE SERVICE 2 years, 105 days

BORN 9/2/95 in Santiago, DR

**BATS RIGHT** 

RESIDES Santiago, DR

**CONTRACT STATUS Signed through 2021** 

SIGNING SCOUT Aldo Perez, Ramon Perez and Miguel Garcia (Tigers)

THROWS RIGHT

ACQUIRED From the Detroit Tigers along with INF Nick Franklin and LH Drew Smyly in a threeteam trade with the Seattle Mariners in exchange for LH David Price, 7/31/14

# X-RAY REPORT

- Willy showed off his culinary skills for Rays fans by teaching Bally Sports Sun reporter Tricia Whitaker how to prepare tostones (fried plantains) and salami, one of his favorite snacks, in a virtual edition of Rays All-Access produced while under quarantine last year...he presumably shared them with roommate Manuel Margot.
- Last spring, Willy often spent his evenings in Port Charlotte reading by the waterfront and enjoying the sunset...he most recently finished Pedro, a memoir penned by fellow Dominican and Hall of Fame pitcher Pedro Martínez.
- While in San Diego for the postseason, Willy was assigned to Fernando Tatís Jr.'s locker...the two also share a nickname, with Willy sometimes known as "The Kid" and Tatís, "El Niño."
- Willy has trained with 12-time All-Star shortstop Barry Larkin in past offseasons and credits Larkin with helping him find consistency in his game, especially with his glove...he also attributes his defensive strides to his work with Rays third base coach Rodney Linares and a rigorous series of drills they do together.
- Willy likes to spend time during the offseason in the Dominican visiting the mountains and experiencing nature, especially its rivers and beaches.
- As a kid, Willy and his friends loved to play down by the river...he would occasionally sneak out of the house at night to go there despite being caught multiple times by his parents.

# **2020 SEASON**

 Appeared in 54 games and made 51 starts, all at shortstop, in his second full season in the

- majors...hit .319/.396/.596 (15-for-47) vs. LHP and .308/.449/.615 (12-for-39) with RISP.
- Led the team and tied for 9th in the AL with 15 2B...led the majors with 14 2B through Sep 2, but after that only had one in his last 18 games.
- His 74 SO were most on the team and 5th in the AL...struck out in 33 of 67 AB (49.3 pct.) in his last 18 games, from Sep 4 through season's end.
- Hit .330 (35-for-106) with 7 HR on the road, compared to .165 (13-for-79) with 1 HR at home.
- His 9 errors tied for most among AL shortstops.
- Was the youngest player on the Rays Opening Day roster for a second consecutive year.
- On Aug 16 at TOR, gave the Rays a 7-5 lead in a 7-inning game with a 2-run homer in the 8th inning, the first extra-inning homer of his career...it was the first scheduled 7-inning game to go to extras in 2020...therefore, he became the first player under the modified rules to hit an extra-inning homer in the 8th or 9th inning.
- On Aug 30 at MIA, hit a grand slam in the 5th inning, upheld after the Marlins challenged that he passed a runner on the bases...was the second grand slam of his career, following June 4, 2019 at DET...became the second shortstop in club history with multiple grand slams (while playing the position), joining Ben Zobrist (both in 2008).
- Recorded multiple hits in four consecutive games from Aug 30-Sep 2, the longest such streak of his career...totaled 10 hits in 17 AB.
- POSTSEASON: Started all 20 games at shortstop...hit .136 (8-for-59) with 13 BB, all unintentional...only four players in major league history had more unintentional walks in a single postseason: FLA Gary Sheffield (20) in 1997, LAD



Max Muncy (20) in 2020, BOS Mark Bellhorn (14) in 2004 and SF Barry Bonds (14) in 2002.

His personality is pretty infectious. There's just people that have those traits where people just kind of flock to them. ... Coming up through the minor leagues, every coach, every former teammate, just raved about the guy.

KEVIN CASH MLB.com

D.COIII

# CAREER HIGHLIGHTS

- Over the 2019-20 seasons, has a .310 avg. (117for-377) on the road and 22 of his 28 HR (78.6 pct.) have come away from Tropicana Field, highest rate in the majors (min. 20 HR).
- In his age-23 season in 2019, became the youngest Ray to hit 20 HR since Evan Longoria (33) in 2009...all 20 HR came as a shortstop, passing Brad Miller (19) in 2016 for the club record... only two other players as young as Adames hit at least 20 HR while playing shortstop: NYY Glevber Torres (25) and SD Fernando Tatis Jr. (22).
- His 152 games led the team and his 145 starts at shortstop were 4th-most in the AL behind OAK Marcus Semien (161), BOS Xander Bogaerts (153) and TEX Elvis Andrus (146)...it was the 3rd-most in club history behind Julio Lugo (155) in 2005 and Yunel Escobar (149) in 2013.
- Was errorless in 86 chances over his last 31 games...totaled 12 Defensive Runs Saved, tied with OAK Marcus Semien and LAA Andrelton Simmons for most among AL shortstops.
- Hit .303/.375/.528 (82-for-271) with 15 HR in 77 games on the road and .204/.253/.304 (53for-260) with 5 HR in 75 games at home.
- His first 9 HR came on the road, becoming the second player in franchise history to hit his first 9 HR of a season on the road, joining Gerald Williams (9) in 2000.
- Hit .329 (53-for-161) with 11 HR out of the No. 9 spot...his 11 HR tied for the major league lead and were a club record, passing Curt Casali (7) in 2015 and Yunel Escobar (7) in 2013.
- At 23 years, 207 days, was the youngest Opening Day starting shortstop in club history, passing Reid Brignac (25.075) in 2011 vs. BAL.

- On June 4 at DET, hit his first career grand slam, off Buck Farmer in the 8th inning...was the fifth grand slam by a shortstop in club history... at 23 years, 275 days, was the youngest Ray to hit a grand slam since Wil Myers (22.194) on June 22. 2013 at NYY.
- On June 11 vs. OAK, recorded the 13th steal of home in franchise history, as part of a double steal with Kevin Kiermaier.
- POSTSEASON: Homered in Games 3-4 of the ALDS vs. HOU, the first Ray to homer in back-toback games in the postseason since B.J. Upton in Games 5-6 of the 2008 ALCS at/vs. BOS.
- In Game 4 vs. HOU, threw out José Altuve at home in the top of the 4th inning, then homered to lead off the bottom of the 4th...became the first player in postseason history to throw out a runner at the plate (excluding force-outs) and then lead off the next half inning with a homer...his home run hit the D-ring catwalk, the third time a fair ball struck a catwalk in the postseason.
- In 2018, appeared in 85 games and made 80 starts (72-SS, 8-2B) over three stints with the Rays, his first career major league action...took over as the starting shortstop after Adeiny Hechavarria was designated for assignment on Aug 1...led the team in starts at shortstop.
- Ranked among AL rookie leaders in avg. (.278, 4th), on-base pct. (.348, 3rd), multi-hit games (22, tied for 7th) and walks (31, 7th).
- Named to the Topps Major League All-Rookie
   Team, the first Rays shortstop to earn the honor.
- Was the second rookie middle infielder in franchise history to hit double-digit homers, following Brendan Harris (12) in 2007.
- Committed a team-high 14 errors...his 13 errors at shortstop tied for 5th-most in the AL.
- Entered August batting just .200 (23-for-115), but from Aug 1 through season's end hit .329/.405/ .480 (47-for-173)...ranked 4th in the AL in avg. over that stretch, trailing BOS Mookie Betts (.363), BOS J.D. Martinez (.346) and CLE Michael Brantley (.337), and 1st among AL rookies.
- Made his major league debut on May 22 vs. BOS...at 22 years, 262 days, became the youngest position player to make his major league debut for the Rays since Wil Myers on June 18, 2013 at BOS and youngest infielder since Reid Brignac on July 4, 2008 vs. KC...became the youngest shortstop to homer in his major league debut since CHC Starlin Castro (20.044) in 2010.
- Homered off Chris Sale in his second career at-bat, becoming the fifth Ray to homer in his major league debut, following Brandon Guyer on



- May 6, 2011 at BAL, Elijah Dukes on April 2, 2007 at NYY, Delmon Young on Aug 29, 2006 at CWS and Brent Abernathy on June 25, 2001 at BOS... also became the first player, Rays or visitor, to homer at Tropicana Field in his first career game.
- On Aug 7 vs. BAL, hit a walk-off home run off Miguel Castro, becoming the fifth player in club history to hit one before his 23rd birthday... joined Jake Bauers (2018), Evan Longoria (2008), Delmon Young (2007) and Carl Crawford (2003)... it was the fourth walk-off homer in Rays history by a shortstop, following Ben Zobrist (2012), Reid Brignac (2010) and Kevin Stocker (1998).
- Played 40 games for Triple-A Durham prior to his first recall, and another 24 games spanning two stints after his major league debut.
- On April 23 vs. Buffalo (Blue Jays), hit for the cycle in an 8-1 victory...it was his first career cycle, and the second for Durham since they became a Rays affiliate in 1998, joining José Guillén on April 22, 2000.
- In 2017, spent his age-21 season with Durham...was the 3rd-youngest player on an International League Opening Day roster.
- Named Most Valuable Player for Durham by the Rays Baseball Operations department...tied for 3rd in the IL with a team-leading 140 hits...also led the team with 5 3B and 210 total bases.
- Named to the IL midseason All-Star Team.
- Named the Rays Minor League Hitter of the Month for June, batting .350/.449/.550 (35-for-100) with 5 2B, 3 3B, 3 HR and 12 RBI.
- Ranked by Baseball America as the No. 19 overall prospect in the minors following the season... was the No. 2 prospect in the Rays system... the publication also tabbed him as the Best Defensive Shortstop and Best Infield Arm in the IL in its Best Tools survey.
- Ranked by Baseball America as the Best
  Defensive Infielder in the Rays organization for
  a fourth consecutive year...also tabbed as the
  Best Infield Arm in the system.
- Spent the 2016 season with Double-A
  Montgomery...led the Southern League with
  89 runs and 74 BB...also ranked among league
  leaders in doubles (31, 3rd), extra-base hits
  (48, 3rd), on-base pct. (.372, 4th), slugging pct.
  (.430, 5th) and total bases (209, 3rd).
- Named to the SL midseason and postseason All-Star teams.
- Was the starting shortstop for the World team in the Futures Game in July at Petco Park.

- Ranked by Baseball America as the No. 10 overall prospect in the minors following the season...
   was the No. 1 prospect in the Rays system.
- Spent the entire 2015 campaign with Charlotte...
  was named to the Florida State League midseason All-Star Team in his first full season in the
  Rays organization.
- Ranked by Baseball America as the No. 2 prospect in the Rays system following the season...
  the publication also tabbed him as the Best
  Infield Arm in the FSL in its Best Tools survey.
- Acquired by the Rays at the July 31 trade deadline in 2014, as part of a three-team, five-player deal involving David Price...spent the entire season in the Midwest League with Class-A West Michigan and Bowling Green...ranked 2nd in the MWL with 143B.
- Ranked by Baseball America as the No. 3 prospect in the Rays system following the season...
  the publication also tabbed him as the Best
  Infield Arm in the MWL in its Best Tools survey.

# **CAREER HIGHS**

# HITS

3, 13x-last 9/1/20 at NYY
HITTING STREAK

10G, 4/6/19 - 4/18/19 HOME RUNS

1, 38x-last 9/22/20 at NYM

4, 2x-last 8/30/20 at MIA

# RUNS

3, 4x-last 9/13/19 at LAA **WALKS** 

2, 13x-last 9/8/20 at WAS STRIKEOUTS

4, 5x-last 9/17/20 at BAL STOLEN BASES

1, 12x-last 9/22/20 at NYM

# **HOME RUN HIGHLIGHTS**

#### GRAND SLAMS (2)

8/30/20 at MIA (Robert Dugger); 6/4/19 at DET (Buck Farmer)

#### WALK-OFF (1)

8/7/18 vs. BAL (Miguel Castro)



### CAREER BATTING

YEAR	CLUB	AVG	G	AB	R	Н	2B	3B	HR	RBI	SH	SF	НВ	BB-I	SO	SB	CS	GDP	OBP	SLG
2013	DSL Tigers	.245	60	200	48	49	12	5	1	21	2	3	6	56-0	44	9	12	2	.419	.370
2014	West Michigan	.269	98	353	40	95	14	12	6	50	4	1	3	39-0	96	3	6	4	.346	.428
	Bowling Green	.278	27	97	15	27	5	2	2	11	0	1	1	15-1	30	3	0	2	.377	.433
2015	Charlotte	.258	106	396	51	102	24	6	4	46	0	6	0	54-1	123	10	1	12	.342	.379
2016	Montgomery	.274	132	486	89	133	31	6	11	57	1	3	4	74-1	121	13	6	12	.372	.430
2017	Durham	.277	130	506	74	140	30	5	10	62	1	3	3	65-0	132	11	5	15	.360	.415
2018	Durham	.286	64	245	36	70	9	5	4	34	0	5	1	27-2	66	3	3	6	.353	.412
	Tampa Bay	.278	85	288	43	80	7	0	10	34	1	2	1	31-3	95	6	5	6	.348	.406
2019	Tampa Bay	.254	152	531	69	135	25	1	20	52	3	1	3	46-1	153	4	2	9	.317	.418
2020	Tampa Bay	.259	54	185	29	48	15	1	8	23	0	0	0	20-0	74	2	1	4	.332	.481
Minor	League Totals	.270	617	2283	353	616	125	41	38	281	8	22	18	330-5	612	52	33	53	.363	.410
Major	League Totals	.262	291	1004	141	263	47	2	38	109	4	3	4	97-4	322	12	8	19	.329	.426

<sup>1:</sup> Signed by the Detroit Tigers as a free agent, July 2, 2012...signed by Aldo Perez, Ramon Perez and Miguel Garcia. 2: Acquired by the Tampa Bay Rays along with LH Drew Smyly from Detroit as part of a three-team trade, July 31, 2014. The Seattle Mariners sent INF Nick Franklin to Tampa Bay. Tampa Bay sent LH David Price to Detroit. Detroit sent OF Austin Jackson to Seattle.

# **CAREER FIELDING**

YEAR	POSITION	PCT	G	PO	Α	E	TC	DP
2018	Shortstop	.947	75	72	161	13	246	38
	Second Base	.981	10	20	31	1	52	6
2019	Shortstop	.970	152	157	388	17	562	68
2020	Shortstop	.953	53	53	131	9	193	27
Totals	Shortstop	.961	280	282	680	39	1001	133
	Second Base	.981	10	20	31	1	52	6

# POSTSEASON BATTING

YEAR	SERIES	CLUB	AVG	G	AB	R	Н	2B	3B	HR	RBI	SH	SF	НВ	BB-I	SO	SB	CS	GDP	OBP	SLG
2019	ALWC	TB vs. OAK	.000	1	4	0	0	0	0	0	0	0	0	0	0-0	2	0	0	0	.000	.000
	ALDS	TB vs. HOU	.385	5	13	3	5	1	0	2	2	0	0	0	3-0	3	0	0	0	.500	.923
2020	ALWC	TB vs. TOR	.167	2	6	0	1	0	0	0	0	0	0	0	1-0	3	1	0	0	.286	.167
	ALDS	TB vs. NYY	.133	5	15	2	2	0	0	0	0	0	0	0	3-0	6	0	1	0	.278	.133
	ALCS	TB vs. HOU	.118	7	17	1	2	2	0	0	3	0	0	1	9-0	8	0	0	1	.444	.235
	WS	TB vs. LAD	.143	6	21	0	3	2	0	0	1	0	0	0	0-0	8	0	1	0	.143	.238
Postse	eason Tota	ıls	.171	26	76	6	13		0	2	6		0	1	16-0	30	1	2	1	.323	.316

# LEFT-RIGHT BREAKDOWN

			2020				C	AREER		
	AVG	AB	Н	HR	RBI	AVG	AB	Н	HR	RBI
vs. Left	.319	47	15	2	7	.222	311	69	12	35
vs. Right	.239	138	33	6	16	.280	693	194	26	74





# NICK **ANDERSON**

#### **Nick Paul Anderson**

BATS RIGHT THROWS RIGHT HEIGHT 6'4" WEIGHT 200

OPENING DAY AGE 30 MAJOR LEAGUE SERVICE 2 years

BORN 7/5/90 in Crosby, MN RESIDES Brainerd, MN

CONTRACT STATUS Signed through 2021 SIGNING SCOUT Bill Milos (Twins)

ACQUIRED From the Miami Marlins along with RH Trevor Richards in exchange for OF Jesús Sánchez and RH Ryne Stanek, 7/31/19

# X-RAY REPORT

- Nick's mom, Barb, told USA Today, "At the age of 13, he was already throwing hard. I remember one of the umps for Nick's game, Mike Brown, we went to church with. He told me one day, 'You better pray for me, because if I get hit by one of Nick's fastballs, I'm going to get hurt."
- Nick did not play affiliated ball until he was 25, when he signed in August 2015...he pitched parts of three years (2012-13, 2015) in independent ball (Rockford RiverHawks, Rockford Aviators, Frontier Greys) and played for the Tri-City (Minn.) Hawks, a men's baseball league in 2014.
- During his time in independent ball, Nick helped a friend remodel homes full-time...his work included laying carpet, renovating bathrooms and installing roofing.
- Nick broke his nose in elementary school after he was tripped by a classmate while running and collided with a brick wall.
- He didn't play organized football from 9th-11th grade, but suited up as a senior at outside linebacker and kicker...his preferred kicking style was straight-toed and he wore square-toe cleats.
- As a kid, Nick competed at BMX and keeps the trophies at his dad's house...his love of extreme sports also includes snowmobiling.

#### **2020 SEASON**

- Made 19 apps in his first full season with the Rays...missed 13 games from Aug 20-Sep 3 while on the injured list (right forearm inflammation).
- Finished with a 0.55 ERA (16.1-IP, 1-ER) and .091 opp avg. (5-for-55), including a .034 opp avg. (1-for-29) against right-handed batters...struck out 26 of his 58 BF (44.8 pct.).

 Named first team All-MLB, joining OAK Liam Hendriks as the two relievers selected...the teams were selected with voting split between fans and an MLB-appointed panel of experts, including media, former players and executives.

He's been as good as any

reliever in baseball from the day we acquired him. Nick is invaluable to us.

| MLB.com |

- Led the Rays bullpen with 6 saves, converting each of his chances...limited opponents to a .061 avg. (2-for-33) in save opportunities.
- Among pitchers with as many innings (16.1), his 0.55 ERA ranked 6th in the majors while his .091 opp avg. ranked 3rd behind KC Jesse Hahn (.071) and MIL Devin Williams (.090).
- Eighteen of his 19 apps were scoreless, and he did not allow a hit in 14 of his 19 apps...entered with the Rays tied or ahead in all 19 apps.
- His first 14 apps were scoreless, tied with Scott Aldred in 1999 for the longest streak of scoreless apps to start a season in franchise history (excluding in-season acquisitions).
- Made his second straight Opening Day roster.
- On Aug 4 vs. BOS, recorded his first save since the trade to the Rays...inherited the bases loaded with 1 out and tying run at the plate in the 9th inning and struck out both batters faced.
  - On Sep 4 vs. MIA, was reinstated from the 10-day IL and recorded the save against his former team...went walk, E6 to start the 9th inning but got a fielder's choice, pop out and strikeout.



- On Sep 15 vs. WAS, inherited the bases loaded with 1 out in the 9th inning and the potential tying run on deck and struck out both batters faced for the save...extended his scoreless streak to 14 straight apps to start the season.
- On Sep 16 vs. WAS, suffered his first loss since July 13, 2019 vs. NYM (with MIA), allowing a 2-run homer to Luis García on the first pitch of the 10th inning...was his first run allowed since Game 2 of the 2019 ALDS at HOU
- POSTSEASON: Went 1-2 with a 5.52 ERA (14.2-IP, 9-ER) in 10 apps...recorded 4 outs (or more) in seven of his 10 apps...faced 61 batters in the postseason, compared to 58 BF in the regular season.
- Yielded run(s) in seven consecutive apps, starting with Game 5 of the ALDS vs. NYY through the end of the postseason...marked the longest such streak for a reliever in postseason history.
- Pitched in the 3rd, 4th, 5th, 6th, 7th, 8th and 9th innings...became the fifth pitcher to do that in a single postseason, joining HOU Brad Peacock in 2017, NYY Ken Clay in 1978, CIN Don Gullett in 1970 and NYM Nolan Ryan in 1969.
- In Game 5 at HOU, retired his first 4 BF before allowing a walk-off homer to Carlos Correa in the 9th inning...it was the third time the Rays lost a postseason game in walk-off fashion and first time on a walk-off homer.

# MLB RELIEF LEADERS, SINCE AUG 1, 2019 [MIN. 35 IP]

EARNED RUN AVERAGE	
Zack Britton, NYY	1.24 (36.1-IP, 5-ER)
Tyler Duffey, MIN	1.36 (46.1-IP, 7-ER)
Nick Anderson, TB	1.43 (37.2-IP, 6-ER)
OPPONENTS' BATTING AVG.	
Nick Anderson, TB	.131 (17-for-130)
Chad Green, NYY	.143 (26-for-182)
Zack Britton, NYY	.145 (18-for-124)
SO/BB RATIO	
Liam Hendriks, OAK	16.40 (82-S0, 5-BB)
Nick Anderson, TB	13.40 (67-SO, 5-BB)
Chris Martin, ATL	10.50 (42-S0, 4-BB)

#### CAREER HIGHLIGHTS

- Since he was traded to the Rays on July 31, 2019, has struck out 67 of 136 BF (49.3 pct.) with 5 BB, and has a 1.43 ERA with the club...since his Rays debut on Aug 1, 2019, his 49.3 pct. strikeout rate is the highest in the majors (min. 20 IP).
- Spent the entire 2019 season in the majors, split between the Marlins and Rays organizations... acquired by the Rays in a four-player deal just minutes before the July 31 trade deadline.

- His 110 SO (in 65 IP) tied BOS Matt Barnes for 3rd-most in the majors as a reliever, trailing MIL Josh Hader (138) and OAK Liam Hendriks (122)... his 110 SO in relief was 8th all-time by a rookie among those above him on the list are ATL Craig Kimbrel (127) in 2011, ATL Steve Bedrosian (114) in 1982 and LAD Pedro Martínez (113) in 1993.
- His 15.23 SO/9 IP ratio was the 3rd-highest mark in major league history by a qualifying rookie reliever, behind LAD Kenley Jansen (16.10) in 2011 and SEA Edwin Díaz (15.33) in 2016.
- Between the Marlins and Rays, struck out 41.7 pct. of batters faced, 2nd-best in the majors (min. 50 IP) behind MIL Josh Hader (47.8).
- Made the Marlins roster out of spring training and made his major league debut on Opening Day vs. COL, retiring his only batter...recorded his first win on May 21 at DET, working a scoreless 10th and 11th innings in a 5-4 victory, with 5 SO...earned his first save on June 23 at PHI.
- Beginning on Aug 1—the date of his Rays debut through the end of the season, he led the majors (min. 20 IP) with a 17.30 SO/9 IP ratio.
- Made 23 apps after the trade to the Rays, recording 41 SO and only 2 BB (1 IBB)...recorded 34 SO before allowing his first walk, the 2nd-longest streak of strikeouts without a walk in franchise history behind Chris Archer (43) from May 27–June 13, 2015...since Stats LLC play-by-play data is available (1974), his streak was the longest to begin a career with a team, passing Billy Wagner (30) with the 2004 Phillies.
- Began his Rays career with 10 consecutive scoreless apps but pitched to a 3.86 ERA (11.2-IP, 5-ER) in his last 13 apps...went 4-2 with a 2.25 ERA (44-IP, 11-ER) and 71 SO (14.52 SO/9 IP) in 47 apps from May 27 through season's end.
- After allowing a double to his first batter faced as a Ray, retired 22 straight, including 17 SO... was the first reliever to start his Rays career with seven consecutive apps of multiple strikeouts.
- Starting with his second out on Aug 6 vs. TOR through his third out on Aug 17 vs. DET, struck out 13 of 14 BF including nine consecutive batters at one point, one shy of the major league record set by NYM Tom Seaver in 1970.
- Named to Baseball America's All-Rookie Team, the only reliever selected...became the first Rays pitcher selected since Jeremy Hellickson in 2011 and the first Rays reliever to make it.
- Named the Dick Siebert Award winner by the Minnesota Chapter of the BBWAA...the award is named for the former University of Minnesota coach and presented annually to the Upper



**BROADCAST INFORMATION** 



Midwest Player of the Year...it was awarded previously to Jeremy Hellickson, an Iowa native.

- POSTSEASON: Went 1.1 IP in the Wild Card Game at OAK...allowed a leadoff single in the 8th inning but struck out his next 4 BF.
- Made 3 apps in the ALDS, including a careerhigh 2.1 IP in Game 4 vs. HOU.
- In 2018, tied for 2nd among Twins minor leaguers with 39 apps and tied for 7th with 8 wins...spent the entire season with Triple-A Rochester and named to the International League midseason All-Star Team.
- Yielded 4 ER in 4 starts spanning 4 IP.
- Traded to the Marlins following the season and added to their 40-man roster.
- Split the <u>2017</u> season between Class-A Fort Myers and Double-A Chattanooga, earning a June 1 promotion...went 4-1 with a 1.00 ERA (54-IP, 6-ER) and 57 SO between the two levels.
- Tied for 7th in the Southern League with 9 saves...converted all 11 save opportunities between the two levels.
- In 2016, went 4-3 with a 2.65 ERA (57.2-IP, 17-ER) and 75 SO in 42 apps between Class-A Cedar Rapids and Fort Myers, with a May 24 promotion...ranked 2nd among Twins minor leaguers with 13 saves.
- His final 10 apps spanning 13.2 IP were scoreless...this stretch lowered his ERA for Fort Myers from 5.63 to 3.58.

- In 2015, pitched for the Frontier Greys in the independent Frontier League before signing with the Twins on Aug 7...assigned to Cedar Rapids, recording 0 BB and 12 SO in 9 apps.
- Did not play professional baseball in 2014, following two seasons with Rockford in the Frontier League in 2013 and 2012...went 6-14 with a 6.79 ERA (114-IP, 86-ER) in 25 starts over his two seasons with Rockford.

### AMATEUR CAREER

- Selected by the Brewers in the 32nd round of the 2012 Amateur Draft out of Mayville State University in North Dakota, but did not sign.
- Pitched to a 1.95 ERA (60-IP, 13-ER) in 2012, earning first team All-Conference honors.
- Played three seasons at St. Cloud State in Minnesota before transferring.

# **CAREER HIGHS**

2.0. 2x-last 7/18/19 vs. SD

LONGEST OUTING

5, 2x-last 7/18/19 vs. SD WALKS 2, 3x-last 7/28/19 vs. ARI HR ALLOWED 1. 9x-last 9/16/20 vs. WAS 5, 5/4/19 vs. ATL
HITS ALLOWED
4, 5/4/19 vs. ATL
WIN STREAK
36, 8/3/19 - 9/7/19
LOSS STREAK
2G. 6/16/19 - 7/13/19

RUNS ALLOWED



# **CAREER PITCHING**

YEAR	CLUB	w	L	ERA	G	GS	CG	SHO	SV	IP	Н	R	ER	HR	НВ	BB-I	SO	WP	ВК
2012	Rockford (IND)	1	4	7.71	7	7	0	0	0	32.2	42	35	28	5	0	21-0	20	4	0
2013	Rockford (IND)	5	10	6.42	16	16	0	0	0	81.1	94	67	58	11	5	38-0	69	11	0
2014										Did Not	Pitch								
2015	Frontier (IND)	2	0	0.65	25	0	0	0	13	27.2	17	2	2	0	0	6-0	35	0	0
	Cedar Rapids	0	1	0.75	9	0	0	0	4	12.0	7	1	1	1	1	0-0	12	0	0
2016	Cedar Rapids	4	0	0.90	12	0	0	0	3	20.0	6	3	2	0	0	3-0	28	0	0
	Fort Myers	0	3	3.58	30	0	0	0	10	37.2	33	16	15	2	1	13-1	47	2	0
2017	Fort Myers	2	0	0.89	15	0	0	0	2	20.1	13	2	2	0	0	3-0	20	2	0
	Chattanooga	2	1	1.07	29	0	0	0	9	33.2	19	4	4	0	1	7-0	37	1	0
2018	Rochester	8	2	3.30	39	4	0	0	4	60.0	49	26	22	8	1	19-2	88	3	0
2019	Miami	2	4	3.92	45	0	0	0	1	43.2	40	19	19	5	1	16-3	69	2	0
	Tampa Bay	3	0	2.11	23	0	0	0	0	21.1	12	5	5	3	1	2-1	41	2	0
2020	Tampa Bay	2	1	0.55	19	0	0	0	6	16.1	5	2	1	1	0	3-0	26	0	0
Minor	League Totals	16	7	2.25	134	4	0	0	32	183.2	127	52	46	11	4	45-3	232	8	0
Rays 1	otals	5	1	1.43	42	0	0	0	6	37.2	17	7	6	4	1	5-1	67	2	0
Major	League Totals	7	5	2.77	87	0	0	0	7	81.1	57	26	25	9	2	21-4	136	4	0

<sup>1:</sup> Signed by the Minnesota Twins as a free agent, August 7, 2015...signed by Bill Milos. 2: Acquired by the Miami Marlins from Minnesota in exchange for INF Brian Schales, November 20, 2018. 3: Acquired by the Tampa Bay Rays along with RH Trevor Richards from Miami in exchange for OF Jesús Sánchez and RH Ryne Stanek, July 31, 2019.

### CAREER FIELDING

YEAR	POSITION	PCT	G	PO PO	Α	E	TC	DP
2019	Pitcher	.857	68	2	4	1	7	0
2020	Pitcher	1.000	19	1	0	0	1	0
Totals		.875	87	3	4	1	8	

# **POSTSEASON PITCHING**

YEAR	SERIES	CLUB	W	L	ERA	G	GS	CG	SHO	SV	IP	Н	R	ER	HR	HB	BB-I	SO	WP	BK
2019	ALWC	TB vs. OAK	0	0	0.00	1	0	0	0	0	1.1	1	0	0	0	0	0-0	4	0	0
	ALDS	TB vs. HOU	0	0	2.08	3	0	0	0	0	4.1	4	1	1	0	0	0-0	4	1	0
2020	ALWC	TB vs. TOR	0	0	3.38	2	0	0	0	0	2.2	2	1	1	0	0	0-0	0	0	0
	ALDS	TB vs. NYY	0	0	1.93	2	0	0	0	0	4.2	2	1	1	1	0	0-0	6	0	0
	ALCS	TB vs. HOU	0	1	8.31	3	0	0	0	1	4.1	7	4	4	1	0	3-0	0	0	0
	WS	TB vs. LAD	1	1	9.00	3	0	0	0	0	3.0	5	3	3	1	0	1-1	3	1	0
Postse	eason Tota	als	1	2	4.43	14	0			1	20.1	21	10	10	3		4-1	17	2	

# **LEFT-RIGHT BREAKDOWN**

		2020				CAREER		
	AVG	AB	Н	HR	AVG	AB	Н	HR
vs. Left	.154	26	4	1	.232	138	32	5
vs. Right	.034	29	1	0	.156	160	25	4



# CHRIS ARCHER

# **Christopher Alan Archer**

BATS RIGHT THROWS RIGHT

**HEIGHT 6'2"** 

**WEIGHT 195** 

OPENING DAY AGE 32

MAJOR LEAGUE SERVICE 7 years, 156 days

BORN 9/26/88 in Clayton, NC

RESIDES Clayton, NC

CONTRACT STATUS First year of a one-year contract through 2021

SIGNING SCOUT Bob Mayer (Indians)

ACQUIRED Signed as a free agent, 2/9/21

# X-RAY REPORT

- Chris is a fixture on the St. Petersburg food and coffee scenes...after his return was announced, Chris tweeted, "Joey Brooklyn's, Old Northeast Pizza, Sea Salt, Karma, Bodega, Bandit, Intermezzo, Rollin' Oats, Mother Kombucha, Kahwa, Made Coffee, Rococo and many more... can't wait to be a regular again."
- He saved the voicemail from Manager Kevin
  Cash welcoming him back to the club and listened to it several times in the days after signing
  with the Rays "just to remind myself it was
  real"...Cash's message was excitement for himself and for his son, J.D., who is a big Archer fan.
- Chris created the nonprofit Archway Foundation (archwayfoundation.com) in his hometown of Clayton, N.C., to teach youth that the legacy they leave behind should not be one of fortune or fame, but rather a legacy of generosity, integrity and passion...Archway donates to Raleigh-area nonprofits, and during the holiday season the foundation provides food and gifts to local families in need...he hopes to create a community center one day.
- Along with the Archway Foundation, Chris has partnered with the Players Alliance and Players Coalition...the Players Alliance focuses on growing the game in African-American communities while the Players Coalition uses legislative changes to improve the lives of black and brown people in the United States...Chris also partnered with Goalsetter to promote financial literacy among economically underprivileged young people in south St. Petersburg.
- As a 2-year-old, was adopted by his maternal grandmother and her husband, Donna and Ron Archer...he met his biological father in 2013.

- Chris was cut from his 7th grade baseball team...
  he decided to attend every one of their home
  games that season in order to identify the skills
  he needed to improve and sharpen to make the
  team in 8th grade.
- When the Rays traveled to Cuba in 2016, Chris had the chance to meet President Barack Obama...the Commander in Chief greeted him, "Hey, Arch," and told him he appreciated his thoughtful interviews about visiting Cuba.

# 2020 SEASON

- Experienced neck tightness at the beginning of spring training and did not make his Grapefruit League debut until March 6.
- Underwent thoracic outlet surgery on June 2, performed by Dr. Robert Thompson at Washington University in St. Louis...missed the entire season.
- Became a free agent after the Pirates declined his \$11 million option on Oct 31.

# CAREER HIGHLIGHTS

- Ranks 2nd in Rays history with 1,146 SO behind James Shields (1,250)...ranks 2nd in starts, 3rd in innings pitched and 4th in wins, one shy of tying Scott Kazmir for 3rd...has double-digit strikeouts in 28 starts with the Rays, most in club history.
- In 2019, his 23 starts were his fewest since his rookie season in 2013...missed time from April 27-May 14 with right thumb inflammation...his season ended after a start of 1 IP on Aug 20 vs.
   WAS due to right shoulder inflammation.
- Served a 5-game suspension in April for intentionally throwing at CIN Derek Dietrich.



- On June 11 at ATL, yielded 5 HR to tie a Pirates record, including 4 HR in the 2nd inning... marked the first instance of a Pirates pitcher yielding 4 HR in a single frame since data is available (1969)...this was matched by Derek Holland in the 1st inning on Aug 8, 2020 vs. DET.
- Allowed at least 1 HR in 10 consecutive starts from April 21–June 22, the longest such streak by a Pirate since Josh Fogg (10) in 2002.
- In 2018, went 6-8 with a 4.31 ERA (148.1-IP, 71-ER) and 162 SO in 27 starts between the Rays and Pirates...traded on July 31, ending an 8-year run in the Rays organization.
- Became the first pitcher in Rays history to make four consecutive Opening Day starts (2015-18), and tied James Shields (2008-10, 2012) for the most Opening Day starts in club history.
- Was on the injured list for the first time in his career from June 3-July 8 (left abdominal strain).
- On July 22 vs. MIA, recorded 13 SO in the penultimate start of his first stint with the Rays... it was the 2nd-most of his career behind his club-record-tying 15 SO on June 2, 2015 at LAA.
- On Aug 3 vs. STL, made his Pirates debut and received no decision...on Aug 8 at COL, recorded his first win with the Pirates.
- Underwent a procedure to repair a bilateral hernia on Nov 27, performed by Dr. William Meyers in Philadelphia.
- In 2017, made 34 starts to tie for the major league lead and club record...made the AL All-Star Team, his second career selection, and pitched for Team USA in the World Baseball Classic.
- Became the second Rays pitcher to make at least 30 starts in four straight years, joining James Shields (6) from 2007-12.
- Became the third Rays pitcher with at least three straight years of 200 IP, joining James Shields (6) from 2007-12 and David Price (3) from 2010-12.
- His 249 SO ranked 4th in the majors behind BOS Chris Sale (308), WAS Max Scherzer (268) and CLE Corey Kluber (268)...led the majors for a third straight year in strikeouts on the slider (179).
- According to the Elias Sports Bureau, became the first pitcher in major league history with three consecutive losing seasons despite recording at least 200 SO each year.
- Pitched to a 3.26 ERA (106-IP, 38-ER) at home and a 4.97 ERA (96-IP, 53-ER) on the road.
- On April 2 vs. NYY, made his third consecutive Opening Day start and recorded his first career Opening Day win, 7-3 over Masahiro Tanaka... threw the first pitch of Major League Baseball's

- 2017 season, the second Ray ever to do that, joining Victor Zambrano (2004 vs. NYY in Tokyo).
- Recorded 58 SO in May, breaking the club record previously held by David Price (54) in June 2014.
- On Aug 17 at TOR, recorded the 1,000th strikeout of his career by fanning Ezequiel Carrera in the 4th inning...joined James Shields (1,250) and David Price (1,065) as the only Rays to get there.
- WORLD BASEBALL CLASSIC: Started Team USA's opening game on March 10 vs. Colombia and retired all 12 BF on 41 pitches (30 strikes)...
   Team USA went on to win, 3-2, in 10 innings...he returned to the Rays after that game, and Team USA went on to win its first WBC championship.
- ALL-STAR GAME: Was added to the AL All-Star Team as one of several replacements, but did not pitch...was his second All-Star selection.
- In 2016, led the AL with 19 losses, which tied SD/ CWS James Shields for most in the majors...tied CWS Chris Sale for 2nd in the AL with 233 SO, behind DET Justin Verlander (246)...led the AL as late as Sep 16, but was passed by Verlander after the Rays switched to a six-man rotation following the return of Alex Cobb.
- His 19 losses were a club record, ahead of Tanyon Sturtze (18) in 2002...prior to 2016, no major league pitcher recorded 19 losses since KC Darrell May (19) in 2004...they were the most by a pitcher who was an All-Star the season prior since ATL Phil Niekro (20) in 1979.
- Ranked among AL leaders in starts (33, tied for 4th), walks (67, 8th) and SO/9 IP ratio (10.42, 2nd).
- Led the AL with a 2.65 ERA (102-IP, 30-ER) at home despite a 3-10 record...his 2.12 R/9 IP of support at home was the lowest in the majors... his 10 losses set a club record, passing David Price (9) in 2011 and Rolando Arrojo (9) in 1999.
- On April 3 vs. TOR, his 12 SO set a club record for Opening Day and were the most in the majors on Opening Day since SEA Félix Hernández on April 2, 2007 vs. OAK...became the first pitcher to record at least 12 SO on Opening Day and lose since STL Bob Gibson in 1975 vs. MTL.
- In 2015, earned his first All-Star selection and set a club record with 252 SO, which ranked 2nd in the AL behind CWS Chris Sale (274) and 4th in the majors...his 34 starts led the majors.
- Finished 5th in the AL Cy Young voting with 29 points in the 7-4-3-2-1 voting system.
- Ranked 6th in the AL with a 3.23 ERA...held opponents to a .220 avg. (4th), .282 OBP (8th) and .331 SLG (3rd).



- Became the seventh pitcher in the modern era (since 1900) to record 250 SO without posting a winning record...four of the previous six were Hall of Famers: HOU/CAL Nolan Ryan (three times), PHI Steve Carlton in 1983, ATL Phil Niekro in 1977 and CWS Ed Walsh in 1910.
- Allowed 0 ER in 10 of his 34 starts, a club record and tied with HOU Dallas Keuchel and TEX Yovani Gallardo for most in the AL.
- Went 9-5 on the road, and his 9 wins tied for 2nd in the AL behind DET/TOR David Price (11)... went 6-0 with a 0.89 ERA (40.2-IP, 4-ER) in his first six road starts, the longest road winning streak to start a season in club history.
- In Baseball America's annual Best Tools survey of major league managers, he was named the AL's No. 3 Pitcher and No. 1 Slider...Keith Law of ESPN.com rated Archer as the No. 1 Slider in the majors, as well as the No. 3 Fastball behind CIN Aroldis Chapman and WAS Max Scherzer.
- On April 6 vs. BAL, made his first Opening Day start and second Opening Day roster, but lost 6-2 to Chris Tillman...his own throwing error on the first play of the game led to an unearned run.
- In April, led the AL with 37 SO and ranked 3rd with a 0.84 ERA—a club record for April and the 2nd-lowest of any month in club history behind his own 0.73 ERA in July 2013...compiled streaks of 28.2 IP and a club-record 4 starts without allowing an earned run, April 11–26.
- From May 27-June 2, became the first Ray to record 12 SO (or more) in back-to-back games— and the second pitcher in the modern era (since 1900) to record at least 12 SO and 0 BB in back-to-back starts, joining 19-year-old Mets rookie Dwight Gooden in 1984...six weeks later, LAD Clayton Kershaw became the third...from May 27-June 7, became the first player in the modern era to record double-digit strikeouts and 0 BB in three consecutive starts, according to the Elias Sports Bureau—but Kershaw has turned the trick twice since then.
- On June 2 at LAA, his 15 SO tied James Shields' club record from Oct 2, 2012 vs. BAL and set a club mark for strikeouts in a road game.
- On July 29 vs. DET, lost a duel with Justin Verlander, 2-1, despite the longest individual perfect game bid in Rays history...retired his first 19 BF until an infield single in the 7th inning.
- On Aug 20 at HOU, pitched his third career shutout, including 11 SO on 98 pitches...became the first AL pitcher to throw a 1-hit shutout with double-digit strikeouts and fewer than 100 pitches since NYY David Cone finished a perfect game on July 18, 1999 vs. MTL.



- On Sep 11 vs. BOS, struck out seven consecutive batters to tie the club record.
- ALL-STAR GAME: Selected to the All-Star Game as a result of the Player Balloting, his first career selection...pitched a scoreless 5th inning before allowing a leadoff homer to Andrew McCutchen in the 6th...was the first run allowed by a Rays pitcher in All-Star Game history.
- In 2014, led the Rays with 32 starts and 194.2
   IP in his first full major league season...his 0.55
   HR/9 IP ratio remains a club record.
- Pitched to a 2.77 ERA (149.1-IP, 46-ER) over his last 24 starts, beginning on May 16.
- On April 2, the Rays announced an eight-year contract extension for Archer—the first six years (2014-19) guaranteed, plus club options for the 2020 and 2021 seasons...the deal was worth a guaranteed \$25.5 million, with a maximum value of \$43.75 million...it is the longest commitment the Rays have made to a pitcher.
- In 2013, saw his first extended action in the majors and finished 3rd in the AL Rookie of the Year balloting behind teammate Wil Myers and BOS/DET José Iglesias...received one first-place vote, five second-place votes and 15 third-place votes for 35 points in the 5-3-1 point system.



- Min. 100 IP, led AL rookies with a 3.22 ERA,
   1.13 WHIP and .226 opp avg. ...ranked 2nd with
   128.2 IP and 3rd with 9 wins...achieved this
   despite not joining the Rays until June 1.
- Named AL Pitcher of the Month and AL Rookie of the Month for July, going 4-0 with a 0.73 ERA (37-IP, 3-ER) in 5 starts...remains the lowest ERA for a calendar month in franchise history.
- Went 3-0 with a 1.23 ERA (22-IP, 3-ER) in 3 starts against the Yankees, becoming the first rookie with 3 wins over them in a single season since TEX Kevin Brown (3) in 1989.
- POSTSEASON: Made 2 apps out of the bullpen...
  in Game 1 of the ALDS at BOS, recorded a pair
  of strikeouts and did not allow a run in 1.1 IP...in
  Game 4 at home, entered in the 9th inning and
  faced one batter, a sac fly by Dustin Pedroia.
- In 2012, made 6 apps (4 starts) over two stints with the Rays, his first career major league action...spent the rest of the season with Triple-A Durham, where he was named the Rays Minor League Pitcher of the Year and led the International League with 139 SO.
- On June 20 at WAS, went 6 IP in his major league debut opposite Stephen Strasburg and took the loss...yielded 3 runs on 3 hits in a 31-pitch 1st inning, but his next 5 IP were scoreless and hitless...his debut snapped the Rays streak of 232 games started by a pitcher they drafted.
- On Sep 13 at BAL, went 3.2 IP in relief and took the loss as he allowed a walk-off single to Manny Machado in the 14th inning...escaped a bases-loaded, 0-out jam in the 13th, capped by strikeouts of Matt Wieters and Nate McLouth to end the frame...entered the game and struck out as a pinch-hitter in the 11th when Ryan Roberts left after fouling a ball off his foot...became the first pitcher to enter an AL game as a pinch-hitter and remain in the game to pitch since BOS Joel Finch on July 25, 1979 vs. OAK.
- On Sep 19 vs. BOS, recorded his first career win in his fifth career outing and fourth start.
- Ranked by Baseball America as the No. 2 prospect in the Rays system following the season...
  the publication also tabbed him as having the
  Best Slider in the organization for a second consecutive year.
- Spent most of 2011 with Double-A Montgomery but earned a Aug 26 promotion to Durham, where he made 2 starts to finish the season... went 9-7 with a 4.09 ERA (147.1-IP, 67-ER) in 27 starts between the two levels.
- Traded from the Cubs to the Rays on Jan 8 in an eight-player deal involving Matt Garza.

- In 2010, was named the Cubs Minor League Pitcher of the Year...went 15-3 with a 2.34 ERA (142.1-IP, 37-ER) in 28 apps (27 starts) between Class-A Daytona and Double-A Tennessee.
- Ranked 3rd among all minor league pitchers in wins, 7th in ERA and 3rd in opp avg. (.200).
- Recorded a 7-game winning streak, May 8-June 27, before his promotion to Tennessee...did not allow an earned run in his first 31.1 IP at the Double-A level
- Ranked by Baseball America as the No. 1 prospect in the Cubs system following the season...the publication also tabbed him as having the Best Slider in the organization.
- Pitched for Team USA's Pan American
   Qualifying Team in October...on Oct 11, earned
   a second-round win over top-seeded Cuba...
   recorded 10 SO in six scoreless innings.
- In 2009, totaled 119 SO and did not allow a home run in 109 IP for Class-A Peoria, his first season in the Cubs organization...in 2008, held opponents to a .050 avg. (3-for-60) with RISP and 2 outs with Class-A Lake County...traded by the Indians to the Cubs in the Mark DeRosa deal following the season...was winless (0-7) in his first 12 professional starts before defeating the GCL Braves on July 27, 2007.

#### CAREER HIGHS

# COMPLETE GAMES (3), SHUTOUTS (3)

8/20/15 at HOU – 1-hit SHO; 7/27/13 at NYY – 2-hit SHO; 7/14/13 vs. HOU – 5-hit SHO

LONGEST OUTING

9.0, 3x-last 8/20/15 at HOU

LONGEST RELIEF OUTING

3.2, 9/13/12 at BAL

15, 6/2/15 at LAA **WALKS** 

STRIKEOUTS

6, 2x-last 5/26/19 vs. LAD

# HR ALLOWED

5, 6/11/19 at ATL **RUNS ALLOWED** 

9, 2x-last 9/26/15 at TOR
HITS ALLOWED

12, 2x-last 7/8/15 at KC

WIN STREAK
6G, 5/17/15 - 6/23/15

LOSS STREAK

7G, 9/6/15 - 4/20/16



# **CAREER PITCHING**

YEAR	CLUB	W	L	ERA	G	GS	CG	SHO	SV	IP	Н	R	ER	HR	НВ	BB-I	SO	WP	BK
2006	GCL Indians	0	3	7.45	7	6	0	0	0	19.1	17	22	16	1	3	17-0	21	6	1
	Burlington	0	0	10.80	1	0	0	0	0	1.2	2	2	2	1	1	1-0	1	1	0
2007	GCL Indians	1	7	5.64	12	11	0	0	0	52.2	56	36	33	4	8	21-0	48	9	0
	Lake County	0	0	9.00	1	0	0	0	0	4.0	5	4	4	0	1	3-0	5	1	0
2008	Lake County	4	8	4.29	27	27	0	0	0	115.1	92	64	55	8	11	84-0	106	18	0
2009	Peoria	6	4	2.81	27	26	0	0	0	109.0	78	41	34	0	7	66-0	119	10	1
2010	Daytona	7	1	2.86	15	14	0	0	0	72.1	54	27	23	4	3	26-1	82	1	0
	Tennessee	8	2	1.80	13	13	0	0	0	70.0	48	19	14	2	2	39-1	67	5	0
2011	Montgomery	8	7	4.42	25	25	0	0	0	134.1	136	76	66	11	10	80-1	118	18	0
	Durham	1	0	0.69	2	2	0	0	0	13.0	11	1	1	0	0	6-0	12	0	0
2012	Durham	7	9	3.66	25	25	0	0	0	128.0	99	54	52	6	7	62-0	139	12	1
	Tampa Bay	1	3	4.60	6	4	0	0	0	29.1	23	17	15	3	1	13-0	36	2	0
2013	Durham	5	3	3.96	10	10	0	0	0	50.0	50	26	22	6	2	23-0	52	3	1
	Tampa Bay	9	7	3.22	23	23	2	2	0	128.2	107	49	46	15	8	38-2	101	7	0
2014	Tampa Bay	10	9	3.33	32	32	0	0	0	194.2	177	85	72	12	8	72-1	173	8	0
2015	Tampa Bay	12	13	3.23	34	34	- 1	1	0	212.0	175	85	76	19	3	66-0	252	13	0
2016	Tampa Bay	9	19	4.02	33	33	0	0	0	201.1	183	100	90	30	3	67-0	233	11	0
2017	Tampa Bay	10	12	4.07	34	34	0	0	0	201.0	193	101	91	27	5	60-0	249	15	0
2018	Tampa Bay	3	5	4.31	17	17	0	0	0	96.0	102	50	46	11	4	31-0	102	3	0
	Charlotte	0	0	0.00	1	1	0	0	0	4.0	0	0	0	0	0	1-0	7	0	0
	Pittsburgh	3	3	4.30	10	10	0	0	0	52.1	53	27	25	8	2	18-3	60	3	0
2019	Pittsburgh	3	9	5.19	23	23	0	0	0	119.2	114	73	69	25	4	55-2	143	6	0
2020	Pittsburgh								In	jured-Di	d Not F	itch							
Minor	League Totals	47	44	3.75	166	160	0	0	0	773.2	648	372	322	43	55	429-3	777	84	4
Rays T	otals	54	68	3.69	179	177	3	3	0	1063.0	960	487	436	117	32	347-3	1146	59	0
Major	League Totals	60	80	3.86	212	210	3	3	0	1235.0	1127	587	530	150	38	420-8	1349	68	0

1: Selected by the Cleveland Indians in the fifth round of the 2006 Amateur Draft...signed by Bob Mayer. 2: Acquired by the Chicago Cubs along with LH John Gaub and RH Jeff Stevens from Cleveland in exchange for OF Mark DeRosa, December 31, 2008. 3: Acquired by the Tampa Bay Rays along with C Robinson Chirinos, OF Sam Fuld, OF Brandon Guyer and INF Hak-Ju Lee from Chicago in exchange for RH Matt Garza, OF Fernando Perez and LH Zach Rosscup, January 8, 2011. 4: Acquired by the Pittsburgh Pirates from Tampa Bay in exchange for RH Tyler Glasnow, OF Austin Meadows and a player to be named (RH Shane Baz), July 31, 2018. 5: Signed by Tampa Bay as a free agent, February 9, 2021.

# **CAREER FIELDING**

YEAR	POSITION	PCT	G	PO	Α	E	TC	DP
2012	Pitcher	.833	6	1	4	1	6	0
2013	Pitcher	.905	23	6	13	2	21	1
2014	Pitcher	.871	32	10	17	4	31	2
2015	Pitcher	.931	34	5	22	2	29	3
2016	Pitcher	.943	33	14	19	2	35	0
2017	Pitcher	.933	34	8	6	1	15	0
2018	Pitcher	.947	27	8	10	1	19	1
2019	Pitcher	.955	23	7	14	1	22	0
Totals		.921	212	59	105	14	178	7

# **ALL-STAR GAME PITCHING**

YEAR	CLUB	W	L	ERA	G	GS	CG	SHO	SV	IP	Н	R	ER	HR	HB	BB-I	SO	WP	BK
2015	AL, Cincinnati	0	0	6.75	1	0	0	0	0	1.1	1	1	1	1	0	1-0	1	0	0
2017	AL, Miami								Sele	ted-Dic	Not P	itch							

63

# **WORLD BASEBALL CLASSIC PITCHING**

YEAR	CLUB	W	L	ERA	G	GS	CG	SHO	SV	IP	Н	R	ER	HR	HB	BB-I	SO	WP	BK
2017	United States	0	0	0.00	1	1	0		0	4.0	0	0	0	0	0	0-0	3	0	

# **POSTSEASON PITCHING**

YEAR	SERIES	CLUB	W	L	ERA	G	GS	CG	SHO	SV	IP	Н	R	ER	HR	НВ	BB-I	SO	WP	BK	
2013	ALDS	TB vs. BOS	0	0	0.00	2	0	0		0	1.2	1	0	0	0	0	0-0	2	0		

# **CAREER BATTING**

YEAR	CLUB	AVG	AB	R	Н	2B	3B	HR	RBI	SH	SF	HB	BB-I	SO	SB	CS	GDP	OBP	SLG
2012	Tampa Bay	.000	3	1	0	0	0	0	0	0	0	0	0-0	1	0	1	0	.000	.000
2013	Tampa Bay	.000	1	0	0	0	0	0	0	0	0	0	0-0	1	0	0	0	.000	.000
2014	Tampa Bay	.000	4	0	0	0	0	0	0	0	0	0	0-0	2	0	0	0	.000	.000
2015	Tampa Bay	.000	5	0	0	0	0	0	0	0	0	0	0-0	3	0	0	0	.000	.000
2016	Tampa Bay	.000	7	1	0	0	0	0	0	0	0	0	1-0	3	0	0	0	.125	.000
2017	Tampa Bay	.250	8	1	2	0	0	0	1	0	0	0	0-0	3	0	0	1	.250	.250
2018	Pittsburgh	.118	17	0	2	1	0	0	0	0	0	0	0-0	6	0	0	1	.118	.176
2019	Pittsburgh	.114	35	1	4	0	0	0	2	3	0	0	3-0	19	0	0	0	.184	.114
Major	League Totals	.100	80	4	8	1	0	0	3	3	0	0	4-0	38	0	1		.143	.113

# **LEFT-RIGHT BREAKDOWN**

		2019				CAREER		
	AVG	AB	Н	HR	AVG	AB	Н	HR
vs. Left	.235	204	48	12	.243	2344	569	80
vs. Right	.260	254	66	13	.237	2350	558	70



WILL VRAGOVIC / TAMPA BAY RAYS



OPPONENTS



# RANDY AROZARENA

Randy Arozarena Gonzalez (ah-row-sah-RAY-nah)



BATS **RIGHT** 

THROWS RIGHT

HEIGHT **5'11"** 

**WEIGHT 205** 

OPENING DAY AGE 26

MAJOR LEAGUE SERVICE 129 days

BORN 2/28/95 in Havana, Cuba

RESIDES Tijuana, MEX

**CONTRACT STATUS Signed through 2021** 

SIGNING SCOUT Ramon Garcia (Cardinals)

ACQUIRED From the St. Louis Cardinals along with OF José Martínez and a Competitive Balance Round A draft selection in exchange for LH Matthew Liberatore, C Edgardo Rodriguez and a Competitive Balance Round B draft selection, 1/9/20

# X-RAY REPORT

- Randy achieved folk hero status last October, when he was named ALCS MVP as a rookie and set numerous major league records for a single postseason...one of his secret weapons may be a conspicuous piece of footwear—cowboy boots, from Brent Honeywell Jr.'s wardrobe—which made frequent appearances during his historic postseason rum...the "power boots" began their journey into legend while playing in Mexico... Randy would frequently borrow a teammate's pair of boots when his bat needed extra pop, claiming he homered each day he put them on...the result was 14 HR in the Mexican Winter League that season.
- Randy's feet were again the focus as he faced off against teammate Brett Phillips in a pair of dance battles after the Rays clinched the division and later the ALDS...some disagreement exists on who emerged victorious overall, but the general consensus says the series was split 1-1...Randy himself claimed the win in round two, declaring on Instagram, "Today, I took home the crown. I won my rematch."
- Randy played two years of professional base-ball in Cuba, where he earned the nickname El Cohete Cubano, or "The Cuban Rocket," for his lightning speed...he earned \$4 a month during his first season (later \$38) and at age 19 led Pinar del Río in stolen bases...he was left off the roster for the 2015 Caribbean Series out of concern that he would defect...he defected to Mexico later that same year, prompted in part by the passing of his father in 2014.
- Soccer was his first love...his younger brother, Raiko, is a professional goalkeeper who signed with the USL's Tampa Bay Rowdies for the 2021

- season after playing three seasons for Mexican clubs, most recently for the Cafetaleros de Chiapas (The Coffee Growers)...the two originally began playing the opposite sport and switched paths professionally...Randy's baseball career didn't begin until his soccer coach dropped him off at a baseball practice to help a local team short on players.
- When asked which players he admired growing up, Randy told the media "My favorite player is Randy Arozarena," after mentioning Yuli Gurriel... when asked for his take on Randy's remarks, Manager Kevin Cash said, "I agree with him."
- Randy battled a prolonged COVID-19 diagnosis in the early part of the 2020 season which prevented him from participating in baseball activities with the team...to stay fit, he crafted a home fitness regimen of 300 push-ups a day and three square meals of chicken and rice...the result was 15 pounds of added muscle.

### 2020 SEASON

- Appeared in 23 games and made 17 starts (12-LF, 4-DH, 1-RF) after his Aug 30 recall, when 1B/DH José Martínez was traded to the Cubs...from the date of his recall through season's end, ranked 3rd among AL rookies with 7 HR and 15 runs and tied for 3rd with 4 SB.
- Was on the alternate training site COVID-19 Related IL/Rehab from July 22-Aug 29.
- Hit all 7 HR in September, which led the team
  and tied for 7th in the AL...fell 4 PA shy of qualifying in September, but his .678 SLG would have
  ranked 3rd in the AL and his 1.055 OPS would
  have ranked 4th...also led the team in September
  with 14 runs and 11 RBI (tied with Nate Lowe).



#### COMMENTS FROM TEAMMATES DURING 2020 POSTSEASON

Everybody is just in awe every time he steps into the box.

#### MIKE ZUNINO

He's the best player on the planet. He's incredible.

#### KEVIN KIERMAIER

I've never seen anything like this. Honestly, there are no words to describe it.

#### CHARLIE MORTON

He has to be the best baseball player on earth right now.

TYLER GLASNOW

I feel like with eyes closed he can hit. He's from another planet.

#### MICHAEL PERE

99

- Hit .400 (8-for-20) with 4 HR vs. LHP.
- Hit 4 HR in his first 16 AB with the Rays and was the first player in club history with 4 HR in his first 16 AB of a season, passing Steven Souza Jr. (3) in 2016, Sean Rodríguez (3) in 2014, Evan Longoria (3) in 2009 and Jorge Cantú (3) in 2005.
- He also became the first player in franchise history to hit 4 HR in his first 16 career at-bats with the Rays, passing in-season acquisitions Lucas Duda (3) in 2017 and Chris Gomez (3) in 2001.
- Recorded a pair of multi-HR games, both in a span of 15 games, on Sep 6 vs. MIA and Sep 23 at NYM...became the fastest in club history with a pair of multi-HR games, coming in his 25th and 39th career games...broke the mark previously held by Curt Casali (49th and 50th career games).
- On Aug 30 at MIA, was recalled from the alternate training site and made his Rays debut as a defensive replacement in left field.
- On Aug 31 at NYY, made his first start with the Rays and started out of the leadoff spot for the first time in his career...recorded his first hit as a Ray, a 6th-inning single off Nick Nelson, and stole second base with 2 outs in the inning.
- On Sep 2 at NYY, hit his first homer as a Ray, against Jordan Montgomery in the 1st inning.
- On Sep 6 vs. MIA, hit solo homers in the 1st and 6th innings for his first career multi-HR game... became the fourth Cuban-born player with a

- multi-HR game for the Rays, joining Yandy Díaz, Yunel Escobar and José Canseco (twice).
- On Sep 23 at NYM, recorded his second multi-HR game, with a go-ahead, 2-run homer off Michael Wacha in the 6th inning and a solo shot off Steven Matz in the 9th.
- In the season finale on Sep 27 vs. PHI, was originally written into the starting lineup at second base, which would have been his debut in the infield...a late lineup change (sore foot for Manuel Margot) forced him back to the outfield.
- Ranked by Baseball America as the No. 17 overall prospect in the minors following the season...
   was the No. 2 prospect in the Rays system.

### ALL-TIME MLB RANKS, SINGLE POSTSEASON

Randy Arozarena, TB	2020	10
Corey Seager, LAD	2020	8
Nelson Cruz, TEX	2011	8
Carlos Beltrán, HOU	2004	8
Barry Bonds, SF	2002	8
HITS		
Randy Arozarena, TB	2020	29
Pablo Sandoval, SF	2014	26
EXTRA-BASE HITS		
Randy Arozarena, TB	2020	14
David Freese, STL	2011	14
TOTAL BASES		
Randy Arozarena, TB	2020	64
David Freese, STL	2011	50
Corey Seager, LAD	2020	50
RUNS SCORED		
Carlos Beltrán, HOU	2004	21
Corey Seager, LAD	2020	20
	2020	19

- POSTSEASON: Enjoyed a historic postseason, batting .377/.442/.831 (29-for-77) with 10 HR and 14 RBI in 20 games (all starts) and setting major league records for a single postseason in home runs, hits, extra-base hits (14, tied) and total bases (64)...the previous record was 8 HR by TEX Nelson Cruz in 2011, HOU Carlos Beltrán in 2004 and SF Barry Bonds in 2002.
- His 10 HR are the most in a Rays postseason career, ahead of Evan Longoria (9).
- Hit 3 HR in the ALDS, 4 HR in the ALCS and 3 HR in the World Series, tying the major league record for most career postseason series with 3 HR (or more)...joined Babe Ruth, Mickey Mantle, Carlos Beltrán and José Altuve.
- Recorded five 3-hit games, passing HOU José Altuve in 2017, STL Albert Pujols in 2004, SEA



Edgar Martinez in 1995 and SEA Jay Buhner in 1995 for the most in a single postseason.

- Homered in Games 1-3 of the ALDS against the Yankees...became the third Ray to homer in three consecutive postseason games, joining Evan Longoria (4) in 2008 and Carlos Peña (3) in 2008.
- Named Most Valuable Player of the ALCS, the first rookie position player to win MVP of a League Championship Series or World Series... only three other rookies (all pitchers) had been named MVP of a League Championship Series: BAL Mike Boddicker (1983), FLA Liván Hernández (1997) and STL Michael Wacha (2013).
- In Game 7 vs. HOU, became the first Rays rookie to homer in a "winner take all" game and became the first major league rookie with a go-ahead homer in a Game 7 since FLA Miguel Cabrera in the 2003 NLCS at CHC.
- Became the second rookie in major league history to hit 3 HR in a World Series, joining NYY
  Charlie Keller (3) in 1939...recorded at least 1 RBI
  in Games 3-6 of the World Series and became
  the first rookie in major league history to do so in
  four consecutive World Series games.

# **CAREER HIGHLIGHTS**

- In 2019, appeared in 19 games and made 4 starts, all in center field, over two stints with the Cardinals, his first career major league action.
- Selected from Triple-A Memphis on Aug 13 and made his major league debut the next night at KC, going 2-for-4 including a bases-loaded, RBI single off Kevin McCarthy in the 7th inning for his first career hit...optioned on Aug 19.
- Recalled on Sep 3 and remained on the active roster through the end of the season.
- Appeared in 16 of the Cardinals final 24 games...
  in addition to 2 starts over that span, was used
  as a pinch-hitter three times, pinch-runner six
  times and defensive replacement five times.
- On Sep 25 at ARI, hit a solo shot off Merrill Kelly in the 6th inning for his first career homer.
- Combined for 92 games between Double-A Springfield and Memphis, batting .344/.431/.571 (118-for-343) with 15 HR, 53 RBI and 17 SB... his 15 HR tied for 5th among Cardinals minor leaguers...ranked 4th with 44 XBH, 5th with 196 total bases and 7th with 17 SB.
- Missed the start of the season with a right hand fracture...made his season debut on May 11.
- Hit for the cycle on July 26 at Oklahoma City (Dodgers)...completed the feat with a 2-run triple in the 5th inning...joined Luke Voit in 2018 and

- Mark Little in 2000 as the only Memphis players to ever hit for the cycle.
- Named the Cardinals Minor League Hitter of the Month for both June and July, batting .376/.453/ .600 (77-for-205) over that stretch.
- Named to the Cardinals Organizational All-Star Team by MLB.com...named a Triple-A All-Star by Baseball America.
  - POSTSEASON: Was used four times as a pinch-hitter and once as a defensive replacement...became the third Cuban-born player to appear in a postseason game for the Cardinals, joining Eli Marrero and Tony Fossas.
  - Acquired by the Rays on Jan 9, 2020...at the time of the trade, ranked by Baseball America as the No. 10 prospect in the Cardinals system.
- In 2018, hit .274/.359/.433 (98-for-358) with 12 HR, 49 RBI and 26 SB in 113 games between Memphis and Springfield...spent multiple stints with each club, but rejoined Memphis on Aug 1 and stayed there through season's end...his 26 SB ranked 4th among Cardinals minor leaguers.
- Hit a grand slam on May 5 vs. Tulsa (Dodgers) in his first game after his transfer to Springfield... went 4-for-4 with 2 HR and 4 RBI on July 18 vs. Northwest Arkansas (Royals).
- Played for the World team in the Futures Game in July at Nationals Park...entered in the 7th inning and reached on an error in his only at-bat.
- Hit .348/.464/.652 (8-for-23) with 2 HR and 7 RBI in the Pacific Coast League postseason, helping Memphis win the league championship.
- As the cleanup hitter, went 3-for-4 with 2 2B and 2 RBI in a 14-4 win over Durham in the Triple-A National Championship Game.
- Played 64 games for the Mayos de Navojoa in the Mexican Winter League, batting .292 (76-for-260) with 25 2B, 14 HR and 37 RBI.
- Ranked by Baseball America as the No. 17 prospect in the Cardinals system following the season.
- Split the 2017 season between Class-A Palm Beach and Springfield...hit .266/.346/.437 (114for-428) with 11 HR, 49 RBI and 18 SB.
- Tied for 2nd among Cardinals minor leaguers with 32 2B and ranked 3rd with 47 XBH.
- Named to the Florida State League midseason All-Star Team.
- Named the Cardinals Minor League Hitter of the Month for May, batting .296 (32-for-108) with 9 2B, 3 HR and 15 RBI in 28 games.



- Named FSL Player of the Week for June 5-11...
  ended the week with homers in three consecutive games, including his first professional grand slam on June 11 at Daytona (Reds).
- Played 51 games for Navojoa in the Mexican Winter League, leading the team with 13 HR.
- Ranked by Baseball America as the No. 11 prospect in the Cardinals system following the season
- In 2016, played 5 games for the Toros de Tijuana in the Mexican League...signed with the Cardinals on Aug 1...transitioned to center field during winter ball, playing 51 games for Navojoa.
- Ranked by Baseball America as the No. 12 prospect in the Cardinals system following the season.

# **AMATEUR CAREER**

- Played two seasons for Pinar del Rio in the Cuban National Series...defected from Cuba to Mexico toward the end of 2014.
- Earned a spot on Cuba's National Team for the 2013 18U Baseball World Cup in Taichung, Taiwan...ranked 2nd on the team in on-base pct. during the tournament behind Yoán Moncada.

### **CAREER HIGHS**

HITS

3, 2x-last 9/23/20 at NYM
HITTING STREAK

4G, 9/2/20 - 9/7/20 HOME RUNS

2, 2x-last 9/23/20 at NYM

3. 9/23/20 at NYM

RUNS

3, 9/23/20 at NYM

WALKS

2, 2x-last 9/27/20 vs. PHI

STRIKEOUTS

3, 2x-last 9/25/20 vs. PHI STOLEN BASES

1. 6x-last 9/25/20 vs. PHI

#### **HOME RUN HIGHLIGHTS**

MULTI-HR GAMES (2)

2 - 9/23/20 at NYM; 9/6/20 vs. MIA



WILL VRAGOVIC / TAMPA BAY RAYS



Randy Arozarena

OPPONENTS

# **CAREER BATTING**

YEAR	CLUB	AVG	G	AB	R	Н	2B	3B	HR	RBI	SH	SF	НВ	BB-I	<b>SO</b>	SB	CS	GDP	OBP	SLG
2013	Pinar del Rio (Cuba)	.077	19	13	6	1	0	0	0	0	1	0	0	6-0	3	0	1	0	.368	.077
2014	Pinar del Rio (Cuba)	.291	74	227	49	66	12	4	3	24	6	3	13	36-1	37	15	6	4	.412	.419
2015										Did	Not F	Play								
2016	Tijuana (MEX)	.100	5	20	3	2	1	0	0	0	0	0	0	2-0	3	0	0	1	.182	.150
2017	Palm Beach	.275	70	265	38	73	22	3	8	40	1	4	12	13-0	53	10	4	3	.333	.472
	Springfield	.252	51	163	34	41	10	1	3	9	1	1	3	27-0	34	8	3	8	.366	.380
2018	Memphis	.232	89	267	42	62	16	0	5	28	3	2	11	28-1	59	17	5	6	.328	.348
	Springfield	.396	24	91	22	36	5	0	7	21	1	0	4	6-0	25	9	3	1	.455	.681
2019	Springfield	.309	28	97	14	30	7	2	3	15	0	0	6	13-2	23	8	5	4	.422	.515
	Memphis	.358	64	246	51	88	18	2	12	38	0	2	11	24-0	48	9	7	5	.435	.593
	St. Louis	.300	19	20	4	6	1	0	1	2	0	0	1	2-0	4	2	1	0	.391	.500
2020	Tampa Bay	.281	23	64	15	18	2	0	7	11	0	1	5	6-0	22	4	0	2	.382	.641
Minor	League Totals	.292	326	1129	201	330	78	8	38	151	6	9	47	111-3	242	61	27	27	.377	.477
Major	League Totals	.286	42	84	19	24	3	0	8	13	0	1	6	8-0	26	6	1	2	.384	.607
Cubar	n Nat'l. Series	.279	93	240	55	67	12	4	3	24	7	3	13	42-1	40	15	7	4	.409	.400
Mexican League Totals		.100	5	20	3	2	1	0	0	0	0	0	0	2-0	3	0	0	1	.182	.150

<sup>1:</sup> Signed by the St. Louis Cardinals as a free agent, August 1, 2016...signed by Ramon Garcia. 2: Acquired by the Tampa Bay Rays along with OF José Martínez and a Competitive Balance Round A draft selection from St. Louis in exchange for LH Matthew Liberatore, C Edgardo Rodriguez and a Competitive Balance Round B draft selection, January 9, 2020.

# CAREER FIELDING

YEAR	POSITION	PCT	G	PO	Α	E	TC	DP
2019	Right Field	1.000	6	4	0	0	4	0
	Center Field	1.000	5	7	1	0	8	0
	Left Field		1	0	0	0	0	0
2020	Left Field	1.000	14	14	1	0	15	1
	Right Field		3	0	0	0	0	0
	Center Field	1.000	2	3	0	0	3	0
Totals	Left Field	1.000	15	14	1	0	15	1
	Right Field	1.000	9	4	0	0	4	0
	Center Field	1.000	7	10	1	0	11	0

# **POSTSEASON BATTING**

YEAR	SERIES	CLUB	AVG	G	AB	R	Н	2B	3B	HR	RBI	SH	SF	НВ	BB-I	SO	SB	CS	GDP	OBP	SLG
2019	NLDS	STL vs. ATL	.000	3	3	0	0	0	0	0	0	0	0	0	0-0	2	0	0	0	.000	.000
	NLCS	STL vs. WAS	.000	2	1	0	0	0	0	0	0	0	0	0	0-0	1	0	0	0	.500	.000
2020	ALWC	TB vs. TOR	.500	2	8	3	4	2	1	0	1	0	0	0	1-0	1	0	1	0	.556	1.000
	ALDS	TB vs. NYY	.421	5	19	5	8	0	0	3	3	0	0	1	1-0	4	0	0	0	.476	.895
	ALCS	TB vs. HOU	.321	7	28	6	9	1	0	4	6	0	0	1	2-1	10	1	0	0	.367	.786
	WS	TB vs. LAD	.364	6	22	5	8	0	0	3	4	0	0	0	4-1	4	0	1	2	.462	.773
Postseason Totals		.358	25	81	19	29	3	1	10	14	0	0	2	8-2	22	1	2	2	.429	.790	

# **LEFT-RIGHT BREAKDOWN**

			2020		CAREER							
	AVG	AB	Н	HR	RBI	AVG	AB	Н	HR	RBI		
vs. Left	.400	20	8	4	5	.391	23	9	4	5		
vs. Right	.227	44	10	3	6	.246	61	15	4	8		

# JALEN BEEKS

#### **Jalen Christopher Beeks**



ACQUIRED From the Boston Red Sox in exchange for RH Nathan Eovaldi, 7/25/18

SEASON-OPENING 60-DAY IL Recovery from Tommy John surgery

# X-RAY REPORT

- Jalen and his family are heavily involved with their local church...he hopes to one day travel on mission trips to places such as Malawi—a landlocked country in eastern Africa.
- He was college teammates with Colin Poche and bullpen catcher Jean Ramirez at Arkansas.
- Jalen grew up a diehard Razorback fan and still
  watches as many of their games as he can...his alltime favorite Razorbacks are Darren McFadden,
  Felix Jones, Ronnie Brewer and Joe Johnson...
  Arkansas men's basketball won a national title
  in 1993, the year he was born, and he often
  re-watched the game on tape with his dad.
- He and his wife, Brie, have two children: Breckly (4) and Jack (3).

#### **2020 SEASON**

- Underwent Tommy John surgery on Sep 2, performed by Dr. Keith Meister in Arlington, Texas...returned home to Arkansas to begin his initial phases of rehab.
- Placed on the 45-day IL on Aug 26...at the time of the injury, his 19.1 IP led major league relievers and his 26 SO ranked 2nd among relievers behind CLE James Karinchak (31).
- Recorded 4 outs (or more) in nine of his 12 apps and went 2 IP (or more) four times.
- In his last 10 apps, from July 30-Aug 25, went 1-1 with a 2.51 ERA (14.1-IP, 4-ER).
- Made his second straight Opening Day roster.
- On Opening Day vs. TOR, struck out Cavan Biggio and Vladimir Guerrero Jr. in the 7th inning and struck out the side in the 8th...his

- 5 SO tied his own Opening Day club record among relievers, after doing it in 2019 vs. HOU.
- On July 27 vs. ATL, his 7 SO tied for the 2nd-most of his career and were one shy of matching his career high...recorded 3 SO in the 6th inning, 2 SO in the 7th and 2 SO in the 8th.
- On Aug 19 at NYY, inherited 2-on, 1-out in the 9th inning and struck out Miguel Andújar and Thairo Estrada for his second career save.

### **CAREER HIGHLIGHTS**

- In 2019, made 33 apps (3 starts) over two stints with the Rays: Opening Day-June 27 and July 16 through season's end...totaled 104.1 IP including 92 IP out of the bullpen, 2nd-most among major league relievers behind TOR Sam Gaviglio (95.2).
- Went 5-0 with a 2.78 ERA (64.2-IP, 20-ER) in his first 20 apps, from March 28-July 16...this stretch gave him a 10-game winning streak spanning two seasons with the Rays, the longest streak of winning decisions in club history.
- Became the 12th pitcher since Baseball Reference data is available (1908) to begin his career for a team with 10 consecutive winning decisions...joined a list that includes TOR Roger Clemens (11) in 1997 and LAD Fernando Valenzuela (10) in 1980-81.
- Went 1-3 with a 6.81 ERA (39.2-IP, 30-ER) over his last 13 apps (3 starts) beginning on July 22.
- Went 3 IP (or more) in 19 consecutive relief apps from April 18-Aug 31...was also used as a starter three times over that stretch, but went 0-2 with a 10.95 ERA (12.1-IP, 15-ER) in those 3 starts.
- Allowed 11 HR over his last 16 apps (3 starts) spanning 48.1 IP, compared to 1 HR in his first 17 apps, all in relief, spanning 56 IP.



- Optioned to Triple-A Durham on June 28, the day after an 18-inning win at MIN...in his last 12 apps before the option, was 5-0 with a 2.30 ERA (47-IP, 12-ER), including 8 apps of 1 run (or fewer).
- Made his first career Opening Day roster and pitched in the 5-1 loss vs. HOU, the only reliever used by the club...his 5 SO were the most by a Rays reliever on Opening Day, a record he would tie again in 2020.
- On April 10 at CWS, went 3 IP for his first career save...his only run allowed came on a groundout off the bat of Yonder Alonso in the 9th inning.
- On May 1 at KC (G1), did not allow a run in 6.2 IP, the longest scoreless relief app in the AL since SEA Blake Beavan (6.2 IP) on June 6, 2013 vs. NYY and tied for the 2nd-longest in club history behind Rob Bell (7 IP) on June 19, 2004 at ARI... entered to start the 2nd inning, and retired 12 straight following a hit batter and walk in the 3rd...his only hit allowed was a 7th-inning double to Martín Maldonado.
- On July 22 vs. BOS, made his second career start, first as a Ray, and snapped his club-record 10-game winning streak...his 8 runs allowed tied his Rays debut for a career high.
- On Aug 3 vs. MIA, his 3 HBP were the most by a Rays pitcher in over 13 years, since Casey Fossum (3) on April 7, 2006 at TOR.
- On Aug 25 at BAL, yielded 7 runs on a careerhigh 11 hits, the most hits allowed by a reliever in franchise history.
- In 2018, made 2 apps (1 start) for the Red Sox and 12 apps for the Rays, his first career major league action...acquired by the Rays from the Red Sox on July 25 for Nathan Eovaldi.
- Started for the Red Sox in his major league debut on June 7 vs. DET, exactly four years after he was selected in the 12th round of the 2014 Amateur Draft...yielded 6 runs in 4 IP and suffered a 7-2 loss to Matthew Boyd...struck out his first batter faced, JaCoby Jones, but yielded 5 runs in the 1st inning...made a relief appearance for the Red Sox on July 10 vs. TEX, yielding 3 runs in 2.1 IP.
- Served as a long reliever for the Rays, primarily following an opener...went at least 2 IP in all 12 apps, including 9 apps of at least 3 IP, 5 apps of at least 4 IP and 4 apps of at least 5 IP.
- Went 5-0 after the trade, matching Juan Cruz (2011) for most wins by a Rays pitcher in a season without recording a loss.
- Made his Rays debut on July 28 at BAL, totaling 3.1 IP, 10 hits and 8 runs...threw 82 pitches and allowed 13 of 21 BF to reach base safely...was the third pitcher to allow at least 8 runs in his

- Rays debut, following Luis de los Santos (9) on July 20, 2002 at TOR and Juan Guzmán (8) on April 7, 2000 vs. CLE...at the time, the 10 hits tied for most in club history among relievers.
- Earned his first career victory in his second app for the Rays, on Aug 2 vs. LAA...from that point forward, went 5-0 with a 3.07 ERA (41-IP, 14-ER) and .211 opp avg. (31-for-147) in 11 apps.
- From Aug 2-14, became the third pitcher in club history to go at least 5 IP and allow 2 hits (or fewer) in three consecutive apps, following Jake Odorizzi (2016) and Matt Moore (2012-13).
- From Aug 2-19, became the first pitcher since Baseball Reference data is available (1908) to go at least 4 IP and allow 2 hits (or fewer) in four straight relief apps, without a start in between.
- On Aug 14 at NYY, recorded a career-high 8
   SO in 5 IP...became the first reliever with at least 8 SO against the Yankees since MIN Johan Santana (8) on April 10, 2003 at NYY.
- Became the third Rays rookie to defeat the Red Sox twice in a season, following Jeremy Hellickson (2) in 2011 and Tim Corcoran (2) in 2006...the wins came just five days apart, on Aug 19 at Fenway Park and Aug 24 at home.
- Opened the season with Triple-A Pawtucket and made 16 starts there...at the time of the trade, ranked among International League leaders in ERA (2.89, 5th), strikeouts (117, tied for 2nd), WHIP (1.09, 2nd) and opp avg. (.215, 3rd), and led Red Sox minor leaguers in strikeouts.
- Named to the IL midseason All-Star Team.
- In 2017, named the Red Sox Minor League Pitcher of the Year...split the season between Double-A Portland and Pawtucket, with a June 3 promotion...went 11-8 with a 3.29 ERA (145-IP, 53-ER) in 26 starts between the two levels.
- Ranked 2nd among Red Sox minor leaguers with 155 SO and tied for 3rd in wins.
- Named Red Sox Minor League Pitcher of the Month for both April and July.
- Ranked by Baseball America as the No. 11 prospect in the Red Sox system following the season.
- In 2016, went 9-8 with a 3.87 ERA (132.2-IP, 57-ER) in 26 starts between Class-A Salem and Portland...ranked 10th among Red Sox minor leaguers in ERA...transferred on June 23 and recorded 10 SO in his first Double-A start.
- In 2015, pitched for Class-A Greenville and led Red Sox minor leaguers with 145.2 IP, which ranked 4th in the South Atlantic League.
- Ranked among Red Sox minor leaguers in strikeouts (100, 5th) and ERA (4.32, 10th).



#### AMATEUR CAREER

- Selected by the Red Sox in the 12th round of the 2014 Amateur Draft out of the University of Arkansas...went 6-4 with a 1.98 ERA (81.2-IP, 18-ER) in 13 starts for Arkansas as a junior, yielding 2 runs (or fewer) in 11 of those starts.
- Transferred to Arkansas after pitching one season at Crowder (Mo.) Junior College.
- Graduated in 2011 from Prairie Grove (Ark.) High School, where he struck out 21 batters in a game as a junior in 2010.

#### **CAREER HIGHS**

**LONGEST OUTING** 

6.2, 5/1/19 at KC (G1) STRIKEOUTS

8. 8/14/18 at NYY

WALKS

3, 7x-last 8/20/19 vs. SEA **HR ALLOWED** 

3, 7/22/19 vs. BOS

RUNS ALLOWED

8, 2x-last 7/22/19 vs. BOS

HITS ALLOWED

11, 8/25/19 at BAL WIN STREAK

10G, 8/2/18 - 6/6/19 LOSS STREAK

3G, 7/22/19 - 8/20/19

#### CAREER PITCHING

YEAR	CLUB	w	L	ERA	G	GS	CG	SHO	SV	IP	Н	R	ER	HR	НВ	BB-I	SO	WP	ВК
2014	GCL Red Sox	0	0	0.00	2	0	0	0	0	5.0	3	0	0	0	0	0-0	8	0	0
2015	Greenville	9	7	4.32	26	26	0	0	0	145.2	156	82	70	17	4	28-0	100	3	2
2016	Salem	4	4	3.07	13	13	1	0	0	67.1	67	25	23	9	4	24-0	55	5	0
	Portland	5	4	4.68	13	13	0	0	0	65.1	72	37	34	6	2	28-0	56	5	1
2017	Portland	5	1	2.19	9	9	1	1	0	49.1	35	12	12	3	3	22-0	58	2	0
	Pawtucket	6	7	3.86	17	17	0	0	0	95.2	86	45	41	10	2	33-0	97	4	0
2018	Pawtucket	5	5	2.89	16	16	0	0	0	87.1	70	33	28	10	2	25-0	117	5	1
	Boston	0	1	5.51	2	1	0	0	0	6.1	11	9	9	1	1	4-0	5	0	0
	Tampa Bay	5	0	4.47	12	0	0	0	0	44.1	41	22	22	5	2	20-0	37	0	0
2019	Tampa Bay	6	3	4.31	33	3	0	0	1	104.1	115	56	50	12	9	40-1	89	3	0
	Durham	0	1	4.22	3	3	0	0	0	10.2	8	5	5	2	0	4-0	10	0	0
2020	Tampa Bay	1	1	3.26	12	0	0	0	1	19.1	21	9	7	1	0	4-0	26	2	0
Minor	League Totals	34	29	3.64	99	97	2	1	0	526.1	497	239	213	57	17	164-0	501	24	4
Rays T	otals	12	4	4.23	57	3	0	0	2	168.0	177	87	79	18	11	64-1	152	5	0
Major	League Totals	12	5	4.54	59	4	0	0	2	174.1	188	96	88	19	12	68-1	157	5	0

<sup>1:</sup> Selected by the Boston Red Sox in the 12th round of the 2014 Amateur Draft...signed by Chris Mears. 2: Acquired by the Tampa Bay Rays from Boston in exchange for RH Nathan Eovaldi, July 25, 2018.

#### CAREER FIELDING

YEAR	POSITION	PCT	G	PO	Α	E	TC	DP
2018	Pitcher	1.000	14	2	6	0	8	2
2019	Pitcher	1.000	33	2	14	0	16	2
2020	Pitcher	1.000	12	1	1	0	2	0
Totals		1.000	59	5	21	0	26	4

#### CAREER BATTING

YEAR	CLOR	AVG	AB	K	н	ZB	38	нк	KRI	эн	31	нв	RR-I	30	28	C	GDP	ORP	SLG
2018	Tampa Bay	.000	2	0	0	0	0	0	0	0	0	0	0-0	1	0	0	0	.000	.000
2019	Tampa Bay	.000	3	0	0	0	0	0	0	0	0	0	0-0	2	0	0	0	.000	.000
Major	League Totals	.000	5	0	0	0	0	0	0	0	0	0	0-0	3	0	0		.000	.000

		2020				CAREER		
	AVG	AB	Н	HR	AVG	AB	Н	HR
vs. Left	.240	25	6	1	.276	181	50	5
vs. Right	.294	51	15	0	.277	498	138	14





# MIKE **BROSSEAU**

Michael Dillon Brosseau (BRAH-so)

CONTRACT STATUS Signed through 2021

BATS RIGHT THROWS RIGHT HEIGHT 5'10" WEIGHT 205

OPENING DAY AGE 27 MAJOR LEAGUE SERVICE 1 year, 100 days

BORN 3/15/94 in Munster, IN RESIDES Portage, IN

ACQUIRED Signed as a non-drafted free agent, 6/14/16

#### X-RAY REPORT

- Mike was at the center of a classic moment in baseball history with his Game 5, series-clinching home run in last year's ALDS...the blast came against Yankees closer Aroldis Chapman, who had been on the mound as tensions ran high after a 100.5 mph fastball sailed past Mike's head earlier in the season in New York...Mike responded the next day with a pair of homers and capped off the improbable season storyline with his unforgettable home run off Chapman to send the Rays to the ALCS...Manager Kevin Cash called it "the best moment I've been a part of in baseball."
- Mike donated his bat from the Game 5 home run to the National Baseball Hall of Fame and Museum in Cooperstown.
- Mike is believed to be the seventh U.S.-born non-drafted free agent to sign with the Rays and make his major league debut for them...followed Trevor Enders, Lee Gardner, Jorge Cantú, Brian Stokes, Elliot Johnson and Kirby Yates...he made his major league debut on June 23, 2019 at OAK and had eight college teammates and staff travel from across the country to be there.
- He was high school teammates with Athletics pitcher Sean Manaea and was in the starting lineup to face his old friend for the 2019 AL Wild Card Game in Oakland.
- Mike is "obsessed" with his dog, Doc, a border collie...he earned the name for being highly intelligent...Mike adopted him at 8 weeks old in 2017 while with Class-A Bowling Green.
- He grew up a Cubs fan in northwest Indiana, known locally as "The Region"...his godfather was an executive at the Chicago Tribune, which owned the team at the time...Mike lived a young fan's dream with gifted seats near the dugout and behind the plate, and the occasional field pass.

#### 2020 SEASON

SIGNING SCOUT James Bonnici (Rays)

- Was on the active roster for the entire season, appearing in 36 games and making 23 starts (8-3B, 7-1B, 7-2B, 1-LF)...sixteen of his 23 starts came against left-handed starters.
- Hit .333/.383/.738 (14-for-42) vs. LHP, with nine of his 14 hits going for extra bases (5-2B, 4-HR)... his .738 SLG vs. LHP ranked 7th in the majors, and his 1.121 OPS ranked 11th in the majors.
- Hit .188 (3-for-16) with RISP and was hitless in 8 AB with RISP and 2 out...in comparison, hit .306 (15-for-49) with the bases empty and .297 (11-for-37) with runners on base.
- Hit .429 (6-for-14) with 3 HR and 7 RBI in 7 games (3 starts) against the Yankees.
- Made his first career Opening Day roster and started at second base facing Hyun Jin Ryu.
- On July 30 at ATL, started at first base for the first time in the majors.
- On Aug 9 vs. NYY, hit a 2-run homer off James Paxton in the 7th inning, the front end of backto-back shots with Brandon Lowe as the Rays overcame a 3-0 deficit and won in the 9th.
- On Aug 11 at BOS, hit a leadoff homer off Martín Pérez in his first career start as the leadoff hitter...was the seventh leadoff homer at Fenway Park in Rays history.
- On Aug 14 at TOR, made his fourth career pitching app and struck out Randal Grichuk, his only batter faced...became the second position player in franchise history to record a strikeout on the mound, following Wade Boggs on Aug 10, 1999 vs. BAL (struck out Delino DeShields)...according to StatCast, his 63.6 mph curveball was the slowest pitch to result in a strikeout since HOU Zack Greinke's 63.6 mph eephus got a swinging strikeout of Kyle Seager on Sep 25, 2019 at SEA.



- On Aug 19 at NYY, hit a go-ahead, pinch-hit RBI single off Zack Britton in the 8th inning...marked his second career hit as a pinch-hitter, following his walk-off single on Aug 17, 2019 vs. DET.
- On Sep 2 at NYY, hit a 2-run homer in the 1st inning and a solo homer in the 4th...was the second multi-HR game of his career, following July 13, 2019 at BAL (G2)...it came a day after he was nearly hit in the head by a 100.5 mph fastball from Aroldis Chapman, which led to the ejection of Manager Kevin Cash.
- POSTSEASON: Hit .250 (6-for-24) with 1 HR and 2 RBI in 14 games (5 starts).
- In Game 5 of the ALDS vs. NYY, hit a go-ahead, solo homer off Aroldis Chapman in the 8th inning to end a 10-pitch at-bat, his first career postseason homer...entered as a pinch-hitter in the 6th and became the third player in postseason history to enter as a sub and deliver a go-ahead homer in a "winner take all" game, joining NYY Aaron Boone's walk-off in Game 7 of the 2003 ALCS vs. BOS and PIT Hal Smith in Game 7 of the 1960 World Series vs. NYY.
- His homer came on a 100.2 mph fastball, the first pitch in triple digits hit for a homer by the Rays in the pitch-tracking era (2008)...according to StatCast, it was the second time since 2008 a pitch in triple digits resulted in a postseason home run, following TEX Nelson Cruz (100.6 mph) in Game 5 of the 2011 ALCS at DET (off Justin Verlander)...it was the longest at-bat to end with a homer in a "winner take all" postseason game since data is available (2000).
- In Game 1 of the World Series at LAD, recorded a pinch-hit, RBI single in the 7th inning...became the second Ray to record an RBI as a pinch-hitter in the World Series, joining Eric Hinske in Game 4 of the 2008 World Series at PHI (homer).

#### CAREER HIGHLIGHTS

- In 2019, appeared in 51 games and made 32 starts (21-2B, 11-3B) over three stints with the Rays... was on the active roster from June 22-27, July 3-Aug 27 and Sep 7 through season's end.
- Became the first position player in franchise history to pitch three times in a single season... totaled 4 IP, 5 hits and 2 runs in those 3 apps.
- On June 23 at OAK, made his major league debut, playing third base, and recorded his first career hit, a 2nd-inning single off Brett Anderson.
- On July 3 vs. BAL, began his second stint with the Rays and hit his first homer, a solo shot off AL All-Star John Means in the 4th inning.

Pro ball's not for everybody.
Night in and night out,
you're going up against
electric arms. ... If you don't
have a strong psyche and a
lot of mental and emotional
resilience, you're going to get
eaten alive—and we knew
Mike wouldn't.

FORMER OAKLAND U. COACH JOHN MUSACHIO

New York Times

- 99

- On July 13 at BAL (G2), he and Nate Lowe both recorded multi-HR games, and they went back-to-back in the 9th inning...according to Stats LLC, they became the fourth pair of rookie teammates with multiple homers in the same game, joining DET John Hicks and JaCoby Jones on Sep 5, 2017 vs. KC, CIN Jay Bruce and Joey Votto on Sep 19, 2008 vs. MIL and CHC Dee Fondy and Randy Jackson on May 16, 1951 vs. BRO...it was the first time in club history the Rays got back-to-back homers from rookies.
- On July 22 vs. BOS, pitched the 8th inning, the first pitching appearance of his career...retired his first 2 BF, then allowed three straight hits.
- On Aug 17 vs. DET, recorded his first career walk-off hit, a 2-out, RBI single off Matt Hall in the 13th inning...was the first walk-off by a Rays pinch-hitter since Daniel Robertson's walk-off grand slam on July 22, 2018 vs. MIA.
- On Aug 19 vs. SEA, retired all 3 BF in the 9th inning, his second career pitching appearance.
- On Aug 27 at HOU, pitched for the second time in an 8-game span and his only run allowed in 2 IP was a solo homer to Yordan Álvarez...it was the longest relief app by a position player in club history, passing Wade Boggs, who went 1.1 IP in a 17-1 loss on Aug 10, 1999 vs. BAL.
- Hit .304/.394/.567 (82-for-270) with 21 2B, 16 HR and 60 RBI in 73 games for Triple-A Durham... at the time of his selection, led the International League with 57 RBI...at the time of his July 3 recall, ranked among IL leaders in avg. (.317, 7th), on-base pct. (.408, 6th), slugging pct. (.590, 5th), OPS (.998, 2nd) and RBI (58, 3rd).
- Named to the Rays Organizational All-Star Team by MLB.com.
- POSTSEASON: Started at third base in the AL Wild Card Game at OAK, and moved to second base in the 3rd inning...made a throwing error



to start the 3rd, leading to an unearned run... was not on the ALDS roster.

- In 2018, ranked 10th in the Southern League with a .262 avg. and 9th with a .449 SLG.
- Was batting .220/.273/.373 (33-for-150) in 41 games through May, then hit .291/.363/.500 (64-for-220) with 9 HR and 44 RBI in 63 games from the start of June through season's end.
- Named SL Player of the Week for Aug 6-12, batting .500 (10-for-20) with 2 HR and 7 RBI.
- Missed two weeks with a left oblique strain.
- Hit .333/.409/.722 (6-for-18) with 2 HR and 5 RBI in the SL postseason, but the Biscuits lost the decisive Game 5 in the first round.
- In 2017, split his first full professional season between Bowling Green and Class-A Charlotte... hit .321/.399/.453 (119-for-371) with 7 HR and 42 RBI between the two levels.
- His .321 avg. ranked 2nd among Rays minor leaguers behind Ronaldo Hernández (.332).
- Named to the Rays Organizational All-Star Team by MLB.com.
- Hit .427/.496/.729 (41-for-96) with 11 2B, 6 HR and 32 RBI in 25 games for the Perth Heat in the Australian Baseball League.
- In 2016, named to the Gulf Coast League postseason All-Star Team in his first professional action.

#### AMATEUR CAREER

 Signed as a non-drafted free agent out of Oakland University in Michigan...named first team All-Conference as a senior, leading the Horizon League with a .456 OBP and finishing 2nd with 10 HR and a .571 SLG...became the fifth player in school history to surpass 200 career hits.

CAREER HIGHS	
HITS	RUNS
3, 3x-last 8/4/19 vs. MIA	2, 3x-last 9/20/20 at NYY
HITTING STREAK	WALKS
7G, 8/9/20 - 8/20/20	2, 2x-last 8/13/20 at BOS
HOME RUNS	STRIKEOUTS
2, 2x-last 9/2/20 at NYY	3, 3x-last 9/26/20 vs. PHI
RBI	STOLEN BASES
3, 2x-last 9/2/20 at NYY	1, 3x-last 9/17/20 at BAL (G2)
HOME RUN HIGH	ILIGHTS
MULTI-HR GAMES (2)	
2 - 9/2/20 at NYY, 7/13/19 at B	AL(G2)
LEADOFF (1)	
8/11/20 at BOS (Martin Pérez)	

#### **CAREER BATTING**

YEAR	CLUB	AVG	G	AB	R	Н	2B	3B	HR	RBI	SH	SF	НВ	BB-I	SO	SB	CS	GDP	OBP	SLG
2016	GCL Rays	.319	35	113	20	36	12	1	0	21	3	3	- 8	15-2	19	7	3	5	.424	.442
2017	Bowling Green	.318	80	302	50	96	21	2	6	32	3	1	12	26-0	48	5	7	9	.393	.460
	Charlotte	.333	19	69	13	23	3	0	1	10	0	0	6	5-0	15	4	3	2	.425	.420
2018	Montgomery	.262	104	370	53	97	24	3	13	61	1	7	10	29-2	74	11	4	4	.327	.449
2019	Durham	.304	73	270	53	82	21	1	16	60	0	3	8	34-0	58	2	3	10	.394	.567
	Tampa Bay	.273	51	132	17	36	7	0	6	16	1	0	2	7-0	39	1	0	3	.319	.462
2020	Tampa Bay	.302	37	86	12	26	5	1	5	12	0	1	3	8-0	31	2	0	1	.378	.558
Minor	League Totals	.297	311	1124	189	334	81	7	36	184	7	14	44	109-4	214	29	20	30	.377	.478
Major	League Totals	.284	88	218	29	62	12	1	11	28	1	1	5	15-0	70	3	0	4	.343	.500

1: Signed by the Tampa Bay Rays as a non-drafted free agent, June 14, 2016...signed by James Bonnici.



# **CAREER FIELDING**

YEAR	POSITION	PCT	G	PO	Α	E	TC	DP
2019	Second Base	1.000	26	25	39	0	64	8
	Third Base	.968	18	12	18	1	31	2
	Right Field	1.000	6	5	0	0	5	0
	Left Field	1.000	5	2	0	0	2	0
	Pitcher	1.000	3	0	1	0	1	0
	First Base	1.000	1	1	0	0	1	0
2020	First Base	1.000	12	51	8	0	59	9
	Third Base	.935	11	6	23	2	31	1
	Second Base	1.000	9	15	17	0	32	8
	Left Field	1.000	2	4	0	0	4	0
	Pitcher	-	1	0	0	0	0	0
	Right Field	1.000	1	1	0	0	1	0
Totals	Second Base	1.000	35	40	56	0	96	16
	Third Base	.952	29	18	41	3	62	3
	First Base	1.000	13	52	8	0	60	9
	Left Field	1.000	7	6	0	0	6	0
	Right Field	1.000	7	6	0	0	6	0
	Pitcher	1.000	4	0	1	0	1	0

# **POSTSEASON BATTING**

YEAR	SERIES	CLUB	AVG	G	AB	R	Н	2B	3B	HR	RBI	SH	SF	НВ	BB-I	SO	SB	CS	GDP	OBP	SLG
2019	ALWC	TB vs. OAK	.000	1	2	0	0	0	0	0	0	0	0	0	1-0	1	0	0	0	.333	.000
2020	ALWC	TB vs. TOR	.667	1	3	1	2	0	0	0	0	0	0	0	0-0	1	0	0	0	.667	.667
	ALDS	TB vs. NYY	.400	3	5	1	2	0	0	1	1	0	0	0	0-0	2	0	0	0	.400	1.000
	ALCS	TB vs. HOU	.000	5	10	0	0	0	0	0	0	0	0	1	1-0	5	0	0	1	.167	.000
	WS	TB vs. LAD	.333	5	6	0	2	0	0	0	1	0	0	0	1-0	3	0	0	0	.429	.333
Postse	eason Tota	ıls	.231	15	26	2	6		0	1	2	0	0	1	3-0	12		0	1	.333	.346

#### **CAREER PITCHING**

YEAR	CLUB	W	L	ERA	G	GS	CG	SHO	SV	IP	Н	R	ER	HR	НВ	BB-I	SO	WP	BK
2019	Tampa Bay	0	0	4.50	3	0	0	0	0	4.0	5	2	2	1	1	0-0	0	0	0
2020	Tampa Bay	0	0	0.00	1	0	0	0	0	0.1	0	0	0	0	0	0-0	1	0	0
Minor	Loague Totale		_	/ 15				_	_	// 1				1	1	0.0	1		_

			2020				CA	KEEK		
	AVG	AB	Н	HR	RBI	AVG	AB	Н	HR	RBI
vs. Left	.333	42	14	4	10	.313	112	35	8	20
vs. Right	.273	44	12	1	2	.255	106	27	3	8



# VIDAL **BRUJÁN**

Vidal Bruján Esteva (vee-DAHL brew-HAHN)

	BATS SWITCH	THROWS <b>RIGHT</b>	HEIGHT <b>5'10"</b>	WEIGHT 185
OF	PENING DAY AGE 23		MAJOR LEAGUE SERVICE	None
ВС	ORN <b>2/9/98 in San Ped</b>	lro de Macorís, DR	RESIDES San Pedro de I	Macorís, DR
CC	ONTRACT STATUS Signe	d through 2021	SIGNING SCOUT Daniel	Santana (Rays)
AC	QUIRED <b>Signed as a fr</b>	ee agent, 10/17/14		

#### X-RAY REPORT

- In 2018, Vidal's father passed away at age 52 due to complications associated with a stomach condition...his father had been the biggest influence on his young baseball career, providing him rides to practice and any equipment he needed.
- He weighed just 145 pounds when he signed his Rays contract at age 16...Rays senior advisor Mitch Lukevics presided over the farm system at the time..."I tease him, 'Remember when you signed? You didn't even have a muscle!"

#### **2020 SEASON**

- Was part of the Rays 60-man player pool and spent the summer at the alternate training site in Port Charlotte...was also part of the Rays 40-man player pool for the postseason.
- Was on the taxi squad for the Sep 7-8 road trip.
- Played 20 games for the Toros del Este in the Dominican Winter League...hit .254/.373/.317 (16-for-63) with 22B. 13B. 5 RBI and 10 SB.
- Ranked by Baseball America as the No. 56 overall prospect in the minors following the season... was the No. 4 prospect in the Rays system... ESPN.com ranked him as the No. 26 prospect in the game entering 2021.
- Ranked by Baseball America as the Fastest Baserunner in the Rays organization for a third consecutive year.

#### CAREER HIGHLIGHTS

- Split the 2019 season between Class-A Charlotte and Double-A Montgomery, earning a June 27 promotion...hit .277/.346/.389 (106-for-383) with 4 HR, 40 RBI and 48 SB between the two levels.
- Named Minor League Baserunner of the Year by the Rays Baseball Operations department for a

- second consecutive year...his 48 SB led the organization and tied for 5th in the minors...tied for 4th in the Florida State League with 24 SB and ranked 6th in the Southern League with 24 SB.
- Was on Charlotte's 7-day IL from May 24-June 19 with a left wrist sprain.
- Named to the FSI, midseason All-Star Team
- Named to the Rays Organizational All-Star Team by MLB.com.
- Hit .256/.380/.463 (21-for-82) with 3 2B, 4 3B, 2 HR, 10 RBI and 4 SB in 22 games for the Salt River Rafters in the Arizona Fall League... named to the AFL Rising Stars Game.
- Ranked by Baseball America as the No. 51 overall prospect in the minors following the season... was the No. 4 prospect in the Rays system... the publication also tabbed him as the Best Baserunner, Fastest Baserunner, Best Defensive Second Baseman and Most Exciting Player in the FSL in its Best Tools survey.
- In 2018, hit .320/.403/.459 (152-for-475) with 9 HR, 53 RBI and 55 SB in 122 games between Class-A Bowling Green and Charlotte.
- His 55 SB ranked 2nd in the minors, tied for 6th in a single season in organizational history and were the most by a Rays minor leaguer since Andrew Toles (62) in 2013...led the minors with 112 runs, which ranked 2nd in organizational history behind Fernando Perez (123) in 2006... became the first Rays minor leaguer with 100 runs and 50 SB in a season.
- Ranked 2nd among Rays minor leaguers in hits and 3rd with 218 total bases.
- Named to the Midwest League midseason and postseason All-Star teams...ranked 2nd in the MWL with a .313 avg., 3rd with a .395 OBP and 86 runs and 5th with 43 SB.



- Named to the Rays Organizational All-Star Team by MLB.com.
- Played for the Toros del Este in the Dominican Winter League.
- Ranked by Baseball America as the No. 64 overall prospect in the minors following the season...
   was the No. 7 prospect in the Rays system...
   the publication also tabbed him as the Best
   Baserunner in the MWL in its Best Tools survey.
- In 2017, named Most Valuable Player for Short-A Hudson Valley by the Rays Baseball Operations department, helping the Renegades win the New York-Penn League title.

- Led the NYPL with 51 runs, 74 hits and 108 total bases...tied for 4th with 23 XBH, ranked 5th with 16 SB and tied for 6th with 34 BB.
- Named to the NYPL midseason All-Star Team.
- Ranked by Baseball America as the No. 20 prospect in the Rays system following the season.
- In 2016, led the Gulf Coast League with 41 runs and tied for 3rd with 57 hits...played 2 games with Hudson Valley to end the season...began his career in 2015 with the DSL Rays.

#### CAREER BATTING

YEAR	CLUB	AVG	G	AB	R	Н	2B	3B	HR	RBI	SH	SF	НВ	BB-I	SO	SB	CS	GDP	OBP	SLG
2015	DSL Rays	.301	60	226	48	68	9	4	2	20	2	1	5	38-0	16	22	12	1	.411	.403
2016	GCL Rays	.282	49	202	41	57	12	5	1	8	1	0	5	14-1	15	8	5	1	.344	.406
	Hudson Valley	.000	2	8	1	0	0	0	0	0	0	0	0	1-0	1	2	0	1	.111	.000
2017	Hudson Valley	.285	67	260	51	74	15	5	3	20	3	0	5	34-0	36	16	8	5	.378	.415
2018	Bowling Green	.313	95	377	86	118	18	5	5	41	1	3	5	48-0	53	43	15	2	.395	.427
	Charlotte	.347	27	98	26	34	7	2	4	12	1	0	0	15-0	15	12	4	1	.434	.582
2019	Charlotte	.290	44	176	28	51	8	3	1	15	0	1	2	17-1	26	24	5	6	.357	.386
	Montgomery	.266	55	207	28	55	9	4	3	25	1	2	3	20-0	35	24	8	2	.336	.391
2020										Dio	l Not	Play								
Minor	Loague Totale	20/	200	155/	200	457	79	20	10	1/11	_	7	25	197.2	107	151		10	277	/117

Minor League Totals .294 399 1554 309 457 78 28 19 141 9 7 25 187-2 197 151 57 19 .377

<sup>1:</sup> Signed by the Tampa Bay Rays as a free agent, October 17, 2014...signed by Daniel Santana.



WILL VRAGOVIC / TAMPA BAY RAYS



# DIEGO **CASTILLO**

#### **Diego Castillo**

BATS RIGHT THROWS RIGHT

**HEIGHT 6'3"** 

**WEIGHT 250** 

**OPENING DAY AGE 27** 

MAJOR LEAGUE SERVICE 2 years, 118 days

BORN 1/18/94 in Cabrera, DR

RESIDES Cabrera, DR

**CONTRACT STATUS Signed through 2021** 

SIGNING SCOUT Braly Guzman and Daniel Santana (Rays)

ACQUIRED Signed as a free agent, 3/5/14

#### X-RAY REPORT

- While playing part of last year's postseason in San Diego, the Rays were housed in the Padres clubhouse for several weeks...Diego was given former Rays teammate Emilio Pagán's locker, and found Emilio had left him a short note of welcome.
- Diego is the youngest of 10 children...he has six brothers and three sisters.
- He was signed in 2014 at 20 years old...in 2018, Baseball America wrote that 54.9 pct. of major league players who were signed as amateurs out of the Dominican Republic or Venezuela were signed at age 16...the majority of international prospects to reach the major leagues were signed by age 18.
- Diego is known to cook for his teammates...he learned to cook as a 10-year-old by watching his mother in the kitchen...he once shared his special family recipe of chicken, rice and plantains in a cooking video on the Rays Twitter account.

#### 2020 SEASON

- Yielded only 4 runs in 22 apps spanning 21.2 IP in his second full season...all but three of his outings were scoreless, including his first 9 apps and last 6 apps.
- All 4 runs allowed were on homers...yielded
   2-run homers to NYY Gio Urshela (1 run charged to Trevor Richards) and TOR Lourdes Gurriel Jr.
   and a solo homer to NYY Clint Frazier.
- Opponents hit .156 (12-for-77) against him, 10th among AL relievers.
- Held opponents to 1 hit in 17 AB with RISP.
- Entered with the Rays tied or ahead in 20 of his 22 apps...his 4 saves ranked 2nd on the team behind Nick Anderson (6).

The slider was always the dominant pitch. He was always a strike thrower. He moved faster through our system than anybody that I've seen since I've been here. It's one of the best sinkers in the game.

PITCHING COACH KYLE SNYDER

- Averaged 14.8 pitches per inning, down from 16.3 in 2019 and 15.8 in 2018...min. 20 IP, his groundball rate of 58.5 pct. ranked 9th in the AL.
- Originally was named to his second straight Opening Day roster but was placed on the paternity list prior to first pitch...was on the paternity list from July 24-26 for the birth of his daughter, Diannelys.
- On Aug 26 vs. BAL, pitched a perfect 9th inning for the save, becoming the 10th Ray with one.
- On Sep 17 at BAL (G1), was the only reliever used in the 3-1 win...threw a season-high 34 pitches and yielded a career-high-tying 3 BB...allowed an inherited runner to score in the 6th inning and got out of a 2-on, 2-out jam in the 7th.
- POSTSEASON: Went 1-0 with a 1.64 ERA (11-IP, 2-ER) in 10 apps...tied Pete Fairbanks for the team lead with 3 saves...his first run allowed was in Game 6 of the ALCS at HOU, ending a stretch of 10 scoreless apps to start his postseason career.
- In Game 5 of the ALDS vs. NYY, pitched around a 2-out walk to Aaron Judge in the 8th inning and pitched a perfect 9th, including strikeouts





SEAN M. HAFFEY / GETTY IMAGES

- of Giancarlo Stanton and Luke Voit...got the win after Mike Brosseau's solo homer in the 8th.
- In Game 1 of the ALCS vs. HOU, inherited the bases loaded in the 8th inning and got a double play grounder on his first pitch...pitched around a 1-out single in the 9th, including a José Altuve strikeout for his first career postseason save.
- In Game 2 of the World Series at LAD, struck out Chris Taylor on 3 pitches for the save...marked the first time in major league history a pitcher entered with the bases empty, faced one batter and recorded a save in a World Series game.

#### CAREER HIGHLIGHTS

- Has held righties to a .194 avg. (42-for-216) since the start of the 2019 season.
- In 2019, made 65 apps including 6 starts as an opener...ranked 2nd on the team with 8 saves, behind Emilio Pagán (20)...seven of those came before the All-Star break.
- After returning from his June 23–July 11 stint on the 10-day IL for right shoulder inflammation, went 4-2 with a 2.88 ERA (34.1-IP, 11-ER) in 32 apps (6 starts)... went 3-0 with a 1.23 ERA (14.2-IP, 2-ER) in 12 apps in September.
- Suffered 8 losses, including seven in relief, tied for 5th-most among major league relievers and tied for 2nd-most in the AL.
- His avg. fastball velocity, according to FanGraphs, was 98.3 mph...his hardest-thrown pitch, according to StatCast, was 100.7 mph.

- Made his first Opening Day roster...did not allow an earned run in his first 9 apps spanning 10 IP, with 3 hits, 3 BB and 10 SO over that span.
- On March 31 vs. HOU, recorded his first career save in the Rays fourth game.
- On June 20 at OAK, yielded a career-high 4 runs, including a 3-run, walk-off homer to Matt Chapman...it was the first time in his career he was on the mound for a walk-off loss.
- POSTSEASON: Made four scoreless apps spanning 5.2 IP in his first postseason.
- In the Wild Card Game at OAK, went two scoreless innings...pitched around a 1-out single in the 6th inning and a 2-out single in the 7th.
- In Game 4 of the ALDS vs. HOU, made his first start since Aug 31 vs. CLE...pitched around a leadoff single in the 1st inning with three consecutive strikeouts, then yielded a 1-out walk in the 2nd and was replaced with 1-on, 2-out.
- In 2018, recalled from Triple-A Durham on June 5, his first career major league action, and remained with the Rays through the end of the season...his 43 apps ranked 8th among AL rookies and 5th after the date of his call up.
- Min. 50 IP, his .178 opp avg. (36-for-202) led the AL...it was the best mark by an AL rookie since NYY Dellin Betances (.149) in 2014.
- Made 32 relief apps and 11 starts as an opener...
  he and Ryne Stanek became the first pair of
  rookie teammates in major league history to
  each make at least 10 starts and 30 relief apps.
- His 11 starts all came over his final 14 outings, and the Rays went 9-2 in those starts...seven of



his last 8 apps came as an opener...recorded a 2.65 ERA (17-IP. 5-ER) with 21 SO as a starter.

- The Rays won his first 6 starts, the second time they won the first 6 starts of a pitcher's Rays career, joining Tanyon Sturtze (7-0) in 2000-01.
- On June 6 at WAS, made his major league debut and pitched a perfect 7th inning, including strikeouts of Brian Goodwin and Trea Turner.
- On June 13 vs. TOR, recorded his first career win in his fourth career app...his only baserunner allowed in 2 IP was an 8th-inning, 2-out single.
- On July 1 vs. HOU, inherited the bases loaded with 1 out in the 8th inning...struck out José Altuve on a 10-pitch at-bat and got a groundout for the third out...the Rays held on to win, 3-2.
- Named the Rays Minor League Pitcher of the Month for May...did not allow a run in 10 apps spanning 14.2 IP, with 0 BB and 18 SO.
- Split the 2017 season between Double-A Montgomery and Durham, earning a June 3 promotion...combined to go 4-5 with a 2.76 ERA (71.2-IP, 22-ER) and 15 saves in 51 apps (1 start) between the two levels.
- Named Minor League Reliever of the Year by the Rays Baseball Operations department...led the system in saves for a second consecutive year.
- Recorded the save in the Governors' Cupclinching win over Scranton/Wilkes-Barre (Yankees) and the Triple-A National Championship Game over Memphis (Cardinals)...did not allow a run in 4 apps in the IL postseason spanning 5 IP (1-H, 0-BB, 8-SO).
- Named to the Rays Organizational All-Star Team by MLB.com.

- Pitched for the Tigres del Licey in the Dominican Winter League.
- Ranked by Baseball America as the No. 29 prospect in the Rays system following the season.
- In 2016, earned a July 7 promotion from Class-A
  Bowling Green to Class-A Charlotte...combined
  to go 3-6 with a 2.98 ERA (60.1-IP, 20-ER) and
  10 saves in 38 apps.
  - Selected to the Midwest League midseason All-Star Team...entered in the 7th inning and struck out his only batter faced to preserve the lead in an eventual 11-10 loss.
- Made 10 apps for the Peoria Javelinas in the Arizona Fall League...named to the AFL Rising Stars Game.
- In 2015, went 1-2 with a 3.03 ERA (32.2-IP, 11-ER) in 18 apps between Short-A Hudson Valley and Bowling Green, with an Aug 16 promotion.
- Made 18 apps for the DSL Rays in 2014 after signing out of the Dominican Republic.

CAREER HIGHS	
LONGEST OUTING	RUNS ALLOWED
2.2, 8/11/18 at TOR	4, 6/20/19 at OAK
STRIKEOUTS	HITS ALLOWED
5, 4/21/19 vs. BOS	3, 6x-last 8/31/19 vs. CLE
WALKS	WIN STREAK
3, 2x-last 9/17/20 at BAL (G1)	6G, 9/3/19 - Current
HR ALLOWED	LOSS STREAK
2, 4/19/19 vs. BOS	3G, 2x-last 5/31/19 - 6/22/19

# CAREER PITCHING

YEAR	CLUB	W	L	ERA	G	GS	CG	SHO	SV	IP	Н	R	ER	HR	НВ	BB-I	SO	WP	BK
2014	DSL Rays	3	3	3.96	18	0	0	0	2	25.0	26	11	11	0	0	11-0	26	8	0
2015	Hudson Valley	1	2	2.31	13	0	0	0	4	23.1	19	9	6	1	0	7-0	24	1	0
	Bowling Green	0	0	4.82	5	0	0	0	1	9.1	8	6	5	0	1	4-0	4	2	0
2016	Bowling Green	1	3	2.03	24	0	0	0	7	40.0	34	12	9	1	2	11-1	50	11	2
	Charlotte	2	3	4.87	14	0	0	0	3	20.1	28	12	11	3	1	6-0	17	2	0
2017	Montgomery	1	3	1.86	21	0	0	0	8	29.0	20	8	6	1	0	7-1	32	4	1
	Durham	3	2	3.38	30	1	0	0	7	42.2	38	18	16	2	3	13-0	58	3	1
2018	Durham	0	1	1.03	19	0	0	0	4	26.1	15	4	3	1	0	7-0	32	1	1
	Tampa Bay	4	2	3.18	43	11	0	0	0	56.2	36	21	20	6	2	18-0	65	5	1
2019	Tampa Bay	5	8	3.41	65	6	0	0	8	68.2	59	32	26	8	5	26-4	81	5	0
	GCL Rays	0	0	0.00	1	0	0	0	0	1.0	0	0	0	0	0	1-0	1	0	0
2020	Tampa Bay	3	0	1.66	22	0	0	0	4	21.2	12	4	4	3	1	11-0	23	0	0
Minor	League Totals	11	17	2.78	145	1	0	0	36	217.0	188	80	67	9	7	67-2	244	32	5
Major	League Totals	12	10	3.06	130	17	0	0	12	147.0	107	57	50	17	8	55-4	169	10	1

1: Signed by the Tampa Bay Rays as a free agent, March 5, 2014...signed by Braly Guzman and Daniel Santana.



#### **CAREER FIELDING**

YEAR	POSITION	PCT	G	PO	Α	E	TC	DP
2018	Pitcher	.833	43	2	3	1	6	0
2019	Pitcher	.889	65	2	6	1	9	0
2020	Pitcher	1.000	22	2	1	0	3	0
Totals		880	130	- 6	10	2	18	

#### **POSTSEASON PITCHING**

YEAR	SERIES	CLUB	W	L	ERA	G	GS	CG	SHO	SV	IP	Н	R	ER	HR	НВ	BB-I	SO	WP	BK
2019	ALWC	TB vs. OAK	0	0	0.00	1	0	0	0	0	2.0	2	0	0	0	0	0-0	3	0	0
	ALDS	TB vs. HOU	0	0	0.00	3	1	0	0	0	3.2	3	0	0	0	0	2-0	5	0	0
2020	ALWC	TB vs. TOR	0	0	0.00	1	0	0	0	0	0.2	1	0	0	0	1	0-0	1	0	0
	ALDS	TB vs. NYY	1	0	0.00	3	0	0	0	0	4.0	1	0	0	0	0	2-0	6	0	0
	ALCS	TB vs. HOU	0	0	2.45	3	0	0	0	2	3.2	4	2	1	0	0	3-0	3	0	0
	WS	TB vs. LAD	0	0	3.38	3	0	0	0	1	2.2	1	1	1	0	0	2-0	2	0	0
Postse	ason Tota	le	1	_	1 08	1/1	1			- 2	16.2	12					0.0	20		_

#### **CAREER BATTING**

YEAR	CLUB	AVG	AB	R	Н	2B	3B	HR	RBI	SH	SF	HB	BB-I	SO	SB	CS	GDP	OBP	SLG
2018	Tampa Bay	.000	1	0	0	0	0	0	0	0	0	0	0-0	1	0	0	0	.000	.000
2019	Tampa Bay	.000	1	0	0	0	0	0	0	0	0	0	0-0	1	0	0	0	.000	.000
Maior	League Totals	.000	2	0	0	0	0	0	0	0	0	0	0-0	2	0	0		.000	.000

		2020				CAREER		
	AVG	AB	Н	HR	AVG	AB	Н	HR
vs. Left	.136	22	3	0	.205	200	41	7
vs. Right	.164	55	9	3	.196	336	66	10

Batting	Avg. (min. 30 AB)	ERA (n	nin. 10 IP)
.377	Randy Arozarena	1.08	Diego Castillo
Home	Runs	Inning	s Pitched
10	Randy Arozarena	35.2	Tyler Glasnow
RBI		Wins	
21	Evan Longoria	5	Charlie Morton
Hits		Striked	outs
29	Randy Arozarena	48	Tyler Glasnow
Stolen	Bases	Saves	
9	B.J. Upton	3	Diego Castillo
	•		Pete Fairbanks



RIGHT-HANDED PITCHER

# YONNY **CHIRINOS**

Yonny Enrique Chirinos Mejias (chih-REE-nos)

BATS RIGHT THROWS RIGHT HEIGHT 6'2"

BORN 12/26/93 in Bachaquero, VEN

MAJOR LEAGUE SERVICE 2 years, 137 days

**RESIDES Bachaquero, VEN** 

**WEIGHT 230** 

CONTRACT STATUS Signed through 2021

SIGNING SCOUT Euclides Vargas and Ronnie Blanco (Rays)

ACQUIRED Signed as a free agent, 6/29/12

SEASON-OPENING 60-DAY IL Recovery from Tommy John surgery

#### X-RAY REPORT

OPENING DAY AGE 27

- While on the mound against the Yankees on July 18, 2019, Yonny's 1-2 pitch to ring up Brett Gardner in the 2nd inning sparked Yankees Manager Aaron Boone's "savages" tirade with home plate umpire Brennan Miller...the exchange included Boone pointing toward Yonny, shouting, "That guy is a good pitcher."
- He was never considered a highly-touted international prospect, instead signing with the Rays for \$100,000 when he was 18 years old.
- As a child, Yonny would play a game similar to baseball that replaced the ball and bat with chapitas, or bottle caps, and a broomstick.

#### 2020 SEASON

- Underwent Tommy John surgery on Aug 24, performed by Dr. Koco Eaton in St. Petersburg.
- Limited to 3 apps (all starts) due to two stints on the injured list...sidelined from Aug 3-15 due to right triceps inflammation...returned on Aug 16 to start the second game of a doubleheader at TOR, going 2.2 IP...placed on the 10-day IL (torn right UCL) on Aug 19, retroactive to Aug 17, and transferred to the 45-day IL on Aug 22.
- Made his third Opening Day roster and started the club's fifth game of the season.

#### **CAREER HIGHLIGHTS**

- In 2019, ranked 3rd on the Rays staff with 9 wins and 133.1 IP, trailing Charlie Morton and Ryan Yarbrough in both categories.
- Min. 100 IP, ranked among AL leaders in WHIP (1.05, 4th), opp avg. (.225, 8th) and BB/9 IP ratio

- (1.89, 7th)...his 0.99 WHIP before the All-Star break was the 2nd-best in club history among qualifiers, behind James Shields (0.98) in 2011.
- In Baseball America's annual Best Tools survey of major league managers, coaches and executives, was ranked as having the AL's Best Changeup.
- Reinstated from the 10-day IL (right middle finger inflammation) on Sep 21, missing six weeks...
   his rehab assignment consisted of four bullpen sessions and two simulated games.
- Went 6-5 with a 3.54 ERA (104.1-IP, 41-ER) in 18 starts, compared to 3-0 with a 4.97 ERA (29-IP, 16-ER) in 8 apps in relief...made 13 straight apps as a starter, May 27-Aug 4, before the injury.
- Was 5-2 with a 3.10 ERA (69.2-IP, 24-ER) in 14 apps (10 starts) at home, yielding 3 ER (or fewer) in all but one outing and 2 ER (or fewer) 10 times.
- Became the third Rays pitcher to start a season with consecutive starts of 5 IP (or more) and 2 hits (or fewer), following Jake Odorizzi in 2015 and Matt Moore in 2013...on March 31 vs. HOU, went 7 IP and his only run allowed was a 3rdinning homer by Jake Marisnick...went five scoreless in his next start on April 7 at SF.
- On April 17 vs. BAL, became the third pitcher in franchise history to make a scoreless relief app of at least 5 IP and allow 1 hit (or fewer), joining Ryan Yarbrough on May 4, 2018 vs. TOR and Esteban Yan on April 13, 1998 vs. MIN...his only hit allowed was a 2-out double in the 2nd inning.
- On May 27 vs. TOR, his only baserunners allowed in 5 IP were a pair of 2nd-inning walks... was the fourth time in franchise history a pitcher did not allow a hit in a start of 5 IP (or more), joining Blake Snell (5 IP) on Aug 10, 2018,



- Nathan Eovaldi (6 IP) on May 30, 2018 at OAK and Matt Garza (9 IP) on July 26, 2010 vs. DET.
- Made seven consecutive quality starts from June 7-July 12, the longest such streak by a Ray since Jake Faria (7) from June 7-July 14, 2017... went 2-2 with a 2.93 ERA (46-IP, 15-ER) over that stretch, but the Rays went 2-5 in those games.
- On June 7 at BOS, retired his first 15 BF on 50
  pitches, escaped a bases-loaded, 1-out jam in the
  6th inning with back-to-back strikeouts and was
  replaced after eight scoreless and 101 pitches...
  it was the longest perfect game bid of his career
  and tied for the longest no-hit bid of his career.
- His start against the Red Sox was the seventh time in club history a Rays pitcher went eight scoreless at Fenway Park...was the third visiting pitcher since 2010 to allow 2 hits (or fewer) in a scoreless start of 8 IP (or more) at Fenway Park, joining two other Rays: Drew Smyly (8 IP) on April 19, 2016 and Matt Moore (9 IP) on July 22, 2013...was the first righty to do this since SEA Félix Hernández on April 11, 2007.
- POSTSEASON: Was on the Rays roster for the ALDS against the Astros but did not pitch.
- In 2018, made 18 apps (7 starts) over two stints with the Rays, his first career major league action...was on the major league roster from Opening Day-June 3—which included a stint on the 10-day IL—and June 24 through season's end.
- Went 5-2 with a 2.83 ERA (57.1-IP, 18-ER) and .233 opp avg. (48-for-206) in 11 apps out of the bullpen and 0-3 with a 4.73 ERA (32.1-IP, 17-ER) and .288 opp avg. (36-for-125) in 7 starts.
- Was 4-0 with a 2.89 ERA (37.1-IP, 12-ER) over his final 7 apps of the season, all in relief.
- Began his career on a scoreless streak of 14.1
   IP...it was the longest scoreless streak for a
   Rays pitcher to begin his career, passing Doug
   Waechter (11.1 IP) in 2003, according to the Elias
   Sports Bureau.
- On April 1 vs. BOS, made his major league debut in relief and his only hit allowed in 4 IP was a RBI single by Rafael Devers in the 6th inning (run charged to José Alvarado)...became the third pitcher in club history with a scoreless app of at least 4 IP in his major league debut.
- On April 5 at BOS, became the fifth Ray to go at least 5 IP and not allow a run in his first career start, joining Matt Moore (5 IP) in 2011, Scott Kazmir (5 IP) in 2004, Doug Waechter (9 IP) in 2003 and Jason Standridge (6.1 IP) in 2001... joined Scott Kazmir (6 IP) in 2004 and Steve Trachsel (9 IP) in 2000 as the only Rays with a scoreless outing of at least 5 IP in their first

- career game at Fenway Park...according to the Elias Sports Bureau, he was the first pitcher to make his first career start at Fenway Park and not allow a run in at least 5 IP since ATL Kyle Davies debuted on May 21, 2005 (5 IP).
- Placed on the 10-day IL on May 1 with a right forearm strain, retroactive to April 29...was reinstated from the injured list and optioned to Durham on June 4...was on the minor league injured list, June 22-July 7, with right shoulder inflammation.
- From Aug 4-Sep 15, became the first pitcher since Baseball Reference data is available (1908) to go at least 5 IP in eight consecutive apps, with all of them coming in relief.
- On Aug 9 vs. BAL, recorded his first career win, entering in the 3rd inning...allowed a 2-out single in the 3rd, then retired 10 straight batters before a 7th-inning homer by Renato Núñez.
- On Sep 3 at TOR, went a then-career-high 7 IP, replacing Ryne Stanek to start the 2nd inning... his 7 IP tied a franchise record for a reliever, and his 3 GDP tied a club record for a reliever, joining Rob Bell on June 19, 2004 at ARI.
- Went 0-2 with a 5.28 ERA in 8 starts with Durham...made his first 2 starts there on rehab assignment, then another 6 starts following his option...also made a start with Class-A Charlotte, beginning his major league rehab assignment with the Stone Crabs.
- In 2017, named Minor League Pitcher of the Year by the Rays Baseball Operations department... spent the majority of the season with Durham, earning a May 2 promotion from Double-A Montgomery...went a combined 13-5 with a 2.73 ERA (168.1-IP, 51-ER) in 27 apps (26 starts).
- Led Rays minor leaguers in innings...tied for 2nd in wins, one shy of José Mujica (14)...ranked 3rd with 141 SO and 4th in ERA.
- Despite spending a month at the Double-A level, ranked among International League leaders in ERA (2.74, 4th), wins (12, tied for 4th), innings (141.5th) and WHIP (0.98.2nd).
- In his third start at the Triple-A level, on May 13 vs. Toledo (Tigers), pitched a 9-inning shutout.
- Named the Rays Minor League Pitcher of the Month for July, going 5-0 with a 1.62 ERA (39-IP, 7-ER) and 43 SO in 6 starts.
- Made 2 starts for the Bulls in the postseason, going 1-1 with a 0.75 ERA (12-IP, 1-ER)...did not allow a run in 7 IP of Game 2 of the IL Semifinals vs. Indianapolis (Pirates)...received no run support in a Game 2 loss vs. Scranton/Wilkes-Barre (Yankees) in the Governors' Cup.



- Ranked by Baseball America as the No. 23 prospect in the Rays system following the season.
- In 2016, pitched at three different levels for a second consecutive year...went 12-4 with a 3.36 ERA (128.2-IP, 48-ER) between Charlotte, Class-A Bowling Green and Montgomery.
- His 12 wins tied for the most among Rays minor leaguers and his 3.36 ERA ranked 9th.
- In 2015, went 5-5 with a 1.82 ERA (79.1-IP, 16-ER) in 15 apps (13 starts) between Charlotte, Short-A Hudson Valley and Bowling Green... was unbeaten (3-0) in 14 apps (2 starts) with Rookie-level Princeton in 2014.

#### CAREER HIGHS

LONGEST OUTING

8.0, 6/7/19 at BOS LONGEST RELIEF OUTING

7.0, 9/3/18 at TOR
STRIKEOUTS

8, 2x-last 7/18/19 at NYY (G1)

WALKS

4, 6/28/19 vs. TEX HR ALLOWED

3.4/22/19 vs. KC

RUNS ALLOWED

7, 7/28/19 at TOR

9, 3x-last 7/18/19 at NYY (G1)

WIN STREAK 8G. 8/22/18 - 4/29/19

LOSS STREAK

4G, 4/17/18 - 8/4/18

#### CAREER PITCHING

YEAR	CLUB	w	L	ERA	G	GS	CG	SHO	SV	IP	Н	R	ER	HR	НВ	BB-I	so	WP	ВК
2013	VSL Rays	3	3	3.27	13	12	0	0	0	55.0	59	21	20	4	2	11-0	42	8	1
2014	Princeton	3	0	2.09	14	2	0	0	0	43.0	39	14	10	2	2	11-0	33	4	0
2015	Charlotte	0	0	0.00	2	0	0	0	0	3.0	2	0	0	0	0	0-0	3	0	0
	Hudson Valley	1	0	0.60	3	3	0	0	0	15.0	10	1	1	1	1	3-0	14	0	0
	Bowling Green	4	5	2.20	10	10	0	0	0	61.1	59	19	15	3	6	7-0	47	6	1
2016	Charlotte	6	1	2.15	11	7	0	0	0	50.1	47	16	12	5	1	3-0	31	1	0
	Bowling Green	1	0	2.31	4	2	0	0	0	11.2	8	4	3	0	0	1-0	9	0	0
	Montgomery	5	3	4.46	14	8	0	0	0	66.2	74	37	33	5	0	12-0	43	3	2
2017	Montgomery	1	0	2.63	4	4	0	0	0	27.1	22	9	8	5	1	4-0	21	0	0
	Durham	12	5	2.74	23	22	1	1	0	141.0	116	50	43	10	2	22-0	120	5	0
2018	Tampa Bay	5	5	3.51	18	7	0	0	0	89.2	84	40	35	7	5	25-2	75	5	0
	Charlotte	0	0	0.00	1	1	0	0	0	2.0	2	0	0	0	0	2-0	2	0	0
	Durham	0	2	5.87	8	8	0	0	0	30.2	35	20	18	7	0	7-0	31	1	0
2019	Tampa Bay	9	5	3.85	26	18	0	0	0	133.1	112	61	57	23	3	28-1	114	4	3
2020	Tampa Bay	0	0	2.38	3	3	0	0	0	11.1	14	4	3	2	2	4-0	10	0	0
Minor	League Totals	36	19	2.89	107	79	1	1	0	507.0	473	191	163	42	15	83-0	396	28	4
Major	League Totals	14	10	3.65	47	28	0	0	0	234.1	210	105	95	32	10	57-3	199	9	3

<sup>1:</sup> Signed by the Tampa Bay Rays as a free agent, June 29, 2012...signed by Euclides Vargas and Ronnie Blanco.

#### **CAREER FIELDING**

YEAR	POSITION	PCT	G	PO	Α	E	TC	DP
2018	Pitcher	1.000	18	3	6	0	9	1
2019	Pitcher	.933	26	4	10	1	15	1
2020	Pitcher	1.000	3	0	1	0	1	0
Totals		.960	47	7	17	1	25	

# **CAREER BATTING**

YEAR	CLUB	AVG	AB	ĸ	п	ZB	38	пк	KBI	эп	31	пв	BB-I	30	38	C	UDP	UBP	SLU
2018	Tampa Bay	.000	1	0	0	0	0	0	0	0	0	0	0-0	1	0	0	0	.000	.000
2019	Tampa Bay	.000	2	0	0	0	0	0	0	0	0	0	0-0	2	0	0	0	.000	.000
Major	League Totals	.000	3	0	0	0	0	0	0	0	0	0	0-0	3	0	0	0	.000	.000

		20	20			CARI	LK	
	AVG	AB	Н	HR	AVG	AB	Н	HR
vs. Left	.250	24	6	0	.212	401	85	11
vs. Right	.364	22	8	2	.264	474	125	21



# JI-MAN CHOI

Ji-Man Choi (GEE-man CHOY)



OPENING DAY AGE 29

MAJOR LEAGUE SERVICE 3 years, 76 days

BORN 5/19/91 in Incheon, South Korea

**RESIDES Incheon, South Korea** 

**CONTRACT STATUS Signed through 2021** 

SIGNING SCOUT Jamey Storvick and Pat Kelly (Mariners)

ACQUIRED From the Milwaukee Brewers in exchange for INF Brad Miller and cash considerations, 6/10/18

#### X-RAY REPORT

- Ji-Man was recognized as his hometown of Incheon's citizen of the year for 2020...the award goes annually to the person who best represents the city...Ji-Man donated 20,000 sterile masks to the Incheon community last year.
- Ji-Man became the first Korean-born position player to appear in a World Series, and his jersey from Game 2 (his first start) is on display in the "Autumn Glory" exhibit at the National Baseball Hall of Fame and Museum in Cooperstown.
- He went home to South Korea during the 2020 shutdown, but returned to the U.S. with gifts...
   Ji-Man had a small batch of personally-branded hand sanitizer to share, with "Overcome COVID-19" and his name and likeness on the label.
- Ji-Man is terrified of ghosts and believes to have had many encounters with them, including hugs and whispers..his first ghostly encounter in baseball came while recovering from back surgery in 2011, when he felt a "spirit" on his chest and awoke as he felt the bed slump...he had another encounter at the Pfister Hotel in Milwaukee, where a number of major leaguers have claimed to experience the paranormal.
- Over the winter, Ji-Man visited a youth baseball club in Chungju, South Korea...he worked with them on fundamentals, gave instruction and helped them with soft-toss and drills...he is one of five active major leaguers born in South Korea... his 39 career home runs rank 4th all-time among Korean-born players, behind Shin-Soo Choo (213), Jung Ho Kang (46) and Hee-Seop Choi (40).
- Ji-Man attracted international attention during the 2020 postseason for his defensive acrobatics, especially his ability to do the splits...he credits

- pilates for his flexibility...before Game 4 of the World Series, he joked "a lot of people think I'm a gymnast instead of a baseball player."
- Rays fans' love for Ji-Man was on display in Game 4 of the 2019 ALDS at Tropicana Field... groups of fans were heard chanting his name in the parking lot and later the entire ballpark joined in the chant during his at-bats...the moment was later commemorated with an officially-licensed T-shirt and Ji-Man used the audio as his walk-up music last year.

#### **2020 SEASON**

- Appeared in 42 games and made 32 starts (31-1B, 1-DH) before suffering a left hamstring strain on Sep 12 vs. BOS, ending his regular season... returned in time for the start of the postseason.
- Began the season as a switch-hitter but last batted right-handed on Aug 14 at TOR, then abandoned the switch-hitting experiment.
- Hit .300/.404/.500 (12-for-40) with 5 2B, 1 HR and 6 RBI in his last 13 games (11 starts).
- Went 5-for-7 with 22B, 2HR and 4RBI against Gerrit Cole...both his homers as a left-handed batter came off Cole, and was the only player in the majors to homer off him twice...in his career including postseason, is 10-for-21 (.476) with 32B, 4HR, 10 RBI and 5BB against Cole.
- Made his fourth Opening Day roster and third straight, but did not start vs. Hyun Jin Ryu.
- On July 26 vs. TOR, batted right-handed for the first time in his major league career and homered in his second at-bat from that side, coming in the 6th inning off Anthony Kay.



- Prior to the homer off Kay as a right-handed batter, Choi had hit 36 HR in his career—the most of any player before hitting a home run from the opposite side since Stats LLC data is available (1974)...Choi logged 861 PA as a left-handed batter before his first plate appearance as a right-handed batter—3rd-most of any player since 1974 before "switching sides" behind CHC Javier Báez (2,394 PA as a righty, first hit lefty on Aug 8, 2019 at CIN against a position player pitching) and TEX Geno Petralli (1,898 PA as a lefty, first hit righty on July 24, 1992 at BAL).
- According to MLB.com's Sarah Langs, Choi's 861
  PA batting lefty were the most from one side of
  the plate before hitting a homer from the other
  side since CLE Hal Trosky in 1935.
- Is the only Korean-born player to homer from both sides of the plate.
- After his right-handed homer, reporter Jeff Passan said on Baseball Tonight: "Ji-Man Choi is the most interesting man in baseball."
- On Aug 31 at NYY, reached base in all 5 PA, tying a career high...recorded 3 hits, including a 2-run homer off Gerrit Cole in the 1st inning.
- POSTSEASON: Hit .250/.412/.425 (10-for-40) with 2 HR and 4 RBI in 18 games (12 starts).
- Homered off Gerrit Cole in Game 1 of the ALDS vs. NYY in addition to twice in the regular season...was the second player in the modern era (since 1900) to homer in three different games against a pitcher coming off of a 300-SO season, according to Stats LLC...the other was CIN Deron Johnson off LAD Sandy Koufax in 1964.
- Became the first Korean-born position player to appear in a World Series.

66

[T]he darling of this October has been Ji-Man Choi. ... Choi is a stout 6-foot-1 and 260 pounds, but he has a Gumby-like ability to twist and contort his body to make plays.

REPORTER MIKE DIGIOVANNA

Los Angeles Times

**CAREER HIGHLIGHTS** 

 In 2019, appeared in 127 games and made 106 starts (92-1B, 14-DH) in his first full season... missed the minimum 10 days on the injured list from July 3-12 due to a left ankle strain.

- Hit .250 (23-for-92) with RISP, but .314 (16-for-51) with RISP from May 30 through season's end.
- Hit 8 HR in his last 26 games (23 starts), compared to 11 HR in his first 101 games (83 starts)...
  his 19 HR passed his total (17) from his first three seasons combined...his 6 HR in September were his most in a calendar month in his career.
- Made his first career Opening Day start.
- On June 27 at MIN, became the first player to enter in extra innings and finish with 3 BB (or more) since NYM Daryl Boston on Sep 24, 1992 at STL, according to Stats LLC...walked in the 10th, 11th and 14th innings, and singled in the 18th... became the first player in franchise history to reach four times in a game he did not start.
- On Aug 9 at SEA, drew a bases-loaded walk for the second time in his career, both in a 6-game span...was the fourth time in franchise history a pinch-hitter drew a go-ahead, bases-loaded walk, and the first time in club history that happened in the 9th inning (or later).
- On Aug 18 vs. DET, hit a 2-run, walk-off single off Joe Jiménez in the 9th inning, his second career walk-off hit, following Sep 10, 2018 vs. CLE.
- On Sep 11-12 at TEX, reached base in a franchise-record 10 consecutive plate appearances, going 3-for-3 with 7 BB...this streak was matched by Yandy Díaz from Aug 20-23, 2020... was the second Ray to reach five times (or more) in back-to-back games, joining José Canseco from June 30-July 1, 1999 at BOS.
- On Sep 11 at TEX, reached base in all 5 PA and recorded the second multi-HR game of his career, following Aug 4, 2016 vs. OAK (with LAA)...hit a game-tying, 3-run homer in the 2nd inning and a solo homer in the 9th...his first homer was the third of his career off a lefty.
- On Sep 24 vs. NYY, hit a walk-off, solo homer off Cory Gearrin to start the 12th inning, the second walk-off homer of his career.
- POSTSEASON: Grounded out in the 9th inning as a pinch-hitter in the AL Wild Card Game at OAK...started at first base for all 5 games of the ALDS against the Astros and finished with 7 BB in 22 PA...his 7 BB were the most in a Division Series since SF Barry Bonds (8) in 2003.
- In Game 3 of the ALDS vs. HOU, hit a 3rd-inning solo homer off Zack Greinke.
- Split the 2018 season between the Brewers and Rays organizations...acquired in mid-June and played 49 games with 45 starts (44-DH, 1-1B) for the Rays...after joining the team, hit .269/ .370/.506 (43-for-160) with 8 HR and 27 RBI.



- Hit a pinch-hit grand slam on June 9 at PHI, his final at-bat with the Brewers...was the sixth pinch-hit grand slam hit by a Brewer since Baseball Reference play-by-play data is complete (1974)...turned a 3-2 deficit to a 6-3 lead.
- On July 21 vs. MIA, his first home run as a Ray came in the 9th inning off Kyle Barraclough and went 460 feet, according to StatCast...it was the longest by a Ray at home since StatCast started tracking them beginning in 2015.
- On Sep 7 vs. BAL, hit the second grand slam of his career, in the 6th inning off Ryan Meisinger.
- On Sep 10 vs. CLE, hit a walk-off, 2-run homer off Brad Hand, giving the Rays a 6-5 win...it was his first career walk-off hit, and it was the 15th homer of his career and first off a left-handed pitcher...his walk-off homer was the third in franchise history by a left-handed hitter off a left-handed pitcher, joining Jake Bauers on June 24, 2018 vs. NYY (Chasen Shreve) and Gabe Gross on June 1, 2008 vs. CWS (Matt Thornton).
- Was optioned to Triple-A Durham after the trade...recalled on July 10 and made his Rays debut the next day vs. DET, going 2-for-4.
- Spent the majority of the 2017 season with Triple-A Scranton/Wilkes-Barre, aside from a short stint with the Yankees in July.
- Hit a 2-run homer in his Yankees debut on July 5 vs. TOR and a 2-run homer in his second game, July 7 vs. MIL...became the eighth player since Baseball Reference data is available (1908) to homer in his first 2 games with the Yankees.
- Was designated for assignment on July 19 and outrighted to Triple-A on July 23.
- Was on the injured list twice with Scranton/ Wilkes-Barre...sidelined from May 14-23 with a left hamstring strain and from Sep 8-17 with right ankle inflammation.
- In 2016, made the Angels Opening Day roster and appeared in 54 games (31 starts) over three stints with the club.
- On April 5 vs. CHC, made his major league debut as a defensive replacement.
- On April 23 vs. SEA, recorded his first career hit, a 7th-inning single off Félix Hernández.
- On July 18 vs. TEX, connected for his first career home run, a solo shot off A.J. Griffin.
- Missed most of the 2015 season with a broken leg...selected by the Angels from the Orioles in the major league phase of the Rule 5 Draft.
- Played 28 games for the Estrellas de Oriente in the Dominican Winter League.

- In 2014, completed a 50-game suspension for violating the Minor League Drug Prevention and Treatment Program.
- Played 14 games for the Tigres de Aragua in the Venezuelan Winter League.
- Split the 2013 season between Class-A High Desert, Double-A Jackson and Triple-A Tacoma, batting .295 (125-for-424) with 18 HR...ranked 3rd among Mariners minor leaguers with 85 RBI.
- Named to the California League midseason All-Star Team.
- Played for the World team in the Futures Game in July at Citi Field.
- Limited to 66 games with Class-A Clinton in 2012...played 40 games for the Adelaide Bite in the Australian Baseball League.
- Missed the 2011 season with a back injury.
- Named the Mariners Minor League Offensive Player of the Year in 2010...was Most Valuable Player of the Arizona League...led the league with a .378 avg. and .459 OBP, ranked 2nd with a .541 SLG and tied for 4th with 15 2B...named to the Arizona League postseason All-Star Team.
- Moved from catcher to first base following a collision at home plate.
- Signed by the Mariners as a catcher on July 2, 2009...graduated from Dong San High School in Incheon. South Korea.

#### **CAREER HIGHS**

| HITS | RUNS | 3,2x-last 4/17/19 vs. BAL | HITTING STREAK | WALKS | 9G,8/9/18 - 8/22/18 | 4,9/12/19 at TEX | HOME RUNS | STRIKEOUTS | 2,2x-last 9/11/19 at TEX | 4,2x-last 9/22/19 vs. BOS | RBI | STOLEN BASES | 4,4x-last 9/11/19 at TEX | 1,6x-last 7/19/19 vs. CWS | 1,6x-last 7/19/1

#### **HOME RUN HIGHLIGHTS**

#### **GRAND SLAMS (2)**

9/7/18 vs. BAL (Ryan Meisinger); 6/9/18 at PHI (Luis Garcia)

MULTI-HR GAMES (2)

2 - 9/11/19 at TEX; 8/4/16 vs. OAK

WALK-OFF (2)

9/24/19 vs. NYY (Cory Gearrin); 9/10/18 vs. CLE (Brad Hand)

PINCH-HIT (1)

6/9/18 at PHI (Luis Garcia)



#### **CAREER BATTING**

YEAR	CLUB	AVG	G	AB	R	Н	2B	3B	HR	RBI	SH	SF	НВ	BB-I	SO	SB	CS	GDP	OBP	SLG
2010	AZL Mariners	.378	39	135	23	51	15	2	1	23	0	2	1	21-0	30	10	1	3	.459	.541
	High Desert	.302	11	43	7	13	1	1	1	7	0	1	0	6-0	9	0	0	3	.380	.442
2011									I	njured	–Did	Not P	lay							
2012	Clinton	.298	66	242	43	72	14	1	8	43	1	0	12	39-5	55	0	2	7	.420	.463
2013	High Desert	.337	48	181	34	61	24	3	7	40	0	1	2	27-1	33	0	1	5	.427	.619
	Jackson	.268	61	198	21	53	10	3	9	39	0	2	4	32-2	28	2	2	5	.377	.485
	Tacoma	.244	13	45	9	11	2	0	2	6	1	0	2	4-0	7	0	0	2	.333	.422
2014	Tacoma	.283	70	237	41	67	7	2	5	30	3	2	3	36-0	42	2	2	10	.381	.392
	Jackson	.273	4	11	3	3	1	0	1	5	0	0	0	4-2	2	0	0	0	.467	.636
2015	AZL Mariners	.250	5	12	1	3	1	0	0	2	0	0	0	1-0	2	0	0	0	.308	.333
	Tacoma	.298	18	57	8	17	4	0	1	16	0	0	0	10-1	14	0	1	2	.403	.421
2016	Los Angeles-AL	.170	54	112	9	19	4	0	5	12	0	1	0	16-1	27	2	4	2	.271	.339
	Salt Lake	.346	53	188	31	65	17	1	5	31	1	5	2	31-1	34	4	3	4	.434	.527
2017	Scranton/W-B	.288	87	288	42	83	25	1	15	69	0	7	4	39-3	86	3	1	2	.373	.538
	New York-AL	.267	6	15	2	4	1	0	2	5	0	1	0	2-0	5	0	0	1	.333	.733
2018	Milwaukee	.233	12	30	4	7	2	0	2	5	0	0	0	2-1	14	0	0	1	.281	.500
	Colorado Springs	.302	40	129	17	39	9	0	5	23	0	2	0	32-0	31	1	0	2	.436	.488
	Durham	.270	22	74	9	20	4	0	2	14	0	1	0	11-0	18	0	0	4	.360	.405
	Tampa Bay	.269	49	160	21	43	12	1	8	27	0	2	3	24-0	41	2	0	0	.370	.506
2019	Tampa Bay	.261	127	410	54	107	20	2	19	63	0	7	6	64-2	108	2	3	7	.363	.459
2020	Tampa Bay	.230	42	122	16	28	13	0	3	16	0	3	0	20-2	36	0	0	1	.331	.410
Minor	League Totals	.303	537	1840	289	558	134	14	62	348	6	23	30	293-15	391	22	13	49	.403	.492
Rays T	otals	.257	218	692	91	178	45	3	30	106	0	12	9	108-4	185	4	3	8	.359	.461
Major	League Totals	.245	290	849	106	208	52	3	39	128	0	14	9	128-6	231	6	7	12	.345	.451

<sup>1:</sup> Signed by the Seattle Mariners as a free agent, July 2, 2009...signed by Jamey Storvick and Pat Kelly. 2: Signed by the Baltimore Orioles as a free agent, November 24, 2015. 3: Selected by the Los Angeles Angels from Baltimore in the major league phase of the Rule 5 Draft, December 10, 2015. 4: Signed by the New York Yankees as a free agent, January 16, 2017. 5: Signed by the Milwaukee Brewers as a free agent, January 16, 2018.

#### **CAREER FIELDING**

YEAR	POSITION	PCT	•	PO		-	TC	DP
YEAR	PUSITION	PCI	U	PU	A		IL.	יוע
2016	First Base	.993	27	127	11	1	139	15
	Left Field	1.000	20	26	0	0	26	0
2017	First Base	.973	6	35	1	1	37	3
2018	First Base	1.000	3	13	2	0	15	5
	Left Field	-	1	0	0	0	0	0
2019	First Base	.992	103	749	36	6	791	66
2020	First Base	.989	38	255	11	3	269	25
Totals	First Base	.991	177	1178	61	11	1250	114
	Left Field	1 000	21	26	0	0	26	0

#### POSTSEASON BATTING

YEAR	SERIES	CLUB	AVG	G	AB	R	Н	2B	3B	HR	RBI	SH	SF	НВ	BB-I	SO	SB	CS	GDP	OBP	SLG
2019	ALWC	TB vs. OAK	.000	1	1	0	0	0	0	0	0	0	0	0	0-0	0	0	0	0	.000	.000
	ALDS	TB vs. HOU	.200	5	15	2	3	0	0	1	1	0	0	1	7-0	10	0	0	0	.455	.400
2020	ALWC	TB vs. TOR	.000	2	3	0	0	0	0	0	0	0	0	0	0-0	1	0	0	1	.000	.000
	ALDS	TB vs. NYY	.267	5	15	2	4	1	0	1	3	0	0	0	3-1	0	0	0	0	.421	.533
	ALCS	TB vs. HOU	.385	5	13	3	5	0	0	1	1	0	0	0	4-0	6	0	0	0	.529	.615
	WS	TB vs. LAD	.111	6	9	3	1	0	0	0	0	0	0	0	3-0	4	0	0	0	.333	.111
Postse	ason Tota	ls	.232	24	56	10	13	1	0	3	5	0	0	1	17-1	21	0	0	1	.419	.411

			2020					CAREER		
	AVG	AB	Н	HR	RBI	AVG	AB	Н	HR	RBI
vs. Left	.118	17	2	1	2	.176	125	22	4	11
vs. Right	.248	105	26	2	14	.257	724	186	35	117



<sup>6:</sup> Acquired by the Tampa Bay Rays from Milwaukee in exchange for INF Brad Miller and cash considerations, June 10, 2018.

# YANDY **DÍAZ**

Yandy Díaz Fernández (YAHN-dee)



BATS <b>RIGHT</b>	THROWS RIGHT	HEIGHT <b>6'2"</b>	WEIGHT <b>240</b>
OPENING DAY AGE <b>29</b>		MAJOR LEAGUE SERVICE	2 years, 122 days
BORN 8/8/91 in Sagua la	Grande, Cuba	RESIDES Miami, FL	
CONTRACT STATUS Signed	l through 2021	SIGNING SCOUT Ramón I	Peña (Indians)

ACQUIRED From the Cleveland Indians along with RH Cole Sulser in a three-team trade with the Seattle Mariners in exchange for 1B Jake Bauers and cash considerations, 12/13/18

#### X-RAY REPORT

- Yandy was twice caught and arrested while attempting to defect from Cuba, each time jailed for 21 days...on the third attempt, he and friend Leandro Linares waited in tall grass until their motorized raft arrived...they set out at around 2 a.m. and arrived in the Dominican Republic at about 2 p.m. the next day...Yandy reports to have seen sharks swimming alongside the raft.
- Yandy hasn't seen his family in Cuba since he defected...he calls his mother, Elsa Maria Fernández, who still lives there, almost every day and says she influenced him to play baseball.
- His father, Jorge, played with inaugural Rays pitcher Rolando Arrojo for Villa Clara in the Cuban National Series and eventually defected to play a brief stint in the minor leagues...Yandy would later play for Villa Clara as well.
- Four days before homering twice in front of 54,005 fans at the 2019 AL Wild Card Game, Yandy was playing in his first action since fracturing his foot two months earlier...it was in front of an empty stadium in an Instructional League scrimmage...Rays senior advisor Mitch Lukevics was at both games and told the Tampa Bay Times, "Just amazing. You could not find two more opposite settings"...when asked by MLB. com about the stress of playing in front of such a large crowd, he responded, "There were people with guns when I played in Cuba."
- He is a gym rat whose muscles have been featured in Men's Journal...he began weightlifting when he was 12 years old.
- Per the Tampa Bay Times, teammate Joey
  Wendle once saw Yandy swing a bat that had
  pennies taped around the barrel and "still crush
  balls as far as I could hit with a regular bat."

#### **2020 SEASON**

- Appeared in 34 games and made 30 starts (22-3B, 6-DH, 2-1B) before suffering a right hamstring strain on Aug 31, ending his regular season... returned in time for the start of the postseason.
- At the time of his injury, ranked 2nd in the AL with a .428 OBP and 3rd with 23 BB...according to StatCast, his 18 opposite-field hits through Aug 31 tied for most in the majors.
- Hit .355/.444/.452 (33-for-93) with 3 2B, 2 HR and 11 RBI in August...min. 75 PA, led the AL in on-base pct. and ranked 2nd in avg....this came on the heels of a 2-for-21 start through 7 games.
- Made 7 starts batting leadoff and reached base safely leading off the 1st inning five times.
- Hit .325/.460/.425 (13-for-40) with 2 outs.
- Walked in each of his first 7 games, the longest streak of his career and the longest streak to start a season in club history, passing Gabe Gross (5) in 2009...was the first player in the majors to start a season in this fashion since CIN Jonny Gomes (8) and ATL Jason Heyward (8) in 2011.
- Reached base safely in his first 22 games, the 2nd-longest streak to start a season in franchise history behind Rocco Baldelli (24) in 2003...hit .301 (22-for-73) with 17 BB during the streak.
- Went 16 games (15 starts) before his first RBI, the longest stretch by a Ray to start the season since Logan Morrison (28) in 2016.
- Both homers came in back-to-back games from Aug 20-21 at NYY, vs. TOR...hit 2 HR in a stretch of 3 AB after going 110 AB without one.
- Made his third Opening Day roster...started at first base after Opening Day starts at third base in 2017 (with CLE) and 2019 (with TB).



- On Aug 24 vs. TOR, snapped a streak of reaching base in a club-record-tying 10 straight plate appearances...matched Ji-Man Choi's streak from Sep 11-12, 2019 at TEX...recorded 6 hits, including 2 HR, and 4 BB over that span.
- On Aug 28 at MIA, hit a go-ahead, RBI single off Brad Boxberger in the 8th inning, the latest in a game he ever delivered a go-ahead hit...the next night, delivered a go-ahead, RBI single in the 6th.
- POSTSEASON: Hit .194/.383/.250 (7-for-36) in 13 games (11 starts), with more walks (11) than strikeouts (10)...his only RBI was a 3rd-inning triple off Clayton Kershaw in Game 5 vs. LAD, the first World Series triple in Rays history.
- In Game 1 of the World Series at LAD, became the seventh first baseman in World Series history to start at leadoff, first since LAD David Freese in 2018 and PHI Pete Rose in 1980.

#### CAREER HIGHLIGHTS

- In 2019, limited to 79 games due to three stints on the injured list, the third of which cost him over two months...hit 14 HR in 347 PA for the Rays, compared to 1 HR in 299 PA over two seasons with the Indians...became the 11th Cubanborn player in franchise history.
- Sustained a left foot contusion on July 22 vs.
   BOS, when he fouled a ball off his foot with the Rays trailing 9-4 in the 9th inning...did not return until the final game of the regular season.
- While progressing back from his left foot injury, felt an increase of pain while taking ground balls prior to the game on Aug 7...CT scan results revealed an uncommon hairline fracture of the navicular bone in his left foot.
- Sidelined from May 20-June 1 with a left hand contusion and from June 17-26 with right hamstring discomfort.
- Hit .500 (8-for-16) with 12B, 2 HR and 3 BB leading off a game and .337 (28-for-83) with 5 HR and 10 RBI out of the leadoff spot in the order.
- On March 29 vs. HOU, hit his first home run as a Ray, a solo shot in the 6th inning off Gerrit Cole...since StatCast was introduced in 2015, his homer tied for the club's lowest by launch angle (17°), joining Brad Miller on June 17, 2016 vs. SF.
- On April 7 at SF, homered off Drew Pomeranz for the first leadoff homer of his career.
- On May 11 vs. NYY, hit a solo homer off CC Sabathia in the 3rd inning and a 3-run shot off Nestor Cortes Jr. in the 8th for the first multi-HR game of his career...his 4 RBI were a career high.

He sees the ball really well. He hits the ball extremely hard consistently. And he swings at strikes. And, I mean, he's The Hulk.

BENCH COACH MATT QUATRARO

- On July 2 vs. BAL, pinch-ran and scored in the 6th inning and walked and scored in the 7th...
   became the second player in franchise history to score multiple runs without an official at-bat, joining Geoff Blum on Aug 29, 2004 at OAK.
- On July 18 at NYY (G1), was the second of backto-back homers with Austin Meadows to lead off the 1st inning...it was the second time in club history Rays hitters hit back-to-back homers to lead off a game, following June 15, 1998 vs. TOR (Quinton McCracken, Wade Boggs).
- POSTSEASON: Started at first base in the AL Wild Card Game at OAK and started the first 3 games of the ALDS against the Astros, one as the designated hitter and two at third base...was replaced in the 3rd inning of Game 3.
- Hit leadoff in the Wild Card Game and homered in the 1st and 3rd innings, becoming the fifth Ray with a multi-HR game in the postseason and the first to do it in a "winner take all" game.
- Was the 10th player in postseason history with a multi-HR effort in a "winner take all" game but only the second out of the leadoff spot, joining BOS Johnny Damon in Game 7 of the 2004 ALCS...became the first leadoff hitter to homer in each of his first 2 AB of a postseason.
- According to Stats LLC, was the first position player to homer in the postseason after not having any hits after July in the regular season.
- In 2018, appeared in 39 games and made 26 starts (15-DH, 6-1B, 5-3B) over two stints with the Indians...was on the active roster from June 20-23 and Aug 12 through season's end.
- In his season debut on July 20 at TEX, went 4-for-6 with 2 RBI in an 11-inning win...was the first Indians player with 4 hits in his season debut since David Dellucci in 2009.
- On Sep 4 vs. KC, hit his first career home run, a solo shot off Jake Newberry...came in his 244th career plate appearance, snapping the Indians longest homerless drought to begin a major league career since John McDonald in 2002.
- Finished the season as the International League leader with a .409 OBP...ranked 2nd with 70 BB



- and 6th with a .293 avg. ...at the time of his last recall, was leading the IL in walks and was tied for 6th with 24 2B.
- POSTSEASON: Was the starting designated hitter in Game 3 of the ALDS vs. HOU and doubled in the 2nd inning off Dallas Keuchel.
- In 2017, was on the Indians roster for three stints: Opening Day-April 20, May 8-15 and Aug 22 through season's end...was the first Cubanborn Indians player since Danys Báez in 2003.
- Was the Indians Opening Day third baseman in his major league debut...recorded his first career hit that night. a double off Yu Darvish.
- Was optioned to Triple-A Columbus after 15 games when Jason Kipnis returned from the injured list...named to the IL postseason All-Star Team...at the time of his third recall, was leading the IL in avg. (.350) and on-base pct. (.454).
- Hit .458 (22-for-48) with 2 HR and 15 RBI in spring training to make the Opening Day roster.
- Played 11 games for the Leones del Caracas in the Venezuelan Winter League but was shut down on Nov 26 with abdominal soreness.
- In 2016, earned a May 12 promotion from Double-A Akron to Columbus and was named IL Rookie of the Year...led the league with a .399 OBP and ranked 2nd with a .325 avg.
- Between the two levels, hit .318/.408/.446 (141for-444) with 9 HR and 58 RBL..ranked 3rd among Indians minor leaguers in avg.
- Played for the World team in the Futures Game in July at Petco Park.
- Recorded a 28-game hitting streak from July 6-Aug 10, the IL's longest since 2007.
- Named to the Indians Organizational All-Star Team by MLB.com.
- Played 40 games for the Leones del Caracas in the Venezuelan Winter League...hit .371 (56-for-151) with 2 HR and 18 RBI.
- Ranked by Baseball America as the No. 11 prospect in the Indians system following the season...
  the publication also tabbed him as having the
  Best Strike-Zone Judgment in the organization...
  named to its Triple-A All-Star Team.
- In 2015, named to the Eastern League midseason and postseason All-Star teams...led the league with 78 BB and a .412 OBP and ranked 3rd with 150 hits and a .315 avg.
- Was promoted to Columbus near the end of the regular season and helped them win the Governors' Cup.

- Between the two levels, his 153 hits were the most by an Indians minor leaguer since Jason Kipnis (159) in 2010.
- Named to the Indians Organizational All-Star Team by MLB.com.
- Played 18 games for the Scottsdale Scorpions in the Arizona Fall League.
- Ranked by Baseball America as the No. 15 prospect in the Indians system following the season.
- In 2014, played with Class-A Carolina in his first professional season...ranked by Baseball America as the Best Defensive Third Baseman in the Carolina League in its Best Tools survey.

#### AMATEUR CAREER

**CAREER HIGHS** 

- Played three seasons for Villa Clara in the Cuban National Series...defected from Cuba to the Dominican Republic and trained for scouts there before signing with the Indians.
- His father, Jorge, played in the Rangers minor league system in 2000.

HITS	RUNS
4, 3x-last 6/19/19 at BOS	4, 8/24/17 vs. BOS
HITTING STREAK	WALKS
11G, 9/24/18 - 4/5/19	2, 18x-last 8/23/20 vs. TOR
HOME RUNS	STRIKEOUTS
2, 5/11/19 vs. NYY	3, 4x-last 7/5/19 vs. NYY
RBI	STOLEN BASES
4, 5/11/19 vs. NYY	1, 4x-last 7/1/19 vs. BAL
HOME RUN HIGH	HLIGHTS

MULTI-HR GAMES (1)
2 - 5/11/19 vs. NYY
LEADOFF (2)

4/27/19 at BOS (David Price); 4/7/19 at SF (Drew Pomeranz)



#### **CAREER BATTING**

YEAR	CLUB	AVG	G	AB	R	Н	2B	3B	HR	RBI	SH	SF	НВ	BB-I	SO	SB	CS	GDP	OBP	SLG
2008	Villa Clara (Cuba)	.500	5	4	1	2	0	0	0	1	1	0	0	2-0	1	0	0	0	.667	.500
2009	Villa Clara (Cuba)	.292	67	168	28	49	5	1	1	18	9	0	3	33-0	26	3	3	8	.417	.351
2010	Villa Clara (Cuba)	.254	59	142	32	36	5	0	2	22	4	1	5	30-0	27	7	2	5	.399	.331
2014	Carolina	.286	76	283	42	81	7	5	2	37	2	1	3	49-1	35	3	3	4	.396	.367
2015	Akron	.315	132	476	61	150	13	5	7	55	3	4	3	78-0	65	8	7	15	.412	.408
	Columbus	.158	4	19	1	3	2	0	0	1	0	0	0	0-0	5	0	0	0	.158	.263
2016	Akron	.286	26	84	13	24	0	1	2	14	0	1	1	24-0	16	6	2	0	.445	.381
	Columbus	.325	95	360	53	117	22	3	7	44	2	6	1	47-1	70	5	1	7	.399	.461
2017	Cleveland	.263	49	156	25	41	8	1	0	13	0	1	1	21-0	35	2	0	5	.352	.327
	Columbus	.350	85	309	56	108	17	1	5	33	2	2	1	60-1	56	1	2	11	.454	.460
2018	Columbus	.293	98	348	53	102	24	0	3	40	1	5	2	70-3	75	2	3	8	.409	.388
	Cleveland	.312	39	109	15	34	5	2	1	15	0	0	0	11-1	19	0	0	6	.375	.422
2019	Tampa Bay	.267	79	307	53	82	20	1	14	38	0	4	1	35-1	61	2	2	9	.340	.476
2020	Tampa Bay	.307	34	114	16	35	3	0	2	11	0	0	1	23-1	17	0	0	6	.428	.386
Minor	League Totals	.311	516	1879	279	585	85	15	26	224	10	19	11	328-6	322	25	18	45	.413	.414
Rays T	otals	.278	113	421	69	117	23	1	16	49	0	4	2	58-2	78	2	2	15	.365	.451
Major	League Totals	.280	201	686	109	192	36	4	17	77	0	5	3	90-3	132	4	2	26	.364	.418
Cubar	National Series	.277	131	314	61	87	10	1	3	41	14	1	8	65-0	54	10	5	10	.412	.344

<sup>1:</sup> Signed by the Cleveland Indians as a free agent, September 20, 2013...signed by Ramón Peña. 2: Acquired by the Tampa Bay Rays along with RH Cole Sulser from Cleveland as part of a three-team trade, December 13, 2018. Tampa Bay sent 1B Jake Bauers to Cleveland and cash considerations to the Seattle. Cleveland sent DH Edwin Encarnación and a Competitive Balance Round B draft selection to Seattle. Seattle sent 1B Carlos Santana and cash considerations to Cleveland.

#### **CAREER FIELDING**

YEAR	POSITION	PCT	G	PO	Α	E	TC	DP
2017	Third Base	.972	40	19	50	2	71	8
	Left Field	.667	3	2	0	1	3	0
2018	First Base	1.000	9	51	7	0	58	1
	Third Base	.909	9	0	10	1	11	1
2019	Third Base	.962	50	21	79	4	104	7
	First Base	.993	22	136	5	1	142	17
2020	Third Base	.981	25	12	41	1	54	4
	First Base	1.000	2	9	0	0	9	0
Totals	Third Base	.967	124	52	180	8	240	20
	First Base	.995	33	196	12	1	209	18
	Left Field	667	2	2	0	1	2	0

#### **POSTSEASON BATTING**

YEAR	SERIES	CLUB	AVG	G	AB	R	Н	2B	3B	HR	RBI	SH	SF	НВ	BB-I	SO	SB	CS	GDP	OBP	SLG
2018	ALDS	CLE vs. HOU	.333	1	3	0	1	1	0	0	0	0	0	0	0-0	1	0	0	0	.333	.667
2019	ALWC	TB vs. OAK	.750	1	4	2	3	0	0	2	2	0	0	0	0-0	0	0	0	0	.750	2.250
	ALDS	TB vs. HOU	.000	3	9	0	0	0	0	0	0	0	0	0	0-0	4	0	0	0	.000	.000
2020	ALWC	TB vs. TOR	.000	1	2	1	0	0	0	0	0	0	0	0	2-0	1	0	0	0	.500	.000
	ALDS	TB vs. NYY	.111	3	9	0	1	0	0	0	0	0	0	0	4-0	2	0	0	0	.385	.111
	ALCS	TB vs. HOU	.154	4	13	1	2	0	0	0	0	0	0	0	3-0	4	0	0	0	.313	.154
	WS	TB vs. LAD	.333	5	12	1	4	0	1	0	1	0	0	0	2-0	3	0	0	0	.429	.500
Postse	eason Tota	ıls	.212	18	52	5	11	1	1	2	3	0	0	0	11-0	15	0	0	0	.349	.385

			2020					CAREER		
	AVG	AB	Н	HR	RBI	AVG	AB	Н	HR	RBI
vs. Left	.265	34	9	0	3	.290	238	69	7	30
vs. Right	.325	80	26	2	8	.275	448	123	10	47



# OLIVER DRAKE

#### **Oliver Gardner Drake**



SEASON-OPENING 60-DAY IL Right flexor tendon strain

#### X-RAY REPORT

- Oliver was enrolled in the United States Naval Academy studying quantitative economics for two years prior to being selected by the Orioles in the 2008 Amateur Draft...he was permitted to withdraw from the Academy to pursue baseball... had he returned as a junior, he would have been obligated to fulfill a five-year commitment of military service following graduation...was the second from the Naval Academy to make the majors, one month after Cardinals reliever Mitch Harris.
- While at the ballpark, Oliver can usually be found working out with headphones on... instead of music, however, he prefers to listen to some of his favorite podcasts.

#### 2020 SEASON

- Limited to 11 apps due to an Aug 9-Sep 14 stint on the injured list for right biceps tendinitis... pitched in six of the club's last 12 games after his reinstatement.
- Pitched to a 3.38 ERA (5.1-IP, 2-ER) in 5 apps before the injury and a 7.94 ERA (5.2-IP, 5-ER) in 6 apps after returning...yielded a 2-run homer in his first outing off the injured list and a second 2-run homer in his fourth app after his return.
- Made his third Opening Day roster, following 2017 with (BAL) and 2018 (with MIL).
- Recorded 2 saves on the season-opening 5-game homestand, the first of a major league record 12 Rays pitchers with one in the shortened season.
- On Sep 16 vs. WAS, made his first app since Aug 8 vs. NYY (G1) and allowed a 2-run homer to Asdrúbal Cabrera in the 6th inning.
- On Sep 23 at NYM, entered with an 8-2 lead in the 9th inning but allowed a RBI groundout and

- 2-out, 2-run homer to Todd Frazier before being replaced by Nick Anderson, who got a strikeout for the last out in the AL East clincher.
- POSTSEASON: His only app was a scoreless 8th inning in Game 1 of the ALDS vs. NYY...replaced on the roster by Trevor Richards prior to Game 4 due to a right flexor tendon strain.

#### **CAREER HIGHLIGHTS**

- Since joining the Rays, has held lefties to a .156 avg. (19-for-122) with 2 HR, while righties have hit .211 (24-for-114) with 9 HR.
- In 2019, selected from Triple-A Durham on May 26 and remained in the Rays bullpen through the end of the season...his 51 apps over that stretch were one shy of Colin Poche for the team lead...recorded a career-high 5 wins and 70 SO and tied his career high with 56 IP.
- His .181 opp avg. ranked 6th among AL relievers...limited lefties to a .147 avg. (15-for-102)...
  min. 100 AB, it was the 3rd-lowest mark in
  the AL behind CLE Tyler Clippard (.123) and
  BOS Brandon Workman (.132).
- Went 5-1 with a 2.27 ERA (31.2-IP, 8-ER) in 26 apps beginning on July 28...ten of his last 11 apps were scoreless, with opponents batting .049 (2-for-41) with 20 SO against him over that span.
- Allowed a career-high 9 HR, including eight to right-handed batters...yielded 6 HR in his last 27 apps, compared to 3 HR in his first 23 apps.
- On June 19 at NYY, entered with 2-on, 1-out in the 7th inning and allowed five of his 6 BF to reach base...yielded a grand slam to Gleyber Torres. the second allowed in his career.
- On Aug 12 at SD, pitched two scoreless innings and hit a RBI single in the 8th, the first hit and



first RBI of his career (second at-bat)...became the first Rays pitcher with a hit or RBI since Nathan Eovaldi's RBI infield single on July 8, 2018 at NYM...marked the sixth time a Rays reliever recorded a hit, following Vidal Nuño on July 3, 2018 at MIA, Wade Davis on June 9, 2012 at MIA, Jason Hammel on June 18, 2007 at ARI, Julio Santana on July 9, 1999 at FLA and Rick White on June 28, 1998 at PHI.

- POSTSEASON: Made 2 apps in the ALDS against the Astros...in Game 1 at HOU, yielded 2 runs in the 7th inning after retiring his first 2 BF...allowed a walk, steal, RBI double and RBI ground-rule double...in Game 3 vs. HOU, pitched a perfect 7th inning and a scoreless 8th.
- In 2018, pitched in the majors for the Brewers, Indians, Angels, Blue Jays and Twins, becoming the first player in major league history to pitch for five different teams in one season.
- Went 1-1 with a 5.29 ERA (47.2-IP, 28-ER) in 44 apps between the five teams.
- In the offseason, was on the 40-man roster for the Twins, Rays (twice) and Blue Jays...remained with the Rays following a Jan 4 trade...designated for assignment on Jan 18 and outrighted to the minor leagues on Jan 24.
- In 2017, went 3-5 with a 4.66 ERA (56-IP, 29-ER) in 64 apps between the Orioles and Brewers in his first full major league season...acquired by the Brewers on April 13.
- Stranded 83.9 pct. (26 of 31) of inherited runners between the two clubs.
- Recorded his first career save on June 15 at STL, pitching a perfect 9th inning in the 6-4 win.
- In 2016, was with the Orioles for two stints: June 21-30 and Aug 28 through season's end.
- Recorded his first career win on Sep 23 vs. ARI.
- Ranked 5th among Orioles minor leaguers with 10 saves.
- In 2015, made 13 apps over four stints with the Orioles, his first career major league action.
- On May 23 at MIA, made his major league debut and did not allow a run in 3 IP, including strikeouts of Christian Yelich and Giancarlo Stanton.
- Named the Orioles Co-Minor League Pitcher of the Year...led Orioles minor leaguers with 23 saves to rank 2nd in the International League.
- Named to the IL midseason and postseason All-Star teams and to the Orioles Organizational All-Star Team by MLB.com.
- Ranked by Baseball America as the No. 21 prospect in the Orioles system following the season.

- Spent the entire 2014 season with Double-A
  Bowie for a third straight year...named to the
  Eastern League midseason and postseason AllStar teams...led the league with 31 saves and tied
  for 2nd with 50 apps.
- Made 13 apps for the Aguilas Cibaenas in the Dominican Winter League.
- Ranked by Baseball America as the Best Reliever in the Eastern League in its Best Tools survey.
- Began the 2013 season in extended spring training and made only 19 apps with Bowie following right shoulder surgery...was used exclusively as a reliever for the first time since 2008.
- Began the 2012 season on the injured list and was limited to 3 starts due to a right shoulder injury...had surgery in August to clean up the labrum and shrink a capsule in his shoulder.
- In 2011, went 11-8 with a 3.32 ERA (162.2-IP, 60-ER) in 27 apps (25 starts) between Class-A Frederick, Bowie and Norfolk.
- Ranked 2nd among Orioles minor leaguers with 129 SO, 3rd in ERA and tied for 3rd in wins.
- Ranked by Baseball America as the No. 26 prospect in the Orioles system following the season...
  the publication also tabbed him as having the
  Best Control in the organization.
- In 2010, made 24 apps (21 starts) for Frederick and yielded 19 HR, most in the Carolina League.
- Went 1-3 in 6 starts for the Scottsdale Scorpions in the Arizona Fall League.
- In 2009, pitched for Class-A Delmarva...went 1-0 with a 0.82 ERA (22-IP, 2-ER) in 12 apps between two levels in 2008.

#### CAREER HIGHS

# LONGEST OUTING RUNS ALLOWED 3.0, 5/23/15 at MIA 6, 2x-last 5/25/18 vs. HOU STRIKEOUTS HITS ALLOWED 4, 6x-last 9/27/19 at TOR 6, 4/16/18 vs. CIN WALKS WIN STREAK 3, 2x-last 4/10/18 at STL 3G, 2x-last 8/9/19 - 8/30/19 HR ALLOWED LOSS STREAK 2, 6/17/17 vs. SD 3G, 7/18/17 - 9/21/17



#### **CAREER PITCHING**

YEAR	CLUB	W	L	ERA	G	GS	CG	SHO	SV	IP	Н	R	ER	HR	НВ	BB-I	SO	WP	BK
2008	Bluefield	1	0	0.77	7	0	0	0	0	11.2	7	2	1	1	0	2-0	11	0	0
	Aberdeen	0	0	0.87	5	0	0	0	1	10.1	9	3	1	0	1	1-0	13	2	0
2009	Delmarva	8	9	4.34	25	24	0	0	0	130.2	138	72	63	6	4	42-1	104	9	1
2010	Frederick	6	6	4.36	24	21	0	0	0	128.0	135	70	62	19	6	37-0	100	5	0
2011	Frederick	8	3	2.14	14	13	2	1	0	96.2	78	27	23	1	4	18-1	80	6	0
	Bowie	3	5	5.20	12	12	2	0	0	64.0	77	39	37	8	4	24-0	47	3	0
	Norfolk	0	0	0.00	1	0	0	0	0	2.0	1	0	0	0	0	1-0	2	0	0
2012	Bowie	1	1	1.50	3	3	0	0	0	18.0	8	4	3	1	1	4-0	15	0	0
2013	Bowie	3	0	1.74	19	0	0	0	8	31.0	19	8	6	1	1	13-0	38	1	0
2014	Bowie	2	4	3.08	50	0	0	0	31	52.2	41	19	18	2	0	17-0	71	4	0
2015	Norfolk	1	2	0.82	42	0	0	0	23	44.0	23	4	4	1	0	16-0	66	2	0
	Baltimore	0	0	2.87	13	0	0	0	0	15.2	16	7	5	1	0	9-0	17	3	0
2016	Norfolk	1	4	2.72	47	1	0	0	10	56.1	44	20	17	5	1	25-0	79	2	0
	Baltimore	1	0	4.00	14	0	0	0	0	18.0	11	11	8	2	0	7-0	21	1	0
2017	Baltimore	0	0	8.10	3	0	0	0	0	3.1	6	3	3	0	0	3-0	3	1	0
	Milwaukee	3	5	4.44	61	0	0	0	1	52.2	57	28	26	6	0	22-2	59	2	1
2018	Milwaukee	1	0	6.39	11	0	0	0	0	12.2	14	9	9	0	0	8-1	15	2	0
	Cleveland	0	0	12.46	4	0	0	0	0	4.1	7	6	6	0	1	1-0	4	0	0
	Los Angeles-AL	0	1	5.19	8	0	0	0	0	8.2	15	5	5	2	0	1-0	8	0	0
	Salt Lake	0	0	1.17	6	0	0	0	0	7.2	3	1	1	0	1	1-0	8	1	0
	Toronto	0	0	16.20	2	0	0	0	0	1.2	4	3	3	0	0	0-0	2	1	0
	Minnesota	0	0	2.21	19	0	0	0	0	20.1	12	6	5	2	0	7-0	22	2	0
2019	Durham	1	2	4.94	19	2	0	0	6	23.2	20	13	13	2	1	7-0	40	0	0
	Tampa Bay	5	2	3.21	50	0	0	0	2	56.0	36	20	20	9	1	19-1	70	1	0
2020	Tampa Bay	0	2	5.73	11	0	0	0	2	11.0	7	8	7	2	0	6-1	7	1	0
Minor	League Totals	35	36	3.31	274	76	4	1	79	676.2	603	282	249	47	24	208-2	674	35	1
Rays 1	otals	5	4	3.63	61	0	0	0	4	67.0	43	28	27	11	1	25-2	77	2	0
Major	League Totals	10	10	4.27	196	0	0	0	5	204.1	185	106	97	24	2	83-5	228	14	1

<sup>1:</sup> Selected by the Baltimore Orioles in the 43rd round of the 2008 Amateur Draft...signed by Dean Albany. 2: Acquired by the Milwaukee Brewers from Baltimore in exchange for cash considerations, April 13, 2017. 3: Acquired by the Cleveland Indians from Milwaukee in exchange for cash considerations, May 5, 2018. 4: Claimed by the Los Angeles Angels off waivers from Cleveland, May 31, 2018. 5: Claimed by the Toronto Blue Jays off waivers from Los Angeles, July 26, 2018. 6: Claimed by the Minnesota Twins off waivers from Toronto, August 3, 2018. 7: Claimed by the Tampa Bay Rays off waivers from Minnesota, November 1, 2018. 8: Claimed by the Toronto Blue Jays off waivers from Tampa Bay, November 26, 2018. 9: Acquired by the Tampa Bay Rays from Toronto in exchange for cash considerations, January 4, 2019.

#### **CAREER FIELDING**

YEAR	POSITION	PCT	G	PO	Α	E	TC	DP
2015	Pitcher	1.000	13	1	3	0	4	0
2016	Pitcher	1.000	14	2	3	0	5	0
2017	Pitcher	1.000	64	10	5	0	15	0
2018	Pitcher	1.000	44	6	5	0	11	0
2019	Pitcher	1.000	50	6	2	0	8	0
2020	Pitcher	1.000	11	2	1	0	3	0
Totals		1.000	196	27	19	0	46	0




#### **POSTSEASON PITCHING**

YEAR	SERIES	CLUB	W	L	ERA	G	GS	CG	SHO	SV	IP	Н	R	ER	HR	НВ	BB-I	SO	WP	BK
2019	ALDS	TB vs. HOU	0	0	6.00	2	0	0	0	0	3.0	3	2	2	0	0	1-0	4	0	0
2020	ALDS	TB vs. NYY	0	0	0.00	1	0	0	0	0	1.0	1	0	0	0	0	0-0	1	0	0
Postse	eason Tota	ıls	0	0	4.50	3	0	0	0	0	4.0	4	2	2	0	0	1-0	5	0	

#### **CAREER BATTING**

YEAR	CLUB	AVG	AB	R	Н	2B	3B	HR	RBI	SH	SF	НВ	BB-I	SO.	SB	CS	GDP	OBP	SLG
2016	Baltimore	.000	1	0	0	0	0	0	0	0	0	0	0-0	1	0	0	0	.000	.000
2019	Tampa Bay	1.000	1	0	1	0	0	0	1	0	0	0	0-0	0	0	0	0	1.000	1.000
Major	League Totals	.500	2	0	1	0	0	0	1	0	0	0	0-0	1	0	0	0	.500	.500

		2020				CAREER		
	AVG	AB	Н	HR	AVG	AB	н	HR
vs. Left	.200	20	4	1	.229	407	93	8
vs. Right	.176	17	3	1	.249	369	92	16



# PETE FAIRBANKS

#### **Peter Anderson Fairbanks**

BATS **RIGHT** THROWS **RIGHT** HEIGHT 6'6" WEIGHT 230

OPENING DAY AGE 27

MAJOR LEAGUE SERVICE 1 year, 57 days

. Entire Britished Er

BORN 12/16/93 in Milwaukee, WI RESIDES St. Louis, MO

ACQUIRED From the Texas Rangers in exchange for INF Nick Solak, 7/13/19

#### X-RAY REPORT

Pete's intensity was on display during last year's
postseason, as a national audience bore witness
to his signature unblinking focus...he earned the
nickname "Psycho Pete" for destroying a new
pair of Oakley sunglasses during drills while
rehabbing as a Rangers minor leaguer.

CONTRACT STATUS Signed through 2021

- He was among the more enthusiastic members of "The Stable" last season, a nickname for the Rays bullpen inadvertently coined by Manager Kevin Cash...he and a few others were seen around Globe Life Park sporting Stetson hats and Lucchese boots during the World Series.
- Pete studied mechanical engineering at Mizzou and scored 34 out of a possible 36 points on his ACT...had baseball not worked out, he had hoped to work for Boeing designing military aircraft.
- He and his wife, Lydia, have one child, Isak (1)...
  the two met in an acting class at Mizzou
  while student-athletes there...Lydia played
  volleyball for the Tigers.
- Pete gets his competitiveness from his mom...
   when she was younger, she received a technical
   foul for throwing a basketball at an opposing
   player...she claims it was meant to be handed
   back to the official, but Pete knows better.
- His father, Shane, played baseball at Mizzou
  and then for one season in the minor leagues in
  1983...both of his grandparents on his mom's side
  attended Mizzou and his two uncles and maternal grandfather all played football there.
- He played the bass trombone for seven years.

#### **2020 SEASON**

 Voted the club's Outstanding Rookie by the Tampa Bay Chapter of the BBWAA.  His 6 wins led the team, ahead of Tyler Glasnow (5) and Josh Fleming (5), and tied for most among major league relievers...marked the first time in club history a reliever led the team in wins...his 27 apps led the team and tied for 6th in the AL.

SIGNING SCOUT Dustin Smith (Rangers)

- Tied three others for the major league rookie lead in wins...tied for 2nd among rookies in apps, trailing SF Tyler Rogers (29)...his 35 SO ranked 4th among major league rookies.
- His 13.16 SO/9 IP ratio was tops for a rookie reliever in club history, ahead of Colin Poche (12.54) in 2019 and Kirby Yates (10.50) in 2014.

You don't see many guys with that high average (velocity) and the type of carry that he gets and have the ability to land a really, really quality breaking ball.

KEVIN CASH
| Sports Illustrated |

- Recorded a strikeout in each of his first 16 apps, the 2nd-longest streak for a reliever to start a season in franchise history, behind Matt Andriese (18) in 2018.
- From Aug 12 through season's end, went 4-2 with a 1.37 ERA (19.2-IP, 3-ER) in 20 apps (2 starts)...this included a streak of 12 apps without an earned run from Aug 12-Sep 6.
- Entered with the Rays tied or ahead in 26 of his 27 apps...the only exception was on July 31 at BAL, when he entered with a 1-run deficit.
- Was one of two Rays relievers on the active roster for the entire season to not record a save, along with Aaron Loup.



- Allowed 2 HR, coming in his first (Reese McGuire) and last (Andrew McCutchen) apps.
- Made his first Opening Day roster in his second major league season.
- On Aug 22 vs. TOR, pitched a scoreless 7th inning, tagging out Cavan Biggio attempting to score from second for the final out...began the frame with a pair of 3-1 groundouts before a Biggio single and stolen base...became the first pitcher in franchise history to record three putouts in one inning.
- On Sep 16 vs. WAS, made his first career start and pitched a scoreless 1st inning.
- POSTSEASON: Went 0-0 with a 3.65 ERA
   (12.1-IP, 5-ER) in 9 apps, and the Rays went 8-1 in games he pitched...tied Diego Castillo for the team lead with 3 saves.
- Became the fifth rookie since saves became an official stat (1969) to have three (or more) in the postseason...joined STL Trevor Rosenthal (4) in 2013, CWS Bobby Jenks (4) in 2005, STL Adam Wainwright (4) in 2005 and SEA Kaz Sasaki (3) in 2000.
- According to Stats LLC, was the first pitcher to have no saves all season and get one in his team's postseason opener since PIT Bob Walk in 1991.
- Became the second pitcher since saves became an official stat to have none during the regular season and then record his team's first two in the postseason, according to Stats LLC...joined OAK Vida Blue in 1972.
- Was on the mound when the Rays clinched the pennant in Game 7 of the ALCS vs. HOU, as Aledmys Díaz flew out to right...allowed a pair of inherited runners to score in the 8th inning but pitched around a 1-out single for a scoreless 9th, becoming the first rookie to save a Game 7 since TB David Price in the 2008 ALCS vs. BOS.

### **CAREER HIGHLIGHTS**

- In 2019, totaled two stints with the Rays and three stints in the majors...began the season in Class-A in the Rangers organization and reached the majors two months later.
- Acquired from the Rangers on July 13 and went 2-1 with a 5.11 ERA (12.1-IP, 7-ER) in 13 apps with the Rays after going 0-2 with a 9.31 ERA (9.2-IP, 10-ER) with Texas.
- Was on the Rays roster from Aug 16-17 and Sep 1 through season's end...his first 8 apps came with the Rangers from June 8-July 2.

- His avg. fastball velocity, according to FanGraphs, was 97.4 mph...his hardest-thrown pitch, according to StatCast, was 99.8 mph.
- Made his major league debut at Globe Life Park on June 9 vs. OAK, striking out the side in a perfect 5th inning and pitching around an error to face the minimum in the 6th inning.
- On Aug 16 vs. DET, made his Rays debut and yielded a run in the 8th inning, allowing a leadoff double and a 1-out RBI double.
- On Sep 10 at TEX, recorded his first career save, pitching the 11th inning against his former team.
- Began the season with Class-A Down East...
  his season debut marked his first professional
  outing since July 21, 2017...earned promotions
  to Double-A Frisco on May 9 and to Triple-A
  Nashville on May 29.
- Went 3-2 with a 4.53 ERA (43.2-IP, 22-ER) and 70 SO in 40 apps in the minors, including 1-2 with a 5.09 ERA (17.2-IP, 10-ER) with Durham.
- Ranked by Baseball America as the No. 22 prospect in the Rays system following the season.
- Missed the entire <u>2018</u> season recovering from a second Tommy John surgery... returned to pitch in the Instructional League.
- In 2017, was sidelined from June 15-24 and July 22 through season's end with a UCL strain... underwent Tommy John surgery on Aug 14.
- Began the 2016 season in the starting rotation for Class-A Hickory before a July 17-Aug 4 stint on the injured list for a right forearm strain... pitched out of the bullpen after his return.
- Ranked 6th among Rangers minor leaguers with 101.1 IP and 10th with 80 SO.
- In 2015, began his professional career with Short-A Spokane...went 1-0 with a 2.21 ERA (40.2-IP, 10-ER) in his final 8 apps, all starts.

#### AMATEUR CAREER

- Selected by the Rangers in the ninth round of the 2015 Amateur Draft out of the University of Missouri, where he pitched three seasons...went 4-5 with a 3.40 ERA (76.2-IP, 29-ER) as a junior.
- Required Tommy John surgery during his junior year at Webster Groves (Mo.) High School.
- Named first team All-Conference as an infielder as a high school senior, batting .393 with 6 HR and 21 RBI...was a second team All-Conference pitcher in 2009-10 and also earned the honor as an outfielder in those same seasons.



#### **CAREER HIGHS**

LONGEST OUTING	WALKS	RUNS ALLOWED	WIN STREAK
2.0, 6/9/19 vs. OAK	2, 3x-last 8/23/20 vs. TOR	5, 9/17/19 at LAD	3G, 8/8/20 - 8/28/20
STRIKEOUTS	HR ALLOWED	HITS ALLOWED	LOSS STREAK
3, 5x-last 7/28/20 vs. ATL	2, 6/29/19 at TB	3, 9/17/19 at LAD	2G, 2x-last 9/10/20 - 9/13/20

#### **CAREER PITCHING**

YEAR	CLUB	W	L	ERA	G	GS	CG	SHO	SV	IP	Н	R	ER	HR	НВ	BB-I	SO	WP	BK
2015	Spokane	1	2	3.14	13	11	0	0	0	57.1	52	23	20	3	6	22-0	47	10	1
2016	Hickory	4	5	4.88	24	16	0	0	2	101.1	112	61	55	9	10	31-0	80	10	3
2017	Down East	2	1	5.79	9	1	0	0	0	18.2	22	14	12	1	0	13-0	10	2	0
2018									lnj	ured–Did	Not Pi	tch							
2019	Down East	1	0	2.92	11	0	0	0	2	12.1	10	4	4	0	0	4-0	15	0	0
	Frisco	1	0	0.00	6	0	0	0	0	7.1	2	0	0	0	0	0-0	14	0	0
	Nashville	0	0	11.37	7	0	0	0	0	6.1	10	8	8	1	0	2-0	11	1	0
	Texas	0	2	9.35	8	0	0	0	0	8.2	8	10	9	4	0	7-0	15	1	0
	Durham	1	2	5.09	16	1	0	0	0	17.2	15	11	10	3	0	6-0	30	2	0
	Tampa Bay	2	1	5.11	13	0	0	0	2	12.1	17	10	7	1	0	3-0	13	1	0
2020	Tampa Bay	6	3	2.70	27	2	0	0	0	26.2	23	9	8	2	2	14-0	39	6	0
Minor	League Totals	10	10	4.44	86	29	0	0	4	221.0	223	121	109	17	16	78-0	207	25	4
Rays 1	otals	8	4	3.46	40	2	0	0	2	39.0	40	19	15	3	2	17-0	52	7	0
Major League Totals 8 6 4.53 48 2 0 0							2	47.2	48	29	24	7	2	24-0	67	8	0		

<sup>1:</sup> Selected by the Texas Rangers in the ninth round of the 2015 Amateur Draft...signed by Dustin Smith. 2: Acquired by the Tampa Bay Rays from Texas in exchange for INF Nick Solak, July 13, 2019.

# **CAREER FIELDING**

YEAR	POSITION	PCT	G	PO	A	E	TC	DP
2019	Pitcher	.667	21	2	0	1	3	0
2020	Pitcher	1.000	27	5	1	0	6	0
Totals		.889	48	7	1	1	9	0

#### POSTSEASON PITCHING

YEAR	SERIES	CLUB	W	L	ERA	G	GS	CG	SHO	SV	IP	Н	R	ER	HR	HB	BB-I	SO	WP	BK
2020	ALWC	TB vs. TOR	0	0	0.00	1	0	0	0	1	1.0	1	0	0	0	0	0-0	2	1	0
	ALDS	TB vs. NYY	0	0	3.00	2	0	0	0	1	3.0	2	1	1	0	0	3-0	5	0	0
	ALCS	TB vs. HOU	0	0	2.08	3	0	0	0	1	4.1	3	1	1	1	0	1-0	6	1	0
	WS	TB vs. LAD	0	0	6.75	3	0	0	0	0	4.0	6	3	3	2	0	2-1	4	1	0
Postse	ason Tota	ıls	0	0	3.65	9			0	3	12.1	12	5	5	3		6-1	17	3	

		2020				CAREER		
	AVG	AB	Н	HR	AVG	AB	Н	HR
vs. Left	.191	47	9	1	.187	91	17	1
vs. Right	.259	54	14	1	.313	99	31	6



# JOSH FLEMING

#### **Joshua Randol Fleming**

BATS LEFT THROWS LEFT HEIGHT 6'2" WEIGHT 210

OPENING DAY AGE 24

MAJOR LEAGUE SERVICE 100 days

OPENING DAY AGE 24

RESIDES Columbia, IL

BORN 5/18/96 in Bridgeton, MO

**CONTRACT STATUS Signed through 2021** 

SIGNING SCOUT Matt Alison (Rays)

ACQUIRED Selected in the fifth round of the 2017 Amateur Draft

#### X-RAY REPORT

- Josh and his wife, Katie, got married in St. Louis in November, and honeymooned on Captiva Island...the couple met at Webster University, where she played volleyball...his junior and her senior year, they were named the school's Male and Female Athlete of the Year.
- Josh's parents, Mark and Lori, and Katie traveled to St. Petersburg to be on hand for his major league debut last season...with no fans permitted inside Tropicana Field, they watched the game on television from Ferg's Sports Bar & Grill across the street from the ballpark.
- Rays minor league field coordinator Michael
  Johns announced Josh was to join the big league
  team in front of gathered players at the alternate
  training site in Port Charlotte...when he shared
  the news, the room burst with excitement in
  celebration with Josh.
- He is colorblind and sometimes has difficulties distinguishing blue from purple and red from green.
- He makes regular appearances on disc golf courses around St. Louis during the offseason and keeps a small collection of discs.

#### **2020 SEASON**

- Selected from the alternate training site on Aug 23 and remained on the active roster for the rest of the season...from Aug 23 through season's end, his 5 wins tied Tyler Glasnow and SEA Marco Gonzales for the major league lead.
- From the date of his major league debut through the end of the season, ranked among major league rookie leaders in wins (1st), innings (32.1, tied for 5th), ERA (2.78, 2nd) and opp avg. (.230, 4th).
- His 5-game winning streak is the longest for a Rays pitcher to begin a major league career,

- breaking a tie with Adam Kolarek (2017-19), Jake Faria (2017), Jeremy Hellickson (2010), Tim Corcoran (2006) and James Shields (2006).
- Became the second Rays rookie to finish a season with 5 wins (or more) and no losses, joining Jalen Beeks (5-0) in 2018.
- Was the third Rays pitcher to start and win each
  of his first three major league apps, joining Jake
  Faria in 2017 and Jeremy Hellickson 2010...this
  streak ended when he received no decision in
  his fourth outing, a start on Sep 10 vs. BOS.
- Pitched twice in relief, both times following opener Pete Fairbanks and reliever Ryan Thompson...went 1-0 with a 1.35 ERA (6.2-IP, 1-ER) in 2 apps out of the bullpen.
- Two of his 5 starts were scoreless, and one of his 2 apps out of the bullpen was scoreless.
- Min. 20 IP, his groundball rate of 64.6 pct. led the AL and ranked 3rd in the majors.
- Yielded 7 BB in 32.1 IP for a 1.95 BB/9 IP ratio.
- On Aug 23 vs. TOR, became the 10th starter in franchise history to win his major league debut... yielded 2 runs in 5 IP in the 5-4 victory...retired 10 of his first 11 BF, with the only exception over that stretch a Teoscar Hernández homer in the 2nd inning...allowed four consecutive 1-out baserunners in the 4th, including a Travis Shaw RBI single, before stranding the bases loaded.
- On Sep 27 vs. PHI, started the regular season finale and did not allow a run in a career-high 6 IP...was the first Rays rookie to make a scoreless start of 6 IP (or more) since Brendan McKay's major league debut on June 29, 2019 vs. TEX.
- Ranked by Baseball America as the No. 24 prospect in the Rays system following the season...
  the publication also tabbed him as having the
  Best Changeup in the organization.





ALEX TRAUTWIG / MLB PHOTOS VIA GETTY IMAGES

- POSTSEASON: Went 0-0 with a 6.35 ERA (5.2-IP, 4-ER) in 2 apps... was not on the roster for the Wild Card Series or ALDS.
- In Game 5 of the ALCS at HOU, replaced opener John Curtiss in the 2nd inning for his postseason debut...both runs allowed came on a 2-run single by Michael Brantley in the 3rd.
- In Game 1 of the World Series at LAD, entered in the 6th inning and allowed a solo homer to Mookie Betts on his first pitch and back-to-back 1-out doubles to Justin Turner and Max Muncy.

#### CAREER HIGHLIGHTS

- In 2019, named Most Valuable Player for Double-A Montgomery by the Rays Baseball Operations department.
- Tied for the Southern League lead with 11 wins and ranked 5th with a 3.31 ERA.
- Named to the SL midseason All-Star Team.
- Won Pitcher of the Week honors for July 22-28 after back-to-back 9-inning complete games.
- Earned a mid-August promotion to Triple-A Durham, and combined to go 12-7 with a 3.57 ERA (148.2-IP. 59-ER) between the two levels.
- Won his third start with the Bulls and his 12 total wins tied for 3rd among Rays minor leaguers, one shy of the co-leaders.
- Ranked by Baseball America as the No. 29 prospect in the Rays system following the season.
- Split the <u>2018</u> season between Class-A Bowling Green and Class-A Charlotte, going 9-4 with a

- 2.53 ERA (110.1-IP, 31-ER) in 19 apps (17 starts)... tied for 4th among Rays minor leaguers in wins.
- In 2017, began his professional career with Rookie-level Princeton...recorded the win in his first professional appearance, going two hitless innings in relief on June 27 at Danville (Braves).

#### AMATEUR CAREER

**CAREER HIGHS** 

2. 2x-last 9/10/20 vs. BOS

- Selected out of Webster University, becoming the first drafted player in program history... went 8-1 with a 0.68 ERA (92.2-IP, 7-ER) in 13 starts as a junior, leading Division III in ERA and WHIP (0.71)...missed most of his sophomore season with a sprained UCL in his left elbow.
- Was the first player in Webster University and league (SLIAC) history to play in the majors.

# LONGEST OUTING HR ALLOWED 5.1,8/29/20 at MIA 2,2x-last 9/10/20 vs. BOS LONGEST RELIEF OUTING RUNS ALLOWED 4.1,9/10/20 vs. BOS 4,9/4/20 vs. MIA STRIKEOUTS HITS ALLOWED 6,8/29/20 at MIA 7,9/4/20 vs. MIA WALKS WIN STREAK

5G. 8/23/20 - Current



#### **CAREER PITCHING**

YEAR	CLUB	W	L	ERA	G	GS	CG	SHO	SV	IP	Н	R	ER	HR	HB	BB-I	SO	WP	BK
2017	Princeton	1	2	5.40	12	9	0	0	0	35.0	42	23	21	5	0	7-0	26	1	0
2018	Bowling Green	6	1	1.20	10	10	0	0	0	60.0	41	9	8	1	0	10-0	42	2	0
	Charlotte	3	3	4.11	9	7	1	0	0	50.1	51	25	23	4	0	9-1	38	4	0
2019	Montgomery	11	4	3.31	21	17	3	1	0	127.2	127	57	47	9	3	19-0	92	0	0
	Durham	1	3	5.14	4	3	0	0	0	21.0	24	13	12	6	1	8-1	16	0	0
2020	Tampa Bay	5	0	2.78	7	5	0	0	0	32.1	28	10	10	5	1	7-0	25	0	0
Minor	League Totals	22	13	3.40	56	46	4	1	0	294.0	285	127	111	25	4	53-2	214	7	0
Major	League Totals	5	0	2.78	7	5	0	0	0	32.1	28	10	10	5	1	7-0	25	0	0

<sup>1:</sup> Selected by the Tampa Bay Rays in the fifth round of the 2017 Amateur Draft...signed by Matt Alison.

#### **CAREER FIELDING**

YEAR	POSITION	PCT	G	PO	A	E	TC	DP
2020	Pitcher	1.000	7	0	8	0	8	1

#### POSTSEASON PITCHING

YEAR	SERIES	CLUB	W	L	ERA	G	GS	CG	SHO	SV	IP	Н	R	ER	HR	НВ	BB-I	SO	WP	BK
2020	ALCS	TB vs. HOU	0	0	6.00	1	0	0	0	0	3.0	3	2	2	0	0	1-0	1	0	0
	WS	TB vs. LAD	0	0	6.75	1	0	0	0	0	2.2	5	2	2	1	0	1-0	2	0	0
Postse	ason Tota	ıls	0	0	6.35	2	0	0		0	5.2	8	4	4		0	2-0	3		

#### LEFT-RIGHT BREAKDOWN

		202	0			CARE	ER	
	AVG	AB	Н	HR	AVG	AB	Н	HR
vs. Left	.270	37	10	2	.270	37	10	2
vs. Right	.212	85	18	3	.212	85	18	3

#### **DID YOU KNOW?**

# **ROOKIE QUALIFICATIONS**

Adjusted for 2021, a player shall be considered a rookie unless, during a previous season or seasons, he had (a) exceeded 130 at-bats or 50 innings pitched in the major leagues; or (b) accumulated more than 45 days on the active roster of a major league club or clubs during the 2020 season or previous seasons prior to Sep 1. Entering 2021, the Rays have 11 rookies on their 40-man roster.

Randy Arozarena	OF
Vidal Bruján	INF
Josh Fleming	LHP
Brent Honeywell Jr.	RHP


Josh Lowe	OF
Shane McClanahan	LHP
Brendan McKay	LHP/1B
Kevin Padlo	INF

Luis Patiño	RHP
Drew Strotman	RHP
Taylor Walls	INF

| T<sub>B</sub> |

# TYLER GLASNOW

Tyler Allen Glasnow (GLASS-now)



OPENING DAY AGE 27 MAJOR LEAGUE SERVICE 3 years, 158 days

BORN 8/23/93 in Newhall, CA RESIDES Newhall, CA

CONTRACT STATUS Signed through 2021 SIGNING SCOUT Rick Allen (Pirates)

ACQUIRED From the Pittsburgh Pirates along with OF Austin Meadows and a player to be named (RH Shane Baz) in exchange for RH Chris Archer, 7/31/18

#### X-RAY REPORT

- ESPN's Jeff Passan reported last year that
  Tyler would look at photos of Martin Shkreli
  to make himself angry before starts...Shkreli
  made news in 2015 when his company, Turing
  Pharmaceuticals, was found price-gouging
  medication...he was later sentenced to seven
  years in prison for securities fraud in 2017...
  Tyler has found new ways to motivate himself
  but still holds Shkreli in low regard.
- Tyler and his older brother, Ted, are close friends but have always been competitive...in an interview from the World Series, Ted told ABC Action News that Tyler would often pout when he lost as a kid and say "I just want Taco Bell"..."So I think that it's poetic justice that he ended up giving Taco Bell to the entire country," Ted said of Tyler allowing a steal by Mookie Betts in Game 1, which triggered the chain's "Steal a Base, Steal a Taco" promotion.
- He is a huge fan of gangster rap/trap music...he has "No Juice" tattooed on the inside of his lip—a nod to rapper Boosie that he got as an inside joke with former Pirates roommate Rodarrick Jones.
- He is a bit of an adrenaline junkie with experiences like a 55-foot cliff jump in Hawaii and bungee jumping in Thailand under his belt...
  he hopes to pursue skydiving once his baseball career is finished.
- Tyler implements a regular meditation regimen twice daily...he sits in a quiet room and focuses on his breathing in an effort to center his mind and keep things simple.
- Tyler won a silver medal in the high jump at the USATF Junior Olympics held in Miami in 2003... he and the winner recorded the same jump height (1.4m) but his opponent received the

- tiebreaker...Ted also competed and took bronze in his age group...Tyler is still able to execute a standing backflip.
- Tyler is 6'8" and wears a size 16 shoe...his Players' Weekend nicknames have stayed true to that theme, opting for "Mini Horse" in 2018 and "Baby Giraffe" in 2019...he grew 11 inches between his freshman and senior years in high school and separated a growth plate in his right shoulder in the process...he was not in his high school rotation until midway through his junior season.
- As a young teen, Tyler once threw water balloons at cars from the top of a Subway restaurant...he was disappointed to learn one of the balloons burst on the local police chief's wife's windshield.
- Everything Tyler owns essentially fits in one suitcase...he doesn't like to stay in the same place for long and enjoys staying on the move.
- He was voted "funniest" by his classmates in his senior class superlatives.
- He spent four years in the Scouts.
- His mother, Donna, was a gymnast at Cal State Fullerton, then coached Cal State Northridge to a Division II national championship in 1982.
- Graduated from William S. Hart (Calif.) High School, which produced former Rays pitcher James Shields, though Tyler has never met him... Trevor Bauer, Mike Montgomery, Pat Valaika and Bob Walk also graduated from there.

#### 2020 SEASON

- In his second full season with the Rays, led the team with 57.1 IP and 91 SO and tied for 2nd with 5 wins behind Pete Fairbanks (6).
- Went 5-0 with a 3.00 ERA (42-IP, 14-ER) and 64 SO in his last 7 starts beginning on Aug 19...this



- stretch lowered his season ERA from 7.04 to 4.08...all 5 wins came over his last 6 starts.
- His active 5-game winning streak is his longest since winning a career-high six consecutive decisions from March 30-May 3, 2019.
- His 91 SO were 4th in the AL behind CLE Shane Bieber (122), CWS Lucas Giolito (97) and NYY Gerrit Cole (94)...min. 50 IP, his 14.28 SO/9 IP ratio led the majors and was the 2nd-highest in club history behind Brad Boxberger (14.47) in 2014.
- According to the Elias Sports Bureau, his 81 SO through his first 50 IP of the season were the 2nd-most by a starting pitcher in major league history behind CLE Shane Bieber (82) in 2020.
- Ended the season with 7 SO (or more) in eight straight starts, the longest such streak in club history...passed David Price (June 24–July 30, 2012) and Scott Kazmir (July 24–Aug 25, 2007).
- Hasn't lost on the road since Sep 22, 2018 at TOR, going 7-0 with a 1.96 ERA (64.1-IP, 14-ER) in 12 starts since then...min. 10 starts, is the only pitcher in the majors that did not suffer a road loss during the 2019-20 seasons.
- Limited batters to a .120 avg. (10-for-83) in at-bats ending with the curveball, 5th in the majors (min. 25 AB)...recorded 48 SO on a swing-andmiss against his curveball, most in the majors... totaled 58 SO with the pitch, 2nd in the majors behind HOU Framber Valdéz (60)...his avg. spin rate of 2,938 rpm on his curveball was 8th-highest in the majors (min. 100 curveballs thrown).

#### HIGHEST AVG. FASTBALL VELOCITY. A.L., 2020 (MIN. 50 IP)

Dylan Cease, CWS **Tyler Glasnow, TB** Gerrit Cole, NYY 97.5 mph **97.0 mph** 96.7 mph

- His avg. fastball velocity, according to Fan-Graphs, was 97.0 mph, 2nd in the AL (min. 50 IP) behind CWS Dylan Cease (97.5)...reached 100 mph three times, including a career-high 100.9 mph on Sep 18 at BAL...it was the fastest pitch for a Rays non-opener starting pitcher since pitch velocities are available (2008), passing Edwin Jackson (100.5) on Sep 8, 2008 at BOS.
- Got 73 swings-and-misses against his fastball,
   7th in the majors and 4th in the AL.
- Made his fourth straight Opening Day roster.
- On Aug 25 vs. BAL, recorded a career-high 13 SO, the most by a Rays pitcher since Blake Snell (13) on April 2, 2019 vs. COL...recorded a career-high 24 swings-and-misses, the most by a Rays pitcher since Snell (25) on July 21, 2019 vs. CWS—

- and Snell (five times) is the only Ray with more swings-and-misses in a game in the pitch-tracking era (2008)...retired his last 11 BF including nine of his last 10 BF on strikeouts.
- On Aug 31 at NYY, went six scoreless innings and his first hit allowed was an infield single to DJ LeMahieu with 1 out in the 6th inning.
- POSTSEASON: Went 2-3 with a 6.28 ERA (28.2-IP, 20-ER) in 6 starts...the Rays won his first 3 starts and lost the last three...yielded 9 HR, a major league record for a single postseason...the previous mark was 8 HR by HOU Justin Verlander in 2019 and LAD Clayton Kershaw in 2017.
- In Game 2 of the Wild Card Series vs. TOR, his only runs allowed in 6 IP were a pair of solo homers to Danny Jansen.
- In Game 2 of the ALDS vs. NYY, recorded a Rays postseason-record 10 SO...allowed a Giancarlo Stanton solo homer to lead off the 2nd inning and a 3-run homer to Stanton in the 4th.
- For the second consecutive postseason, started a decisive Game 5 of the ALDS opposite Gerrit Cole...according to Stats LLC, it marked the second time two starting pitchers matched up in two different "winner take all" games...they joined MIL Lew Burdette and NYY Don Larsen, who faced each other in Game 7 of the 1957 World Series and in Game 7 of the 1958 World Series...started on 2 days' rest after throwing 93 pitches in 5 IP of Game 2...became the first pitcher in Rays postseason history to start 2 games on fewer than 4 days' rest in between... faced the Yankees once through the batting order and did not allow a run or hit, but walked two and got 2 outs on 3-0 pitches.
- Suffered the loss in Game 4 of the ALCS at HOU
   and Games 1 and 5 of the World Series against
   the Dodgers...pitched to a 8.22 ERA (15.1-IP,
   14-ER) and yielded 5 HR in those 3 starts.

#### **CAREER HIGHLIGHTS**

- Since March 30, 2019, the Rays are 19-4 in his last 23 starts in the regular season...they went
   9-2 in his 11 starts in 2020, including wins in his last eight starts to finish the season.
- In 2019, was one of the best pitchers in the majors before suffering a right forearm strain in mid-May...at the time of his stint on the injured list, ranked among AL leaders (min. 40 IP) in ERA (1.86, 1st), WHIP (0.91, 2nd), BB/9 IP ratio (1.68, 3rd) and SO/BB ratio (6.11, 3rd).
- Reinstated from the 60-day IL on Sep 8, with a 1.46 ERA (12.1-IP, 2-ER) in 4 starts after that.



66

As a 6-foot-8 dude with a long stride, Glasnow releases the ball closer to the plate than any other starter in baseball.

# REPORTER ENO SARRIS

#### - ••

- His avg. fastball velocity was 97.0 mph, according to FanGraphs...his max velocity, according to StatCast, was 100.4 mph in his season debut.
- Went 6-0 with a 1.47 ERA (43-IP, 7-ER) and 46 SO through his first 7 starts...according to Stats LLC, was the second AL pitcher since ERA became an official stat in 1913 to go 6-0 (or better) with a sub-1.50 ERA and 45 SO (or more) over his first 7 starts, joining BOS Roger Clemens in 1991.
- Yielded 2 runs (or fewer) in his first 7 starts and became the first pitcher in club history to start the season with seven consecutive starts of 5 IP (or more) and 2 runs (or fewer)...the previous record was held by Matt Moore (5) in 2013.
- Named AL Pitcher of the Month for April, though the winners were based on stats covering both March and April...it marked the third straight month a Rays pitcher won it, following Blake Snell in August and September 2018. during his Cy Young Award-winning campaign...the Rays became the first team to claim three in a row since MIN Johan Santana won it in July, August and September 2004...joined Matt Moore in 2013 as the only pitchers in club history with 5 wins before the end of April... vielded 1 run in 5 IP in his only start in March. and went 4-0 with a 1.74 ERA (31-IP, 6-ER) in 5 starts in April...min. 25 IP, it was the 3rd-lowest April ERA in club history behind Chris Archer (0.84) in 2015 and Moore (1.13) in 2013.
- On May 3 at BAL, went 7 IP to match a career high and made the longest scoreless start of his career...retired his first 11 BF before a Dwight Smith Jr. 2-out single in the 4th inning...faced two batters over the minimum in 7 IP.
- On May 10 vs. NYY, was replaced after 5.1 IP with right forearm tightness.
- POSTSEASON: Took the loss in both starts...in
  his postseason debut in Game 1 of the ALDS at
  HOU, his only runs allowed in 4.1 IP came on a
  2-run homer by José Altuve, his last batter faced,
  to break a scoreless tie...in the decisive Game 5 at
  HOU, yielded 4 runs on 5 hits in the 1st inning.
- Underwent a median nerve decompression procedure in his right wrist on Nov 21.

- Split the 2018 season in the majors between the Pirates and Rays organizations...acquired by the Rays at the trade deadline in the Chris Archer trade...made 34 relief apps with the Pirates and 11 starts after joining the Rays.
- At the time of the trade, his 72 SO ranked 3rd among NL relievers behind MIL Josh Hader (99) and COL Adam Ottavino (77), and his 19 relief apps of at least 2 IP were most in the majors.
- After making his Rays debut on Aug 1, his
   .208 opp avg. ranked 6th in the AL (min. 50 IP).
- Received 15 runs of support in his 11 starts, including 2 runs (or fewer) in 9 starts...min. 50 IP, his 2.43 R/9 IP of support was 2nd-lowest in the AL from Aug 1 through the end of the season.
- Excluding openers, was the first pitcher in franchise history to begin his Rays career with four consecutive starts of 3 hits (or fewer).
- On Aug 1 vs. LAA, made his Rays debut and his only run allowed was a 1st-inning solo homer into the Rays Touch Tank by Kole Calhoun, his second batter faced...went 3 IP in a no-decision.
- On Sep 5 at TOR, lasted 0.2 IP, the shortest start of his career...excluding openers and injury-shortened starts, it was the shortest by a Ray since J.P. Howell (0.2 IP) on July 5, 2007 at BOS.
- On Sep 17 at TEX, recorded his first win with the Rays...went 6 IP and did not allow a hit until Isiah Kiner-Falefa singled with 2 outs in the 5th inning...both hits allowed were infield singles.
- Began the <u>2017</u> season in the majors, his first career Opening Day roster...was with the Pirates for two stints, spending three months with Triple-A Indianapolis in between.
- On May 2 at CIN, all 3 runs allowed came within his first 3 BF, going 6 IP for his first career win... hit a 2-run single in the 4th inning and worked a bases-loaded walk in the 7th.
- Optioned to Indianapolis on June 10 and remained there through the series loss to Durham in the International League postseason...from June 15—the date of his first start with Indianapolis—through the end of the season, led all of minor league baseball with 140 SO.
- Ranked 3rd in the IL in strikeouts, behind Brent Honeywell Jr. (159) and Ryan Yarbrough (152)... his 140 SO were the most by an Indianapolis pitcher since Mark Gardner (175) in 1989.
- Split the 2016 season between Indianapolis and the Pirates, his first career major league action... also made 2 starts on a rehab assignment with Double-A Altoona...named MLB Pipeline's Minor League Pitcher of the Year, recording a



- 1.93 ERA and 144 SO in 22 starts...led Pirates minor leaguers in ERA and strikeouts.
- Led the IL with 113 SO and ranked 3rd with a 1.78 ERA at the time of his first recall.
- Made his major league debut in a spot start on July 7 at STL, losing a 5-1 decision opposite Adam Wainwright...his line: L, 5.1 IP, 3 H, 4 R/ER, 2 BB, 5 SO, 1 HR...singled off Wainwright in his second at-bat for his first career hit.
- Recalled a second time to start on July 23 vs.
   PHL...left in the 4th inning with right shoulder
   discomfort...placed on the 15-day IL the next day
   and was optioned following his Aug 28 reinstatement...recalled a third time on Sep 6 and made
   5 apps (2 starts) to finish the season.
- Named an IL midseason All-Star and an Organizational All-Star by MLB.com for a fourth consecutive year.
- Ranked by Baseball America as the No. 23 overall prospect in the minors following the season...
   was the No. 3 prospect in the Pirates system.
- In 2015, led Pirates minor leaguers with 136 SO despite missing a month with a sprained ankle sustained while sliding into second base.
- Promoted to Indianapolis on Aug 1...allowed 1ER (or fewer) in seven of his 8 starts there...also made 2 starts in the IL postseason.
- Ranked by Baseball America as the No. 14 overall prospect in the minors following the season...
   was the No. 1 prospect in the Pirates system.
- In 2014, named MLB Pipeline's Minor League Pitcher of the Year and the Pirates Minor League Pitcher of the Year for a second consecutive year...led the minors with a .174 opp avg., ranked 3rd with a 1.74 ERA and tied for 8th with 157 SO.
- Spent the entire season with Class-A
  Bradenton...named the Florida State League
  Pitcher of the Year and a postseason All-Star...
  led the FSL in ERA, ranked 2nd in strikeouts and
  tied for 3rd with 12 wins.
- Made his season debut on April 25 and from that point forward led the minors in strikeouts.
- His scoreless streak of 26.2 IP from May 22–June 24 established a Marauders record.
- Made 7 starts for the Scottsdale Scorpions in the Arizona Fall League.
- Ranked by Baseball America as the No. 16 overall
  prospect in the minors following the season...
  was the No. 1 prospect in the Pirates system and
  No. 1 prospect in the FSL...the publication also
  tabbed him as having the Best Fastball in the
  organization for a second consecutive year.

- Spent the 2013 season with Class-A West Virginia...named the South Atlantic League Pitcher of the Year and the Pirates Minor League Pitcher of the Year...his 164 SO led the league and were the most by a Pirates minor leaguer since Tom Gorzelanny (167) in 2004.
- Named to the South Atlantic League midseason and postseason All-Star teams.
- Ranked by Baseball America as the No. 46 overall prospect in the minors following the season...
   was the No. 3 prospect in the Pirates system.

## **AMATEUR CAREER**

 Named Conference Pitcher of the Year as a senior at William S. Hart (Calif.) High School, going 8-2 with a 1.25 ERA (67-IP, 12-ER) and 99 SO...committed to the University of Portland before signing with the Pirates.

CAREER HIGHS	
LONGEST OUTING	RUNS ALLOWED
7.0, 6x-last 9/12/20 vs. BOS	7, 3x-last 9/5/18 at TOR
LONGEST RELIEF OUTING	HITS ALLOWED
3.2, 2x-last 4/19/18 at PHI	10, 6/9/17 vs. MIA
STRIKEOUTS	WIN STREAK
13, 8/25/20 vs. BAL	6G, 3/30/19 - 5/3/19
WALKS	LOSS STREAK
6, 9/13/17 at MIL	5G, 2x-last 6/22/18 - 9/11/18
HR ALLOWED	
3, 6/3/17 at NYM	



## **CAREER PITCHING**

YEAR	CLUB	W	L	ERA	G	GS	CG	SHO	SV	IP	Н	R	ER	HR	НВ	BB-I	SO	WP	BK
2012	GCL Pirates	0	3	2.10	11	10	0	0	0	34.1	19	15	8	3	2	16-0	40	4	0
	State College	0	0	0.00	1	1	0	0	0	4.0	4	2	0	0	0	1-0	4	1	0
2013	West Virginia	9	3	2.18	24	24	0	0	0	111.1	54	35	27	9	9	61-0	164	11	1
2014	Bradenton	12	5	1.74	23	23	0	0	0	124.1	74	29	24	3	3	57-0	157	5	2
2015	Altoona	5	3	2.43	12	12	0	0	0	63.0	41	22	17	2	0	19-0	82	4	0
	West Virginia	0	1	3.38	2	2	0	0	0	5.1	3	4	2	0	1	2-0	6	0	0
	Indianapolis	2	1	2.20	8	8	0	0	0	41.0	33	16	10	1	1	22-0	48	2	0
2016	Indianapolis	8	3	1.87	20	20	0	0	0	110.2	65	23	23	4	0	62-0	133	6	0
	Pittsburgh	0	2	4.24	7	4	0	0	0	23.1	22	13	11	2	3	13-0	24	2	1
	Altoona	0	0	3.00	2	2	0	0	0	6.0	4	2	2	1	0	6-0	11	0	0
2017	Pittsburgh	2	7	7.69	15	13	0	0	0	62.0	81	61	53	13	2	44-2	56	3	0
	Indianapolis	9	2	1.93	15	15	0	0	0	93.1	57	21	20	6	1	32-0	140	9	0
2018	Pittsburgh	1	2	4.34	34	0	0	0	0	56.0	47	28	27	5	1	34-2	72	1	1
	Tampa Bay	1	5	4.20	11	11	0	0	0	55.2	42	27	26	10	3	19-1	64	5	1
2019	Tampa Bay	6	- 1	1.78	12	12	0	0	0	60.2	40	13	12	4	0	14-0	76	2	0
	Durham	0	0	0.00	2	2	0	0	0	2.1	2	0	0	0	0	3-0	3	0	0
2020	Tampa Bay	5	1	4.08	11	11	0	0	0	57.1	43	26	26	11	0	22-0	91	7	0
Minor	League Totals	45	21	2.01	120	119	0	0	0	595.2	356	169	133	29	17	281-0	788	42	3
Rays 1	otals	12	7	3.32	34	34	0	0	0	173.2	125	66	64	25	3	55-1	231	14	1
Major	League Totals	15	18	4.43	90	51	0	0	0	315.0	275	168	155	45	9	146-5	383	26	3

<sup>1:</sup> Selected by the Pittsburgh Pirates in the 5th round of the 2011 Amateur Draft...signed by Rick Allen. 2: Acquired by the Tampa Bay Rays from Pittsburgh along with OF Austin Meadows and a player to be named (RH Shane Baz) in exchange for RH Chris Archer, July 31, 2018.

### **CAREER FIELDING**

YEAR	POSITION	PCT	G	PO	Α	E	TC	DP
2016	Pitcher	.667	7	0	2	1	3	1
2017	Pitcher	.917	15	4	7	1	12	0
2018	Pitcher	.955	45	10	11	1	22	1
2019	Pitcher	1.000	12	1	5	0	6	0
2020	Pitcher	1.000	11	4	5	0	9	0
Totals		.942	90	19	30	3	52	2

## POSTSEASON PITCHING

YEAR	SERIES	CLUB	W	L	ERA	G	GS	CG	SHO	SV	IP	Н	R	ER	HR	НВ	BB-I	SO	WP	BK
2019	ALDS	TB vs. HOU	0	2	7.71	2	2	0	0	0	7.0	9	6	6	1	0	3-0	8	0	0
2020	ALWC	TB vs. TOR	1	0	3.00	1	1	0	0	0	6.0	6	2	2	2	0	1-0	8	2	0
	ALDS	TB vs. NYY	1	0	4.91	2	2	0	0	0	7.1	3	4	4	2	0	5-0	12	0	0
	ALCS	TB vs. HOU	0	1	6.00	1	1	0	0	0	6.0	8	4	4	2	0	2-0	5	0	0
	WS	TB vs. LAD	0	2	9.64	2	2	0	0	0	9.1	9	10	10	3	0	9-0	15	4	0
Posts	eason Tota	ıls	2	- 5	6.56	- 8	- 8			0	35.2	35	26	26	10	0	20-0	48	- 6	

## **CAREER BATTING**

YEAR	CLUB	AVG	AB	R	Н	2B	3B	HR	RBI	SH	SF	НВ	BB-I	SO	SB	CS	GDP	OBP	SLG
2016	Pittsburgh	.143	7	0	1	0	0	0	0	0	0	0	0-0	4	0	0	0	.143	.143
2017	Pittsburgh	.294	17	1	5	0	0	0	3	1	0	1	4-0	7	0	0	0	.455	.294
2018	Pittsburgh	.000	3	0	0	0	0	0	0	0	0	0	0-0	3	0	0	0	.000	.000
2019	Tampa Bay	.000	2	0	0	0	0	0	0	0	0	0	0-0	1	0	0	0	.000	.000
Maior	League Totals	.207	29	1	- 6				3	1		1	4-0	15		0		324	207

## **LEFT-RIGHT BREAKDOWN**

		2020				CARE	ER	
	AVG	AB	Н	HR	AVG	AB	Н	HR
vs. Left	.200	105	21	3	.233	580	135	17
vs. Right	.200	110	22	8	.233	602	140	28



# RICH **HILL**

#### **Richard Joseph Hill**

BATS LEFT THROWS LEFT HEIGHT 6'5" WEIGHT 220

OPENING DAY AGE 41

MAJOR LEAGUE SERVICE 11 years, 127 days

BORN 3/11/80 in Boston, MA

RESIDES Boston, MA

CONTRACT STATUS First year of a one-year contract through 2021

SIGNING SCOUT Scott May (Cubs)

ACQUIRED Signed as a free agent, 2/17/21

## X-RAY REPORT

- Rich ended the 2020 season as baseball's oldest active pitcher, and 2nd-oldest player behind LAA Albert Pujols...if he appears in a game for the Rays on May 24 or later, he would become the oldest player in franchise history...that distinction is currently held by Wade Boggs, who appeared in his last game at 41 years, 73 days... Boggs also is the oldest Ray to appear as a pitcher (41 years, 56 days), but Hill will become the oldest true pitcher in Rays history when he debuts, passing Brian Shouse (41 years, 5 days) in 2009.
- Rich said of his stint in independent ball in 2015: 
  "I'm not 100 percent sure when I'll retire...I'll probably be pitching until I'm 70, like Bill Lee."... he was released by the Nationals in June 2015 but had no intention of retiring...he ditched his sidearm delivery and asked a Red Sox executive to watch him throw at his former high school in Massachusetts...he warmed up with his nephew's American Legion team and impressed the Red Sox, who ended up signing him to a minor league deal after two dominant starts for the independent Long Island Ducks...the bobbleheads from his short stint in the independent league sell for between \$50-60 on eBay.
- Rich and his wife, Caitlin, married in 2007 and their first son, Brice, was born in 2011...their second son, Brooks, was born the day after Christmas in 2013 but passed away as an infant due to a rare set of brain disorders and kidney failure...Rich and Caitlin intend to set up scholarships in Brooks' name in the future.
- Rich is the youngest of five children and was born 14 years after his next-youngest sibling... in elementary school, he responded to a question on what he wanted to be growing up with "Major League Baseball player"...he learned the

curveball grip from his brother, Lloyd Jr., who pitched for Division III Colby College.

#### 2020 SEASON

- Opened the season in the Twins starting rotation as a result of the delayed season from the COVID-19 pandemic...entered spring training recovering from left elbow surgery that repaired a partial tear of the ulnar collateral ligament.
- Allowed 2 runs (or fewer) in seven of 8 starts, including his last six...pitched to a 2.38 ERA (22.2-IP, 6-ER) in his final 4 starts.
- Missed time from July 31-Aug 18 while on the 10-day IL for left shoulder inflammation.
- Started the Twins fifth game of the season, pitching five scoreless innings and recording the win on July 29 vs. STL...at 40 years, 140 days, became the oldest lefty to start and win a game for the Twins since Terry Mulholland (41.187) in 2004.
- Became the second 40-year-old in club history to allow 2 hits (or fewer) in a start of at least five shutout innings...joined Johnny Niggeling (40.074), who did so for the Washington Senators on Sep 22, 1943 vs. STL-AL (G1).

#### **CAREER HIGHLIGHTS**

- Since signing with the Red Sox as a 35-year-old following a stint in independent ball in 2015, is 43-22 with a 2.92 ERA (505-IP, 164-ER) and 584 SO in 95 apps (94 starts) in the majors.
- Since 2016, ranks among major league leaders (min. 400 IP) in ERA (3.01, 8th), WHIP (1.09, 9th) and opp avg. (.208, 4th).
- Holds a 3.06 ERA (53-IP, 18-ER) over 13 career postseason apps (12 starts).



- In 2019, made 13 starts in an injury-riddled season for the Dodgers...missed spring training and almost all of April with a left knee injury...was on the 60-day IL from June 20-Sep 11 with a left forearm strain.
- Named the Tony Conigliaro Award winner by the Boston Chapter of the BBWAA...the award is named for the former Red Sox outfielder and presented annually to the major league player who best overcomes a major, often life-altering obstacle and continues to thrive through the adversity.
- POSTSEASON: Started Game 4 of the NLDS at WAS and did not factor in the decision...yielded 1 run on 2 hits and 4 BB in 2.2 IP.
- Underwent October surgery on his left elbow to repair a partial tear of the ulnar collateral ligament, performed by Dr. Jeffrey Dugas in Birmingham, Ala.
- Signed with the Twins on Dec 31.
- In 2018, led the Dodgers with 11 wins despite two stints on the injured list (blister).
- After returning on June 19 from his second stint on the 10-day IL, went 10-3 with a 3.08 ERA (108-IP, 37-ER) in 19 apps (18 starts).
- POSTSEASON: Made 4 apps (3 starts) and helped the Dodgers win the NL pennant...went 0-0 with a 2.16 ERA (16.2-IP, 4-ER) and yielded 2 runs (or fewer) in all 3 starts...allowed 1 run in 6.1 IP in Game 4 of the World Series vs. BOS.
- In 2017, recorded a career-high-tying 12 wins and his 166 SO were his most since 2007 (183).
- Was on the 10-day IL twice for a blister on his left middle finger.
- Named NL Pitcher of the Month for July, going 4-0 with a 1.45 ERA (31-IP, 5-ER) in 5 starts...had a career-high-tying 11 SO on July 1 at SD.
- On Aug 23 at PIT, his perfect game bid was lost on a fielding error by 3B Logan Forsythe to lead off the 9th inning...took a no-hitter into the 10th of a 0-0 game and lost it on a walk-off homer by Josh Harrison, his first batter faced in the frame...it marked the first time in major league history a walk-off home run broke up a no-hitter, according to the Elias Sports Bureau... became the first pitcher to lose a no-hit bid in the 10th inning (or later) since MTL Pedro Martínez took a perfect game into the 10th on June 3, 1995 at SD and was replaced after a leadoff double.
- POSTSEASON: Made 4 starts for the NL champions and went 0-0 with a 2.55 ERA (17.2-IP, 5-ER)...started twice in the World Series, with the Dodgers losing Game 2 but winning Game 6 to avoid elimination.

- In 2016, recorded a career-high 12 wins between the Athletics and Dodgers...between the two organizations, ranked 2nd among major league pitchers (min. 100 IP) with a 2.12 ERA, behind LAD Clayton Kershaw (1.69).
- On April 4 vs. CWS, made his first career
  Opening Day start...yielded 4 runs (2 ER) in
  2.2 IP, with all 4 runs coming in the 3rd inning...
  marked the Athletics shortest Opening Day start
  since Barry Zito (1.1 IP) in 2006.
- Named AL Pitcher of the Month for May, going 5-1 with a 2.13 ERA (38-IP, 9-ER) in 6 starts.
- Was on the injured list twice, missing all of June with a left groin strain and July 20-Aug 23 with a blister on his left middle finger...traded to the Dodgers while on the 15-day IL on Aug 1.
- At the time of the trade, led the AL (min. 75
  IP) with a 2.25 ERA and 0.24 HR/9 IP ratio and
  ranked 2nd with a .201 opp avg.
- Won a career-high nine consecutive decisions spanning 11 starts from May 7–Sep 10.
- On Sep 10 at MIA, made his third start after returning from the blister issue and was replaced after seven perfect innings and 89 pitches...marked the first time in the modern era (since 1900) a pitcher was replaced with a perfect game bid of 7 IP (or more) still in tact.
- POSTSEASON: Went 1-1 with a 3.46 ERA (13-IP, 5-ER) in 3 starts, his first postseason action since 2007...started the decisive Game 5 of the NLDS at WAS, yielding 1 run in 2.2 IP of a 4-3 Dodgers win...recorded his first career postseason win in Game 3 of the NLCS vs. CHC, pitching six scoreless innings against his former team.
- Began the 2015 season in the Nationals organization and ended it with the Red Sox, playing for the Long Island Ducks in the independent Atlantic League in between.
- Signed with the Red Sox on Aug 14 on the heels of two scoreless starts spanning 11 IP for Long Island, including a Ducks record 17 SO in his second and final start with them.
- Began his third stint in the Red Sox organization with Triple-A Pawtucket...selected on Sep 8 and remained in the majors through season's end.
- On Sep 13 at TB, made his first start since July 27, 2009 vs. KC (with BAL), going 2,236 days in between...recorded 10 SO and his only hit allowed in seven scoreless innings was a J.P. Arencibia infield single in the 3rd.
- Reached double-digit strikeouts in his first 3 starts for the Red Sox...according to the Elias Sports Bureau, became the first pitcher in the modern era (since 1900) to make his season



- debut in September or later and record 10 SO (or more) in each of his first 3 starts.
- His third start with the Red Sox was a 2-hit shutout on Sep 25 vs. BAL.
- Signed with the Athletics on Nov 20.
- In 2014, spent time with three different organizations, including in the majors with the Angels and Yankees...pitched to a 3.38 ERA (5.1-IP, 2-ER) in 16 combined apps at the major league level.
- In 2013, spent the entire season on the Indians active roster and made 63 apps.
- Began the 2012 season on the 60-day IL recovering from Tommy John surgery...missed additional time from July 6-Aug 31 with a left elbow strain...made 25 apps for the Red Sox and appeared in 16 games on rehab assignments.
- In 2011, made nine scoreless relief apps during a May 5-June 1 stint with the Red Sox...underwent season-ending Tommy John surgery, performed by Dr. James Andrews in Pensacola, Fla.
- Spent most of the 2010 season in the minors between the Cardinals and Red Sox organizations...selected by the Red Sox on Sep 13 and made 6 apps, all scoreless, in the majors.
- In 2009, acquired by the Orioles from the Cubs prior to spring training for cash considerations.
- Missed the start of the season with a left elbow strain and the last two months with left shoulder inflammation.
- In 2008, endured four stints on the injured list due to a muscle strain and left calf strain... optioned to Triple-A Iowa on May 3 and spent the rest of the season in the minors.
- Made 9 apps (6 starts) for the Tigres de Aragua in the Venezuelan Winter League.
- In 2007, made a career-high 32 starts and recorded a career-high 183 SO...ranked 5th in the NL in strikeouts and led NL lefties.
- POSTSEASON: Made his postseason debut with a start in Game 3 of the NLDS vs. ARI...allowed a solo homer to Chris Young on the game's first pitch...yielded 3 runs in 3 IP and took the loss as the Cubs were swept by the Diamondbacks.
- In 2006, made 17 apps (16 starts) over two stints with the Cubs, including July 27 through the end of the season.
- On Aug 1 vs. ARI, recorded his first career win in his 16th career app (10th start)...allowed 3 runs on 6 hits in 8 IP of a 9-3 Cubs win.
- Led Cubs minor leaguers and ranked 2nd in the Pacific Coast League with 135 SO despite making his final Triple-A start on July 22.

- Named to the Pacific Coast League midseason and postseason All-Star teams...started the Triple-A All-Star Game and pitched two scoreless innings against the International League.
- Ranked by Baseball America as having the Best Breaking Pitch in the Pacific Coast League in its Best Tools survey.
- In 2005, made 10 apps (4 starts) over three stints with the Cubs, his first career major league action...on June 15 vs. FLA, pitched in relief and allowed 2 runs in the 6th inning of his major league debut...on July 25 vs. SF, made his first start and yielded 2 runs in 5 IP of a no-decision.
- Went 11-4 with a 3.31 ERA (130.2-IP, 48-ER) and 194 SO in 22 apps (21 starts) in the minors...led the minors with a 13.36 SO/9 IP ratio.
- Ranked by Baseball America as the No. 5 prospect in the Cubs system following the season.
- In 2004, led Class-A Daytona with 136 SO but led the Florida State League with 72 BB and 19 HBP.
- Split the 2003 season between Short-A Boise and Class-A Lansing, going 1-7 with a 3.87 ERA (97.2-IP, 42-ER) in 29 apps (18 starts)...led the Northwest League with 99 SO.

### AMATEUR CAREER

 Selected by the Cubs in the fourth round of the 2002 Amateur Draft out of the University of Michigan...the year prior, was taken by the Angels as a draft-eligible sophomore but opted to return to Michigan...selected by the Reds in the 36th round of the 1999 Amateur Draft out of Milton (Mass.) High School, but did not sign.

## CAREER HIGHS

#### COMPLETE GAMES (4), SHUTOUTS (2)

8/23/17 at PIT – 1-hit CG; 9/25/15 vs. BAL – 2-hit SHO; 9/22/06 at CIN – 4-hit CG; 9/16/06 vs. CIN – 2-hit SHO

LONGEST OUTING

9.0, 3x-last 8/23/17 at PIT LONGEST RELIEF OUTING

4.1, 6/22/05 at MIL STRIKEOUTS

11, 3x-last 7/1/17 at SD

7, 5/24/17 vs. STL

## HR ALLOWED

4, 5/22/07 at SD RUNS ALLOWED

9, 6/30/09 vs. BOS HITS ALLOWED

10, 7/4/07 at WAS WIN STREAK

9G, 5/7/16 - 9/10/16

LOSS STREAK 6G, 8/5/05 - 5/20/06



#### **CAREER PITCHING**

YEAR	CLUB	W	L	ERA	G	GS	CG	SHO	SV	IP	Н	R	ER	HR	НВ	BB-I	SO	WP	ВК
2002	Boise	0	2	8.36	6	5	0	0	0	14.0	15	19	13	0	3	14-0	12	4	0
2003	Boise	1	6	4.35	14	14	0	0	0	68.1	57	40	33	5	9	32-0	99	5	1
	Lansing	0	1	2.76	15	4	0	0	0	29.1	14	12	9	0	3	36-0	50	9	0
2004	Daytona	7	6	4.03	28	19	0	0	0	109.1	88	64	49	9	19	72-0	136	12	5
2005	West Tenn	4	3	3.28	10	10	0	0	0	57.2	42	22	21	9	2	21-0	90	0	0
	Iowa	6	1	3.60	11	10	1	0	0	65.0	53	28	26	11	4	14-0	92	2	0
	Chicago-NL	0	2	9.13	10	4	0	0	0	23.2	25	24	24	3	1	17-1	21	0	0
	Peoria	1	0	1.13	1	1	0	0	0	8.0	5	2	1	0	0	0-0	12	0	0
2006	Iowa	7	1	1.80	15	15	0	0	0	100.0	62	22	20	3	5	21-0	135	2	0
	Chicago-NL	6	7	4.17	17	16	2	1	0	99.1	83	51	46	16	2	39-1	90	3	0
2007	Chicago-NL	11	8	3.92	32	32	0	0	0	195.0	170	89	85	27	12	63-3	183	1	1
2008	Chicago-NL	1	0	4.12	5	5	0	0	0	19.2	13	9	9	2	1	18-0	15	1	0
	Iowa	2	4	5.88	7	7	0	0	0	26.0	22	19	17	4	2	28-0	32	3	0
	AZL Cubs	1	1	2.89	3	3	0	0	0	9.1	5	5	3	0	1	5-0	11	1	0
	Daytona	1	2	8.03	3	3	0	0	0	12.1	12	12	11	0	3	11-0	14	1	0
2009	Frederick	0	1	3.00	1	1	0	0	0	3.0	1	1	1	0	1	0-0	3	0	0
	Norfolk	1	1	1.35	3	3	0	0	0	13.1	5	2	2	1	1	9-0	14	0	0
	Baltimore	3	3	7.80	14	13	0	0	0	57.2	68	53	50	7	1	40-2	46	1	1
2010	Memphis	4	3	4.30	23	4	0	0	0	46.0	35	26	22	5	8	30-1	47	1	1
	Pawtucket	3	1	3.74	19	6	0	0	0	53.0	45	22	22	3	9	29-0	55	1	2
	Boston	1	0	0.00	6	0	0	0	0	4.0	5	0	0	0	0	1-0	3	0	0
2011	Pawtucket	1	0	1.13	10	0	0	0	1	16.0	8	3	2	1	1	5-0	18	0	0
	Boston	0	0	0.00	9	0	0	0	0	8.0	3	0	0	0	1	3-0	12	1	0
2012	Greenville	0	0	4.50	2	2	0	0	0	2.0	2	1	1	0	0	0-0	5	0	0
	Salem	0	0	0.00	3	3	0	0	0	4.0	1	0	0	0	1	1-0	8	0	0
	Pawtucket	1	0	1.13	8	0	0	0	0	8.0	3	1	1	1	0	2-0	10	0	0
	Boston	1	0	1.83	25	0	0	0	0	19.2	17	4	4	0	0	11-1	21	0	0
	GCL Red Sox	0	1	13.50	2	1	0	0	0	1.1	0	2	2	0	0	2-0	3	0	0
	Portland	0	0	0.00	1	0	0	0	0	1.0	1	0	0	0	0	0-0	1	0	0
2013	Cleveland	1	2	6.28	63	0	0	0	0	38.2	38	30	27	3	2	29-6	51	6	1
2014	Pawtucket	3	3	3.23	25	0	0	0	2	39.0	29	15	14	0	2	17-1	45	2	0
	Los Angeles-AL	0	0	INF	2	0	0	0	0	0.0	1	1	1	0	0	3-0	0	1	0
	Scranton/W-B	0	0	0.00	4	0	0	0	0	4.0	2	0	0	0	0	1-0	10	2	0
	New York-AL	0	0	1.69	14	0	0	0	0	5.1	6	1	1	0	1	3-1	9	0	0
2015	Syracuse	2	2	2.91	25	0	0	0	0	21.2	12	9	7	1	5	21-0	32	3	0
	Long Island (IND)	1	0	0.00	2	2	0	0	0	11.0	2	0	0	0	0	3-0	21	0	0
	Pawtucket	3	2	2.78	5	5	0	0	0	32.1	27	11	10	3	2	9-0	29	0	0
	Boston	2	1	1.55	4	4	1	1	0	29.0	14	5	5	2	2	5-0	36	0	0
2016	Oakland	9	3	2.25	14	14	0	0	0	76.0	55	22	19	2	8	28-0	90	0	0
	Stockton	0	0	3.00	1	1	0	0	0	3.0	4	1	1	0	0	0-0	6	0	0
0047	Los Angeles-NL	3	2	1.83	6	6	0	0	0	34.1	22	7	7	2	0	5-0	39	0	0
2017	Los Angeles-NL	12	8	3.32	25	25	1	0	0	135.2	99	51	50	18	9	49-1	166	2	1
0040	R. Cucamonga	1	1	6.35	2	2	0	0	0	5.2	3	4	4	0	2	4-0	5	0	0
2018	Los Angeles-NL	11	5	3.66	25	24	0	0	0	132.2	108	57	54	20	8	41-3	150	2	1
2010	R. Cucamonga	0	1	0.00	1	1	0	0	0	4.2	4	2	0	0	0	0-0	10	0	0
2019	R. Cucamonga	0	0	0.00	1	1	0	0	0	4.0	2	0	0	0	0	0-0	8	0	0
2020	Los Angeles-NL	2	2	2.45	13	13	0	0	0	58.2 38.2	48 28	20 13	16 13	10	4	18-2 17-0	72 31	0	0
	Minnesota			3.03			_		_										
	League Totals	49	43	3.45	249	121	1	0	3	761.1	559	345	292	56	83	384-2	992	48	
Major	League Totals	67	44	3.79	292	164	4	2	0	976.0	803	437	411	115	53	390-21	1035	19	5

1: Selected by the Chicago Cubs in the fourth round of the 2002 Amateur Draft...signed by Scott May. 2: Acquired by the Baltimore Orioles from Chicago in exchange for cash considerations, February 2, 2009. 3: Signed by the St. Louis Cardinals as a free agent, January 26, 2010. 4: Signed by the Boston Red Sox as a free agent, June 30, 2010. 5: Signed by the Cleveland Indians as a free agent, February 7, 2013. 6: Signed by the Boston Red Sox as a free agent, February 1, 2014. 7: Acquired by the Los Angeles Angels from Boston in exchange for cash considerations, July 1, 2014. 8: Signed by the New York Yankees as a free agent, July 16, 2014. 9: Signed by the Washington Nationals as a free agent, February 27, 2015. 10: Signed by the Boston Red Sox as a free agent, August 14, 2015. 11: Signed by the Oakland Athletics as a free agent, November 20, 2015. 12: Acquired by the Los Angeles Dodgers along with OF Josh Reddick from Oakland in exchange for RH Jharel Cotton, RH Grant Holmes and RH Frankie Montas, August 1, 2016. 13: Signed by the Immesota Twins as a free agent, December 31, 2019. 14: Signed by the Tampa Bay Rays as a free agent, February 17, 2021.



## **CAREER FIELDING**

YEAR	POSITION	PCT	G	PO	Α	E	TC	DP
2005	Pitcher	1.000	10	1	1	0	2	0
2006	Pitcher	.900	17	2	7	1	10	0
2007	Pitcher	.867	32	4	22	4	30	0
2008	Pitcher	1.000	5	0	2	0	2	0
2009	Pitcher	.909	14	1	9	1	11	0
2010	Pitcher	-	6	0	0	0	0	0
2011	Pitcher	1.000	9	1	0	0	1	1
2012	Pitcher	1.000	25	4	4	0	8	1
2013	Pitcher	.875	63	3	4	1	8	0
2014	Pitcher	-	16	0	0	0	0	0
2015	Pitcher	.750	4	1	2	1	4	0
2016	Pitcher	.913	20	4	17	2	23	1
2017	Pitcher	.923	25	2	10	1	13	0
2018	Pitcher	1.000	25	1	12	0	13	0
2019	Pitcher	.909	13	2	8	1	11	0
2020	Pitcher	.800	8	0	4	1	5	0
Totals		.908	292	26	102	13	141	3

## **POSTSEASON PITCHING**

YEAR	SERIES	CLUB	W	L	ERA	G	GS	CG	SHO	SV	IP	Н	R	ER	HR	НВ	BB-I	SO	WP	ВК
2007	NLDS	CHC vs. ARI	0	1	9.00	1	1	0	0	0	3.0	6	3	3	1	1	2-0	3	0	0
2016	NLDS	LAD vs. WAS	0	1	6.43	2	2	0	0	0	7.0	9	5	5	1	2	4-1	13	0	0
	NLCS	LAD vs. CHC	1	0	0.00	1	1	0	0	0	6.0	2	0	0	0	0	2-0	6	0	0
2017	NLDS	LAD vs. ARI	0	0	4.50	1	1	0	0	0	4.0	3	2	2	1	0	3-0	4	0	0
	NLCS	LAD vs. CHC	0	0	1.80	1	1	0	0	0	5.0	3	1	1	1	0	1-0	8	1	0
	WS	LAD vs. HOU	0	0	2.08	2	2	0	0	0	8.2	7	2	2	1	0	4-2	12	0	0
2018	NLDS	LAD vs. ATL	0	0	4.15	1	1	0	0	0	4.1	4	2	2	0	0	5-0	3	0	0
	NLCS	LAD vs. MIL	0	0	1.50	2	1	0	0	0	6.0	4	1	1	0	0	4-0	7	0	0
	WS	LAD vs. BOS	0	0	1.42	1	1	0	0	0	6.1	1	1	1	0	1	3-0	7	0	0
2019	NLDS	LAD vs. WAS	0	0	3.38	1	1	0	0	0	2.2	2	1	1	0	0	4-0	2	0	0
Postse	ason Tota	ıls	1		3.06	13	12			0	53.0	41	18	18	- 5	4	32-3	65	1	

## **CAREER BATTING**

YEAR	CLUB	AVG	AB	R	Н	2B	3B	HR	RBI	SH	SF	HB	BB-I	SO	SB	CS	GDP	OBP	SLG
2005	Chicago-NL	.333	6	1	2	0	0	0	0	0	0	0	0-0	2	0	0	0	.333	.333
2006	Chicago-NL	.100	30	0	3	1	0	0	0	3	0	0	1-0	11	0	0	0	.129	.133
2007	Chicago-NL	.127	63	0	8	2	0	0	5	3	0	0	1-0	33	0	0	1	.141	.159
2008	Chicago-NL	.000	7	0	0	0	0	0	0	0	0	0	0-0	2	0	0	0	.000	.000
2009	Baltimore	.125	8	0	1	0	0	0	1	0	0	0	0-0	3	0	0	0	.125	.125
2016	Los Angeles-NL	.000	12	0	0	0	0	0	0	0	0	0	0-0	8	0	0	0	.000	.000
2017	Los Angeles-NL	.111	45	1	5	1	0	0	4	1	1	2	0-0	18	0	0	0	.146	.133
2018	Los Angeles-NL	.093	43	2	4	0	0	0	2	2	0	0	0-0	15	0	0	1	.093	.093
2019	Los Angeles-NL	.167	18	0	3	1	0	0	1	1	0	0	1-0	9	0	0	0	.211	.222
Major	League Totals	.112	232	4	26	5	0	0	13	10	1	2	3-0	101	0	0	2	.130	.134

## **LEFT-RIGHT BREAKDOWN**

		202	20			CAR	ER	
	AVG	AB	Н	HR	AVG	AB	Н	HR
vs. Left	.176	17	3	0	.216	853	184	21
vs. Right	.208	120	25	3	.226	2742	619	94



# BRENT HONEYWELL JR.

### Brent Lee Honeywell Jr.



OPENING DAY AGE 26 MAJOR LEAGUE SERVICE None

BORN 3/31/95 in Augusta, GA RESIDES Cochran, GA

CONTRACT STATUS Signed through 2021 SIGNING SCOUT Brian Hickman (Rays)

ACQUIRED Selected in Competitive Balance Round B of the 2014 Amateur Draft

#### X-RAY REPORT

- Of undergoing his fourth elbow surgery this offseason, Brent tweeted: "I'm a baller. And have had way worse. I'm feeling good. I owe it to the game of baseball to keep pushing."
- Although not on the active roster, he may have contributed to the 2020 postseason in a major way...Randy Arozarena wore Brent's boots for good luck during his historic October run.
- In visits to Atlanta's Turner Field growing up, Brent frequently "lounged" near the bullpen to talk to the pitchers, including Jonny Venters, Craig Kimbrel and Billy Wagner...he guaranteed to bullpen catcher Eddie Pérez that he'd play in the big leagues one day.
- Brent loved to play ding-dong-ditch as a kid until he and his best friend, Tyler, rang the doorbell of a house and the garage door opened to reveal a police cruiser with the lights on.
- Brent graduated from Franklin County High School in Royston, Ga. ...when he makes his major league debut, the school will have produced two major leaguers: Brent and Ty Cobb.
- His father, Brent Sr., played for three seasons in the Pirates minor league system...Brent Sr. pitched for Saint Leo University under coach Mike Marshall, who won the NL Cy Young Award as a reliever with the Dodgers in 1974... his father learned how to throw a screwball from Marshall and passed it on to Brent.

#### 2020 SEASON

 Underwent a decompression procedure on his right ulnar nerve on May 20 in Los Angeles, performed by Dr. Neal ElAttrache...Dr. ElAttrache and Dr. Steven Shin removed scar tissue from the area of the nerve.

- Added to the Rays 60-man player pool on Aug 27 and spent the summer at the alternate training site in Port Charlotte...was also part of the Rays 40-man player pool for the postseason.
- Underwent right elbow arthroscopic surgery on Dec 16, performed by Dr. ElAttrache...the minor procedure was done to relieve mild discomfort and is not expected to impact his 2021 season.
- Ranked by Baseball America as the No. 17 prospect in the Rays system following the season.

#### **CAREER HIGHLIGHTS**

- Is 31-19 with a 2.88 ERA (416-IP, 133-ER) and 458 SO (9.91 SO/9 IP) in 79 apps (78 starts) across four minor league seasons.
- Has not thrown a pitch in a professional game since Sep 3, 2017 at Gwinnett.
- In 2019, suffered a fracture of the right medial epicondyle (inside of the elbow) on June 8 while throwing a bullpen session in Port Charlotte... the next day, underwent surgery to repair the fracture, performed by Dr. James Andrews in Pensacola, Fla. ...his UCL was not damaged.
- Ranked by Baseball America as the No. 80 overall prospect in the minors following the season...
   was the No. 6 prospect in the Rays system...
   the publication also tabbed him as having the
   Best Changeup in the organization for a second consecutive year.
- In 2018, exited a live batting practice session in spring training with right forearm tightness, later diagnosed as a torn ulnar collateral ligament...underwent Tommy John surgery on Feb 27, performed by Dr. James Andrews.
- Ranked by Baseball America as the No. 23 overall prospect in the minors following the season...
   was the No. 2 prospect in the Rays system.



- In 2017, went 13-9 with a 3.49 ERA (136.2-IP, 53-ER) in 26 starts between Double-A Montgomery and Triple-A Durham, earning an April 16 promotion.
- Tied for 5th in the minors and led Rays minor leaguers with a career-high 172 SO, the most in the Rays system since Matt Moore (210) in 2011... tied for 2nd among Rays minor leaguers in wins, one shy of José Mujica (14)...ranked 9th in ERA.
- Led International League starters with a 11.06 SO/9 IP ratio...according to FanGraphs, generated swings-and-misses on 14.3 pct. of his pitches, highest in the league...ranked 2nd in the IL with 152 SO, behind teammate Ryan Yarbrough, and tied for 3rd with 12 wins.
- Was the starting pitcher for the U.S. team in the Futures Game in July at Marlins Park... became the first pitcher in the 19-year history of the game to win the Larry Doby Award as the game's Most Valuable Player.
- Went 1-0 with a 2.19 ERA (12.1-IP, 3-ER) in 2 starts in the IL postseason...got no decision in the Bulls series-clinching win in Game 4 of the IL Semifinals at Indianapolis (Pirates)...recorded 10 SO and did not allow a run over 6 IP of Game 3 in the Governors' Cup.
- Pitched out of the bullpen in the Bulls win over Memphis (Cardinals) in the Triple-A National Championship Game...did not allow a run in 2.2 IP before giving way to closer Diego Castillo.
- Named to the Rays Organizational All-Star Team by MLB.com.
- Ranked by Baseball America as the No. 14 overall prospect in the minors following the season...
   was the No. 1 prospect in the Rays system...the

- publication also tabbed him as having the Best Changeup in the IL in its Best Tools survey.
- In 2016, named Minor League Pitcher of the Year by the Rays Baseball Operations department...led Rays minor leaguers with a 2.34 ERA (115.1-IP, 30-ER) in 20 starts between Charlotte and Montgomery...named to the Florida State League midseason All-Star Team.
- Named the Rays Minor League Pitcher of the Month for April, going 2-0 with a 0.89 ERA (30.1-IP, 3-ER) and 31 SO in 5 starts.
- Made 5 starts for the Peoria Javelinas in the Arizona Fall League...named to the AFL All-Prospect Team and the AFL Rising Stars Game.
- Ranked by Baseball America as the No. 30 overall prospect in the minors following the season...
   was the No. 2 prospect in the Rays system.
- In 2015, was a Midwest League midseason All-Star for Class-A Bowling Green and earned a June 25 promotion to Charlotte...ranked 4th among Rays minor leaguers with 129 SO.
- In 2014, was named Most Valuable Player for Rookie-level Princeton by the Rays Baseball Operations department...ranked by Baseball America as having the Best Control in the organization following the season.

### **AMATEUR CAREER**

 Selected by the Rays following his freshman season at Walters State CC (Tenn.)...went 11-3 with a 2.81 ERA (83.1-IP, 26-ER) and 102 SO, earning second team NJCAA All-American honors.

## **CAREER PITCHING**

YEAR	CLUB	W	L	ERA	G	GS	CG	SHO	SV	IP	н	R	ER	HR	НВ	BB-I	SO	WP	ВК
2014	Princeton	2	1	1.07	9	8	0	0	0	33.2	19	7	4	1	1	6-0	40	1	0
2015	Bowling Green	4	4	2.91	12	12	0	0	0	65.0	53	27	21	3	4	12-0	76	5	1
	Charlotte	5	2	3.44	12	12	1	1	0	65.1	57	26	25	2	2	15-0	53	1	1
2016	Charlotte	4	1	2.41	10	10	0	0	0	56.0	43	16	15	5	1	11-0	64	1	0
	Montgomery	3	2	2.28	10	10	0	0	0	59.1	51	16	15	4	1	14-0	53	1	0
2017	Montgomery	1	1	2.08	2	2	0	0	0	13.0	4	3	3	1	2	4-0	20	0	0
	Durham	12	8	3.64	24	24	0	0	0	123.2	130	55	50	11	2	31-0	152	7	1
2018									lnj	ured-Did	Not Pi	tch							
2019									lnj	ured-Did	Not Pi	tch							
2020									lnj	ured–Did	Not Pi	tch							
Minor	League Totals	31	19	2.88	79	78	1	1	0	416.0	357	150	133	27	13	93-0	458	16	3

1: Selected by the Tampa Bay Rays in Competitive Balance Round B of the 2014 Amateur Draft...signed by Brian Hickman.



# KEVIN KIERMAIER

Kevin James Kiermaier (KEER-my-er)



BATS **LEFT** 

THROWS RIGHT

**HEIGHT 6'1"** 

**WEIGHT 205** 

**OPENING DAY AGE 30** 

MAJOR LEAGUE SERVICE 6 years, 131 days

BORN 4/22/90 in Fort Wayne, IN

RESIDES Tampa, FL

CONTRACT STATUS Fifth year of a six-year contract through 2022 plus one club option for 2023 SIGNING SCOUT Tom Couston (Rays)

ACQUIRED Selected in the 31st round of the 2010 Amateur Draft

#### X-RAY REPORT

- Kevin and his wife, Marisa, are expecting their second child in March, a sibling for Karter (2).
- For the second straight year, Kevin received the Paul C. Smith Champion Award last season given to the club's most exemplary professional... he joined John Flaherty as the only Rays to be recognized with the honor by the Tampa Bay Chapter of the BBWAA in back-to-back years.
- He set a personal best when he hauled in a 43-pound buffalo carp at 2 a.m. while bowfishing in Wisconsin in 2019...he made the catch from his custom boat, christened "Outlaw Bowfishing" or "The OB" for short...his previous best was 38 pounds from the year before.
- Kevin works closely with the Children's Dream Fund—a foundation based in St. Petersburg that makes dreams come true for children with life-threatening illnesses...Kevin donated \$25,000 to sponsor six children, known as "Kiermaier's Kids," whose experiences included trips to Disney World, a Queen concert and working on cars...he was also the 2019 Rays nominee for the Roberto Clemente Award and allocated the associated charitable gift to the Ronald McDonald House in St. Petersburg.
- Kevin works out with the University of Tampa baseball program during a typical offseason... to show his gratitude, he donates gloves, bats and cleats, and treats the team to several steak dinners each year...Rays first base coach and UT product Ozzie Timmons also works with the program over the winter, giving outfield, baserunning and hitting instruction.
- His older brother, Dan, was promoted to head groundskeeper for the Cubs ahead of the 2020 season...he's been with the Cubs since 2016...

- Kevin was disappointed that changes to the 2020 schedule prevented him from tearing up his brother's turf.
- Kevin maintains his claim as "Tampa's most dedicated Purdue fan"...after two All-American seasons in junior college, he originally signed a letter of intent to play for the Boilermakers before signing with the Rays.

### **2020 SEASON**

- Tied for 3rd among major league outfielders with 10 Defensive Runs Saved, behind TEX Joey Gallo (13) and MIN Byron Buxton (11).
- His six outfield assists tied for 3rd in the majors and were one shy of the major league leaders, TOR Teoscar Hernández and BOS Alex Verdugo.
- Avoided the IL for the first time since 2015.
- Was one of four players in the majors with multiple walk-off hits, joining CHC Javier Báez, CLE César Hernández and CIN Joey Votto...both came in a span of 22 games (20 starts), compared to one in his first 682 career games (622 starts).
- Both walk-off hits were against the Blue Jays, becoming the fifth player in franchise history with two walk-off hits against the same team in a single season...joined José Lobaton (2013 vs. TOR), Johnny Damon (2011 vs. MIN), B.J. Upton (2007 vs. TOR) and Travis Lee (2003 vs. BAL).
- Homered in three straight games from Aug 30– Sep 1 at MIA/NYY, his only 3 HR in the regular season...it was the fourth time in his career he homered in three straight games, first since Sep 12-15, 2017 vs. NYY/BOS...this came on the heels of opening the season without a homer in 85 AB.
- Hit .270 (20-for-74) with 3 HR on the road, compared to .156 (10-for-64) with 0 HR at home.



- Made his sixth straight Opening Day roster, all starts in center field...with his sixth Opening Day start, tied for 3rd in club history behind Evan Longoria (9) and Carl Crawford (8).
- On July 26 vs. TOR, snapped a 0-for-11 skid to start the season with a walk-off, 2-run triple in the 10th inning off Shun Yamaguchi.
- On Aug 22 vs. TOR, delivered a walk-off single in the 10th inning off Anthony Bass for a 5-4 win.
- POSTSEASON: Hit .255 (14-for-55) with 3 HR and 7 RBI in 18 games (17 starts), including 2 HR in the World Series...did not start in Games 4-6 of the ALCS against the Astros due to a left hand contusion sustained on a hit by pitch.
- In Game 3 of the ALDS at NYY, hit the second homer of his postseason career, a year to the date from the first...was a 3-run homer off Masahiro Tanaka in the 4th inning, breaking a 1-1 tie.
- In Game 4 of the World Series vs. LAD, hit a game-tying, solo homer off Pedro Báez in the 7th inning and singled and scored the game-tying run in the 9th inning...became the sixth player all-time to hit a game-tying homer in the World Series out of the No. 9 spot, first since MIN Chili Davis in Game 3 of the 1991 World Series at ATL.

### MOST DEFENSIVE RUNS SAVED, MLB CENTER FIELDERS, 2020

	INNINGS	DRS
Byron Buxton, MIN	313.1	11
Kevin Kiermaier, TB	350.2	10
Luis Robert, CWS	483.0	8

# DEFENSIVE RUNS SAVED LEADERS, MLB, 2015-20

	POS.*	INNINGS	DRS
Andrelton Simmons, ATL/LAA	SS	6,087.1	123
Kevin Kiermaier, TB	CF	5,033.0	121
Mookie Betts, BOS/LAD	RF	6,865.0	116
Nolan Arenado, COL	3B	7,148.0	90
Matt Chapman, OAK	3B	3,647.0	81
* PRIMARY POSITI	ON PLAYED (DE	RS TOTALS ALL PO	SITIONS)

#### MOST TRIPLES, MLB, 2014-20

Dee Strange-Gordon, LAD/MIA/SEA	49
Charlie Blackmon, COL	46
Kevin Kiermaier, TB	44
Adam Eaton, CWS/WAS	38
Brett Gardner, NYY	36

## **CAREER HIGHLIGHTS**

 Is the longest-tenured among current Rays and the 4th-longest-tenured Ray of all-time behind Evan Longoria, Carl Crawford and Ben Zobrist.

- Since the start of his first full season in the majors (2015), his 121 Defensive Runs Saved lead major league outfielders and are the 2nd-most in the majors behind Andrelton Simmons (123).
- Despite only 729 career games at the major league level, his 135 Defensive Runs Saved already rank 7th since the metric was introduced by Baseball Info Solutions in 2003.
- Is one of eight players to win a Gold Glove after being drafted in the 30th round or later and the sixth to win it at least three times.
- Leads the AL with 44 3B since 2014, and ranks 3rd in the majors since then behind Dee Strange-Gordon (49) and Charlie Blackmon (46)...ranks 2nd in Rays history behind Carl Crawford (105).
- In 2019, claimed the Rawlings AL Gold Glove Award for center field...won the award over finalists BOS Jackie Bradley Jr. and LAA Mike Trout...marked his third Gold Glove Award, tying Evan Longoria for the most in club history.
- Became the third center fielder to win three (or more) Gold Glove Awards since Rawlings began awarding them to individual outfield positions in 2011, joining Adam Jones (2012-14) and Ender Inciarte (2016-18).
- His 13 Defensive Runs Saved were the most among AL center fielders, ahead of MIN Byron Buxton (10) and CLE Oscar Mercado (10).
- In Baseball America's Best Tools survey of major league managers, coaches and executives, was ranked as the AL's 2nd-best Defensive Outfielder behind MIN Byron Buxton and 2nd-best Outfield Arm behind OAK Ramon Laureano.
- Was on the 10-day IL (thumb) from July 21-30, his fourth consecutive year with an injury, though his 129 games were his most since 2015.
- Hit 14 HR, one shy of tying his career high, and tied for 8th in the majors with 7 3B.
- On May 23 at CLE, hit an inside-the-park, 3-run homer in the 6th inning...was the second insidethe-park homer of his career, following May 31, 2014 at BOS (off Alex Wilson).
- On July 31 at BOS, hit a 2nd-inning solo homer off Rick Porcello on his first pitch seen after his reinstatement from the 10-day IL.
- POSTSEASON: Started all 6 games in center field...in Game 3 of the ALDS vs. HOU, his 3-run homer off Zack Greinke in the 2nd inning gave the Rays their first lead of the series...was the Rays first postseason homer at Tropicana Field since José Lobaton's walk-off in Game 3 of the 2013 ALDS vs. BOS, and the two were hit to nearly identical spots...in Game 4 vs. HOU, recorded an outfield assist on an 8-6-2 putout.





WILL VRAGOVIC / TAMPA RAY RAYS

- In 2018, missed significant time for a third consecutive season...missed 57 games from April 16– June 18 with a torn ligament in his right thumb.
- Despite the missed time, ranked 3rd in the AL with 9 3B, one shy of teammate Mallex Smith and CWS Yolmer Sánchez.
- Won his second Wilson Defensive Player of the Year Award in center field (2016)...despite his missed time, his 13 Defensive Runs Saved in center field tied for 3rd in the majors to MIL Lorenzo Cain (18) and ATL Ender Inciarte (17).
- On the first pitch on Opening Day vs. BOS, caught a fly ball in left-center to rob Mookie Betts...covered 129 feet in 6.3 seconds, according to StatCast, and was awarded a 5-Star Catch... was given a 6 pct. catch probability.
- On June 25 vs. WAS, hit the second grand slam
  of his career, off Gio Gonzalez...was the first time
  a Rays lefty hit a grand slam off a left-handed
  pitcher since Matt Joyce on May 25, 2012 at
  BOS...it was the fourth time in club history the
  Rays got a grand slam from a leadoff hitter.
- In 2017, established a career high in home runs for a third consecutive year.
- Appeared in 98 games with 95 starts, all in center field...was on the injured list from June 9-Aug 17 with a right hip fracture, missing 61 games.

- After being reinstated from the 60-day IL, hit .306/.352/.517 (45-for-147) with 5 2B, 1 3B, 8 HR and 19 RBI in 36 games (35 starts).
- Ranked 2nd among major league center fielders with 22 Defensive Runs Saved.
- Despite his 22 DRS, his 6 errors ranked 3rd among major league center fielders...all six came from April 26-June 8, matching his total from his previous 235 games...three of his errors led to "little league home runs"...made 3 errors in the 4-game series from May 8-11 vs. KC.
- On March 20, signed a six-year contract with a club option for 2023...the deal was worth a guaranteed \$53.5 million and could raise to \$66.15 million with the option and incentives.
- On April 9 vs. TOR, was ejected by home plate umpire Mike Muchlinski for arguing balls and strikes, his first career ejection.
- On April 19 vs. DET, his 4 runs were a career high and the most by a Ray since Wil Myers exactly three years prior—on April 19, 2014 vs. NYY.
- On May 31 at TEX, his 9th-inning homer was the sixth time in club history there was a game-tying homer with 2 outs in the 9th inning, first since Dan Johnson on Sep 28, 2011 vs. NYY ("Game 162").
- On Sep 15 vs. BOS, made a diving catch in the 9th inning and leaping catch in the 10th, robbing



Jackie Bradley Jr. and Mookie Betts of extra-base hits...homered in the 14th, the third time in club history there was a game-tying homer in extras and the latest in a game the Rays ever got one.

- In 2016, claimed the Rawlings AL Gold Glove Award for center field for a second straight year...won the award over finalists TOR Kevin Pillar and BOS Jackie Bradley Jr.
- Joined SEA Ichiro Suzuki (2001-02) as the only AL outfielders to win a Gold Glove in each of their first two full seasons in the majors, dating back to when the awards were first presented in 1957.
- Won the Wilson Defensive Player of the Year Award in center field.
- His 25 Defensive Runs Saved led major league center fielders and ranked 2nd among all players behind BOS Mookie Betts (30).
- Established career highs with 21 SB and 40 BB despite missing 48 games with a left hand fracture...his 12 HR were a career high at the time.
- Returned from the injured list for the club's first game after the All-Star break...in the second half, his 7 outfield assists tied HOU Jake Marisnick for most among AL center fielders.
- On May 21 at DET, sustained two fractures in his left hand while diving for James McCann's single in the 5th inning...underwent surgery on May 24, performed by Dr. Doug Carlan in St. Petersburg...played a pair of rehab games for Class-A Charlotte and was reinstated from the injured list on July 15 vs. BAL.
- Compiled a career-long 13-game hitting streak from Aug 27-Sep 9, batting .407 (22-for-54).
- On Sep 8 at NYY, recorded the first multi-HR game of his career with solo shots off CC Sabathia in his first two trips to the plate... became the first Rays left-handed hitter with 2 HR vs. LHP in the same game since Johnny Damon on Aug 29, 2011 at TOR.
- On Sep 16 at BAL, robbed Hyun Soo Kim of a potential grand slam in the 7th inning as the ball deflected off his glove and fell to the warning track for a RBI single.
- In 2015, claimed his first Rawlings Gold Glove Award...won the award over finalists TOR Kevin Pillar and LAA Mike Trout...was later announced as the Rawlings AL Platinum Glove Award winner as the best defender at any position.
- Named Defensive Player of the Year in the Esurance MLB Awards.
- Led all major league players with 38 Defensive Runs Saved—the highest mark since 2003, when Baseball Info Solutions started tracking it.

- Led major league center fielders with 15 outfield assists, one shy of the club record for a center fielder (B.J. Upton in 2008).
- Ranked 3rd in the AL with 7.4 Wins Above Replacement, trailing only LAA Mike Trout (9.4) and TOR Josh Donaldson (8.8).
- On April 24 vs. TOR, circled the bases on an error by Steve Tolleson...according to the Elias Sports Bureau, he was the first player in club history to score on a four-base error and the first to do it in the majors since NYM Jason Bay on April 21, 2011 vs. HOU.
- On Aug 31 at BAL, robbed Manny Machado of a leadoff homer in the 1st inning...just two weeks earlier, on Aug 14 at TEX, he robbed Prince Fielder of a potential home run.
- Recorded his first walk-off RBI on Sep 20 vs.
   BAL, when he delivered an infield single in the 9th inning off Zack Britton.
- For the second straight year, was the Rays recipient of the MLB Alumni Association's Heart and
  Hustle Award...the award honors active players
  who demonstrate a passion for the game of
  baseball and best embody the values, spirit and
  tradition of the game...it is also the only award in
  MLB that is voted on by former players.
- Appeared in 108 games in 2014, including 89 starts (57-RF, 32-CF)...min. 100 games, his .450 SLG and .765 OPS both led the team...began the season with Triple-A Durham and had two brief stints in the majors (April 11-12, May 17-21) before being recalled for good on May 28.
- Was one of three finalists for the Rawlings AL Gold Glove Award for right field, won by BAL Nick Markakis...was one of three rookies chosen as a Gold Glove finalist, along with CIN Billy Hamilton and BOS Jackie Bradley Jr.
- Named to Baseball America's All-Rookie Team, alongside outfielders HOU George Springer and CIN Billy Hamilton.
- His 8 3B led AL rookies and were the most by a Rays rookie since Akinori Iwamura posted a club-rookie-record 10 3B in 2007.
- Min. 100 games, his .450 SLG ranked 3rd among AL rookies, trailing CWS José Abreu (.581) and MIN Danny Santana (.472)...it was the highest by a Rays rookie since Evan Longoria (.531) in 2008.
- On April 12 at CIN, in his first major league start, threw out Joey Votto at home...the assist preserved a 1-0 lead for Alex Cobb and the Rays held on to win by the same score.
- Collected his first major league hit on May 17 at LAA, an infield single off C.J. Wilson...the next day, hit his first career homer, a 2-run, oppo-



- site-field shot in the 7th inning off Mike Morin... earlier in that game, made a leaping catch against the right-center field wall to rob Erick Aybar of extra bases and earn the top Web Gem on ESPN's Baseball Tonight.
- Hit an inside-the-park home run on May 31 at BOS, the first player to do so within his first 10 games since CWS Joe Borchard in 2002... became the first visiting player to hit an insidethe-park home run at Fenway Park since BAL David Newhan on July 21, 2004.
- Claimed the No. 1 spot on ESPN SportsCenter's
   Top 10 Plays twice in a span of 10 days...on June
   11 vs. STL, his bases-loaded, inning-ending
   diving catch in right-center field robbed Peter

   Bourjos...on June 20 vs. HOU, dove for a George
   Springer foul ball near the Rays bullpen.
- On July 9 vs. KC, went 4-for-4 with a grand slam, the first Rays rookie to record 4 hits and a slam... became the first rookie since Baseball Reference data is available (1908) with 4 hits and a grand slam from the No. 9 spot in the batting order.
- Despite playing only 34 games for Durham, was ranked by Baseball America as the Best Defensive Outfielder in the International League in its Best Tools survey.
- In 2013, was used as a late-inning defensive replacement in the Game 163 tiebreaker at TEX and the AL Wild Card Game at CLE.
- Was not included on the ALDS roster.
- Selected off the Durham roster on Sep 30, the day of Game 163...became the first player to make his major league debut in a single-game tiebreaker and just the second to make his major league debut in his team's 163rd game of a season (or later), according to the Elias Sports Bureau... the other was NYY Elvio Jiménez in their 164th and final game of the 1964 season.
- Caught Joe Maddon's attention in spring training when he delivered a 2-run double in the
  Rays spring home opener and hustled into second base after being accidentally tripped by the
  first baseman...was a minor league call up that
  day as the Rays played split-squad games.
- Spent most of the season at Double-A
   Montgomery before a late-July promotion to
   Durham...hit a combined .295 (150-for-508) with
   89 runs and 21 SB in 136 games.
- Named Most Valuable Player for Montgomery by the Rays Baseball Operations department, batting .307 (114-for-371) in 97 games.
- Named to the Southern League midseason and postseason All-Star teams.

- Started all eight of the Bulls postseason games and scored a team-high 6 runs...delivered a 2-run homer and RBI single in the Bulls 7-0 win at Pawtucket (Red Sox), clinching the Governors' Cup.
- Named Defensive Player of the Year by the Rays Baseball Operations department for a second consecutive year.
- Ranked by Baseball America as the No. 10 prospect in the Rays system following the season...
  the publication also tabbed him as the Best
  Defensive Outfielder and Best Outfield Arm in
  the organization.
- Started the 2012 season with Class-A Charlotte, but missed 63 games due to a pair of injuries... broke his left middle finger on a bunt attempt in the second game of the season...returned in June, but 10 days later broke the hamate bone in his right hand on a swing...received a lateseason promotion to Durham.
- Played 23 games for the Phoenix Desert Dogs in the Arizona Fall League.
- In 2011, recorded a career-high 27 SB for Class-A Bowling Green...played for the Canberra Cavalry in the Australian Baseball League...ranked by Baseball America as the Best Defensive Outfielder in the organization following the season...in 2010, hit a team-high .303 for Rookie-level Princeton...his 7 3B ranked 2nd in the Appalachian League.

#### AMATEUR CAREER

- Selected in the 31st round (941st overall) of the 2010 Amateur Draft...only four players in club history have been drafted later and reached the majors with the Rays: Ryan Garton (34th round) in 2012, Joey Gathright (32nd round) in 2001, Chad Gaudin (34th round) in 2001 and Travis Phelps (89th round) in 1996.
- In 2010, as a sophomore at Parkland College in Champaign, Ill., he hit. 426 with 17 HR, 71 RBI and 91 runs in 56 games while the Cobras finished 5th in the nation with a 50-13 record.
- As a freshman in 2009, hit .429 with 13 3B, 13
  HR, 50 RBI and 84 runs in 54 games...the Cobras
  won the National Junior College championship
  with a 49-9 mark.



CA			ш	ICL	16
LA	RE	1-14		U	10

HITS	HOME RUNS	RUNS	STRIKEOUTS
4, 2x-last 9/8/16 at NYY	2, 3x-last 9/5/18 at TOR	4, 4/19/17 vs. DET	4, 2x-last 5/29/17 at TEX
HITTING STREAK	RBI	WALKS	STOLEN BASES

#### **HOME RUN HIGHLIGHTS**

GRAN	D C	A	TIC.	19

6/25/18 vs. WAS (Gio Gonzalez); 7/9/14 vs. KC (Yordano Ventura) MULTI-HR GAMES (3)

2 - 9/5/18 at TOR; 8/23/17 vs. TOR; 9/8/16 at NYY

#### LEADOFF (3)

9/24/17 at BAL (Chris Tillman); 9/12/17 vs. NYY (Sonny Gray); 8/20/17 vs. SEA (Yovani Gallardo)

INSIDE-THE-PARK (2)

5/23/19 at CLE (Adam Plutko); 5/31/14 at BOS (Alex Wilson)

## **CAREER BATTING**

YEAR	CLUB	AVG	G	АВ	R	н	2B	3B	HR	RBI	SH	SF	нв	BB-I	SO	SB	cs	GDP	ОВР	SLG
2010	Princeton	.303	57	218	44	66	- <u>2B</u>	7		16	<del></del> 1	0	3	24-2	54	17	5	4	.380	.431
2010	Bowling Green	.241	120	402	54	97	11	8	4	39	9	3	8	37-0	99	27	10	3	.316	.338
_			57				7	_			_	_	-		38					
2012	Charlotte	.260		177	16	46		6	0	12	7	0	2	26-0		10	4	1	.361	.367
	GCL Rays	.167	2	6	0	1	0	0	0	0	0	0	0	0-0	2	0	0	0	.167	.167
	Durham	.333	4	9	2	3	0	0	0	1	0	0	0	3-0	1	0	0	0	.500	.333
2013	Montgomery	.307	97	371	65	114	14	9	5	28	4	3	8	31-3	61	14	11	3	.370	.434
	Durham	.263	39	137	24	36	7	6	1	13	0	1	2	14-0	26	7	1	0	.338	.423
	Tampa Bay		1	0	0	0	0	0	0	0	0	0	0	0-0	0	0	0	0		
2014	Durham	.305	34	128	28	39	7	2	3	13	2	1	0	12-0	23	11	1	1	.362	.461
	Tampa Bay	.263	108	331	35	87	16	8	10	35	5	2	3	23-2	71	5	4	3	.315	.450
2015	Tampa Bay	.263	151	505	62	133	25	12	10	40	2	2	2	24-0	95	18	5	7	.298	.420
2016	Tampa Bay	.246	105	366	55	90	20	2	12	37	0	1	7	40-1	74	21	3	5	.331	.410
	GCL Rays	.000	1	2	0	0	0	0	0	0	0	0	0	1-0	1	0	0	0	.333	.000
	Charlotte	.667	2	3	2	2	1	0	0	0	0	0	0	2-0	0	0	0	0	.800	1.000
2017	Tampa Bay	.276	98	380	56	105	15	3	15	39	4	1	5	31-2	99	16	7	3	.338	.450
	Charlotte	.125	7	24	2	3	1	1	0	1	0	0	0	2-0	7	0	1	0	.192	.250
2018	Tampa Bay	.217	88	332	44	72	12	9	7	29	2	2	6	25-2	91	10	5	4	.282	.370
	Charlotte	.500	2	6	1	3	0	1	0	0	0	0	0	2-0	0	0	0	0	.625	.833
	Durham	.364	3	11	2	4	1	0	0	1	0	0	0	2-0	2	1	0	0	.462	.455
2019	Tampa Bay	.228	129	447	60	102	20	7	14	55	1	1	5	26-2	104	19	5	8	.278	.398
	Charlotte	.125	2	8	1	1	1	0	0	3	0	0	0	1-0	3	0	0	0	.222	.250
2020	Tampa Bay	.217	49	138	16	30	5	3	3	22	0	0	1	20-1	42	8	1	2	.321	.362
Minor	League Totals	.276	427	1502	241	415	58	40	15	127	23	8	23	157-5	317	87	33	12	.352	.398
Major	League Totals	.248	729	2499	328	619	113	44	71	257	14	9	29	189-10	576	97	30	32	.307	.413

1: Selected by the Tampa Bay Rays in the 31st round of the 2010 Amateur Draft...signed by Tom Couston.



## **CAREER FIELDING**

YEAR	POSITION	PCT	G	PO	Α	E	TC	DP
2013	Center Field	-	1	0	0	0	0	0
2014	Right Field	.966	68	137	3	5	145	1
	Center Field	.990	42	100	2	1	103	1
	Left Field	-	1	0	0	0	0	0
2015	Center Field	.988	148	410	15	5	430	3
	Right Field	1.000	2	2	0	0	2	0
2016	Center Field	.993	104	264	7	2	273	1
2017	Center Field	.976	97	242	5	6	253	1
2018	Center Field	1.000	88	232	5	0	237	1
2019	Center Field	.985	125	250	6	4	260	1
2020	Center Field	1.000	46	86	6	0	92	0
Totals	Center Field	.989	651	1584	46	18	1648	8
	Right Field	.966	70	139	3	5	147	1
	Left Field		1	0	0	0	0	0

## **POSTSEASON BATTING**

YEAR	SERIES	CLUB	AVG	G	AB	R	Н	2B	3B	HR	RBI	SH	SF	НВ	BB-I	SO	SB	CS	GDP	OBP	SLG
2013	ALWC	TB vs. CLE	-	1	0	0	0	0	0	0	0	0	0	0	0-0	0	0	0	0	-	
2019	ALWC	TB vs. OAK	.000	1	4	0	0	0	0	0	0	0	0	0	0-0	1	0	0	0	.000	.000
	ALDS	TB vs. HOU	.167	5	18	1	3	1	0	1	3	0	0	0	0-0	6	0	0	0	.167	.389
2020	ALWC	TB vs. TOR	.143	2	7	1	1	0	0	0	0	0	0	0	0-0	0	0	0	0	.143	.143
	ALDS	TB vs. NYY	.235	5	17	2	4	2	0	1	4	0	0	0	0-0	5	0	0	0	.235	.529
	ALCS	TB vs. HOU	.167	5	12	1	2	2	0	0	0	0	0	1	0-0	6	0	1	0	.231	.333
	WS	TB vs. LAD	.368	6	19	4	7	1	0	2	3	0	0	0	1-0	6	0	0	0	.400	.737
Postse	eason Tota	ıls	.221	25	77	9	17			4	10		0	1	1-0	24		1		.241	.455

## **LEFT-RIGHT BREAKDOWN**

			2020			CAREER							
	AVG	AB	Н	HR	RBI	AVG	AB	Н	HR	RBI			
vs. Left	.158	19	3	0	5	.245	677	166	13	82			
vs. Right	.227	119	27	3	17	.249	1822	453	58	175			



HARRY HOW / GETTY IMAGES



Brandon Lowe

# BRANDON LOWE

Brandon Norman Lowe (rhymes with "now")

BATS LEFT THROWS RIGHT HEIGHT 5'10"

OPENING DAY AGE 26

MAJOR LEAGUE SERVICE 2 years, 58 days

BORN 7/6/94 in Suffolk, VA

RESIDES College Grove, TN

CONTRACT STATUS **Third year of a six-year contract plus two club options for 2025 and 2026**SIGNING SCOUT **Lou Wieben (Rays)** 

ACQUIRED Selected in the third round of the 2015 Amateur Draft

## X-RAY REPORT

- Brandon and Austin Meadows, along with their wives, were roommates last spring in Port Charlotte...Brandon received an urgent call from his wife, Madison, to say a brush fire was threatening their neighborhood...Meadows was scratched from that day's lineup as the two rushed home...he said, "I felt like I was in NASCAR. Last thing we heard was 'we can't get out, there's smoke everywhere' and I was terrified what might actually happen."...the fire destroyed 220 surrounding acres but the couples safely returned to the house the next day.
- Brandon stayed in shape waiting for the 2020 season to begin by taking batting practice in a homemade garage setup...Madison, a former softball standout at Maryland, threw to him... he posted a clip of her working up-and-in on Twitter and she shared it, asking, "Why did you not show me dicing you with my cutter?"
- Brandon is the unofficial taste-tester for Sweet and Lowe Bakery, a home business Madison started in June 2020 after photos of her desserts gained traction on her social media accounts... she creates custom bakes out of their kitchen... Brandon sometimes pitches in with the dishes.
- He and Madison built a country home in College Grove, Tenn....they live there in the offseason with their dog, Collie, a miniature bernedoodle a mix of a Bernese mountain dog and poodle.
- Brandon maximizes the power potential in his body by implementing a routine of drills using bands and bungee cords to promote posture, balance and the transfer of energy...he uses these to create awareness and feel with his swing.
- Brandon launched the "Home Runs for Hope" program in 2019...for each home run Brandon

hits, he and Madison donate \$100 to the Crisis Center of Tampa Bay, matched by the Rays Baseball Foundation...his 14 HR last season raised \$2,800...mental health has heavily impacted his family and he wants to ensure no one feels helpless when dealing with mental health issues.

**WEIGHT 185** 

• Brandon discovered his key to success while in the minor leagues, which he shared with the Tampa Bay Times..."A big thing has been eating applesauce. When I got to Triple-A Durham, I was struggling and they had those GoGo squeezes in the fridge and I was like, 'Ah, applesauce. I haven't had a lot of fruits lately.' Had one, ended up hitting a home run. Had 3 hits that day. And I was like, 'Tve got to have applesauce tomorrow.' The next day, I [homered twice], and I just absolutely took off."

### 2020 SEASON

- Won the Don Zimmer Award, given to the club's Most Valuable Player...was the second player to win Outstanding Rookie and then MVP the next season, joining Jorge Cantú in 2004-2005.
- Named second team All-MLB, with NYY DJ LeMahieu receiving first team honors...the teams were selected with voting split between fans and an MLB-appointed panel of experts, including media, former players and executives.
- Ranked among AL leaders in homers (14, tied for 7th), slugging pct. (.554, 9th) and OPS (.916, 8th)... led the team in those categories as well as runs (36), hits (52), RBI (37) and extra-base hits (25).
- Hit .317 (19-for-60) with 4 HR and 9 RBI in his last 18 games after ending an 0-for-22 slump.
- Appeared in 56 games and made 49 starts (35-2B, 7-RF, 4-LF, 3-DH).



- Led major league second basemen (min. 50 pct. of games there) with 14 HR, ahead of MIL Keston Hiura (13)...ranked 1st with 37 RBI and 25 XBH and 3rd with 36 runs and 25 BB.
- His 14 HR and 37 RBI resulted in a 162-game pace of 38 HR and 100 RBI...the only primary second basemen in major league history to reach those numbers are SEA Robinson Canó (39 HR, 103 RBI) in 2016, CHC Ryne Sandberg (40 HR, 100 RBI) in 1990 and STL/CHC Rogers Hornsby three times (1929, 1925, 1922).

#### MLB LEADERS. SECOND BASE. **2020** (MIN. 50 PCT. OF GAMES AT 2B) HOME RUNS Brandon Lowe, TB 14 Keston Hiura, MIL 13 Robinson Canó, NYM 10 DJ LeMahieu, NYY 10 Rougned Odor, TEX 10 RRI Brandon Lowe, TB 37 Keston Hiura, MIL 32 Robinson Canó, NYM 30 Rougned Odor, TEX 30 **EXTRA-BASE HITS** Brandon Lowe, TB 25 Cavan Biggio, TOR 24 César Hernández, CLE 23

- Hit the 30th homer of his career in his 146th game, the 3rd-fastest Ray to get there, according to Stats LLC, behind Evan Longoria (126th career game) and Jonny Gomes (133rd game)...recorded his 100th RBI in his 151st game, 2nd-fastest in club history behind Longoria (135th game).
- Became the first Rays player with 8 HR through 24 games since Carlos Peña (10) in 2009.
- Hit 6 HR vs. LHP, the most "left-on-left" homers in the majors...had six vs. lefties in 2018-19.
- Made his second consecutive Opening Day roster but did not start.
- On July 25 vs. TOR, hit a go-ahead, 2-run triple in the 8th inning...marked the first time the Rays hit a go-ahead triple that late in a game since Denard Span on Opening Day 2018 vs. BOS.
- On Aug 9 vs. NYY, his game-tying solo homer off James Paxton in the 7th inning was the second of back-to-back homers with Mike Brosseau.
- Named AL Player of the Week for Aug 10-16, his first career weekly honor...hit .448/.500/1.000
   (13-for-29) with 4 2B, 4 HR and 10 RBI in 7 games.
- Homered in four consecutive games from Aug 12-15 at BOS/TOR...was the seventh player in club history to homer in four straight games,

- first since Evan Longoria (4) from June 2-5, 2016 at MIN...joined Fred McGriff in 1999 as the only Rays to do it with multiple hits in each game.
- On Sep 6 vs. MIA, recorded his first career walkoff RBI with a sacrifice fly off Brandon Kintzler in the 10th inning...was the fourth walk-off sacrifice fly in club history and first since Willy Aybar on June 27, 2009 vs. FLA.
- On Sep 16 vs. WAS, hit a game-tying homer off Daniel Hudson in the 9th inning...was the second Ray all-time to hit a game-tying homer with the team down to its final strike, joining Dan Johnson in "Game 162" on Sep 28, 2011 vs. NYY.
- POSTSEASON: Hit .118 (9-for-76) with 4 HR and 8 RBI in 20 games (19 starts)...all 4 HR came in his last 9 games, including three in the World Series.
- Went 0-for-18 with 7 SO in the ALDS against the Yankees, the most at-bats without a hit in a single postseason series in major league history.
- His 3 HR in the World Series tied SF Jeff Kent in 2002 and LAD Davey Lopes in 1978 for the 2nd-most as a second baseman (while playing the position) in a single World Series behind PHI Chase Utley (5) in 2009.
- In Game 2 of the World Series at LAD, homered in the 1st and 5th innings for the seventh multi-HR game in Rays postseason history and first in the World Series...became the sixth second baseman (7th time) with a multi-HR game in the World Series, joining PHI Chase Utley (twice) in 2009, SF Jeff Kent in 2002, LAD Davey Lopes in 1978, LAD Charlie Neal in 1959 and NYY Tony Lazzeri in 1932.
- According to Stats LLC, became the second player in major league history with a multi-HR game in the World Series after entering the game with a sub-200 avg. in that postseason (min. 30 PA)...the other: BAL Eddie Murray in the clinching win in 1983 at PHI.
- In Game 4 vs. LAD, hit a go-ahead, 3-run homer off Pedro Báez in the 6th inning.

#### **CAREER HIGHLIGHTS**

- In 2019, named to the AL All-Star Team...voted the club's Outstanding Rookie by the Tampa Bay Chapter of the BBWAA...his 17 HR ranked 3rd in club history for a rookie, behind Evan Longoria (27) in 2008 and Jonny Gomes (21) in 2005, despite 68 games on the injured list.
- Finished 3rd in the AL Rookie of the Year race behind unanimous winner HOU Yordan Álvarez and BAL John Means.



- Min. 300 PA, his .514 SLG was the 2nd-highest in AL history by a rookie middle infielder, behind BOS Nomar Garciaparra (.534) in 1997.
- Since 2005, only three other AL rookie middle infielders have matched his home run total: NYY Gleyber Torres (24) in 2018, HOU Carlos Correa (22) in 2015 and CWS Alexei Ramirez (21) in 2008.

66

Man, he can hit a ball a long way and really hard. His wrists...he just whips the ball. He may not look the part, but he generates tremendous power.

> KEVIN CASH Rays Inside Pitch

- 99 -
- Fouled a ball off his right shin on July 2 vs. BAL, sustaining a right shin bone bruise, then was removed from his Aug 21 rehab game with Triple-A Durham with a left quadriceps strain, a separate and unrelated injury...reinstated from the 60-day IL on Sep 22, appearing in 6 games (5 starts) to end the season.
- At the time of his injury, led the Rays with 16 HR and 49 RBI and ranked 2nd among major league rookies in both categories...his 16 HR tied Evan Longoria in 2008 for the most by a Rays rookie before the All-Star break...was on pace to break the club rookie record for homers before his injury.
- In Baseball America's annual Best Tools survey of major league managers, coaches and executives, was ranked as the AL's 2nd-best Defensive Second Baseman behind NYY DJ LeMahieu.
- On March 20, signed a six-year contract through 2024, with club options for the 2025 and 2026 seasons...the deal will pay him at least \$24 million, and up to \$49 million if options are exercised and incentives are reached...it was the fourth time the Rays signed a player with less than a year of service time to a long-term extension, following Chris Archer (2014), Matt Moore (2011) and Evan Longoria (2008).
- Named AL Rookie of the Month for April, the first Ray to win it since Wil Myers in September 2013...the winners were based on stats covering both March and April...led AL rookies in March/ April with a .289 avg., .350 OBP, .567 SLG, .917 OPS, 17 runs, 26 hits, 6 HR, 12 XBH and 17 RBI.
- Made his first Opening Day roster, starting at designated hitter and batting cleanup.
- On April 12 at TOR, hit a pair of 2-run homers for the first multi-HR game of his career...his first

- homer reached the 500 Level at Rogers Centre, becoming the smallest player, by both height and weight, ever to homer to the 500 Level.
- His 6 HR in April were a club rookie record, passing Steven Souza Jr. (4) in 2015.
- On May 2 at KC, hit a 2-run homer in the 9th inning off Wily Peralta to give the Rays a 3-1 lead...the homer came just minutes after he was named the AL Rookie of the Month for April.
- On May 8 vs. ARI, struck out five times in a 13-inning loss, the first 5-SO game in club history...from May 8-10 vs. ARI/NYY, struck out in eight straight plate appearances to tie Tomás Pérez from April 28-30, 2006 for the club record.
- Hit safely in 12 consecutive games from April 22-May 8, one shy of tying the longest hitting streak by a rookie in franchise history.
- Won the Al Lopez Award, presented to the club's most outstanding rookie in spring training...led the Grapefruit League with 8 2B, ranked 2nd with 17 RBI, tied for 2nd with 11 XBH, tied for 3rd with 20 hits and ranked 3rd with 37 total bases...hit .377/.411/.698 (20-for-53) in 18 games.
- ALL-STAR GAME: Added to the AL All-Star
  Team as an injury replacement for LAA Tommy
  La Stella, but did not play due to his own injury...
  despite his injury, went to Cleveland to enjoy
  the All-Star Game festivities and experience but
  endured an upsetting moment when veteran
  broadcaster Joe Buck mispronounced his name
  during pregame introductions.
- Became the fourth rookie in franchise history selected to the All-Star Team, joining Evan Longoria in 2008, Lance Carter in 2003 and Rolando Arrojo in 1998.
- POSTSEASON: Entered the AL Wild Card Game at OAK as a pinch-hitter in the 3rd inning and remained in the game at second base...started the first 4 games of the ALDS...in Game 1 at HOU, made a 5th-inning error leading to two unearned runs...in Game 3 vs. HOU, homered off Zack Greinke on the first pitch of the 4th inning.
- In 2018, selected from Durham on Aug 4 and remained with the Rays through season's end, his first career major league action...appeared in 43 games and made 36 starts (24-2B, 7-LF, 5-RF).
- Totaled 28 HR and 101 RBI between Double-A Montgomery, Durham and the Rays.
- Hit .297/.391/.558 (113-for-380) with 31 2B, 22 HR and 76 RBI in 100 games between Montgomery and Durham, earning a June 7 promotion to the Triple-A level...at the time of his selection to the majors, his 31 2B tied for 7th among all minor leaguers and his 54 XBH ranked 5th.



- Began his major league career hitless through 19 AB, the 2nd-longest to begin a career in club history behind Stephen Vogt (0-for-25) in 2012... after snapping the skid on Aug 15, hit .273/.357/ .527 (30-for-110) with 6 HR and 25 RBI in 37 games (30 starts) through season's end.
- On Aug 5 vs. CWS, became the second player since Baseball Reference data is available (1908) to play both left field and second base in his major league debut, following OAK Tyler Ladendorf on April 8, 2015 vs. TEX.
- On Aug 15 at NYY, recorded his first career hit, a 2nd-inning RBI single off Luis Cessa...on Aug 28 at ATL, hit his first career home run, on a 2-2 pitch from Julio Teheran in the 6th inning.
- Began the season with Montgomery and was named to the Southern League midseason
   All-Star Team...ranked 2nd among Rays minor leaguers with 22 HR and tied for 4th with 76 RBI.
- Named to the Rays Organizational All-Star Team by MLB.com for a second consecutive year.
- Ranked by Baseball America as the No. 93 overall prospect in the minors following the season...was the No. 8 prospect in the Rays system...named by the publication to its Triple-A All-Star Team.
- In 2017, became the first player in Stone Crabs history to win the Florida State League Most Valuable Player Award...named Most Valuable Player for Class-A Charlotte by the Rays Baseball Operations department.
- Selected to the FSL midseason All-Star Team... despite a stint on the injured list and an Aug 2 promotion to Montgomery, tied for the FSL lead with 34 2B and ranked 3rd with 46 XBH.
- Named the Rays Minor League Hitter of the Month for May, batting .308 (28-for-91) with 9 2B, 6 HR and 14 RBI.
- Played 16 games for the Surprise Saguaros in the Arizona Fall League.
- Ranked by Baseball America as the No. 16 prospect in the Rays system following the season.
- In 2016, began his professional career with Class-A Bowling Green.

#### AMATEUR CAREER

 Selected out of the University of Maryland...as a redshirt sophomore, helped lead the Terrapins to a program-record 42 wins and a second consecutive appearance in the NCAA Super Regionals... suffered a broken fibula in the final game of the season, rounding first base on a single... expected to be passed over in the draft and was

- on crutches when he learned he was taken by the Rays in the third round.
- Ranked by Baseball America as the No. 2 second baseman in the draft.
- Hit .331 (83-for-251) with 18 2B, 9 HR, 53 RBI and 11 SB as a redshirt sophomore...led the team in doubles, tied for the team lead in RBI and stolen bases and ranked 2nd in home runs.
- Missed his freshman season at Maryland due to a torn ACL.

#### **CAREER HIGHS** HITS RUNS 3. 9x-last 9/16/20 vs. WAS 3. 5x-last 8/21/20 vs. TOR WALKS HITTING STREAK 12G, 4/22/19 - 5/8/19 2, 6x-last 9/17/20 at BAL HOME RUNS STRIKEOUTS 2, 2x-last 6/9/19 at BOS 5. 5/8/19 vs. ARI STOLEN BASES 4. 4/12/19 at TOR 2.9/11/20 vs. BOS HOME RUN HIGHLIGHTS

MULTI-HR GAMES (2)

LEADOFF (1)

2 - 6/9/19 at BOS; 4/12/19 at TOR

5/7/19 vs. ARI (Taylor Clarke)

OPPONENTS

#### **CAREER BATTING**

YEAR	CLUB	AVG	G	AB	R	Н	2B	3B	HR	RBI	SH	SF	HB	BB-I	SO	SB	CS	GDP	OBP	SLG
2016	Bowling Green	.248	107	379	67	94	15	3	5	42	3	2	5	60-1	77	6	3	6	.357	.343
2017	Charlotte	.311	90	315	62	98	34	3	9	46	0	2	3	47-2	65	6	3	2	.403	.524
	Montgomery	.253	24	95	8	24	5	1	2	12	1	2	1	2-0	26	1	1	0	.270	.389
2018	Montgomery	.291	54	199	37	58	17	1	8	41	0	3	3	35-1	55	8	2	3	.400	.508
	Durham	.304	46	181	36	55	14	0	14	35	0	1	1	22-0	47	0	1	1	.380	.613
	Tampa Bay	.233	43	129	16	30	6	2	6	25	0	1	2	16-0	38	2	1	3	.324	.450
2019	Tampa Bay	.270	82	296	42	80	17	2	17	51	0	1	5	25-0	113	5	0	1	.336	.514
	GCL Rays	.000	2	4	0	0	0	0	0	0	0	0	0	0-0	2	0	0	0	.000	.000
	Charlotte	.167	2	6	2	1	1	0	0	2	0	0	1	1-0	0	0	0	0	.375	.333
	Durham	.143	2	7	0	1	0	0	0	0	0	0	0	0-0	2	0	0	0	.143	.143
2020	Tampa Bay	.269	56	193	36	52	9	2	14	37	0	2	4	25-0	58	3	0	2	.362	.554
Minor	League Totals	.279	327	1186	212	331	86	8	38	178	4	10	14	167-4	274	21	10	12	.372	.461
Major	League Totals	.262	181	618	94	162	32	6	37	113	0	4	11	66-0	209	10	1	6	.342	.513

<sup>1:</sup> Selected by the Tampa Bay Rays in the third round of the 2015 Amateur Draft...signed by Lou Wieben.

## **CAREER FIELDING**

YEAR	POSITION	PCT	G	PO	Α	E	TC	DP
2018	Second Base	.990	28	47	57	1	105	19
	Left Field	1.000	11	8	0	0	8	0
	Right Field	1.000	5	8	0	0	8	0
2019	Second Base	.989	69	107	161	3	271	49
	First Base	1.000	5	38	3	0	41	4
	Right Field	1.000	5	3	0	0	3	0
	Left Field	1.000	2	2	0	0	2	0
2020	Second Base	.984	44	54	68	2	124	21
	Right Field	1.000	7	16	0	0	16	0
	Left Field	1.000	5	5	0	0	5	0
	First Base	-	1	0	0	0	0	0
Totals	Second Base	.988	141	208	286	6	500	89
	Left Field	1.000	18	15	0	0	15	0
	Right Field	1.000	17	27	0	0	27	0
	First Base	1.000	6	38	3	0	41	4

## **ALL-STAR GAME BATTING**

Υ	'EAR	CLUB	AVG	G	AB	R	н	2B	3B	HR	RBI	SH	SF	НВ	BB-I	50	SB	CS	GDP	OBP	SLG

2019 AL, Cleveland

Selected-Did Not Play (Injured)

## **POSTSEASON BATTING**

YEAR	SERIES	CLUB	AVG	G	AB	R	Н	2B	3B	HR	RBI	SH	SF	HB	BB-I	SO	SB	CS	GDP	OBP	SLG
2019	ALWC	TB vs. OAK	.000	1	3	0	0	0	0	0	0	0	0	0	0-0	2	0	0	0	.000	.000
	ALDS	TB vs. HOU	.250	4	16	1	4	1	0	1	1	0	0	0	1-0	8	0	0	1	.294	.500
2020	ALWC	TB vs. TOR	.250	2	8	0	2	0	0	0	0	0	0	0	0-0	1	0	0	0	.250	.250
	ALDS	TB vs. NYY	.000	5	18	0	0	0	0	0	1	0	0	0	4-0	7	0	0	0	.182	.000
	ALCS	TB vs. HOU	.154	7	26	4	4	0	0	1	1	0	0	0	1-0	10	0	0	1	.185	.269
	WS	TB vs. LAD	.125	6	24	3	3	0	0	3	6	0	0	0	1-0	10	0	0	0	.160	.500
Postse	stseason Totals		.137	25	95	- 8	13	1	0	- 5	9		0		7-0	38		0	2	.196	.305

## **LEFT-RIGHT BREAKDOWN**

			2020				L.	AKEEK		
	AVG	AB	Н	HR	RBI	AVG	AB	Н	HR	RBI
vs. Left	.300	50	15	6	9	.250	148	37	12	26
vs. Right	.259	143	37	8	28	.266	470	125	25	87



# JOSH LOWE

Joshua Edward Lowe (low)



ACQUIRED Selected in the first round (13th overall) of the 2016 Amateur Draft

#### X-RAY REPORT

- Josh is the younger brother of former Rays first baseman Nate Lowe...the two were teammates with Class-A Bowling Green and Class-A Charlotte in the Rays system...they have a close relationship but have always been competitive.
- When Josh makes his Rays debut, he and Nate will become the second set of brothers to each play for the Rays, joining shortstop Julio Lugo (2003-06) and right-handed pitcher Ruddy Lugo (2006-07)...Julio and Ruddy spent about three months on the roster together in 2006 before Julio was traded to the Dodgers.
- Josh's father, David, was selected by the Mariners in the fifth round in 1986 out of Satellite Beach (Fla.) High School, but instead accepted an appointment to the U.S. Naval Academy...David played football and baseball at Navy as a linebacker and pitcher...he went on to serve as a Navy pilot for 20 years.
- One of the family's favorite stories involves a game of catch and a broken window...when the two brothers were young, they were warned not to attempt knuckleballs in the backyard... moments later, Josh uncorked a sidearm knuckler that sailed directly through a back window.
- Josh picked up cycling as a way to stay in shape during the delayed start to the 2020 season... he and Nate both purchased road bikes, with Josh opting for a Trek...he estimates putting around 30-40 miles on it weekly.
- Josh played football through his junior year of high school as a wide receiver and sometimes quarterback...his days under center came to an end when he "started making too many completions to the other team."
- He enjoys golf and takes advantage of the Florida weather to play year-round.

#### 2020 SEASON

- Was part of the Rays 60-man player pool and spent the summer at the alternate training site in Port Charlotte.
- Ranked by Baseball America as the No. 16 prospect in the Rays system following the season... the publication also tabbed him as the Best Defensive Outfielder in the organization for a third consecutive year...earned the nod for Best Outfield Arm for the second time (2017).
- Rated by The Athletic's Keith Law as the No. 59 prospect in baseball entering 2021.

#### CARFER HIGHLIGHTS

- In 2019, named to the midseason Southern League All-Star Team...tied for 5th in the SL with 18 HR, ranked 3rd with 30 SB and 9th with 62 RBI...also ranked among the SL's Top 10 with 70 runs, 45 XBH, 198 total bases and 59 BB.
- Tied for 3rd among Ravs minor leaguers in home runs, tied for 7th in RBI, tied for 2nd in extrabase hits and ranked 3rd in stolen bases.
- Named to the Rays Organizational All-Star Team by MLB.com.
- Hit .327 (17-for-52) with 2 HR and 11 RBI for the Salt River Rafters in the Arizona Fall League... named to the AFL Rising Stars Game.
- Underwent right shoulder debridement surgery in November.
- Ranked by Baseball America as the No. 11 prospect in the Rays system following the season.
- Spent the 2018 season with Charlotte...from June 29 through the end of the season, hit .273/.387/.407 (41-for-150) in 43 games.
- Ranked by Baseball America as the Best Athlete in the organization for a third straight year.



- In 2017, ranked 4th among Rays minor leaguers with 22 SB...spent the season with Bowling Green...moved from third base to center field.
- Ranked by Baseball America as the No. 11 prospect in the Rays system following the season.
- Split the 2016 season between the GCL Rays and Rookie-level Princeton, batting .249 (43-for-173) with 5 HR and 26 RBI in 54 games.
- Ranked by Baseball America as the Best Infield Arm in the organization.
- His older brother, Nate, was selected by the Rays in the 13th round of the 2016 Amateur Draft out of Mississippi State University.

before signing with the Rays...hit .391 with

11 HR and 39 RBI as a senior and named the Gatorade Baseball Player of the Year for Georgia.

 Ranked by Baseball America as the No. 2 Power Hitter, No. 2 Infield Arm and No. 2 Athlete among high school players in the draft.

#### AMATEUR CAREER

 The Pope (Ga.) High School graduate signed a letter of intent to play at Florida State University

### CAREER BATTING

YEAR	CLUB	AVG	G	AB	R	Н	2B	3B	HR	RBI	SH	SF	HB	BB-I	SO	SB	CS	GDP	OBP	SLG
2016	GCL Rays	.258	28	93	14	24	6	1	2	15	0	1	0	20-1	27	1	1	0	.386	.409
	Princeton	.238	26	80	11	19	0	2	3	11	0	3	0	17-0	32	1	1	0	.360	.400
2017	Bowling Green	.268	118	456	60	122	26	2	8	55	4	5	0	42-0	144	22	8	5	.326	.386
2018	Charlotte	.238	105	399	62	95	25	3	6	47	1	4	4	47-2	117	18	6	2	.322	.361
2019	Montgomery	.252	121	448	70	113	23	4	18	62	6	3	3	59-0	132	30	9	1	.341	.442
2020										Dio	d Not	Play								
141	Language Tatala	050	200	4477	047	272		40	~~	400		47	ݓ	405.3	450		~=	$\overline{}$	227	200

.253 398 1476 217 373 80 12 37 190 11 16 Minor League Totals 7 185-3 452 72


1: Selected by the Tampa Bay Rays in the first round (13th overall) of the 2016 Amateur Draft...signed by Milt Hill.





## MANUFI **MARGOT**

Manuel Margot Gómez (man-WEHL mahr-GO)



OPENING DAY AGE 26

BATS RIGHT

MAJOR LEAGUE SERVICE 4 years, 12 days

BORN 9/28/94 in San Cristobal, DR

RESIDES San Cristobal, DR

CONTRACT STATUS Signed through 2021

SIGNING SCOUT Manny Nanita and Craig Shipley (Red Sox)

ACQUIRED From the San Diego Padres along with C/OF Logan Driscoll in exchange for RH Emilio Pagán, 2/8/20

THROWS RIGHT

### X-RAY REPORT

- Manuel navigated personal adversity during the 2020 season...he and his family were inside a rental car that caught fire, needing a bystander's help to safely escape before the car exploded... his father, Enmanuel, passed away in August after a bout with COVID-19...his father was a close friend and mentor, and the two spoke often before and after games...in his second game back from the bereavement list, he notched 4 hits and drove in what would be the winning run.
- Manuel and Willy Adames formed a close bond in their first season as teammates; rooming together, cooking and helping each other stay ready during the shutdown...Adames helped Manuel overcome the challenges he faced personally and professionally.
- He made one of the postseason's top grabs last year, crashing over the right field railing at Petco Park during Game 2 of the ALCS...he also belted a 3-run homer earlier in the game...when asked which was his favorite, he said, "Definitely the home run. The home run didn't hurt."...soon after, the catch was commemorated with an officially-licensed T-shirt.
- He twice made headlines late in his rookie season for his large pieces of bubble gum...in an August game against the Phillies, his gum fell out of his mouth and caused a brief delay when the batter and pitcher noticed it on the center field grass...just over a month later, he managed to keep his gum in his mouth but casually blew a bubble while tracking down a fly ball.
- Manuel began riding horses at a young age...he
  was afforded the opportunity to do so as his late
  father worked on a farm...he still finds time to

- ride his own horse named Pencoté...he described it as his "favorite thing to do" to the San Diego Union-Tribune.
- Manuel has nine brothers and two sisters...three
  of his brothers signed minor league deals in the
  states before him: Emilio (Dodgers), "Junior"
  (Indians) and Pedro (Athletics).
- Manuel and his wife, Rachell, married on Christmas Eve 2016...they have two sons, Diamond (3) and Matthew (1).

#### 2020 SEASON

- Acquired from the Padres early in spring training...appeared in 47 games and made 37 starts (18-CF, 10-RF, 9-LF)...after a slow start, hit .321/.374/.411 (36-for-112) in 36 games (28 starts) from Aug 10 through season's end.
- Was on the bereavement list from Aug 4-6 following the death of his father, Enmanuel... placed on the COVID-19 Related IL on Aug 7 for intake screening and reinstated on Aug 9.
- Tied for 2nd in the AL with 12 SB behind KC Adalberto Mondesi (24)...had 10 SB in 14 games from Aug 25-Sep 15, tied for most in the majors.
- Was the only Ray with a bunt hit and had five of them, tied for 4th in the majors.
- Hit .294 (25-for-85) in 27 games on the road and .233 (14-for-60) in 20 games at home.
- Hit .556 (15-for-27) in 7 games (6 starts) against the Red Sox, with multiple hits in his first 5 starts...was the third player in club history with multiple hits in five straight starts against them, joining Aubrey Huff (6) from Aug 3-12, 2004 and Carl Crawford (5) from May 2-10, 2009.



- Made his fourth consecutive Opening Day roster...started on Opening Day in left field, after his first three came in center field (with SD).
- On Aug 10 at BOS, his 4 hits passed his total from his first 11 games (9 starts) combined (3)... became the first visiting player with 4 hits (or more) in his Fenway Park debut since BAL Jonathan Schoop in 2014.
- Added a second 4-hit game in the series finale on Aug 13 at BOS...totaled 10 hits in the 4-game series at Fenway Park, tied for the 2nd-most by a Ray in a single series behind Carl Crawford (11) from Aug 6-9, 2007 at DET.
- On Aug 25 vs. BAL, his 2nd-inning homer was his first since Sep 11, 2019 vs. CHC (with SD), going 107 AB in between...was the second of back-to-back homers with Hunter Renfroe.
- POSTSEASON: Hit .276/.344/.552 (16-for-58)
  with 5 HR and 11 RBI in 19 games (18 starts)...
  since RBI became an official stat (1920), he and
  NYY Giancarlo Stanton in 2020 are the only
  players with at least 10 RBI in the regular season
  to match or exceed their total in the postseason.
- In Game 1 of the Wild Card Series vs. TOR, hit a 2-run homer off A.J. Cole in the 7th inning and joined Evan Longoria in Game 1 of the 2008 ALDS vs. CWS as the only Rays to homer in their first career postseason game...became the third Rays hitter all-time with multiple hits in his first career postseason game, joining Longoria and Akinori Iwamura in 2008.
- In Game 2 of the ALCS vs. HOU, hit a 3-run homer in the 1st inning...crashed over the right field railing to make an inning-ending catch in the 2nd on a foul ball by George Springer.
- In Game 6 of the ALCS vs. HOU, became the first player in major league history to have a multi-HR game in the postseason after hitting 1 HR (or fewer) during the regular season, according to the Elias Sports Bureau...it was the sixth multi-HR game in Rays postseason history.
- In the 4th inning of Game 5 vs. LAD, attempted the 14th straight steal of home in World Series history...was the first attempt since STL Lonnie Smith was caught in Game 6 of the 1982 World Series vs. MIL and only the fifth attempt since 1922...he came within inches of completing the first successful straight steal of home in a World Series game since BRO Jackie Robinson in Game 1 of the 1955 World Series at NYY.

## **CAREER HIGHLIGHTS**

 In 2019, appeared in 151 games and made 98 starts, all in center field, in his third full season

- in the majors...established career highs in games, runs (59), walks (38) and stolen bases (20) while his 12 HR were one shy of tying a career high.
- Ranked 2nd among NL center fielders with

   a.992 fielding pct., trailing MIL Lorenzo Cain
   (.994)...ranked 7th among major league outfielders in StatCast's "Outs Above Average" metric
   (11) and 4th in its metric measuring best outfielder "jumps" at +1.6 feet above average.
- His 20 SB ranked 9th in the NL...was successful on 20 of 24 attempts, 6th-best rate in the NL.
- Hit .330/.420/.466 (34-for-103) against lefties, 7th in the NL in avg. and 6th in on-base pct. (min. 100 AB)...in comparison, hit .200/.260/.359 (59-for-295) against right-handed pitchers.
- Was on the paternity list from April 19-20 for the birth of his second son, Matthew.
- On Aug 3 at LAD, hit the first pinch-hit homer of his career in the 8th inning off Walker Buehler.
- Played for the Toros del Este in the Dominican Winter League for a sixth consecutive year.
- In 2018, led Padres outfielders with 123 starts, 1,111 innings and a .990 fielding pct...missed
   9 games from April 11-20 with bruised ribs.
- Tied for 4th in the NL with a career-high 8 3B.
- Hit .304 (56-for-184) with runners on base and .313 (30-for-96) with RISP.
- On July 8 at ARI, became the first Padres outfielder to reach base safely six times since Tony Gwynn (6) on Aug 4, 1993 vs. SF...recorded a career-high 5 hits in the 16-inning win...at 23 years, 283 days, was the youngest Padres outfielder with a 5-hit game since Leron Lee in 1971.
- Hit safely in a career-high 10 consecutive games from July 13-29, batting .378 (14-for-37).
- In 2017, finished 6th in the NL Rookie of the Year race, receiving one second-place vote and two third-place votes...achieved this despite missing over a month with a right calf strain.
- Made his first career Opening Day roster...led NL rookies with 39 multi-hit games and 17 SB.
- Tied for 5th in the NL with 7 3B.
- Ended the season with four leadoff homers, tied for 3rd in the NL and the most by a major league rookie since LAA Mike Trout (5) and CIN Zack Cozart (4) in 2012...was the 2nd-most in Padres history behind Will Venable (5) in 2011.
- In the Padres home opener on April 7 vs. SF, his first career homer was a leadoff shot off Matt Cain...homered again in the 3rd inning, joining Carmelo Martinez in 1985 as the only Padres with multiple homers in the home opener...



- at 22 years, 191 days, was the youngest with a multi-HR game for the Padres since César Crespo (22.124) on Sep 24, 2001 at COL.
- Hit a second leadoff homer on April 11 at COL, becoming the first rookie with two in his team's first 9 games since CHC Lou Brock in 1962.
- Named NL Player of the Week for July 24-30, batting .500 (14-for-28) with 2 2B, 1 3B, 3 HR and 6 RBI...recorded multiple hits in six of his 7 games...the honor came on the heels of his July 23 reinstatement from the paternity list.
- Named to Baseball America's All-Rookie Team, alongside outfielders BOS Andrew Benintendi and NYY Aaron Judge.
- In 2016, spent the entire minor league season with Triple-A El Paso but recalled on Sep 21 and appeared in 10 games and made 8 starts for the Padres, his first career major league action.
- Made his major league debut as a pinch-runner on Sep 21 vs. ARI...the next day vs. SF, made his first start and went 0-for-4...his first career hit came on Sep 24 vs. SF, a single off Derek Law.
- Led the Pacific Coast League with 12 3B, tied for 1st with 98 runs and ranked 5th with 30 SB...also led the league with 18 outfield assists.
- Ranked among Padres minor leaguers in triples (1st), runs (tied for 1st) and stolen bases (2nd).
- For a second straight year, started in center field for the World Team in the Futures Game in July...robbed Cardinals prospect Carson Kelly of a home run in right-center field.
- Named to the Pacific Coast League postseason All-Star Team and the Padres Organizational All-Star Team by MLB.com.
- Named Most Valuable Player of the Pacific Coast League postseason, helping El Paso win the league title...hit .350/.409/.650 (14-for-40) with 3 2B, 3 3B, 1 HR and 4 RBI in 9 games.
- Ranked by Baseball America as the No. 24 overall prospect in the minors following the season, his third straight year among the Top 100...was the No. 2 prospect in the Padres system.
- Split the 2015 season—his last in the Red Sox system—between Class-A Salem and Double-A Portland, batting .276 (121-for-439) with 6 HR and 50 RBI...led Red Sox minor leaguers with 73 runs and ranked 2nd with 39 SB.
- Began the season on a stretch of 62 consecutive at-bats without a strikeout
- Named Eastern League Player of the Week for Aug 31-Sep 7 after hitting for the cycle on Sep 6 vs. New Britain (Rockies).

- Acquired by the Padres on Nov 13 as the key piece of the Craig Kimbrel trade.
- In 2014, was one of five minor leaguers with at least 10 HR and 40 SB...split the season between Class-A Greenville and Salem...led Red Sox minor leaguers with 42 SB.
- In 2013, tied for 6th in the New York-Penn League with 18 SB despite left knee tendinitis that sidelined him from July 25-Aug 15.
- In 2012, began his professional career with the DSL Red Sox...his 33 SB ranked 3rd in the league and 3rd among Red Sox minor leaguers...won the organization's Latin American program Player of the Year Award.
- Recorded 6 RBI in his first professional game with a single, triple and home run.

#### **CAREER HIGHS**

HITS

5, 7/8/18 at ARI
HITTING STREAK

10G. 7/13/18 - 7/29/18

HOME RUNS

2, 2x-last 8/11/17 at LAD

5, 8/7/18 at MIL

RUNS

3, 2x-last 8/22/17 at STL **WALKS** 

4, 7/13/19 vs. ATL

STRIKEOUTS

3, 8x-last 9/16/20 vs. WAS STOLEN BASES

2, 7x-last 9/10/20 vs. BOS

#### **HOME RUN HIGHLIGHTS**

#### MULTI-HR GAMES (2)

2 - 8/11/17 at LAD; 4/7/17 vs. SF

#### LEADOFF (6)

4/14/19 at ARI (Zack Greinke); 6/24/18 at SF (Dereck Rodríguez); 7/27/17 vs. NYM (Chris Flexen); 5/13/17 at CWS (Dylan Covey); 4/11/17 at COL (Antonio Senzatela); 4/7/17 vs. SF (Matt Cain)

#### PINCH-HIT (1)

8/3/19 at LAD (Walker Buehler)



#### **CAREER BATTING**

YEAR	CLUB	AVG	G	AB	R	Н	2B	3B	HR	RBI	SH	SF	НВ	BB-I	SO	SB	CS	GDP	OBP	SLG
2012	DSL Red Sox	.285	68	260	49	74	10	7	4	45	0	5	8	36-1	25	33	9	5	.382	.423
2013	Lowell	.270	49	185	29	50	8	2	1	21	5	3	1	22-1	40	18	8	0	.346	.351
2014	Greenville	.286	99	370	61	106	20	5	10	45	4	0	2	37-0	49	39	13	7	.355	.449
	Salem	.340	16	50	4	17	5	0	2	14	1	2	1	2-0	5	3	2	1	.364	.560
2015	Salem	.282	46	181	35	51	6	5	3	17	2	3	1	11-0	15	20	5	4	.321	.420
	Portland	.271	64	258	38	70	21	4	3	33	0	2	1	21-1	36	19	8	4	.326	.419
2016	El Paso	.304	124	517	98	157	21	12	6	55	5	4	4	36-0	64	30	11	2	.351	.426
	San Diego	.243	10	37	4	9	4	1	0	3	0	0	0	0-0	7	2	0	0	.243	.405
2017	San Diego	.263	126	487	53	128	18	7	13	39	1	4	2	35-0	106	17	7	6	.313	.409
	El Paso	.150	5	20	1	3	0	1	0	4	0	0	0	3-0	4	2	0	0	.261	.250
2018	San Diego	.245	141	477	50	117	26	8	8	51	1	7	2	32-4	88	11	10	9	.292	.384
2019	San Diego	.234	151	398	59	93	19	3	12	37	3	0	2	38-1	88	20	4	6	.304	.387
2020	Tampa Bay	.269	47	145	19	39	9	0	1	11	0	1	0	13-0	25	12	4	0	.327	.352
Minor	League Totals	.287	471	1841	315	528	91	36	29	234	17	19	18	168-3	238	164	56	23	.349	.423
Major	League Totals	.250	475	1544	185	386	76	19	34	141	5	12	6	118-5	314	62	25	21	.304	.390

<sup>1:</sup> Signed by the Boston Red Sox as a free agent, July 2, 2011...signed by Manny Nanita and Craig Shipley. 2: Acquired by the San Diego Padres along with LH Logan Allen, INF Carlos Asuaje and RH Javy Guerra from Boston in exchange for RH Craig Kimbrel, November 13, 2015. 3: Acquired by the Tampa Bay Rays along with C/OF Logan Driscoll from San Diego in exchange for RH Emilio Pagán, February 8, 2020.

## **CAREER FIELDING**

YEAR	POSITION	PCT	G	PO	Α	E	TC	DP
2016	Center Field	1.000	9	26	0	0	26	0
	Right Field	1.000	1	5	0	0	5	0
2017	Center Field	.989	123	273	6	3	282	0
2018	Center Field	.990	136	286	2	3	291	0
2019	Center Field	.992	135	249	2	2	253	0
2020	Center Field	.979	21	47	0	1	48	0
	Left Field	.958	18	23	0	1	24	0
	Right Field	1.000	15	22	0	0	22	0
Totals	Center Field	.990	424	881	10	9	900	0
	Left Field	.958	18	23	0	1	24	0
	Right Field	1.000	16	27	0	0	27	0

## POSTSEASON BATTING

YEAR	SERIES	CLUB	AVG	G	AB	R	Н	2B	3B	HR	RBI	SH	SF	HB	BB-I	SO	SB	CS	GDP	OBP	SLG
2020	ALWC	TB vs. TOR	.429	2	7	2	3	0	0	1	3	0	0	0	0-0	1	0	0	0	.429	.857
	ALDS	TB vs. NYY	.111	4	9	1	1	0	0	1	2	0	0	0	1-0	1	0	0	0	.200	.444
	ALCS	TB vs. HOU	.261	7	23	4	6	0	0	3	6	1	0	1	2-0	8	0	0	0	.346	.652
	WS	TB vs. LAD	.316	6	19	3	6	1	0	0	0	0	0	0	2-0	9	2	1	0	.381	.368
Postse	ason Tota	ls	.276	19	58	10	16	1	0	5	11	1	0	1	5-0	19	2	1	0	.344	.552

## **LEFT-RIGHT BREAKDOWN**

			2020				C	AREER		
	AVG	AB	Н	HR	RBI	AVG	AB	Н	HR	RBI
vs. Left	.222	36	8	1	2	.273	439	120	8	39
vs. Right	.284	109	31	0	9	.241	1105	266	26	102

# CHRIS MAZZA

Christopher James Mazza (MAZZ-uh)



**OPENING DAY AGE 31** 

BATS RIGHT

THROWS RIGHT

**HEIGHT 6'4"** 

**WEIGHT 190** 

MAJOR LEAGUE SERVICE 162 days

BORN 10/17/89 in Walnut Creek, CA

**RESIDES Nashville, TN** 

CONTRACT STATUS Signed through 2021

SIGNING SCOUT Elliott Strankman (Twins)

ACQUIRED From the Boston Red Sox along with LH Jeffrey Springs and cash considerations in exchange for C Ronaldo Hernández and INF Nick Sogard, 2/17/21

#### X-RAY REPORT

- Until he made his major league debut. Chris spent each offseason working for his father's masonry business in California...the company's services include brick repair, bricklaying, brickwork, custom stonework installation and decorative wall construction...he said working for his father replaced his offseason lifting program: "Pick up 80-pound sacks of mortar, all the brick, you've got to move the material, make scaffolding. You do not want to go to the gym afterward. That was my strength and conditioning."
- Chris is a third cousin of National Baseball Hall of Famer Joe DiMaggio and Red Sox Hall of Famer Dom DiMaggio...he met Joe once at a family reunion when he was 6 years old but "didn't realize who he actually was at the time"... he made his Red Sox debut at Yankee Stadium and took time before the game to snap a photo of Joe DiMaggio's plaque in Monument Park, according to the Boston Globe.
- Chris and his wife, Callie, married in November 2020 at Saddle Woods Farm in Murfreesboro

#### 2020 SFASON

- Made 9 apps (6 starts) over three stints in his first season with the Red Sox...was on the active roster from July 27-Aug 5, Aug 16 and Aug 29 through the end of the season.
- Went 1-1 with a 3.68 ERA (22-IP. 9-ER) in 6 apps (4 starts) in September...this stretch lowered his ERA from 7.88 to 4.80.
- On Aug 1 at NYY, made his Red Sox debut with 2.2 scoreless innings of relief in a 5-2 loss.
- On Aug 16 at NYY, made his second app of the season and first career start...allowed 4 runs in

3 IP-including a 2-run homer by Mike Ford in the 3rd inning-and suffered the loss.

#### CAREER HIGHLIGHTS

- In 2019, made 9 apps over five stints with the Mets, his first career major league action.
- Recorded 5 outs (or more) in six of 9 apps.
- Selected to the Mets roster on June 26...made his major league debut on June 29 vs. ATL, yielding 1 run in 4 IP out of the bullpen...became the fourth pitcher in Mets history to make his major league debut in a relief app of 4 IP (or more).
- In the season finale on Sep 29 vs. ATL, recorded his first career win...got a double play grounder on his only pitch, and the Mets won on a walkoff homer in the bottom of the 11th inning.
- Spent time in the minors with Double-A Binghamton and Triple-A Syracuse...went 3-5 with a 3.61 ERA (99.2-IP, 40-ER) in 18 apps (17 starts) between the two levels.
- Named to the International League midseason All-Star Team
- Twice was named IL Pitcher of the Week.
- Made 6 apps (2 starts) for the Toros del Este in the Dominican Winter League.
- Claimed off waivers by the Red Sox on Dec 20.
- In 2018, pitched in the minors in the Marlins and Mariners organizations, with stints in the independent Pacific Association and Atlantic League in between...signed by the Mariners on Aug 15.
- Made 4 starts for Double-A Arkansas to end the season...named Texas League Pitcher of the Week for Aug 27-Sep 2.
- Selected by the Mets from the Mariners in the Triple-A phase of the Rule 5 Draft.



**BROADCAST INFORMATION** 

- In 2017, made 28 apps (26 starts) for Double-A Jacksonville and ranked 5th in the Southern League with a 3.01 ERA.
- In 2016, tied for 4th among Marlins minor leaguers with 8 wins...missed a month due to right shoulder tendinitis.
- Began the 2015 season on the injured list while recovering from offseason surgery to repair a broken scaphoid bone in his right wrist.
- Released by the Twins on July 22 and signed by the Marlins on Aug 4.
- In 2014, pitched a second straight season for Class-A Cedar Rapids...went at least 2 IP in 18 of his 25 relief apps.
- Missed most of the 2013 season with right biceps tendinitis...in 2012, split his first professional season between the GCL Twins and Rookie-level Elizabethton, going 5-2 in 18 apps.

#### AMATEUR CAREER

WALKS

3. 9/19/20 vs. NYY

- Selected by the Twins in the 27th round of the 2011 Amateur Draft out of Menlo (Calif.) College. where he saw time as a closer and a shortstop.
- Became the first drafted player in school history...left as the program's all-time leader in triples and saves and tied for 1st in home runs (19).

#### CAREER HIGHS LONGEST OUTING HR ALLOWED 1, 3x-last 9/25/20 at ATL 5.0, 2x-last 9/25/20 at ATL LONGEST RELIEF OUTING **RUNS ALLOWED** 4.0.6/29/19 vs. ATL 4, 3x-last 9/19/20 vs. NYY STRIKEOUTS HITS ALLOWED 6. 9/25/20 at ATL 8.8/16/20 at NYY

### CAREER PITCHING

YEAR	CLUB	W	L	ERA	G	GS	CG	SHO	SV	IP	Н	R	ER	HR	НВ	BB-I	SO	WP	вк
2012	GCLTwins	2	1	0.60	9	0	0	0	1	15.0	12	4	1	0	0	1-0	13	0	0
	Elizabethton	3	1	3.45	9	0	0	0	0	15.2	15	8	6	1	1	1-1	15	0	0
2013	Cedar Rapids	0	0	6.23	7	0	0	0	2	8.2	12	6	6	0	0	3-0	10	2	0
2014	Cedar Rapids	4	4	2.79	25	0	0	0	0	48.1	47	16	15	1	1	11-0	62	4	0
2015	GCLTwins	0	0	3.00	5	0	0	0	0	6.0	5	2	2	0	0	1-0	5	0	0
	Cedar Rapids	0	0	9.00	2	0	0	0	0	3.0	5	3	3	0	0	2-0	2	0	0
	Jupiter	0	1	3.60	11	0	0	0	3	15.0	12	8	6	1	0	4-1	11	3	0
2016	Jupiter	1	0	1.20	7	0	0	0	0	15.0	12	3	2	1	6	2-0	8	2	0
	Jacksonville	6	5	4.16	19	14	0	0	0	80.0	78	41	37	8	3	28-0	51	2	0
	GCL Marlins	1	1	0.00	4	3	0	0	0	5.0	2	1	0	0	0	0-0	3	0	0
2017	Jacksonville	4	7	3.01	28	26	0	0	0	146.2	138	56	49	7	13	41-2	93	4	1
2018	New Orleans	1	1	3.94	7	0	0	0	0	16.0	18	7	7	4	0	8-1	14	1	0
	Jacksonville	0	0	4.26	2	0	0	0	0	6.1	8	3	3	2	1	2-0	2	0	0
	San Rafael (IND)	3	2	0.59	17	1	0	0	5	30.2	24	7	2	1	3	5-0	31	2	0
	So. Maryland (IND)	3	0	0.42	9	1	0	0	0	21.2	16	2	1	1	1	2-0	20	0	0
	Arkansas	1	0	1.33	4	4	0	0	0	27.0	15	6	4	1	1	4-0	23	1	0
2019	Binghamton	0	2	3.42	4	4	0	0	0	23.2	26	10	9	0	3	8-0	21	1	0
	Syracuse	3	3	3.67	14	13	0	0	0	76.0	65	33	31	6	3	18-0	62	3	0
	New York-NL	1	1	5.51	9	0	0	0	0	16.1	21	10	10	0	4	5-0	11	0	0
2020	Boston	1	2	4.80	9	6	0	0	0	30.0	34	18	16	3	2	15-0	29	4	0
Minor	League Totals	26	26	3.21	157	64	0	0	6	507.1	470	207	181	32	32	134-5	395	23	1
Major	League Totals	2	3	5.05	18	6	0	0	0	46.1	55	28	26	3	6	20-0	40	4	0

1: Selected by the Minnesota Twins in the 27th round of the 2011 Amateur Draft...signed by Elliott Strankman. 2: Signed by the Miami Marlins as a free agent, August 4, 2015. 3: Signed by the Seattle Mariners as a free agent, August 15, 2018. 4: Selected by the New York Mets from Seattle in the Triple-A phase of the Rule 5 Draft, December 13, 2018. 5: Claimed by the Boston Red Sox off waivers from New York, December 20, 2019. 6: Acquired by the Tampa Bay Rays along with LH Jeffrey Springs and cash considerations from Boston in exchange for C Ronaldo Hernández and INF Nick Sogard, February 17, 2021.

## **CAREER FIELDING**

YEAR	POSITION	PCT	G	PO	Α	E	TC	DP
2019	Pitcher	1.000	9	1	2	0	3	0
2020	Pitcher	.800	9	0	4	1	5	0
Totals		.875	18	1	6	1	8	

## **CAREER BATTING**

YEAR	CLUB	AVG	AB	R	Н	2B	3B	HR	RBI	SH	SF	НВ	BB-I	SO	SB	CS	GDP	OBP	SLG
2019	New York-NL	000	3	0	0	0	0	0	0	0	0	0	0-0	1	0	0		000	000

## **LEFT-RIGHT BREAKDOWN**

		2020				CAREER		
	AVG	AB	Н	HR	AVG	AB	Н	HR
vs. Left	.294	51	15	2	.295	78	23	2
vs. Right	.284	67	19	1	.308	104	32	1



WILL VRAGOVIC / TAMPA BAY RAYS



# SHANE McCLANAHAN

#### **Shane Peter McClanahan**

BORN 4/28/97 in Baltimore, MD

**CONTRACT STATUS Signed through 2021** 

BATS LEFT THROWS LEFT HEIGHT 6'1" WEIGHT 200

OPENING DAY AGE 23

MAJOR LEAGUE SERVICE None

RESIDES Tampa, FL

SIGNING SCOUT Brett Foley (Rays)

ACQUIRED Selected in the first round (31st overall) of the 2018 Amateur Draft

#### X-RAY REPORT

- Shane's phone froze following his major league debut thanks to a combination of about 300 texts and a surge of social media notifications.
- Shane is one of the more interesting Twitter follows (@Sugar\_ShaneM) in the Rays clubhouse...previous tweeting pastimes include reaching out to contestants on The Bachelor, echoing Rays memes and trolling former Rays beat writers about their basketball prowess.
- For three years, he has donated new Adidas cleats to his high school team in Cape Coral.
- He traveled to Iceland to tour the island following the 2020 season.
- Shane partnered with teammate Ryan Yarbrough to donate coffee and donuts to frontline healthcare workers at Tampa General Hospital during the 2020 shutdown.
- Growing up in Baltimore, Shane attended countless Orioles games...Cal Ripken Jr. was his favorite player and he had posters, signatures and other collectibles...Cal is the reason 8 remains his favorite number.

#### **2020 SEASON**

- Was part of the Rays 60-man player pool and spent the summer at the alternate training site in Port Charlotte.
- Ranked by Baseball America as the No. 100 overall prospect in the minors following the season... was the No. 5 prospect in the Rays system...the publication also tabbed him as having the Best Changeup in the organization.
- POSTSEASON: Went 0-0 with a 8.31 ERA (4.1-IP, 4-ER) in 4 apps... became the first pitcher in major league history to debut in the postseason... was one of three players to make his major

- league debut in the 2020 postseason, along with OF Alex Kirilloff (Twins) and LH Ryan Weathers (Padres, one day after McClanahan)...prior to the 2020 postseason, only two players had made their major league debuts in the postseason: INF Adalberto Mondesi (Royals) in 2015 and INF Mark Kiger (Athletics) in 2006.
- Became the second player and first pitcher in major league history to appear in a World Series game before appearing in a regular season contest, joining KC Adalberto Mondesi in 2015.
- In Game 1 of the ALDS vs. NYY, made his major league debut, entering with 1-on, 2-out and a 9-3 deficit in the 9th inning...went single, walk, DJ LeMahieu groundout.

Few lefthanders can match McClanahan's fastball velocity, which sits 95-98 mph as a starter and touched 101 in the playoffs. What's even better is his 86-88 mph breaking ball.

BASEBALL AMERICA
Rays Top 30 Prospects

## **CAREER HIGHLIGHTS**

- In 2019, advanced to Double-A Montgomery in his first full professional season...began the season with Class-A Bowling Green and was named to the Midwest League midseason All-Star Team.
- Promoted to Class-A Charlotte on June 8 and to Montgomery on Aug 4.
- Went 11-6 with a 3.36 ERA (120.2-IP, 45-ER) and 154 SO (11.49 SO/9 IP ratio) in 24 apps (22 starts) between the three levels.



- Was 2nd among Rays minor leaguers in strikeouts and tied for 5th in wins.
- Ranked by Baseball America as the No. 83 overall prospect in the minors following the season...
   was the No. 7 prospect in the Rays system.
- In 2018, totaled 7 IP over 4 starts between the GCL Rays and Rookie-level Princeton after signing with the Rays...ranked by Baseball America as the No. 12 prospect in the Rays system following the season...the publication also tabbed him as having the Best Fastball in the organization.

#### AMATEUR CAREER

- Selected out of the University of South Florida...
  as a redshirt sophomore at USF, recorded 120 SO
  in 76.1 IP and his 14.1 SO/9 IP ratio ranked 2nd in
  Division I...missed the 2016 season recovering
  from Tommy John surgery.
- Ranked by Baseball America as the No. 8 overall player in the 2018 Amateur Draft.
- Previously selected by the Mets in the 26th round of the 2015 Amateur Draft out of Cape Coral (Fla.) High School, but did not sign.

### **CAREER PITCHING**

YEAR	CLUB	W	L	ERA	G	GS	CG	SHO	SV	IP	Н	R	ER	HR	HB	BB-I	SO	WP	BK
2018	GCL Rays	0	0	0.00	2	2	0	0	0	3.0	1	0	0	0	0	0-0	6	0	0
	Princeton	0	0	0.00	2	2	0	0	0	4.0	2	0	0	0	0	1-0	7	0	0
2019	Bowling Green	4	4	3.40	11	10	0	0	0	53.0	38	22	20	3	0	31-0	74	9	0
	Charlotte	6	1	1.46	9	8	0	0	0	49.1	33	11	8	1	1	8-0	59	3	0
	Montgomery	1	1	8.35	4	4	0	0	0	18.1	30	18	17	3	0	6-0	21	1	0
2020										Did Not	Pitch								
Minor	League Totals	11	6	3.17	28	26	0	0	0	127.2	104	51	45	7	1	46-0	167	13	0

<sup>1:</sup> Selected by the Tampa Bay Rays in the first round (31st overall) of the 2018 Amateur Draft...signed by Brett Foley.

### POSTSEASON PITCHING

YEAR	SERIES	CLUB	W	L	ERA	G	GS	CG	SHO	SV	IP	Н	R	ER	HR	НВ	BB-I	SO	WP	BK
2020	ALDS	TB vs. NYY	0	0	5.40	2	0	0	0	0	1.2	2	2	1	1	0	1-0	2	0	0
	ALCS	TB vs. HOU	0	0	16.20	1	0	0	0	0	1.2	5	3	3	1	0	1-0	2	0	0
	WS	TB vs. LAD	0	0	0.00	1	0	0	0	0	1.0	1	0	0	0	0	0-0	0	0	0
Postse	ason Tota	ıls	0	0	8.31	4		0		0	4.1	8	- 5	4	2		2-0	4	0	



WILL VRAGOVIC / TAMPA BAY RAYS



RIGHT-HANDED PITCHER

# COLLIN McHUGH

Collin Alexander McHugh (mik-HYOO)

**BATS RIGHT** THROWS RIGHT

**HEIGHT 6'2"** 

**WEIGHT 190** 

**OPENING DAY AGE 33** 

MAJOR LEAGUE SERVICE 6 years, 85 days

BORN 6/19/87 in Naperville, IL

RESIDES Atlanta, GA

CONTRACT STATUS First year of a one-year contract through 2021

SIGNING SCOUT Marlin McPhail (Mets)

ACQUIRED Signed as a free agent, 2/22/21

#### X-RAY REPORT

- Collin has hosted "The Twelve Six Podcast" since December 2018, welcoming some of the most interesting personalities in baseball...its purpose is to highlight the human side of baseball and its players...links to episodes are posted on the Twitter account @Twelve6Podcast...he blogged from 2009-16 about life and baseball at adavolderadavwiser.com.
- Collin can play guitar, saxophone, bass clarinet, drums, and the ukulele, and packs his ukulele on road trips...his brother, Evan, and sister, Eryn, are both songwriters in Nashville...his song of choice for karaoke is "This Is How We Do It" by Montell Jordan.
- Collin used his social media platform to document the experiences of summer camp prior to opting out of the 2020 season...he posted photos and videos on Instagram documenting the life of professional athletes during a global pandemic.
- Collin and his wife, Ashley, reside in Atlanta with their son, Elder.
- On May 5, 2018 at ARI, he became the first pitcher in more than 20 years to hitch a ride on a bullpen cart as he entered the game...the Diamondbacks buggie was the first motorized vehicle used since the Brewers offered a motorcycle with a sidecar in 1995.

#### **2020 SEASON**

- Signed a one-vear, incentive-laden contract with the Red Sox during spring training...was recovering from a flexor strain in his right arm at the time of the COVID-19 shutdown.
- Struggled to bounce back from injury and ultimately opted out of the season on July 19.

#### LOWEST ERA AS RELIEVER, MLB, 2018-20 (MIN. 100 IP)

Kirby Yates, SD Liam Hendriks, OAK Collin McHugh, HOU Felipe Vázguez, PIT Zack Britton, BAL/NYY

2.04 (128-IP, 29-ER) 2.11 (123.2-IP, 29-ER) 2.21 (106-IP, 26-ER) 2.22 (130-IP, 32-ER) 2.31 (121-IP, 31-ER)

### CARFER HIGHLIGHTS

- Over the 2018-19 seasons, went 7-3 with a 2.21 ERA (106-IP. 26-ER) and 134 SO in 85 relief apps... was used eight times as a starter over that span.
- Since the start of the 2014 season, has gone 14-0 with a 3.13 ERA (112-IP, 39-ER) in 29 apps (17 starts) in September...it is the 2nd-longest September winning streak in major league history, according to the Elias Sports Bureau, behind Randy Johnson (19) in 1993-99.
- In 2019, limited to 35 apps (8 starts) due to two stints on the injured list for right elbow inflammation...landed on the 10-day IL for the second time on Aug 31, ending his season.
- His first 8 apps came from the starting rotation... went 3-1 with a 1.96 ERA (23-IP. 5-ER) in his first 4 starts and 0-3 with a 12.00 ERA (18-IP. 24-ER) in his next 4 starts...moved to the bullpen on May 12 and spent the rest of the season in relief.
- Underwent a non-surgical procedure to clean up scar tissue in his elbow in December.
- In 2018, pitched exclusively out of the Astros bullpen...ranked 4th among AL relievers with a 1.99 ERA and tied for 8th in strikeouts (94)... held right-handed batters to a .135 avg. (19-for-141), 4th in the AL (min. 50 IP).
- Made 2 apps for the MLB All-Star Team in the Japan All-Star Series.



- POSTSEASON: Made four scoreless apps spanning 4 IP...was the winning pitcher in Game 3 of the ALDS at CLE as the Astros finished off a series sweep...pitched in Games 1, 3 and 4 of the ALCS against the Red Sox.
- Opened the 2017 season on the 10-day IL following a bout of dead arm in spring training...pulled from his first rehab start with Triple-A Fresno after suffering a posterior impingement of his right elbow...transferred to the 60-day IL on June 8 and reinstated on July 22.
- Was unbeaten in his final 7 starts, from Aug 19 through the end of the regular season...went 5-0 with a 2.52 ERA (35.2-IP. 10-ER) over that stretch.
- POSTSEASON: Added to the Astros roster for the ALCS against the Yankees and remained on it for the World Series against the Dodgers.
- In Game 3 of the ALCS at NYY, pitched four hitless innings of relief in an 8-1 loss...marked the fourth time in postseason history a reliever delivered at least four hitless innings...was the first to do so since BOS Pedro Martínez (6 IP) in Game 5 of the 1999 ALDS at CLE.
- Pitched once in the World Series for the eventual champions...in Game 5 vs. LAD, pitched the 5th and 6th innings of a 13-12, 10-inning win and allowed a 3-run homer to Cody Bellinger.
- In 2016, established career highs with 33 starts and 177 SO...became the first Astros pitcher with three consecutive seasons of double-digit wins since Wandy Rodríguez in 2009-11.
- Finished the season on a 6-game winning streak spanning 8 starts beginning on Aug 24.
- Named the Darryl Kile Award winner by the Houston Chapter of the BBWAA...the award is presented annually to each Cardinals and Astros player who best exemplifies Kile's traits of a good teammate, a great friend, a fine father and a humble man.
- In 2015, finished 8th in AL Cy Young Award voting...ranked 2nd in the AL with a career-high 19 wins, one shy of teammate and Cy Young Award winner Dallas Keuchel.
- Made his first career Opening Day roster and started the Astros fourth game of the season.
- Won his first four decisions spanning 6 starts...
   extended his winning streak to 11 straight beginning on Aug 12, 2014...fell one shy of tying the
   longest winning streak in Astros history.
- On May 2 vs. SEA, got the win despite yielding 4 HR in 7 IP...was the second time in Astros history the winning pitcher allowed 4 HR (or more), joining Mike Scott on May 5, 1990 at NYM.

- POSTSEASON: Went 1-1 with a 4.50 ERA (10-IP, 5-ER) in 2 starts in the ALDS against the Royals, losing the decisive Game 5...made his postseason debut in Game 1 and allowed 2 runs in 6 IP...both runs came on solo homers by Kendrys Morales.
- In 2014, finished 4th in the AL Rookie of the Year voting...min. 100 IP, his 2.73 ERA led AL rookies and ranked 2nd among major league rookies behind NYM Jacob deGrom (2.69).
- Ranked 3rd among major league rookies in strikeouts (157) and tied for 4th in wins (11).
- His 157 SO ranked 3rd for an Astros rookie alltime behind Tom Griffin (200) in 1969 and Don Wilson (159) in 1967.
- Named to Baseball America's All-Rookie Team.
- Joined the Astros on April 22 and remained in the majors for the rest of the season, including a July 12-26 stint on the 15-day IL (right middle fingernail avulsion)...began his Astros career with a streak of 14.2 scoreless innings.
- Named AL Rookie of the Month for September, going 4-0 with a 1.59 ERA (28.1-IP, 5-ER).
- On April 22 at SEA, won his Astros debut and recorded his first career win in his 16th career app (10th start)...pitched 6.2 scoreless innings and recorded 12 SO, which remains a career high...became the third pitcher with 12 SO (or more) in his Astros debut, joining Randy Johnson in 1998 and J.R. Richard in 1971.
- On April 27 vs. OAK, his scoreless streak ended in the 9th inning when Alberto Callaspo hit a 2-out RBI single...retired 19 consecutive batters between the 3rd-9th innings.
- In 2013, totaled 7 apps (5 starts) in the majors between the Mets and Rockies...traded to the Rockies on June 18 for Eric Young Jr.
- Claimed off waivers by the Astros on Dec 18.
- Made 4 starts for the Leones del Caracas in the Venezuelan Winter League.
- In 2012, made 8 apps (4 starts) over two stints with the Mets, his first career major league action...selected to the roster on Aug 23 and made a spot start that day...recalled on Sep 3 and remained in the majors through season's end.
- Pitched seven scoreless innings in his major league debut, yielding 2 hits and 1 BB...tied the 2nd-longest scoreless outing for a major league debut in Mets history behind Dick Rusteck's 4-hit shutout on June 10, 1966 vs. CIN.
- His 9 SO were the 2nd-most in Mets history for a major league debut behind Matt Harvey (11) less than a month earlier.



- Spent time in the minors with Double-A Binghamton and Triple-A Buffalo, going 7-9 with a 2.91 ERA (148.1-IP, 48-ER) in 25 starts.
- Ranked by Baseball America as the No. 24 prospect in the Mets system following the season.
- Split the 2011 season between Class-A St. Lucie and Binghamton...went 9-4 with a 3.84 ERA (129-IP, 55-ER) in 27 apps (22 starts).
- Made 8 apps (7 starts) for the Peoria Javelinas in the Arizona Fall League.
- In 2010, made 28 apps (20 starts) for Class-A Savannah and ranked 6th in the South Atlantic League in both ERA (3.33) and strikeouts (129).

 In 2009, tied for 2nd in the New York-Penn League with 8 wins and ranked 4th with 79 SO.

#### AMATEUR CAREER

- Is the only product of Berry College (Ga.) to reach the majors...Berry competed in NAIA at the time but is now Division III
- Pitched in the Cape Cod League in 2007 for the Chatham Anglers and Wareham Gatemen... posted a 2.65 ERA for Wareham alongside future Astros teammate Dallas Keuchel.

## **CAREER HIGHS**

COMPLETE GAMES (1) 5/30/16 at ARI - 5-hit CG LONGEST OUTING 9.0, 5/30/16 at ARI LONGEST RELIEF OUTING 3.0, 3x-last 7/4/18 at TEX

STRIKEOUTS 12, 4/22/14 at SEA WALKS 5, 2x-last 6/18/15 at COL HR ALLOWED 4. 2x-last 8/19/16 at BAL **RUNS ALLOWED** 10, 4/21/19 at TEX HITS ALLOWED

11, 2x-last 7/17/15 vs. TEX

WIN STREAK 11G. 8/12/14 - 5/2/15 LOSS STREAK 8G. 9/3/12 - 9/27/13

#### CAREER PITCHING

YEAR	CLUB	W	L	ERA	G	GS	CG	SHO	SV	IP	Н	R	ER	HR	НВ	BB-I	SO	WP	BK
2008	Kingsport	0	0	4.17	12	8	0	0	1	41.0	47	25	19	5	1	16-0	41	1	1
2009	Brooklyn	8	2	2.76	14	14	1	1	0	75.0	61	25	23	1	5	21-0	79	3	0
2010	Savannah	7	8	3.33	28	20	0	0	1	132.1	139	65	49	7	12	38-0	129	5	2
2011	St. Lucie	1	2	6.31	9	6	0	0	1	35.2	47	27	25	3	1	14-0	39	2	2
	Binghamton	8	2	2.89	18	16	1	0	2	93.1	78	32	30	2	8	32-3	100	7	0
2012	Binghamton	5	5	2.41	12	12	0	0	0	74.2	63	21	20	4	5	17-0	65	6	0
	Buffalo	2	4	3.42	13	13	0	0	0	73.2	60	32	28	8	2	29-0	70	2	0
	New York-NL	0	4	7.59	8	4	0	0	0	21.1	27	21	18	5	2	8-2	17	0	0
2013	Las Vegas	3	2	2.87	9	9	0	0	0	53.1	57	21	17	3	4	13-0	41	3	1
	New York-NL	0	1	10.29	3	1	0	0	0	7.0	12	8	8	2	0	3-0	3	0	0
	Tulsa	1	1	1.38	2	2	0	0	0	13.0	9	2	2	1	0	0-0	12	0	0
	Colorado Springs	2	2	4.63	9	9	0	0	0	46.2	52	25	24	2	3	14-0	47	1	0
	Colorado	0	3	9.95	4	4	0	0	0	19.0	33	21	21	4	0	2-0	8	0	0
2014	Oklahoma City	0	0	3.79	5	3	0	0	0	19.0	15	8	8	0	0	6-0	13	1	0
	Houston	11	9	2.73	25	25	0	0	0	154.2	117	53	47	13	6	41-1	157	6	0
2015	Houston	19	7	3.89	32	32	0	0	0	203.2	207	89	88	19	9	53-2	171	5	0
2016	Houston	13	10	4.34	33	33	1	0	0	184.2	206	92	89	25	5	54-1	177	9	0
2017	Fresno	0	0	27.00	1	1	0	0	0	1.0	3	3	3	0	0	1-0	1	0	0
	Corpus Christi	0	0	3.60	4	4	0	0	0	15.0	18	10	6	1	1	4-0	11	0	0
	Houston	5	2	3.55	12	12	0	0	0	63.1	62	27	25	7	5	20-0	62	4	0
2018	Houston	6	2	1.99	58	0	0	0	0	72.1	45	18	16	6	5	21-0	94	0	0
2019	Houston	4	5	4.70	35	8	0	0	0	74.2	62	41	39	12	3	30-0	82	0	0
	Round Rock	0	0	27.00	1	0	0	0	0	0.2	1	2	2	1	0	1-0	1	0	0
	Corpus Christi	0	0	3.00	3	0	0	0	0	3.0	2	1	1	0	0	1-0	4	0	0
2020									Opte	ed Out-D	id Not	Pitch							
Minor	League Totals	37	28	3.41	140	117	2	1	5	677.1	652	299	257	38	42	207-3	653	31	6
Major	League Totals	58	43	3.95	210	119	1	0	0	800.2	771	370	351	93	35	232-6	771	24	0

<sup>1:</sup> Selected by the New York Mets in the 18th round of the 2008 Amateur Draft...signed by Marlin McPhail. 2: Acquired by the Colorado Rockies from New York in exchange for OF Eric Young Jr., June 18, 2013. 3: Claimed by the Houston Astros off waivers from Colorado, December 18, 2013.

<sup>4:</sup> Signed by the Boston Red Sox as a free agent, March 5, 2020. 5: Signed by the Tampa Bay Rays as a free agent, February 22, 2021.



#### **CAREER FIELDING**

YEAR	POSITION	PCT	G	PO	Α	E	TC	DP
2012	Pitcher	1.000	8	0	3	0	3	1
2013	Pitcher	1.000	7	3	6	0	9	0
2014	Pitcher	.943	25	12	21	2	35	2
2015	Pitcher	.978	32	13	31	1	45	1
2016	Pitcher	1.000	33	11	19	0	30	2
2017	Pitcher	.889	12	3	5	1	9	3
2018	Pitcher	.889	58	3	5	1	9	0
2019	Pitcher	.923	35	6	6	1	13	1
Totals		.961	210	51	96	6	153	10

### POSTSEASON PITCHING

YEAR	SERIES	CLUB	W	L	ERA	G	GS	CG	SHO	SV	IP	Н	R	ER	HR	НВ	BB-I	SO	WP	BK
2015	ALDS	HOU vs. KC	1	1	4.50	2	2	0	0	0	10.0	9	5	5	2	1	2-0	2	0	0
2017	ALCS	HOU vs. NYY	0	0	0.00	1	0	0	0	0	4.0	0	0	0	0	0	1-0	3	0	0
	WS	HOU vs. LAD	0	0	13.50	1	0	0	0	0	2.0	1	3	3	1	0	3-0	4	0	0
2018	ALDS	HOU vs. CLE	1	0	0.00	1	0	0	0	0	2.0	0	0	0	0	0	0-0	4	0	0
	ALCS	HOU vs. BOS	0	0	0.00	3	0	0	0	0	2.0	1	0	0	0	1	0-0	1	0	0
Postse	eason Tota	ıls	2	1	3.60	8	2	0	0	0	20.0	11	8	8	3	2	6-0	14	0	0

### **CAREER BATTING**

YEAR	CLUB	AVG	AB	R	Н	2B	3B	HR	RBI	SH	SF	НВ	BB-I	SO	SB	CS	GDP	OBP	SLG
2012	New York-NL	.000	4	0	0	0	0	0	0	0	0	0	0-0	2	0	0	0	.000	.000
2013	New York-NL	.000	2	0	0	0	0	0	0	0	0	0	0-0	1	0	0	0	.000	.000
	Colorado	.250	4	0	1	0	0	0	0	0	0	0	0-0	1	0	0	0	.250	.250
2014	Houston	.000	2	0	0	0	0	0	0	1	0	0	0-0	0	0	0	0	.000	.000
2015	Houston	.125	8	1	1	0	0	0	0	0	0	0	0-0	4	0	0	0	.125	.125
2016	Houston	.000	6	0	0	0	0	0	0	2	0	0	0-0	2	0	0	0	.000	.000
2017	Houston	.000	2	0	0	0	0	0	0	0	0	0	0-0	2	0	0	0	.000	.000
Major	League Totals	.071	28	1	2	0	0	0	0	3	0	0	0-0	12	0	0		.071	.071

## LEFT-RIGHT BREAKDOWN

		2019		CAREER								
	AVG	AB	Н	HR	AVG	AB	Н	HR				
vs. Left	.174	132	23	6	.253	1507	381	43				
vs. Right	.264	148	39	6	.251	1555	390	50				

#### **DID YOU KNOW?**

### **EXTRA! EXTRA!**

For the 2020-21 seasons, extra-inning games in the regular season were modified so that each half-inning in extras begin with a runner on second base. The runner placed on second base at the start of each half-inning is the player (or a substitute for such player) in the batting order immediately preceding that half-inning's leadoff hitter.





## BRENDAN McKAY

#### **Brendan Joel McKay**

BATS LEFT THROWS LEFT HEIGHT 6'2" WEIGHT 230

OPENING DAY AGE 25

MAJOR LEAGUE SERVICE 56 days

BORN 12/18/95 in Beaver Falls, PA

RESIDES Tampa, FL

**CONTRACT STATUS Signed through 2021** 

SIGNING SCOUT James Bonnici (Rays)

ACQUIRED Selected in the first round (fourth overall) of the 2017 Amateur Draft

#### X-RAY REPORT

- When he was young, Brendan would call his father, Bruce, on his way home from work several times a week to ask him to go to a local field and take batting practice...he'd hit every ball in the bucket, then the two would pick them up and do it again.
- Brendan's travel ball coach predicted he would play Division I baseball when he was just 12 years old...his father responded, "Let's wait and see"...to this day, when his father sees the coach, he doesn't miss the chance to say, "I told you."
- He made his varsity debut as a freshman in high school...his first at-bat resulted in a 2-run single and he completed an immaculate 1st inning by striking out the side on nine pitches...the game was called after one inning due to snow.
- Brendan's parents bought a gently-used Saturn sedan to travel to his baseball commitments when he was young...when they got rid of it, it had close to 200,000 miles racked up with routine trips from western Pennsylvania to tournaments in North Carolina and South Carolina and 1,000-mile round trips to Louisville when Brendan's Cardinals were at home...he bought them a new car after he was drafted.

#### 2020 SEASON

- Underwent left labrum surgery, performed by Dr. Neil ElAttrache in Los Angeles, on Aug 19 and missed the entire season.
- Ranked by Baseball America as the No. 7 prospect in the Rays system following the season...
  the publication also tabbed him as having the
  Best Control in the organization for a third
  consecutive year.
- His rookie status is still intact entering 2021.

- In 2019, made 13 apps (11 starts) on the mound, a start at designated hitter and was used as a pinch-hitter three times in his first major league action...was with the Rays for five stints: June 29-July 5, July 13 (26th Man), July 19, July 31-Aug 19 and Sep 3 through the end of the season.
- Pitched to a 1.69 ERA (16-IP, 3-ER) through his first 3 starts, but after that went 1-4 with a 6.82 ERA (33-IP, 25-ER) in 10 apps (8 starts).
- Held left-handed batters to a .220/.250/.320 (11for-50) line without a homer...righties hit .284/ .344/.527 (42-for-148) with 8 HR, all coming over a stretch of 7 starts from July 5-Aug 19.
- Allowed 1 BB (or fewer) in each of his first 6 starts, passing Nathan Eovaldi (5) for the longest streak by a traditional starter beginning his Rays career.
- On June 29 vs. TEX, made his major league debut, retired his first 16 BF and only allowed 1 hit over six scoreless innings...it was the longest scoreless outing for a Ray making his major league debut, passing Scott Kazmir (5 IP) on Aug 23, 2004 at SEA...his outing tied SEA Ken Cloude on Aug 9, 1997 vs. CWS and CIN Wayne Simpson on April 9, 1970 at LAD for the 2nd-longest perfect game bid in a debut in the expansion era (since 1961)...the major league record is held by PIT Nick Kingham (6.2 IP) on April 29, 2018 vs. STL...Brendan's only hit allowed was a 1-out, 6th-inning single by Danny Santana that left the bat at 66.8 mph, according to StatCast.
- Was the second AL pitcher since Baseball Reference data is available (1908) to allow 2 baserunners (or fewer) in a scoreless start of 6 IP (or more) in his debut, following MIL Steve Woodard on July 28, 1997 vs. TOR (G1).
- Was the 6th-fastest in franchise history to make his major league debut as a Ray after being



- drafted by the club, according to the Elias Sports Bureau...he was also the fastest to do so in more than a decade, since David Price made his major league debut on Sep 14, 2008 at NYY after being selected No. 1 overall in the 2007 Amateur Draft.
- Became the fifth lefty to make his major league debut for the Rays as a starter, first since Blake Snell on April 23, 2016 at NYY...at 23 years, 193 days, was the youngest starting pitcher used by the Rays since Snell's debut (23.141).
- Was the seventh pitcher selected in the first round by the Rays to reach the majors with the club, joining Ryne Stanek (No. 29 in 2013), Blake Snell (No. 52 in 2011), David Price (No. 1 in 2007), Jeff Niemann (No. 4 in 2004), Dewon Brazelton (No. 3 in 2001) and Jason Standridge (No. 31 in 1997).
- Was the first Rays college draft pick to make his debut for the club as a starter since Jeff Niemann on April 13, 2008 vs. BAL.

McKay's control and command have always been his biggest calling card. He locates all four of his pitches for strikes, helping them play up beyond their raw qualities.

Rays Top 30 Prospects

- On July 1 vs. BAL, appeared in his second game, batting eighth as the designated hitter...was the fourth player since 1913 to begin his career with a start as a pitcher and a non-pitcher within his first 2 games, according to Stats LLC...joined LAA Shohei Ohtani in 2018, WAS Syd Cohen in 1934 and STL/WAS Carl East from 1915-24.
- On July 5 vs. NYY, yielded a 1st-inning solo homer to Aaron Judge, his second batter faced, for the first run allowed in his career.
- On Aug 13 at SD, yielded 6 BB, the most by a Rays pitcher since Blake Snell (7) on June 19, 2018 at HOU...his 3 BB in the 1st inning alone matched his total from his first 6 starts combined.
- On Sep 15 at LAA, recorded his first career hit, a pinch-hit single off Ty Buttrey in the 8th inning.
- On Sep 22 vs. BOS, hit his first career homer, a pinch-hit, solo shot off the D-ring catwalk off Trevor Kelley in the 9th inning...was the third Ray to hit his first career homer as a pinch-hitter, joining Taylor Motter on May 17, 2016 at TOR and Tim Beckham on April 11, 2015 at MIA.

- Went 6-0 with a 1.10 ERA (73.2-IP, 9-ER) in 15 apps (13 starts) in the minors, including 3-0 with a 0.84 ERA (32-IP, 3-ER) in 7 apps (6 starts) with Durham...min. 70 IP, his 1.10 ERA ranked 2nd among all minor league pitchers.
- Was on Durham's 7-day IL from Aug 23-30 with left shoulder fatigue.
- Named the organization's Minor League Pitcher of the Month for both April and May.
- Recorded a scoreless streak of 29 IP spanning two levels, beginning on May 4 vs. Double-A Mobile and ending on June 3 vs. Triple-A Norfolk.
- Was on the AL roster for the SiriusXM All-Star Futures Game, but did not play due to his major league promotion.
- Ranked by Baseball America as the No. 14 overall prospect in the minors following the season...was the No. 2 prospect in the Rays system...named to Baseball America's Minor League All-Star Team.
- POSTSEASON: Did not allow an earned run in 3 apps in the ALDS against the Astros...in Game 1 at HOU, entered after José Altuve's homer off Tyler Glasnow...went single, double, strikeout and was charged two unearned runs.
- Split the 2018 season between Class-A Bowling Green and Class-A Charlotte, and made 2 starts for the GCL Rays on a rehab assignment...went 5-2 with a 2.41 ERA (78.1-IP, 21-ER) in 19 apps (17 starts) between the three levels and tied for 6th among Rays minor leaguers with 103 SO.
- Hit .214/.368/.359 (41-for-192) with 6 HR.
- Was on Charlotte's injured list for a month with a right abdomen strain.
- Named the Rays Minor League Pitcher of the Month for April, going 1-0 with a 1.93 ERA (14-IP, 3-ER) and 24 SO in 4 starts.
- Named to the Rays Organizational All-Star Team by MLB.com.
- Ranked by Baseball America as the No. 47 overall prospect in the minors following the season...
   was the No. 3 prospect in the Rays system.
- In 2017, began his professional career with Short-A Hudson Valley, making 6 starts on the mound and batting .232 (29-for-125) with 4 HR.
- Ranked by Baseball America as the No. 39 overall
  prospect in the minors following the season...
  was the No. 3 prospect in the Rays system
  and the No. 1 prospect in the New York-Penn
  League...the publication also tabbed him as the
  Best Power Hitter in the organization.
- Ranked by MLB.com as the No. 1 first base prospect and No. 5 left-handed pitching prospect...
   he and Shohei Ohtani (Angels) became the first





WILL VRAGOVIC / TAMPA BAY RAYS

players since rankings began to be on two of its Top 10 position lists in the same offseason.

### **AMATEUR CAREER**

- Was the highest drafted player out of the University of Louisville in program history...is one of four players since Baseball America's first issue in 1981 to achieve postseason first team All-American status three times, which he did from 2015-17...joined Greg Swindell (Texas, 1984-86), Robin Ventura (Oklahoma, 1986-88) and Jason Varitek (Georgia Tech, 1992-94)...recently named the 2nd-most decorated All-American of the Baseball America era behind Ventura.
- Ranked by Baseball America as the No. 3 overall player in the 2017 Amateur Draft.
- Was the 2017 recipient of the Dick Howser Trophy—presented annually to the nation's top collegiate baseball player—and the Golden Spikes Award, which honors the top amateur baseball player in the United States...swept all seven major national player of the year awards as a junior, receiving the same honor from Baseball America, Collegiate Baseball, D1Baseball, Perfect Game and the American Baseball Coaches Association.
- Was a three-time winner of collegiate baseball's John Olerud Award, given to the nation's top two-way player.

- In No. 2 Louisville's 14-4 win on April 25, 2017 at Eastern Kentucky, finished with 4 HR and 9 RBI...homered in the 1st, 2nd and 4th innings, struck out in the 7th and completed the quadfecta in the 9th...became the second player in Louisville history with a 4-HR game, joining Jim LaFountain in 1976 against Western Kentucky.
- Previously selected by the Padres in the 34th round of the 2014 Amateur Draft out of Blackhawk (Pa.) High School, but did not sign... combined for 72.1 consecutive scoreless innings over his final two seasons there, the 2nd-longest streak in recorded U.S. high school history.

#### **CAREER HIGHS**

LONGEST OUTING	HR ALLOWED
6.0, 6/29/19 vs. TEX	2, 3x-last 8/19/19 vs. SEA
LONGEST RELIEF OUTING	RUNS ALLOWED
1.2, 9/24/19 vs. NYY	7, 8/19/19 vs. SEA
STRIKEOUTS	HITS ALLOWED
8, 8/7/19 vs. TOR	10, 7/19/19 vs. CWS
WALKS	LOSS STREAK
6, 8/13/19 at SD	3G, 8/7/19 - Current



### **CAREER PITCHING**

YEAR	CLUB	W	L	ERA	G	GS	CG	SHO	SV	IP	Н	R	ER	HR	НВ	BB-I	SO	WP	BK
2017	Hudson Valley	1	0	1.80	6	6	0	0	0	20.0	10	4	4	3	0	5-0	21	1	0
2018	Bowling Green	2	0	1.09	6	6	0	0	0	24.2	8	3	3	1	0	2-0	40	0	0
	Charlotte	3	2	3.21	11	9	0	0	0	47.2	45	18	17	2	1	11-0	54	0	0
	GCL Rays	0	0	1.50	2	2	0	0	0	6.0	2	1	1	0	0	1-0	9	0	0
2019	Montgomery	3	0	1.30	8	7	0	0	0	41.2	25	6	6	2	1	9-0	62	3	0
	Durham	3	0	0.84	7	6	0	0	0	32.0	17	4	3	1	2	9-0	40	0	0
	Tampa Bay	2	4	5.14	13	11	0	0	0	49.0	53	32	28	8	0	16-0	56	0	0
2020									lnj	jured-Did	Not Pi	tch							
Minor	League Totals	12	2	1.78	40	36	0	0	0	172.0	107	36	34	9	4	37-0	226	4	0
Major	League Totals	2	4	5.14	13	11	0	0	0	49.0	53	32	28	8	0	16-0	56	0	0

## **CAREER BATTING**

YEAR	CLUB	AVG	G	AB	R	Н	2B	3B	HR	RBI	SH	SF	НВ	BB-I	SO	SB	CS	GDP	OBP	SLG
2017	Hudson Valley	.232	36	125	16	29	4	1	4	22	0	1	2	21-0	33	2	0	1	.349	.376
2018	Bowling Green	.254	21	63	12	16	2	0	1	16	0	0	0	28-2	13	0	0	6	.484	.333
	Charlotte	.210	32	119	19	25	6	1	5	21	0	1	3	16-0	38	0	0	2	.317	.403
	GCL Rays	.000	3	10	1	0	0	0	0	2	0	1	1	0-0	1	0	0	0	.083	.000
2019	Montgomery	.167	23	78	8	13	2	0	0	8	0	2	3	7-0	27	0	1	1	.256	.192
	Durham	.239	20	67	11	16	2	0	5	11	0	0	1	10-0	24	1	0	1	.346	.493
	Tampa Bay	.200	18	10	2	2	0	0	1	1	0	0	0	1-0	2	0	0	1	.273	.500
2020									li	njured	–Did	Not P	lay							
Minor	League Totals	.214	154	462	67	99	16	2	15	80	0	5	10	82-2	136	3	1	11	.342	.355
Major	League Totals	.200	18	10	2	2	0	0	1	1	0	0	0	1-0	2	0	0	1	.273	.500

<sup>1:</sup> Selected by the Tampa Bay Rays in the first round (fourth overall) of the 2017 Amateur Draft...signed by James Bonnici.

## **CAREER FIELDING**

YEAR	POSITION	PCT	G	PO	A	E	TC	DP
2019	Pitcher	1.000	13	2	4	0	6	0

## **POSTSEASON PITCHING**

YEAR	SERIES	CLUB	W	L	ERA	G	GS	CG	SHO	SV	IP	Н	R	ER	HR	НВ	BB-I	SO	WP	BK
2019	ALDS	TB vs. HOU	0	0	0.00	3	0	0	0	0	1.1	2	2	0	0	0	0-0	2	0	0

## **LEFT-RIGHT BREAKDOWN > PITCHING**

		2019				CAREER		
	AVG	AB	Н	HR	AVG	AB	н	HR
vs. Left	.220	50	11	0	.220	50	11	0
vs. Right	.284	148	42	8	.284	148	42	8

## **LEFT-RIGHT BREAKDOWN > BATTING**

			2019			CAREER								
	AVG	AB	Н	HR	RBI	AVG	AB	Н	HR	RBI				
vs. Left	.000	1	0	0	0	.000	1	0	0	0				
vs. Right	.222	9	2	1	1	.222	9	2	1	1				



OPPONENTS

## **AUSTIN MEADOWS**

#### **Austin Wade Meadows**

BATS LEFT THROWS LEFT HEIGHT 6'3" WEIGHT 220

OPENING DAY AGE 25

MAJOR LEAGUE SERVICE 2 years, 74 days

OPENING DAY AGE 25

MAJOR LEAGUE SERVICE 2 years, 74 day

BORN 5/3/95 in Atlanta, GA

RESIDES Apollo Beach, FL

CONTRACT STATUS Signed through 2021

SIGNING SCOUT Jerry Jordan (Pirates)

ACQUIRED From the Pittsburgh Pirates along with RH Tyler Glasnow and a player to be named (RH Shane Baz) in exchange for RH Chris Archer, 7/31/18

## X-RAY REPORT

- Austin and Brandon Lowe, along with their wives, shared a house during spring training last year...just before a scheduled game, Brandon received an urgent call from his wife and relayed, "Dude, our neighborhood is on fire"... Austin was scratched from the lineup and the two rushed to their rental home...the fire consumed 220 acres around the Rotonda West area in Port Charlotte, but the two were able to safely return to the house the next evening.
- Austin and his wife, Alexis, adopted their golden retriever, Maylee, in 2017...Maylee helped his swing stay sharp during quarantine, running down balls as he took casual batting practice.
- He loves to fish, and the biggest fish he has ever caught was in Florida: an 80-pound tarpon that took an hour to reel in...when Austin and Alexis got married in 2018, their cake was decorated to look like a fish leaping out of the water...the cake read: "To my Catch of a Lifetime."
- His brother, Parker, is an outfielder selected by the Tigers in the second round of the 2018 Amateur Draft...four and a half years younger, Parker is two inches taller than Austin...Austin was able to watch Parker's selection on television...as kids, Austin broke Parker's collarbone on a trampoline bouncing him over the gate...the two work out together in the offseason.
- Austin and Parker both wore No. 16 for the Grayson High School baseball team...the Rams jointly honored the brothers' success by retiring their number at a ceremony on the field in 2019...the school commemorated the moment by unveiling a sign shaped like a jersey, bearing their shared name and number.

- Austin's dad, Kenny, played football and baseball at Morehead State, earning first team All-Ohio Valley Conference honors as a third baseman... his mother, Staci, played softball for Georgia Southern and then Georgia State.
- Austin grew up rooting for Atlanta sports teams, especially the Braves, and calls Chipper Jones his favorite player.

## **2020 SEASON**

- Limited to 36 games in the season following his breakout campaign...began the season on the COVID-19 Related IL and was reinstated on Aug 4...placed on the 10-day IL (left oblique strain) on Sep 18 and missed the rest of the regular season.
- Saw his season avg. drop from .244 to .205 over his 14 games (13 starts) in September...hit .140 (7-for-50) with 23 SO during the month.
- In his season debut on Aug 4 vs. BOS, recorded a pair of hits, including a RBI triple.
- On Sep 10 vs. BOS, snapped a career-long 0-for-18 skid with a RBI double in the 5th inning.
- On Sep 12 vs. BOS, hit the fifth leadoff homer of his career and it came on a 99.6 mph pitch—the highest velocity to end in a Rays homer since StatCast data is available (2015)...in the 2020 postseason, Mike Brosseau homered on a 100.2 mph fastball from Aroldis Chapman to give the Rays a lead in Game 5 of the ALDS vs. NYY.
- POSTSEASON: Hit .137 (7-for-51) with 2 HR and 2 RBI in 16 games (11 starts)...returned from a left oblique strain for the start of the ALDS.
- In Game 5 of the ALDS vs. NYY, hit a game-tying, solo homer off Gerrit Cole in the 5th inning, the seventh game-tying postseason homer in club history and first in a "winner take all" game...it was the third game-tying homer when facing



elimination, joining Evan Longoria in Game 3 of the 2013 ALDS vs. BOS and Rocco Baldelli in Game 5 of the 2008 World Series at PHI.

#### CAREER HIGHLIGHTS

- In 2019, in his first full season as a Ray, was named co-winner of the Don Zimmer Award as the club's Most Valuable Player along with Charlie Morton, the first tie in the award's 22-year history...the award was chosen by the Tampa Bay Chapter of the BBWAA...led the team with 83 runs, 33 HR, 89 RBI, a. 291 avg. and a .558 SLG...was also selected via Player Balloting to the AL All-Star Team. the first of his career.
- In AL history, only seven other players have matched his totals in avg., homers and triples (7) before the age of 25: BOS Jim Rice (1977), NYY Mickey Mantle (1955), NYY Joe DiMaggio (1937), CLE Hal Trosky (1934, 1936), DET Hank Greenberg (1935), PHI-AL Jimmie Foxx (1929, 1930, 1932) and NYY Lou Gehrig (1927)...all except Trosky are Hall of Famers.

### .291 AVG, 33 HR, 7 3B BEFORE AGE 25, A.L., SINCE WWII

PLAYER, TEAM, YEAR	AVG	HR	3B
Austin Meadows, TB, 2019	.291	33	7
Jim Rice, BOS, 1977	.320	39	15
Mickey Mantle, NYY, 1955	.306	37	11

## YOUNGEST 30-HR SEASONS IN RAYS HISTORY

PLAYER, YEAR	AGE	HR
Evan Longoria, 2009	23	33
Austin Meadows, 2019	24	33
Evan Longoria, 2011	25	31

- Ranked among AL leaders in triples (7, tied for 5th), slugging pct. (.558, 6th) and OPS (.922, 8th).
- Became the 10th player in franchise history with a 30-HR season, and the 2nd-youngest to do it behind 23-year-old Evan Longoria (33) in 2009...his 33 HR were the 2nd-most in the AL by a player age-24 or younger, behind NYY Gleyber Torres (38)...his 33 HR were the 2nd-most by a Rays outfielder (min. 50 pct. of games there) behind Aubrey Huff (34) in 2003.
- Twenty of his 33 HR came against AL East opponents, including 8 HR against the Blue Jays...it
  was the most in Rays history against Toronto.
- Led the AL in avg. through June 10 (.341)...was the fourth player in franchise history to lead the AL batting race into the month of June (or later)...he joined Corey Dickerson in 2017

- (led the AL with a .330 avg. through June 26), Jason Bartlett in 2009 (.373 through June 6) and Matt Joyce in 2011 (.364 through June 2).
- Named AL Player of the Month for September after batting .378/.472/.744 (34-for-90) with 24 runs, 6 2B, 9 HR, 20 RBI and 15 BB...ranked 2nd in the AL in avg., on-base pct., slugging pct. and runs, tied for 4th in homers and tied for 7th in RBI...became the third Ray to win AL Player of the Month, joining B.J. Upton (June 2009) and Evan Longoria (April 2009)...min. 50 AB, his .378 avg. was the best in club history for September, passing Carl Crawford (.376) in 2010.
- Homered in three consecutive games on four different occasions: April 9-12 at CWS/TOR, May 26-28 at CLE, vs. TOR, July 14-18 at BAL/NYY and July 31-Aug 3 at BOS, vs. MIA...became the first player in franchise history with four separate instances of this in a single season.
- Appeared in 138 games and made 129 starts (54-RF, 43-DH, 32-LF)...started at leadoff 53 times, batting .307 (66-for-215) with 13 HR there.
- His 9 HR against left-handed pitchers were the most by a Rays left-handed hitter since Carlos Peña's club-record 12 in 2009.
- Made his first Opening Day roster...on Opening Day vs. HOU, started in right field and hit leadoff...hit the fourth pitch thrown by Justin Verlander out to left-center for his first career leadoff homer...it was the second time in franchise history there was a leadoff homer on Opening Day, following Gerald Williams on April 3, 2000 at MIN (off Brad Radke).
- Named AL Player of the Week for April 8-14, the first Ray to win it since Steven Souza Jr. from April 17-23, 2017...hit .545/.630/1.182 (12-for-22) with 2 2B, 4 HR and 12 RBI in 6 games (5 starts)... led the AL in avg., on-base pct., slugging pct. and RBI, tied for 1st in hits and ranked 3rd in homers.
- Homered in three consecutive games from April 9-12 at CWS/TOR...was the second player in franchise history with at least 3 hits and 1 HR in three consecutive games, joining Evan Longoria from June 25-27, 2008 at FLA/PIT...finished this stretch with 10 hits, 4 HR and 9 RBI—the first leadoff hitter to reach all those numbers in a 3-game span since RBI became an official stat in 1920, according to Stats LLC.
- On April 9 at CWS, set career highs with 4 hits and 4 RBI and became the first Ray with at least 4 hits and 4 RBI in a game since Steven Souza Jr. on April 6, 2016 vs. TOR...became the second player in franchise history to do that from the leadoff spot, joining B.J. Upton on June 21, 2009 at NYM.



- On April 12 at TOR, hit solo homers in the 1st and 3rd innings for the first multi-HR game of his career...his second homer was the 21st to reach the 500 Level at Rogers Centre since it opened in 1989 and fourth by a left-handed hitter-until Brandon Lowe did it later in the inning...they were the second and third Rays to hit one there. joining José Canseco on April 12, 1999.
- Was on the 10-day IL from April 21-May 9 due to a right thumb sprain.
- On May 18 at NYY, hit a go-ahead solo homer in the 11th inning off Luis Cessa, his first career extra-inning homer...was the second time in franchise history the Rays hit an extra-inning homer at Yankee Stadium, following Carlos Peña on May 6, 2009 (10th inning off Phil Coke).
- Recorded 7 hits, 2 HR and 6 RBI over 2 games from May 26-27 at CLE, vs. TOR...according to Stats LLC, the only other times in club history a player matched those numbers over a 2-game span were Meadows from April 9-10 at CWS and Ben Zobrist on April 28, 2011 at MIN (DH).
- On May 31 vs. MIN, recorded the 12th steal of home in franchise history in the 3rd inning as part of a double steal with Willy Adames.
- On July 14 at BAL, homered off Tom Eshelman in the 3rd inning to snap his homerless drought at 143 AB...his homer was the fourth by a Ray to land on Eutaw Street, joining Logan Morrison on July 1, 2017, Aubrey Huff on Aug 21, 2003 and Ben Grieve on Aug 20, 2002.
- On July 18 at NYY (G1), was the front end of back-to-back homers with Yandy Díaz to lead off the game, his fourth career leadoff homer...it was the second time in club history the Rays hit back-to-back homers to lead off the 1st inning.
- On Aug 23 at BAL, tied a career high with 4 RBI, all coming on the first grand slam of his career, off Ty Blach in the 2nd inning.
- Went on a career-high 16-game hitting streak from Sep 1-18, the longest by a Ray since Tommy Pham (17) from Aug 21-Sep 14, 2018...hit .407 (24for-59) with 8 HR and 19 RBI during the streak.
- Named AL Player of the Week for Sep 2-8, becoming the third in club history to earn multiple Player of the Week honors in one season, joining James Shields (2) in 2011 and Evan Longoria (3) in 2009...hit .522/.593/1.130 (12for-23) with 22B, 4HR and 8RBI in 7 games (6 starts)...led the AL in avg., on-base pct., slugging pct. and total bases (26), tied for 1st in hits, homers and runs (9) and tied for 2nd in RBI.
- On Sep 18 at LAD, hit a go-ahead, solo homer in the 11th inning, the second extra-inning homer



WILL VRAGOVIC / TAMPA BAY RAYS

of his career...became the fifth Ray all-time with multiple extra-inning homers in a season, and the first visiting player in major league history to homer in extra innings at both Yankee Stadium and Dodger Stadium in the same season...was the first visiting player to homer in extras at both venues spanning an entire career since Joe Carter (1990 at LAD, 1994 at NYY).

- ALL-STAR GAME: Selected to the All-Star Game as a result of the Player Balloting, his first career selection in his first full season in the majors...at 24 years, 2 months, became the club's youngest All-Star since Matt Moore (24 years, 0 months) in 2013 and youngest position player since Evan Longoria (23 years, 9 months) in 2009.
- Finished 4th among AL outfielders in the Primary Round of All-Star Game voting, behind LAA Mike Trout, HOU George Springer and HOU Michael Brantley...advanced to the Starters Election, but finished 8th among the nine AL outfielders in that stage.
- Entered the All-Star Game in the 4th inning as a defensive replacement and played two innings in left field and one inning in right...grounded out to first base in his only at-bat.
- POSTSEASON: Started all 6 games (5-LF. 1-RF) but hit only .130 (3-for-23) with 22B and 3RBI...



- in Game 3 of the ALDS vs. HOU, hit a 2-run double off Wade Miley in the 4th inning.
- Acquired from the Pirates on July 31, 2018 as part of the Chris Archer trade and totaled 59 games (40 starts) in the majors.
- Appeared in 49 games and made 35 starts over two stints with the Pirates, his first career major league action...according to the Elias Sports Bureau, became the fifth player to debut in the expansion era (since 1961) to hit .400 with 4 HR within his first 40 AB, joining Albert Pujols, Jeff Francoeur, Brian Giles and Yasiel Puig.
- Named NL Rookie of the Month for May despite playing in only 13 games (11 starts) following his May 18 recall...hit .409/.426/.795 (18-for-44) with 3 2B, 1 3B, 4 HR and 7 RBI...became the first Pirate to receive the honor since Jung Ho Kang in July 2015...from the date of his debut through the end of the month, led NL rookies in avg., on-base pct. and slugging pct., tied for 2nd in home runs and ranked 3rd in RBI.
- On May 18 vs. SD, made his major league debut and went 2-for-4...his first career hit was a 4th-inning single off Tyson Ross.
- On May 20 vs. SD, hit his first career homer, a 2-run shot off Jordan Lyles in the 6th inning.
- Joined Triple-A Durham after the trade and from Aug 1 through the end of the Triple-A season, led the International League with 10 HR... recorded a 2-HR game on Aug 11 vs. Scranton and a 3-HR game on Aug 29 at Charlotte.
- Recalled from Durham on Sep 20 and appeared in 10 games for the Rays.
- On Sep 21 at TOR, in his second game with the Rays, became the third player in club history to record 3 hits in a game he didn't start, following Sam Fuld on Aug 28, 2012 at TEX and Aaron Ledesma on Aug 29, 1998 vs. DET (G1)...was the first Ray with 3 hits and 3 RBI off the bench.
- On Sep 29 vs. TOR, homered off Ryan Borucki in the 7th inning, giving the Rays a 3-2 lead in the 4-3 win...was his first homer with the Rays and snapped a 43-game homerless drought.
- In 2017, was limited to 81 games due to hamstring and oblique injuries...was his third different season shortened by a hamstring injury.
- Ranked by Baseball America as the No. 44 overall prospect in the minors following the season... was the No. 2 prospect in the Pirates system...the publication also tabbed him as the Best Athlete and for having the Best Strike-Zone Judgment in the organization.
- Started the 2016 season with Double-A Altoona, making his season debut on April 25 and earning

- a June 18 promotion to Triple-A Indianapolis... including a rehab assignment with Short-A West Virginia, hit .266/.333/.536 (82-for-308) with 25 2B, 11 3B, 12 HR and 47 RBI in 87 games.
- Established an Altoona-record 24-game hitting streak before his promotion...hit safely in his first 2 games at the Triple-A level to extend his hitting streak to 26 games, the longest for a Pirates minor leaguer since 2009.
- Placed on the Triple-A injured list on July 1 with a right hamstring injury...the injury forced him to miss the Futures Game at Petco Park.
- Missed the start of the season due to an orbital fracture in his right eye...was hit in the face with a baseball while playing catch during spring training...also missed time late in the season with an oblique strain.
- Named to the Pirates Organizational All-Star Team by MLB.com.
- Ranked by Baseball America as the No. 6 overall prospect in the minors following the season...
   was the No. 1 prospect in the Pirates system.
- Spent most of the 2015 season with Class-A
  Bradenton, with a Sep 2 promotion to Altoona...
  led the Florida State league with 156 hits and
  207 total bases, ranked 3rd with a .307 avg. and
  72 runs and 5th with a .357 OBP.
- Named to the FSL midseason and postseason All-Star teams.
- Named to the Pirates Organizational All-Star Team by MLB.com.
- Played 16 games for the Glendale Desert Dogs in the Arizona Fall League...named to the AFL Rising Stars Game, where he hit a 2-run homer off Tigers prospect Adam Ravenelle.
- Ranked by Baseball America as the No. 22 overall prospect in the minors following the season...
   was the No. 2 prospect in the Pirates system.
- Missed most of the 2014 season with a hamstring injury, sustained in a baserunning drill in Pirates spring training as a non-roster invite... began a rehab assignment on June 30 and debuted for Class-A West Virginia on July 12.
- Ranked by Baseball America as the No. 41 overall prospect in the minors following the season...
   was the No. 3 prospect in the Pirates system.
- In 2013, ranked among Gulf Coast League leaders in slugging pct. (.519, 3rd) extra-base hits (21, tied for 3rd) and total bases (83, 5th)...named to the league's postseason All-Star Team.
- Ranked by Baseball America as the No. 49 overall prospect in the minors following the season...
   was the No. 4 prospect in the Pirates system...the



publication also tabbed him as having the Best Strike-Zone Judgment in the organization.

## AMATEUR CAREER

- Selected by the Pirates in the first round (ninth overall) of the 2013 Amateur Draft out of Grayson (Ga.) High School...was the compensation pick the club received for failing to sign Stanford's Mark Appel the year prior.
- Hit .535 with 14 2B, 4 HR and 28 RBI as a senior... ranked by Baseball America as the No. 5 overall player and No. 3 position player in the draft.
- Also played football in high school as a running back, linebacker and punter.
- Helped his team win gold and earned All-Tournament recognition at the International Baseball Federation's 16U World Youth Championships in Mexico in 2011.
- Committed to Clemson University before signing with the Pirates.

#### CAREER HIGHS

ΠS	;

4, 2x-last 5/26/19 at CLE

16G, 9/1/19 - 9/18/19 **HOME RUNS** 

2, 4/12/19 at TOR RBI

4, 3x-last 8/23/19 at BAL

RUNS

3, 2x-last 8/12/20 at BOS **WALKS** 

2, 10x-last 9/10/20 vs. BOS STRIKEOUTS

4, 2x-last 9/8/20 at WAS

STOLEN BASES

1, 19x-last 9/15/20 vs. WAS

#### **HOME RUN HIGHLIGHTS**

#### **GRAND SLAMS (1)**

8/23/19 at BAL (Ty Blach)

MULTI-HR GAMES (1)

2 - 4/12/19 at TOR

LEADOFF (5)

9/12/20 vs. BOS (Nathan Eovaldi); 7/18/19 (G1) at NYY (Domingo Germán); 5/26/19 at CLE (Trevor Bauer); 4/12/19 at TOR (Trent Thornton); 3/28/19 vs. HOU (Justin Verlander)

## **CAREER BATTING**

YEAR	CLUB	AVG	G	AB	R	Н	2B	3B	HR	RBI	SH	SF	НВ	BB-I	SO	SB	CS	GDP	OBP	SLG
2013	GCL Pirates	.294	43	160	29	47	11	5	5	20	1	0	4	24-0	42	3	2	3	.399	.519
	Jamestown	.529	5	17	8	9	0	0	2	2	0	0	0	5-0	4	0	0	0	.636	.882
2014	GCL Pirates	1.000	2	4	1	4	2	1	0	1	0	0	0	2-0	0	0	0	0	1.000	2.000
	Bristol	.071	5	14	2	1	0	0	0	0	0	0	0	3-0	3	0	0	1	.235	.071
	West Virginia	.322	38	146	18	47	13	1	3	15	0	2	3	14-0	30	2	3	3	.388	.486
2015	Bradenton	.307	121	508	72	156	22	4	7	54	4	3	0	41-1	79	20	7	3	.357	.407
	Altoona	.360	6	25	5	9	2	3	0	1	0	0	1	2-0	5	1	0	0	.429	.680
2016	Altoona	.311	45	167	33	52	16	8	6	23	1	5	1	16-1	32	9	3	1	.365	.611
	Indianapolis	.214	37	126	16	27	7	3	6	24	0	3	1	15-0	34	8	2	0	.297	.460
	West Virginia	.200	5	15	0	3	2	0	0	0	0	0	0	2-0	1	0	0	1	.294	.333
2017	Indianapolis	.250	72	284	48	71	19	0	4	36	0	2	2	24-2	50	11	3	2	.311	.359
	GCL Pirates	.538	4	13	3	7	2	1	1	7	0	0	0	1-0	2	0	0	0	.571	1.077
	West Virginia	.238	5	21	2	5	1	0	0	3	0	0	0	3-0	3	0	0	0	.333	.286
2018	Indianapolis	.279	42	165	27	46	13	0	2	21	3	1	1	9-0	24	11	1	1	.318	.394
	Pittsburgh	.292	49	154	16	45	8	2	5	13	0	2	1	8-2	35	4	1	1	.327	.468
	Durham	.344	27	96	19	33	11	0	10	22	0	1	1	8-0	13	1	1	1	.396	.771
	Tampa Bay	.250	10	24	3	6	1	0	1	4	0	0	0	2-0	5	1	0	0	.308	.417
2019	Tampa Bay	.291	138	530	83	154	29	7	33	89	0	0	7	54-6	131	12	7	3	.364	.558
2020	Tampa Bay	.205	36	132	19	27	8	_1	4	13	0	2	1	17-0	50	2	1	0	.296	.371
Minor	League Totals	.294	457	1761	283	517	121	26	46	229	9	17	14	169-4	322	66	22	16	.357	.470
Rays T	otals	.273	184	686	105	187	38	8	38	106	0	2	8	73-6	186	15	8	3	.349	.517
Major	League Totals	.276	233	840	121	232	46	10	43	119	0	4	9	81-8	221	19	9	4	.345	.508

1: Selected by the Pittsburgh Pirates in the first round (ninth overall) of the 2013 Amateur Draft...signed by Jerry Jordan. 2: Acquired by the Tampa Bay Rays from Pittsburgh along with RH Tyler Glasnow and a player to be named (RH Shane Baz) in exchange for RH Chris Archer, July 31, 2018.



## **CAREER FIELDING**

YEAR	POSITION	PCT	G	PO	Α	E	TC	DP
2018	Right Field	1.000	20	21	1	0	22	0
	Center Field	.950	15	38	0	2	40	0
	Left Field	1.000	13	22	0	0	22	0
2019	Right Field	.989	57	92	0	1	93	0
	Left Field	.983	34	57	2	1	60	1
	Center Field	1.000	3	3	0	0	3	0
2020	Left Field	1.000	23	32	0	0	32	0
	Right Field	1.000	4	6	0	0	6	0
Totals	Right Field	.992	81	119	1	1	121	0
	Left Field	.991	70	111	2	1	114	1
	Center Field	.953	18	41	0	2	43	0

## **ALL-STAR GAME BATTING**

YEAR	CLUB	AVG	G	AB	R	Н	2B	3B	HR	RBI	SH	SF	HB	BB-I	SO	SB	CS	GDP	OBP	SLG
2019	AL, Cleveland	.000	1	1	0	0	0	0	0	0	0	0	0	0-0	0	0	0	0	.000	.000

## **POSTSEASON BATTING**

YEAR	SERIES	CLUB	AVG	G	AB	R	Н	2B	3B	HR	RBI	SH	SF	НВ	BB-I	SO	SB	CS	GDP	OBP	SLG
2019	ALWC	TB vs. OAK	.000	1	3	0	0	0	0	0	0	0	0	0	1-0	2	0	0	0	.250	.000
	ALDS	TB vs. HOU	.150	5	20	2	3	2	0	0	3	0	0	0	2-0	8	0	0	1	.227	.250
2020	ALDS	TB vs. NYY	.154	4	13	2	2	0	0	2	2	0	0	0	1-0	6	0	0	0	.214	.615
	ALCS	TB vs. HOU	.091	6	22	1	2	0	0	0	0	0	0	0	1-0	6	0	0	0	.130	.091
	WS	TB vs. LAD	.188	6	16	1	3	0	0	0	0	0	0	0	0-0	6	0	0	0	.188	.188
Postse	ostseason Totals			22	74	6	10		0	2	5	0	0	0	5-0	28		0	1	.190	.243

## **LEFT-RIGHT BREAKDOWN**

			2020				C	AREER		
	AVG	AB	Н	HR	RBI	AVG	AB	Н	HR	RBI
vs. Left	.143	35	5	0	6	.262	267	70	13	46
vs. Right	.227	97	22	4	7	.283	573	162	30	73



WILL VRAGOVIC / TAMPA BAY RAYS





# FRANCISCO **MEJÍA**

Francisco José Mejía (meh-HE-uh)

BATS SWITCH THROWS RIGHT HEIGHT 5'8" WEIGHT 185

OPENING DAY AGE 25

MAJOR LEAGUE SERVICE 2 years, 62 days

BORN 10/27/95 in Baní, DR

RESIDES Santo Domingo, DR

**CONTRACT STATUS Signed through 2021** 

SIGNING SCOUT Ramon Peña and Felix Nivar (Indians)

ACQUIRED From the San Diego Padres along with C Blake Hunt, RH Luis Patiño and RH Cole Wilcox in exchange for LH Blake Snell, 12/29/20

## X-RAY REPORT

- Growing up, he idolized catcher Iván Rodríguez...the Hall of Famer and 13-time Gold Glove Award winner is his greatest inspiration.
- In 2016, Francisco hit safely in 50 consecutive games in Cleveland's system, the longest streak for a minor leaguer since 1954...he only became aware of his hitting streak after crossing 40+ games...the streak appeared to be snapped at 49 games when he reached base on an error and a walk, but the error on a grounder to third base was flipped to a hit an hour after the game concluded by official scorer Malcolm Haley.

### 2020 SEASON

- Appeared in 17 games and made 12 starts, all at catcher, for the Padres...missed 27 games from Aug 17-Sep 15 with a left thumb contusion... appeared once as a pinch-hitter following his reinstatement but was optioned to the alternate training site on Sep 19.
- Finished the season hitless in his last 12 AB and in a 1-for-25 drought...his only hit over that span was his lone homer of 2020, a 2-run shot on Aug 9 vs. ARI, off Taylor Widener.
- Played 18 games for the Estrellas de Oriente in the Dominican Winter League.
- Was one of four players acquired by the Rays from the Padres on Dec 29 for former Cy Young Award winner Blake Snell.

#### **CAREER HIGHLIGHTS**

 In 2019, appeared in 79 games and made 57 starts spanning two stints with the Padres...totaled two separate stints on the injured list: May 11June 1 (left knee sprain) and Aug 29–Sep 17 (right oblique strain).

- Made his first career Opening Day roster.
- Increased his avg. from .200 on July 16 to .265 at season's end...hit .328/.371/.534 (38-for-116) with 7 2B, 5 HR and 14 RBI in his final 42 games.
- Split the 2018 season between Triple-A and the majors in the Indians and Padres organizations... acquired by the Padres on July 19 for relievers Brad Hand and Adam Cimber.

I've never seen Mejía's equal (in arm strength). Nobody I can think of, even playing against the best when I was playing. ... It's on a scale of its own.

PADRES MANAGER ANDY GREEN

- On Sep 4 at ARI, made his Padres debut and struck out as a pinch-hitter in the 6th inning.
- On Sep 6 at CIN, his first career homer came in his first start as a Padre...connected for a solo homer off Luis Castillo in the 3rd inning, and hit a 3-run homer off Castillo in his next at-bat...was the first player in Padres history to homer in the first 2 AB of his first start with the club.
- Became the second Padre in franchise history to homer twice in his first 3 AB with the team, joining Seth Smith in 2014.
- On Sep 16 vs. TEX, hit a walk-off grand slam off Jeffrey Springs to give the Padres a 7-3 win...
   became the second Padres rookie to hit a walk-



- off grand slam, following Everth Cabrera on Aug 9, 2009 vs. NYM...it was the seventh walk-off grand slam in Padres history.
- Hit .293 (125-for-427) with 30 2B, 14 HR and 68 RBI in 110 games in the minors, combining Triple-A Columbus and Triple-A El Paso between the two organizations.
- Prior to the trade, made the International League midseason All-Star Team and played for the World team in the Futures Game in July at Nationals Park...marked his third consecutive Futures Game selection.
- Played for the Estrellas de Oriente in the Dominican Winter League for a third consecutive year.
- Ranked by Baseball America as the No. 32 overall prospect in the minors following the season...
   was the No. 4 prospect in the Padres system.
- In 2017, was a September call up for the Indians, his first career major league action...made his major league debut on Sep 1 at DET (G2) and flied out as a pinch-hitter in the 8th inning.
- On Sep 4 at CWS, recorded his first career hit with a 4th-inning single off James Shields.
- Played for Double-A Akron prior to his recall and won Eastern League Rookie of the Year... ranked 7th with a .297 avg. and .490 SLG and 9th with a .836 OPS...named to the Eastern League midseason and postseason All-Star teams.
- Played for the World team in the Futures Game in July at Marlins Park.
- Named to the Indians Organizational All-Star Team by MLB.com...named a Double-A All-Star by Baseball America.
- Hit .365 (23-for-63) with 2 HR and 8 RBI in 15 games for the Glendale Desert Dogs in the Arizona Fall League.
- Named to the AFL All-Prospect Team and the AFL Rising Stars Game.
- Ranked by Baseball America as the No. 20 overall prospect in the minors following the season...
   was the No. 1 prospect in the Indians system.
- Split the 2016 season between Class-A Lake County and Class-A Lynchburg, earning a June 27 promotion...hit .342/.382/.514 (139-for-407) with 11 HR and 80 RBI in 102 games between the two levels, including .386 (78-for-202) during a historic 50-game hitting streak (May 27-Aug 13).
- His hitting streak was the longest in the minors since Roman Mejias hit in 55 straight in 1954...it tied for the 4th-longest in minor league history.
- Was the centerpiece of a trade to send two-time All-Star Jonathan Lucroy from the Brewers

- to the Indians...however, Lucroy exercised his no-trade clause and rejected the deal.
- His .342 avg. ranked 6th among all qualifying minor leaguers.
- Ranked 5th among Indians minor leaguers with 80 RBI...tied for 5th with 139 hits, tied for 6th with 29 2B and ranked 10th with 44 XBH.
- Named to the Midwest League midseason
   All-Star Team and Eastern League postseason
   All-Star Team...started for the World team in the
   Futures Game in July at Petco Park.
- Named to the Indians Organizational All-Star Team by MLB.com.
- Ranked by Baseball America as the No. 28 overall prospect in the minors following the season... was the No. 1 prospect in the Indians system... the publication also tabbed him as the Best Hitter for Average in the organization...named to its Minor League All-Star Team.
- Spent the 2015 season with Lake County and his 53 RBI ranked 2nd on the team...ranked by Baseball America as the No. 10 prospect in the Indians system following the season.
- In 2014, led Short-A Mahoning Valley with 70 hits and 101 total bases...named to the New York-Penn League midseason All-Star Team.
- In 2013, began his professional career with the AZL Indians...signed on July 2, 2012 for \$350,000 out of the Dominican Republic.

#### **CAREER HIGHS** RUNS 3. 3x-last 8/11/19 vs. COL 2.5x-last 8/14/19 vs. TB HITTING STREAK WALKS 6G. 7/18/19 - 7/25/19 2.2x-last 7/16/19 at MIA HOME RUNS STRIKEOUTS 3. 3x-last 9/25/19 vs. LAD 2.9/6/18 at CIN RBI STOLEN BASES 4, 2x-last 9/16/18 vs. TEX 1, 8/4/19 at LAD HOME RUN HIGHLIGHTS GRAND SLAMS (1) 9/16/18 vs. TEX (Jeffrey Springs) MULTI-HR GAMES (1) 2 - 9/6/18 at CIN

WALK-OFF (1)

9/16/18 vs. TEX (Jeffrey Springs)



## **CAREER BATTING**

YEAR	CLUB	AVG	G	AB	R	Н	2B	3B	HR	RBI	SH	SF	НВ	BB-I	SO	SB	CS	GDP	OBP	SLG
2013	AZL Indians	.305	30	105	16	32	9	1	4	24	1	0	2	5-0	18	3	1	1	.348	.524
2014	Mahoning Valley	.282	66	248	32	70	17	4	2	36	0	3	5	18-1	47	2	4	4	.339	.407
2015	Lake County	.243	109	391	45	95	13	0	9	53	5	2	10	38-1	78	4	1	7	.324	.345
2016	Lake County	.347	60	239	41	83	17	3	7	51	1	3	1	15-3	39	1	0	7	.384	.531
	Lynchburg	.333	42	168	22	56	12	1	4	29	0	2	1	13-0	24	1	2	4	.380	.488
2017	Akron	.297	92	347	52	103	21	2	14	52	1	6	5	24-1	53	7	2	7	.346	.490
	Cleveland	.154	11	13	1	2	0	0	0	1	0	0	0	1-1	3	0	0	0	.214	.154
2018	Columbus	.279	79	305	32	85	22	1	7	45	4	3	6	18-2	58	0	0	9	.328	.426
	Cleveland	.000	1	2	0	0	0	0	0	0	0	0	0	2-0	0	0	0	0	.500	.000
	El Paso	.328	31	122	22	40	8	1	7	23	0	2	1	7-0	25	0	0	1	.364	.582
	San Diego	.185	20	54	6	10	2	0	3	8	0	0	1	3-0	19	0	0	2	.241	.389
2019	San Diego	.265	79	226	27	60	11	2	8	22	0	1	4	13-1	56	1	1	6	.316	.438
	El Paso	.365	18	63	14	23	8	2	4	12	0	3	2	5-0	10	0	0	3	.411	.746
2020	San Diego	.077	17	39	5	3	1	0	1	2	0	0	2	1-0	9	0	0	1	.143	.179
Minor	League Totals	.295	527	1988	276	587	127	15	58	325	12	24	33	143-8	352	18	10	43	.349	.462
Major	League Totals	.225	128	334	39	75	14	2	12	33	0	1	7	20-2	87	1	1	9	.282	.386

<sup>1:</sup> Signed by the Cleveland Indians as a free agent, July 2, 2012...signed by Ramon Peña and Felix Nivar. 2: Acquired by the San Diego Padres from Cleveland in exchange for RH Adam Cimber and LH Brad Hand, July 19, 2018. 3: Acquired by the Tampa Bay Rays along with C Blake Hunt, RH Luis Patiño and RH Cole Wilcox from San Diego in exchange for LH Blake Snell, December 29, 2020.

#### CAREER FIELDING

YEAR	POSITION	PCT	G	PO	Α	E	TC	DP	PB
2017	Catcher	1.000	3	4	0	0	4	0	0
2018	Catcher	1.000	10	103	4	0	107	0	4
2019	Catcher	.996	60	459	24	2	485	1	1
	Left Field	1.000	4	3	0	0	3	0	-
2020	Catcher	.990	16	93	7	1	101	0	1
Totals	Catcher	.996	89	659	35	3	697	1	6
	Left Field	1.000	4	3	0	0	3	0	

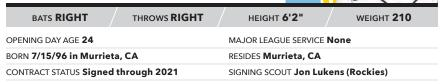
## **LEFT-RIGHT BREAKDOWN**

		2	2020				C/	REER		
	AVG	AB	Н	HR	RBI	AVG	AB	Н	HR	RBI
vs. Left	.083	12	1	0	0	.222	108	24	2	8
vs. Right	.074	27	2	1	2	.226	226	51	10	25



## KEVIN **PADLO**

#### **Kevin Michael Padlo**



ACQUIRED From the Colorado Rockies along with OF Corey Dickerson in exchange for RH German Márquez and LH Jake McGee, 1/28/16

#### X-RAY REPORT

- Kevin enjoys the outdoors and morning hikes...
   his favorite is the Tenaja Falls trail south of Los
   Angeles that includes views of a cascading spring.
- In 2019, he fielded a ground ball at third base to start the first triple play in Double-A Montgomery's 15-year history...he stepped on the bag at third, then went around the horn to Tristan Gray and Dalton Kelly.
- Kevin is passionate about nutrition and its benefits to athletes...he enjoys experimenting with simple and healthy food and has been on a strict healthy diet for three years.
- He is an avid country music fan and tried to learn to play guitar a few years ago while injured, but retired from his musical career after two unsuccessful weeks.
- While traveling to see family on Thanksgiving as a kid, Kevin's parents had to stop at a grocery store for last-minute items...he entertained himself by running up and down the aisles until he slipped and had to be rushed to the hospital for stitches on his head.
- Kevin remembers hitting a walk-off homer on his birthday for his Little League team while the team was making a run at the Little League World Series...the kids celebrated by popping sparkling cider outside the field.

#### **2020 SEASON**

- Was part of the Rays 60-man player pool and spent the summer at the alternate training site in Port Charlotte.
- Ranked by Baseball America as the No. 20 prospect in the Rays system following the season.

- Split the 2019 season between Montgomery and Triple-A Durham, batting .265/.389/.538 (93-for-351)...his 31 2B and 21 HR were career highs and his 62 RBI were his most since 2016 (66).
- Led Rays minor leaguers in doubles, home runs and extra-base hits...ranked 4th with 68 BB, 5th with 189 total bases and tied for 7th in RBI.
- Between the two levels, hit .368/.482/.759 (32for-87) with 7 2B, 9 HR and 20 RBI vs. LHP.
- Named the Rays Minor League Hitter of the Month for June, batting .329/.446/.759 (26-for-79) with 7 2B, 9 HR and 21 RBI.
- Named Southern League Player of the Week for June 3-9...led SL hitters with 22 total bases and a 1.100 SLG and tied for 1st with 8 RBI...hit a pair of solo homers on June 7 at Jacksonville (Marlins).
- Promoted to Durham on July 17 and from that point through season's end, ranked among International League leaders in extra-base hits (21, tied for 5th), on-base pct. (.400, 7th) and slugging pct. (.595, 6th).
- Ranked by Baseball America as the No. 17 prospect in the Rays system following the season.
- Spent the 2018 season with Class-A Charlotte... tied for 4th in the Florida State League with 26 2B, which was 9th among Rays minor leaguers.
- Played in a career-high-tying 115 games but his .318 OBP was a career low...hit under .230 for a second consecutive season
- In 2017, missed over two months with a left wrist sprain...played 22 games for the Surprise Saguaros in the Arizona Fall League, batting 259/.323/.341 (22-for-85) with 14 RBI.
- In 2016, spent his first season in the Rays organization with Class-A Bowling Green...his 16 HR



- ranked 2nd among Rays minor leaguers behind Casey Gillaspie (18)...ranked 2nd with 79 BB, 3rd with 66 RBI and 7th with 71 runs.
- Named to the Midwest League midseason and postseason All-Star teams.
- Led the MWL in walks, tied for 3rd in home runs and tied for 6th in runs.
- Hit .277/.367/.479 (33-for-119) with 2 HR and 22 RBI in 34 games for the Brisbane Bandits in the Australian Baseball League.
- Ranked by Baseball America as the No. 19 prospect in the Rays system following the season.
- Split the 2015 season between Class-A Asheville and Short-A Boise, batting .257/.372/.447 (87-for-338) with 11 HR, 53 RBI and 35 SB between the two levels...transferred off the Asheville roster on May 16 and joined Boise for the start of the Short-A season on June 17.
- Led the Northwest League with 22 2B, 33 XBH, 128 total bases and a .906 OPS...ranked 2nd with 46 RBI, 45 BB, 33 SB and a .502 SLG, 3rd with a .404 OBP and tied for 3rd with 9 HR.
- Tied for 1st among Rockies minor leaguers with 59 BB and tied for 3rd with 35 SB.

- Named to the Northwest League midseason and postseason All-Star teams and the Rockies Organizational All-Star Team by MLB.com.
- Ranked by Baseball America as the No. 18 prospect in the Rockies system following the season.
- In 2014, his 44 RBI ranked 7th in the Pioneer League and his 27 XBH tied for 6th.

## AMATEUR CAREER

- Selected by the Rockies in the fifth round of the 2014 Amateur Draft out of Murrieta Valley (Calif.) High School...was high school teammates with Yankees infielder Tyler Wade...the two covered the left side of the Murrieta Valley infield.
- Also played basketball at Murrietta Valley and received several Division II offers.
- Committed to the University of San Diego before signing with the Rockies.

#### **CAREER BATTING**

YEAR	CLUB	AVG	G	AB	R	Н	2B	3B	HR	RBI	SH	SF	HB	BB-I	SO	SB	CS	GDP	OBP	SLG
2014	Grand Junction	.300	48	160	32	48	15	4	8	44	1	2	4	31-0	38	6	1	2	.421	.594
2015	Asheville	.145	27	83	11	12	5	0	2	7	0	1	1	14-0	26	2	1	1	.273	.277
	Boise	.294	70	255	44	75	22	2	9	46	1	3	4	45-0	62	33	5	4	.404	.502
2016	Bowling Green	.229	115	414	71	95	22	3	16	66	2	6	7	79-1	134	14	9	10	.358	.413
2017	Charlotte	.223	64	220	28	49	13	3	6	34	0	4	0	35-1	60	4	5	5	.324	.391
	GCL Rays	.118	5	17	3	2	0	1	0	1	0	0	1	3-0	1	1	0	2	.286	.235
2018	Charlotte	.223	115	385	54	86	26	0	8	54	0	6	9	47-0	119	5	0	6	.318	.353
2019	Montgomery	.250	70	220	39	55	20	0	12	35	0	6	4	47-3	70	11	4	2	.383	.505
	Durham	.290	40	131	25	38	11	1	9	27	0	0	3	21-0	46	1	0	3	.400	.595
2020										Dio	l Not	Play								
Minor	League Totals	.244	554	1885	307	460	134	14	70	314	4	28	33	322-5	556	77	25	35	.359	.441

1: Selected by the Colorado Rockies in the fifth round of the 2014 Amateur Draft...signed by Jon Lukens. 2: Acquired by the Tampa Bay Rays along

 Selected by the Colorado Rockies in the fifth round of the 2014 Amateur Draft...signed by Jon Lukens. 2: Acquired by the Tampa Bay Rays alor with OF Corey Dickerson from Colorado in exchange for RH German Márquez and LH Jake McGee, January 28, 2016.

## LUIS **PATIÑO**

Luis Fernando Patiño Arzuza (pah-TEEN-yo)



OPENING DAY AGE 21 MAJOR LEAGUE SERVICE 119 days

BORN 10/26/99 in Barranquilla, COL RESIDES Barranquilla, COL

CONTRACT STATUS Signed through 2021 SIGNING SCOUT Andres Cabadias (Padres)

ACQUIRED From the San Diego Padres along with C Blake Hunt, C Francisco Mejía and RH Cole Wilcox in exchange for LH Blake Snell, 12/29/20

#### X-RAY REPORT

- He learned English in large part thanks to the help of fellow Padres pitching prospect MacKenzie Gore...MacKenzie also helped him develop his curveball...Padres player development staff described their relationship like brothers...the two constantly pushed each other through multiple levels of the Padres system.
- Baseball is a family game for Luis...his grandfather introduced him to the game at 3 years old...
  his uncle and father both played in his hometown of Cartagena, but Luis never got to watch
  them play...he initially split time between pitching and shortstop, but realized his future was in
  pitching when he was 15 or 16 years old.
- His parents, Carlos Patiño Jimenez and Zulma Arzuza Rada, are longtime chemistry and biology professors who have taught in universities across Colombia.
- During the 2020 shutdown, he worked out with fellow Colombian José Quintana...Luis credits José with helping him understand what it takes mentally to pitch in the big leagues.
- His Twitter handle is @EIElectrico62...the nickname El Electrico (The Electric One) began when he was about 16...a teammate described his arm as "electric," a teacher used the same word to describe his energy, and it stuck.

#### **2020 SEASON**

- Made 11 apps (1 start) over three stints with the Padres, his first career major league action.
- Was on the active roster from Aug 4-Sep 5, Sep 19 and Sep 25 (29th Man)...spent the rest of the summer at the alternate training site at the University of San Diego.

- Averaged 96.7 mph on his 226 fastballs thrown and reached a maximum velocity of 100.3 mph.
- On Aug 5 vs. LAD, made his major league debut out of the bullpen and yielded 3 runs in 2 IP, all coming on a 3-run homer by Joc Pederson in the 6th inning...got Kiké Hernandez swinging to end the frame for his first career strikeout.
- Debuted at 20 years, 284 days and was the youngest pitcher to appear in a regular season game in 2020.
- On Sep 19 vs. SEA, yielded 1 run in 1.2 IP in his first career start...on Sep 25 at SF (G2), pitched a scoreless 7th inning and recorded his first career win after the Padres won in walk-off fashion
- POSTSEASON: Went 0-0 with a 3.38 ERA (2.2-IP, 1-ER) in 3 apps...pitched a scoreless 6th inning in the decisive Game 3 of the Wild Card Series vs. STL...made 2 apps in the NLDS vs. LAD.
- Was one of four players acquired by the Rays from the Padres on Dec 29 for former Cy Young Award winner Blake Snell.

From a talent perspective, you're talking about an incredible athlete. You're talking about someone with top-notch aptitude and makeup.

RAYS SENIOR VICE PRESIDENT OF BASEBALL OPERATIONS AND GENERAL MANAGER ERIK NEANDER | Baseball America |

 Ranked by Baseball America as the No. 23 overall prospect in the minors following the season...
 was the No. 3 prospect in the Rays system.



### **CAREER HIGHLIGHTS**

- Is 16-13 with a 2.35 ERA (234-IP, 61-ER) and 279 SO (10.73 SO/9 IP) in 50 apps (48 starts) across three minor league seasons...has allowed 7 HR to 950 BF over his minor league career.
- In 2019, went 6-8 with a 2.57 ERA (94.2-IP, 27-ER) in 20 apps (19 starts) between Class-A Lake
  Elsinore and Double-A Amarillo...began the season as the youngest pitcher in the California
  League and earned an Aug 7 promotion.
- Allowed 2 ER (or fewer) in 17 of 19 starts, and 4 hits (or fewer) in 14 of 19 starts.
- Was shut down after his start on Aug 20 following a career-high 94.2 IP and a lingering blister.
- Played for the NL team in the Futures Game in July at Progressive Field...retired all 5 BF and recorded back-to-back strikeouts to escape an inherited jam in the 7th inning.
- Named California League Pitcher of the Week for July 29-Aug 4 after pitching 8.1 scoreless innings with 9 SO on July 31 at San Jose (Giants).

- Ranked by Baseball America as the No. 18 overall prospect in the minors following the season...was the No. 2 prospect in the Padres system...the publication also tabbed him as having the Best Slider in the organization for a second consecutive year.
- In 2018, made 17 starts for Class-A Fort Wayne in the Midwest League...yielded 7 ER in 3.1 IP in his second start, but after that pitched to a 1.44 ERA (75-IP, 12-ER) with 91 SO in 15 starts.
- Ranked by Baseball America as the No. 67 overall prospect in the minors following the season... was the No. 7 prospect in the Padres system.
- In 2017, split his first professional season between the DSL Padres and AZL Padres and went 4-2 with a 2.25 ERA (56-IP, 14-ER).
- Weighed 150 pounds when he signed with the Padres on July 2, 2016...after adding weight and strength, he gained 10-12 mph on his fastball in his first two years in the Padres system.

## **CAREER PITCHING**

YEAR	CLUB	W	L	ERA	G	GS	CG	SHO	SV	IP	Н	R	ER	HR	НВ	BB-I	SO	WP	BK
2017	DSL Padres	2	1	1.69	4	4	0	0	0	16.0	11	5	3	0	0	2-0	15	2	0
	AZL Padres	2	1	2.48	9	8	0	0	0	40.0	32	14	11	2	2	16-0	43	4	1
2018	Fort Wayne	6	3	2.16	17	17	0	0	0	83.1	65	25	20	1	5	24-0	98	13	1
2019	Lake Elsinore	6	8	2.69	18	17	0	0	0	87.0	61	30	26	4	1	34-0	113	8	1
	Amarillo	0	0	1.17	2	2	0	0	0	7.2	8	4	1	0	0	4-0	10	0	0
2020	San Diego	1	0	5.19	11	1	0	0	0	17.1	18	10	10	3	1	14-0	21	1	0
Minor	League Totals	16	13	2.35	50	48	0	0	0	234.0	177	78	61	7	8	80-0	279	27	3
Major	League Totals	1	0	5.19	11	1	0	0	0	17.1	18	10	10	3	1	14-0	21	1	0

1: Signed by the San Diego Padres as a free agent, July 2, 2016...signed by Andres Cabadias. 2: Acquired by the Tampa Bay Rays along with C Blake Hunt, C Francisco Mejía and RH Cole Wilcox from San Diego in exchange for LH Blake Snell, December 29, 2020.

#### CAREER FIELDING

YEAR	POSITION	PCT	G	PO	Α	E	TC	DP
2020	Pitcher	1.000	11	1	1	0	2	0

### POSTSEASON PITCHING

YEAR	SERIES	CLUB	W	L	ERA	G	GS	CG	SHO	SV	IP	Н	R	ER	HR	НВ	BB-I	SO.	WP	BK
2020	NLWC	SD vs. STL	0	0	0.00	1	0	0	0	0	1.0	1	0	0	0	0	1-0	0	0	0
	NLDS	SD vs. LAD	0	0	5.40	2	0	0	0	0	1.2	1	1	1	0	0	1-0	0	0	0
Postse	eason Tota	ıls	0	0	3.38	3	0	0	0	0	2.2	2	1	1	0		2-0	0	0	

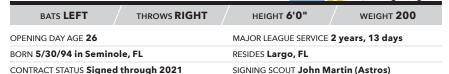
## LEFT-RIGHT BREAKDOWN

		20	20			CARE	ER	
	AVG	AB	Н	HR	AVG	AB	Н	HR
vs. Left	.188	32	6	1	.188	32	6	1
vs. Right	.316	38	12	2	.316	38	12	2



## BRETT PHILLIPS

### **Brett Maverick Phillips**



ACQUIRED From the Kansas City Royals in exchange for INF Lucius Fox, 8/27/20

### X-RAY REPORT

- Following his heroics in the World Series, he deployed Kevin Kiermaier-inspired imaginary airplane wings and careened around the outfield before he was dogpiled by teammates...the thrill and excitement was almost too much for him, as he nearly passed out and needed an IV before recovering to finish his media rounds..."Here I am, talking to the boys," he told Ken Rosenthal, between gasps for air..."Man, baseball is fun!"
- His spikes from that magical moment in Game 4 of the World Series are on display at the "Autumn Glory" exhibit at the National Baseball Hall of Fame and Museum in Cooperstown.
- Brett split a pair of dance battles last season against Randy Arozarena...straw polling indicates Brett was victorious after the Rays clinch of the AL East, but couldn't complete the sweep in their rematch following the ALDS.
- He claimed No. 35 after Nate Lowe was traded to the Rangers...the number was worn by childhood friend, Nate Richardson, who was one of four students and one of three from Seminole High killed in a car crash in 2009...the number was taken in previous stops with the Brewers and Royals...after his draft selection, he wrote a letter on Nate's MySpace page including "I want to make a promise right here, Nate, if I make it to the big leagues that first game when I walk out onto the field I'll be wearing the No. 35 so your parents and our friends and family will not only see me but will also remember you and what you meant to the city of Seminole, as well."
- Brett split the \$40,000 he earned last year through appearances and video game events among various charities throughout the Tampa Bay area...some of the organizations he contributed to include Providing Advocacy and Recognizing Capabilities (PARC), the Children's

- Dream Fund, Carlton Manor, Pet Pal Animal Shelter, Largo's Central Park Performing Arts Center and the Specialty Fit Foundation.
- Brett grew up a Rays fan living in nearby Seminole...he attended his first Rays Fan Fest at Tropicana Field at just 2 years old.
- Macho Man Randy Savage was his neighbor during middle and high school before he passed away...Randy would frequently stop Brett on his way home from school and invite him to play basketball at his house...Brett never won.
- In 2018, when he played at Tropicana Field for the first time as a major leaguer, Section 127 became the unofficial "Brett Phillips Area"...his sister reserved 200 seats, but an estimated 1,000 friends and family purchased tickets.
- His enthusiastic laugh is legendary around the game, with teammates who aren't aware beforehand sometimes caught completely off guard..."Nothing can prepare you for it," said Brandon Lowe...a video created by the Brewers showcasing his excitable sense of humor regularly makes the rounds on social media as people discover his laugh for the first time.

#### **2020 SEASON**

- Acquired from the Royals on Aug 27 and placed on the COVID-19 Related IL for intake screening...reinstated on Sep 4 and remained on the active roster through season's end.
- Became the third product of Seminole High School to play for the Rays, following Casey Kotchman (2011) and Bobby Wilson (2015-16).
- Appeared in 17 games and made 8 starts (7-RF, 1-CF) for the Rays...hit .150 (3-for-20) but all 3 hits tied the game or gave the Rays the lead.
- On Sep 4 vs. MIA, made his Rays debut as a pinch-runner and stole third base.



- On Sep 17 at BAL (G1), hit a RBI triple in the 2nd inning for his first hit with the Rays.
- On Sep 25 vs. PHI, hit a game-tying homer in the 6th inning, his first since July 27 at DET (with KC)...also singled in the 2nd and walked twice.
- POSTSEASON: Appeared in 7 games off the bench: three as a defensive replacement and four as a pinch-runner...was not on the Rays roster for the ALCS against the Astros.
- Became the first Pinellas County native to appear in a World Series game for the Rays.
- In Game 4 of the World Series vs. LAD, entered as a pinch-runner in the 8th inning and remained in the game in right field...delivered one of the biggest hits in franchise history when his 2-out, 2-strike RBI single off Kenley Jansen in the 9th inning drove in Kevin Kiermaier, and Randy Arozarena scored the game-winning run on a pair of Dodgers errors...became the first player in Rays postseason history to deliver a game-tying hit in the 9th inning (or later).
- Helped the Rays become the fifth team in World Series history to record a walk-off win with the team trailing...joined the Blue Jays in Game 6 vs. PHI in 1993 (Joe Carter home run), the Dodgers in Game 1 vs. OAK in 1988 (Kirk Gibson home run), the Royals in Game 6 vs. STL in 1985 (Dane Iorg single) and the Dodgers in Game 4 vs. NYY in 1947 (Cookie Lavagetto double).
- The game-tying hit in Game 4 (Oct 24) was his first hit in almost a month, since Sep 25 vs. PHI, and his first at-bat in 17 days.

Definitely want to extend some advice to all the kids out there. Keep dreaming big. These opportunities, they're closer than you think.

PHILLIPS, AFTER HIS LEGENDARY GAME-WINNING
HIT IN GAME 4 OF THE WORLD SERIES
| Sports Hillstrated |

- Has spent time at all three outfield positions and is errorless in 250 chances since making one in his major league debut on June 5, 2017 vs. SF.
- Spent most of the 2019 season with Triple-A Omaha, but played in 30 games and made 19 starts for the Royals after his Aug 16 recall.
- From May 31 until his recall, hit .278/.403/.608 (54-for-194) with 5 2B, 10 3B, 13 HR and 38 RBI.



WILL VRAGOVIC / TAMPA BAY RAYS

- Finished 2 HR shy of becoming the third player in Omaha history with a 20-HR, 20-SB season.
- Ranked 2nd in the Pacific Coast League with 13 3B...tied for 2nd with 72 BB and tied for 9th with 22 SB...was successful on 22 of 23 SB attempts.
- Led Royals minor leaguers with 13 3B and 72 BB...ranked 2nd with 75 runs, tied for 3rd with 18 HR and tied for 4th with 39 XBH.
- On Sep 29 vs. MIN, hit a walk-off sacrifice fly off Brusdar Graterol, his first career walk-off RBI.
- In 2018, hit .187 (25-for-134) with 2 HR and 11 RBI in 51 games between the Brewers and Royals.
- Sent by the Brewers to the Royals on July 28 as part of their trade for Mike Moustakas.
- Was with the Brewers for three stints: April 9-10, May 1-10 and July 15-24...was on the Royals active roster from the time of the trade through the end of the season.
- On Sep 4 at CLE, suffered a right shoulder contusion after colliding into the right field wall...did not start again until Sep 16 vs. MIN.
- Recorded three outfield assists with the Royals.
- In 2017, appeared in 37 games (24 starts) over four stints with the Brewers, his first career major league action...was on the active roster



- from June 5-7, June 9-12, July 14-25 and Sep 1 through the end of the season.
- On June 5 vs. SF, started in center field in his major league debut and recorded his first career hit, an 8th-inning single off Jeff Samardzija.
- On July 16 vs. PHI, his first career homer was a pinch-hit, 2-run shot off Jeremy Hellickson...
   became the 12th Brewer to have his first career homer come as a pinch-hitter.
- On Sep 13 vs. PIT, threw out David Freese at the plate on a StatCast-record 104.7 mph throw.
- Ranked 7th in the Pacific Coast League with a .567 SLG and 5th with a .944 OPS...totaled 23 2B, 10 3B and 19 HR for Triple-A Colorado Springs.
- Ranked 4th among Brewers minor leaguers with 19 HR and 78 RBI...tied for 4th with 52 XBH.
- Ranked by Baseball America as the No. 80 overall prospect in the minors following the season...
   was the No. 7 prospect in the Brewers system...
   the publication also tabbed him as having the Best Outfield Arm in the organization.
- In 2016, named to the Southern League midseason All-Star Team...tied for 4th in the league with 16 HR and tied for 9th with 62 RBI.
- Ranked 3rd among Brewers minor leaguers in homers. 4th with 67 BB and 6th in RBI.
- Named SL Player of the Week for May 2-8...
   hit 3 HR on May 7 at Pensacola (Reds).
- Was on the 7-day IL for Double-A Biloxi from May 18-27 with a left hamstring strain.
- Named to the Brewers Organizational All-Star Team by MLB.com.
- Recorded a .383 OBP in 19 games for the Salt River Rafters in the Arizona Fall League... named to the AFL Rising Stars Game.
- Ranked by Baseball America as the No. 12 prospect in the Brewers system following the season.
- Split the 2015 season between the Astros and Brewers organizations...was one of four players traded by the Astros for Mike Fiers, Carlos Gómez and cash considerations.
- Hit .309 (156-for-505) with 16 HR and 77 RBI spanning three teams and two organizations... at the time of the trade, his .967 OPS for Class-A Lancaster ranked 3rd in the California League.
- Named to the California League midseason and postseason All-Star teams.
- Suffered a left hand contusion toward the end of the regular season but returned to hit .286 (6-for-21) with 3 2B, 2 HR and 3 RBI in 8 games in the Southern League postseason.

- Named to the Astros Organizational All-Star Team by MLB.com.
- Hit .346 (9-for-26) in 7 games for the Surprise Saguaros in the Arizona Fall League.
- Ranked by Baseball America as the No. 57 overall prospect in the minors following the season...
   was the No. 4 prospect in the Brewers system.
- In 2014, named the Astros Minor League Player of the Year...hit .310/.375/.529 (153-for-493) with 29 2B, 14 3B, 17 HR, 68 RBI and 23 SB in 130 games between two levels.
- Named to the Midwest League midseason and postseason All-Star teams.
- Led the Midwest League with a .521 SLG and 14 outfield assists...ranked 2nd with a .883 OPS and 3rd with a .302 avg. and 12 3B.
- Homered in five consecutive games for Class-A Quad Cities from July 26-30.
- Named to the Astros Organizational All-Star Team by MLB.com.
- Ranked by Baseball America as the No. 6 prospect in the Astros system following the season.
- In 2013, combined for 41 games between Quad Cities and Rookie-level Greeneville.
- In 2012, made his professional debut and tied for the Gulf Coast League lead with 6 3B.

#### AMATFUR CARFFR

**CAREER HIGHS** 

- Selected by the Astros in the sixth round of the 2012 Amateur Draft out of Seminole (Fla.) High School...earned all-county honors as a wide receiver as a senior in 2011, his only season as a varsity football player.
- Committed to North Carolina State University before signing with the Astros.

#### HITS RUNS 3. 9/23/17 vs. CHC 3.7/27/20 at DET HITTING STREAK 5G. 9/18/17 - 9/23/17 2. 3x-last 9/25/20 vs. PHI HOME RUNS STRIKEOUTS 1, 10x-last 9/25/20 vs. PHI 3. 9x-last 9/21/19 at MIN STOLEN BASES 4. 7/15/18 at PIT 1. 15x-last 9/21/20 at NYM HOME RUN HIGHLIGHTS PINCH-HIT (1) 7/16/17 vs. PHI (Jeremy Hellickson)



### **CAREER BATTING**

YEAR	CLUB	AVG	G	AB	R	Н	2B	3B	HR	RBI	SH	SF	НВ	BB-I	SO	SB	CS	GDP	OBP	SLG
2012	GCL Astros	.251	54	175	26	44	7	6	0	13	8	4	4	28-1	48	7	5	1	.360	.360
2013	Quad Cities	.231	12	39	4	9	2	0	0	3	2	0	0	3-0	10	1	1	1	.286	.282
	Greeneville	.247	29	85	9	21	7	1	0	9	8	2	1	17-1	21	4	3	1	.371	.353
2014	Quad Cities	.302	103	384	68	116	21	12	13	58	12	7	4	36-0	76	18	10	2	.362	.521
	Lancaster	.339	27	109	19	37	8	2	4	10	2	1	2	14-0	20	5	4	1	.421	.560
2015	Lancaster	.320	66	291	68	93	19	7	15	53	3	0	6	22-0	64	8	6	3	.379	.588
	Corpus Christi	.321	31	134	22	43	8	4	1	18	0	0	3	8-0	26	7	2	2	.372	.463
	Biloxi	.250	23	80	14	20	7	3	0	6	1	2	1	14-0	30	2	1	1	.361	.413
2016	Biloxi	.229	124	441	60	101	14	6	16	62	5	2	2	67-2	154	12	7	4	.332	.397
2017	Colorado Springs	.305	105	383	79	117	23	10	19	78	0	3	1	45-3	129	9	1	6	.377	.567
	Milwaukee	.276	37	87	9	24	3	0	4	12	1	0	1	9-2	34	5	0	0	.351	.448
2018	Colorado Springs	.240	71	258	42	62	12	7	6	25	0	4	1	36-1	94	11	0	1	.331	.411
	Milwaukee	.182	15	22	2	4	0	1	0	4	0	0	0	2-0	11	0	0	1	.250	.273
	Kansas City	.188	36	112	13	21	4	2	2	7	0	1	1	9-0	50	1	1	1	.252	.313
2019	Omaha	.240	105	333	75	80	8	13	18	54	4	2	3	72-2	118	22	1	4	.378	.505
	Kansas City	.138	30	65	7	9	2	0	2	6	2	2	0	10-0	23	3	0	1	.247	.262
2020	Kansas City	.226	18	31	8	7	0	1	1	2	0	0	0	3-0	8	3	1	0	.294	.387
	Tampa Bay	.150	17	20	2	3	0	1	1	3	0	0	0	5-0	7	3	0	0	.320	.400
Minor	League Totals	.274	750	2712	486	743	136	71	92	389	45	27	28	362-10	790	106	41	27	.362	.478
Major	League Totals	.202	153	337	41	68	9	5	10	34	3	3	2	38-2	133	15	2	3	.284	.347

<sup>1:</sup> Selected by the Houston Astros in the sixth round of the 2012 Amateur Draft...signed by John Martin. 2: Acquired by the Milwaukee Brewers along with LH Josh Hader, RH Adrian Houser and OF Domingo Santana from Houston in exchange for RH Mike Fiers, OF Carlos Gómez and cash considerations, July 30, 2015. 3: Acquired by the Kansas City Royals along with RH Jorge López from Milwaukee in exchange for INF Mike Moustakas, July 27, 2018. 4: Acquired by the Tampa Bay Rays from Kansas City in exchange for INF Lucius Fox, August 27, 2020.

## **CAREER FIELDING**

YEAR	POSITION	PCT	G	PO	Α	E	TC	DP
2017	Center Field	.981	26	47	4	1	52	1
	Right Field	1.000	9	6	0	0	6	0
	Left Field		4	0	0	0	0	0
2018	Center Field	1.000	28	70	3	0	73	1
	Right Field	1.000	16	20	0	0	20	0
	Left Field	1.000	3	4	0	0	4	0
2019	Center Field	1.000	23	50	1	0	51	0
	Left Field	1.000	3	2	0	0	2	0
	Right Field	1.000	3	6	1	0	7	1
2020	Center Field	1.000	15	22	1	0	23	0
	Right Field	1.000	13	10	0	0	10	0
	Left Field	1.000	7	5	0	0	5	0
Totals	Center Field	.995	92	189	9	1	199	2
	Right Field	1.000	41	42	1	0	43	1
	Left Field	1.000	17	11	0	0	11	0

## POSTSEASON BATTING

YEAR	SERIES	CLUB	AVG	G	AB	R	Н	2B	3B	HR	RBI	SH	SF	НВ	BB-I	SO	SB	CS	GDP	OBP	SLG
2020	ALWC	TB vs. TOR	-	1	0	0	0	0	0	0	0	0	0	0	0-0	0	0	0	0	-	-
	ALDS	TB vs. NYY	.000	3	2	0	0	0	0	0	0	0	0	0	0-0	1	0	0	0	.000	.000
	WS	TB vs. LAD	1.000	3	1	0	1	0	0	0	1	0	0	0	0-0	0	0	0	0	1.000	1.000
Postse	ason Tota	ls	.333	7	3	0	1	0	0		1		0	0	0-0	1	0	0		.333	.333

## **LEFT-RIGHT BREAKDOWN**

			2020				C/	REER		
	AVG	AB	Н	HR	RBI	AVG	AB	Н	HR	RBI
vs. Left	.429	7	3	0	0	.175	63	11	0	1
vs. Right	.159	44	7	2	5	.208	274	57	10	33



## COLIN POCHE

Colin Michael Poche (poh-SHAY)



BORN 1/17/94 in Columbus, OH RESIDES Tampa, FL

CONTRACT STATUS Signed through 2021 SIGNING SCOUT J.R. Salinas (D-backs)

ACQUIRED From the Arizona Diamondbacks along with RH Sam McWilliams (as players to be named, 5/1/18), LH Anthony Banda and INF Nick Solak in a three-team trade with the New York Yankees in exchange for OF Steven Souza Jr., 2/20/18

SEASON-OPENING 60-DAY IL Recovery from Tommy John surgery

### X-RAY REPORT

- While matters of racial justice took center stage in 2020, Colin voiced support for efforts to launch a new inquiry into the 2014 killing of Tamir Rice by police in Cleveland...Rice was shot and killed while playing with a toy pellet gun... Colin shared that he'd had a similar encounter under the same circumstances at Tamir's age but had been calmly approached and educated by the officer..."The difference between Tamir's mom losing a son and mine not even knowing about this story is the difference in the color of our skin. There was no justice served in this case. It's time to take another look at it."
- Colin and his fiancée, Jessica, purchased a home in Tampa last October...the two plan to be married this November in Dallas.
- He won his school's third grade spelling bee to earn the right to compete at the district level, where he was subsequently "destroyed" and made an early exit.
- Colin was called up to make his debut for the second game of a doubleheader in Boston...the move was not official until the first game concluded, so he was not permitted in the Rays clubhouse until that time...as the first game ended, he was still sitting in an Uber ride in traffic...he eventually got out and walked from the downtown hotel to Fenway Park with his large Rays bag as Red Sox fans streamed the opposite direction...he arrived drenched in sweat 40 minutes before the game and was on the mound in the 2nd inning.
- He only played basketball up to his freshman year of high school, but has been able to dunk since his senior year...the first time he dunked

- on someone was at a local gym, just in time for his best friend's dad to walk in and witness it—the only person he knew who did.
- Colin was college teammates with Jalen Beeks and bullpen catcher Jean Ramirez at Arkansas.

#### **2020 SEASON**

 Underwent Tommy John surgery on his left elbow on July 29, performed by Dr. Keith Meister in Arlington, Texas.

- In 2019, selected from Triple-A Durham on June 8, between games of a doubleheader at BOS, and made his major league debut in the second game...stayed in the majors the rest of the season, making a team-high 51 apps over that span.
- Led AL lefty relievers with a .181 opp avg. (33-for-182), and ranked 7th overall among AL relievers...min. 50 IP, his 12.54 SO/9 IP ratio ranked 4th among AL lefties behind NYY Aroldis Chapman (13.42), BOS Chris Sale (13.32) and CLE Brad Hand (13.19).
- Yielded 9 HR in 51.2 IP, but only 1 HR in his last 23 apps spanning 22 IP...27.3 pct. (9 of 33) of his hits allowed were homers...six of his 9 HR either tied the game (2) or gave the opponent a lead (4), with all six of those in the 7th inning (or later).
- On June 8 at BOS (G2), became the third Ray all-time to enter in relief and take the loss in his major league debut, following Álex Torres on July 18, 2011 vs. NYY and Franklin Núñez on Aug 14, 2004 at TEX...inherited 2-on, 1-out in the 2nd inning and stranded both, then yielded



- back-to-back singles to start the 3rd and was replaced with 2-on, 2-out, with both runs later scoring on a Michael Chavis double.
- On June 16 vs. LAA, retired all 6 BF, including 3 SO, for his first career win.
- On July 26 at TOR, entered with a 3-1 lead and got three flyouts for his first career save.
- On Aug 29 at HOU, started the 5th inning and allowed 5 BB, most by a Rays reliever since Justin Marks (5) on Sep 9, 2016 at NYY.
- Went 2-2 with a 6.26 ERA (27.1-IP, 19-ER) with 48 SO in 20 apps (2 starts) for Durham...from the start of May until he was selected to the major league roster, went 2-0 with a 3.38 ERA (18.2-IP, 7-ER) and 33 SO in 13 apps (2 starts) with the Bulls, including 11 scoreless outings.
- POSTSEASON: Pitched in all 5 games of the ALDS against the Astros...became the third rookie to appear in 5 games of a Division Series, joining WAS Sammy Solis in 2016 and TOR Aaron Sanchez in 2015...his only run allowed was a Robinson Chirinos homer in Game 4.
- In 2018, named Minor League Reliever of the Year by the Rays Baseball Operations department...began the season with Double-A Jackson in the D-backs organization, then pitched for Double-A Montgomery and Durham in the Rays system following a May 1 acquisition as a player to be named in the Steven Souza Jr. trade.
- Between the two organizations, went 6-0 with a 0.82 ERA (66-IP, 6-ER) and 110 SO for a 15.0 SO/9 IP ratio...no minor league pitcher with as many innings recorded a better SO/9 IP ratio...struck out 45.6 pct. of his batters faced.
- Named the Rays Minor League Pitcher of the Month for June, going 1-0 with a 0.57 ERA (15.2-IP, 1-ER) and 28 SO.
- Made 5 apps in the International League postseason, recording 12 SO in 7 IP, to help the Bulls win a second consecutive Governors' Cup.
- Named to the Rays Organizational All-Star Team by MLB.com and Baseball America's Minor League All-Star Team.
- Ranked by Baseball America as the No. 20 prospect in the Rays system following the season.
- In 2017, went 3-1 with a 1.25 ERA (50.1-IP, 7-ER) and 81 SO in 31 apps between Class-A Visalia and Class-A Kane County, the 6th-lowest ERA among full-season minor leaguers (min. 50 IP).
- Named to the Diamondbacks Organizational All-Star Team by MLB.com.

- Went 1-0 with a 3.31 ERA (16.1-IP, 6-ER) in 11 apps for the Salt River Rafters in the Arizona Fall League.
- Ranked by Baseball America as the No. 29 prospect in the D-backs system following the season.
- In 2016, pitched for Short-A Hillsboro in his first professional season...four of his first 5 apps were starts, then pitched exclusively out of the bullpen the rest of the season.

## AMATEUR CAREER

- Selected by the Diamondbacks in the 14th round of the 2016 Amateur Draft out of Dallas Baptist University, the same program that produced former Ray Ben Zobrist.
- Began his collegiate career at the University of Arkansas...underwent Tommy John surgery following his sophomore season.
- Previously selected by the Orioles in the fifth round of the 2012 Amateur Draft, but did not sign.

CAREER HIGHS	
LONGEST OUTING	RUNS ALLOWED
2.0, 3x-last 8/21/19 vs. SEA	6, 7/16/19 at NYY
STRIKEOUTS	HITS ALLOWED
5, 7/3/19 vs. BAL	4, 7/16/19 at NYY
WALKS	WIN STREAK
5, 8/29/19 at HOU	2G, 2x-last 8/17/19 - 9/2/19
HR ALLOWED	LOSS STREAK
2, 7/16/19 at NYY	3G, 7/13/19 - 7/23/19



### **CAREER PITCHING**

YEAR	CLUB	W	L	ERA	G	GS	CG	SHO	SV	IP	Н	R	ER	HR	HB	BB-I	SO	WP	BK
2016	Hillsboro	1	2	3.19	21	4	0	0	0	31.0	20	14	11	2	1	17-0	36	3	0
2017	Visalia	1	1	1.40	18	0	0	0	2	25.2	14	5	4	0	0	13-2	37	2	0
	Kane County	2	0	1.09	13	0	0	0	1	24.2	16	3	3	0	0	6-1	44	1	1
2018	Jackson	0	0	0.00	9	0	0	0	1	11.0	3	0	0	0	0	2-0	23	1	0
	Montgomery	1	0	0.00	3	0	0	0	0	5.0	1	0	0	0	0	0-0	9	0	0
	Durham	5	0	1.08	28	2	0	0	1	50.0	29	7	6	2	0	17-0	78	1	1
2019	Durham	2	2	6.26	20	2	0	0	0	27.1	32	20	19	4	0	9-0	48	1	0
	Tampa Bay	5	5	4.70	51	0	0	0	2	51.2	33	27	27	9	5	19-1	72	2	0
2020	Tampa Bay Injured-Did Not Pitch																		
Minor	League Totals	12	5	2.22	112	8	0	0	5	174.2	115	49	43	8	1	64-3	275	9	2
Major	League Totals	5	5	4.70	51	0	0	0	2	51.2	33	27	27	9	5	19-1	72	2	0

<sup>1:</sup> Selected by the Arizona Diamondbacks in the 14th round of the 2016 Amateur Draft...signed by J.R. Salinas. 2: Acquired by the Tampa Bay Rays along with RH Sam McWilliams (as players to be named, May 1, 2018) and LH Anthony Banda from Arizona as part of a three-team trade, February 20, 2018. The New York Yankees sent INF Nick Solak to Tampa Bay and RH Taylor Widener to Arizona. Tampa Bay sent OF Steven Souza Jr. to Arizona. Arizona sent INF Brandon Drury to New York.

## **CAREER FIELDING**

YEAR	POSITION	PCT	G	PO	Α	E	TC	DP
2019	Pitcher	1.000	51	0	1	0	1	0

## **POSTSEASON PITCHING**

YEAR	SERIES	CLUB	W	L	ERA	G	GS	CG	SHO	SV	IP	Н	R	ER	HR	НВ	BB-I	SO	WP	BK	Ĺ
2019	ALDS	TB vs. HOU	0	0	2.08	5	0	0	0	0	4.1	2	1	1			0-0	6	0	0	j

## **LEFT-RIGHT BREAKDOWN**

		2019				CAREER		
	AVG	AB	Н	HR	AVG	AB	Н	HR
vs. Left	.167	66	11	3	.167	66	11	3
vs. Right	.190	116	22	6	.190	116	22	6



WILL VRAGOVIC / TAMPA BAY RAYS



CONTRACT STATUS Signed through 2021

## CODY REED

#### **Cody Austin Reed**

	BATS <b>LEFT</b>	THROWS <b>LEFT</b>	HEIGHT <b>6'5"</b>	WEIGHT 230
С	PENING DAY AGE <b>27</b>		MAJOR LEAGUE SERVICE	2 years, 72 days
В	ORN <b>4/15/93 in Mempl</b>	his. TN	RESIDES Tampa, FL	

ACQUIRED From the Cincinnati Reds in exchange for RH Riley O'Brien, 8/28/20

## X-RAY REPORT

- Cody is an avid golfer, gamer and sneaker collector...he has a couple hundred pairs of sneakers in his collection...he started collecting after he was drafted and saw shoe styles from around the country...the collection is kept in a designated room of his house, but he tries to actually wear them and not just collect...during his first homestand with the Rays, he wore a different pair of Jordans every day...the cleats he wore in 2020 were all Jordan brand as well.
- He was a "huge" David Price fan while in high school and college, watching him since his days at Vanderbilt...he had the opportunity to meet David during a pre-draft workout for the Rays at Tropicana Field in 2013...David was tipped off that Cody was a big fan and they talked for 30 minutes on the field and then another hour in the clubhouse...the conversation went long enough for his parents to wonder if he would ever leave...David signed a ball for him when they crossed paths in the big leagues in 2017 when the Reds faced Boston.
- By blind luck, Cody purchased a home in Tampa a year prior to joining the Rays...he visited a friend in the area one winter and decided he needed to move permanently upon returning to a freezing Memphis.
- He was named the Carolina League's starting pitcher in the 2015 California-Carolina All-Star Game in Rancho Cucamonga, Calif. ...he needed just 11 pitches to retire the side in his only inning...his first batter faced was Brett Phillips.

### 2020 SEASON

 Designated for assignment by the Reds on Aug 24...acquired by the Rays on Aug 28 and added to the active roster on Aug 31 after driving roughly 10 hours from Cincinnati in a rental car to join the Rays in the Bronx.

SIGNING SCOUT Travis Ezi (Royals)

- Placed on the 10-day IL (left pinky finger irritation) on Sep 10, retroactive to Sep 7...transferred to the 45-day IL on Sep 18, ending his season.
- Between the Reds and Rays, ended the season on a run of seven consecutive scoreless apps.
- On Sep 1 at NYY, made his Rays debut and pitched two scoreless innings...his only hit allowed was an infield single in the 8th inning.

- In his career, is 1-2 with a 2.56 ERA (45.2-IP, 13-ER) in 35 apps out of the bullpen and 1-10 with a 6.89 ERA (81-IP, 62-ER) in 18 starts.
- In 2019, made 3 apps over three 1-day stints with the Reds...went 2.1 IP in his season debut and 2 IP in each of his second and third apps.
- Made 18 apps for Triple-A Louisville, all in relief.
- On May 27 vs. PIT (G2), suffered a sprained medial collateral ligament in his left knee.
- Placed on Louisville's injured list on May 29 and missed the rest of the season.
- In 2018, made 17 apps (7 starts) over three stints with the Reds: March 29-April 19, July 4 (did not pitch) and Aug 13 through season's end.
- Added to the active roster after the Opening Day rainout forced the Reds to add a fifth starter...
   was scheduled to start the fifth game of the season, but it also was postponed...threw a simulated game the next day and made his season debut with a start on April 9 at PHI.
- His last 6 apps came from the starting rotation, going 1-2 with a 4.13 ERA (28.1-IP, 13-ER).
- On Sep 15 at CHC, pitched five scoreless innings and recorded a career-high 10 SO in a 1-0 Reds



- loss...became the third Reds lefty with doubledigit strikeouts at Wrigley Field, joining Pete Schourek on July 24, 1994 and Johnny Vander Meer, who did it three times from 1941-42.
- In 2017, made 12 apps (1 start) over two stints with the Reds, including his first career Opening Day roster...spent most of the season with Louisville, but recalled on Sep 5 and remained on the active roster through season's end.
- On April 6 vs. PHI, recorded his first career win in his season debut, pitching two scoreless innings in relief...was the pitcher of record after the Reds scored a run in the 6th inning...snapped a 7-game losing streak to start his career.
- On Sep 16 at PIT, retired Gregory Polanco, his only batter faced, for his first career save.
- Ranked 7th among Reds minor leaguers with 102 SO...led the International League with 10 HBP and his 61 BB were 3rd-most in the IL.
- In 2016, made 10 starts for the Reds, his first career major league action...went 0-7 and allowed 67 hits, including 12 HR, in 48 IP.
- On June 18 at HOU, became the first Red to go 7 IP (or more) in his major league debut since Travis Wood (7 IP) on July 1, 2010 at CHC...his 9 SO were the most by a Red in his major league debut since Johnny Cueto (10) on April 3, 2008 vs. ARI...yielded a walk and 2-run homer to his first 2 BF but didn't allow another run until the 7th...recorded his first career strikeout against Carlos Correa for the second out of the 1st inning...was in line for the loss until the Reds scored twice in the 9th inning to send the game to extras...the Reds lost, 5-4, in 11 innings.
- Became the second pitcher in Reds history to finish with 7 losses (or more) without a win, following Brian Reith (0-7) in 2001.
- Was on Louisville's 7-day IL from April 16-25 with a cut on his left index finger...placed on the Reds injured list on Sep 5 with lower back spasms and missed the remainder of the season.
- Ranked by Baseball America as the No. 69 overall prospect in the minors following the season...
   was the No. 2 prospect in the Reds system.
- Split the 2015 season between the Royals and Reds organizations...was one of three lefties traded by the Royals for Johnny Cueto.
- Went 13-9 with a 2.41 ERA (145.2-IP, 39-ER) in 26 apps (23 starts) spanning three teams and two organizations...combined for a .235 opp avg. (127-for-541) and yielded only 7 HR.
- Held lefties to a .163 avg. (25-for-153) with 0 HR.

- Named to the Carolina League midseason All-Star Team...was a Texas League Pitcher of the Week once (July 21-27) and Southern League Pitcher of the League twice (Aug 4-10, Sep 1-7).
- Ranked by Baseball America as the No. 34 overall prospect in the minors following the season...
   was the No. 2 prospect in the Reds system.
- In 2014, made 19 starts in his first full professional season but missed time with an impingement in his left shoulder.

#### AMATEUR CAREER

- Selected in the second round of the 2013 Amateur Draft out of Northwest Mississippi Community College...committed to the University of Mississippi before signing with the Royals.
- Went 8-3 with a 2.39 ERA (73.1-IP, 25-ER) and a school-record 96 SO in 12 starts as a sophomore... finished his collegiate career as the program's alltime leader in wins (16) and strikeouts (161).
- Named first team All-Conference in both seasons...pitched a 6-inning no-hitter as part of a doubleheader at Mississippi Delta in 2012.

#### **CAREER HIGHS** LONGEST OUTING HR ALLOWED 7.0.6/18/16 at HOU 3.6/29/16 vs. CHC LONGEST RELIEF OUTING RUNS ALLOWED 3.2, 8/15/18 vs. CLE 8.7/4/16 at CHC STRIKEOUTS HITS ALLOWED 10. 9/15/18 at CHC 9. 4x-last 9/4/18 at PIT WALKS LOSS STREAK 5. 4/22/17 vs. CHC 7G. 6/24/16 - 8/14/16



## **CAREER PITCHING**

YEAR	CLUB	W	L	ERA	G	GS	CG	SHO	SV	IP	Н	R	ER	HR	НВ	BB-I	<b>SO</b>	WP	BK
2013	Idaho Falls	0	1	6.07	15	6	0	0	0	29.2	31	24	20	0	4	23-0	25	4	0
2014	Lexington	3	9	5.46	19	19	0	0	0	84.0	105	66	51	5	3	36-0	58	11	1
2015	Wilmington	5	5	2.14	13	10	1	0	1	67.1	62	19	16	3	1	18-0	65	3	0
	NW Arkansas	2	2	3.45	5	5	0	0	0	28.2	26	16	11	3	1	8-0	19	1	0
	Pensacola	6	2	2.17	8	8	0	0	0	49.2	39	14	12	1	2	16-0	60	1	1
2016	Louisville	6	4	3.08	13	13	0	0	0	73.0	71	28	25	6	3	20-0	65	1	0
	Cincinnati	0	7	7.36	10	10	0	0	0	47.2	67	47	39	12	4	19-2	43	2	2
2017	Cincinnati	1	1	5.09	12	1	0	0	1	17.2	11	11	10	3	0	19-3	17	2	0
	Louisville	4	9	3.55	21	20	0	0	0	106.1	105	49	42	7	10	61-0	102	13	0
2018	Cincinnati	1	3	3.98	17	7	0	0	0	43.0	45	21	19	5	2	15-0	42	2	0
	Louisville	4	8	3.92	18	17	0	0	0	105.2	109	50	46	13	3	31-1	105	2	0
2019	Louisville	1	2	2.61	18	0	0	0	0	20.2	13	6	6	1	1	8-0	25	1	0
	Cincinnati	0	0	1.42	3	0	0	0	0	6.1	6	1	1	0	0	1-1	7	1	0
2020	Cincinnati	0	1	5.79	9	0	0	0	0	9.1	10	6	6	2	1	8-0	10	1	0
	Tampa Bay	0	0	0.00	2	0	0	0	0	2.2	1	0	0	0	0	0-0	2	0	0
Minor	League Totals	31	42	3.65	130	98	1	0	1	565.0	561	272	229	39	28	221-1	524	37	2
Major	League Totals	2	12	5.33	53	18	0	0	1	126.2	140	86	75	22	7	62-6	121	8	2

1: Selected by the Kansas City Royals in the second round of the 2013 Amateur Draft...signed by Travis Ezi. 2: Acquired by the Cincinnati Reds along with LH Brandon Finnegan and LH John Lamb from Kansas City in exchange for RH Johnny Cueto, July 26, 2015. 3: Acquired by the Tampa Bay Rays from Cincinnati in exchange for RH Riley O'Brien, August 28, 2020.

## **CAREER FIELDING**

YEAR	POSITION	PCT	G	PO	Α	E	TC	DP
2016	Pitcher	1.000	10	3	7	0	10	0
2017	Pitcher	1.000	12	1	3	0	4	0
2018	Pitcher	1.000	17	5	5	0	10	1
2019	Pitcher	-	3	0	0	0	0	0
2020	Pitcher	-	11	0	0	0	0	0
Totals		1.000	53	9	15	0	24	1

## **CAREER BATTING**

YEAR	CLUB	AVG	AB	R	Н	2B	3B	HR	RBI	SH	SF	НВ	BB-I	SO	SB	CS	GDP	OBP	SLG
2016	Cincinnati	.000	11	1	0	0	0	0	0	2	0	0	1-0	6	0	0	0	.083	.000
2017	Cincinnati	.000	2	0	0	0	0	0	0	0	0	0	0-0	2	0	0	0	.000	.000
2018	Cincinnati	.000	11	0	0	0	0	0	0	0	0	0	1-0	10	0	0	0	.083	.000
2019	Cincinnati	.000	1	0	0	0	0	0	0	0	0	0	0-0	1	0	0	0	.000	.000
Major	League Totals	.000	25	1	0	0	0	0	0	2	0	0	2-0	19	0	0		.074	.000

## **LEFT-RIGHT BREAKDOWN**

		20	20			CARE	ER	
	AVG	AB	Н	HR	AVG	AB	Н	HR
vs. Left	.300	10	3	0	.244	123	30	2
vs. Right	.222	36	8	2	.291	378	110	20



## TREVOR **RICHARDS**

#### **Trevor Michael Richards**



BORN 5/15/93 in Aviston, IL RESIDES Aviston, IL

CONTRACT STATUS Signed through 2021 SIGNING SCOUT David Espinosa (Marlins)

ACQUIRED From the Miami Marlins along with RH Nick Anderson in exchange for OF Jesús Sánchez and RH Ryne Stanek, 7/31/19

#### X-RAY REPORT

- Trevor and his wife, Aunna, married in November 2019 in the chapel at Drury University in Springfield, Mo...the two met in high school and dated for 10 years before getting married... Trevor graduated from Drury and returns there for offseason workouts...Drury is a small private school with an enrollment of less than 1,600 undergraduates...Trevor is just the sixth major leaguer in its history and the first since outfielder Bill Virdon finished playing in 1968.
- After pitching for the independent Gateway Grizzlies in 2015, Trevor entered the hiring process for the U.S. Border Patrol...he decided to give baseball one more shot in 2016 and signed with Miami that July.
- Trevor spent two offseasons as a substitute teacher for his home school district...he would wake every morning at 4 a.m. to go to the gym, then head to school to teach anything from science to physical education...he'd go to the field afterward to work on his pitching.

#### 2020 SEASON

- Made 9 apps (4 starts) spanning three stints with the Rays: Opening Day-Aug 3, Aug 6-Sep 6 and Sep 17 (29th Man).
- Has a 3-game winning streak spanning 15 apps (6 starts) since Aug 23, 2019 at BAL, tying his career high from May 17-June 2, 2019...this is on the heels of a career-long 12-game winless drought from June 8-Aug 18, 2019, during which he was 0-7 with a 5.88 ERA (49-IP, 32-ER).
- Yielded 4 HR in his final 3 apps (2 starts) spanning 11 IP and 6 HR in his final 6 apps (4 starts).
- Faced the Yankees three times and had a 3.09 ERA (11.2-IP, 4-ER) and 11 SO against them.

- Made his third consecutive Opening Day roster, following 2018-19 (with MIA).
- On Aug 9 vs. NYY, replaced the injured Charlie Morton in the 3rd inning and went 4 IP...both runs allowed were unearned in the 5th, after a missed catch error by Manuel Margot...marked his longest app without allowing an earned run since Aug 23, 2019 at BAL (6 IP).
- POSTSEASON: Added to the ALDS roster prior to Game 4, replacing Oliver Drake (right flexor tendon strain), but did not pitch...was not on the postseason roster for the Wild Card Series, ALCS or World Series.

- Over the 2019-20 seasons, threw his changeup for 37.0 pct. of his pitches, according to StatCast... over that stretch, 84 of his 154 SO (54.5 pct.) came on the changeup, 3rd-highest in the majors (min. 100 SO) behind CIN Luis Castillo (65.7 pct.) and STL/NYM Michael Wacha (55.3)...has held opponents to a. 216 avg. (65-for-301) since then in at-bats ending with the changeup.
- Spent most of the 2019 season in the majors, split between the Marlins and Rays organizations... acquired by the Rays in a four-player deal just minutes before the July 31 trade deadline... optioned to Triple-A Durham after the trade and made 3 starts there before his Aug 18 recall.
- Went 6-12 with a 4.06 ERA (135.1-IP, 61-ER) in 30 apps (23 starts) between the Marlins and Rays... at the time of the trade, led the NL with 12 losses, and finished the season tied for 5th in the NL.
- His last 3 apps with the Marlins came in relief, his first career stint in the bullpen.
- Went 3-0 with a 1.93 ERA (23.1-IP, 5-ER) in 7 apps (3 starts) with the Rays...only allowed 5 BB in



- 23.1 IP with the Rays (1.93 BB/9 IP ratio), compared to a 4.10 BB/9 IP ratio with the Marlins.
- Averaged 3.52 R/9 IP of support, 5th-lowest in the majors (min. 100 IP)...received 2 runs (or fewer) of support in 19 of his 23 starts.
- On Aug 18 vs. DET, was recalled from Durham and made his Rays debut...yielded 2 runs in 3.1 IP, with both runs coming within his first 3 BF in the 1st inning on a walk, strikeout and 2-run homer...allowed 8 hits, including multiple hits in the 1st, 3rd and 4th innings.
- On Aug 29 at HOU, recorded his first win since June 2 at SD (with MIA), going 0-7 over 11 apps (8 starts) in between...did not allow a run in 6 IP, pitching out of a jam in the 1st inning and allowing only one baserunner in his next 5 IP.
- Began the 2018 season in the Marlins starting rotation and made 25 starts over two stints with the club, his first career major league action... optioned on April 28 after 6 starts but recalled on June 7 for the remainder of the season.
- Went 0-2 with a 4.94 ERA (23.2-IP, 13-ER) before his option...after his recall, went 4-7 with a 4.30 ERA (102.2-IP, 49-ER) in 20 starts.
- Made his major league debut on April 2 vs. BOS in the Marlins fifth game...took the loss after allowing a go-ahead, 2-run double to Christian Vázquez in the 4th inning and a 2-run homer to Hanley Ramírez in the 5th...his line: 4.1 IP, 8 H, 5 R/ER, 1 BB, 5 SO, 1 HR, 93 pitches.
- On April 25 at LAD, yielded 1 hit in 4.2 scoreless innings and recorded 10 SO...replaced after a 2-out walk in the 5th inning and did not qualify for the win...became the sixth rookie pitcher since Stats LLC data is available (1913) to record double-digit strikeouts in a start of fewer than 5 IP, and the first to do it in a scoreless start...was the third Marlin with a double-digit strikeout outing within his first five career games, first since Chuck Smith (11) on June 19, 2000 vs. MIL.
- Recorded his first career win on June 12 vs. SF...
   yielded 2 hits, and his only run allowed in 6 IP
   was a 1st-inning RBI groundout.
- Made back-to-back scoreless starts to end the season, recording 17 SO in 13.2 IP.
- With Triple-A New Orleans, went at least 6 IP and allowed 2 ER (or fewer) in all 6 starts.
- In 2017, named the Marlins Minor League Pitcher of the Year...led Marlins minor leaguers with 158 SO and ranked 2nd with 12 wins.
- Split the season between Class-A Jupiter and Double-A Jacksonville, going 12-11 with a 2.53 ERA (146-IP, 41-ER) in 27 apps (25 starts).

- Named to the Florida State League midseason All-Star Team prior to his June 21 promotion.
- Named FSL Pitcher of the Week for May 29– June 4 after pitching six scoreless innings with 11 SO on June 2 at Dunedin (Blue Jays).
- Named to the Marlins Organizational All-Star Team by MLB.com.
- Ranked by Baseball America as the No. 22 prospect in the Marlins system following the season...the publication also tabbed him as having the Best Changeup in the organization.
- Signed with the Marlins on July 7, 2016 after making 9 apps (8 starts) for the Gateway Grizzlies in independent ball...split his first professional season between Short-A Batavia and Class-A Greensboro, with a July 28 promotion.
- In 2015, made 14 starts in independent ball.

## **AMATEUR CAREER**

 Was not selected in the Amateur Draft out of Division II Drury (Mo.) University, where his 230 SO were 2nd-most in program history at the time of his graduation...attended Mater Dei Catholic High School in Breese, Ill.

CAREER HIGHS	
LONGEST OUTING	RUNS ALLOWED
7.0, 4x-last 6/8/19 vs. ATL	7, 7/22/19 at CWS
LONGEST RELIEF OUTING	HITS ALLOWED
4.0, 8/9/20 vs. NYY	11, 6/14/19 vs. PIT
STRIKEOUTS	WIN STREAK
10, 4/25/18 at LAD	3G, 2x-last 8/23/19 - Current
WALKS	LOSS STREAK
7, 7/8/18 at WAS	7G, 6/8/19 - 7/22/19
HR ALLOWED	
2, 13x-last 9/17/20 at BAL (G2)	



## **CAREER PITCHING**

YEAR	CLUB	W	L	ERA	G	GS	CG	SHO	SV	IP	Н	R	ER	HR	HB	BB-I	SO	WP	BK
2015	Gateway (IND)	6	6	3.36	14	14	1	0	0	91.0	80	39	34	6	8	27-0	84	16	1
2016	Gateway (IND)	3	3	3.21	9	8	0	0	0	47.2	40	21	17	6	2	20-1	48	6	0
	Batavia	0	0	1.69	3	1	0	0	0	10.2	9	5	2	1	0	2-0	15	4	0
	Greensboro	2	3	2.68	8	8	0	0	0	43.2	29	17	13	3	6	14-0	38	7	0
2017	Jupiter	7	4	2.17	13	11	0	0	0	70.2	54	21	17	2	5	12-0	81	4	0
	Jacksonville	5	7	2.87	14	14	0	0	0	75.1	67	32	24	4	3	18-1	77	3	0
2018	Miami	4	9	4.42	25	25	0	0	0	126.1	121	65	62	15	5	54-5	130	8	1
	New Orleans	3	2	2.06	6	6	0	0	0	39.1	31	10	9	4	2	4-0	37	0	0
2019	Miami	3	12	4.50	23	20	0	0	0	112.0	104	56	56	16	5	51-6	103	4	0
	Durham	0	0	1.69	3	3	0	0	0	5.1	4	1	1	0	0	4-0	8	1	0
	Tampa Bay	3	0	1.93	7	3	0	0	0	23.1	23	7	5	3	0	5-0	24	0	0
2020	Tampa Bay	0	0	5.91	9	4	0	0	0	32.0	44	24	21	6	0	11-0	27	1	0
Minor	League Totals	17	16	2.42	47	43	0	0	0	245.0	194	86	66	14	16	54-1	256	19	0
Rays 1	otals	3	0	4.23	16	7	0	0	0	55.1	67	31	26	9	0	16-0	51	- 1	0
Major	League Totals	10	21	4.41	64	52	0	0	0	293.2	292	152	144	40	10	121-11	284	13	1

<sup>1:</sup> Signed by the Miami Marlins as a free agent, July 7, 2016...signed by David Espinosa. 2: Acquired by the Tampa Bay Rays along with RH Nick Anderson from Miami in exchange for OF Jesús Sánchez and RH Ryne Stanek, July 31, 2019.

## **CAREER FIELDING**

YEAR	POSITION	PCT	G	PO	Α	E	TC	DP
2018	Pitcher	1.000	25	7	13	0	20	1
2019	Pitcher	.889	30	10	14	3	27	1
2020	Pitcher	1.000	9	0	3	0	3	1
Totals		.940	64	17	30	3	50	3

## **CAREER BATTING**

YEAR	CLUB	AVG	AB	R	Н	2B	3B	HR	RBI	SH	SF	HB	BB-I	SO	SB	CS	GDP	OBP	SLG
2018	Miami	.065	31	1	2	0	0	0	2	4	0	0	1-0	17	0	0	0	.094	.065
2019	Miami	.100	30	2	3	0	0	0	0	2	0	0	2-0	18	0	0	0	.156	.100
Major	League Totals	.082	61	3	5	0	0	0	2	6	0	0	3-0	35	0	0		.125	.082

## **LEFT-RIGHT BREAKDOWN**

		2020				CAREER		
	AVG	AB	Н	HR	AVG	AB	Н	HR
vs. Left	.259	54	14	3	.243	494	120	14
vs Right	361	83	30	3	272	632	172	26





## CHA7 ROE

#### **Chaz Daniel Roe**

**WEIGHT 190** BATS RIGHT THROWS RIGHT **HEIGHT 6'5"** 

OPENING DAY AGE 34

MAJOR LEAGUE SERVICE 5 years, 94 days

BORN 10/9/86 in Steubenville, OH

**RESIDES Lancaster, KY** 

CONTRACT STATUS First year of a one-year contract through 2021

SIGNING SCOUT Scott Corman (Rockies)

ACQUIRED From the Atlanta Braves in exchange for cash considerations, 7/18/17

### X-RAY REPORT

- Chaz and his wife, Sarah, have two daughters, Mila (7) and Taylin (5), and a son, Blaise (1).
- One of his passions is deer hunting...he taught himself how to process the meat through trial and error...he found that soaking it in salt water for a few hours reduces the gamey taste...the meat he treats and stores lasts the family all year.
- Roe's first name came from a former football teammate of his father's named Chaz Czack...his brother's name is Czack (pronounced "Zack").
- His father, Donald, played football at the University of Kentucky and once made a solo tackle against running back Herschel Walker... Donald played high school football and baseball against Rays bullpen coach Stan Boroski.
- Chaz grew up a Pittsburgh sports fan...his great uncle is Hall of Famer Bill Mazeroski

#### **2020 SEASON**

- Placed on the 10-day IL (right elbow soreness) on Aug 22, retroactive to Aug 20...transferred to the 45-day IL on Aug 29, ending his season.
- Opponents hit .294 (10-for-34) against him in his 10 apps...righties hit .333 (9-for-27) against him.
- Pitched to a 1.59 ERA (5.2-IP. 1-ER) in his last 5 apps, lowering his season ERA from 4.91 to 2.89.
- Made his fourth consecutive Opening Day roster, including his third straight with Rays.
- On Aug 1 at BAL, allowed an 11th-inning walkoff single to Pat Valaika...it was the second walk-off hit allowed in his career, following José Bautista's grand slam on July 6, 2018 at NYM.
- On Aug 18 at NYY, pitched a scoreless 9th inning for his third career save, all with the Rays...the

next night in the Bronx, walked two of his 3 BF in his final app of the season.

- According to FanGraphs, has thrown 51.3 pct. sliders in his career, and has thrown 58.8 pct. sliders over the last four seasons.
- Has limited right-handed hitters to a .217 avg. (119-for-548) in his career.
- In 2019, led the Rays with 71 appearances, surpassing his career high from 2018 (61).
- Went 1-0 with a 2.66 ERA (23.2-IP. 7-ER) in 32 apps after the All-Star break, compared to 0-3 with a 5.27 ERA (27.1-IP, 16-ER) before it.
- Issued 31 BB, including 22 BB to 174 righthanded batters faced (12.6 pct.)—up from 9 BB to 151 righties in 2018 (6.0 pct.)...however, lowered this to 8.7 pct. (9 of 104) beginning on June 13.
- Missed 9 games wrapped around the All-Star break due to a stint on the 10-day IL from July 9-19 with a right flexor strain.
- Through the end of May, recorded a 2.20 ERA (16.1-IP, 4-ER) in 24 apps...from the start of June until the All-Star break, pitched to a 9.82 ERA (11-IP, 12-ER) in 15 apps...allowed run(s) in six of these 15 apps and multiple runs in five of them.
- On June 18 at NYY, allowed 3 runs and a careerhigh 5 hits, suffering a 6-3 loss...entered with a 2-1 lead with 1 out in the 5th inning and allowed four consecutive hits to start his outing.
- On Aug 27 at HOU, yielded a career-high 5 runs and career-high-tying 5 hits in a 15-1 Rays loss.
- POSTSEASON: In Game 3 of the ALDS vs. HOU. started the 6th inning and allowed three consecutive hits, including a 2-run single by Yuli Gurriel, before retiring his last 2 BF.



- In 2018, made a then-career-high 61 apps in his first full major league season...was on the 10-day IL from July 7-Aug 13 with a left meniscus tear.
- His 32 holds tied José Alvarado for the AL lead...
   he and Alvarado tied for 3rd in Rays history,
   behind Joel Peralta in 2013 (41) and 2012 (37).
- On June 9 vs. SEA, inherited 2-on, 2-out in the 8th inning and induced a Jean Segura groundout to end the frame...faced the minimum in the 9th and recorded his first career save.
- On July 6 at NYM, yielded a then-career-hightying 4 runs on a walk-off grand slam by José Bautista...it was the first grand slam allowed in his career...his 4 runs allowed matched his total from his previous 25 apps combined...was his last app before his stint on the injured list.
- On July 13, underwent arthroscopic surgery on his left knee to repair a torn meniscus, performed by Dr. Koco Eaton in St. Petersburg.
- In 2017, was acquired from the Braves in mid-July in exchange for cash considerations...made
   9 apps as a September call up for the Rays after making 17 apps with Triple-A Durham.
- With the Braves, made his first career Opening Day roster...made 3 apps in April but was on the injured list for most of the first half with a right lat strain...reinstated from the 60-day IL and designated for assignment on July 6, and outrighted to Triple-A Gwinnett on July 13.
- In 2016, went 2-0 with a 3.64 ERA (29.2-IP, 12-ER) in 30 apps in the majors, split between the Orioles and Braves.
- Began the season with Triple-A Norfolk... selected to the Orioles major league roster on June 30...designated for assignment on July 29 and claimed off waivers by the Braves.
- Eighteen of his 21 apps with the Braves were scoreless, including his first 8 apps...recorded a 0.84 ERA (10.2-IP, 1-ER) in his final 11 apps... yielded 7 ER in 2 apps spanning 1 IP in between.
- In 2015, made 36 apps for the Orioles and his 4 wins remain a career high...was on the 15-day IL from Aug 10-31 with right shoulder tendinitis.
- Selected to the active roster on May 24 and made his Orioles debut that night at MIA... recorded a career-high 4 SO on May 31 vs. TB.
- In 2014, named to the Pacific Coast League midseason All-Star Team...ranked 3rd among Marlins minor leaguers with 14 saves.
- Made 3 apps for the Yankees in September after being acquired from the Marlins for cash... claimed off waivers by the Pirates on Sep 24.



COOPER NEILL / MLB PHOTOS VIA GETTY IMAGES

- Made 21 apps over three stints for the D-backs in 2013. his first career major league action.
- Selected from Triple-A Reno on July 1 and made his major league debut that night at NYM...went 1.2 scoreless innings despite 1 hit and 3 BB.
- Pitched for the Laredo Lemurs in independent ball in 2012...moved to the bullpen for his final 23 apps with Triple-A Tacoma in 2011...suffered a career-high 13 losses in 27 starts with Triple-A Colorado Springs in 2010...acquired by the Mariners following the season in a trade for infielder José López.
- In 2009, missed time with a left oblique strain...
  made 5 starts for the Scottsdale Scorpions in the
  Arizona Fall League...ranked by Baseball America
  among the Top 30 prospects in the Rockies system
  following the season for a fifth consecutive year.
- In 2008, underwent arthroscopic surgery on his left knee during spring training, delaying the start of his season...made 8 starts for the Phoenix Desert Dogs in the Arizona Fall League.
- Twice was named California League Pitcher of the Week for Class-A Modesto in 2007.
- Ranked by Baseball America as the No. 10 prospect in the Rockies system following the season for a second consecutive year.



 Made his professional debut with Rookie-level Casper in 2005...named to the Pioneer League postseason All-Star Team...ranked by Baseball America as the No. 4 prospect in the Rockies system following the season.

#### AMATEUR CAREER

 Selected by the Rockies in the first round (32nd) overall) out of Lafayette (Ky.) High School in 2005...was 7-2 with a 0.63 ERA as a senior, earning third team All-American honors by Baseball America...committed to the University of Kentucky before signing with the Rockies.

#### CAREER HIGHS

LONGEST OUTING	
2.2, 9/13/16 vs. MIA	
STRIKEOUTS	
4 5/31/15 vs TB	

WALKS 3.7/1/13 at NYM

HR ALLOWED 2, 4/7/18 at BOS **RUNS ALLOWED** 

5, 8/27/19 at HOU HITS ALLOWED

5, 2x-last 8/27/19 at HOU WIN STREAK

4G. 9/15/15 - 9/12/16 LOSS STREAK

5G, 7/6/18 - 6/18/19

### CAREER PITCHING

טת																			
YEAR	CLUB	W	L	ERA	G	GS	CG	SHO	SV	IP	Н	R	ER	HR	НВ	BB-I	SO	WP	ВК
2005	Casper	5	2	4.17	12	12	0	0	0	49.2	31	25	23	2	6	36-0	55	8	0
2006	Asheville	7	4	4.06	19	19	0	0	0	99.2	105	54	45	4	12	47-0	80	11	0
2007	Modesto	7	11	4.33	29	29	2	0	0	170.1	148	93	82	17	13	73-0	131	10	1
2008	Modesto	2	1	5.49	3	3	0	0	0	19.2	24	17	12	1	0	3-0	16	1	0
	Tulsa	5	4	4.27	16	16	1	1	0	105.1	98	57	50	15	9	34-0	70	5	0
2009	Tulsa	7	3	3.15	20	20	1	0	0	117.0	105	47	41	7	6	43-0	77	5	1
2010	Colorado Springs	9	13	5.98	27	27	2	0	0	158.0	210	115	105	18	7	53-2	115	9	0
2011	Tacoma	0	7	6.59	33	10	0	0	2	99.2	133	85	73	16	4	38-0	83	11	1
2012	Laredo (IND)	3	2	1.47	49	0	0	0	1	55.0	47	15	9	1	4	7-3	69	6	0
2013	Mobile	0	1	0.00	3	0	0	0	1	2.1	2	1	0	0	0	0-0	3	0	0
	Reno	0	0	1.23	22	0	0	0	7	22.0	15	3	3	0	3	4-0	20	5	0
	Arizona	1	0	4.03	21	0	0	0	0	22.1	18	10	10	3	0	13-3	24	1	0
2014	New Orleans	3	3	3.66	47	0	0	0	14	64.0	53	30	26	5	6	21-1	72	4	0
	New York-AL	0	0	9.00	3	0	0	0	0	2.0	3	3	2	0	0	3-0	4	1	0
2015	Norfolk	3	1	2.19	17	0	0	0	2	24.2	17	6	6	0	3	9-1	22	0	0
	Baltimore	4	2	4.14	36	0	0	0	0	41.1	44	19	19	4	1	17-2	38	0	0
	Bowie	1	0	6.75	1	0	0	0	0	1.1	1	1	1	0	0	0-0	0	0	0
2016	Norfolk	1	2	2.39	33	0	0	0	4	37.2	27	10	10	1	1	10-1	45	2	0
	Baltimore	1	0	3.72	9	0	0	0	0	9.2	8	4	4	2	0	7-0	11	1	0
	Atlanta	1	0	3.60	21	0	0	0	0	20.0	14	8	8	0	1	7-1	26	0	0
2017	Atlanta	0	0	9.00	3	0	0	0	0	2.0	3	4	2	0	1	2-0	1	0	0
	Florida	0	1	27.00	3	1	0	0	0	2.0	6	6	6	0	0	2-0	3	1	0
	GCL Braves	0	0	0.00	1	1	0	0	0	1.0	0	1	0	0	0	1-0	1	0	0
	Gwinnett	0	1	27.00	1	0	0	0	0	1.0	3	3	3	0	0	1-0	1	0	0
	Durham	0	3	3.00	17	0	0	0	4	21.0	18	8	7	1	1	5-0	35	5	0
	Tampa Bay	0	0	1.04	9	0	0	0	0	8.2	4	1	1	1	0	3-0	12	1	0
2018	Tampa Bay	1	3	3.58	61	0	0	0	1	50.1	35	21	20	6	8	16-1	53	1	0
	Charlotte	0	0	0.00	2	1	0	0	0	2.0	0	0	0	0	0	0-0	4	0	0
2019	Tampa Bay	1	3	4.06	71	0	0	0	1	51.0	49	27	23	3	1	31-2	65	3	1
2020	Tampa Bay	2	0	2.89	10	0	0	0	1	9.1	10	4	3	0	1	3-0	9	0	0
Minor	League Totals	50	57	4.44	306	139	6	1	34	998.1	996	562	493	87	71	380-5	833	77	3
Rays T	otals	4	6	3.54	151	0	0	0	3	119.1	98	53	47	10	10	53-3	139	5	1
Major	League Totals	11	8	3.82	244	0	0	0	3	216.2	188	101	92	19	13	102-9	243	8	1

1: Selected by the Colorado Rockies in the first round (32nd overall) of the 2005 June Draft...signed by Scott Corman. 2: Acquired by the Seattle Mariners from Colorado in exchange for INF José López, December 2, 2010. 3: Signed by the Arizona Diamondbacks as a free agent, September 15, 2012. 4: Claimed by the Texas Rangers off waivers from Arizona, November 1, 2013. 5: Signed by the Miami Marlins as a free agent, February 6, 2014. 6: Acquired by the New York Yankees from Miami in exchange for cash considerations, August 31, 2014. 7: Claimed by the Pittsburgh Pirates off waivers from New York, September 24, 2014. 8: Signed by the Baltimore Orioles as a free agent, December 18, 2014. 9: Claimed by the Atlanta Braves off waivers from Baltimore, August 7, 2016. 10: Acquired by the Tampa Bay Rays from Atlanta in exchange for cash considerations, July 18, 2017.



## **CAREER FIELDING**

YEAR	POSITION	PCT	G	PO	A	E	TC	DP
2013	Pitcher	1.000	21	2	1	0	3	0
2014	Pitcher	1.000	3	1	0	0	1	0
2015	Pitcher	.800	36	1	3	1	5	0
2016	Pitcher	1.000	30	2	2	0	4	1
2017	Pitcher	-	12	0	0	0	0	0
2018	Pitcher	1.000	61	2	6	0	8	2
2019	Pitcher	.750	71	0	3	1	4	0
2020	Pitcher	-	10	0	0	0	0	0
Totals		.920	244	8	15	2	25	3

## **POSTSEASON PITCHING**

YEAR	SERIES	CLUB	W	L	ERA	G	GS	CG	SHO	SV	IP	Н	R	ER	HR	НВ	BB-I	SO	WP	BK
2019	ALDS	TB vs. HOU	0	0	6.75	3	0	0	0	0	2.2	3	2	2	0	0	1-0	2	0	

## **CAREER BATTING**

YEAR	CLUB	AVG	AB	R	Н	2B	3B	HR	RBI	SH	SF	НВ	BB-I	SO	SB	CS	GDP	OBP	SLG
2013	Arizona	.000	1	0	0	0	0	0	0	0	0	0	0-0	1	0	0		.000	.000

## **LEFT-RIGHT BREAKDOWN**

		2020				CAREER		
	AVG	AB	Н	HR	AVG	AB	Н	HR
vs. Left	.143	7	1	0	.277	249	69	8
vs. Right	.333	27	9	0	.217	548	119	11



WILL VRAGOVIC / TAMPA BAY RAYS



## RYAN **SHERRIFF**

#### **Ryan Sebastian Sherriff**

BATS LEFT THROWS LEFT HEIGHT 6'1" WEIGHT 195

OPENING DAY AGE 30 MAJOR LEAGUE SERVICE 161 days

BORN 5/25/90 in Culver City, CA RESIDES Los Angeles, CA

CONTRACT STATUS Signed through 2021 SIGNING SCOUT Jamal Strong (Cardinals)

ACQUIRED Signed as a free agent, 10/17/18

## X-RAY REPORT

- Ryan has faced adversity his entire life...growing up in Culver City near Los Angeles often
  left him "terrified"...grisly violence was visible
  around him, including gang warfare and their
  encounters with law enforcement...his father
  dealt with drug, alcohol and gambling problems,
  leading to erratic and sometimes borderline
  abusive behavior before passing away in 2012
  from blood cancer...Ryan only recently began
  discussing his background openly.
- His maternal grandparents, Helen and Seymour Wildfeuer, were Polish Holocaust survivors...
   Helen was imprisoned at Auschwitz and Seymour was in Bergen-Belsen...he learned of it after discovering the number tattooed on his grandmother's arm...Ryan enthusiastically accepted the offer to pitch for Israel in the qualifying rounds for the 2017 World Baseball Classic.
- In spring 2017, his Cardinals teammates chipped in and paid for a rental car for Ryan after learning that he walked a mile back and forth to the field from his rental condo...Ryan declined when initially approached about it, so the clubhouse arranged it as a surprise.
- Ryan faced Kevin Kiermaier during Players'
  Weekend in 2017...the encounter gained traction
  on social media, as the two nicknames selected
  resulted in a "Sherriff" vs. "Outlaw" matchup...
  Kiermaier reached on a fielder's choice.

## 2020 SEASON

- Made 10 apps, all scoreless, spanning two stints with the Rays...was on the active roster from Aug 26-Sep 3 and Sep 10 through season's end.
- Struck out two in 9.2 IP and did not record a strikeout in his first 7 apps...was the 3rd-longest streak for a Rays pitcher without a strikeout

- to start the season behind Xavier Cedeño (9) in 2017 and Dan Jennings (8) in 2017.
- On Aug 26 vs. BAL, made his Rays debut and first app in the majors since May 7, 2018 vs. MIN (with STL), going 841 days in between...pitched a perfect 8th inning and got the win after Michael Perez hit a go-ahead homer in the bottom half.
- On Sep 18 at BAL, pitched a perfect 9th inning for his first career save...became the 11th Rays pitcher with a save, tying the single-season club record...the Rays tied the major league record the next day when Ryan Thompson got one.
- On Sep 21 at NYM, pitched the 8th inning and recorded the second out with a strikeout of Jeff McNeil, who became his first strikeout victim since May 7, 2018 vs. MIN (Joe Mauer).
- POSTSEASON: Made two scoreless apps spanning 2 IP in the World Series...pitched in Games 3 and 5 against the Dodgers... was not on the roster for the Wild Card Series, ALDS or ALCS.

- Combining the minors and majors, since transitioning to reliever in 2014, is 18-13 with a 2.94 ERA (269.1-IP, 88-ER) in 210 apps (5 starts).
- Began a rehab assignment with the GCL Rays on Aug 6, 2019, returning from Tommy John surgery...was officially activated on Aug 24 and made 2 apps for Class-A Charlotte.
- In 2018, was with the Cardinals from March 31-May 7, which included a stint on the 10-day IL for a fractured right big toe.
- Reinstated on May 3 and made 5 apps for Triple-A Memphis following his option.
- Underwent Tommy John surgery on June 4, performed by Dr. Neal ElAttrache.





WILL VRAGOVIC / TAMPA BAY RAYS

- Released by the Cardinals on Aug 26 and signed by the Rays to a three-year minor league contract on Oct 17.
- In 2017, was selected to the Cardinals active roster on Aug 23 and made his major league debut as a 27-year-old on Aug 25 vs. TB, pitching three scoreless innings in relief.
- Named to the Pacific Coast League midseason All-Star Team.
- Spent the entire 2016 season with Memphis and made the Pacific Coast League midseason All-Star Team...pitched for Team Israel in the World Baseball Classic qualifying rounds.
- Made 9 apps for the Glendale Desert Dogs in the Arizona Fall League.
- In 2015, missed over two months with Double-A Springfield with a left knee injury.
- In 2014, converted to relief after making 42 starts over his first three minor league seasons.
- Named Florida State League Pitcher of the Week for July 29-Aug 5, 2013...pitched a 1-hit shutout on Aug 3 at Dunedin (Blue Jays)...faced one batter over the minimum, and his no-hit bid was spoiled in the 9th inning on a leadoff single by Matt Newman.
- In 2012, tied for 5th in the FSL with 10 wins... named the Cardinals Minor League Pitcher of the Month for June.

### **AMATEUR CAREER**

- Selected by the Cardinals in the 28th round of the 2011 Amateur Draft out of West Los Angeles College...graduated from Culver City (Calif.) High School and began his collegiate career at Glendale (Calif.) Community College.
- Previously selected by the Nationals in the 33rd round of the 2010 Amateur Draft, but did not sign.

CAREER HIGHS	
LONGEST OUTING	RUNS ALLOWED
3.0, 8/25/17 vs. TB	3, 9/13/17 vs. CIN
STRIKEOUTS	HITS ALLOWED
4, 8/25/17 vs. TB	4, 5/7/18 vs. MIN
WALKS	WIN STREAK
2, 9/6/17 at SD	3G, 9/6/17 - Current
HR ALLOWED	
1, 3x-last 5/5/18 vs. CHC	



#### **CAREER PITCHING**

YEAR	CLUB	W	L	ERA	G	GS	CG	SHO	SV	IP	Н	R	ER	HR	НВ	BB-I	SO	WP	BK
2011	Johnson City	2	2	4.54	9	5	0	0	0	33.2	38	18	17	4	0	8-0	24	3	0
	Batavia	1	1	2.70	3	3	0	0	0	16.2	14	5	5	0	1	2-0	7	2	0
2012	Palm Beach	10	3	3.25	16	16	1	1	0	97.0	79	40	35	7	1	20-0	57	2	1
2013	Palm Beach	4	4	2.31	13	13	1	1	0	78.0	67	25	20	3	1	13-0	41	2	1
	Springfield	2	1	3.33	5	5	0	0	0	27.0	34	10	10	0	1	9-1	18	2	0
2014	Springfield	2	7	2.64	40	3	0	0	2	64.2	63	21	19	3	1	19-3	48	3	0
	Memphis	0	0	6.75	4	0	0	0	0	4.0	9	3	3	1	0	1-0	4	0	0
2015	Springfield	1	1	3.15	27	0	0	0	0	34.1	36	13	12	4	0	12-1	31	1	0
	Memphis	0	0	1.69	3	0	0	0	0	5.1	3	1	1	1	0	3-0	2	0	0
2016	Memphis	7	1	2.84	49	0	0	0	3	66.2	66	27	21	4	0	23-1	55	0	1
2017	Memphis	5	1	3.19	48	0	0	0	6	53.2	40	22	19	2	1	13-2	47	3	0
	St. Louis	2	1	3.14	13	0	0	0	0	14.1	13	5	5	2	1	4-0	15	0	0
2018	St. Louis	0	0	6.35	5	0	0	0	0	5.2	8	4	4	1	1	2-0	3	0	0
	Memphis	0	1	6.75	5	0	0	0	0	4.0	6	3	3	1	1	1-0	4	0	0
2019	GCL Rays	0	0	0.00	4	2	0	0	0	4.0	5	2	0	0	0	0-0	3	0	0
	Charlotte	0	1	3.00	2	0	0	0	1	3.0	5	1	1	0	0	0-0	0	1	0
2020	Tampa Bay	1	0	0.00	10	0	0	0	1	9.2	6	0	0	0	0	2-0	2	0	0
Minor	League Totals	34	23	3.04	228	47	2	2	12	492.0	465	191	166	30	7	124-8	341	19	3
Major	League Totals	3	1	2.73	28	0	0	0	1	29.2	27	9	9	3	2	8-0	20	0	0

<sup>1:</sup> Selected by the St. Louis Cardinals in the 28th round of the 2011 Amateur Draft...signed by Jamal Strong. 2: Signed by the Tampa Bay Rays as a free agent, October 17, 2018.

#### **CAREER FIELDING**

YEAR	POSITION	PCT	G	PO	Α	E	TC	DP
2017	Pitcher	1.000	13	2	2	0	4	0
2018	Pitcher	1.000	5	0	1	0	1	0
2020	Pitcher	1.000	10	1	0	0	1	0
Totals		1.000	28	3	3	0	6	

#### POSTSEASON PITCHING

YEAR	SERIES	CLUB	w	L	ERA	G	GS	CG	SHO	SV	IP	Н	R	ER	HR	НВ	BB-I	SO	WP	BK
2020	WS	TR vs IAD	0	0	0.00	2	0	0	0	0	2.0	0	0	0		0	1-0	1	0	0

		202	0			CARE	ER	
	AVG	AB	Н	HR	AVG	AB	Н	HR
vs. Left	.154	13	2	0	.125	48	6	0
vs. Right	.211	19	4	0	.333	63	21	3

# JEFFREY SPRINGS

#### **Jeffrey Scott Springs**



ACQUIRED From the Boston Red Sox along with RH Chris Mazza and cash considerations in exchange for C Ronaldo Hernández and INF Nick Sogard, 2/17/21

#### X-RAY REPORT

- Jeffrey signed for the minimum \$1,000 after the Rangers selected the senior pitcher in the 30th round of the 2015 Amateur Draft...he worked multiple part-time jobs during the minor league offseasons, including pitching lessons, landscaping and at the YMCA, where he used his employment for a free gym membership.
- Jeffrey's major league debut came on July 31, 2018 and he assumed he had been traded when he received a 2 p.m. call from the Rangers director of minor league operations...instead, he was informed of his call up and made it to the airport in time to debut that night in a 6:40 p.m. game.
- He grew up a Red Sox fan and enjoyed watching Pedro Martínez and Jason Varitek...his mother sent him a picture of a Red Sox keychain and gym bag she found in his room after he was traded from Texas to Boston in January 2020.
- He married Kristyn on Dec 1, 2018.

#### **2020 SEASON**

- Acquired by the Red Sox prior to spring training and made 16 apps over two stints in the majors... was on the active roster from Opening Day-Aug 10 and Aug 22-Sep 25...marked his second consecutive Opening Day roster.
- Pitched to a 3.86 ERA (11.2-IP, 5-ER) with 18 SO in his final 10 apps of the season.
- Recorded 4 outs (or more) in seven of 16 apps...
   went a season-high-tying 2 IP four times.
- Min. 20 IP, led the team with a 12.39 SO/9 IP ratio.
- On July 27 vs. NYM, made his Red Sox debut and allowed 5 runs in 1.1 IP, including 2-run homers by Pete Alonso and Dominic Smith.

#### CAREER HIGHLIGHTS

- In 2019, made 25 apps over three stints with the Rangers, including his first career Opening Day roster...his 4 wins ranked 2nd among Rangers relievers...was on the injured list for more than two months for left shoulder inflammation.
- Totaled 8 apps (2 starts) in the minors between his option to Triple-A Nashville and rehab...went 3-0 with a 3.00 ERA (9-IP, 3-ER).
- Reinstated from the 60-day IL on Sep 1 and spent the rest of the season in the majors.
- Began the <u>2018</u> season with Double-A Frisco and ended it in the majors...selected to the active roster on July 31 and remained with the Rangers through season's end...made 18 apps (2 starts), with both starts coming from the opener role.
- On July 31 at ARI, made his major league debut and his only run allowed in 2 IP came on a run-scoring wild pitch in the 6th inning.
- On Sep 16 at SD, suffered the loss after allowing a walk-off grand slam to Francisco Mejía...marked the 11th time in franchise history the Rangers lost on a walk-off grand slam but third time over a span of six seasons (2013-18).
- On Sep 23 vs. SEA, pitched two scoreless innings to record his first career win.
- Split the first four months of the season between Frisco and Triple-A Round Rock, going 4-4 with a 4.13 ERA (56.2-IP, 26-ER) in 33 apps.
- Spent the <u>2017</u> season with Class-A Down East and ranked 2nd in the Carolina League with 146 SO...led Rangers minor leaguers in strikeouts.
- His 11.70 SO/9 IP ratio ranked 6th among all full-season minor leaguers (min. 100 IP).
- Reached double-digit strikeouts in 3 starts...
   did this in back-to-back outings toward the end



- of May to claim Carolina League Pitcher of the Week honors for May 22-28.
- Transitioned to the bullpen on July 26 and held opponents to a .173 avg. (14-for-81) as a reliever... all 14 relief apps spanning 22.1 IP were scoreless.
- Split the 2016 season between Class-A Hickory and Class-A High Desert, earning a June 23 promotion...went 3-3 with a 4.63 ERA (79.2-IP, 33-ER) in 31 apps (9 starts) between the two levels...named to the South Atlantic League midseason All-Star Team.
- In 2015, began his professional career and went 2-2 with a 2.61 ERA (31-IP, 9-ER) in 17 apps between Short-A Spokane and Hickory.

#### AMATEUR CAREER

 Selected by the Rangers in the 30th round of the 2015 Amateur Draft out of Appalachian State University...went 11-12 with a 5.10 ERA (243.1-IP, 138-ER) in 58 apps (43 starts) over four seasons with the Mountaineers...ranks among the

- program's all-time leaders in starts (tied for 3rd), strikeouts (215, 4th) and innings pitched (7th).
- Graduated from South Point (N.C.) High School...
  went 11-0 with a 1.20 ERA and 150 SO as a senior
  and helped lead the team to a state championship...named the 2011 North Carolina 3-A Player
  of the Year and won Most Valuable Player honors of the 3-A state championship series.

#### **CAREER HIGHS**

LONGEST OUTING
3.0, 3x-last 6/8/19 vs. OAK
STRIKEOUTS

4, 2x-last 9/23/20 vs. BAL

3, 2x-last 6/16/19 at CIN HR ALLOWED

2, 7/27/20 vs. NYM

RUNS ALLOWED

5, 2x-last 7/27/20 vs. NYM

5. 8/10/20 vs. TB

WIN STREAK

3G, 9/23/18 - 4/14/19 LOSS STREAK

2G, 8/10/20 - Current

#### CAREER PITCHING

YEAR	CLUB	w	L	ERA	G	GS	CG	SHO	SV	IP	Н	R	ER	HR	НВ	BB-I	SO	WP	ВК
2015	Spokane	2	2	2.93	15	0	0	0	0	27.2	21	9	9	2	3	14-0	33	3	0
	Hickory	0	0	0.00	2	0	0	0	0	3.1	0	0	0	0	0	1-0	6	0	0
2016	Hickory	1	1	1.16	18	0	0	0	3	31.0	11	8	4	1	0	8-0	40	2	0
	High Desert	2	2	5.36	13	9	0	0	0	48.2	52	33	29	9	2	21-0	52	3	0
2017	Down East	2	8	3.69	31	17	0	0	2	112.1	104	48	46	13	5	37-1	146	6	2
2018	Frisco	3	2	4.82	20	0	0	0	1	37.1	39	20	20	2	2	7-0	68	3	2
	Round Rock	1	2	2.79	13	0	0	0	1	19.1	12	6	6	0	2	12-0	30	0	0
	Texas	1	1	3.38	18	2	0	0	0	32.0	32	14	12	4	1	14-1	31	3	0
2019	Texas	4	1	6.40	25	0	0	0	0	32.1	38	23	23	4	0	23-0	32	0	0
	Nashville	3	0	3.86	6	0	0	0	0	7.0	6	4	3	1	0	0-0	12	0	0
	AZL Rangers	0	0	0.00	2	2	0	0	0	2.0	0	0	0	0	0	0-0	3	0	0
2020	Boston	0	2	7.08	16	0	0	0	0	20.1	30	18	16	5	1	7-1	28	2	0
Minor	League Totals	14	17	3.65	120	28	0	0	7	288.2	245	128	117	28	14	100-1	390	17	4
Major	League Totals	5	4	5.42	59	2	0	0	0	84.2	100	55	51	13	2	44-2	91	5	0

<sup>1:</sup> Selected by the Texas Rangers in the 30th round of the 2015 Amateur Draft...signed by Jay Heafner. 2: Acquired by the Boston Red Sox from Texas in exchange for 1B/OF Sam Travis, January 15, 2020. 3: Acquired by the Tampa Bay Rays along with RH Chris Mazza and cash considerations from Boston in exchange for C Ronaldo Hernández and INF Nick Sogard, February 17, 2021.

#### CAREER FIELDING

YEAR	POSITION	PCT	G	PO	Α	E	TC	DP
2018	Pitcher	1.000	18	2	4	0	6	0
2019	Pitcher	1.000	25	0	1	0	1	0
2020	Pitcher	1.000	16	0	2	0	2	0
Totals		1.000	59	2	7	0	9	

		202	20			CARE	EK	
	AVG	AB	Н	HR	AVG	AB	Н	HR
vs. Left	.316	38	12	2	.333	117	39	3
vs. Right	.346	52	18	3	.269	227	61	10



# DREW **STROTMAN**

#### **Andrew Gregory Strotman**

BATS RIGHT THROWS RIGHT HEIGHT 6'3" WEIGHT 200

OPENING DAY AGE **24** MAJOR LEAGUE SERVICE **None** 

BORN 9/3/96 in Santa Clara, CA RESIDES North Port, FL

CONTRACT STATUS Signed through 2021 SIGNING SCOUT Alan Hull (Rays)

ACQUIRED Selected in the fourth round of the 2017 Amateur Draft

#### X-RAY REPORT

- During the 2020 shutdown, Drew launched a review blog titled "BingeWorthy" to publish his reviews of streamable shows and media...he covered the latest offerings on Netflix, Prime Video and other streaming services...you can see his thoughts at <u>bingeworthy.blog</u>.
- As a kid, he attended golf camps at Deep Cliff Golf Course, an executive-length course in Cupertino, Calif....when he was older, he then worked the camps to help teach and monitor the campers.
- Drew started practicing yoga in college with teammates...they couldn't get through a class without laughing, but it became something he took seriously on his own time...he likes to seek out local yoga clinics wherever he is.

#### **2020 SEASON**

 Was not part of the Rays 60-man player pool but pitched in the Instructional League in October.

#### **CAREER HIGHLIGHTS**

- In 2019, made his season debut on July 11, returning from Tommy John surgery.
- Went 0-3 with a 4.50 ERA (24-IP, 12-ER) in 9 starts with the GCL Rays and Class-A Charlotte.

- Made 6 starts for the Salt River Rafters in the Arizona Fall League.
- Ranked by Baseball America as the No. 25 prospect in the Rays system following the season.
- In 2018, underwent Tommy John surgery on June 11, performed by Dr. Koco Eaton.
- Ranked by Baseball America as the No. 28 prospect in the Rays system following the season.
- In 2017, began his professional career with Short-A Hudson Valley and selected to the New York-Penn League midseason All-Star Team.
- Ranked by Baseball America as the No. 19 prospect in the Rays system following the season...
  the publication also tabbed him as having the
  Best Control in the organization.

#### **AMATEUR CAREER**

- Drafted out of St. Mary's College of California...
   went 6-1 with a 4.57 ERA (67-IP, 34-ER) and 75
   SO in 18 apps (7 starts) as a junior.
- Went 6-3 with a 0.54 ERA (64.1-IP, 5-ER) as a senior at Homestead (Calif.) High School...won Team MVP honors as a senior.
- He needs one more semester to finish his accounting degree from St. Mary's...he plans to take two more classes starting this spring.

#### **CAREER PITCHING**

YEAR	CLUB	W	L	ERA	G	GS	CG	SHO	SV	IP	Н	R	ER	HR	НВ	BB-I	SO	WP	BK
2017	Hudson Valley	2	3	1.78	11	7	0	0	0	50.2	29	13	10	0	1	9-0	42	3	0
2018	Bowling Green	3	0	3.52	9	9	0	0	0	46.0	40	21	18	0	3	18-0	43	1	0
2019	GCL Rays	0	1	3.38	4	4	0	0	0	8.0	9	5	3	0	1	3-0	11	1	0
	Charlotte	0	2	5.06	5	5	0	0	0	16.0	20	10	9	3	0	9-1	13	1	0
2020										Did Not	Pitch								
Minor	League Totals	- 5	6	2.98	29	25	0		0	120.2	98	49	40	3	- 5	39-1	109	- 6	

1: Selected by the Tampa Bay Rays in the fourth round of the 2017 Amateur Draft...signed by Alan Hull.





# RYAN **THOMPSON**

#### **Ryan Scott Thompson**

BATS **RIGHT** THROWS **RIGHT** HEIGHT **6'5"** WEIGHT **210**OPENING DAY AGE **28**MAJOR LEAGUE SERVICE **1 year** 

OI LINING DAT AGE 20

MAJOR LEAGUE SERVICE I year

RESIDES Turner, OR

BORN 6/26/92 in Salem, OR
CONTRACT STATUS Signed through 2021

SIGNING SCOUT Tim Bittner (Astros)

ACQUIRED Selected from the Houston Astros in the Triple-A phase of the 2018 Rule 5 Draft

#### X-RAY REPORT

- Ryan is a self-professed James Bond nerd...at one point, he was ranked No. 1 in the state of Oregon and No. 6 nationally on the QuizUp trivia app in the James Bond category...his favorite Bond film is Casino Royale and Daniel Craig is his top 007.
- He is a three-time winner of the Knights of Columbus Oregon Free Throw Championship... he and his dad would visit a local gym to practice and he estimates shooting thousands of free throws each day in preparation...he made 24 of 25 attempts in two of his three career championship rounds...the tournament required contestants to progress through multiple qualifying rounds to contend for the title.
- While in the minor leagues, Ryan worked as a substitute teacher during the offseason...he also organized a Wii Dance Club for the students after school hours...he used the money he earned to fund offseason training.
- Ryan is a reformed autograph hound...his dad took him on a weekend trip to Seattle each year to attend a Mariners series and Ryan would case the visiting hotel for players to sign...one vivid memory he has is running at full speed up a down escalator to reach Derek Jeter, only to trip and land face first at the top in front of him... Derek told him, "Kid, it's not worth it."
- Ryan was chosen by his Double-A Montgomery teammates to speak on behalf of the players to the media in a press conference held following the tragic deaths of Blake Bivens' family.
- With no fans permitted inside Tropicana Field last year, Ryan's father, Ed, flew to St. Petersburg from Oregon to watch his major league debut from Ferg's Sports Bar & Grill near the ballpark... when Ryan entered the game, Ed ran around the the bar celebrating with each out he recorded.

- Ryan supports an organization called 2ndMilk... the organization provides nutrition for malnourished babies in developing nations.
- He earned his black belt in karate at age 10.

#### **2020 SEASON**

- Selected to the major league roster on July 23 and made 25 apps in his rookie season.
- Was with the Rays for three stints: Opening Day-Aug 5, Aug 8 (29th Man) and Aug 9 through season's end...recalled for his third stint after Oliver Drake went on the 10-day IL...spent 59 of 60 games on the active roster.
- Pitched to a 6.75 ERA (9.1-IP, 7-ER) in 10 apps in September and a 6.61 ERA (16.1-IP, 12-ER) in 18 apps beginning on Aug 14.
- Inherited 10 runners and stranded them all...
  was one of three major league relievers with
  10 IR (or more) and none scored, joining DET
  Bryan Garcia (11) and CWS Codi Heuer (10).
- Min. 20 IP, his groundball rate of 59.0 pct. ranked 8th in the AL.
- Allowed 4 HR, most among Ravs relievers.
- Became the third pitcher since Stats LLC began tracking minor league phases of the Rule 5 Draft (2000) to be picked and make an Opening Day roster for that team...joined STL John Brebbia in 2019 and TEX Alexi Ogando in 2011.
- On Opening Day vs. TOR, made his major league debut and pitched two scoreless innings.
- On Aug 8 vs. NYY (G2), made his first career start and pitched two scoreless innings...his only hit allowed was a 2-out single to Aaron Hicks in the 1st...the next day, recorded his first career win with a perfect 9th inning.
- On Sep 19 at BAL, retired both batters faced in the 9th inning for his first career save...became



the 12th Rays pitcher with a save, tying the major league record set by the 1973 Rangers.

- Ranked by Baseball America as the No. 25 prospect in the Rays system following the season.
- POSTSEASON: Went 0-1 with a 1.93 ERA (9.1-IP, 2-ER) in 9 apps (1 start)...eight of his 9 apps were scoreless, the only exception coming in Game 4 of the ALDS at NYY...opened and pitched a scoreless 1st inning but allowed a Luke Voit homer and three consecutive walks to start the 2nd, with a second run scoring on a sacrifice fly.

66

He's been so efficient and really dominating. I'm so impressed with how he's learned.

KEVIN CASH, DURING THE WORLD SERIES

| The North State Journal |


99

#### CARFER HIGHLIGHTS

- In 2019, went 1-1 with a 2.70 ERA (23.1-IP, 7-ER) in 16 apps (5 starts) between Class-A Charlotte and Double-A Montgomery in his first season in the Rays organization.
- Made his season debut on May 21, returning from Tommy John surgery.
- Missed the entire <u>2018</u> season due to Tommy John surgery.
- Selected by the Rays from the Astros in the Triple-A phase of the Rule 5 Draft.
- Split the 2017 season between Double-A Corpus Christi and Triple-A Fresno, going 2-4 with a 4.05 ERA (66.2-IP, 30-ER) in 37 apps.
- Made his Triple-A debut on April 20, the start of his first of two stints with the Grizzlies.
- In 2016, went 5-2 with a 3.35 ERA (75.1-IP, 28-ER) in 43 apps between Class-A Lancaster and Corpus Christi...promoted to Double-A on June 20 and remained there through season's end.
- In 2015, split his first full pro season between Class-A Quad Cities and Lancaster, going 5-2 with a 3.00 ERA (63-IP, 21-ER) in 43 apps.
- In 2014, led Astros minor leaguers with 12 saves, which tied for 3rd in the New York-Penn League...named to the midseason NYPL All-Star Team.

#### **AMATEUR CAREER**

 Selected by the Astros in the 23rd round of the 2014 Amateur Draft out of Campbell University...won Big South Pitcher of the Year



WILL VRAGOVIC / TAMPA BAY RAYS

honors as a junior and finished 2nd for the Gregg Olson Breakout Player of the Year Award.

- Named to the Louisville Slugger All-American team as a junior and senior.
- Transferred to Campbell from Chemeketa Community College in Hayesville, Ore.

#### **CAREER HIGHS**

LONGEST OUTING	HR ALLOWED
2.0, 3x-last 8/8/20 vs. NYY (G2)	1, 4x-last 9/13/20 vs. BOS
LONGEST RELIEF OUTING	RUNS ALLOWED
2.0, 2x-last 7/31/20 at BAL	3, 9/1/20 at NYY
STRIKEOUTS	HITS ALLOWED
3, 2x-last 9/4/20 vs. MIA	4, 7/31/20 at BAL
WALKS	LOSS STREAK
2, 7/28/20 vs. ATL	2G, 8/14/20 - Current



#### **CAREER PITCHING**

YEAR	CLUB	W	L	ERA	G	GS	CG	SHO	SV	IP	Н	R	ER	HR	HB	BB-I	SO	WP	BK
2014	Tri-City	2	1	2.96	23	0	0	0	12	24.1	22	9	8	2	3	9-2	19	0	0
2015	Quad Cities	4	2	2.65	38	0	0	0	5	54.1	43	18	16	4	6	15-0	55	1	0
	Lancaster	1	0	5.19	5	0	0	0	2	8.2	8	5	5	0	0	2-0	5	0	0
2016	Lancaster	2	1	5.09	20	0	0	0	2	35.1	41	21	20	3	2	9-0	42	2	0
	Corpus Christi	3	1	1.80	23	0	0	0	3	40.0	32	9	8	0	1	10-0	23	3	0
2017	Corpus Christi	2	3	2.59	31	0	0	0	6	59.0	59	24	17	3	2	11-1	55	3	0
	Fresno	0	1	15.26	6	0	0	0	0	7.2	18	13	13	2	3	2-1	6	0	0
2018									lnj	ured-Did	Not P	itch							
2019	Charlotte	0	0	0.00	2	0	0	0	1	3.0	2	0	0	0	0	0-0	5	0	0
	Montgomery	1	1	3.10	14	5	0	0	0	20.1	24	8	7	1	1	6-0	20	1	0
2020	Tampa Bay	1	2	4.44	25	1	0	0	1	26.1	29	15	13	4	0	8-0	23	0	1
Minor	League Totals	15	10	3.35	162	5	0	0	31	252.2	249	107	94	15	18	64-4	230	10	0
Major	League Totals	1	2	4.44	25	1	0	0	1	26.1	29	15	13	4	0	8-0	23	0	1

<sup>1:</sup> Selected by the Houston Astros in the 23rd round of the 2014 Amateur Draft...signed by Tim Bittner. 2: Selected by the Tampa Bay Rays from Houston in the Triple-A phase of the Rule 5 Draft, December 13, 2018.

#### **CAREER FIELDING**

YEAR	POSITION	PCT	G	PO	A	E	TC	DP
2020	Pitcher	1.000	25	1	5	0	6	1

#### POSTSEASON PITCHING

YEAR	SERIES	CLUB	W	L	ERA	G	GS	CG	SHO	SV	IP	Н	R	ER	HR	НВ	BB-I	SO	WP	BK
2020	ALWC	TB vs. TOR	0	0	0.00	1	0	0	0	0	1.1	0	0	0	0	0	0-0	2	0	0
	ALDS	TB vs. NYY	0	1	4.91	2	1	0	0	0	3.2	5	2	2	1	1	3-0	3	0	0
	ALCS	TB vs. HOU	0	0	0.00	3	0	0	0	0	1.2	2	0	0	0	0	0-0	2	0	0
	WS	TB vs. LAD	0	0	0.00	3	0	0	0	0	2.2	0	0	0	0	0	1-0	3	0	0
Postse	eason Tota	ıls	0	1	1.93	9	1	0		0	9.1	7	2	2	1	1	4-0	10	0	

#### LEFT-RIGHT BREAKDOWN

		2020				CAREER		
	AVG	AB	Н	HR	AVG	AB	Н	HR
vs. Left	.250	32	8	0	.250	32	8	0
vs. Right	.284	74	21	4	.284	74	21	4

#### DID YOU KNOW

#### **2021 AMATEUR DRAFT**

The annual First-Year Player Draft is scheduled for July 11-13. For the first time, it will be held as part of the All-Star Game festivities in Atlanta. The first day of the draft, which has been moved to a Sunday this year, will again air exclusively on MLB Network.

The Rays hold the No. 28 overall selection. In 2020, the Rays selected RHP Nick Bitsko out of Central Bucks East (Penn.) High School with the No. 24 overall selection.

This year is the 57th Amateur Draft and the 26th draft in Rays history. It was on June 8, 1965 that the Oakland Athletics selected Arizona State outfielder Rick Monday with the first-ever pick. Since its inception, over 67,000 players have been selected in the First-Year Player Draft. The Rays have made 1,231 of those. Among the major sports, baseball was the last to adopt a draft. The NFL was first in 1936, followed by the NBA in 1947 and NHL in 1962.





# YOSHI **TSUTSUGO**

Yoshitomo Tsutsugo (yoshee-toe-moe tsoo-TSOO-go)



BATS **LEFT** 

THROWS RIGHT

**HEIGHT 6'1"** 

**WEIGHT 225** 

OPENING DAY AGE 29

MAJOR LEAGUE SERVICE 1 year

BORN 11/26/91 in Hashimoto, Japan

**RESIDES Hashimoto, Japan** 

CONTRACT STATUS Second year of a two-year contract through 2021

SIGNING SCOUT Tateki Uchibori (Rays)

ACQUIRED Signed as a free agent, 12/16/19

#### X-RAY REPORT

- Six Rays staffers, including Kevin Cash and Erik Neander, slipped away from the Winter Meetings in San Diego in 2019 to drive to Los Angeles and meet with Yoshi in person following an introductory phone call...the Rays presented a 20-page information guide on the team and Tampa Bay area in an effort to elevate his interest in signing...the group met at a facility owned by Nolan Arenado, who shared the same agent.
- Yoshi became the fourth Japanese-born player in Rays history, following Hideo Nomo (2005), Akinori Iwamura (2007-09) and Hideki Matsui (2012)...Iwamura is the only other Japanese-born player to begin his major league career with the Rays—he signed a three-year contract after playing with the Tokyo Yakult Swallows.
- Yoshi spent 10 seasons with the Yokohama DeNA BayStars in Japan's Nippon Professional Baseball Organization...following his signing with the Rays, Yokohama shared a 2-minute, 25-second farewell video on social media saying, "a samurai from Yokohama is making the move to Tampa Bay"...the number five in Kanji is pronounced 'go,' meaning the length of the video could be read as "two-two-go."
- During his at-bats, Yoshi's home crowd would extend their arms and chant: "Up high into the sky of Yokohama. hit a home run. Tsutsugo!"
- Yoshi wore No. 25 for seven of his 10 seasons in NPB...the number was bestowed to him by former teammate and fellow NPB star Shuichi Murata...the gesture is seen as a great honor.
- He was named Yokohama's youngest team captain in franchise history in 2015.
- He has a fraternal twin sister who he says "looks nothing like me"...her talents favor tennis.

 Yoshi picked up "some broken Spanish" during his time playing for the Leones del Escogido in the Dominican Winter League...he says it is his hidden talent.

#### **2020 SEASON**

- Appeared in 51 games and made 42 starts (19-DH,12-LF, 11-3B) in his first major league season...led the team and ranked 2nd among major league rookies with 26 BB behind SEA Kyle Lewis (34)...tied for 3rd among rookies with 27 runs and tied for 4th with 8 HR.
- Hit leadoff seven times, all in his last 10 games.
- Had a higher avg. against lefties (.243) than righties (.183), but 35 of his 42 starts came vs. RHP.
- On Opening Day vs. TOR, homered off Hyun Jin Ryu in the 5th inning, his first career hit... became the sixth Japanese-born player to homer in his major league debut, joining LAD Kenta Maeda in 2016, CHC Kosuke Fukudome in 2008, SEA Kenji Johjima in 2006, NYM Kazuo Matsui in 2004 and STL Keith McDonald in 2000...he was the first Japanese-born player to homer on Opening Day since MIL Nori Aoki in 2013 and first in the AL since NYY Hideki Matsui in 2010.
- Was the 24th player to homer in his Rays debut, first since Willy Adames in 2018...became the sixth Ray to homer in his major league debut, joining Adames, Brandon Guyer in 2011, Elijah Dukes in 2007, Delmon Young in 2006 and Brent Abernathy in 2001.
- On Aug 1 at BAL, flied into a double play to lead off the 10th inning—the first leadoff double play in MLB history, according to Elias Sports Bureau.
- POSTSEASON: Hit .125 (2-for-16) in 8 games (3 starts)...made his postseason debut in a Game 1 start in the Wild Card Series vs. TOR, going



0-for-2...also started Game 3 of the ALDS at NYY and Game 4 of the ALCS at HOU.

#### **CAREER HIGHLIGHTS**

- Over the 2016-19 seasons, led NPB with 139 HR and ranked 3rd with 372 RBI...hit .293/.401/ .574 (566-for-1,931) over that stretch...made the Central League All-Star Team in five consecutive years from 2015-19.
- Hit 29 HR for Yokohama in 2019, his sixth consecutive season of 20 HR (or more), though his 79 RBI were his fewest since 2014 (77).
- Tied for 15th in NPB in home runs, his lowest rank since 2013...ranked 6th in NPB with 88 BB and 12th with a .388 OBP.
- Received one second-place vote in the Central League Most Valuable Player balloting.
- On Aug 17 vs. Hiroshima, went 3-for-5 with 2 HR and became the youngest player in team history to reach 200 HR.
- Homered in Game 2 of the NPB All-Star Game, his fifth career All-Star Game homer...note the NPB All-Star Game is an annual series between the Central League and Pacific League...in most years, the series consists of 2 games.
- Entered the posting system on Nov 19...to sign him from Yokohama, the Rays paid the BayStars a release fee of \$2.4 million, which was equal to 20 percent of his total guarantee.
- In 2018, led the Central League and tied Hotaka Yamakawa of the Pacific League's Saitama Seibu Lions for the NPB lead with 72 XBH...ranked among NPB leaders in doubles (33, 7th), home runs (38, tied for 4th), RBI (89, tied for 12th), walks (80, 9th) and slugging pct. (.596, 5th).
- Received one third-place vote in the Central League Most Valuable Player balloting.
- Homered in Game 1 of the NPB All-Star Game...
   his 2-run homer tied the game in the 3rd inning.
- Played in the Nichi-Bei Series, which is also known as the Japan All-Star Series...is a best-of format between MLB and NPB players.
- Began the 2017 season playing in the World Baseball Classic and ended it playing in the Japan Series, which is a best-of-seven series between the champions of the Central League and Pacific League.
- Was a Best Nine selection as an outfielder...it is determined by journalists and presented annually to the best player at each position in both the Central League and Pacific League.

- Led NPB with 93 BB...ranked 4th with a .909 OPS, 5th with a .396 OBP and 94 RBI, 7th with 59 XBH and a .513 SLG and 9th with 28 HR.
- Hit .250/.400/.500 (5-for-20) with 2 2B, 1 HR and 3 RBI in the Japan Series but the BayStars lost to the Fukuoka SoftBank Hawks in 6 games...the homer was a go-ahead shot in Game 5.
- Homered off Yusei Kikuchi in Game 1 of the NPB All-Star Game and became the third player with a RBI in five consecutive All-Star Games, joining Hideki Matsui and Takeshi Yamasaki.
- WORLD BASEBALL CLASSIC: Hit .320/.433/.680 (8-for-25) with 3 HR and 8 RBI in 7 games.
- Earned Pool B Most Valuable Player honors...
  helped Japan win each of its three first-round
  games...homered in the first 2 games, off Jonder
  Martínez of Cuba and Jon Kennedy of Australia.
- Homered off Dylan Axelrod in Japan's second-round game against Israel.
- In 2016, led NPB with 44 HR and tied Sho Nakata
  of the Hokkaido Nippon-Ham Fighters for the
  NPB lead with 110 RBI...also ranked among NPB
  leaders in avg. (.322, 4th), on-base pct. (.430, 3rd),
  slugging pct. (.680, 1st) and OPS (1.110, 1st).
- Finished 5th in the Central League Most Valuable Player balloting.
- Was a Best Nine selection as an outfielder.
- Entered the NPB record books on July 22, 2016, becoming the first player in league history with three consecutive multi-HR games.
- On Aug 5 vs. Chunichi, became the youngest player in team history to reach 100 HR.
- Named Most Valuable Player of Game 1 of the NPB All-Star Game...doubled and homered in the Central League's 5-4 win...was the youngest NPB All-Star Game MVP in team history.
- Went 2-for-3 with a homer in Game 2 but Most Valuable Player honors were claimed by the Pacific League's Shohei Ohtani.
- In 2015, ranked among NPB's Top 10 in runs, hits, RBI, walks, avg., on-base pct. and slugging pct. and just missed it in home runs (24, 11th).
- Was a Best Nine selection as an outfielder for the first time in his career.
- Was a Central League All-Star for the first time in his career...hit cleanup in both games, in left field for Game 1 and at designated hitter for Game 2...doubled off Shohei Ohtani in his first at-bat, in the 2nd inning of the first game.
- Played in the inaugural Premier 12, which was established after baseball was dropped from the Olympics...it featured the Top 12 teams in





DOUGLAS P. DEFELICE / GETTY IMAGES

international baseball, as determined by the International Baseball Federation rankings... helped Japan win the bronze medal.

- Played 10 games for the Leones del Escogido in the Dominican Winter League.
- In 2014, enjoyed a breakout season, taking over left field duties from veteran Hitoshi Tamura... his 22 HR tied for 13th in NPB but tied for 6th in the Central League and ranked 3rd among Japanese natives...ranked 6th in NPB with a .529 SLG and 7th with a .902 OPS.
- Was a late addition for the Nichi-Bei Series, replacing the injured Akira Nakamura...the Series was reinstated after an eight-year hiatus.
- Hit .222 (131-for-589) with 20 HR and 71 RBI in 174 games over his first four seasons with Yokohama...missed time in 2012 with an ankle injury...led the Eastern League—NPB's Farm League—with 14 HR in 2011 and 26 HR in 2010, setting the league's rookie record.
- Debuted for Yokohama as an 18-year-old on Oct 5 vs. Yomiuri, going 0-for-3...his first NPB hit was a 2-run homer on Oct 7 vs. Hanshin.

 Selected by Yokohama in the first round of the 2009 NPB Draft...hit 69 HR in high school... helped Japan win bronze in the 2009 Asian Junior Championship, an under-18 international baseball tournament sanctioned and created by the Baseball Federation of Asia.

#### **CAREER HIGHS**

HITS
2, 7x-last 9/18/20 at BAL
HITTING STREAK
3G, 2x-last 9/17/20 - 9/19/20
HOME RUNS
1. 8x-last 9/19/20 at BAL

3.8/16/20 at TOR

2, /x-last 9/19/20 at BAL
WALKS
3, 2x-last 9/26/20 vs. PH
STRIKEOUTS
3, 2x-last 9/21/20 at NYN

RUNS



#### **CAREER BATTING**

CLUB	AVG	G	AB	R	Н	2B	3B	HR	RBI	SH	SF	НВ	BB-I	SO	SB	CS	GDP	OBP	SLG
Yokohama (Japan)	.143	3	7	1	1	0	0	1	1	0	0	1	2-0	1	0	0	0	.400	.571
Yokohama (Japan)	.241	40	145	16	35	10	0	8	22	0	1	1	13-0	51	1	1	4	.306	.476
Yokohama (Japan)	.218	108	386	31	84	16	3	10	45	2	5	2	51-1	102	1	2	4	.309	.352
Yokohama (Japan)	.216	23	51	5	11	1	0	1	3	0	0	2	3-0	13	0	0	2	.286	.294
Yokohama (Japan)	.300	114	410	58	123	24	2	22	77	0	2	2	47-6	100	2	1	7	.373	.529
Yokohama (Japan)	.317	138	496	79	157	28	1	24	93	0	2	2	68-0	98	0	0	5	.400	.522
Yokohama (Japan)	.322	133	469	89	151	28	4	44	110	0	2	3	87-1	105	0	1	6	.430	.680
Yokohama (Japan)	.284	139	503	85	143	31	0	28	94	0	3	2	93-3	115	1	0	7	.396	.513
Yokohama (Japan)	.295	139	495	77	146	33	1	38	89	0	3	2	80-7	107	0	0	10	.393	.596
Yokohama (Japan)	.272	131	464	74	126	24	0	29	79	0	3	2	88-5	141	0	0	5	.388	.511
Tampa Bay	.197	51	157	27	31	5	1	8	24	0	1	1	26-1	50	0	0	5	.314	.395
League Totals	.197	51	157	27	31	5	1	8	24	0	1	1	26-1	50	0	0	5	.314	.395
n Pro Baseball	.285	968	3426	515	977	195	11	205	613	2	21	19	532-23	833	5	5	50	.382	.528
	Yokohama (Japan)	Yokohama (Japan)         .143           Yokohama (Japan)         .241           Yokohama (Japan)         .216           Yokohama (Japan)         .300           Yokohama (Japan)         .317           Yokohama (Japan)         .322           Yokohama (Japan)         .284           Yokohama (Japan)         .295           Yokohama (Japan)         .272           Tampa Bay         .197           League Totals         .197	Yokohama (Japan)         .143         3           Yokohama (Japan)         .241         40           Yokohama (Japan)         .216         23           Yokohama (Japan)         .300         114           Yokohama (Japan)         .317         138           Yokohama (Japan)         .322         133           Yokohama (Japan)         .284         139           Yokohama (Japan)         .295         139           Yokohama (Japan)         .272         131           Tampa Bay         .197         51           League Totals         .197         51	Yokohama (Japan)         .143         3         7           Yokohama (Japan)         .241         40         .145           Yokohama (Japan)         .218         108         .386           Yokohama (Japan)         .216         .23         .51           Yokohama (Japan)         .300         .114         .410           Yokohama (Japan)         .317         .138         .496           Yokohama (Japan)         .322         .133         .469           Yokohama (Japan)         .284         .139         .495           Yokohama (Japan)         .272         .131         .464           Tampa Bay         .197         .51         .157           League Totals         .197         .51         .157	Yokohama (Japan)         .143         3         7         1           Yokohama (Japan)         .241         40         145         16           Yokohama (Japan)         .218         108         386         31           Yokohama (Japan)         .216         23         51         5           Yokohama (Japan)         .300         114         410         58           Yokohama (Japan)         .317         138         496         79           Yokohama (Japan)         .322         133         469         85           Yokohama (Japan)         .228         139         503         85           Yokohama (Japan)         .295         139         495         77           Yokohama (Japan)         .295         139         495         77           Yokohama (Japan)         .272         131         464         74           Tampa Bay         .197         51         157         27           League Totals         .197         51         157         27	Yokohama (Japan)         .143         3         7         1         1           Yokohama (Japan)         .241         40         145         16         35           Yokohama (Japan)         .218         108         386         31         84           Yokohama (Japan)         .216         23         51         5         11           Yokohama (Japan)         .300         114         410         58         123           Yokohama (Japan)         .322         133         469         89         151           Yokohama (Japan)         .322         133         469         89         151           Yokohama (Japan)         .284         139         503         85         143           Yokohama (Japan)         .275         139         495         77         146           Yokohama (Japan)         .272         131         464         74         126           Tampa Bay         .197         51         157         27         31           League Totals         .197         51         157         27         31	Yokohama (Japan)         .143         3         7         1         1         0           Yokohama (Japan)         .241         40         145         16         35         10           Yokohama (Japan)         .218         108         386         31         84         16           Yokohama (Japan)         .216         23         51         5         11         1           Yokohama (Japan)         .300         114         410         58         123         24           Yokohama (Japan)         .317         138         496         79         157         28           Yokohama (Japan)         .322         133         469         89         151         28           Yokohama (Japan)         .284         139         503         85         143         31           Yokohama (Japan)         .295         139         495         77         146         33           Yokohama (Japan)         .272         131         464         74         126         24           Tampa Bay         .197         51         157         27         31         5           League Totals         .197         51         157         <	Yokohama (Japan)         .143         3         7         1         1         0         0           Yokohama (Japan)         .241         40         145         16         35         10         0           Yokohama (Japan)         .218         108         386         31         84         16         3           Yokohama (Japan)         .216         23         51         5         11         1         0           Yokohama (Japan)         .300         114         410         58         123         24         2           Yokohama (Japan)         .317         138         496         79         157         28         1           Yokohama (Japan)         .322         133         469         89         151         28         4           Yokohama (Japan)         .228         139         503         85         143         31         0           Yokohama (Japan)         .295         139         495         77         146         33         1           Yokohama (Japan)         .272         131         464         74         126         24         0           Tampa Bay         .197         51	Yokohama (Japan)         .143         3         7         1         1         0         0         1           Yokohama (Japan)         .241         40         145         16         35         10         0         8           Yokohama (Japan)         .218         108         386         31         84         16         3         10           Yokohama (Japan)         .216         23         51         5         11         1         0         1           Yokohama (Japan)         .300         114         410         58         123         24         2         22           Yokohama (Japan)         .322         133         469         89         151         28         1         24           Yokohama (Japan)         .284         139         503         85         143         31         0         28           Yokohama (Japan)         .295         139         495         77         146         33         1         38           Yokohama (Japan)         .272         131         464         74         126         24         0         29           Tampa Bay         .197         51         157 <td< td=""><td>Yokohama (Japan)         .143         3         7         1         1         0         0         1         1           Yokohama (Japan)         .241         40         145         16         35         10         0         8         22           Yokohama (Japan)         .218         108         386         31         84         16         3         10         45           Yokohama (Japan)         .216         23         51         5         11         1         0         1         3         3           Yokohama (Japan)         .300         114         410         58         123         24         2         22         77           Yokohama (Japan)         .317         138         496         79         157         28         1         24         93           Yokohama (Japan)         .322         133         469         89         151         28         4         44         110           Yokohama (Japan)         .284         139         503         85         143         31         0         28         94           Yokohama (Japan)         .272         131         464         74         126</td><td>Yokohama (Japan)         .143         3         7         1         1         0         0         1         1         0           Yokohama (Japan)         .241         40         145         16         35         10         0         8         22         0           Yokohama (Japan)         .218         108         386         31         84         16         3         10         45         2           Yokohama (Japan)         .216         23         51         5         11         1         0         1         3         0           Yokohama (Japan)         .300         114         410         58         123         24         2         22         27         7         0           Yokohama (Japan)         .322         133         496         79         157         28         1         24         93         0           Yokohama (Japan)         .322         133         469         89         151         28         4         44         110         0           Yokohama (Japan)         .284         139         503         85         143         31         0         28         94         0     <td>Yokohama (Japan)         .143         3         7         1         1         0         0         1         1         0         0           Yokohama (Japan)         .241         40         145         16         35         10         0         8         22         0         1           Yokohama (Japan)         .218         108         386         31         84         16         3         10         45         2         5           Yokohama (Japan)         .216         23         51         5         11         1         0         1         3         0         0           Yokohama (Japan)         .300         114         410         58         123         24         2         22         77         0         2           Yokohama (Japan)         .322         133         496         79         157         28         1         24         93         0         2           Yokohama (Japan)         .322         133         469         89         151         28         4         44         110         0         2           Yokohama (Japan)         .284         139         503         85</td><td>Yokohama (Japan)         .143         3         7         1         1         0         0         1         1         0         0         1         1         0         0         1         1         0         0         1         1         0         0         1         1         0         0         1         1         0         0         1         1         0         0         1         1         0         0         1         1         0         0         1         1         0         0         1         1         0         0         1         1         0         0         1         1         0         0         1         1         0         0         1         1         0         0         1         1         0         0         2</td><td>Yokohama (Japan)         .143         3         7         1         1         0         0         1         1         0         0         1         2.0           Yokohama (Japan)         .241         40         145         16         35         10         0         8         22         0         1         1         13.0           Yokohama (Japan)         .218         108         386         31         84         16         3         10         45         2         5         2         51.1           Yokohama (Japan)         .216         23         51         5         11         1         0         1         3         0         0         2         3.0           Yokohama (Japan)         .300         114         410         58         123         24         2         22         77         0         2         2         47.6           Yokohama (Japan)         .322         133         469         89         151         28         1         24         93         0         2         2         68.0           Yokohama (Japan)         .284         139         503         85         143         31</td><td>Yokohama (Japan)         .143         3         7         1         1         0         0         1         1         0         0         1         1         0         0         1         1         0         0         1         20         1         1         20         1           Yokohama (Japan)         .241         40         145         16         35         10         0         8         22         0         1         1         130         51           Yokohama (Japan)         .216         23         51         5         11         1         0         1         3         0         0         2         30         13           Yokohama (Japan)         .300         114         410         58         123         24         2         22         77         0         2         2         476         100           Yokohama (Japan)         .322         133         469         89         151         28         1         24         93         0         2         2         680         98           Yokohama (Japan)         .322         133         469         89         151         28         4</td><td>Yokohama (Japan)         .143         3         7         1         1         0         0         1         1         0         0         1         2-0         1         0         0         1         1         0         0         1         2-0         1         0         0         1         1         0         0         1         2-0         1         0         0         1         1         0         0         1         1         0         0         1         1         0         5         1         1         0         0         1         1         0         5         1         1         0         0         1         1         0         5         1         1         0         0         2         2         5         1         1         0         1         3         0         0         2         3         0         13         0         0         2         3         0         13         0         0         2         3         0         13         0         0         2         2         2         4         10         0         2         2         4         10         <th< td=""><td>Yokohama (Japan)         .143         3         7         1         1         0         0         1         1         0         0         1         1         0         0         1         2.0         1         0         0           Yokohama (Japan)         .241         40         145         16         35         10         0         8         22         0         1         1         13.0         51         1         1           Yokohama (Japan)         .218         108         386         31         84         16         3         10         45         2         5         2         51.1         102         1         2           Yokohama (Japan)         .216         23         51         5         11         1         0         1         3         0         0         2         30.0         13         0         0           Yokohama (Japan)         .300         114         410         58         123         24         2         22         77         0         2         2         680         98         0         0           Yokohama (Japan)         .322         133         469         89</td><td>Yokohama (Japan)         .143         3         7         1         1         0         0         1         1         0         0         1         1         0         0         1         1         0         0         1         1         0         0         1         1         0         0         1         1         0         0         1         1         0         0         1         1         0         0         1         1         0         0         0         0         1         1         1         1         0         0         0         1         1         1         1         0         0         0         2         2         5         1         1         1         4         4         0         0         2         2         5         1         1         1         0         0         2         2         5         1         1         0         0         0         2         3         0         0         2         2         5         1         1         0         0         0         2         2         5         1         1         0         0         2</td><td>Yokohama (Japan)         .143         3         7         1         1         0         0         1         1         0         0         1         1         0         0         1         2         0         1         0         0         0         0         .0         0         .0         0         .0         0         .0         0         .0         .0         0         .0         0         .0         0         .0         .0         0         .0         &lt;</td></th<></td></td></td<>	Yokohama (Japan)         .143         3         7         1         1         0         0         1         1           Yokohama (Japan)         .241         40         145         16         35         10         0         8         22           Yokohama (Japan)         .218         108         386         31         84         16         3         10         45           Yokohama (Japan)         .216         23         51         5         11         1         0         1         3         3           Yokohama (Japan)         .300         114         410         58         123         24         2         22         77           Yokohama (Japan)         .317         138         496         79         157         28         1         24         93           Yokohama (Japan)         .322         133         469         89         151         28         4         44         110           Yokohama (Japan)         .284         139         503         85         143         31         0         28         94           Yokohama (Japan)         .272         131         464         74         126	Yokohama (Japan)         .143         3         7         1         1         0         0         1         1         0           Yokohama (Japan)         .241         40         145         16         35         10         0         8         22         0           Yokohama (Japan)         .218         108         386         31         84         16         3         10         45         2           Yokohama (Japan)         .216         23         51         5         11         1         0         1         3         0           Yokohama (Japan)         .300         114         410         58         123         24         2         22         27         7         0           Yokohama (Japan)         .322         133         496         79         157         28         1         24         93         0           Yokohama (Japan)         .322         133         469         89         151         28         4         44         110         0           Yokohama (Japan)         .284         139         503         85         143         31         0         28         94         0 <td>Yokohama (Japan)         .143         3         7         1         1         0         0         1         1         0         0           Yokohama (Japan)         .241         40         145         16         35         10         0         8         22         0         1           Yokohama (Japan)         .218         108         386         31         84         16         3         10         45         2         5           Yokohama (Japan)         .216         23         51         5         11         1         0         1         3         0         0           Yokohama (Japan)         .300         114         410         58         123         24         2         22         77         0         2           Yokohama (Japan)         .322         133         496         79         157         28         1         24         93         0         2           Yokohama (Japan)         .322         133         469         89         151         28         4         44         110         0         2           Yokohama (Japan)         .284         139         503         85</td> <td>Yokohama (Japan)         .143         3         7         1         1         0         0         1         1         0         0         1         1         0         0         1         1         0         0         1         1         0         0         1         1         0         0         1         1         0         0         1         1         0         0         1         1         0         0         1         1         0         0         1         1         0         0         1         1         0         0         1         1         0         0         1         1         0         0         1         1         0         0         1         1         0         0         1         1         0         0         2</td> <td>Yokohama (Japan)         .143         3         7         1         1         0         0         1         1         0         0         1         2.0           Yokohama (Japan)         .241         40         145         16         35         10         0         8         22         0         1         1         13.0           Yokohama (Japan)         .218         108         386         31         84         16         3         10         45         2         5         2         51.1           Yokohama (Japan)         .216         23         51         5         11         1         0         1         3         0         0         2         3.0           Yokohama (Japan)         .300         114         410         58         123         24         2         22         77         0         2         2         47.6           Yokohama (Japan)         .322         133         469         89         151         28         1         24         93         0         2         2         68.0           Yokohama (Japan)         .284         139         503         85         143         31</td> <td>Yokohama (Japan)         .143         3         7         1         1         0         0         1         1         0         0         1         1         0         0         1         1         0         0         1         20         1         1         20         1           Yokohama (Japan)         .241         40         145         16         35         10         0         8         22         0         1         1         130         51           Yokohama (Japan)         .216         23         51         5         11         1         0         1         3         0         0         2         30         13           Yokohama (Japan)         .300         114         410         58         123         24         2         22         77         0         2         2         476         100           Yokohama (Japan)         .322         133         469         89         151         28         1         24         93         0         2         2         680         98           Yokohama (Japan)         .322         133         469         89         151         28         4</td> <td>Yokohama (Japan)         .143         3         7         1         1         0         0         1         1         0         0         1         2-0         1         0         0         1         1         0         0         1         2-0         1         0         0         1         1         0         0         1         2-0         1         0         0         1         1         0         0         1         1         0         0         1         1         0         5         1         1         0         0         1         1         0         5         1         1         0         0         1         1         0         5         1         1         0         0         2         2         5         1         1         0         1         3         0         0         2         3         0         13         0         0         2         3         0         13         0         0         2         3         0         13         0         0         2         2         2         4         10         0         2         2         4         10         <th< td=""><td>Yokohama (Japan)         .143         3         7         1         1         0         0         1         1         0         0         1         1         0         0         1         2.0         1         0         0           Yokohama (Japan)         .241         40         145         16         35         10         0         8         22         0         1         1         13.0         51         1         1           Yokohama (Japan)         .218         108         386         31         84         16         3         10         45         2         5         2         51.1         102         1         2           Yokohama (Japan)         .216         23         51         5         11         1         0         1         3         0         0         2         30.0         13         0         0           Yokohama (Japan)         .300         114         410         58         123         24         2         22         77         0         2         2         680         98         0         0           Yokohama (Japan)         .322         133         469         89</td><td>Yokohama (Japan)         .143         3         7         1         1         0         0         1         1         0         0         1         1         0         0         1         1         0         0         1         1         0         0         1         1         0         0         1         1         0         0         1         1         0         0         1         1         0         0         1         1         0         0         0         0         1         1         1         1         0         0         0         1         1         1         1         0         0         0         2         2         5         1         1         1         4         4         0         0         2         2         5         1         1         1         0         0         2         2         5         1         1         0         0         0         2         3         0         0         2         2         5         1         1         0         0         0         2         2         5         1         1         0         0         2</td><td>Yokohama (Japan)         .143         3         7         1         1         0         0         1         1         0         0         1         1         0         0         1         2         0         1         0         0         0         0         .0         0         .0         0         .0         0         .0         0         .0         .0         0         .0         0         .0         0         .0         .0         0         .0         &lt;</td></th<></td>	Yokohama (Japan)         .143         3         7         1         1         0         0         1         1         0         0           Yokohama (Japan)         .241         40         145         16         35         10         0         8         22         0         1           Yokohama (Japan)         .218         108         386         31         84         16         3         10         45         2         5           Yokohama (Japan)         .216         23         51         5         11         1         0         1         3         0         0           Yokohama (Japan)         .300         114         410         58         123         24         2         22         77         0         2           Yokohama (Japan)         .322         133         496         79         157         28         1         24         93         0         2           Yokohama (Japan)         .322         133         469         89         151         28         4         44         110         0         2           Yokohama (Japan)         .284         139         503         85	Yokohama (Japan)         .143         3         7         1         1         0         0         1         1         0         0         1         1         0         0         1         1         0         0         1         1         0         0         1         1         0         0         1         1         0         0         1         1         0         0         1         1         0         0         1         1         0         0         1         1         0         0         1         1         0         0         1         1         0         0         1         1         0         0         1         1         0         0         1         1         0         0         1         1         0         0         2	Yokohama (Japan)         .143         3         7         1         1         0         0         1         1         0         0         1         2.0           Yokohama (Japan)         .241         40         145         16         35         10         0         8         22         0         1         1         13.0           Yokohama (Japan)         .218         108         386         31         84         16         3         10         45         2         5         2         51.1           Yokohama (Japan)         .216         23         51         5         11         1         0         1         3         0         0         2         3.0           Yokohama (Japan)         .300         114         410         58         123         24         2         22         77         0         2         2         47.6           Yokohama (Japan)         .322         133         469         89         151         28         1         24         93         0         2         2         68.0           Yokohama (Japan)         .284         139         503         85         143         31	Yokohama (Japan)         .143         3         7         1         1         0         0         1         1         0         0         1         1         0         0         1         1         0         0         1         20         1         1         20         1           Yokohama (Japan)         .241         40         145         16         35         10         0         8         22         0         1         1         130         51           Yokohama (Japan)         .216         23         51         5         11         1         0         1         3         0         0         2         30         13           Yokohama (Japan)         .300         114         410         58         123         24         2         22         77         0         2         2         476         100           Yokohama (Japan)         .322         133         469         89         151         28         1         24         93         0         2         2         680         98           Yokohama (Japan)         .322         133         469         89         151         28         4	Yokohama (Japan)         .143         3         7         1         1         0         0         1         1         0         0         1         2-0         1         0         0         1         1         0         0         1         2-0         1         0         0         1         1         0         0         1         2-0         1         0         0         1         1         0         0         1         1         0         0         1         1         0         5         1         1         0         0         1         1         0         5         1         1         0         0         1         1         0         5         1         1         0         0         2         2         5         1         1         0         1         3         0         0         2         3         0         13         0         0         2         3         0         13         0         0         2         3         0         13         0         0         2         2         2         4         10         0         2         2         4         10 <th< td=""><td>Yokohama (Japan)         .143         3         7         1         1         0         0         1         1         0         0         1         1         0         0         1         2.0         1         0         0           Yokohama (Japan)         .241         40         145         16         35         10         0         8         22         0         1         1         13.0         51         1         1           Yokohama (Japan)         .218         108         386         31         84         16         3         10         45         2         5         2         51.1         102         1         2           Yokohama (Japan)         .216         23         51         5         11         1         0         1         3         0         0         2         30.0         13         0         0           Yokohama (Japan)         .300         114         410         58         123         24         2         22         77         0         2         2         680         98         0         0           Yokohama (Japan)         .322         133         469         89</td><td>Yokohama (Japan)         .143         3         7         1         1         0         0         1         1         0         0         1         1         0         0         1         1         0         0         1         1         0         0         1         1         0         0         1         1         0         0         1         1         0         0         1         1         0         0         1         1         0         0         0         0         1         1         1         1         0         0         0         1         1         1         1         0         0         0         2         2         5         1         1         1         4         4         0         0         2         2         5         1         1         1         0         0         2         2         5         1         1         0         0         0         2         3         0         0         2         2         5         1         1         0         0         0         2         2         5         1         1         0         0         2</td><td>Yokohama (Japan)         .143         3         7         1         1         0         0         1         1         0         0         1         1         0         0         1         2         0         1         0         0         0         0         .0         0         .0         0         .0         0         .0         0         .0         .0         0         .0         0         .0         0         .0         .0         0         .0         &lt;</td></th<>	Yokohama (Japan)         .143         3         7         1         1         0         0         1         1         0         0         1         1         0         0         1         2.0         1         0         0           Yokohama (Japan)         .241         40         145         16         35         10         0         8         22         0         1         1         13.0         51         1         1           Yokohama (Japan)         .218         108         386         31         84         16         3         10         45         2         5         2         51.1         102         1         2           Yokohama (Japan)         .216         23         51         5         11         1         0         1         3         0         0         2         30.0         13         0         0           Yokohama (Japan)         .300         114         410         58         123         24         2         22         77         0         2         2         680         98         0         0           Yokohama (Japan)         .322         133         469         89	Yokohama (Japan)         .143         3         7         1         1         0         0         1         1         0         0         1         1         0         0         1         1         0         0         1         1         0         0         1         1         0         0         1         1         0         0         1         1         0         0         1         1         0         0         1         1         0         0         0         0         1         1         1         1         0         0         0         1         1         1         1         0         0         0         2         2         5         1         1         1         4         4         0         0         2         2         5         1         1         1         0         0         2         2         5         1         1         0         0         0         2         3         0         0         2         2         5         1         1         0         0         0         2         2         5         1         1         0         0         2	Yokohama (Japan)         .143         3         7         1         1         0         0         1         1         0         0         1         1         0         0         1         2         0         1         0         0         0         0         .0         0         .0         0         .0         0         .0         0         .0         .0         0         .0         0         .0         0         .0         .0         0         .0         <

<sup>1:</sup> Signed by the Tampa Bay Rays as a free agent, December 16, 2019...signed by Tateki Uchibori.

#### **CAREER FIELDING**

YEAR	POSITION	PCT	G	PO	A	E	TC	DP
2020	Left Field	1.000	16	15	0	0	15	0
	Third Base	.846	14	6	16	4	26	3

#### **WORLD BASEBALL CLASSIC BATTING**

YEAR	CLUB	AVG	G	AB	R	Н	2B	3B	HR	RBI	SH	SF	НВ	BB-I	SO	SB	CS	GDP	OBP	SLG
2017	Japan	.320	7	25	5	8	0	0	3	8	0	0	0	5-1	6	0	0	0	.433	.680

#### POSTSEASON BATTING

YEAR	SERIES	CLUB	AVG	G	AB	R	Н	2B	3B	HR	RBI	SH	SF	НВ	BB-I	SO	SB	CS	GDP	OBP	SLG
2020	ALWC	TB vs. TOR	.000	1	2	0	0	0	0	0	0	0	0	0	0-0	1	0	0	0	.000	.000
	ALDS	TB vs. NYY	.000	2	6	0	0	0	0	0	0	0	0	0	0-0	1	0	0	0	.000	.000
	ALCS	TB vs. HOU	.400	2	5	0	2	0	0	0	0	0	0	0	0-0	0	0	0	1	.400	.400
	WS	TB vs. LAD	.000	3	3	0	0	0	0	0	0	0	0	0	0-0	1	0	0	0	.000	.000
Postse	ostseason Totals		.125	8	16	0			0	0	0	0			0-0	3		0		.125	.125

			2020				CA	REER		
	AVG	AB	Н	HR	RBI	AVG	AB	Н	HR	RBI
vs. Left	.243	37	9	2	4	.243	37	9	2	4
vs. Right	.183	120	22	6	20	.183	120	22	6	20

# MICHAFI WACHA

Michael Joseph Wacha (WAHK-ah)

THROWS RIGHT

**HEIGHT 6'6"** 

**WEIGHT 230** 

OPENING DAY AGE 29

BATS RIGHT

MAJOR LEAGUE SERVICE 7 years, 62 days

BORN 7/1/91 in Iowa City, IA

RESIDES Jupiter, FL

CONTRACT STATUS First year of a one-year contract through 2021

SIGNING SCOUT Ralph Garr (Cardinals)

ACQUIRED Signed as a free agent, 12/18/20

#### X-RAY REPORT

- Michael comes from an athletic family...
  his brother, Lucas, was a linebacker for the
  University of Wyoming and signed with the
  Dallas Cowboys as a non-drafted free agent in
  2017...he was later drafted by the former XFL's
  Tampa Bay Vipers in 2019...Michael's sister,
  Brette, played on the women's hoops team for
  Southern Arkansas and his uncle, Dusty Rogers,
  played in the Reds organization from 1984-88.
- He was discovered by Texas A&M coach Rob Childress at an American Legion game...his father was the coach and his sister was the bat girl.
- Michael's parents are huge Green Bay Packers fans and named Brette for Brett Favre.
- Following Michael's postseason success in 2013, "Wacha, Wacha" became a commonly heard catchphrase around St. Louis, in reference to Muppets character Fozzie Bear...a local deli (called Fozzie's) named a milkshake after him.
- He worked as a culinary assistant for his grandmother in Elma, Iowa, and primarily focused on not burning anything.

#### 2020 SEASON

- Limited to 8 apps (7 starts) with the Mets due to a stint on the injured list (right shoulder strain).
- Recorded a career-high 9.79 SO/9 IP ratio...
   according to FanGraphs, his swing-and-miss rate
   of 11.3 pct. was his highest since 2013 (11.4) and
   he generated swings on a career-high 34.3 pct. of
   pitches outside the strike zone.
- 64.9 pct. (24 of 37) of his strikeouts came on the changeup...29.2 pct. of his pitches were changeups, the highest rate of his career.

 On Sep 23 vs. TB, went a season-high 6 IP in his final start of the season...yielded a go-ahead,
 2-run homer to Randy Arozarena with 1 out in the 6th inning and the Rays went on to win the game, 8-5, clinching the third AL East title in franchise history, following 2010 and 2008.

This is a proven guy and he's not that far

removed from being really good. ... I'm thrilled. I think he's going to be a huge piece for us.

PITCHING COACH KYLE SNYDER, AFTER RAYS SIGNED WACHA | MLB.com |

....

#### CARFER HIGHLIGHTS

- Is 4-2 with a 3.34 ERA (35-IP, 13-ER) in six career postseason starts, five of which came as a rookie in 2013 when the Cardinals won the NL pennant.
- In 2019, made 29 apps (24 starts) in his seventh major league season, all with the Cardinals.
- Had a 5.54 ERA (76.1-IP, 47-ER) in 16 apps (14 starts) before the All-Star break but a 3.58 ERA (50.1-IP, 20-ER) in 13 apps (10 starts) in the second half.
- Was on the 10-day IL from April 19-28 with left knee tendinitis.
- Yielded a career-high 26 HR in 126.2 IP...his 1.85 HR/9 IP ratio was more than double his career rate entering the season (0.86).
- Signed a contract with the Mets on Dec 13.
- In 2018, suffered a left oblique strain on June
   20 and missed the rest of the season...exited his





third rehab start after 2.1 IP due to fatigue and was scratched from a potential fourth rehab start due to renewed oblique discomfort.

- At the time of his injury, was tied for 2nd in the NL with 8 wins and ranked 10th with a 3.20 ERA.
- Took the loss in his season debut but won eight consecutive decisions spanning 12 starts from April 7-June 9, the longest streak of his career.
- On June 3 vs. PIT, lost a no-hitter when pinchhitter Colin Moran singled to lead off the 9th inning on his 111th and final pitch...marked the second time in his career he took a no-hitter into the 9th, following Sep 24, 2013 vs. WAS.
- In 2017, made a career-high-tying 30 starts and recorded a career-high 158 SO...his 0.92 HR/9 IP ratio was the 3rd-lowest in the NL.
- Went 4-1 with a 1.93 ERA (32.2-IP. 7-ER) in 5 starts in July...ranked among NL leaders in wins (tied for 1st), WHIP (0.83, 2nd) and ERA (6th).
- On July 1 vs. WAS, pitched six scoreless innings and recorded the win on his 26th birthday... was the 21st time a Cardinals starter won on his birthday and the seventh to do so in a scoreless outing...reached 500 career strikeouts in his 106th game, tying Steve Carlton as the 2ndfastest Cardinals pitcher to reach the milestone behind Lance Lynn (101 career games).

- Pitched a 9-inning shutout on July 18 at NYM, the first of his career.
- In 2016, went 7-7 in 27 apps (24 starts), finishing the season on a 5-game winning streak on the heels of a career-high seven consecutive losing decisions...was on the injured list from Aug 9-Sep 13 with right shoulder inflammation.
- Made 4 apps (1 start) after being reinstated and pitched to a 17.55 ERA (6.2-IP, 13-ER)...this stretch increased his season ERA from 4.45 to 5.09.
- In 2015, ranked 5th in the NL with a career-high 17 wins and 3rd with a .708 winning pct.
- Went 7-0 with a 1.87 ERA (57.2-IP. 12-ER) in his first 9 starts, and the Cardinals went 9-0 in them.
- Tied for 2nd in the NL with 10 road wins was the first Cardinals starter to start the season 6-0 on the road since Chris Carpenter (12-0) and Matt Morris (8-0) both did so in 2005.
- His 5.96 R/9 IP of run support led the NL...went 16-0 when receiving 3 runs (or more) of support.
- ALL-STAR GAME: Selected to the All-Star Game by Giants Manager Bruce Bochy, but did not pitch...marked his first career selection.
- POSTSEASON: Started Game 3 of the NLDS against the Cubs and suffered the loss...yielded 3 HR, matching his total from his first six postseason apps (5 starts) combined...allowed solo shots to Kyle Schwarber and Starlin Castro and a 2-run homer to Kris Bryant, his last batter faced.
- In 2014, made the Cardinals Opening Day roster for the first time and started their second game of the season...limited to 19 starts with a stint on the 60-day IL for a right shoulder stress reaction.
- On April 23 at NYM, recorded a career-high 10 SO but issued a then-career-high 5 BB...his first 9 outs came via strikeout...was the fourth time since Baseball Reference data is available (1901) a pitcher reached double-digit strikeouts in an outing of 4 IP (or fewer).
- POSTSEASON: Surrendered the series-ending 3-run homer to Travis Ishikawa in the 9th inning of Game 5 of the NLCS at SF...marked his first game action since Sep 26 at ARI, and the first time he pitched in relief in the postseason.
- Was on the postseason roster for the NLDS against the Dodgers but did not pitch.
- In 2013, reached the majors in his second professional season, making 15 apps (9 starts) for the Cardinals...was the fastest in club history to debut after being drafted since Cris Carpenter was selected in 1987 and debuted in May 1988.
- Was on the active roster from May 30-June 13. Aug 10-29 and Sep 3 through season's end.



- On May 30 vs. KC, made his major league debut and yielded 1 run in 7 IP but did not factor in the decision...was in line for the win until the Cardinals bullpen allowed 3 runs in the 9th inning of a 4-2 loss...the game included 5 hours, 32 minutes of rain delays and ended at 3:14 a.m.
- On June 11 at NYM, recorded his first career win in his third start, yielding 2 runs in 6 IP.
- On Sep 24 vs. WAS, in his final start of the regular season, allowed an infield single to Ryan Zimmerman to lose a no-hitter after 8.2 IP.
- Made 15 starts for Triple-A Memphis and was named to the Pacific Coast League midseason All-Star Team...threw 22 pitches and retired all 5 BF in relief, claiming the PCL's Top Star Award.
- Named to the Cardinals Organizational All-Star Team by MLB.com.
- POSTSEASON: Went 4-1 with a 2.64 ERA (30.2-IP, 9-ER) and 33 SO in 5 starts as the Cardinals won the NL pennant...his only loss came in Game 6 of the World Series against the Red Sox.
- Became the third rookie pitcher with 4 wins (or more) in a single postseason, joining ANA Francisco Rodríguez (5) in 2002 and FLA Liván Hernández (4) in 1997.
- His 33 SO remain a rookie record for a single postseason...his 30.2 IP were the most by a rookie since LAD Fernando Valenzuela (40.2) in 1981.
- Made his postseason debut in Game 4 of the NLDS at PIT and did not allow a hit until Pedro Álvarez homered with 1 out in the 8th inning.
- Remains one of four rookies to win Most Valuable Player of a League Championship Series, along with TB Randy Arozarena in 2020, FLA Liván Hernández in 1997 and BAL Mike Boddicker in 1983...made two starts opposite LAD Clayton Kershaw in the NLCS and combined for 13.2 scoreless innings.
- His scoreless streak ended at 18.2 IP in the World Series...it remains the longest postseason scoreless streak by a rookie in major league history.

#### ROOKIES NAMED LCS MVP, MLB HISTORY

Mike Boddicker, BAL Liván Hernández, FLA **Michael Wacha, STL** Randy Arozarena, TB 1983 ALCS vs. CWS 1997 NLCS vs. ATL **2013 NLCS vs. LAD** 2020 ALCS vs. HOU

 In 2012, began his career with the GCL Cardinals and ascended to Double-A Springfield by season's end, helping them win the Texas League championship...promoted to Class-A Palm Beach on July 30 and to Springfield on Aug 19.

- Went 0-0 with a 0.86 ERA (21-IP, 2-ER) and 40 SO in 11 apps (2 starts) between the three levels.
- Ranked by Baseball America as the No. 76 overall prospect in the minors following the season...
   was the No. 6 prospect in the Cardinals system...
   the publication also tabbed him as having the Best Changeup in the organization.

#### AMATEUR CAREER

- Selected in the first round (19th overall) of the 2012 Amateur Draft out of Texas A&M University with one of two compensatory picks the Cardinals received from losing Albert Pujols as a free agent to the Angels.
- Over three seasons at Texas A&M, went 27-7 with a 2.40 ERA (348.2-IP, 93-ER), including a win in his sophomore season at No. 6 Florida State in the Tallahassee Super Regional to send the Aggies to the College World Series.
- Ranked by Baseball America as the No. 8 overall player in the draft...the publication also tabbed him as having the Best Changeup in the draft.
- Was a two-time All-State selection at Pleasant Grove (Texas) High School.

#### **CAREER HIGHS** COMPLETE GAMES (1), **RUNS ALLOWED** SHUTOUTS (1) 9, 6/15/18 vs. CHC 7/18/17 at NYM - 3-hit SHO HITS ALLOWED LONGEST RELIEF OUTING 12.9/19/13 at COL 4.2, 7/27/19 vs. HOU WIN STREAK STRIKEOUTS 8G. 4/7/18 - 6/9/18 10. 2x-last 6/9/15 at COL LOSS STREAK WALKS 7G, 4/28/16 - 6/17/16 8. 4/6/19 vs. SD HR ALLOWED

3, 4x-last 5/29/19 at PHI



#### **CAREER PITCHING**

YEAR	CLUB	W	L	ERA	G	GS	CG	SHO	SV	IP	Н	R	ER	HR	НВ	BB-I	SO	WP	BK
2012	GCL Cardinals	0	0	1.80	3	2	0	0	0	5.0	4	1	1	1	0	0-0	7	0	0
	Palm Beach	0	0	0.00	4	0	0	0	0	8.0	1	0	0	0	0	1-0	16	1	0
	Springfield	0	0	1.13	4	0	0	0	0	8.0	3	1	1	0	0	3-0	17	1	0
2013	Memphis	5	3	2.65	15	15	0	0	0	85.0	65	26	25	9	0	19-0	73	5	0
	St. Louis	4	1	2.78	15	9	0	0	0	64.2	52	20	20	5	0	19-0	65	3	0
2014	St. Louis	5	6	3.20	19	19	0	0	0	107.0	95	41	38	6	5	33-0	94	2	0
	Springfield	0	0	0.00	1	1	0	0	0	2.0	1	0	0	0	0	1-0	1	0	0
2015	St. Louis	17	7	3.38	30	30	0	0	0	181.1	162	74	68	19	6	58-4	153	4	1
2016	St. Louis	7	7	5.09	27	24	0	0	0	138.0	159	86	78	15	1	45-6	114	6	0
2017	St. Louis	12	9	4.13	30	30	1	1	0	165.2	170	82	76	17	3	55-3	158	5	0
2018	St. Louis	8	2	3.20	15	15	0	0	0	84.1	68	36	30	9	2	36-0	71	2	1
	Palm Beach	0	0	6.23	2	2	0	0	0	4.1	2	3	3	0	0	2-0	5	0	0
	Springfield	0	1	11.57	1	1	0	0	0	2.1	6	5	3	1	0	1-0	3	0	0
2019	St. Louis	6	7	4.76	29	24	0	0	0	126.2	143	71	67	26	3	55-4	104	2	0
2020	New York-NL	1	4	6.62	8	7	0	0	0	34.0	46	26	25	9	2	7-0	37	2	0
Minor	League Totals	5	4	2.59	30	21	0	0	0	114.2	82	36	33	11	0	27-0	122	7	0
Major	League Totals	60	43	4.01	173	158	1	1	0	901.2	895	436	402	106	22	308-17	796	26	2

1: Selected by the St. Louis Cardinals in the first round (19th overall) of the 2012 Amateur Draft...signed by Ralph Garr. 2: Signed by the New York Mets as a free agent, December 13, 2019. 3: Signed by the Tampa Bay Rays as a free agent, December 18, 2020.

#### **CAREER FIELDING**

YEAR	POSITION	PCT	G	PO	A	E	TC	DP
2013	Pitcher	.900	15	3	6	1	10	0
2014	Pitcher	1.000	19	12	13	0	25	1
2015	Pitcher	.940	30	18	29	3	50	0
2016	Pitcher	.977	27	21	22	1	44	2
2017	Pitcher	1.000	30	13	20	0	33	2
2018	Pitcher	.909	15	2	8	1	11	0
2019	Pitcher	.958	29	11	12	1	24	2
2020	Pitcher	1.000	8	2	3	0	5	0
Totals		.965	173	82	113	7	202	

#### ALL-STAR GAME PITCHING

YEAR	CLUB	w	L	EKA	G	GS	CG	SHO	SV	IP	н	K	EK	HK	HR	RR-I	50	WP	BK
2015	NL, Cincinnati									Did Not	Pitch								

#### **POSTSEASON PITCHING**

YEAR	SERIES	CLUB	W	L	ERA	G	GS	CG	SHO	SV	IP	Н	R	ER	HR	НВ	BB-I	SO	WP	BK
2013	NLDS	STL vs. PIT	1	0	1.23	1	1	0	0	0	7.1	1	1	1	1	0	2-0	9	0	0
	NLCS	STL vs. LAD	2	0	0.00	2	2	0	0	0	13.2	7	0	0	0	0	2-1	13	0	0
	WS	STL vs. BOS	1	1	7.45	2	2	0	0	0	9.2	8	8	8	2	1	8-2	11	0	0
2014	NLCS	STL vs. SF	0	1	81.00	1	0	0	0	0	0.1	2	3	3	1	0	1-0	0	0	0
2015	NLDS	STL vs. CHC	0	1	8.31	1	1	0	0	0	4.1	6	4	4	3	0	3-1	5	0	0
Postse	ason Tota	als	4	3	4.08					0	35.1	24	16	16	7	1	16-4	38		

#### **CAREER BATTING**

YEAR	CLUB	AVG	AB	R	Н	2B	3B	HR	RBI	SH	SF	HB	BB-I	SO	SB	CS	GDP	OBP	SLG
2013	St. Louis	.143	21	0	3	0	0	0	3	1	0	0	0-0	10	0	0	0	.143	.143
2014	St. Louis	.034	29	1	1	0	0	0	2	3	0	0	0-0	18	0	0	0	.034	.034
2015	St. Louis	.154	52	5	8	1	0	0	4	6	0	0	4-0	20	1	0	0	.214	.173
2016	St. Louis	.026	39	1	1	0	0	0	0	3	0	0	3-0	22	0	0	1	.095	.026
2017	St. Louis	.043	46	3	2	0	0	0	3	7	1	0	1-0	22	0	0	2	.063	.043
2018	St. Louis	.080	25	3	2	0	0	0	1	6	0	0	1-0	9	0	0	0	.115	.080
2019	St. Louis	.167	36	3	6	1	0	0	3	3	0	0	0-0	21	0	0	0	.167	.194
Major	League Totals	.093	248	16	23	2	0	0	16	29	1	0	9-0	122	1	0		.124	.101

		20	20			CAR	ER	
	AVG	AB	Н	HR	AVG	AB	Н	HR
vs. Left	.275	69	19	3	.237	1552	368	34
vs. Right	.346	78	27	6	.275	1913	527	72



WILL VRAGOVIC / TAMPA BAY RAYS



# TAYLOR WALLS

#### **Davis Taylor Walls**

HEIGHT 5'10" **BATS SWITCH** THROWS RIGHT **WEIGHT 190** OPENING DAY AGE 24 MAJOR LEAGUE SERVICE None

BORN 7/10/96 in Americus, GA RESIDES Cordele, GA

**CONTRACT STATUS Signed through 2021** 

SIGNING SCOUT Brett Foley (Rays)

ACQUIRED Selected in the third round of the 2017 Amateur Draft

#### X-RAY REPORT

- He and his wife, Hallie, are expecting their first child, a daughter, in May...the two met at Florida State...Hallie first saw Taylor while attending a FSU baseball game with her mom.
- Taylor grew up getting into just about any sport or activity he could find...his favorites include skateboarding, dirtbiking and hunting.
- His Crisp County (Ga.) High School team routinely won by such a large margin against other teams in the region that their coaches had to stop by convenience stores prior to games to load up on candy in hopes of occupying players in the dugout...Taylor remembers his high school defeating Austin Meadows' team in tournament play.
- Although he goes by Taylor, Davis is a family name...several generations of men in his family have shared the name before him.
- His hometown of Cordele is known as the watermelon capital of the world...converted school buses hauling thousands of watermelons were a common sight in the summertime.

#### **2020 SEASON**

- Was part of the Rays 60-man player pool and spent the summer at the alternate training site in Port Charlotte.
- Ranked by Baseball America as the No. 15 prospect in the Rays system following the season... the publication also tabbed him as the Best Defensive Infielder in the organization for a second consecutive year...earned the nod for Best Infield Arm for the first time.

#### **CAREER HIGHLIGHTS**

 In 2019, named Defensive Player of the Year by the Rays Baseball Operations department for a

second straight year ... recorded a .972 fielding pct. between Class-A Charlotte and Double-A Montgomery, earning a June 25 promotion.

Walls is as good of a defensive shortstop as you'll see in the minor leagues, and he's a switchhitter with strong offensive components. He's shown a lot of growth over the past 12 months and will have scouts buzzing when they see him this spring.

> ANALYST JIM BOWDEN The Athletic

- Hit a combined .270/.343/.452 (99-for-367) with 10 HR, 46 RBI and 28 SB between the two levels.
- Missed nearly a month toward the start of the season with a left quad strain.
- Named to the Florida State League midseason All-Star Team.
- Ranked among Rays minor leaguers in extrabase hits (40, tied for 8th) and stolen bases (4th).
- Ranked by Baseball America as the No. 19 prospect in the Rays system following the season... the publication also tabbed him as having the Best Strike-Zone Judgment in the FSL in its Best Tools survey.
- In 2018, named to the Midwest League midseason All-Star Team...ranked 2nd in the MWL with 87 runs and 3rd with 142 hits
- Ranked by Baseball America as the No. 21 prospect in the Rays system following the season...the



publication also tabbed him as the Best Defensive Shortstop in the MWL in its Best Tools survey.

#### AMATEUR CAREER

- Selected out of Florida State University, where he was captain of the 2017 team that advanced to the College World Series.
- Between the Regionals, Super Regionals and College World Series, set a FSU record by

- reaching base safely in 14 consecutive plate appearances.
- Became the highest-drafted FSU shortstop since Stephen Drew went No. 15 overall in 2004.
- Named first team All-American by Baseball America following his sophomore season.

#### **CAREER BATTING**

YEAR	CLUB	AVG	G	AB	R	Н	2B	3B	HR	RBI	SH	SF	НВ	BB-I	SO	SB	CS	GDP	OBP	SLG
2017	Hudson Valley	.213	46	164	22	35	9	0	1	21	0	3	1	29-0	53	5	4	3	.330	.287
2018	Bowling Green	.304	120	467	87	142	28	6	6	57	0	3	4	66-1	80	31	12	6	.393	.428
2019	Charlotte	.269	41	156	22	42	7	2	4	26	0	5	0	19-0	28	13	6	2	.339	.417
	Montgomery	.270	55	211	42	57	16	5	6	20	0	5	1	26-1	51	15	9	4	.346	.479
2020										Dio	d Not	Play								
Minor	League Totals	.277	262	998	173	276	60	13	17	124	0	16		140-2	212	64	31	15	.364	.414

Minor League Totals .277 262 998 173 276 60 13 17 124 0 16 1: Selected by the Tampa Bay Rays in the third round of the 2017 Amateur Draft...signed by Brett Foley.





# JOEY WENDLE

#### **Joseph Patrick Wendle**

	BATS LEFT	THROWS RIGHT	HEIGHT 6-1-	WEIGHT 205
OPE	NING DAY AGE 30		MAJOR LEAGUE SERVICE	3 years, 88 days

BORN 4/26/90 in Wilmington, DE RESIDES Kennett Square, PA

CONTRACT STATUS Signed through 2021 SIGNING SCOUT Brent Urcheck (Indians)
ACQUIRED From the Oakland Athletics in exchange for a player to be named (C Jonah

Heim), 12/11/17

#### X-RAY REPORT

- Joey's college coach, Jad Prachniak, traveled to watch his former player in the World Series last year, along with a few other former West Chester (Pa.) Golden Rams...one shouted at Joey during pregame infield work while he took grounders at third base...Joey responded by throwing a ball an estimated 150 feet up and over the protective netting to land directly in Jad's hands on the concourse...inside the clubhouse. Joey texted. "How about that accuracy?"
- Joey and his wife, Lindsey, have two sons: Jack (2) and Luke (1).
- When an MLB Network graphic mistakenly listed Joey's last name as "Mendle," he embraced it by making it his Players' Weekend nickname.
- He is one of the leaders among Rays players with the weekly baseball chapel...he frequently leads the players' weekly bible study and serves as the team contact for visiting chaplains.
- Joey is involved with Fellowship of Christian Athletes and has had opportunities to speak with younger athletes...he has visited schools on several occasions to speak directly with young FCA participants and has been involved with FCA in some capacity since high school.
- He was honored by the Philadelphia Sports
  Writers Association (PSWA) with its Native Son
  Award in 2019...other winners of the award
  include Mike Piazza, the NBA's Kyle Lowry and
  U.S. women's soccer standout Carli Lloyd.
- Joey received his bachelor's degree in prephysical therapy at West Chester and was named first team CoSIDA Academic All-American in 2012...prior to being drafted by the Indians, he planned to attend school for physical therapy and had gone as far as applying to a

- handful of programs...it's still a goal he'd like to pursue after baseball.
- Growing up in eastern Pennsylvania, he supported the Phillies and his favorite players were Scott Rolen and Chase Utley.

#### 2020 SEASON

- Min. 150 AB, his .286 avg. was a team high...
   ended the season on an 8-game hitting streak.
- Appeared in 50 games and made 45 starts (18-2B, 18-3B, 9-SS)...made 5 errors, including four at third base from July 27-Aug 14.
- Made his fourth Opening Day roster and his third consecutive active roster.
- On July 27 vs. ATL, his first homer was the second of back-to-back with Hunter Renfroe.
- Hit safely in 10 consecutive games from Aug 18-30, one shy of matching a career long...hit .325 (13-for-40) with 5 2B over that stretch.
- On Aug 29 at MIA, hit a 2-run, bases-loaded double off James Hoyt in the 8th inning... the next day, hit a leadoff homer off Sandy Alcantara, the third of his career.
- On Sep 23 at NYM, gave the Rays a lead with a 2nd-inning homer off Michael Wacha...the Rays won, 8-5, to clinch the AL East title.
- On Sep 25 vs. PHI, made a running catch near the right field foul line to save a run in the top of the 8th inning, then delivered a go-ahead, 2-run single with the bases loaded and 2 outs in the bottom half of the frame.
- POSTSEASON: Hit .190 (11-for-58) with 2 2B and 5 RBI in 20 games and 17 starts, all at third base.
- In Game 5 of the ALDS vs. NYY, caught Gio
   Urshela's 109.6 liner to third for the final out of



- a 2-1 win, helping the Rays advance to the ALCS for the second time in franchise history.
- In Game 2 of the World Series at LAD, totaled 3 RBI on a 2-run double in the 4th inning and a sacrifice fly in the 6th...became the first third baseman with 3 RBI (or more) in a World Series game without the benefit of a homer since NYY Alex Rodriguez (RBI double, 2-run double) in Game 5 of the 2009 World Series at PHI.

66

Wendle has looked like Brooks Robinson or Graig Nettles over there in the World Series


> ASTROS MANAGER DUSTY BAKER, DURING THE 2020 ALCS | USA Today |

#### CAREER HIGHLIGHTS

- Hasn't made an error at second base since Sep 22, 2018 at TOR, with 219 chances since then.
- In 2019, limited to 75 games due to three stints on the injured list...sidelined from April 1-20 due to a left hamstring strain, from April 26-June 13 with a right wrist fracture and from July 29-Aug 24 with right wrist inflammation.
- Made 34 starts at second base, 22 starts at third base and 8 starts at shortstop.
- Hit .268 (26-for-97) with 3 HR and 9 RBI after returning from his third stint on the injured list.
- Made his first career Opening Day start, batting sixth and playing second base...was hit by pitch in the 2nd and 7th innings, the first in club history with two on Opening Day.
- Placed on the 10-day IL on April 1 with a left hamstring strain...the injury was sustained on defense on a slide into second base...reinstated on April 21, but played in only 4 games before his second injury sidelined him for 43 games.
- On Aug 27 at HOU, homered in the 7th inning for the Rays only run in a 15-1 loss...was his first homer since Aug 19, 2018 at BOS, snapping a career-long homerless drought at 280 AB.
- POSTSEASON: Entered the AL Wild Card Game at OAK in the 7th inning as a pinch-runner and remained in the game at third base...appeared in 4 games and made 3 starts, all at third base, in the ALDS...in Game 4 vs. HOU, hit a RBI double off Justin Verlander in the 1st inning.
- In 2018, finished 4th in the AL Rookie of the Year balloting behind LAA Shohei Ohtani, NYY Miguel Andújar and NYY Gleyber Torres.

- Voted as the club's Outstanding Rookie by the Tampa Bay Chapter of the BBWAA.
- In his first season in the Rays organization, led AL rookies with 4.3 Wins Above Replacement, according to Baseball Reference.
- From July 1 through the end of the season, his .335 avg. (87-for-260) ranked 2nd in the AL behind BOS Mookie Betts (.350).
- Hit .300, 8th in the AL and 1st among major league rookies...broke Rocco Baldelli's clubrookie-record .289 avg. in 2003.
- Ranked among AL rookie leaders in hits (146, 2nd), doubles (33, 2nd), triples (6, 1st), on-base pct. (.354, 2nd) and stolen bases (16, 2nd).
- Only six other rookies in AL history could match his combination of a .300 avg., 33 2B and 16 SB while qualifying for the batting title: SEA Ichiro Suzuki in 2001, BOS Nomar Garciaparra in 1997, CLE/CWS Minnie Minoso in 1951, DET Barney McCosky in 1939, DET Roy Johnson in 1929 and CLE Shoeless Joe Jackson in 1911...was one of four rookies in major league history to reach those marks while playing most of his games at middle infield, joining Garciaparra, the Kansas City Packers' Duke Kenworthy in 1914 and the Syracuse Stars' Cupid Childs in 1890.
- Played five different defensive positions and started at four, the first rookie to start at four different positions, hit .300 and qualify for the batting title since STL Albert Pujols in 2001.
- Made 85 starts at second base, 17 starts at third base, 13 starts in left field and 7 starts at shortstop...at second base, committed only 4 errors in 375 chances for a .989 fielding pct., 2nd among AL second basemen (min. 100 games).
- Was the Rays recipient of the MLB Alumni Association's Heart and Hustle Award...the award honors active players who demonstrate a passion for the game of baseball and best embody the values, spirit and tradition of the game...it is also the only award in MLB that is voted on by former players.
- Made his first Opening Day active roster after batting .327/.386/.558 (17-for-52) with 3 2B, 3 3B, 1 HR and 6 RBI in 19 games during spring training...won the Al Lopez Award, presented to the club's most outstanding rookie in spring training.
- His 24 hits through the end of April tied for 3rd for a rookie in club history, behind Rocco Baldelli (40) in 2003 and Delmon Young (26) in 2007.
- On April 9 at CWS, hit his first homer as a Ray, coming in the 5th inning off Miguel González.





WILL VRAGOVIC / TAMPA BAY RAYS

- On May 29 at OAK, homered off his former team, the middle of back-to-back-to-back homers with C.J. Cron and Wilson Ramos in the 3rd inning.
- In 2017, appeared in 8 games with the Athletics following the conclusion of the Triple-A season... hit .308 (4-for-13) with 1 HR and 5 RBI in the majors, making 3 starts at second base.
- On Sep 17 at PHI, hit a grand slam off Edubray Ramos, turning a 3-2 deficit into a 6-3 lead.
- Was on the major league injured list to begin the season with right shoulder soreness.
- Designated for assignment by the Athletics on Dec 7 and traded to the Rays four days later.
- Made his major league debut with the Athletics in 2016 after spending nearly the entire season with Double-A Nashville...called up on Aug 31, and from that point forward appeared in 28 of the Athletics 30 games, including 24 starts.
- Made his major league debut on Aug 31 at HOU, going 0-for-4 in a start at second base.
- Recorded his first career hit on Sep 2 vs. BOS, a pinch-hit single in the 8th inning off Joe Kelly... tagged Yu Darvish for a leadoff home run on Sep 17 at TEX, his first career homer.
- For Nashville, ranked among Pacific Coast League leaders in runs (81, 7th), triples (9, tied for 5th) and extra-base hits (52, tied for 6th).
- Named to the Athletics Organizational All-Star Team by MLB.com.

- Appeared in 34 games for the Yaquis de Obregon in the Mexican Winter League, batting .307 (42for-137) with 25 RBI and a .511 SLG.
- Ranked by Baseball America as the No. 21 prospect in the Athletics system following the season.
- In 2015, was named to the Pacific Coast League postseason All-Star Team...led the league and ranked 4th among all minor leaguers with 167 hits...tied for 2nd in the league and tied for 7th in the minors with 42 2B...also ranked 3rd in the league with 60 XBH and 255 total bases and 5th with 83B...tied for 7th with 80 runs.
- Hit .341 (76-for-223) after the All-Star break to increase his season avg. from .257 to .289.
- Ranked by Baseball America as the No. 17 prospect in the Athletics system following the season for a third consecutive year.
- Spent the 2014 season with Double-A Akron but was limited to 87 games due to a broken right hamate bone that kept him on the injured list for nearly two months (June 27-Aug 18).
- Traded to the Athletics on Dec 4 in exchange for Brandon Moss.
- Spent the entire 2013 season with Class-A Carolina and named to the Carolina League postseason All-Star Team...ranked 2nd in the league with 53 XBH and a .513 SLG...ranked 4th with 212 total bases and tied for 4th with 16 HR.



- Won the Lou Boudreau Award, given to the top position player in the Indians system.
- Suffered a fractured orbital on April 20 that sidelined him until May 21...was hitting .426 with a .508 OBP at the time of the injury.
- Named to the Indians Organizational All-Star Team by MLB.com.
- Hit .311 (19-for-61) with 12 RBI in 16 games for the Surprise Saguaros in the Arizona Fall League.
- Made his professional debut in 2012 with Short-A Mahoning Valley...named to the New York-Penn League midseason All-Star Team... ranked among NYPL leaders in avg. (.327, 3rd), slugging pct. (.469, 3rd) and total bases (115, 5th).

#### AMATEUR CAREER

- Selected by the Indians in the sixth round of the 2012 Amateur Draft out of West Chester (Pa.) University...ranked among the Top 10 prospects in Division II by Baseball America that year.
- Became the first WCU alum to reach the majors since 14-year veteran John Mabry.
- Graduated as one of only two players in WCU history with 250 hits and 400 total bases...was

a three-time first team All-Conference selection and a three-time first team All-American choice...as a senior, won the Pennsylvania State Athletic Conference triple crown, batting .399 with 12 HR and 59 RBI in 56 games.

#### **CAREER HIGHS**

HITS

4, 3x-last 9/18/18 at TEX
HITTING STREAK

11G, 6/28/18 - 7/11/18

**HOME RUNS**1, 16x-last 9/23/20 at NYM

4. 9/17/17 at PHI

**RUNS**3, 2x-last 9/2/19 vs. BAL

WALKS
3, 4/10/18 at CWS
STRIKEOUTS

3, 4x-last 4/23/19 vs. KC STOLEN BASES 2, 2x-last 7/2/19 vs. BAL

#### HOME RUN HIGHLIGHTS

GRAND SLAMS (1)

9/17/17 at PHI (Edubray Ramos)

LEADOFF (3)

8/30/20 at MIA (Sandy Alcantara); 9/25/19 vs. NYY (Jonathan Loaisiga); 9/17/16 at TEX (Yu Darvish)

#### CAREER BATTING

YEAR	CLUB	AVG	G	AB	R	Н	2B	3B	HR	RBI	SH	SF	НВ	BB-I	SO	SB	CS	GDP	OBP	SLG
2012	Mahoning Valley	.327	61	245	32	80	15	4	4	37	0	2	5	15-1	25	4	1	3	.375	.469
2013	Carolina	.295	107	413	73	122	32	5	16	64	1	6	10	44-1	79	10	2	10	.372	.513
2014	Akron	.253	87	336	46	85	20	5	8	50	0	4	4	26-1	56	4	2	4	.311	.414
	AZL Indians	.455	6	22	8	10	1	1	0	4	0	0	0	4-0	4	1	1	0	.538	.591
2015	Nashville	.289	137	577	80	167	42	8	10	57	5	5	9	22-1	114	12	2	9	.323	.442
2016	Nashville	.279	125	491	81	137	31	9	12	61	1	1	7	26-2	112	14	4	10	.324	.452
	Oakland	.260	28	96	11	25	1	0	1	11	0	2	0	6-0	16	2	0	3	.298	.302
2017	Nashville	.285	118	478	67	136	29	8	8	54	0	1	12	19-1	82	13	4	6	.327	.429
	Oakland	.308	8	13	3	4	1	0	1	5	0	0	0	1-1	3	0	0	0	.357	.615
2018	Tampa Bay	.300	139	487	62	146	33	6	7	61	2	10	9	37-4	96	16	4	11	.354	.435
2019	Tampa Bay	.231	75	238	32	55	13	2	3	19	0	3	8	14-0	47	8	3	4	.293	.340
	Charlotte	.364	3	11	3	4	1	0	1	3	0	0	0	2-0	1	1	0	1	.462	.727
	Durham	.263	5	19	3	5	2	0	0	0	0	0	0	2-0	4	1	0	0	.333	.368
	GCL Rays	.000	1	3	0	0	0	0	0	0	0	0	0	0-0	0	0	0	0	.000	.000
2020	Tampa Bay	.286	50	168	24	48	9	2	4	17	0	1	5	10-1	35	8	2	1	.342	.435
Minor	League Totals	.287	650	2595	393	746	173	40	59	330	7	19	47	160-7	477	60	16	43	.338	.453
Rays T	otals	.279	264	893	118	249	55	10	14	97	2	14	22	61-5	178	32	9	16	.335	.410
Major	League Totals	.277	300	1002	132	278	57	10	16	113	2	16	22	68-6	197	34	9	19	.332	.402

1: Selected by the Cleveland Indians in the sixth round of the 2012 Amateur Draft...signed by Brent Urcheck. 2: Acquired by the Oakland Athletics from Cleveland in exchange for INF/OF Brandon Moss, December 8, 2014. 3: Acquired by the Tampa Bay Rays from Oakland in exchange for a player to be named (C Jonah Heim), December 11, 2017.



#### **CAREER FIELDING**

YEAR	POSITION	PCT	G	PO	Α	E	TC	DP
2016	Second Base	.983	28	45	71	2	118	20
2017	Second Base	1.000	5	6	7	0	13	3
2018	Second Base	.989	101	149	222	4	375	57
	Third Base	1.000	20	13	39	0	52	4
	Left Field	.950	16	18	1	1	20	0
	Shortstop	.935	10	5	24	2	31	7
	Right Field	-	1	0	0	0	0	0
2019	Second Base	1.000	48	59	96	0	155	21
	Third Base	.945	27	17	35	3	55	2
	Shortstop	1.000	10	8	18	0	26	6
	Right Field	-	1	0	0	0	0	0
2020	Third Base	.934	28	17	40	4	61	5
	Second Base	1.000	20	26	36	0	62	7
	Shortstop	.974	10	7	30	1	38	5
Totals	Second Base	.992	202	285	432	6	723	108
	Third Base	.958	75	47	114	7	168	11
	Shortstop	.968	30	20	72	3	95	18
	Left Field	.950	16	18	1	1	20	0
	Right Field		2	0	0	0	0	0

#### **POSTSEASON BATTING**

YEAR	SERIES	CLUB	AVG	G	AB	R	Н	2B	3B	HR	RBI	SH	SF	НВ	BB-I	SO	SB	CS	GDP	OBP	SLG
2019	ALWC	TB vs. OAK	-	1	0	0	0	0	0	0	0	0	0	0	0-0	0	0	0	0	-	
	ALDS	TB vs. HOU	.200	4	10	1	2	1	0	0	1	0	0	0	0-0	5	0	0	1	.200	.300
2020	ALWC	TB vs. TOR	.000	2	2	1	0	0	0	0	0	0	0	0	1-0	1	0	0	0	.333	.000
	ALDS	TB vs. NYY	.353	5	17	4	6	0	0	0	0	0	0	0	1-0	6	1	0	0	.389	.353
	ALCS	TB vs. HOU	.143	7	21	2	3	0	0	0	2	0	0	1	1-0	4	0	0	2	.217	.143
	WS	TB vs. LAD	.111	6	18	1	2	2	0	0	3	0	1	0	0-0	5	0	0	0	.105	.222
Postse	ason Tota	ls	.191	25	68	9	13	3	0	0	6	0	1	1	3-0	21	1	0	3	.233	.235

			2020				C	AREER		
	AVG	AB	Н	HR	RBI	AVG	AB	Н	HR	RBI
vs. Left	.294	34	10	0	3	.253	190	48	0	27
vs. Right	.284	134	38	4	14	.283	812	230	16	86

# RYAN YARBROUGH

Ryan Christian Yarbrough (YAHR-bro)



OPENING DAY AGE 29 MAJOR LEAGUE SERVICE 2 years, 147 days

BORN 12/31/91 in Austin, TX RESIDES Tampa, FL

CONTRACT STATUS Signed through 2021 SIGNING SCOUT Devitt Moore (Mariners)

ACQUIRED From the Seattle Mariners along with OF Mallex Smith and INF Carlos Vargas in exchange for LH Drew Smyly, 1/11/17

#### X-RAY REPORT

- Ryan conducted a 12-day holiday giveaway through his Instagram account (@yarbro48) following the 2020 season...each day, he posted a question with a prize, such as a signed baseball, offered to the top response...the idea came as a result of Ryan looking for ways to engage with fans after not being able to do so last season.
- Ryan and his wife, Nicole, donated a collection of school supplies, hygiene products and uniforms to Campbell Park Elementarry last year... they also partnered with Buddy Brew Coffee in Tampa to deliver coffee and pastries to the St. Joseph's Children's Hospital critical care unit during the initial quarantine.
- With the popular Reading with the Rays program restricted to a virtual setting, Ryan took up the mantle as its top reader in 2020...he recorded himself reading three different children's books and the videos were shared on a variety of digital platforms.
- Ryan's alma mater, Old Dominion, lines its outfield wall with photos of major leaguers that have come through the program...Ryan and Rays bench coach Matt Quatraro were both invited back for a banquet in honor of being added to the wall in January 2019.
- He grew up a Rays fan and kept some 2008 World Series gear in his bedroom of his Lakeland home, which he found after he was acquired in a fourplayer trade from the Mariners...he admired David Price, James Shields and Scott Kazmir as a youngster, and still has a Kazmir jersey he received as a 15-year-old hanging in his closet.
- Ryan and Nicole were married in 2019 at the Omni Hotel and Resort at ChampionsGate...past and present Rays in attendance included Austin

- Meadows, Austin Pruitt, Mallex Smith, Ryne Stanek and Shane McClanahan...former Rays pitcher Jake Faria was a groomsman.
- Nicole won a national championship in lacrosse with Florida Southern in 2016...she began playing when she was eight but happily retired from the sport when her collegiate career ended.
- Ryan and Nicole own a 3-year-old chocolate lab named Cooper.

#### 2020 SEASON

- Totaled 11 apps (9 starts), with his first 8 apps coming from the starting rotation.
- Missed a start while on the 10-day IL for left groin tightness from Aug 29-Sep 6.
- Allowed 2 runs (or fewer) in seven of his 11 apps, including four scoreless outings, but yielded 4 runs (or more) in his other 4 apps.
- Ended the season winless in his last 17 starts, going 0-7 with a 4.72 ERA (89.2-IP, 47-ER) during that stretch, which began in 2019...this tied the longest winless streak for a traditional starter in club history, joining Jason Hammel from April 11, 2006-Aug 28, 2007...his last win as a starter was Aug 11, 2019 at SEA...has received 1 run (or fewer) of support in 10 of 17 starts since then.
- Threw first-pitch strikes to 67.2 pct. of batters faced, and 68.4 pct. of his pitches were strikes, the 4th- and 5th-highest rates in the majors (min. 50 IP)...averaged 15.0 pitches per inning, 6th in the majors and 4th in the AL (min. 50 IP).
- Yielded 2 BB (or fewer) in 10 of 11 apps...his July 30 at ATL start with 3 BB ended a run of 2 BB (or fewer) in 39 straight apps (16 starts).
- Batters had an avg. exit velocity of 82.6 mph, according to StatCast, lowest in the majors.



# LOWEST AVG. EXIT VELOCITY, MLB. 2020 (MIN. 50 IP)

Ryan Yarbrough, TB Max Fried, ATL Kenta Maeda, MIN Pablo López, MIA 82.6 mph 83.4 mph 85.3 mph 85.7 mph

- Made his third straight Opening Day roster, first as a regular member of the starting rotation.
- On Sep 15 vs. WAS, pitched in relief for the first time since Aug 6, 2019 vs. TOR...followed opener John Curtiss and his only run allowed in 5.2 IP was a RBI groundout in the 6th inning...marked his first win since Aug 11, 2019 at SEA.
- POSTSEASON: Went 1-0 with a 3.68 ERA (14.2-IP, 6-ER) in 5 apps (2 starts).
- In Game 4 of the ALDS at NYY, went 5 IP for the longest relief app in Rays postseason history... allowed a 2-run homer to Gleyber Torres.
- In Game 3 of the ALCS at HOU, made his first career postseason start and helped the Rays build a 3-0 series lead...his only runs allowed were a pair of solo homers: to José Altuve in the 1st inning and Michael Brantley on the first pitch of the 6th, his last batter faced.
- Made 3 apps in the World Series, including a Game 4 start...went 3.1 IP and yielded a pair of solo homers (Justin Turner, Corey Seager).

#### **CAREER HIGHLIGHTS**

- In his career, is 23-5 with a 3.63 ERA (183.2-IP, 74-ER) in 48 apps out of the bullpen and 5-11 with a 4.30 ERA (161-IP, 77-ER) in 29 starts.
- Since 2019, has thrown his cutter for 36.5 pct. of his pitches, according to StatCast, 3rd-highest in the majors (min. 2,000 pitches).
- Since 2018, leads the majors with 23 relief wins, ahead of SD Craig Stammen (20)...his 183.2 IP out of the bullpen since then rank 3rd behind OAK Yusmeiro Petit (197.2) and Stammen (185).
- In 2019, made 28 apps (14 starts) over four stints with the Rays: Opening Day-April 24, May 5 (did not pitch), May 23-July 1 and July 14 through season's end...ranked 2nd on the team with 141.2 IP behind Charlie Morton (194.2).
- Became the only pitcher in club history with double-digit wins in his first two seasons in the majors...his 27 wins were the most in franchise history through his first two seasons.
- Yielded 20 BB for a 1.27 BB/9 IP ratio...min. 100 IP, ranked 3rd in the majors behind LAD Hyun-Jin Ryu (1.18) and SEA/ARI Mike Leake (1.23) and 2nd in club history to David Price (1.21) in 2014.

- Recorded a 1.00 WHIP, which was 3rd among AL pitchers with at least 100 IP behind HOU Justin Verlander (0.80) and HOU Gerrit Cole (0.89).
- Min. 100 IP, led the majors in averaging 14.5 pitches per inning, ahead of ATL Mike Soroka (14.6)...his 3.65 pitches/BF was 7th in the majors.
- From the start of his third stint on May 23 through season's end, went 9-5 with a 3.60 ERA (125-IP, 50-ER) in 23 apps (14 starts)...his 1.15 BB/9 IP ratio over that stretch led the AL, while he ranked 3rd with a 0.95 WHIP.
- His last 9 apps came as a starter, while his first 19 outings included 5 starts and 14 relief apps...was 3-5 with a 4.31 ERA (85.2-IP, 41-ER) in 14 starts and 8-1 with a 3.86 ERA (56-IP, 24-ER) in 14 relief apps, primarily following an opener.
- $\, \bullet \,$  His nine road wins tied for 5th in the majors.
- On May 23 at CLE, was recalled from Triple-A
  Durham and went 7.1 IP for the win...started and
  retired 16 of his first 17 BF, including a stretch of
  12 straight following a José Ramírez 2nd-inning
  single...his only runs allowed came on a 2-run
  double by Jordan Luplow in the 6th.
- On June 2 vs. MIN, started and yielded a careerhigh-tying 7 runs in a 9-7 loss...induced 4 GDP, tying the club record and first time since Mark Hendrickson on June 9, 2004 vs. SF.
- On June 8 at BOS (G1), started and went a then-career-high 7.2 IP in a 9-2 win, and his 110 pitches remain a career high...allowed an unearned run in the 2nd inning and a solo homer to Jackie Bradley Jr. in the 8th.
- On June 27 at MIN, went three scoreless as the last of nine pitchers used in the club's 5-2, 18-inning win, tied for the longest game by innings in franchise history...pitched around leadoff singles in the 17th and 18th innings.
- On July 14 at BAL, replaced Ryne Stanek after two perfect innings and retired his first 18 BF... the combined perfect game bid was broken up on the first pitch of the 9th inning, when Hanser Alberto singled against the shift...his 18 consecutive batters retired tied for the 3rd-longest at any point in a game in club history, behind Matt Garza (22) on July 26, 2010 vs. DET and Chris Archer (19) on July 29, 2015 vs. DET...yielded back-to-back singles to start the 9th, then got a called strikeout and was replaced.
- On Aug 11 at SEA, faced his former organization for the first time and earned a 1-0 victory...did not allow a run in 8.2 IP, the longest outing of his career and the longest by a Ray since Matt Andriese's 2-hit shutout on May 14, 2016 vs.
   OAK...was attempting to throw the Rays first





WILL VRAGOVIC / TAMPA BAY RAYS

complete game since Andriese, which would have snapped a major-league-record streak of 571 games without one...the only baserunners against him were a 1st-inning error and singles in the 2nd, 4th and 5th innings; did not allow a runner to reach second base...retired his last 14 BF and was removed with 2 outs and the bases empty in the 9th...threw first-pitch strikes to 23 of 29 BF, reached a 3-ball count on only three batters and did not allow a walk.

- On Aug 17 vs. DET, made a second consecutive scoreless start, extending his scoreless streak to 17.2 IP...recorded a career-high 10 SO, but received no decision in the 1-0 win.
- POSTSEASON: Made three scoreless relief apps in the ALDS against the Astros, recording the win in a bullpen game in Game 4 vs. HOU... stranded an inherited runner with a Josh Reddick lineout to end the 2nd inning...pitched a perfect 3rd, then went single, flyout, double in the 4th and was replaced...was the beneficiary of a well-executed relay on a Yordan Álvarez double, with an 8-6-2 putout of José Altuve.
- In 2018, made 38 apps (6 starts) for the Rays, his first career major league action...received one third-place vote to tie for fifth in AL Rookie of the Year balloting.
- His 16 wins were 2nd on the team behind Blake Snell (21) and led major league rookies...set a club rookie record, passing Rolando Arrojo (14) in 1998, and tied for 5th-most in club history... it was the most by an AL rookie since LAA Matt Shoemaker (16) in 2014 and most by a rookie lefty since ARI Wade Miley (16) in 2012.
- His 14 wins in relief were the most by any reliever since TOR Mark Eichhorn (14) and

- NYM Roger McDowell (14) in 1986 and the most by a lefty reliever since DET John Hiller (17) in 1974...was one shy of matching NYG Hoyt Wilhlem (15) in 1952 for the major league record by a rookie reliever.
- Led AL rookies with 147.1 IP and 128 SO...was the third Ray to lead AL rookies in wins, joining Wade Davis in 2010 and Rolando Arrojo in 1998.
- Went 14-4 with a 3.72 ERA (118.2-IP. 49-ER) in 32 apps out of the bullpen and 2-2 with a 4.71 ERA (28.2-IP. 15-ER) in 6 starts.
- His 118.2 IP out of the bullpen were the most for any reliever since TOR Duane Ward (127.2 IP) in 1990 and the most for a rookie reliever since TOR Mark Eichhorn (157 IP) 1986...broke the club record previously held by Rick White (105.2 IP) in 1999...made 23 relief apps of at least 3 IP, most for a pitcher since Eichhorn (26) in 1986...his 18 relief apps of at least 4 IP were the most since BOS Bob Stanley (18) in 1982.
- Yielded a team-high 18 HR, including 15 HR out of the bullpen, most among major league relievers and a club record among relievers.
- Three of his 16 wins came against the Yankees, joining Chris Archer in 2013 as the only rookies in franchise history to do that.
- Spent nearly the entire season on the active roster...was optioned to Durham on April 29 but recalled on May 1 due to an injury...did not appear in a game for the Bulls.
- On March 31 vs. BOS, made his major league debut in relief, vielding 1 run in 4 IP...did not factor in the decision of a 3-2 loss.
- On April 28 at BOS, recorded his first career win. replacing Yonny Chirinos with the bases loaded



and no outs in the 3rd inning without allowing a run to score...yielded an RBI single to Hanley Ramírez in the 4th and solo homer to Rafael Devers in the 5th, but left with a 7-5 lead.

- On May 4 vs. TOR, entered to begin the 3rd inning and allowed a single to Dalton Pompey leading off the frame, but then retired his last 15 BF...became the second reliever in club history to go at least 5 IP and allow 1 hit (or fewer), joining Esteban Yan on April 13, 1998 vs. MIN.
- From May 19-25, became the first pitcher to go at least 6 IP in back-to-back relief apps, without a start in between, since BOS John Wasdin in 1999...from May 25-31, became the first pitcher to record 8 SO (or more) in consecutive relief apps since TEX Len Barker in 1977.
- On May 25 vs. BAL, went 7 IP out of the bullpen to tie for the longest outing for a reliever in club history...was the longest outing for an AL reliever since CLE Justin Masterson (7 IP) on Sep 12, 2010 vs. MIN...his 105 pitches tied Jason Hammel on June 13, 2007 vs. SD for the most in club history by a reliever.
- On May 31 at OAK, his 9 SO set a club record for a reliever...they were the most for an AL lefty reliever since MIN Johan Santana (9) on Sep 2, 2002 at SEA.
- In 2017, spent his first season in the Rays organization with Durham after being acquired from the Mariners in a trade involving Drew Smyly.
- Increased his strikeout total from 99 SO (6.94 SO/9 IP) with Double-A Jackson in 2016 to 159 SO (9.10 SO/9 IP) with the Bulls.
- Ranked 2nd among Rays minor leaguers in strikeouts, behind Brent Honeywell Jr. (172)... tied for 2nd in wins, one shy of José Mujica (14)... ranked 3rd in innings and 8th with a 3.43 ERA.
- Tied for the IL lead in starts, ranked 2nd in wins, 4th in SO/9 IP ratio and 8th in ERA.
- Won both of his IL postseason starts...was the Game 1 starter in the IL Semifinals vs.
   Indianapolis (Pirates) and the Governors' Cup vs. Scranton/Wilkes-Barres (Yankees).
- Started the Triple-A National Championship Game against Memphis (Cardinals)...yielded 2 runs in 1.1 IP but got no decision as the Bulls came back to win, 5-3.
- Named to the Rays Organizational All-Star Team by MLB.com.
- Ranked by Baseball America as the No. 26 prospect in the Rays system following the season.
- Named the Southern League's Most Outstanding Pitcher in 2016, spending the entire season with

- Double-A Jackson...his 2.95 ERA ranked 2nd and his 12 wins tied for the league lead.
- Ranked among SL leaders in WHIP (1.11, 2nd), opp avg. (.232, 3rd) and winning pct. (.750, 1st), earning midseason and postseason All-Star honors.
- Named to the Mariners Organizational All-Star Team by MLB.com.
  - Ranked by Baseball America as the No. 12 prospect in the Mariners system following the season.
- Opened the 2015 season with Class-A
  Bakersfield...made 4 starts with the AZL
  Mariners on a rehab assignment (left groin
  strain)...promoted to Class-A Clinton upon
  returning from the injured list...ranked by
  Baseball America as the No. 14 prospect in the
  Mariners system following the season.
- Split the 2014 season between Rookie-level Pulaski and Short-A Everett...had a .170 opp avg. (26-for-153) between the two levels...had a 19-inning scoreless streak from July 21-Aug 20 halted by an unearned run; his streak without an earned run was 22 IP from July 21-Aug 26.
- Ranked by Baseball America as the No. 9 prospect in the Mariners system following the season.

#### **AMATEUR CAREER**

- Selected by the Mariners in the fourth round of the 2014 Amateur Draft out of Old Dominion University...spent two years at Santa Fe College in Gainesville, Fla. before transferring.
- Was a teammate at ODU of Ben Verlander, brother of 2011 Most Valuable Player and twotime Cy Young Award winner, Justin.
- Previously selected by the Brewers in the 20th round of the 2013 Amateur Draft, but returned to ODU for his senior season.

# CAREER HIGHS

8.2, 8/11/19 at SEA
LONGEST RELIEF OUTING

7.0, 5/25/18 vs. BAL **STRIKEOUTS** 

10, 8/17/19 vs. DET **WALKS** 

3, 8x-last 7/30/20 at ATL
HR ALLOWED

2, 8x-last 8/21/20 vs. TOR

#### RUNS ALLOWED

7, 2x-last 6/2/19 vs. MIN
HITS ALLOWED

10, 3x-last 9/15/19 at LAA
WIN STREAK

7G, 7/26/18 - 9/19/18 LOSS STREAK

6G, 9/15/19 - 9/8/20



#### **CAREER PITCHING**

YEAR	CLUB	W	L	ERA	G	GS	CG	SHO	SV	IP	Н	R	ER	HR	HB	BB-I	SO	WP	BK
2014	Pulaski	0	0	0.00	2	0	0	0	1	4.0	1	0	0	0	0	1-0	5	0	0
	Everett	0	1	1.40	12	10	0	0	0	38.2	25	7	6	1	2	4-0	53	0	0
2015	Bakersfield	4	7	3.76	16	16	0	0	0	81.1	86	44	34	7	5	18-0	74	3	1
	AZL Mariners	0	0	1.80	4	4	0	0	0	10.0	11	5	2	0	0	1-0	13	2	0
	Clinton	0	1	13.50	2	2	0	0	0	5.1	12	8	8	0	1	4-0	1	1	0
2016	Jackson	12	4	2.95	25	25	1	1	0	128.1	112	45	42	7	4	31-0	99	3	0
2017	Durham	13	6	3.43	26	26	0	0	0	157.1	144	65	60	20	8	39-1	159	2	0
2018	Tampa Bay	16	6	3.91	38	6	0	0	0	147.1	140	70	64	18	8	50-6	128	1	0
2019	Tampa Bay	11	6	4.13	28	14	0	0	0	141.2	121	69	65	15	9	20-2	117	0	1
	Durham	2	1	3.81	5	4	0	0	0	26.0	24	11	11	2	3	3-0	35	2	0
2020	Tampa Bay	1	4	3.56	11	9	0	0	0	55.2	54	22	22	5	7	12-1	44	2	0
Minor	League Totals	31	20	3.25	92	87	1	1	1	451.0	415	185	163	37	23	101-1	439	13	1
Major	League Totals	28	16	3.94	77	29	0	0	0	344.2	315	161	151	38	24	82-9	289	3	1

<sup>1:</sup> Selected by the Seattle Mariners in the fourth round of the 2014 Amateur Draft...signed by Devitt Moore. 2: Acquired by the Tampa Bay Rays along with OF Mallex Smith and INF Carlos Vargas from Seattle in exchange for LH Drew Smyly, January 11, 2017.

#### **CAREER FIELDING**

YEAR	POSITION	PCT	G	PO	Α	E	TC	DP
2018	Pitcher	1.000	38	6	16	0	22	2
2019	Pitcher	1.000	28	6	13	0	19	1
2020	Pitcher	1.000	11	2	8	0	10	0
Totals		1.000	77	14	37	0	51	3

#### **POSTSEASON PITCHING**

YEAR	SERIES	CLUB	W	L	ERA	G	GS	CG	SHO	SV	IP	Н	R	ER	HR	НВ	BB-I	SO	WP	BK
2019	ALDS	TB vs. HOU	1	0	0.00	3	0	0	0	0	3.0	2	0	0	0	0	1-0	1	0	0
2020	ALDS	TB vs. NYY	0	0	3.60	1	0	0	0	0	5.0	6	2	2	1	0	1-0	1	0	0
	ALCS	TB vs. HOU	1	0	3.60	1	1	0	0	0	5.0	3	2	2	2	1	2-0	5	0	0
	WS	TB vs. LAD	0	0	3.86	3	1	0	0	0	4.2	7	2	2	2	0	1-0	1	0	0
Postse	eason Tota	ıls	2	0	3.06	8	2		0	0	17.2	18	6	6	- 5	1	5-0	8		

#### **CAREER BATTING**

YEAR	CLUB	AVG	AB	R	Н	2B	3B	HR	RBI	SH	SF	НВ	BB-I	SO	SB	CS	GDP	OBP	SLG
2018	Tampa Bay	.000	3	0	0	0	0	0	0	0	0	0	0-0	2	0	0	0	.000	.000

		20	20			CARE	EK	
	AVG	AB	Н	HR	AVG	AB	Н	HR
vs. Left	.259	54	14	1	.223	328	73	10
vs. Right	.255	157	40	4	.247	981	242	28



# MIKE **ZUNINO**

Michael Accorsi Zunino (zoo-NEE-no)

BATS RIGHT THROWS RIGHT HEIGHT 6'2" WEIGHT 240

**OPENING DAY AGE 30** 

MAJOR LEAGUE SERVICE 6 years, 165 days

BORN 3/25/91 in Cape Coral, FL

RESIDES Gainesville, FL

CONTRACT STATUS First year of a one-year contract through 2021 plus one club option for 2022 SIGNING SCOUT Rob Mummau (Mariners)

ACQUIRED From the Seattle Mariners along with OF Guillermo Heredia and LH Michael Plassmeyer in exchange for OF Jake Fraley and OF Mallex Smith, 11/8/18

#### X-RAY REPORT

- Mike and his wife, Alyssa, have two children: Rhett (1) and Paisley, who was born in March 2020...their beagle, Zoey, and Australian shepherd, Sadie, round out the family...a silver lining to last year's delayed season was that Mike was home for several months around Paisley's birth.
- Following his return from paternity leave on April 22, 2019, Mike remarked to media pregame that he hoped to benefit from newfound "dad strength"...he later belted his first home run of the season in the 7th inning—a tie-breaking 2-run shot...after the game, he told the Tampa Bay Times: "It was something special. And then to get the [photos of Rhett watching] and everything afterward, it's the icing on the cake."
- Mike's parents met in Italy while playing in the country's premier baseball and softball leagues...his father, Greg, was selected by the Yankees in the 1981 Amateur Draft and is a southeast crosschecker for the Reds...his mother, Paola, was a catcher on the Italian national softball team...she was born in Bologna, Italy, and taught him to speak a little Italian as a kid, but he lost it as he grew older.
- Mike and Alyssa were married in October 2012, after his junior season at Florida...they left the next day for their "honeymoon" in Arizona for Mike to participate in the Arizona Fall League.
- Mike grew up a Marlins fan and has memories of attending games at Joe Robbie Stadium, now Hard Rock Stadium.

#### 2020 SEASON

 Appeared in 28 games and made 25 starts, all at catcher, in an injury-shortened season...placed

- on the 10-day IL (left oblique strain) on Aug 29, retroactive to Aug 26, and reinstated on Sep 20.
- Recorded 3 HR and 9 RBI in his final 14 games, after 1 HR and 1 RBI in his first 14 games.
- Struck out in 37 of 84 PA (44.0 pct.), 4th in the majors (min. 50 PA)...the highest rate for a qualified hitter was MIN Miguel Sanó (43.9).
- Eight of his 11 hits (72.7 pct.) went for extra bases (4-2B, 4-HR), including eight of nine before hitting a pair of singles in his final start.
- Hit .045 (1-for-22) against left-handed pitching and his only hit was a 3-run homer on Aug 20 at NYY, off Luis Avilan...hit .189 (10-for-53) with 42B, 3 HR and 7 RBI against righties.
- Hit .250 (3-for-12) with 1 2B, 2 HR and 4 RBI in 5 games (all starts) against the Yankees and .127 (8-for-63) with 3 2B, 2 HR and 5 RBI in 23 games (20 starts) against all other opponents...doubled and homered in separate games off Gerrit Cole.
- Made his sixth Opening Day roster and fifth active roster, all starts at catcher.
- On Aug 19-20 at NYY, homered in back-to-back games for the first time since Aug 7-10, 2019 (2)... the second of these was a 3-run homer in the 6th inning, helping the Rays complete a 3-game sweep and take over first place in the division.
- POSTSEASON: Hit .170 (9-for-53) with 4 HR and 8 RBI while starting 18 of the club's 20 games at catcher...his 4 HR tied KC Salvador Perez in 2015, BOS Jason Varitek in 2003, NYM Mike Piazza in 2000 and OAK Gene Tenace in 1972 for the 2nd-most by a catcher (while playing the position) in a single postseason behind CLE Sandy Alomar (5) in 1997.



- Became the first player in major league history to hit under .150 in the regular season and then hit multiple homers in the postseason.
- In Game 2 of the Wild Card Series vs. TOR, hit a 2-run homer off Hyun Jin Ryu in the 2nd inning...became the third catcher in franchise history to hit a postseason homer, joining José Lobaton's walk-off homer in Game 3 of the ALDS vs. BOS and Kelly Shoppach's multi-HR game in Game 1 of the 2011 ALDS vs. TEX.
- Homered in Games 2 and 7 of the ALCS vs. HOU, both of Lance McCullers Jr.—and these 2 HR went a combined 884 feet...in Game 7, became the first Rays catcher to homer in a "winner take all" game...became the eighth catcher (9th time) all-time to homer in a Game 7, first since CHC David Ross in the 2016 World Series
- After becoming a free agent, re-signed with the Rays on Dec 17 for a one-year, \$2 million contract with a club option for 2022.

The Rays have a particularly challenging pitching staff to catch. ...
They come from a wide array of arm angles, all throwing in the upper 90s or low 100s, with movement. ... Zunino does a masterful job of handling them.

REPORTER LARRY STONE
| Seattle Times |

#### CAREER HIGHLIGHTS

- In 2019, hit a then-career-low .165 (44-for-266) in his seventh major league season, first with the Rays...min. 200 AB, his .165 avg. was 3rd-lowest in the majors and 2nd-lowest in club history.
- Threw out 34.1 pct. (14 of 41) of attempted base stealers, the 3rd-best eraser rate in the majors behind PHI J.T. Realmuto (43.0) and CLE Roberto Pérez (37.0)...his 8 Defensive Runs Saved ranked 3rd among AL catchers, behind Pérez (30) and TOR Danny Jansen (12).
- Was on the paternity list, April 19-21...was on the 10-day IL, May 9-30, with a left quad strain.
- On April 22 vs. KC, hit a go-ahead homer in the 7th inning, his first with the Rays...it came in his first game back from the paternity list following the birth of his first child. son Rhett Michael.

- His first 2 HR came in back-to-back games after returning from the paternity list...homered for a third time in 9 games on May 3 at BAL, then went a career-high 25 games without one.
- On July 13 at BAL (G1), hit his 100th career homer, a solo shot off Jimmy Yacabonis.
- POSTSEASON: Was on the roster for both the Wild Card Game and ALDS, but did not play.
- In 2018 with Seattle, reached 20 HR for the third time in his career and second consecutive year.
- Missed time due to a pair of stints on the injured list...missed the first 17 games of the season with a strained left oblique and 12 games from July 5-21 with a left ankle bone bruise.
- Named the Wilson Defensive Player of the Year at catcher...the award, which honors the top defensive player at each position across the majors, is determined by a combination of traditional defensive stats and advanced metrics.
- Tied BOS Sandy León for 1st among AL catchers and tied for 4th among major league catchers with 11 Defensive Runs Saved...among qualifying catchers, ranked 5th in the majors and 3rd in the AL with a .998 fielding pct.
- Threw out 29.2 pct. (14 of 48) of potential base stealers, 3rd in the AL (min. 100 games).
- On May 26 vs. MIN, hit a walk-off homer in the 12th inning off Matt Magill...hit the sign on Edgar's Cantina on the second deck facade.
- Acquired by the Rays from the Mariners in a five-player trade on Nov 8.
- In 2017, his 25 HR ranked 3rd among major league catchers behind NYY Gary Sánchez (33) and KC Salvador Pérez (27)...was a single-season club record for a Mariners catcher, passing his own 22 HR in 2014.
- Struggled to start the season and optioned to Triple-A Tacoma on May 5...recalled on May 22 and hit .270/.349/.571 (85-for-315) with 25 HR and 62 RBI from then until season's end.
- In June, hit .304/.371/.722 (24-for-79) with 10 HR and an AL-leading 31 RBI in 24 games (22 starts)... ranked 2nd in slugging pct. and tied for 2nd in home runs during the month...was the first AL catcher with at least 30 RBI in a calendar month since MIN Joe Mauer (32) in May 2009.
- On June 3 vs. TB, recorded a career-high 7 RBI, including his first career grand slam, off Alex Cobb...his 7 RBI were a club record for a catcher and were the most by an AL catcher since MIN Joe Mauer (7) on July 26, 2010 at KC.
- In 2016, appeared in 55 games over two stints with the Mariners...hit 29 HR between the



minors and majors...recorded a multi-HR game in his season debut on July 2 vs. BAL, the fifth Mariner to start a season with a multi-HR game and first since Richie Sexson in 2005.

- Homered in five consecutive games for Tacoma from April 13-18...named Pacific Coast League Player of the Month for April.
- In 2015, his .174 avg. was the lowest in the majors (min. 300 PA)...made the Opening Day roster and optioned to Tacoma on Aug 27.
- On July 26 vs. TOR, was part of a 3-6-2 triple play in the 4th inning...was the 11th triple play turned in franchise history and first since 2010.
- Spent the entire 2014 season with the Mariners...was the youngest player on the Opening Day roster...his 22 HR tied for 3rd among major league catchers and ranked 2nd among AL catchers...set a single-season club record for a catcher, though he passed that mark with 25 HR in 2017.
- In 2013, selected to the major league roster after 52 games with Tacoma...was the first position player from his draft to reach the majors.
- On June 12 vs. HOU, made his major league debut and went 1-for-4 with a 4th-inning single off Jordan Lyles.
- On June 14 at OAK, hit a solo shot off Tommy Milone in the 7th inning for his first career home run, coming in his sixth career at-bat.
- On June 28 vs. CHC, hit a walk-off single off Shawn Camp...at 22 years, 95 days, was the 3rd-youngest in club history with a game-ending RBI behind 20-year-old Alex Rodriguez in 1996 and 21-year-old Danny Tartabull in 1984.
- Split the 2012 season between Short-A Everett and Double-A Jackson after signing with the Mariners, earning an Aug 12 promotion...hit .360/.447/.689 (58-for-161) with 13 HR and 43 RBI in 44 games between the two levels.
- Named to the Northwest League postseason All-Star Team.
- Hit .288/.337/.463 (23-for-80) with 2 HR and 15 RBI in 19 games for the Peoria Javelinas in the Arizona Fall League...named to the AFL All-Prospect Team and the AFL Rising Stars Game.
- Ranked by Baseball America as the No. 17 overall prospect in the minors following the season... was the No. 1 prospect in the Mariners system and the No. 1 prospect in the Northwest League.
- Ranked by Baseball America as the Best Power Hitter in the Mariners organization...also tabbed as the Best Defensive Catcher in the system.

#### **AMATEUR CAREER**

- Graduated from Mariner High School in Cape Coral, Fla., in 2009...was all-state as a senior, batting .464 with 12 HR...selected by the Mariners in the first round (third overall) of the 2012 Amateur Draft out of the University of Florida, and remains the highest-drafted player in school history...led the Gators to the College World Series each of his three seasons there...in 2012, earned the Golden Spikes Award, Dick Howser Trophy and Johnny Bench Award, batting .322 with 19 HR...in 2011, named SEC Player of the Year.
  - Previously selected by the Athletics in the 29th round of the 2009 Amateur Draft, but did not sign.

#### CAREER HIGHS

HITS
4, 4/29/14 at NYY
HITTING STREAK

10G, 7/20/15 - 7/31/15 HOME RUNS

2, 7x-last 8/8/18 at TEX RBI

7, 6/3/17 vs. TB

RUNS
3, 3x-last 8/8/18 at TEX
WALKS
3, 7/19/13 at HOU
STRIKEOUTS

4, 8x-last 9/28/18 vs. TEX STOLEN BASES

1, 2x-last 9/14/17 at TEX

#### **HOME RUN HIGHLIGHTS**

**GRAND SLAMS (1)** 

6/3/17 vs. TB (Alex Cobb)

MULTI-HR GAMES (7) 2 – 7x-last 8/8/18 at TEX

WALK-OFF (2)

5/26/18 vs. MIN (Matt Magill); 6/7/17 vs. MIN (Brandon Kintzler)



#### **CAREER BATTING**

YEAR	CLUB	AVG	G	AB	R	Н	2B	3B	HR	RBI	SH	SF	НВ	BB-I	SO	SB	CS	GDP	OBP	SLG
2012	Everett	.373	29	110	29	41	10	0	10	35	0	1	4	18-1	26	1	0	2	.474	.736
	Jackson	.333	15	51	6	17	4	0	3	8	0	1	0	5-1	7	0	0	0	.386	.588
2013	Tacoma	.227	52	203	38	46	12	3	11	43	0	4	5	17-1	66	0	0	3	.297	.478
	Seattle	.214	52	173	22	37	5	0	5	14	0	1	3	16-0	49	1	0	5	.290	.329
2014	Seattle	.199	131	438	51	87	20	2	22	60	0	4	17	17-1	158	0	3	12	.254	.404
2015	Seattle	.174	112	350	28	61	11	0	11	28	8	2	5	21-0	132	0	1	6	.230	.300
	Tacoma	.317	10	41	7	13	2	0	3	8	0	0	2	0-0	8	0	0	2	.349	.585
2016	Tacoma	.286	79	280	47	80	15	0	17	57	0	4	8	35-0	69	0	1	3	.376	.521
	Seattle	.207	55	164	16	34	7	0	12	31	0	1	6	21-0	65	0	0	0	.318	.470
2017	Seattle	.251	124	387	52	97	25	0	25	64	0	1	8	39-0	160	1	0	8	.331	.509
	Tacoma	.293	12	41	7	12	2	0	5	11	0	0	0	4-0	5	0	0	1	.356	.707
2018	Modesto	.091	3	11	1	1	1	0	0	0	0	0	0	1-0	4	0	0	0	.167	.182
	Seattle	.201	113	373	37	75	18	0	20	44	0	2	6	24-0	150	0	0	7	.259	.410
	Tacoma	.200	2	5	0	1	0	0	0	1	0	1	0	0-0	2	0	0	0	.167	.200
2019	Tampa Bay	.165	90	266	30	44	10	1	9	32	0	0	3	20-0	98	0	0	4	.232	.312
	Charlotte	.500	2	6	3	3	1	0	0	1	0	0	0	2-0	3	0	0	0	.625	.667
2020	Tampa Bay	.147	28	75	8	11	4	0	4	10	0	0	3	6-0	37	0	0	0	.238	.360
Minor	League Totals	.286	204	748	138	214	47	3	49	164	0	11	19	82-3	190	1	1	11	.366	.553
Rays T	otals	.161	118	341	38	55	14	1	13	42	0	0	6	26-0	135	0	0	4	.233	.323
Major	League Totals	.200	705	2226	244	446	100	3	108	283	8	11	51	164-1	849	2	4	42	.270	.394

<sup>1:</sup> Selected by the Seattle Mariners in the first round (third overall) of the 2012 Amateur Draft...signed by Rob Mummau. 2: Acquired by the Tampa Bay Rays along with OF Guillermo Heredia and LH Michael Plassmeyer from Seattle in exchange for OF Jake Fraley and OF Mallex Smith, November 8, 2018.

#### **CAREER FIELDING**

YEAR	POSITION	PCT	G	PO	A	E	TC	DP	PB
2013	Catcher	.995	50	363	22	2	387	1	2
2014	Catcher	.995	130	1010	84	5	1099	5	8
2015	Catcher	.994	112	809	44	5	858	6	6
2016	Catcher	1.000	52	400	15	0	415	0	3
2017	Catcher	.993	120	894	56	7	957	5	10
2018	Catcher	.998	111	880	43	2	925	5	10
2019	Catcher	.993	89	763	38	6	807	7	4
2020	Catcher	.996	28	244	15	1	260	2	5
Totals		.995	692	5364	316	28	5708	31	48

#### POSTSEASON BATTING

YEAR	SERIES	CLUB	AVG	G	AB	R	Н	2B	3B	HR	RBI	SH	SF	НВ	BB-I	SO	SB	CS	GDP	OBP	SLG
2020	ALWC	TB vs. TOR	.286	2	7	1	2	0	0	1	2	0	0	0	0-0	4	0	0	0	.286	.714
	ALDS	TB vs. NYY	.083	4	12	1	1	0	0	1	2	0	0	0	0-0	8	0	0	0	.083	.333
	ALCS	TB vs. HOU	.278	7	18	2	5	0	0	2	4	0	1	1	0-0	6	0	0	0	.300	.611
	WS	TB vs. LAD	.063	6	16	0	1	0	0	0	0	0	0	0	1-0	9	0	0	1	.118	.063
Postse	ason Tota	ls	170	19	53	4	<u> </u>		0		8		1	1	1.0	27		0		196	396

			2020			CAREER								
	AVG	AB	Н	HR	RBI	AVG	AB	Н	HR	RBI				
vs. Left	.045	22	1	1	3	.202	643	130	28	62				
vs. Riaht	.189	53	10	3	7	.200	1583	316	80	221				



# 2021 SPRING TRAINING ROSTER

#### **POSITIONAL**

#### MANAGER & COACHES

- Cash, Kevin (Manager)
- Boroski, Stan (Bullpen) Erlichman. Jonathan
- (Process & Analytics)
- Hoover, Paul (Field Coord.)
- Linares, Rodney (3B) Mottola, Chad (Hitting)
- Quatraro, Matt (Bench)
- Snyder, Kyle (Pitching)
- Timmons, Ozzie (1B)

- PITCHERS (42) Allie, Stetson (R)\*
- Anderson, Nick (R)
- Archer, Chris (R) Baz. Shane (R)\*
- Beeks, Jalen (L)+
- Castillo, Diego (R)
- Chirinos, Yonny (R)+
- De Horta, Adrian (R)\*
- Drake, Oliver (R)+
- Ellis, Chris (R)\* Enns, Dietrich (L)\*

- Fairbanks, Pete (R)
- 19 Fleming, Josh (L)
- Glasnow, Tyler (R) 20 Head, Louis (R)\* 99
- 47 Hess, David (R)
- 14 Hill, Rich (L)
- 45 Honeywell Jr., Brent (R) 36 Kittredge, Andrew (R)\*
- Krehbiel, Joey (R) 98
- 57
- Mazza, Chris (R)
- 62 McClanahan, Shane (L)
- McHugh, Collin (R)
- McKay, Brendan (L) 49
- Moran, Brian (L)\* 46
- Patiño, Luis (R) 61 38 Poche, Colin (L)+
- Reed, Cody (L)
- 34 Richards, Trevor (R)
- 77 Rios, Yacksel (R)\*
- Roe, Chaz (R) 50
- 83 Rosenberg, Kenny (L)\*
- 67 Ryan, Joe (R)\*

80

Sanders, Phoenix (R)\* 71 Sherriff, Ryan (L)

- Springs, Jeffrey (L)
- Strickland, Hunter (R) 60 85
- Strotman, Drew (R) Thompson, Ryan (R) 81
- Wacha, Michael (R) 52
- 48 Yarbrough, Ryan (L) Zombro, Tyler (R)\*

#### CATCHERS (8)

- Betts, Chris\*
- Mejía, Francisco
- 88 Hunt, Blake<sup>3</sup>
- Odom, Joseph\* 79 Pinto, René\*
- 44 Smith, Kevan\*
- 74 Sullivan, Brett\* Zunino, Mike

#### INFIELDERS (15)

- Adames, Willy
- 43 Brosseau, Mike Bruján, Vidal
- 26 Choi, Ji-Man 2 Díaz, Yandy

- 90 Edwards, Xavier\*
- Franco, Wander 5
- Gray, Tristan\* Jones, Greg
- Kelly, Dalton\* 76
- 8 Lowe, Brandon
- 37 Padlo, Kevin Quiroz, Esteban\* 65
- Walls, Taylor Wendle, Joey

#### **OUTFIELDERS (12)**

- Arozarena, Randy
- Boldt, Ryan\* 87
- Gómez, Moisés 39 Kiermaier, Kevin
- Lowe..losh
- Q/I Lukes, Nathan\*
- Margot, Manuel 78
- Mastrobuoni, Miles\* Meadows, Austin 17
- 35 Phillips, Brett
- 25 Tsutsugo, Yoshi
- 92 Whitley, Garrett\*

#### NUMERICAL

- Adames, Willy (SS)
- Díaz, Yandy (INF)
- Franco, Wander (INF)
- Bruján, Vidal (INF)
- Lowe, Brandon (INF/OF)
- Zunino, Mike (C)
- Margot, Manuel (OF)
- Hill, Rich (LHP) Cash, Kevin (Manager)
- Meadows, Austin (OF)
- Wendle, Joey (INF)
- Fleming, Josh (LHP) 19
- Glasnow, Tyler (RHP) 20
- 21 Reed, Cody (LHP)
- Archer, Chris (RHP)
- Snyder, Kyle (Pitching Coach)
- Hoover, Paul (Field Coord.)
- Tsutsugo, Yoshi (3B/OF)
- Choi, Ji-Man (1B)
- 27 Linares, Rodney (3B Coach)
- Meiía, Francisco (C)
- Fairbanks, Pete (RHP)

- 30 Timmons, Ozzie (1B Coach) McHugh, Collin (RHP)
- Quatraro, Matt (Bench Coach) 33
- 34 Richards, Trevor (RHP) 35 Phillips, Brett (OF)
- 36 Kittredge, Andrew (RHP)\*
- 37 Padlo, Kevin (INF)
- 38 Poche, Colin (LHP)-
- Kiermaier, Kevin (CF) 39
- 41 Boroski, Stan (Bullpen Coach)
- Brosseau, Mike (INF) 43
- 44 Smith, Kevan (C)\* 45 Honeywell Jr., Brent (RHP)
- 46 Moran, Brian (LHP)\*
- 47 Drake, Oliver (RHP)+
- 47
- Hess, David (RHP)\*
- Yarbrough, Ryan (LHP) 48 19 McKay, Brendan (LHP/1B)
- 50 Roe, Chaz (RHP)
- 51 Mottola, Chad (Hitting Coach)
- 52 Wacha, Michael (RHP) Lowe Josh (OF)

- Walls, Taylor (INF) Arozarena, Randy (OF)
- Mazza, Chris (RHP) 59 Springs, Jeffrey (LHP)
- 60 Strickland, Hunter (RHP)\*
- 61 Patiño, Luis (RHP)
- 62 McClanahan, Shane (LHP) 63 Castillo, Diego (RHP)
- 64 Odom, Joseph (C)\*
- 65 Quiroz, Esteban (INF)
- Ryan, Joe (RHP)\*
- 68 Beeks, Jalen (LHP)+
- 70 Anderson, Nick (RHP)
- 71 Sherriff, Ryan (LHP) 72 Chirinos, Yonny (RHP)+
- 73 De Horta, Adrian (RHP)\*
- 74 Sullivan, Brett (C/OF)\*
- 75 Enns. Dietrich (LHP)\*
- 76 Kelly, Dalton (1B/OF)3
- 77 Rios, Yacksel (RHP)\*
- 78 Mastrobuoni, Miles (INF/OF)\* Pinto René (C)\*

- Sanders, Phoenix (RHP) Thompson, Ryan (RHP) Zombro, Tyler (RHP)\*
- 83 Rosenberg, Kenny (LHP)3
- Strotman, Drew (RHP) 85
- Ellis, Chris (RHP)\*
- Boldt, Ryan (OF)\* 88 Hunt, Blake (C)\*
- Baz, Shane (RHP)\*
- 90 Edwards, Xavier (INF)\*
- Jones, Greg (INF)\* 92 Whitley, Garrett (OF)\*
- 93 Gómez, Moisés (OF)\*
- 94 Lukes, Nathan (OF)\*
- Gray, Tristan (INF)\*
- 96 Allie, Stetson (RHP)\*
- Betts, Chris (C)\* 97 Erlichman, Jonathan
  - (Process & Analytics Coach)
  - Krehbiel, Joey (RHP)\* Head, Louis (RHP)\*

# ALPHABETICAL

- Adames, Willy (SS)
- Allie, Stetson (RHP) Anderson, Nick (RHP)
- Archer, Chris (RHP)
- Arozarena, Randy (OF)
- 89 Baz, Shane (RHP)\*
- Beeks, Jalen (LHP)+
- Betts, Chris (C)\*
- Boldt, Ryan (OF)\* Boroski, Stan (Bullpen Coach) 41
- Brosseau, Mike (INF) 43
- Bruián Vidal (INF) Cash Kevin (Manager) 16
- Castillo, Diego (RHP) 63 Chirinos, Yonny (RHP)+
- Choi, Ji-Man (1B) 26 De Horta, Adrian (RHP)
- Díaz, Yandy (INF) Drake, Oliver (RHP)
- Edwards, Xavier (INF) Ellis, Chris (RHP) Enns, Dietrich (LHP)\*

- Erlichman, Jonathan
- (Process & Analytics Coach)
- Fairbanks, Pete (RHP)
- Fleming, Josh (LHP) 19 Franco, Wander (INF)\* 5
- 20 Glasnow, Tyler (RHP)
- 93 Gómez, Moisés (OF)\* 95 Gray, Tristan (INF)\*
- 99 Head Louis (RHP) Hess David (RHP) 47
- 14 Hill Rich (LHP)
- Honeywell Jr., Brent (RHP) 45 Hoover Paul (Field Coord )
- 88 Hunt, Blake (C)\*

24

98

- Jones, Grea (INF)\* 76 Kelly, Dalton (1B/OF)
- 39 Kiermaier, Kevin (CF) Kittredge, Andrew (RHP)\* Krehbiel, Joey (RHP)\*
- Linares, Rodney (3B Coach) Lowe, Brandon (INF/OF) 8 Lowe, Josh (OF)

- Lukes, Nathan (OF)\*
- Margot, Manuel (OF)
- Mastrobuoni, Miles (INF/OF)\*
- 57 Mazza, Chris (RHP)
- McClanahan, Shane (LHP) 62
- 31 McHugh, Collin (RHP)
- 49 McKay, Brendan (LHP/1B) 17
- Meadows, Austin (OF) 28 Meiía, Francisco (C)
- 46 Moran, Brian (LHP)\* Mottola, Chad (Hitting Coach) 51
- 64 Odom, Joseph (C)\* 37 Padlo Kevin (INF)
- 61 Patiño, Luis (RHP)
- 35 Phillips, Brett (OF) 79 Pinto, René (C)\*
- 38 Poche, Colin (LHP)+
- 34 Richards, Trevor (RHP)
- 33 Quatraro, Matt (Bench Coach)
- 65 Quiroz, Esteban (INF)\* 21 Reed, Cody (LHP) Rios, Yacksel (RHP)\*

- Roe, Chaz (RHP)
- 83 Rosenberg, Kenny (LHP)\*
- Ryan, Joe (RHP)\* 80
- Sanders, Phoenix (RHP)\* Sherriff, Ryan (LHP)
- 44 Smith, Kevan (C)\*
- 23 Snyder, Kyle (Pitching Coach)
- 59 Springs, Jeffrey (LHP)
- Strickland, Hunter (RHP) 60 85 Strotman, Drew (RHP)
- Sullivan, Brett (C/OF) Thompson, Ryan (RHP) 81
- 30 Timmons, Ozzie (1B Coach) Tsutsugo, Yoshi (3B/OF) 25 52 Wacha, Michael (RHP)

54

48

- Walls, Taylor (INF) Wendle, Joey (INF) Whitley, Garrett (OF) Yarbrough, Ryan (LHP)
- Zombro, Tyler (RHP)\* Zunino, Mike (C) 10

\* NON-ROSTER INVITE + 60-DAY INJURED LIST

# **HOW THE RAYS WERE BUILT**

#### **ACQUIRED BY TRADE: 24**

DATE	PLAYER	HOW ACQUIRED
July 31, 2014	Willy Adames	From the Detroit Tigers in a three-team trade with the Seattle Mariners, along
		with LHP Drew Smyly and INF Nick Franklin for LHP David Price
Jan 28, 2016	Kevin Padlo	From the Colorado Rockies along with OF Corey Dickerson for RHP German Márquez and LHP Jake McGee
Jan 11, 2017	Ryan Yarbrough	From the Seattle Mariners along with OF Mallex Smith and INF Carlos Vargas for LHP Drew Smyly
July 18, 2017	Chaz Roe	From the Atlanta Braves for cash considerations
Dec 11, 2017	Joey Wendle	From the Oakland Athletics for a player to be named (C Jonah Heim)
Feb 20, 2018	Colin Poche	From the Arizona Diamondbacks in a three-team trade with the New York Yankees, along with LH Anthony Banda, INF Nick Solak and a player to be named (RHP Sam McWilliams) for OF Steven Souza Jr.
June 10, 2018	Ji-Man Choi	From the Milwaukee Brewers for INF Brad Miller and cash considerations
July 25, 2018	Jalen Beeks	From the Boston Red Sox for RHP Nathan Eovaldi
July 31, 2018	Tyler Glasnow Austin Meadows	From the Pittsburgh Pirates along with a player to be named (RHP Shane Baz) for RHP Chris Archer
Nov 8, 2018	Mike Zunino	From the Seattle Mariners along with OF Guillermo Heredia and LHP
		Michael Plassmeyer for OF Mallex Smith and OF Jake Fraley
Dec 13, 2018	Yandy Díaz	From the Cleveland Indians in a three-team trade with the Seattle Mariners, along with RHP Cole Sulser for 1B Jake Bauers and cash considerations
Jan 4, 2019	Oliver Drake	From the Toronto Blue Jays for cash considerations
July 13, 2019	Pete Fairbanks	From the Texas Rangers for INF Nick Solak
July 31, 2019	Nick Anderson Trevor Richards	From the Miami Marlins for OF Jesús Sánchez and RHP Ryne Stanek
Jan 9, 2020	Randy Arozarena	From the St. Louis Cardinals along with 1B/DH José Martínez and a Competitive
		Balance Round A draft selection for LHP Matthew Liberatore, C Edgardo
		Rodriguez and a Competitive Balance Round B draft selection
Feb 8, 2020	Manuel Margot	From the San Diego Padres along with C/OF Logan Driscoll for RHP Emilio Pagán
Aug 27, 2020	Brett Phillips	From the Kansas City Royals for INF Lucius Fox
Aug 28, 2020	Cody Reed	From the Cincinnati Reds for RHP Riley O'Brien
Dec 29, 2020	Francisco Mejía Luis Patiño	From the San Diego Padres along with C Blake Hunt and RHP Cole Wilcox for LHP Blake Snell
Feb 17, 2021	Chris Mazza Jeffrey Springs	From the Boston Red Sox along with cash considerations for C Ronaldo Hernández and INF Eric Sogard

#### **AMATEUR DRAFT: 9**

YEAR	PLAYER	ROUND	
2010	Kevin Kiermaier	31st	
2014	Brent Honeywell Jr.	2nd	
2015	Brandon Lowe	3rd	
2016	Josh Lowe	1st	
2017	Brendan McKay	1st	
	Taylor Walls	3rd	
	Drew Strotman	4th	
	Josh Fleming	5th	
2018	Shane McClanahan	1st	

#### **RULE 5 DRAFT: 1**

YEAR	PLAYER	PHASE	
2018	Ryan Thompson	Triple-A	


#### **FREE AGENT: 5**

DATE	PLAYER	PRIOR CLUB
Dec 16, 2019	Yoshi Tsutsugo	Yokohama (Japan)
Dec 18, 2020	Michael Wacha	New York Mets
Feb 9, 2021	Chris Archer	Pittsburgh Pirates
Feb 17, 2021	Rich Hill	Minnesota Twins
Feb 22, 2021	Collin McHugh	Boston Red Sox

#### MINOR LEAGUE CONTRACT: 5

DATE	PLAYER	TYPE
June 29, 2012	Yonny Chirinos	International
March 5, 2014	Diego Castillo	International
Oct 17, 2014	Vidal Bruján	International
June 14, 2016	Mike Brosseau	Non-drafted
Oct 17, 2018	Ryan Sherriff	Free Agent





# NON-ROSTER INVITES



Over the past several years, many players who have come to Rays camp as non-roster invites went on to impact the big league club. In 2020, three players who entered spring training as non-roster invites made the Opening Day roster and nine spent time on the Rays active roster. This includes right-handed pitcher Ryan Thompson and lefthanders Josh Fleming (who went 5-0 in seven appearances) and Ryan Sherriff. All three of these pitchers were part of the World Series roster.

COOPER NEILL / MLB PHOTOS VIA GETTY IMAGES; WILL VRAGOVIC / TAMPA BAY RAYS; TOM PENNINGTON / GETTY IMAGES

### STETSON ALLIE



RHP

# TB

#### Stetson Thomas Allie

POPN 3/13/01 in Orl	ando El	DECIDES Wil	minaton NC	
OPENING DAY AGE 30		MAJOR LEAG	GUE SERVICE <b>None</b>	
BATS <b>RIGHT</b>	THROWS <b>RIGHT</b>	HEIGHT <b>6'2"</b>	WEIGHT 245	
				The state of the s

20.... 0, 10, 7 1 ... 01121120, 12

RESIDES Wilmington, NC

SIGNING SCOUT Brian Tracy (Pirates)

ACQUIRED Signed as a free agent, 2/9/21

**2020** | Signed by the Red Sox on Feb 3 but was not part of the 60-man player pool.

2019 | Went 1-1 with a 8.54 ERA (39-IP, 37-ER) in 41 apps between Triple-A Oklahoma City and Double-A Tulsa...ranked 9th among Dodgers minor leaguers in apps despite missed time (chest strain).

2018 | Tied for 5th among Dodgers minor leaguers with 46 apps...went 7-1 with a 5.57 ERA (42-IP, 26-ER) and 57 SO between three levels, including a July 30 promotion to Oklahoma City.

2017 | Returned to pitching midway through the season, his first year in the Dodgers organization... did not allow an earned run in 11 apps between the AZL Dodgers, Class-A Rancho Cucamonga and Oklahoma City...his first app on the mound came after recovering from a left calf contusion.

2016 | Spent a third consecutive year with Double-A Altoona...tied for 2nd among Pirates minor leaguers with 16 HR and tied for 3rd with 63 RBI...signed by the Dodgers on Nov 11.

2015 | Hit 17 HR despite a .205 avg. (84-for-409).

**2014** Led Pirates minor leaguers with 21 HR and 71 BB...led the Eastern League with 16 out-

field assists...played 17 games for the Venados de Mazatlan in the Mexican Winter League...ranked by *Baseball America* as the Best Power Hitter in the Pirates organization following the season.

2013 | Named to the South Atlantic League midseason All-Star Team...hit .324 (79-for-244) with 17 HR and 61 RBI in 66 games for Class-A West Virginia, earning a June 19 promotion to Class-A Bradenton...named to the Pirates Organizational All-Star Team by MLB.com.

2012 | Made 2 apps (1 start) for West Virginia in April, yielding a combined 1 hit, 4 runs, 8 BB and 3 WP...converted to a position player after a combined 26.2 IP in his first two professional seasons.

2011 | Made 15 apps (7 starts) for Short-A State College in his first professional season, with more walks (29) than strikeouts (28) in 26 IP.

PERSONAL | Selected by the Pirates in the second round of the 2010 Amateur Draft out of St. Edward (Ohio) High School...was the winning pitcher in the Ohio state championship game as a senior... committed to the University of North Carolina before signing with the Pirates.

#### CAREER PITCHING

YEAR	CLUB	W	L	ERA	G	GS	CG	SHO	SV	IP	Н	R	ER	HR	HB	BB-I	SO	WP	BK
2011	State College	0	2	6.58	15	7	0	0	0	26.0	20	20	19	1	9	29-0	28	7	0
2012	West Virginia	0	1	54.00	2	1	0	0	0	0.2	1	4	4	0	1	8-0	1	3	0
2013										Did Not	Pitch								
2014										Did Not	Pitch								
2015										Did Not	Pitch								
2016										Did Not	Pitch								
2017	AZL Dodgers	0	0	0.00	8	0	0	0	0	8.0	4	1	0	0	0	5-1	10	0	0
	R. Cucamonga	0	0	0.00	2	0	0	0	0	2.0	1	0	0	0	0	1-0	3	0	0
	Oklahoma City	0	0	0.00	1	0	0	0	0	1.0	1	0	0	0	0	1-0	0	0	0
2018	R. Cucamonga	3	1	6.98	22	0	0	0	0	19.1	23	17	15	6	2	15-0	31	10	0
	Tulsa	1	0	2.84	11	0	0	0	3	12.2	6	5	4	1	0	8-1	18	1	0
	Oklahoma City	3	0	6.30	13	0	0	0	0	10.0	6	8	7	2	1	8-0	8	4	0
2019	Oklahoma City	0	0	8.16	33	0	0	0	2	32.0	29	30	29	8	8	31-1	40	9	1
	Tulsa	1	1	10.29	8	0	0	0	0	7.0	9	9	8	1	0	6-0	10	0	0
2020										Did Not	Pitch								
Minor	League Totals	8	5	6.52	115	8	0		5	118.2	100	94	86	19	21	112-3	149	34	



# SHANE BAZ

89

RHP

Shane Austin Baz (BOZ)

BATS **RIGHT** THROWS **RIGHT** HEIGHT **6'3"** WEIGHT **190**OPENING DAY AGE **21**MAJOR LEAGUE SERVICE **None** 

BORN 6/17/99 in Houston, TX

RESIDES Cypress, TX

SIGNING SCOUT Wayne Mathis (Pirates)

ACQUIRED From the Pittsburgh Pirates (as a player to be named, 8/14/18) along with RH Tyler Glasnow and OF Austin Meadows in exchange for RH Chris Archer, 7/31/18

2020 | Was part of the Rays 60-man player pool and spent the summer at the alternate training site in Port Charlotte...ranked by Baseball America as the No. 6 prospect in the Rays system following the season...the publication also tabbed him as having the Best Fastball in the organization for a second consecutive year and Best Slider in the organization for a third consecutive year.

2019 | Made 17 starts for Class-A Bowling Green in his first full season in the Rays organization... made 8 apps (1 start) for the Salt River Rafters in the Arizona Fall League, and named to the AFL Rising Stars Game...ranked by Baseball America as the No. 71 overall prospect in the minors following the season...was the No. 5 prospect in the Rays system.

2018 | Acquired from the Pirates as the player to be named from the July 31 trade involving Chris Archer...at the time of the trade, was ranked by Baseball America as the No. 4 prospect in the Pirates system...ranked by the publication as the No. 11 prospect in the Rays system following the season.

PERSONAL | Selected by the Pirates in the first round (12th overall) of the 2017 Amateur Draft out of Concordia Lutheran (Texas) High School...committed to pitch at Texas Christian University before signing with the Pirates.

# **CAREER PITCHING**

YEAR	CLUB	W	L	ERA	G	GS	CG	SHO	SV	IP	Н	R	ER	HR	HB	BB-I	SO	WP	BK
2017	GCL Pirates	0	3	3.80	10	10	0	0	0	23.2	26	12	10	2	1	14-0	19	5	0
2018	Bristol	4	3	3.97	10	10	0	0	0	45.1	45	23	20	2	3	23-0	54	11	1
	Princeton	0	2	7.71	2	2	0	0	0	7.0	11	7	6	1	1	6-0	5	1	0
2019	Bowling Green	3	2	2.99	17	17	0	0	0	81.1	63	30	27	5	5	37-0	87	10	0
2020										Did Not I	Pitch								
Minor	League Totals	7	10	3.60	39	39	0	0	0	157.1	145	72	63	10	10	80-0	165	27	1

DID YOU KNOW?

# PLAYERS INVITED TO SPRING TRAINING

<b>1998:</b> 73 players	<b>2006:</b> 63 players	<b>2014:</b> 64 players
<b>1999:</b> 76 players	<b>2007:</b> 58 players	<b>2015:</b> 62 players
<b>2000:</b> 69 players	<b>2008:</b> 56 players	<b>2016:</b> 64 players
<b>2001:</b> 69 players	<b>2009:</b> 62 players	<b>2017:</b> 65 players
<b>2002:</b> 69 players	<b>2010:</b> 57 players	<b>2018:</b> 69 players
<b>2003:</b> 73 players	<b>2011:</b> 59 players	<b>2019:</b> 67 players
<b>2004:</b> 63 players	<b>2012:</b> 59 players	<b>2020:</b> 67 players
<b>2005:</b> 64 players	<b>2013:</b> 66 players	<b>2021:</b> 77 players

ΙB



# CHRIS BETTS





### **Christopher Raymond Betts**

BATS LEFT THROWS RIGHT HEIGHT 6'2" **WEIGHT 215** 

BORN 3/10/97 in Long Beach, CA

OPENING DAY AGE 24

MAJOR LEAGUE SERVICE None RESIDES Long Beach, CA

SIGNING SCOUT Greg Whitworth (Rays)

ACQUIRED Selected in the second round of the 2015 Amateur Draft

2020 Was not part of the Rays 60-man player pool but played in the Instructional League.

2019 | Spent the entire season with Class-A Bowling Green and named to the Midwest League midseason and postseason All-Star teams...won the MWL Home Run Derby, hitting 7 HR in the first round, 9 HR in the second round and 8 HR in the third round...led the competition in homers in each round and his derby-winning bat launch was shown on SportsCenter...ranked 2nd among Rays minor leaguers with 19 HR and 73 RBI.

2018 | Spent most of the season with Short-A Hudson Valley...tied for 3rd in the New York-Penn League with 9 HR...ranked among league leaders in RBI (36, tied for 8th) and slugging pct. (.456, 6th)... named to the NYPL midseason All-Star Team.

2017 | Missed all but 3 games with bone spurs in his right elbow...made his season debut on Aug 29.

2016 | Returned from Tommy John surgery to make his organizational debut on June 24...ranked by Baseball America as the No. 26 prospect in the Rays system following the season.

2015 | Did not play after undergoing Tommy John surgery on his right elbow...the surgery was performed by Dr. James Andrews on July 23 in Gulf Breeze, Fla. ...the injury was discovered during his team physical prior to signing...ranked by Baseball America as the No. 15 prospect in the Rays system following the season.

PERSONAL | Selected out of Woodrow Wilson (Calif.) High School, which also produced firstround picks Bobby Grich (1967), Jeff Burroughs (1969), Sean Burroughs (1998) and Aaron Hicks (2008)...committed to the University of Tennessee before signing with the Rays...his father, Harold, was also a catcher and selected by the Blue Jays in the 48th round of the 1996 Amateur Draft.

YEAR	CLUB	AVG	G	AB	R	Н	2B	3B	HR	RBI	SH	SF	HB	BB-I	SO	SB	CS	GDP	OBP	SLG
2016	GCL Rays	.214	16	42	5	9	2	1	0	6	0	2	1	10-0	13	2	0	0	.364	.310
	Hudson Valley	.157	23	70	2	11	4	0	0	7	0	1	2	17-0	23	0	0	1	.333	.214
2017	GCL Rays	.429	3	7	1	3	2	0	0	1	0	0	0	1-0	1	1	0	0	.500	.714
2018	Bowling Green	.232	16	56	8	13	1	0	1	6	1	1	1	6-0	16	0	0	0	.313	.304
	Hudson Valley	.248	56	206	29	51	16	0	9	36	0	3	1	27-1	44	0	0	6	.333	.456
2019	Bowling Green	.210	110	395	60	83	14	2	19	73	0	3	7	67-1	136	3	0	5	.333	.400
2020										Dio	l Not	Play								
Minor	Loague Totale	210	224	776	105	170	20		-20	120		10	12	120.2	222		_	12	225	290



# RYAN BOLDT

87

RESIDES Pompano Beach, FL

OF

### **Ryan Andrew Boldt**

BATS LEFT THROWS RIGHT HEIGHT 6'2" WEIGHT 210

OPENING DAY AGE 26

MAJOR LEAGUE SERVICE None

BORN 11/22/94 in Red Wing, MN SIGNING SCOUT Matt Alison (Rays)

ACQUIRED Selected in the second round of the 2016 Amateur Draft

**2020** | Was not part of the Rays 60-man player pool but played in the Instructional League.

2019 Did not play due to a right elbow strain.

2018 | Named to the Southern League midseason All-Star Team...hit a career-high 7 HR in 62 games before a season-ending left foot fracture...tied for 8th among Rays minor leaguers with 6 3B...played for the Peoria Javelinas in the Arizona Fall League.

2017 | Named to the Florida State League postseason All-Star Team in his first full professional season...ranked among Rays minor leaguers in hits (130, tied for 5th), RBI (62, tied for 7th) and stolen bases (23, tied for 4th)...named FSL Player of the Week for July 10-16, batting .615 (8-for-13) with 3 2B, 1 HR and 4 RBI...ranked by Baseball America as the No. 18 prospect in the Rays system following the season, up from No. 22 the season prior.

PERSONAL | Became the highest-drafted position player out of the University of Nebraska since Alex Gordon in 2005...previously selected by the Red Sox in the 22nd round of the 2013 Amateur Draft out of Red Wing (Minn.) High School, but did not sign...missed his senior season of high school with a torn meniscus...threw left-handed until age 11 when he fractured his left elbow on a throw.

# **CAREER BATTING**

YEAR	CLUB	AVG	G	AB	K	н	28	3B	HK	KBI	SH	SF	HB	RR-I	50	SB	CS	GDP	ORP	SLG
2016	Hudson Valley	.218	43	170	17	37	5	1	1	15	0	1	5	10-0	24	8	9	1	.280	.276
2017	Charlotte	.295	120	440	60	130	22	6	5	62	2	6	7	39-1	89	23	6	8	.358	.407
2018	Montgomery	.274	62	241	40	66	12	6	7	34	0	3	5	24-1	58	12	2	2	.348	.461
2019									li	njured	–Did	Not P	lay							
2020										Dic	Not	Play								
Minor	League Totals	.274	225	851	117	233	39	13	13	111	2	10	17	73-2	171	43	17	11	.396	.340

### DID YOU KNOW

# RAYS & MLB VISIT CUBA

On March 20-22, 2016, the Rays traveled to Havana, Cuba, after being selected via lottery to be the first Major League Baseball team to visit Cuba since the 1999 Orioles. The voyage coincided with the historic diplomatic visit of President Barack Obama, the first sitting U.S. President to visit Cuba since Calvin Coolidge in 1928. Among the 55,000 in attendance at Estadio Latinoamericano for the March 21 contest were many dignitaries, including President Obama and the First Lady, Cuban President Raúl Castro, Cuban-born stars Luis Tiant and José Cardenal, MLB Commissioner Rob Manfred, Derek Jeter and Joe Torre. The Rays defeated the Cuban National Team, 4-1.

There were 22 Cuban-born players on 2020 Opening Day rosters, the 3rd-most of any country behind the U.S. and Venezuela. The Rays have had 13 Cuban-born players in franchise history, including Randy Arozarena and Yandy Díaz.





# ADRIAN DE HORTA

73

RHP



### Adrian Sebastian De Horta

BATS **RIGHT** THROWS **RIGHT** 

HEIGHT 6'3"

WEIGHT 215

OPENING DAY AGE **26** 

MAJOR LEAGUE SERVICE None

BORN 3/13/95 in La Puente, CA

RESIDES La Puente, CA

SIGNING SCOUT Brent Mayne (Padres)

ACQUIRED Signed as a free agent, 1/30/21

**2020** | Was part of the Angels 60-man player pool and spent the summer at the alternate training site at Long Beach State University.

2019 | Split the season between Double-A Mobile and Triple-A Salt Lake, earning a May 6 promotion...went 0-2 with a 5.47 ERA (49.1-IP, 30-ER) in 16 apps (6 starts) between the two levels...pitched an immaculate 7th inning in his season debut... made two rehab starts for the AZL Angels after missing a month with a head contusion.

2018 | Signed with the Angels on March 22 and went 0-2 with a 5.08 ERA (44.1-IP, 25-ER) in 12 starts spanning three levels...missed a month of the season due to right shoulder impingement.

**2017** | Limited to 14 apps (12 starts) in his last season in the Padres organization due to right

shoulder and right elbow injuries...went 5-1 with a 4.43 ERA (65-IP, 32-ER) spanning the Class-A and Double-A levels.

2016 | Began a rehab assignment on July 14, returning from a right chest strain...reinstated on July 21 and spent the season with Short-A Tri-City.

2015 | Started the season with the AZL Padres on a rehab assignment for right biceps tendinitis... reinstated on July 20 and pitched for Tri-City... went 2-3 with a 4.98 ERA (56-IP, 31-ER) in 15 apps (10 starts) between the two levels.

**2014** | Went 1-4 with a 5.35 ERA (77.1-IP, 46-ER) in 25 apps (18 starts) in his first full season.

**PERSONAL** | Selected by the Padres in the eighth round out of South Hills (Calif.) High School...committed to Cal State Fullerton before signing.

YEAR	CLUB	W	L	ERA	G	GS	CG	SHO	SV	IP	н	R	ER	HR	НВ	BB-I	SO	WP	BK
2013	AZL Padres	0	2	4.06	12	11	0	0	0	31.0	28	15	14	1	1	13-0	40	7	0
2014	Fort Wayne	0	2	5.32	12	11	0	0	0	47.1	49	31	28	2	3	38-0	36	7	1
	Eugene	1	2	5.40	13	7	0	0	0	30.0	28	24	18	2	2	30-0	26	4	0
2015	AZL Padres	0	2	8.83	7	2	0	0	0	17.1	23	20	17	0	2	10-0	17	8	1
	Tri-City	2	1	3.26	8	8	0	0	0	38.2	25	14	14	3	3	20-0	36	4	1
2016	AZL Padres	0	0	0.00	2	0	0	0	0	3.2	2	0	0	0	0	2-0	4	0	0
	Tri-City	2	2	3.95	9	1	0	0	0	27.1	24	18	12	1	0	7-0	25	6	0
2017	Lake Elsinore	3	1	4.89	8	7	0	0	0	35.0	35	26	19	4	1	11-0	42	5	1
	San Antonio	1	0	2.25	1	0	0	0	0	4.0	2	1	1	1	1	2-0	6	0	0
	Fort Wayne	1	0	4.15	5	5	0	0	0	26.0	23	12	12	3	1	14-0	21	1	0
2018	AZL Angels	0	0	5.40	2	2	0	0	0	5.0	6	6	3	1	3	1-0	6	1	0
	Orem	0	0	0.00	1	1	0	0	0	4.0	4	0	0	0	0	0-0	3	1	0
	Inland Empire	0	2	5.60	9	9	0	0	0	35.1	42	25	22	6	2	16-0	39	5	0
2019	Mobile	0	0	2.03	3	2	0	0	0	13.1	7	3	3	1	0	8-0	23	0	0
	Salt Lake	0	2	6.75	13	4	0	0	1	36.0	32	27	27	10	1	24-0	47	2	1
	AZL Angels	0	0	3.00	2	2	0	0	0	3.0	2	1	1	0	0	1-0	6	0	0
2020										Did Not	Pitch								
Minor	League Totals	10	16	4.82	107	72	0	0	1	357.0	332	223	191	35	20	197-0	377	51	5



# XAVIER EDWARDS

90

INF

Xavier James Edwards (EX-avier)

BATS SWITCH THROWS RIGHT

HEIGHT 5'9"

WEIGHT **175** 

BORN 8/9/99 in Mineola, NY

OPENING DAY AGE 21

MAJOR LEAGUE SERVICE None

BORN 6/9/99 In Mineola, N I

RESIDES Wellington, FL

SIGNING SCOUT Brian Cruz (Padres)

ACQUIRED From the San Diego Padres along with OF Hunter Renfroe and a player to be named (INF Esteban Quiroz) in exchange for OF Tommy Pham and INF Jake Cronenworth, 12/6/19

**2020** | Added to the Rays 60-man player pool on Aug 14 and spent the summer at the alternate training site in Port Charlotte...ranked by *Baseball America* as the No. 8 prospect in the Rays system following the season.

2019 | Hit .322/.375/.396 (162-for-503) with 18 2B, 8 3B, 1 HR, 43 RBI and 34 SB in 123 games between Class-A Fort Wayne and Class-A Lake Elsinore... led Padres minor leaguers in hits and tied for 2nd in steals...struck out 54 times in 561 PA, and his swing-and-miss rate was the lowest among all teenagers in the minors...named to the Midwest League midseason and postseason All-Star teams...named to the Padres Organizational All-Star Team by MLB. com...acquired by the Rays on Dec 6 in the trade involving Hunter Renfroe and Tommy Pham... ranked by Baseball America as the No. 85 overall

prospect in the minors following the season...was the No. 8 prospect in the Rays system...the publication also tabbed him as the Best Defensive Second Baseman in the MWL in its Best Tools survey.

2018 | In his first professional season, hit .346/.453/.409 (55-for-159) with 22 SB in 45 games between the Rookie-level AZL Padres and Short-A Tri-City... ranked by *Baseball America* as the No. 21 prospect in the Padres system following the season.

PERSONAL | Selected by the Padres in the first round (38th overall) of the 2018 Amateur Draft out of North Broward Prep in Coconut Creek, Fla....committed to play at Vanderbilt University before signing with the Padres.

# **CAREER BATTING**

YEAR	CLUB	AVG	G	AB	R	Н	2B	3B	HR	RBI	SH	SF	HB	BB-I	SO	SB	CS	GDP	OBP	SLG
2018	AZL Padres 1	.384	21	73	19	28	4	1	0	11	1	1	0	13-0	10	12	1	0	.471	.466
	Tri-City	.314	24	86	21	27	4	0	0	5	2	0	1	18-1	15	10	0	0	.438	.360
2019	Fort Wayne	.336	77	307	44	103	13	4	1	30	2	4	1	30-2	35	20	9	3	.392	.414
	Lake Elsinore	.301	46	196	32	59	5	4	0	13	5	1	1	14-1	19	14	2	4	.349	.367
2020										Dio	l Not	Play								
Minor	Leanue Totals	328	168	662	116	217	26	9		59	10	6	-3	75-4	79	56	12		395	300

### DID YOU KNOW?

### **ACTIVE ROSTER LIMITS**

For 2021, the active roster limit for Opening Day through Aug 31–as well as postseason games—is 26 players. From Sep 1 through the end of the regular season (including tiebreaker games), all clubs must carry 28 players on the active roster. Teams are permitted to carry up to five additional taxi squad players on all road trips. The previous "26th Man Rule" for doubleheaders has been replaced by the "27th Man Rule" through August and "29th Man Rule" beginning in September.

┨┰҇҈ҕ┠



# CHRIS **ELLIS**

86

RHP

WEIGHT 210



### **Christopher John Ellis**

BATS LEFT THROWS RIGHT HEIGHT 6'5"

MAJOR LEAGUE SERVICE 13 days

OPENING DAY AGE 28

IVIAJOR LEAGUE SERVICE 13 U

BORN 9/22/92 in Birmingham, AL

RESIDES Birmingham, AL

SIGNING SCOUT J.T. Zink (Angels)

ACQUIRED Signed as a free agent, 12/21/20

2020 | Released by the Cardinals on May 27 and was not part of a 60-man player pool...went 1-0 with a 2.35 ERA (23-IP, 6-ER) and 24 SO in 5 apps (4 starts) for the Gigantes del Cibao in the Dominican Winter League.

2019 | Made the Royals Opening Day roster and made his major league debut with a scoreless 9th inning of a 6-3 loss on March 31 vs. CWS...designated for assignment after the game and returned to the Cardinals organization, where he spent the rest of the season with Triple-A Memphis.

2018 | Went 10-4 with a 3.93 ERA (132.2-IP, 58-ER) in 31 apps (21 starts) between Double-A Springfield and Memphis, with a June 10 promotion...named to the Texas League midseason All-Star Team... tied for 2nd among Cardinals minor leaguers with 10 wins and ranked 3rd with 124 SO...selected by the Rangers and traded to the Royals in the major league phase of the Rule 5 Draft.

2017 | Went 7-12 with a 5.29 ERA (131-IP, 77-ER) in a combined 30 apps (22 starts) between Memphis and Springfield...tied for 8th in the Texas League with 9 losses...ranked 5th among Cardinals minor leaguers with 126 SO.

2016 | Split his only season in the Braves organization between Double-A Mississippi and Triple-A Gwinett and named to the Southern League midseason All-Star Team...went 12-9 with a 4.49 ERA (146.1-IP, 73-ER) in 28 starts between the two levels...led Braves minor leaguers in wins and starts, ranked 2nd in innings and 5th with 126 SO...made 6 starts for the Salt River Rafters in the Arizona Fall League...traded to the Cardinals as part of the package for left-handed pitcher Jaime García on Dec 1.

2015 | Led the California League with 70 SO at the time of his June 8 promotion to Double-A Arkansas...went 11-9 with a 3.90 ERA (140.2-IP, 61-ER) in 26 starts between the two levels...traded by the Angels to the Braves in the Andrelton Simmons deal in November.

PERSONAL | Selected by the Angels in the third round of the 2014 Amateur Draft out of the University of Mississippi...helped the Rebels reach the College World Series for the first time in 42 years as a junior...pitched out of the bullpen for his first two seasons...selected by the Dodgers in the 50th round of the 2011 Amateur Draft out of Spain Park (Ala.) High School, but did not sign.

YEAR	CLUB	W	L	ERA	G	GS	CG	SHO	SV	IP	н	R	ER	HR	НВ	BB-I	50	WP	BK
2014	Orem	0	1	6.89	9	2	0	0	0	15.2	17	12	12	2	2	8-0	16	2	0
2015	Inland Empire	4	5	3.88	11	11	1	1	0	62.2	53	27	27	6	1	20-0	70	2	0
	Arkansas	7	4	3.92	15	15	0	0	0	78.0	77	42	34	9	3	43-0	62	3	1
2016	Mississippi	8	2	2.75	13	13	0	0	0	78.2	54	24	24	2	5	35-0	61	2	0
	Gwinnett	4	7	6.52	15	15	2	1	0	67.2	68	50	49	4	7	52-1	65	5	0
2017	Memphis	2	3	7.88	11	5	0	0	0	32.0	42	31	28	7	4	15-0	31	2	0
	Springfield	5	9	4.45	19	17	0	0	0	99.0	98	51	49	7	8	32-1	95	6	0
2018	Springfield	4	0	4.19	15	7	0	0	2	53.2	46	27	25	6	2	16-0	56	4	0
	Memphis	6	4	3.76	16	14	0	0	0	79.0	72	36	33	7	4	21-0	68	5	1
2019	Kansas City	0	0	0.00	1	0	0	0	0	1.0	1	0	0	0	0	1-0	0	0	0
	Memphis	5	5	7.18	40	7	0	0	1	79.0	98	65	63	13	8	47-1	82	11	0
2020										Did Not	Pitch								
Minor	League Totals	45	40	4.80	164	106	3	2	3	645.1	625	365	344	63	44	289-3	606	42	2
Maior	League Totals	0	0	0.00	1	0	0	0	0	1.0	1	0	0	0	0	1-0	0	0	0



# **DIETRICH ENNS**

**Dietrich Enns** 

HEIGHT 6'1" BATS LEFT THROWS LEFT **WEIGHT 215** OPENING DAY AGE 29 MAJOR LEAGUE SERVICE 27 days

BORN 5/16/91 in Frankfort, IL

**RESIDES Frankfort, IL** 

SIGNING SCOUT Mike Gibbons (Yankees)

ACQUIRED Signed as a free agent, 8/18/20

2020 | Released by the Mariners on May 27...went 2-0 with a 1.00 ERA (18-IP, 2-ER) and 33 SO in 4 apps (3 starts) for the Tully Monsters in independent ball...signed by the Rays on Aug 18 and added to the 60-man player pool...was on the taxi squad for the Aug 28-Sep 2 and Sep 17-23 road trips.

2019 Ranked 2nd among Padres minor leaguers with 11 wins and 137 IP...tied for 2nd in the Pacific Coast League in both wins and losses (11)...yielded 37 HR, most in the Pacific Coast League.

2018 | Split the season between Triple-A Rochester and Double-A Chattanooga, going 9-12 with a 4.60 ERA (129-IP, 66-ER) in 25 apps (22 starts)...signed by the Padres on Nov 28...made 7 starts for the Bravos de Margarita in the Venezuelan Winter League.

2017 | Split the season between the Yankees and Twins organizations...sent to the Twins at the trade deadline for lefthander Jaime García...recalled by the Twins on Aug 10 and started in his major league debut that night at MIL...went 2.1 IP and received no decision, yielding a 2nd-inning solo

homer to Keon Broxton and a 3rd-inning basesloaded walk to his last batter faced.

2016 | Went 14-4 with a 1.73 ERA (135-IP. 26-ER) in 26 apps (22 starts) between Double-A Trenton and Triple-A Scranton/Wilkes-Barre...tied for 1st among Yankees minor leaguers in wins...named to the Eastern League midseason All-Star Team.

2015 | Began a rehab assignment with the GCL Yankees on June 23...reinstated on July 12 and spent the rest of the season with Class-A Tampa.

2014 | Made 13 apps (1 start) for Tampa before an elbow injury required Tommy John surgery.

2013 | Went 4-6 with a 2.94 ERA (82.2-IP. 27-ER) in 28 apps (8 starts) between Class-A Charleston and Tampa...ranked 7th among Yankees minor leaguers with 112 SO...named to the South Atlantic League midseason All-Star Team.

PERSONAL | Selected by the Yankees in the 19th round of the 2012 Amateur Draft out of Central Michigan University...went 17-3 with a 2.39 ERA (158.1-IP, 42-ER) in three seasons there.

YEAR	CLUB	W	L	ERA	G	GS	CG	SHO	SV	IP	Н	R	ER	HR	HB	BB-I	SO	WP	BK
2012	Staten Island	2	0	2.11	22	0	0	0	0	42.2	34	10	10	0	0	15-0	33	0	1
2013	Charleston	4	1	0.61	19	1	0	0	1	44.1	23	5	3	0	3	14-0	69	0	0
	Tampa	0	5	5.63	9	7	0	0	0	38.1	36	34	24	4	2	21-0	43	1	0
2014	Tampa	3	2	1.42	13	1	0	0	0	25.1	16	4	4	1	1	10-0	26	1	0
2015	GCL Yankees 2	1	0	0.00	3	3	0	0	0	11.1	6	2	0	0	0	6-0	15	0	0
	Tampa	1	1	0.76	10	9	0	0	0	47.1	27	10	4	0	1	14-0	40	4	0
2016	Trenton	7	2	1.93	12	12	1	0	0	70.0	55	15	15	3	1	30-0	74	0	0
	Scranton/W-B	7	2	1.52	14	10	0	0	1	65.0	47	13	11	3	2	26-0	50	1	0
2017	Scranton/W-B	1	1	2.29	7	7	0	0	0	39.1	30	11	10	1	2	10-0	37	0	0
	GCL Yankees East	1	0	0.00	1	0	0	0	0	6.0	2	0	0	0	0	0-0	10	1	0
	Rochester	0	1	2.31	3	1	1	0	1	11.2	13	3	3	2	0	4-0	9	0	0
	Minnesota	0	0	6.75	2	1	0	0	0	4.0	7	4	3	2	0	1-0	2	0	0
2018	Rochester	5	7	5.14	14	13	1	0	0	68.1	76	40	39	8	3	30-0	45	4	0
	Chattanooga	4	5	4.01	11	9	0	0	0	60.2	60	28	27	4	0	13-0	61	3	0
2019	El Paso	11	11	6.70	28	25	0	0	0	137.0	182	108	102	37	2	56-0	105	6	0
2020	Tully (IND)	2	0	0.72	5	4	0	0	0	25.0	11	2	2	0	0	1-0	42	0	0
Minor	League Totals	47	38	3.40	166	98	3	0	3	667.1	607	283	252	63	17	249-0	617	21	1
Major	League Totals	0	0	6.75	2	1	0	0	0	4.0	7	4	3	2	0	1-0	2	0	0



# WANDER FRANCO

5

INF

B

Wander Samuel Franco Aybar (WAHN-der FRAHN-co)

BATS SWITCH

THROWS RIGHT

HEIGHT 5'10" WEIGHT 190

OPENING DAY AGE 20

MAJOR LEAGUE SERVICE None

BORN 3/1/01 in Baní, DR

RESIDES Baní, DR

SIGNING SCOUT Carlos Rodriguez and Daniel Santana (Rays)

ACQUIRED Signed as a free agent, 7/2/17

2020 | Was part of the Rays 60-man player pool and spent the summer at the alternate training site in Port Charlotte...was also part of the Rays 40-man player pool for the postseason...shut down after 5 games for the Leones del Escogido in the Dominican Winter League with shoulder soreness and biceps inflammation...for a second straight year, ranked by Baseball America and MLB. com as the No. 1 overall prospect in the minors following the season...became the fourth player to rank as Baseball America's top prospect in consecutive years, joining Bryce Harper (2011-12), Joe Mauer (2004-05) and Andruw Jones (1996-97)... the publication also tabbed him as the Best Hitter for Average and Best Strike-Zone Judgment in the organization for a third consecutive year.

2019 Named Minor League Player of the Year by the Rays Baseball Operations department, batting .327/.398/.487 (139-for-425) with 27 2B, 7 3B, 9 HR and 53 RBI in 114 games between Class-A Bowling Green and Class-A Charlotte...led Rays minor leaguers with 82 runs and tied for 1st in hits...named to the Midwest League midseason All-Star Team and earned postseason honors in both the MWL and Florida State League...played in the Futures Game in July at Progressive Field, batting leadoff for the AL team...at the time of his June 25 promotion to Charlotte, ranked among MWL leaders in avg. (.318, 2nd), on-base pct. (.390, 4th), extra-base hits (27, tied for 4th) and slugging pct. (.506, 6th)...from his Stone Crabs debut through season's end, led the FSL with a .339 avg. and .408 OBP, ranked 2nd with 40 runs and 3rd with a .464

SLG...became the fifth shortstop to earn the No. 1 overall prospect ranking from Baseball America, joining Corey Seager (2016), Jurickson Profar (2013), Alex Rodriguez (1995) and Chipper Jones (1993)...the publication also tabbed him as the Best Batting Prospect, Best Strike-Zone Judgment and Most Exciting Player in the MWL in its Best Tools survey...was the youngest player to land atop MLB. com's rankings since they began in 2004.

2018 Named the Appalachian League Player of the Year...named Most Valuable Player for Rookielevel Princeton by the Rays Baseball Operations department...named to the Appalachian League postseason All-Star Team after leading the league with 85 hits, 57 RBI (tied) and 142 total bases...tied for 2nd with 28 XBH, ranked 3rd with a .587 SLG and 4th with a .351 avg., which was 2nd among Rays minor leaguers...hit for the cycle on July 14, recorded a 25-game hitting streak from June 23-July 25 and a 53-game on-base streak from June 23-Aug 24...named the Rays Minor League Hitter of the Month for both July and August...named Baseball America's Breakout Prospect of the Year and to its Minor League All-Star Team...ranked by Baseball America as the No. 4 overall prospect in the minors following the season.

PERSONAL | Ranked as the top international prospect eligible to sign in 2017 by Baseball America and MLB.com...is the nephew of former major league infielders Willy Aybar and Erick Aybar... has two older brothers, both also named Wander... his father, also named Wander, was a professional player in the White Sox system.

YEAR	CLUB	AVG	G	AB	R	Н	2B	3B	HR	RBI	SH	SF	НВ	BB-I	50	SB	CS	GDP	OBP	SLG
2018	Princeton	.351	61	242	46	85	10	7	11	57	0	2	2	27-1	19	4	3	5	.418	.587
2019	Bowling Green	.318	62	233	42	74	16	5	6	29	0	7	2	30-1	20	14	9	2	.390	.506
	Charlotte	.339	52	192	40	65	11	2	3	24	0	5	0	26-2	15	4	5	4	.408	.464
2020										Dio	l Not	Play								
Minor	League Totals	.336	175	667	128	224	37	14	20	110	0	14	4	83-4	54	22	17	11	.405	.523



# MOISÉS **GÓMEZ**

93

OF

Moisés Manuel Gómez Salcedo

BATS **RIGHT** THROWS **RIGHT** 

HEIGHT **5'11"** 

WEIGHT 200

OPENING DAY AGE **22** 

MAJOR LEAGUE SERVICE None

BORN 8/27/98 in Caracas, VEN

RESIDES Guatire, VEN

SIGNING SCOUT Juan Castillo and Ronnie Blanco (Rays)

ACQUIRED Signed as a free agent, 4/28/15

2020 | Was not part of the Rays 60-man player pool but played in the Instructional League... ranked by *Baseball America* as the No. 22 prospect in the Rays system following the season...the publication also tabbed him as the Best Power Hitter in the organization for a second consecutive year.

2019 | His 66 RBI ranked 3rd in the Florida State League and 3rd among Rays minor leaguers...tied for 4th in the FSL with 16 HR, and ranked 2nd with 44 XBH and 6th with 172 total bases...ranked by Baseball America as the No. 14 prospect in the Rays system following the season.

2018 | Named to the Midwest League midseason and postseason All-Star teams...led the MWL with 34 2B, 60 XBH, 82 RBI and 237 total bases, ranked

2nd with a .503 SLG and 4th with 19 HR...ranked 2nd among Rays minor leaguers with 82 RBI and tied for 4th with 19 HR...named to the Rays Organizational All-Star Team by MLB.com...played 35 games for the Navegantes del Magallanes, batting .248 (31-for-125) with 6 HR and 26 RBI to earn Venezuelan Winter League Rookie of the Year honors...ranked by Baseball America as the No. 10 prospect in the Rays system following the season.

**2017** | Was successful on 90.9 pct. (10 of 11) of stolen base attempts with Rookie-level Princeton.

**2016** | Spent the entire season with the GCL Rays, batting .303 (20-for-66) in his last 18 games.

**2015** | Tied for 2nd in the Venezuelan Summer League with 6 HR and ranked 3rd in avg.

# **CAREER BATTING**

YEAR	CLUB	AVG	G	AB	R	Н	2B	3B	HR	RBI	SH	SF	HB	BB-I	SO	SB	CS	GDP	OBP	SLG
2015	VSL Rays	.317	47	180	38	57	10	2	6	34	1	2	1	23-1	28	9	4	3	.393	.494
2016	GCL Rays	.220	47	168	20	37	9	3	1	10	0	2	1	12-0	37	4	3	3	.273	.327
2017	Princeton	.275	53	211	37	58	11	0	5	28	0	1	4	13-0	52	10	1	2	.328	.398
2018	Bowling Green	.280	122	471	67	132	34	7	19	82	0	8	3	34-0	137	4	3	11	.328	.503
2019	Charlotte	.220	119	428	55	94	26	2	16	66	0	10	3	48-2	164	3	3	2	.297	.402
2020										Dic	Not	Play								
Minor	Loague Totale	250	200	1/150	217	279	00	1/	47	220		22	12	120.2	/110	30	1/	21	220	127

DID YOU KNOW

## THREE-BATTER MINIMUM

Beginning in 2020, the starting pitcher and any relief pitcher must pitch to a minimum of three batters, until the batters are retired or reach base, or until the half-inning is over. An exception exists if the substitute pitcher sustains injury or illness which, in the Crew Chief's judgment, incapacitates him from pitching. This rule was created in an effort to reduce the number of pitching changes and, in turn, cut down the average game time.





# TRISTAN GRAY



INF



### **Tristan Colby Gray**

BATS <b>LEFT</b>	THROWS RIGHT	HEIGHT 6'3"	WEIGHT <b>215</b>	
OPENING DAY AGE 25		MAJOR LEAG	UE SERVICE <b>None</b>	

BORN 3/22/96 in Houston, TX

RESIDES Missouri City, TX

SIGNING SCOUT Wayne Mathis (Pirates)

ACQUIRED From the Pittsburgh Pirates along with RH Daniel Hudson and cash considerations in exchange for OF Corey Dickerson, 2/22/18

2020 | Reassigned from major league spring training to minor league camp on March 8...suffered a right hand fracture on March 6...underwent surgery on March 10, performed by Dr. Doug Carlan... was not part of the Rays 60-man player pool but played in the Instructional League.

2019 | Hit a career-high 17 HR, which tied for 5th among Rays minor leaguers and tied for 8th in the Southern League...also ranked among the organization's and SL's Top 10 with 64 RBI and 61 BB... named the Rays Minor League Hitter of the Month for August, batting .288 (21-for-73) with 8 HR and 20 RBI...named SL Player of the Week for Aug 12-18, batting .375 (6-for-16) with homers in three consecutive games at Jackson (D-backs).

2018 | Acquired by the Rays during spring training and spent the season with Class-A Charlotte...led the Florida State League with 38 2B and 53 XBH, and ranked 4th with 69 RBI...named FSL Player of the Week for July 30-Aug 5, batting .296 (8-for-27) with 3 HR and 11 RBI...recorded a career-high 7 RBI

in his multi-HR game on Aug 5 at Dunedin (Blue Jays)...hit .321/.410/.583 (50-for-156) with 10 HR and 41 RBI in 39 games for the Perth Heat in the Australian Baseball League.

2017 | Began his professional career with Short-A West Virginia in the New York-Penn League...was the Top Star in the NYPL All-Star Game...tied for the league lead with 25 XBH, ranked 2nd with 37 RBI, 3rd with 101 total bases and tied for 7th with 7 HR...ranked by Baseball America as the No. 19 prospect in the NYPL following the season.

PERSONAL | Selected by the Pirates in the 13th round of the 2017 Amateur Draft out of Rice University...reached base safely in the last 29 games of his junior season, helping the Owls win the Conference USA championship and advance to regionals...hit .382/.432/.794 (13-for-34) with 4 HR and 8 RBI over eight postseason games...previously selected by the Mets in the 37th round of the 2014 Amateur Draft out of Lawrence E. Elkins (Texas) High School, but did not sign.

YEAR	CLUB	AVG	G	AB	R	Н	2B	3B	HR	RBI	SH	SF	HB	BB-I	SO	SB	CS	GDP	OBP	SLG
2017	West Virginia	.269	53	208	28	56	12	6	7	37	3	3	1	19-0	32	5	7	5	.329	.486
2018	Charlotte	.238	118	449	71	107	38	2	13	69	0	5	3	39-1	113	5	5	4	.300	.419
2019	Montgomery	.225	122	418	59	94	16	5	17	64	1	6	9	61-2	92	2	10	3	.332	.409
2020										Dio	l Not	Play								
Minor	League Totals	.239	293	1075	158	257	66	13	37	170	4	14	13	119-3	237	12	22	12	.319	.428

# LOUIS HEAD

99

RESIDES Katy, TX

RHP

Louis Gibson Head

BATS RIGHT THROWS RIGHT HEIGHT 6'1" WEIGHT 180

OPENING DAY AGE 30 MAJOR LEAGUE SERVICE None

BORN **4/23/90 in Houston, TX**SIGNING SCOUT **Kyle Van Hook (Indians)** 

ACQUIRED Signed as a free agent, 2/11/21

2020 | Signed by the Mariners on Feb 5...released on May 27; was not part of a 60-man player pool.

2019 | Made 15 apps between Double-A Tulsa and Triple-A Oklahoma City and 7 apps (4 starts) on a rehab assignment in the Arizona League...missed extended time with a left hamstring strain.

2018 | Limited to 15 apps for Triple-A Columbus due to stints on the injured list for right shoulder inflammation and a right shoulder strain...signed by the Dodgers on Dec 1.

2017 | Tied for 7th in the International League with 50 apps...ranked 7th among Indians minor leaguers with 7 saves...made 10 apps for the Gigantes del Cibao in the Dominican Winter League.

 $\begin{tabular}{ll} \bf 2016 & | Spent the entire season with Double-A \\ Akron and named to the Eastern League midseason All-Star Team...tied for 8th among Indians \\ minor leaguers with 6 saves. \\ \end{tabular}$ 

2015 | Tied for 6th in the Eastern League with 47 apps, which ranked 2nd on the team.

2014 | Split the season between Class-A Carolina and Akron, going 1-4 with a 2.70 ERA (56.2-IP, 17-ER) in 46 apps...ranked 7th in the Carolina League with 9 saves...made 10 apps for the Peoria Javelinas in the Arizona Fall League.

2013 | Went 4-4 with a 2.48 ERA (69-IP, 19-ER) in 47 apps between three levels...began the season with Class-A Lake County and was named to the Midwest League midseason All-Star Team.

2012 | Began his professional career with Short-A Mahoning Valley...promoted to Lake County on July 14 and finished the season there.

**PERSONAL** | Selected by the Indians in the 18th round of the 2012 Amateur Draft out of Texas State University...played two seasons at Texas Tech before transferring.

YEAR	CLUB	W	L	ERA	G	GS	CG	SHO	SV	IP	Н	R	ER	HR	HB	BB-I	SO	WP	BK
2012	Mahoning Valley	0	2	2.03	7	0	0	0	3	13.1	10	4	3	0	0	1-0	15	0	0
	Lake County	2	0	3.78	15	0	0	0	0	33.1	38	21	14	6	1	7-0	28	4	0
2013	Lake County	0	2	1.82	25	0	0	0	5	29.2	27	14	6	0	0	10-1	23	3	0
	Columbus	0	0	0.00	1	0	0	0	0	1.2	2	0	0	0	0	2-0	2	0	0
	Carolina	4	2	3.11	21	0	0	0	3	37.2	33	13	13	4	1	3-0	41	1	0
2014	Carolina	0	3	2.21	17	0	0	0	9	20.1	10	5	5	0	2	7-2	34	0	0
	Akron	1	1	2.97	29	0	0	0	3	36.1	35	14	12	3	1	16-0	39	4	0
2015	Akron	3	3	4.03	47	0	0	0	0	60.1	54	27	27	2	1	33-1	59	6	0
2016	Akron	2	1	2.66	45	0	0	0	6	67.2	56	23	20	3	1	18-0	61	5	0
2017	Columbus	3	2	3.23	50	0	0	0	7	61.1	50	22	22	2	2	28-2	65	5	0
2018	Columbus	1	1	12.64	15	0	0	0	0	15.2	28	24	22	3	3	10-0	20	2	0
2019	Tulsa	2	1	3.38	6	0	0	0	1	10.2	9	5	4	1	2	3-0	16	2	0
	Oklahoma City	1	0	8.25	9	0	0	0	0	12.0	20	11	11	2	0	7-0	14	1	0
	AZL Dodgers 2	0	1	9.82	5	2	0	0	0	7.1	13	8	8	1	0	3-0	8	0	0
	AZL Dodgers 1	0	0	0.00	2	2	0	0	0	2.2	2	0	0	0	1	0-0	2	0	0
2020										Did No	t Pitch								
Minor	League Totals	19	19	3.67	294	4			37	410.0	387	191	167	27	15	148-6	427	33	

# DAVID **HESS**

**47** 

RHP



### **David James Hess**

BATS RIGHT THROWS RIGHT HEIGHT 6'1" WEIGHT 215

OPENING DAY AGE **27** 

MAJOR LEAGUE SERVICE 1 year, 146 days

BORN 7/10/93 in Pembroke Pines, FL

RESIDES Simpsonville, SC

SIGNING SCOUT Adrian Dorsey (Orioles)

ACQUIRED Signed as a free agent, 11/19/20

**2020** | Made the Orioles Opening Day roster for a second consecutive year and totaled 3 apps over three stints in the majors...spent the rest of the season at the alternate training site in Bowie.

2019 | Made 23 apps (14 starts) over five stints with the Orioles...after pitching out of the bullpen on Opening Day, was used exclusively as a starter from April 1–June 12...on April 1 at TOR, was replaced after 6.1 hitless innings and joined Jason Hammel (7 IP) in 2012 as the only Orioles since Stats LLC data is available (1974) to have a no-hit bid of at least 6.1 innings in his first start of a season.

2018 | Was with the Orioles for four stints, his first career major league action, including July 25 through the end of the season...made his major league debut as the 26th Man on May 12 vs. TB (G1) and became the first Oriole to start and win his major league debut since Mike Wright in 2015... yielded 3 runs in 6 IP, with all 3 runs coming on a Matt Duffy homer in the 1st inning.

2017 | Ranked among Eastern League leaders in wins (11, tied for 3rd) and strikeouts (123, 3rd)... tied for 1st among Orioles minor leaguers in wins and innings (154.1) and ranked 2nd in strikeouts... ranked by Baseball America as the No. 15 prospect in the Orioles system following the season.

2016 | Led the Eastern League with 13 losses.

2015 | Split the season between Class-A Frederick and Double-A Bowie, going 10-5 with a 3.64 ERA (143.1-IP, 58-ER)...named the Orioles Minor League Pitcher of the Month for both July and August... went 2-0 with a 0.64 ERA (14-IP, 1-ER) in two playoff starts for the Eastern League champions.

**2014** Named to the New York-Penn League midseason All-Star Team in his professional debut.

PERSONAL | Selected by the Orioles in the fifth round of the 2014 Amateur Draft out of Tennessee Tech...pitched out of the bullpen in his first two seasons but worked as a starter as a junior.

YEAR	CLUB	W	L	ERA	G	GS	CG	SHO	SV	IP	Н	R	ER	HR	HB	BB-I	SO	WP	BK
2014	Aberdeen	2	1	3.20	8	5	0	0	0	25.1	22	9	9	1	2	8-0	24	0	0
	Delmarva	0	0	3.38	2	2	0	0	0	8.0	7	3	3	0	0	0-0	12	1	0
2015	Frederick	9	4	3.58	26	25	1	1	0	133.1	112	53	53	8	3	53-2	110	12	0
	Bowie	1	1	4.50	2	2	0	0	0	10.0	10	5	5	0	0	4-0	12	1	0
2016	Bowie	5	13	5.37	25	24	1	0	0	127.1	162	90	76	19	3	39-0	85	11	0
2017	Bowie	11	9	3.85	27	26	0	0	0	154.1	137	75	66	16	2	53-1	123	1	0
2018	Norfolk	3	2	3.15	9	9	0	0	0	45.2	38	16	16	3	0	19-0	44	1	0
	Baltimore	3	10	4.88	21	19	0	0	0	103.1	106	64	56	22	8	37-2	74	3	1
2019	Baltimore	1	10	7.09	23	14	0	0	0	80.0	94	73	63	28	2	30-0	68	1	0
	Norfolk	3	2	4.57	13	4	0	0	1	41.1	41	21	21	7	0	12-1	47	1	0
2020	Baltimore	0	0	6.43	3	0	0	0	0	7.0	10	5	5	1	0	2-0	1	0	0
Minor	League Totals	34	32	4.11	112	97	2	1	1	545.1	529	272	249	54	10	188-4	457	28	0
Major	League Totals	4	20	5.86	47	33	0	0	0	190.1	210	142	124	51	10	69-2	143	4	1



# **BLAKE HUNT**

88

RESIDES Orange, TX

С

### **Blake Evan Hunt**

BATS RIGHT THROWS RIGHT HEIGHT 6'3" WEIGHT 215

OPENING DAY AGE 22

MAJOR LEAGUE SERVICE None

BORN 11/10/98 in Costa Mesa, CA
SIGNING SCOUT Nick Long (Padres)

ACQUIRED From the San Diego Padres along with C Francisco Mejía, RH Luis Patiño and RH Cole Wilcox in exchange for LH Blake Snell, 12/29/20

**2020** | Added to the Padres 60-man player pool on Sep 3 and played in the Instructional League...was acquired by the Rays from the Padres on Dec 29 for former Cy Young Award winner Blake Snell... ranked by *Baseball America* as the No. 26 prospect in the Rays system following the season.

2019 | Spent the entire season with Class-A Fort Wayne, missing the end of the season with a right quadriceps strain...ranked 3rd among minor league catchers with a .990 fielding pct. and threw out 33.0 pct. (33 of 100) of attempted base stealers...ranked by Baseball America as the No. 19 prospect in the Padres system following the season...the publica-

tion also tabbed him as the Best Defensive Catcher in the organization.

2018 | Played for Short-A Tri-City, including 47 starts at catcher...threw out 29.2 pct. (26 of 89) of attempted base stealers.

2017 | Split his first professional season between two Padres affiliates in the Arizona League and combined to hit .241 (28-for-116) in 30 games.

PERSONAL | Selected by the Padres in the second round of the 2017 Amateur Draft out of Mater Dei (Calif.) High School...committed to Pepperdine University before signing with the Padres.

# **CAREER BATTING**

YEAR	CLUB	AVG	G	AB	R	Н	2B	3B	HR	RBI	SH	SF	HB	BB-I	SO	SB	CS	GDP	OBP	SLG
2017	AZL Padres	.214	8	28	7	6	2	0	1	4	0	0	1	3-0	13	0	0	1	.313	.393
	AZL Padres 2	.250	22	88	14	22	7	2	1	15	0	1	4	5-0	29	1	0	1	.316	.409
2018	Tri-City	.271	56	207	34	56	13	0	3	25	0	3	8	27-1	56	2	1	4	.371	.377
2019	Fort Wayne	.255	89	333	40	85	21	3	5	39	1	3	4	35-1	67	4	1	11	.331	.381
2020										Dio	l Not	Play								
Minor	League Totals	.258	175	656	95	169	43	5	10	83	1	7	17	70-2	165	7	2	17	.341	.384

### **DID YOU KNOW?**

# INTERLEAGUE PLAY

Baseball begins its 25th season of interleague play in 2021. Since it began in 1997, the AL leads the all-time series, 3,315-3,047 (.521). In 2020, the interleague season series was tied, 149-149. The AL has won 14 of the last 17 season series since 2004, and 17 of 24 overall.

The Rays went 13-7 in 2020, tied for the best record of any AL club. They are 218-210 (.509) all-time, but are 144-106 (.576) since 2008, the 3rd-best mark in the majors during that span.





# **GREG JONES**

91

INF



### **Gregory Jones**

BATS <b>SWITCH</b>	THROWS RIGHT	HEIGHT <b>6'1"</b>	WEIGHT 190	
OPENING DAY AGE 23		MAJOR LEAG	UE SERVICE <b>None</b>	
BORN 3/7/98 in Carv.	NC	RESIDES Por	t Charlotte, FL	

SIGNING SCOUT Joe Hastings (Rays)

ACQUIRED Selected in the first round (22nd overall) of the 2019 Amateur Draft

2020 | Added to the Rays 60-man player pool on Sep 1 and spent time at the alternate training site in Port Charlotte...missed most of the Instructional League with a minor knee injury...ranked by Baseball America as the No. 14 prospect in the Rays system following the season...the publication also tabbed him as the Best Athlete in the organization for a second consecutive year.

2019 | Named Most Valuable Player for Short-A Hudson Valley by the Rays Baseball Operations department...ranked among New York-Penn League leaders in avg. (.335, 3rd), runs (39, tied for 5th), hits (64, 9th), on-base pct. (.413, 2nd), slugging pct. (.461, 7th) and stolen bases (19, tied for 6th)... earned NYPL midseason All-Star honors and was named the system's Player of the Month for July... his .335 avg. ranked 1st among Rays minor leaguers

(min. 150 AB)...ranked by *Baseball America* as the No. 12 prospect in the Rays system and No. 3 prospect in the NYPL following the season.

PERSONAL | Was the highest draft selection ever out of UNC Wilmington, where he hit .341/.491/.543 (76-for-223) with 12 2B, 9 3B, 5 HR, 36 RBI and 42 SB in 63 games (62 starts) as a sophomore...ranked 5th among Division I players and led the Colonial Athletic Association in steals...led the conference in on-base pct., triples, runs (70) and walks (55) and ranked 2nd in avg. and hits... his 9 3B and 42 SB both tied single-season program records...ranked by Baseball America as having the Best Speed among college players in the 2019 Amateur Draft...previously selected by the Orioles in the 17th round of the 2017 Amateur Draft out of Cary (N.C.) High School, but did not sign.

YEAR	CLUB	AVG	G	AB	R	Н	2B	3B	HR	RBI	SH	SF	HB	BB-I	SO	SB	CS	GDP	OBP	SLG
2019	Hudson Valley	.335	48	191	39	64	13	4	1	24	0	1	4	22-0	56	19	8	0	.413	.461
2020										Dio	Not	Plav								

DID YOU KNOW			
PREGAME	SCHEDULE		
12:10 FIRST PITC	Н	4:10 FIRST PITCH	
Home BP	9:00-10:00 a.m.	Home BP	1:00-2:00 p.m.
Away BP	10:30-11:30 a.m.	Away BP	2:30-3:30 p.m.
1:10 FIRST PITCH	ı	6:10 FIRST PITCH	
Home BP	10:00-11:00 a.m.	Home BP	3:00-4:00 p.m.
Away BP	11:30 a.m12:30 p.m.	Away BP	4:30-5:30 p.m.
3:10 FIRST PITCH	I	7:10 FIRST PITCH	
Home BP	12:00-1:00 p.m.	Home BP	4:00-5:00 p.m.
Away BP	1:30-2:30 p.m.	Away BP	5:30-6:30 p.m.
	т	d	



# **DALTON KELLY**

76

RESIDES Redding, CA

1B/OF

### **Dalton J. Kelly**

BATS LEFT THROWS LEFT HEIGHT 6'3" WEIGHT 205

OPENING DAY AGE 26

MAJOR LEAGUE SERVICE None

BORN **8/4/94** in Redding, CA
SIGNING SCOUT Ryan Holmes (Mariners)

ACQUIRED From the Seattle Mariners along with RH Andrew Kittredge and RH Dylan Thompson in exchange for INF/OF Taylor Motter and INF/OF Richie Shaffer, 11/18/16

2020 | Reassigned from major league spring training to minor league camp on March 11...was not part of the Rays 60-man player pool.

2019 | Split the season between Double-A Montgomery and Triple-A Durham, earning a June 1 promotion...hit .281/.394/.405 (118-for-420) with 10 HR and 46 RBI in 122 games between the two levels...tied for 2nd among Rays minor leaguers with 69 BB and ranked 6th in hits...named Southern League Player of the Week for May 6-12... named to the Southern League midseason All-Star Team, but did not play due to his promotion... ranked by Baseball America as the Best Defensive First Baseman in the SL in its Best Tools survey.

2018 | Spent the entire season with Montgomery... ranked among SL leaders in runs (72, tied for 7th), walks (65, tied for 4th) and stolen bases (22, 5th)... his 65 BB ranked 4th among Rays minor leaguers.

2017 | Split his first season in the Rays organization between Class-A Charlotte and Montgomery, batting .304/.399/.458 (130-for-428) with 9 HR and

a career-high 67 RBI...his 35 2B tied for 3rd among Rays minor leaguers and his 67 RBI ranked 5th.

2016 | Selected to the Midwest League midseason All-Star Team and ranked among league leaders in walks (63, 4th) and on-base pct. (.384, 5th)...started 88 games at first base and 27 games in right field... his first professional homer came on April 26 at Bowling Green, off Rays prospect José Mujica...the Mariners presented him with the Edgar Martinez PTPA ("Productive Team Plate Appearance") Award following the season...acquired by the Rays in a five-player trade on Nov 18.

**2015** | Ranked 4th in the Arizona League with 24 BB...recorded more walks than hits (21).

PERSONAL | Selected by the Mariners in the 38th round of the 2015 Amateur Draft out of UC Santa Barbara...was a career .249/.345/.391 (42-for-169) hitter for the Gauchos...missed 19 games with a fractured right fibula as a junior...also played basketball at Foothill High School in Redding, Calif.

YEAR	CLUB	AVG	G	AB	R	Н	2B	3B	HR	RBI	SH	SF	НВ	BB-I	SO	SB	CS	GDP	OBP	SLG
2015	AZL Mariners	.219	31	96	23	21	3	4	0	11	1	0	2	24-0	35	10	0	0	.385	.333
2016	Clinton	.293	130	481	70	141	30	4	7	58	4	5	11	63-5	114	21	10	12	.384	.416
2017	Charlotte	.305	69	236	39	72	17	1	2	32	4	2	5	29-0	55	5	8	3	.390	.411
	Montgomery	.302	53	192	34	58	18	1	7	35	2	1	6	30-0	58	6	1	2	.410	.516
2018	Montgomery	.228	121	417	72	95	24	2	5	47	1	2	8	65-1	102	22	2	11	.341	.331
2019	Montgomery	.278	49	162	27	45	7	0	3	17	0	0	7	36-0	43	7	5	5	.429	.377
	Durham	.283	73	258	43	73	13	1	7	29	0	3	4	33-0	75	5	1	4	.369	.422
2020										Dio	l Not	Play								
Minor	League Totals	274	526	1842	308	505	112	13	31	229	12	13	43	280-6	482	76	27	37	380	400



# ANDREW KITTREDGE

36

RHP



Andrew Michael Kittredge (KIT-rij)

BATS **RIGHT** 

THROWS RIGHT

HEIGHT 6'1"

WEIGHT 235

**OPENING DAY AGE 31** 

MAJOR LEAGUE SERVICE 2 years, 70 days

BORN 3/17/90 in Spokane, WA

RESIDES Spokane, WA

SIGNING SCOUT Joe Ross (Mariners)

ACQUIRED From the Seattle Mariners along with 1B/OF Dalton Kelly and RH Dylan Thompson in exchange for INF/OF Taylor Motter and INF/OF Richie Shaffer, 11/18/16

2020 | Placed on the 45-day IL (right UCL sprain) on Aug 12, ending his season...made his second Opening Day roster and appeared in eight of the club's first 18 games before the injury...on Aug 10 at BOS, entered with 1 out in the 9th inning and allowed a single to J.D. Martinez, then got a flyout and strikeout for his first career save...the next night, made his first start of the season but was replaced due to injury after 2 BF.

2019 | Selected from Triple-A Durham on June 18 and remained in the Rays bullpen through the end of the season...made 30 apps out of the bullpen and was used seven times as an opener...went 1-0 with a 3.32 ERA (38-IP, 14-ER) in 30 apps in relief, compared to 0-0 with a 6.94 ERA (11.2-IP, 9-ER) as an opener...went 2-1 with a 1.93 ERA (37.1-IP, 8-ER) and 55 SO in 27 apps (1 start) for the Bulls, including a 0.34 ERA (26.1-IP, 1-ER) and 42 SO in 20 apps beginning April 26 until his selection.

2018 | Made 33 apps (3 starts) over five stints with the Rays, including his first career Opening Day roster...on April 25 at BAL, his first career win came out of the bullpen after retiring both batters faced...held left-handed hitters to a .232/.348/.393 (13-for-56) line with 1 HR, but righties hit .394/.430/.644 (41-for-104) with 6 HR.

2017 | Was with the Rays for four stints, his first career major league action: July 17-23, July 26-27, Aug 23 and Sep 3 through season's end...on July 18 at OAK, made his major league debut (0.2-IP, 1-H, 0-R/ER) and struck out Jaycob Brugman, his first batter faced...made 41 apps (2 starts) with Durham and was named to the International League midseason All-Star Team.

2016 | Split the season between Double-A Jackson and Triple-A Tacoma...combined for a 3.50 ERA (72-IP, 28-ER) in 37 apps (5 starts)...had two stints with both clubs, but was with Tacoma from July 1 through season's end...made 2 apps for the Peoria Javelinas in the Arizona Fall League and 6 apps for the Aguilas Cibaenas in the Dominican Winter

League...acquired by the Rays from the Mariners in a five-player trade on Nov 18.

2015 | Had four stints with Tacoma and three stints with Jackson...only made 1 app in April due to a left oblique muscle strain...combined for a 4.32 ERA (75-IP, 36-ER) in 36 apps (3 starts).

2014 | His 12.19 SO/9 IP ratio with Class-A High Desert ranked 2nd among California League relievers...combined for 117 SO in 89.2 IP across three levels, which tied for 4th among Mariners minor leaguers...on July 1 at Rancho Cucamonga (Dodgers), recorded 5 SO in the 8th inning, the first full-season minor leaguer to do that since 2011.

2013 | Pitched for Jackson, Tacoma and High Desert and combined for a career-high 6.39 ERA (62-IP, 44-ER) between the three levels.

**2012** | Totaled 25 apps between three levels in his first full professional season...made 22 apps for the Adelaide Bite in the Australian Baseball League.

PERSONAL | Signed by the Mariners as a non-drafted free agent out of the University of Washington...previously selected by the Mariners in the 45th round of the 2008 Amateur Draft out of Ferris (Wash.) High School, but did not sign...he and his wife, Tobey, welcomed their first child, Brooks, on June 13, 2019...he received the call that Brooks was coming while on his way to the airport to be recalled to the big leagues...from there he altered plans and traveled eight hours on two flights from Durham to Seattle to arrive in time for his birth.



### **CAREER PITCHING**

YEAR	CLUB	W	L	ERA	G	GS	CG	SHO	SV	IP	Н	R	ER	HR	HB	BB-I	SO	WP	BK
2011	Everett	0	0	4.50	1	0	0	0	0	2.0	3	1	1	0	0	1-0	2	0	0
2012	Clinton	1	0	0.84	5	0	0	0	1	10.2	8	1	1	1	0	1-0	16	1	1
	Jackson	0	0	1.80	4	0	0	0	0	5.0	5	3	1	1	0	4-0	2	0	0
	High Desert	2	1	5.81	16	0	0	0	0	26.1	32	17	17	4	1	9-0	25	2	0
2013	Jackson	1	3	6.23	17	0	0	0	0	21.2	39	16	15	0	1	12-2	27	0	0
	Tacoma	0	0	7.27	10	1	0	0	0	17.1	24	14	14	3	0	9-0	8	2	0
	High Desert	0	2	5.87	14	0	0	0	1	23.0	28	17	15	6	2	3-0	23	1	0
2014	High Desert	6	1	4.35	42	0	0	0	8	82.2	91	47	40	11	2	25-1	112	7	0
	Jackson	0	0	6.75	3	0	0	0	0	4.0	6	4	3	0	0	6-0	3	1	0
	Everett	1	0	0.00	1	0	0	0	0	3.0	1	0	0	0	0	0-0	2	1	0
2015	Tacoma	0	1	5.31	21	2	0	0	0	42.1	46	25	25	5	1	18-0	29	3	0
	Jackson	2	1	3.03	15	1	0	0	0	32.2	29	12	11	1	0	11-0	31	0	0
2016	Jackson	1	1	3.44	14	4	0	0	0	34.0	37	17	13	0	1	10-0	37	2	3
	Tacoma	2	2	3.55	23	1	0	0	7	38.0	39	18	15	5	0	9-0	47	0	0
2017	Durham	6	1	1.45	41	2	0	0	2	68.1	49	14	11	2	0	16-1	78	4	0
	Tampa Bay	0	1	1.76	15	0	0	0	0	15.1	13	4	3	2	0	6-1	14	1	0
2018	Tampa Bay	3	2	7.75	33	3	0	0	0	38.1	54	34	33	7	1	17-5	30	1	0
	Durham	6	0	2.74	21	1	0	0	2	46.0	41	17	14	3	1	12-0	58	3	0
2019	Durham	2	1	1.93	27	1	0	0	6	37.1	24	9	8	3	2	6-1	55	1	0
	Tampa Bay	1	0	4.17	37	7	0	0	0	49.2	51	25	23	7	2	12-0	58	2	0
2020	Tampa Bay	0	0	2.25	8	1	0	0	1	8.0	8	2	2	0	0	2-0	3	0	0
Minor	League Totals	30	14	3.71	275	13	0	0	27	494.1	502	232	204	45	11	152-5	555	28	4
Major	League Totals	4	3	4.93	93	11	0	0	1	111.1	126	65	61	16	3	37-6	105	4	0

### DID YOU KNOW?

# **SPECIAL SEATS**

Fans at Tropicana Field will notice two golden seats, one white seat and one seat memorialized with a plaque in the right field seating area. The golden seat in the third row of Section 148 is the location where the Rays first home run landed, a two-run shot hit by Wade Boggs off DET Justin Thompson in the 6th inning of the Rays inaugural game on March 31, 1998. The other golden seat, in Section 144, marks the spot where Boggs' 3,000th hit landed, a two-run home run off CLE Chris Haney on Aug 7, 1999. The white seat in Section 140 (Row T, Seat 10) marks the spot where Dan Johnson's two-out, 9th-inning, game-tying home run landed against the Yankees in Game 162 of the 2011 season. Three innings later, Evan Longoria hit a walk-off homer to left field giving the Rays an 8-7 win, clinching the AL Wild Card.

Finally, on July 11, 2015, the Rays dedicated a special seat above the right field walkway that will always remain empty in remembrance of prisoners of war (POW) and those missing in action (MIA). Then-president of baseball operations Matt Silverman and pitcher Matt Moore joined World War II veteran and former POW Andrew H. Hines Jr. and Rep. David Jolly of the 13th Congressional District in the pregame ceremony.





# JOEY KREHBIEL



Joseph Roland Krehbiel (KRAY-bull)

THROWS RIGHT

BATS RIGHT

HEIGHT 6'2"

**WEIGHT 185** 

OPENING DAY AGE 28

MAJOR LEAGUE SERVICE 3 days

RESIDES Seminole, FL

BORN 12/20/92 in Seminole, FL

SIGNING SCOUT Tom Kotchman (Angels)

ACQUIRED Signed as a free agent, 2/11/21

2020 | Signed by the Twins on Jan 28 but was not part of the 60-man player pool.

2019 | Tied for 2nd in the Pacific Coast League with 51 apps in his final season with the Diamondbacks.

2018 | Made two scoreless apps during a July 2-4 stint with the D-backs, his first career major league action...on July 2 vs. STL, made his major league debut and went 1.2 scoreless, pitching around a 7th-inning walk to Tommy Pham and 8th-inning single by Yairo Muñoz...spent the rest of the season with Triple-A Reno, including a scoreless streak of 13 apps spanning 19 IP from May 6-June 14.

2017 | Spent most of the season with Double-A Jackson, where he made the Southern League midseason All-Star Team for a second consecutive year...tied for 7th in the SL with 44 apps despite missing two weeks with right forearm tendinitis...made 13 apps for the Tigres del Licey in the Dominican Winter League.

2016 Tied for the SL lead with 52 apps...made 12 apps for the Salt River Rafters in the Arizona Fall League...was an AFL teammate of Brett Phillips.

2015 Ranked 2nd in the California League with 60 apps and 8th with 10 saves...ranked 8th among D-backs minor leaguers with 96 SO.

2014 Missed all of May with a right thumb sprain...traded to the D-backs on July 5 in the Joe Thatcher deal...totaled 39 apps with three affiliates between the Angels and D-backs organizations, going 1-0 with a 1.66 ERA (43.1-IP, 8-ER).

2013 | Pitched for Class-A Burlington and ranked 10th in the Midwest League with 48 apps...ranked by Baseball America as the No. 23 prospect in the Angels system following the season.

**PERSONAL** | Selected by the Angels in the 12th round of the 2011 Amateur Draft out of Seminole (Fla.) High School, where he played with Brett Phillips...signed by Angels scout Tom Kotchman out of the same high school Casey attended...won Pinellas County's Player of the Year Award as a junior shortstop and its Pitcher of the Year Award as a senior pitcher...committed to the University of South Florida before signing with the Angels.

YEAR	CLUB	W	L	ERA	G	GS	CG	SHO	SV	IP	Н	R	ER	HR	HB	BB-I	SO	WP	BK
2011	AZL Angels	0	0	14.21	5	3	0	0	0	6.1	12	10	10	0	2	2-0	6	0	0
2012	Orem	2	2	5.12	22	0	0	0	0	31.2	38	21	18	2	0	10-0	34	2	1
2013	Burlington	6	5	2.74	48	1	0	0	1	65.2	49	22	20	3	3	28-0	70	5	1
2014	Burlington	0	0	1.93	13	0	0	0	5	14.0	8	4	3	0	0	6-0	17	0	1
	Inland Empire	0	0	2.25	4	0	0	0	0	4.0	2	2	1	1	0	1-0	6	1	0
	Visalia	1	0	1.42	22	0	0	0	3	25.1	13	5	4	1	1	9-0	28	3	0
2015	Visalia	0	6	3.71	60	0	0	0	10	68.0	54	29	28	6	2	28-0	96	3	3
2016	Mobile	1	1	2.75	52	0	0	0	1	55.2	42	20	17	4	2	23-0	66	2	0
2017	Jackson	2	4	3.27	44	0	0	0	4	55.0	45	23	20	3	1	27-1	74	5	0
	Reno	0	0	0.00	2	0	0	0	1	1.2	1	0	0	0	0	0-0	2	0	0
2018	Reno	3	3	4.24	48	0	0	0	2	57.1	49	27	27	9	2	25-2	71	3	0
	Arizona	0	0	0.00	2	0	0	0	0	3.0	1	0	0	0	0	2-0	0	0	0
2019	Reno	1	4	7.69	51	0	0	0	1	64.1	73	62	55	16	5	45-1	67	3	0
2020										Did Not	Pitch								
Minor	League Totals	16	25	4.07	371	4	0	0	28	449.0	386	225	203	45	18	204-4	537	27	6
Maior	League Totals	0	0	0.00	2	0	0	0	0	3.0	1	0	0	0	0	2-0	0	0	0



# NATHAN LUKES

Nathan Donald Lukes (LOO-kis)

BATS LEFT THROWS RIGHT HEIGHT 5'11" **WEIGHT 185** OPENING DAY AGE 26

MAJOR LEAGUE SERVICE None

BORN 7/12/94 in Portland, OR

RESIDES Scottsdale, AZ

SIGNING SCOUT Don Lyle (Indians)

ACQUIRED From the Cleveland Indians along with RH Jhonleider Salinas in exchange for OF Brandon Guyer, 8/1/16

2020 | Was not part of the 60-man player pool.

2019 | Reached Triple-A for the first time, spending the entire season with Durham...made starts at all three outfield positions (50-CF, 24-RF, 1-LF).

2018 Named to the Southern League midseason All-Star Team...ranked 4th in the Southern League and 6th among Rays minor leaguers with 29 2B... ranked 7th in the SL with a .278 avg. and 121 hits.

2017 | Split the season between Class-A Charlotte and Double-A Montgomery...hit .277 (105-for-379) with 3 HR and 38 RBI between the two levels.

2016 | Joined the Rays system in the Aug 1 trade package from the Indians for outfielder Brandon Guyer...prior to the trade, was with Class-A Lake County for most of the season and ranked among Midwest League leaders in avg. (.301, 10th), on-base pct. (.375, 8th) and slugging pct. (.453, 7th).

2015 | Limited to 5 games with Short-A Mahoning Valley due to a season-ending right hand fracture.

PERSONAL | Selected by the Indians in the seventh round of the 2015 Amateur Draft out of Sacramento State...the former walk-on remains the Hornets all-time leader with 244 hits.

### CAREER BATTING

YEAR	CLUB	AVG	G	AB	R	Н	2B	3B	HR	RBI	SH	SF	HB	BB-I	SO	SB	CS	GDP	OBP	SLG
2015	Mahoning Valley	.313	5	16	4	5	2	0	0	5	0	0	0	2-0	4	0	0	0	.389	.438
2016	Lake County	.301	89	342	54	103	21	8	5	32	4	4	6	37-0	60	14	8	6	.375	.453
	Lynchburg	.261	5	23	3	6	1	0	0	1	0	0	0	0-0	5	1	0	0	.261	.304
	Charlotte	.194	21	67	5	13	1	0	1	4	1	0	0	3-0	9	0	1	1	.229	.254
2017	Charlotte	.400	6	20	3	8	1	0	0	3	0	0	0	2-0	4	1	2	0	.455	.450
	Montgomery	.270	98	359	46	97	15	5	3	35	4	6	3	32-1	71	6	8	5	.330	.365
2018	Montgomery	.278	115	435	62	121	29	3	6	51	6	6	6	31-0	93	9	4	7	.331	.400
2019	Durham	.219	91	260	26	57	8	3	4	31	2	4	3	26-0	56	7	3	8	.294	.319
2020										Dic	l Not	Play								
Minor	League Totals	.269	430	1522	203	410	78	19	19	162	17	20	18	133-1	302	38	26	27	.331	.383

# RAYS TO HOMER FROM **BOTH SIDES OF THE PLATE**

PLAYER	GAME	AS LH BATTER / RH BATTER
Geoff Blum	5/4/04 at TEX	Chan Ho Park / Erasmo Ramirez
Willy Aybar	8/3/09 vs. KC	Zack Greinke / Ron Mahay
Ben Zobrist	4/13/14 at CIN	Nick Christiani / Tony Cingrani



# MILES MASTROBUONI

78 INF/OF

Miles James Mastrobuoni (mass-troh-BOH-nee)

BATS LEFT THROWS RIGHT HEIGHT 5'11" WEIGHT 185

OPENING DAY AGE 25 MAJOR LEAGUE SERVICE None

BORN 10/31/95 in San Ramon, CA

RESIDES Forked River, NJ

SIGNING SCOUT Alan Hull (Rays)

ACQUIRED Selected in the 14th round of the 2016 Amateur Draft

2020 | Reassigned from major league spring training to minor league camp on March 11...was not part of the Rays 60-man player pool.

2019 | Spent most of the season with Double-A Montgomery, with the exception of a four-day stint with Triple-A Durham from July 4-7...ranked 5th in the Southern League with a .299 avg. and 7th with a .367 OBP...named to the SL midseason and postseason All-Star teams, the latter as the league's "Best Utility Player"...made starts at five different positions for the Biscuits: left field (34), right field (27), second base (23), center field (15) and third base (3)...named to the Rays Organizational All-Star Team by MLB.com.

2018 | Ranked 7th among Rays minor leaguers with 55 BB, including 50 BB with Class-A Charlotte

to tie for 9th in the Florida State League...named to the FSL midseason All-Star Team...earned an Aug 20 promotion, ending the season with the Biscuits.

2017 | Named a Midwest League midseason All-Star in his first full professional season...ranked 8th among Rays minor leaguers with 51 BB.

**2016** | Earned New York-Penn League midseason All-Star honors after signing with the Rays.

PERSONAL | Selected out of the University of Nevada, where he was named second team All-Mountain West in his only season there...hit .364 (83-for-228) with 17 2B and 40 RBI and ranked 2nd in the conference with 18 SB...prior to Nevada, attended the College of San Mateo for two seasons and was first team All-Conference both years.

### **CAREER BATTING**

YEAR	CLUB	AVG	G	AB	R	Н	2B	3B	HR	RBI	SH	SF	НВ	BB-I	SO	SB	CS	GDP	OBP	SLG
2016	Hudson Valley	.267	61	221	26	59	11	3	0	21	2	1	1	25-0	41	9	7	5	.343	.344
2017	Bowling Green	.264	104	379	61	100	17	3	3	39	3	6	0	51-1	66	18	7	6	.346	.348
2018	Charlotte	.289	91	287	49	83	14	3	1	31	6	2	0	50-1	59	8	8	4	.392	.369
	Montgomery	.256	12	43	4	11	0	0	0	8	0	0	0	5-0	7	1	1	1	.333	.256
2019	Montgomery	.299	107	381	57	114	10	6	4	34	5	2	0	42-3	82	15	13	6	.367	.388
	Durham	.091	4	11	0	1	0	0	0	0	0	0	0	1-0	4	0	0	0	.167	.091
2020										Dio	l Not	Play								

Minor League Totals .278 379 1322 197 368 52 15 8 133 16 11 1 174-5 259 51 36 22 .360 .359



# BRIAN MORAN

46

LHP

### **Brian William Moran**

BATS LEFT THROWS LEFT

HEIGHT 6'4"

WEIGHT 225

OPENING DAY AGE 32

MAJOR LEAGUE SERVICE 2 years, 27 days

BORN 9/30/88 in Port Chester, NY

RESIDES Elmsford, NY

SIGNING SCOUT **Rob Mummau (Mariners)**ACQUIRED **Signed** as a free agent, 2/2/21

2020 | Signed by the Blue Jays on Feb 7 and made his first career Opening Day roster...claimed off waivers by the Marlins on Aug 2 and made 5 apps over two stints with the club...placed on the 10-day IL (right knee patella tendinitis) on Aug 17 and transferred to the 45-day IL on Aug 22.

2019 | Was a September call up for the Marlins, his first career major league action...on Sep 5 at PIT, made his major league debut and recorded the win with a scoreless 4th inning...his second batter faced was his brother, Colin, who he struck out looking for his first career strikeout...marked the first time in the modern era (since 1900) a brother faced his sibling in a batter vs. pitcher matchup of a major league debut...became the fourth pitcher in Marlins history to enter as a reliever and win his major league debut, joining Chris Volstad in 2008, Nate Bump in 2003 and Antonio Alfonseca in 1997.

2018 | Signed with the Rockies on July 17, three days after being released by the Dodgers...went 2-3 with a 3.71 ERA (60.2-IP, 25-ER) in 50 apps between three minor league teams and two organizations.

2017 | Began the season pitching for the Bridgeport Bluefish in the independent Atlantic League... signed with the Dodgers on July 15.

2016 | Signed with the Braves on Aug 10 after 38 apps for Bridgeport...limited to 6 apps with Triple-A Gwinnett with a left ankle contusion...made 16 apps for the Criollos de Caguas in the Puerto Rican Winter League...selected by the Orioles from the Braves in the Triple-A phase of the Rule 5 Draft.

2015 | Began the season on the injured list and made his season debut on June 5...transferred to Double-A Jackson on June 11 and spent the rest of the season there...selected by the Indians from the Mariners in the Triple-A phase of the Rule 5 Draft.

2014 | Did not pitch due to left elbow inflammation...returned to the Mariners on Oct 30 under the requirements of the Rule 5 Draft.

2013 | Named to the Pacific Coast League midseason All-Star Team...selected by the Blue Jays and

traded to the Angels in the major league phase of the Rule 5 Draft.

2012 | Split the season between Jackson and Triple-A Tacoma, going 4-5 with a 2.62 ERA (68.2-IP, 20-ER) in 47 apps between the two levels... made 17 apps for the Atenienses de Manati in the Puerto Rican Winter League.

2011 | Spent the entire season with Jackson.

2010 | Went 6-1 with a 1.73 ERA (67.2-IP, 13-ER) in 41 apps between Class-A Clinton, Class-A High Desert and Double-A West Tennessee...named to the Midwest League midseason All-Star Team... named to the Mariners Organizational All-Star Team by MLB.com.

**2009** | Began his professional career with Short-A Pulaski and promoted to Clinton on July 30.

PERSONAL | Selected by the Mariners in the seventh round of the 2009 Amateur Draft out of the University of North Carolina...is the brother of Pirates third baseman, Colin, and nephew of B.J. Surhoff, the No. 1 overall pick in 1985.



YEAR	CLUB	W	L	ERA	G	GS	CG	SHO	SV	IP	Н	R	ER	HR	НВ	BB-I	SO	WP	BK
2009	Pulaski	1	0	3.72	6	0	0	0	2	9.2	6	5	4	0	0	2-0	14	1	0
	Clinton	0	3	2.89	12	0	0	0	0	18.2	14	7	6	0	0	7-2	17	0	0
2010	Clinton	4	1	1.34	22	0	0	0	3	40.1	34	8	6	0	0	6-0	48	3	0
	High Desert	2	0	1.42	17	0	0	0	1	25.1	22	4	4	0	0	2-0	29	0	0
	West Tenn	0	0	13.50	2	0	0	0	0	2.0	4	3	3	0	0	1-0	1	0	0
2011	Jackson	5	3	4.60	45	0	0	0	0	60.2	60	31	31	9	0	22-2	63	2	0
2012	Jackson	1	2	1.14	24	0	0	0	0	31.2	30	5	4	1	0	6-1	29	3	0
	Tacoma	3	3	3.89	23	0	0	0	2	37.0	23	17	16	6	0	12-1	53	4	1
2013	Tacoma	2	5	3.45	48	0	0	0	4	62.2	70	28	24	4	3	20-5	85	4	2
2014	Los Angeles-AL								Inju	ıred-Di	d Not I	Pitch							
2015	Bakersfield	0	0	0.00	2	0	0	0	0	3.0	0	0	0	0	0	1-0	0	0	0
	Jackson	2	1	3.56	25	0	0	0	0	30.1	29	12	12	2	1	17-0	29	2	0
2016	Bridgeport (IND)	0	4	3.12	38	0	0	0	0	34.2	39	12	12	1	0	12-5	42	6	1
	Gwinnett	0	0	5.06	6	0	0	0	0	5.1	6	3	3	1	1	0-0	1	1	0
2017	Bridgeport (IND)	1	0	2.33	29	0	0	0	0	19.1	8	6	5	0	1	9-0	33	3	0
	Tulsa	0	1	1.89	19	0	0	0	1	19.0	12	4	4	1	1	3-0	27	0	0
2018	Oklahoma City	1	1	6.17	9	0	0	0	0	11.2	16	9	8	0	1	5-0	10	0	0
	Tulsa	1	1	3.71	22	0	0	0	3	26.2	30	13	11	3	2	10-1	34	3	0
	Hartford	0	1	2.42	19	0	0	0	0	22.1	15	7	6	1	3	7-0	32	0	0
2019	New Orleans	2	3	3.15	43	1	0	0	0	60.0	45	25	21	6	7	26-2	77	4	2
	Miami	1	0	4.26	10	0	0	0	0	6.1	6	3	3	1	2	2-1	10	0	0
2020	Toronto	0	0	0.00	2	0	0	0	0	1.0	1	0	0	0	0	0-0	1	0	0
	Miami	1	0	12.27	5	0	0	0	0	3.2	5	5	5	1	0	6-0	6	0	0
Minor	League Totals	24	25	3.15	344	1	0	0	16	466.1	416	181	163	34	19	147-14	549	27	5
Major	League Totals	2	0	6.55	17	0	0	0	0	11.0	12	8	8	2	2	8-1	17	0	0

DID YOU KNOW?	
ORGANIZAT	ION NO-HITTERS / COMPLETE GAMES
Jason Standridge	June 28, 1999 with Charleston (7 IP)
Doug Waechter	Aug 10, 2000 with Hudson Valley (9 IP)
Gerardo Garcia	May 22, 2002 with Orlando (9 IP)
Chad Gaudin	July 15, 2003 with Orlando (7 IP) (Perfect Game)
Wade Davis	Aug 31, 2006 with Southwest Michigan (7 IP)
Wade Davis	May 4, 2007 with Vero Beach (7 IP)
Matt Moore	June 6, 2009 with Bowling Green (7 IP)
Matt Garza	July 26, 2010 with Tampa Bay (9 IP)
Matt Moore	June 16, 2011 with Montgomery (9 IP)
Victor Mateo	July 8, 2011 with Bowling Green (7 IP)
Victor Mateo	Aug 24, 2013 with Montgomery (9 IP)
Blake Snell	Aug 2, 2014 with Charlotte (5.1 IP)
Buddy Borden	May 13, 2015 with Charlotte (7 IP)
Justin Marks	July 16, 2016 with Durham (9 IP)



# JOSEPH ODOM

# Joseph Caleb Odom

BATS RIGHT THROWS RIGHT HEIGHT 6'2" WEIGHT 230 MAJOR LEAGUE SERVICE 151 days OPENING DAY AGE 29

BORN 1/9/92 in Birmingham, AL

RESIDES Birmingham, AL

SIGNING SCOUT Hugh Buchanan (Braves)

ACQUIRED Signed as a free agent, 12/21/20

2020 | Appeared in 18 games (15 starts) over two stints with the Mariners, his first career major league action...was on the active roster from July 28-Aug 1 and Aug 14 through season's end...on July 28 at LAA, made his major league debut as the starting catcher and went 0-for-2...on Aug 16 at HOU, recorded his first career hit with a 3rd-inning single off Lance McCullers Jr. ... outrighted off the 40-man roster on Oct 19.

2019 | Split the season between Double-A Arkansas and Triple-A Tacoma, earning an Aug 9 promotion...hit .235 (81-for-345) with 6 HR and 34 RBI in 98 games between the two levels...named to the Texas League midseason All-Star Team.

2018 | Spent the season with Arkansas, aside from a June 6-20 stint with Tacoma.

2017 | Limited to 28 games between two levels in his final season in the Braves organization due to a pair of stints on the injured list...made his season debut on June 26, returning from a left forearm fracture...missed time from July 4-20 with a left

quadriceps strain...selected by the Mariners from the Braves in the Triple-A phase of the Rule 5 Draft.

2016 | Hit .278/.327/.431 (91-for-327) with 9 HR and 38 RBI in 91 games between Class-A Carolina and Double-A Mississippi, with a June 22 promotion.

2015 | Spent the entire season with Carolina... played 8 games for the Peoria Javelinas in the Arizona Fall League.

2014 | Spent his first full professional season with Class-A Lynchburg, including a multi-HR game on June 23 vs. Winston-Salem (White Sox).

2013 Began his career with the GCL Braves and promoted to Rookie-level Danville on July 27.

PERSONAL | Selected by the Braves in the 13th round of the 2013 Amateur Draft out of Huntingdon College in Montgomery, Ala. ... became the highest-drafted player in school history...hit .369 (59-for-160) as a junior and led Division III with 14 HR to earn second team All-American honors.

	AVG	G	AB	R	н	2B	3B	HR	RBI	SH	SF	НВ	BB-I	SO	SB	CS	GDP	OBP	SLG
GCL Braves	.250	16	32	6	8	2	0	0	3	0	0	1	7-0	9	1	0	2	.400	.313
Danville	.190	14	42	3	8	1	0	0	3	0	2	0	3-0	14	0	0	1	.234	.214
Lynchburg	.205	61	185	18	38	7	0	6	20	3	2	1	29-0	48	1	3	7	.313	.341
Carolina	.222	65	216	29	48	16	1	7	40	1	5	1	20-0	53	0	0	9	.285	.403
Carolina	.292	52	192	30	56	12	2	8	29	1	2	3	15-1	40	0	0	4	.349	.500
Mississippi	.259	39	135	10	35	7	0	1	9	0	1	0	7-0	27	0	0	9	.294	.333
Mississippi	.298	25	57	5	17	3	0	1	8	2	0	0	3-1	16	0	0	4	.333	.404
Gwinnett	.000	3	7	0	0	0	0	0	0	0	0	0	3-0	1	0	0	0	.300	.000
Arkansas	.241	76	266	27	64	17	0	5	36	0	1	1	22-0	73	0	0	13	.300	.361
Tacoma	.143	6	21	0	3	0	0	0	0	0	0	0	0-0	10	0	0	0	.143	.143
Arkansas	.219	81	283	21	62	13	0	4	24	1	0	2	24-0	89	1	1	12	.285	.307
Tacoma	.306	17	62	5	19	5	0	2	10	0	0	0	7-0	19	0	0	2	.377	.484
Seattle	.128	18	39	2	5	0	0	0	2	1	0	0	4-0	20	0	0	1	.209	.128
League Totals	.239	455	1498	154	358	83	3	34	182	8	13	-9	140-2	399	3	4	63	.305	.366
League Totals	.128	18	39	2	5	0	0	0	2	1	0	0	4-0	20	0	0	1	.209	.128
	Danville Lynchburg Carolina Carolina Mississippi Mississippi Gwinnett Arkansas Tacoma Arkansas Tacoma Seattle League Totals	Danville         .190           Lynchburg         .205           Carolina         .222           Carolina         .292           Mississippi         .259           Mississippi         .298           Gwinnett         .000           Arkansas         .241           Tacoma         .143           Tacoma         .306           Seattle         .128           League Totals         .239	Danville         .190         14           Lynchburg         .205         61           Carolina         .222         65           Carolina         .292         52           Mississippi         .259         39           Mississippi         .298         25           Gwinnett         .000         3           Arkansas         .241         76           Tacoma         .143         6           Arkansas         .219         81           Tacoma         .306         17           Seattle         .128         18           League Totals         .239         455	Danville         .190         14         42           Lynchburg         .205         61         185           Carolina         .222         65         216           Carolina         .292         52         192           Mississippi         .298         25         57           Gwinnett         .000         3         7           Arkansas         .241         76         26           Tacoma         .143         6         26           Arkansas         .219         81         283           Tacoma         .306         17         62           Seattle         .128         18         39           League Totals         .239         455         1498	Danville         .190         14         42         3           Lynchburg         .205         61         185         18           Carolina         .222         65         216         29           Carolina         .292         52         192         30           Mississippi         .259         39         135         10           Mississippi         .298         25         57         5           Gwinnett         .000         3         7         0           Arkansas         .241         76         626         27           Tacoma         .143         6         21         0           Arkansas         .219         81         283         21           Tacoma         .306         17         62         5           Seattle         .128         18         39         2           League Totals         .239         455         1498         154	Danville         .190         14         42         3         8           Lynchburg         .205         61         185         18         38           Carolina         .222         65         216         29         48           Carolina         .292         52         192         30         56           Mississippi         .259         39         135         10         35           Mississippi         .298         25         57         5         17           Gwinnett         .000         3         7         0         0           Arkansas         .241         76         266         27         64           Tacoma         .143         6         21         0         3           Arkansas         .219         81         283         21         62           Tacoma         .306         17         62         5         19           Seattle         .128         18         39         2         5           League Totals         .239         455         1498         154         358	Danville         .190         14         42         3         8         1           Lynchburg         .205         61         185         18         38         7           Carolina         .222         65         216         29         48         16           Carolina         .292         52         192         30         56         12           Mississippi         .259         39         135         10         35         7           Mississippi         .298         25         57         5         17         3           Gwinnett         .000         3         7         0         0         0           Arkansas         .241         76         261         26         47         3         0           Arkansas         .219         81         283         21         62         13           Tacoma         .306         17         62         5         19         5           Seattle         .128         18         39         2         5         0	Danville         .190         14         42         3         8         1         0           Lynchburg         .205         61         185         18         38         7         0           Carolina         .222         65         216         29         48         16         1           Carolina         .292         52         172         30         56         12         2           Mississippi         .259         39         135         10         35         7         0           Gwinnett         .000         3         7         0         0         0         0           Arkansas         .241         76         266         27         64         17         0         0           Arkansas         .219         81         283         21         62         13         0           Arkansas         .219         81         283         21         62         13         0           Seattle         .128         18         39         2         5         0         0	Danville         .190         14         42         3         8         1         0         0           Lynchburg         .205         61         185         18         38         7         0         6           Carolina         .222         65         216         29         48         16         1         7           Carolina         .292         52         192         30         56         12         2         8           Mississippi         .259         39         135         10         35         7         0         1           Gwinnett         .000         3         7         5         17         3         0         1           Gwinnett         .000         3         7         0         0         0         0         0           Arkansas         .241         76         266         27         6         17         0         0         0         0           Arkansas         .219         81         283         21         62         13         0         4           Tacoma         .306         17         62         5         19         5         0	Danville         .190         14         42         3         8         1         0         0         3           Lynchburg         .205         61         185         18         38         7         0         6         20           Carolina         .222         65         216         29         48         16         1         7         40           Carolina         .292         52         192         30         56         12         2         8         29           Mississippi         .259         39         135         10         35         7         0         1         9           Mississippi         .298         25         57         5         17         3         0         1         8           Gwinnett         .000         3         7         0         <	Danville         .190         14         42         3         8         1         0         0         3         0           Lynchburg         .205         61         185         18         38         7         0         6         20         3           Carolina         .222         65         216         29         48         16         1         7         40         1           Carolina         .292         52         192         30         56         12         2         8         29         1           Mississippi         .259         39         135         10         35         7         0         1         9         0           Mississippi         .298         25         57         5         17         3         0         1         8         2           Gwinnett         .000         3         7         0         0         0         0         0         0         0           Tacoma         .143         6         216         27         64         17         0         5         36         0         0         0         0         0         0         0<	Danville         .190         14         42         3         8         1         0         0         3         0         2           Lynchburg         .205         61         185         18         38         7         0         6         20         3         2           Carolina         .222         65         216         29         48         16         1         7         40         1         5           Carolina         .292         52         192         30         56         12         2         8         29         1         2           Mississippi         .259         39         135         10         35         7         0         1         9         0         1           Mississippi         .298         25         57         5         17         3         0         1         8         2         0           Gwinnett         .000         3         7         0         0         0         0         0         0         0         0         0         0         0         0         0         0         0         0         0         0         0         <	Danville         .190         14         42         3         8         1         0         0         3         0         2         0           Lynchburg         .205         61         185         18         38         7         0         6         20         3         2         1           Carolina         .222         65         216         29         48         16         1         7         40         1         5         1           Carolina         .292         52         192         30         56         12         2         8         29         1         2         3           Mississippi         .259         39         135         10         35         7         0         1         9         0         1         0           Mississippi         .298         25         57         5         17         3         0         1         8         2         0         0           Gwinnett         .000         3         7         0         0         0         0         0         0         0         0         0         0         0         0         0         <	Danville         .190         14         42         3         8         1         0         0         3         0         2         0         3-0           Lynchburg         .205         61         185         18         38         7         0         6         20         3         2         1         29-0           Carolina         .222         65         216         29         48         16         1         7         40         1         5         1         20-0           Carolina         .292         52         192         30         56         12         2         8         29         1         2         3         15-1           Mississippi         .259         39         135         10         35         7         0         1         9         0         1         0         7-0           Mississippi         .298         25         57         5         17         3         0         1         8         2         0         0         3         3         0         0         0         0         3         3         0         0         0         0         3	Danville         .190         14         42         3         8         1         0         0         3         0         2         0         3.0         14           Lynchburg         .205         61         185         18         38         7         0         6         20         3         2         1         290         48           Carolina         .222         65         216         29         48         16         1         7         40         1         5         1         20-0         53           Carolina         .292         52         192         30         56         12         2         8         29         1         2         3         15-1         40           Mississippi         .259         39         135         10         35         7         0         1         9         0         1         0         7.0         27           Mississippi         .298         25         57         7         17         3         0         1         8         2         0         3-1         16           Gwinnett         .000         3         7         0	Danville         .190         14         42         3         8         1         0         0         3         0         2         0         3.0         14         0           Lynchburg         .205         61         185         18         38         7         0         6         20         3         2         1         290         48         1           Carolina         .222         65         216         29         48         16         1         7         40         1         5         1         200         53         0           Carolina         .292         52         192         30         56         12         2         8         29         1         2         3         15.1         40         0           Mississippi         .298         25         57         7         5         7         0         1         8         2         0         0         3.1         1         0           Gwinnett         .000         3         7         0         4         17         0         0         0         0         0         0         3         0         0	Danville         .190         14         42         3         8         1         0         0         3         0         2         0         3-0         14         0         0         1         0         0         3         0         2         0         3-0         14         0         0         0         1         0         0         0         0         3         0         2         0         3-0         14         0         0         0         1         2         0         3-0         14         0         0         0           Carolina         .222         65         216         29         48         16         1         7         40         1         5         1         20-0         53         0         0           Garolina         .292         52         192         30         56         12         2         8         29         1         2         3         15-1         40         0         0           Mississippi         .298         25         57         7         5         17         3         0         1         0         0         3-1         16	Danville         .190         14         42         3         8         1         0         0         3         0         2         0         3-0         14         0         0         1           Lynchburg         .205         61         185         18         38         7         0         6         20         3         2         1         29-0         48         1         3         7           Carolina         .222         65         216         29         48         16         1         7         40         1         5         1         20-0         53         0         0         9           Carolina         .292         52         192         30         56         12         2         8         29         1         2         3         15-1         40         0         0         4           Mississippi         .298         25         57         5         17         3         0         1         8         2         0         3         1         0         0         4           Gwinnett         .000         3         7         0         0         0	Danville         .190         14         42         3         8         1         0         0         3         0         2         0         3-0         14         0         0         1         .234           Lynchburg         .205         61         185         18         38         7         0         6         20         3         2         1         29-0         48         1         3         7         .313           Carolina         .222         65         216         29         48         16         1         7         40         1         5         1         20-0         53         0         0         9         .285           Carolina         .292         52         192         30         56         12         2         8         29         1         2         3         15-1         40         0         4         349           Mississippi         .298         25         57         5         17         3         0         1         8         2         0         0         3-16         0         0         0         0         0         3-30         1         6

# RENÉ **PINTO**

79

С



### René Rafael Pinto Escobar

BATS RIGHT THROWS RIGHT

HEIGHT 5'10"

WEIGHT **195** 

**OPENING DAY AGE 24** 

MAJOR LEAGUE SERVICE None

BORN 11/2/96 in Maracay, VEN

RESIDES Palo Negro, VEN

SIGNING SCOUT William Bergolla, Ronnie Blanco and Marlon Roche (Rays)

ACQUIRED Signed as a free agent, 10/1/13

Has thrown out 40.3 pct. (125 of 310) of attempted base stealers over his minor league career, including 45.5 pct. (45 of 99) over the 2018-19 seasons.

2020 | Added to the Rays 60-man player pool on July 24 and spent the summer at the alternate training site in Port Charlotte.

2019 | In his first career Double-A action, appeared in 77 games for Montgomery including 65 starts at catcher...hit .283/.362/.417 (17-for-60) with 8 2B and 24 RBI with RISP...hit .305/.337/.512 (25-for-82) with 8 2B, 3 HR and 15 RBI in his last 23 games.

2018 | Limited to 72 games for Class-A Charlotte due to an April 13-May 8 stint on the injured list for a left hamstring strain...his. 301 avg. was his best since 2015 (.323) and his 21 2B were a career high...played 15 games for the Navegantes del Magallanes in the Venezuelan Winter League... ranked by *Baseball America* as the Best Defensive Catcher in the FSL in its Best Tools survey.

2017 | Spent the entire season with Class-A Bowling Green, aside from a 4-game rehab assignment with the GCL Rays for a left wrist sprain... between the two levels, his 82 hits and 39 RBI were career highs...helped the Hot Rods make the post-season for a second consecutive year.

2016 | Split the season between the GCL Rays and Rookie-level Princeton, batting .262/.304/.483 (39-for-149) with a career-high 8 HR in 40 games... promoted on Aug 4 and homered in his first Appalachian League game, on Aug 6 at Pulaski (Yankees)...played 8 games for the Navegantes del Magallanes in the Venezuelan Winter League.

2015 | Named Most Valuable Player for the VSL Rays by the Rays Baseball Operations department...spent a second consecutive season with the VSL Rays and led the league with a .323 avg., .552 SLG and 27 XBH...also ranked among league leaders in runs (42, 3rd), doubles (14, tied for 4th), triples (7, 2nd), home runs (6, tied for 2nd), RBI (38, 4th) and total bases (111, 2nd)...led qualifying VSL catchers in throwing out 47.9 pct. (23 of 48) of attempted base stealers...named to the Rays Organizational All-Star Team by MLB.com.

**2014** Threw out 50.0 pct. (24 of 48) of attempted base stealers in his first professional season.

PERSONAL | His father, René Sr., was also a catcher who played seven seasons in the Yankees system from 1994–2000 and played for the Venezuelan National Team at international tournaments.

### CAREER BATTING

YEAR	CLUB	AVG	G	AB	R	Н	2B	3B	HR	RBI	SH	SF	HB	BB-I	SO	SB	CS	GDP	OBP	SLG
2014	VSL Rays	.264	40	144	15	38	9	0	1	11	0	1	2	10-0	25	4	0	2	.318	.347
2015	VSL Rays	.323	51	201	42	65	14	7	6	38	0	5	4	17-0	29	5	4	3	.379	.552
2016	GCL Rays	.222	22	81	9	18	2	0	2	13	0	1	2	4-0	21	0	0	1	.273	.321
	Princeton	.309	18	68	13	21	7	0	6	15	0	1	1	3-0	17	0	0	0	.342	.676
2017	Bowling Green	.283	70	269	30	76	16	2	2	36	0	4	3	17-0	41	1	0	9	.328	.379
	GCL Rays	.429	4	14	4	6	1	0	1	3	0	0	0	3-0	1	0	0	0	.529	.714
2018	Charlotte	.301	72	246	35	74	21	1	1	38	2	8	1	23-0	43	1	1	7	.353	.407
2019	Montgomery	.235	77	260	23	61	16	0	5	30	0	1	4	22-0	68	1	2	4	.303	.354
2020										Dic	Not	Play								



# ESTEBAN QUIROZ

65

INF

Jesús Esteban Quiroz Ortiz (key-ROHS)

BATS **LEFT** 

THROWS **RIGHT** 

HEIGHT 5'6"

WEIGHT 185

OPENING DAY AGE 29

MAJOR LEAGUE SERVICE None

BORN 2/17/92 in Ciudad Obregón, MEX

RESIDES Ciudad Obregón, MEX

SIGNING SCOUT Sotero Torres (Red Sox)

ACQUIRED From the San Diego Padres (as a player to be named, 3/26/20) along with INF Xavier Edwards and OF Hunter Renfroe in exchange for INF Jake Cronenworth and OF Tommy Pham, 12/6/19

Spent the first seven years of his professional career in the Mexican League (2011-17)...has played in the Mexican Winter League in each of the last seven offseasons...is attempting to become the third Mexican-born player to appear for the Rays, following third baseman Vinny Castilla (2000-01) and catcher Ali Solis (2014).

2020 | Acquired as a player to be named by the Rays on March 26 to complete the Tommy Pham trade with the Padres...was part of the Rays 60-man player pool and spent the summer at the alternate training site in Port Charlotte.

2019 | Appeared in 96 games for Triple-A El Paso, missing time with a right hamstring strain and right foot inflammation...tied for 5th among Padres minor leaguers with 19 HR and tied for 9th with 66 RBI...on Aug 9 vs. Round Rock (Astros), hit a pinchhit, walk-off grand slam to cap a 10-run 9th inning in a 15-12 win...was the starting second baseman for the Mexican National Team and helped them secure a berth in the 2020 Olympics, which were postponed a year due to the COVID-19 pandemic.

2018 | Limited to 32 games in the Red Sox system due to a left abdomen strain...played 14 games for the Mesa Solar Sox in the Arizona Fall League... traded to the Padres on Nov 20.

2017 | Hit .667 (4-for-6) with 12B, 2 HR and 5 RBI in 3 games for Team Mexico in the World Baseball Classic...named to the Mexican League midseason All-Star Team in his first season with Yucatan... tied for 5th in the Mexican League with 64 BB and ranked 8th with a .428 OBP...homered in four consecutive games from May 7-11, totaling 12 RBI over that stretch...signed by the Red Sox on Nov 20.

2016 | Ranked 2nd in the Mexican League with a .449 OBP...reached base safely in 34 consecutive games from June 9-Aug 3, batting .345 (40-for-116) over that span...led Quintana Roo with a .335 avg. and ranked 2nd with 15 HR and 63 RBI.

2015 | Helped Quintana Roo win the Serie del Rey, batting .323 (20-for-62) with 1 HR and 12 RBI in 19 postseason games...played for the Venados de Mazatlan in the Mexican Winter League and helped them win the league championship.

YEAR	CLUB	AVG	G	AB	R	Н	2B	3B	HR	RBI	SH	SF	HB	BB-I	SO	SB	CS	GDP	OBP	SLG
2011	Quintana Roo (MEX)	.120	24	25	4	3	0	0	0	1	0	0	1	2-0	7	0	0	0	.214	.120
2012	Quintana Roo (MEX)	.255	85	235	35	60	12	3	4	22	2	0	4	25-1	38	4	2	4	.337	.383
2013	Quintana Roo (MEX)	.200	27	55	8	11	5	0	0	2	0	0	2	10-0	12	0	1	0	.343	.291
2014	Quintana Roo (MEX)	.227	19	44	8	10	4	1	1	4	3	1	2	11-0	5	1	0	0	.397	.432
2015	Quintana Roo (MEX)	.315	96	327	56	103	23	0	7	35	3	2	6	39-3	57	3	7	9	.396	.450
2016	Quintana Roo (MEX)	.335	97	337	69	113	18	0	15	63	2	4	7	66-5	48	4	4	10	.449	.522
2017	Yucatan (MEX)	.293	89	287	64	84	23	0	11	49	3	0	4	64-11	41	8	2	5	.428	.488
2018	Portland	.299	24	87	19	26	5	0	7	24	0	0	4	13-1	19	1	1	0	.413	.598
	GCL Red Sox	.211	8	19	3	4	0	1	0	7	0	3	1	6-0	3	0	0	0	.379	.316
2019	El Paso	.271	96	306	64	83	25	0	19	66	1	2	5	52-1	82	3	1	2	.384	.539
2020										Did	Not F	Play								
Minor	League Totals	.274	128	412	86	113	30	1	26	97	1	- 5	10	71-2	104	4	2	2	.390	.541
Mexic	an League Totals	.293	437	1310	244	384	85	4	38	176	13	7	26	217-20	208	20	16	28	.402	.451



# YACKSEL RIOS

77

RHP



Yacksel Rios Melendez (YAHK-sell)

BATS RIGHT THROWS RIGHT HEIGHT 6'3" WEIGHT 220

\_\_\_\_\_

MAJOR LEAGUE SERVICE 2 years, 19 days

BORN 6/27/93 in Caguas, PR

**OPENING DAY AGE 27** 

RESIDES Williamstown, NJ

SIGNING SCOUT Alan Marr (Phillies)

ACQUIRED Signed as a free agent, 1/26/21

2020 | Outrighted off the Pirates 40-man roster on June 28 but remained part of their 60-man player pool, originally training at the alternate site in Altoona...selected to the major league roster on Aug 3 and made 3 apps for the Pirates...placed on the 10-day IL (right shoulder inflammation) on Aug 15 and transferred to the 45-day IL on Sep 21... pitched for the Indios de Mayaguez in the Puerto Rican Winter League for a second straight year.

2019 | Split the season between the minors and majors in the Phillies and Pirates organizations... tied for 6th among Phillies minor leaguers with 7 saves...claimed off waivers by the Pirates on Aug 3.

**2018** Made 36 apps over six stints with the Phillies, including his first Opening Day roster.

2017 | Selected to the Phillies active roster on Aug 22 and remained in the majors for the rest of the

season...on Aug 22 vs. MIA (G2), pitched 1.2 scoreless innings in his major league debut...on Sep 27 vs. WAS, recorded his first career win after the Phillies turned a 5-3 deficit into a 6-5 lead in the bottom of the 5th inning...prior to his call up, split the season between Double-A Reading and Triple-A Lehigh Valley and made the Eastern League midseason All-Star Team...was on the 7-day IL from June 3-26 due to a right elbow strain.

**2016** | Went 5-4 with a 5.74 ERA (78.1-IP, 50-ER) in 37 apps (7 starts) between three levels.

**2015** | Limited to 26 apps (10 starts) due to a left hamstring strain and shin contusion.

PERSONAL | Selected by the Phillies in the 12th round of the 2011 Amateur Draft...the converted third baseman was drafted out of Doctora Conchita Cuevas High School in Gurabo, Puerto Rico.

YEAR	CLUB	W	L	ERA	G	GS	CG	SHO	SV	IP	Н	R	ER	HR	HB	BB-I	SO.	WP	BK
2011	GCL Phillies	0	1	8.74	10	0	0	0	0	11.1	14	12	11	0	2	14-0	10	5	0
2012	GCL Phillies	2	2	6.60	13	4	0	0	0	30.0	44	26	22	3	2	9-0	19	3	0
2013	Williamsport	5	3	3.59	15	10	0	0	0	52.2	52	24	21	1	3	19-0	39	1	2
2014	Lakewood	6	2	3.69	33	13	0	0	1	102.1	102	51	42	9	6	40-0	73	9	3
2015	Clearwater	6	5	2.75	26	10	0	0	1	88.1	69	33	27	4	8	23-3	71	7	1
2016	Reading	1	1	4.58	13	1	0	0	0	17.2	20	9	9	0	1	14-1	21	1	0
	Clearwater	4	3	6.14	22	6	0	0	1	58.2	59	43	40	4	5	23-1	42	9	0
	GCL Phillies	0	0	4.50	2	0	0	0	0	2.0	1	1	1	0	1	1-0	1	1	0
2017	Reading	1	2	1.89	24	0	0	0	2	38.0	22	12	8	2	2	10-1	47	7	1
	Lehigh Valley	0	1	1.96	13	1	0	0	1	18.1	10	4	4	3	0	4-0	17	3	0
	Philadelphia	1	0	4.41	13	0	0	0	0	16.1	15	8	8	4	0	9-1	17	0	0
2018	Philadelphia	3	2	6.75	36	0	0	0	0	36.0	43	28	27	6	2	15-2	36	2	1
	Lehigh Valley	0	0	3.97	22	0	0	0	1	22.2	18	12	10	2	2	17-0	26	5	0
2019	Lehigh Valley	1	3	7.41	31	0	0	0	7	34.0	38	31	28	4	3	22-1	37	3	2
	Philadelphia	0	0	13.50	4	0	0	0	0	2.2	6	7	4	2	1	3-0	2	1	1
	Indianapolis	0	0	2.35	9	0	0	0	1	15.1	19	4	4	2	1	4-0	12	2	0
	Pittsburgh	1	0	5.23	10	0	0	0	0	10.1	10	6	6	2	2	5-0	10	0	0
2020	Pittsburgh	0	0	9.00	3	0	0	0	0	4.0	3	4	4	0	1	2-0	3	0	0
Minor	League Totals	26	23	4.16	233	45	0	0	15	491.1	468	262	227	34	36	200-7	415	56	9
Major	League Totals	5	2	6.36	66	0	0	0	0	69.1	77	53	49	14	6	34-3	68	3	2



# KENNY ROSENBERG

**WEIGHT 195** 

### Kenneth Walter Rosenberg

BATS LEFT THROWS LEFT

MAJOR LEAGUE SERVICE None

HEIGHT 6'1"

BORN 7/9/95 in New York, NY

OPENING DAY AGE 25

RESIDES Santa Clarita, CA

SIGNING SCOUT Greg Whitworth (Rays)

ACQUIRED Selected in the eighth round of the 2016 Amateur Draft

2020 Was not part of the 60-man player pool.

2019 | Spent the entire season with Double-A Montgomery, aside from an Aug 22 spot start with Triple-A Durham...named to the Southern League midseason All-Star Team and ranked among SL leaders in wins (11, tied for 1st), ERA (3.29, 4th) and strikeouts (108, 9th)...named SL Pitcher of the Week for July 8-14, going 2-0 with a 0.73 ERA (12.1-IP. 1-ER) in 2 starts over that stretch.

2018 | Spent the entire season with Class-A Charlotte, leading the Florida State League with a .846 winning pct. ...ranked 3rd with 11 wins, 7th with 106 SO and 10th with a .267 opp avg.

2017 Ranked 3rd in the Midwest League with 133 SO, which was 4th among Rays minor leaguers.

2016 | Split his first pro season between Rookielevel Princeton and the GCL Rays...went 1-2 with a 2.54 ERA (28.1-IP, 8-ER) in 12 apps (1 start).

PERSONAL | Selected out of Cal State Northridge after going 6-1 with a 3.21 ERA (98-IP, 35-ER) and 118 SO in 15 starts as a redshirt sophomore...led the Big West Conference in strikeouts...missed the 2015 season due to a back injury.

# CAREER PITCHING

YEAR	CLUB	W	L	ERA	G	GS	CG	SHO	SV	IP	н	R	ER	HR	НВ	BB-I	50	WP	BK
2016	Princeton	0	1	5.87	3	1	0	0	0	7.2	8	5	5	1	0	2-0	6	1	0
	GCL Rays	1	1	1.31	9	0	0	0	2	20.2	15	5	3	1	0	4-0	27	3	0
2017	Bowling Green	7	7	4.28	24	20	0	0	1	113.2	118	62	54	15	4	40-1	133	9	1
2018	Charlotte	11	2	4.86	25	17	0	0	0	113.0	119	67	61	10	7	49-1	106	13	3
2019	Montgomery	11	4	3.29	25	16	0	0	0	134.0	118	52	49	10	4	55-0	108	7	1
	Durham	0	1	7.20	1	1	0	0	0	5.0	5	4	4	1	0	4-0	6	0	0
2020										Did Not	Pitch								
Minor	League Totals	30	16	4.02	87	55	0	0	3	394.0	383	195	176	38	15	154-2	386	33	5

# MAJOR LEAGUE WAIVER RULES

There are two types of waiver requests: outright waivers and unconditional release waivers. Both types are irrevocable. Outright waivers are required for a major league club to assign a player outright to a minor league club. Unconditional release waivers can be secured at any point during the year to release a player. After the July 31 trade deadline, the only way clubs can acquire major league players until after the World Series is through waiver claims-a new rule introduced in 2019.





# JOE RYAN



### Joseph Philip Ryan

OPENING DAY AGE 24

BATS RIGHT THROWS RIGHT HEIGHT 6'2" **WEIGHT 205** 

MAJOR LEAGUE SERVICE None RESIDES San Anselmo, CA

BORN 6/5/96 in San Francisco, CA

SIGNING SCOUT Alan Hull (Rays)

ACQUIRED Selected in the seventh round of the 2018 Amateur Draft

2020 Was part of the Rays 60-man player pool and spent the summer at the alternate training site in Port Charlotte...ranked by Baseball America as the No. 12 prospect in the Rays system following the season.

2019 Named Minor League Pitcher of the Year by the Rays Baseball Operations department... advanced to Double-A Montgomery in his first full professional season...began the season with Class-A Bowling Green, promoted to Class-A Charlotte on May 13 and to Montgomery on Aug 12...went 9-4 with a 1.96 ERA (123.2-IP. 27-ER) and 183 SO in 24 apps (22 starts) between the three levels...his 183 SO ranked 2nd in the minors and ranked 3rd all-time for a Rays minor leaguer behind Matt Moore in 2011 (210) and 2010 (208)... ranked 5th among Rays minor leaguers in ERA (min. 50 IP)...despite only 82.2 IP with the Stone Crabs, his 112 SO tied for 6th in the Florida State League...named FSL Pitcher of the Week for June 17-23 and Aug 5-11...named the organization's Pitcher of the Month for both July and August, going 2-0 with a 1.49 ERA (48.1-IP. 8-ER) and 75

SO in 9 starts over that stretch...vielded 3 runs or fewer in all but one of his 24 apps, 2 runs or fewer 19 times and 1 run or fewer 14 times...named to the Rays Organizational All-Star Team by MLB.com... ranked by Baseball America as the No. 98 overall prospect in the minors following the season...was the No. 10 prospect in the Rays system and No. 10 prospect in the FSL.

2018 | Began his professional career with Short-A Hudson Valley...combined for 23 SO in 13 IP over his final 3 starts of the season, Aug 16-28.

PERSONAL | Selected out of California State University Stanislaus...went 8-1 with a 1.65 ERA (98.1-IP. 18-ER) in 14 starts as a senior and led all divisions of collegiate baseball with 127 SO...earned three selections to All-American teams, including first team All-American honors by the Division II Conference Commissioners Association...pitched three seasons at Cal State Northridge before transferring to Cal State Stanislaus...previously selected by the Giants in the 39th round of the 2014 Amateur Draft out of Sir Francis Drake (Calif.) High School, but did not sign.

YEAR	CLUB	W	L	ERA	G	GS	CG	SHO	SV	IP	Н	R	ER	HR	НВ	BB-I	<b>SO</b>	WP	BK
2018	Hudson Valley	2	1	3.72	12	7	0	0	0	36.1	26	15	15	3	3	14-0	51	2	0
2019	Bowling Green	2	2	2.93	6	6	0	0	0	27.2	19	13	9	2	1	11-0	47	1	0
	Charlotte	7	2	1.42	15	13	0	0	0	82.2	47	16	13	3	5	12-1	112	5	0
	Montgomery	0	0	3.38	3	3	0	0	0	13.1	11	5	5	2	0	4-0	24	0	0
2020										Did Not	Pitch								
Minor	League Totals	11	5	2.36	36	29	0		0	160.0	103	49	42	10	9	41-1	234	8	



# PHOENIX SANDERS

### **Phoenix Clark Sanders**

BATS RIGHT THROWS RIGHT **HEIGHT 5'10"** WEIGHT 205 OPENING DAY AGE 25 MAJOR LEAGUE SERVICE None

BORN 6/5/95 in Augsburg, GER

RESIDES Tallahassee, FL

SIGNING SCOUT Brett Foley (Rays)

ACQUIRED Selected in the 10th round of the 2017 Amateur Draft

Is attempting to become the third German-born player to appear for the Rays, following pitchers Steve Kent (2002) and Edwin Jackson (2006-08).

2020 | Reassigned from major league spring training to minor league camp on March 2...was not part of the Rays 60-man player pool.

2019 | Split the season between Double-A Montgomery and Triple-A Durham, with two stints at each level...combined to go 4-3 with a 1.92 ERA (61-IP, 13-ER) in 45 apps (1 start)...ranked 4th among Rays minor leaguers in ERA (min. 50 IP)... named to the Southern League midseason All-Star Team...ranked 2nd in the SL with 15 saves, which was 2nd among Rays minor leaguers...in spring training, pitched an immaculate inning in an exhibition game against his alma mater...came in the 9th inning of a 5-2 win over South Florida.

2018 | Split the season between Class-A Bowling Green and Class-A Charlotte, earning an Aug 6 promotion...went 6-4 with a 3.08 ERA (64.1-IP, 22-ER) in 34 apps between the two levels...made 9 apps for the Peoria Javelinas in the Arizona Fall League.

2017 | Began his professional career with Rookielevel Princeton...his last 4 apps came as a starter.

PERSONAL | Selected out of the University of South Florida after going 6-2 with a 2.78 ERA (97-IP, 30-ER) in 16 starts as a senior...ranked 2nd in the American Athletic Conference with 109 SO and 4th in ERA...did not receive any Division I offers out of high school and attended Daytona State College as a freshman and sophomore.

YEAR	CLUB	W	L	ERA	G	GS	CG	SHO	SV	IP	Н	R	ER	HR	HB	BB-I	SO	WP	BK
2017	Princeton	2	3	4.42	14	5	0	0	0	38.2	42	24	19	7	1	10-0	40	5	1
2018	Bowling Green	5	3	3.02	28	0	0	0	3	50.2	44	22	17	2	2	19-0	71	4	0
	Charlotte	1	1	3.29	6	0	0	0	0	13.2	10	5	5	0	1	3-0	18	2	0
2019	Montgomery	3	3	1.81	37	1	0	0	15	49.2	35	17	10	3	2	23-1	57	2	0
	Durham	1	0	2.38	8	0	0	0	0	11.1	9	3	3	2	0	3-0	11	0	0
2020										Did Not	Pitch								
Minor	League Totals	12	10	2.96	93	6	0	0	18	164.0	140	71	54	14	6	58-1	197	13	1



# KEVAN SMITH

44

\_

# TB CONTROLLED

### **Kevan Alan Smith**

BATS **RIGHT** THROWS **RIGHT** 

HEIGHT 6'4" WEIGHT 230

OPENING DAY AGE 32

MAJOR LEAGUE SERVICE 4 years, 1 day

BORN 6/28/88 in Pittsburgh, PA

RESIDES Pittsburgh, PA

SIGNING SCOUT Phil Gulley (White Sox)

ACQUIRED Signed as a free agent, 1/13/20

Has spent parts of the last five seasons in the majors, totaling 230 games between the White Sox (2016-18), Angels (2019) and Rays (2020).

2020 | Made his third Opening Day roster and second active roster...appeared in 17 games and made 9 starts (8-C, 1-DH) in his first season with the Rays...was on the active roster from Opening Day-Aug 8 and Aug 29 through the end of the season... designated for assignment on Aug 9, but cleared waivers and accepted an outright assignment to the alternate training site...was also part of the Rays 40-man player pool for the postseason.

**2019** | Made the Angels Opening Day roster and spent the entire season in the majors, but was on the injured list three times.

2018 | In his final year in the White Sox organization, missed the start of the season with a left ankle sprain and was optioned to Triple-A Charlotte after his April 21 reinstatement...recalled on June 5 and remained in the majors through season's end, but was on the paternity list from Aug 3-5 for the birth of his son, Wyatt Daniel, named after his late former teammate and close friend Daniel Webb... wore "Webby" on the back of his Players' Weekend jersey and hit his first home run of the season on his first swing of the game on Aug 25 at DET... claimed off waivers by the Angels on Oct 26.

2017 | Hit his first career homer on June 12 vs. BAL, coming off Wade Miley...his .283 avg. set a rookie record for a White Sox catcher (min. 150 AB).

2016 | Initially was recalled from Triple-A Charlotte on April 24 to make his major league debut but scratched from the starting lineup due to back spasms...placed on the injured list the next day with sacroiliac joint dysfunction, then optioned back to Charlotte after his May 22 reinstatement...recalled on Sep 1 and debuted that night in a loss at MIN...recorded his first career hit on Sep 17 at KC, a 5th-inning single off Dillon Gee.

2015 | Spent the entire season with Charlotte, batting .299 (52-for-174) with the bases empty but only .214 (31-for-145) with runners on base.

2014 | Named to the Southern League midseason All-Star Team and ranked 8th in the league with a .376 OBP...played 12 games for the Glendale Desert Dogs in the Arizona Fall League...ranked by Baseball America as the No. 15 prospect in the White Sox system following the season.

**2013** | Ranked 5th in the Carolina League with a .286 avg. and .370 OBP and 7th with 53 RBI.

2012 | Split the season between Class-A Kannapolis and Class-A Winston-Salem, batting .281/.338/.434 (117-for-417) with 10 HR and 83 RBI...ranked 5th among White Sox minor leaguers in RBI...named to the South Atlantic League midseason All-Star Team...ranked by Baseball America as the No. 27 prospect in the White Sox system following the season.

2011 | Split his first professional season between Rookie-level Bristol and Rookie-level Great Falls... hit .478 (11-for-23) with 2 HR and 8 RBI in the Pioneer League postseason, helping Great Falls win the league championship...ranked by *Baseball America* as the No. 28 prospect in the White Sox system following the season.

PERSONAL | Selected by the White Sox in the seventh round of the 2011 Amateur Draft out of the University of Pittsburgh...played three seasons of football for coach Dave Wannstedt at Pitt...lining up alongside future NFL running back LeSean McCoy, passed for 202 yards in his first start at quarterback, the top passing performance by a freshman quarterback making his first start for the Panthers since the program began tracking such records in 1979...gave up football after the 2009 season when the Panthers coaching staff suggested the then-fourth-string quarterback switch positions to fullback, tight end or linebacker.



### **CAREER BATTING**

YEAR	CLUB	AVG	G	AB	R	Н	2B	3B	HR	RBI	SH	SF	НВ	BB-I	SO	SB	CS	GDP	OBP	SLG
2011	Bristol	.396	26	96	24	38	10	1	7	32	0	0	2	14-0	14	1	2	3	.482	.740
	Great Falls	.318	30	107	22	34	12	2	2	16	0	1	5	14-0	16	1	0	6	.417	.523
2012	Kannapolis	.282	86	340	48	96	26	0	7	60	1	4	9	25-0	62	0	1	12	.344	.421
	Winston-Salem	.273	22	77	8	21	4	2	3	23	0	3	1	5-1	17	0	0	1	.314	.494
2013	Winston-Salem	.286	101	384	66	110	26	3	12	73	2	3	15	38-0	66	4	1	13	.370	.464
2014	Birmingham	.290	106	389	45	113	21	3	10	48	2	3	9	46-5	68	1	1	13	.376	.437
2015	Charlotte	.260	97	319	41	83	13	2	6	36	5	2	5	29-0	66	0	1	13	.330	.370
2016	Charlotte	.219	49	183	18	40	9	0	8	24	2	1	3	16-0	36	0	0	12	.291	.399
	AZL White Sox	.200	2	5	2	1	0	0	1	2	0	0	0	2-0	2	0	0	1	.429	.800
	Chicago-AL	.125	7	16	2	2	0	0	0	0	0	0	0	0-0	6	0	0	1	.125	.125
2017	Charlotte	.377	14	53	10	20	6	0	0	15	0	2	1	6-0	9	0	0	5	.435	.491
	Chicago-AL	.283	87	276	23	78	17	0	4	30	2	3	3	9-0	46	0	0	9	.309	.388
2018	Charlotte	.268	30	112	12	30	4	0	4	16	0	1	3	8-0	18	0	0	4	.331	.411
	Chicago-AL	.292	52	171	21	50	6	0	3	21	0	1	5	10-0	18	1	0	5	.348	.380
2019	Los Angeles-AL	.251	67	191	21	48	12	0	5	20	0	1	3	16-0	37	2	0	8	.318	.393
2020	Tampa Bay	.258	17	31	3	8	3	0	_ 1	8	0	0	1_	5-0	11	0	0	1	.378	.452
Minor	League Totals	.284	563	2065	296	586	131	13	60	345	12	20	53	203-6	374	7	6	83	.360	.447
Major	League Totals	.272	230	685	70	186	38	0	13	79	2	5	12	40-0	118	3	0	24	.321	.384

### **DID YOU KNOW?**

### **CATWALK RUNDOWN**

The four catwalks located above the playing surface at Tropicana Field are labeled the A-, B-, C- and D-rings, with the lowest being the D-ring. Any fair ball that hits the lower two catwalks (C, D) is a home run. A fair ball that hits one of the top two catwalks (A, B) is in play. Any fair ball that stays on one of the top two catwalks is a ground-rule double. A foul ball that hits one of the catwalks is a dead ball.

- The D-ring ranges from 59 feet above the playing surface in CF to 121 feet behind home plate.
- The C-ring ranges from 99 feet in CF to 146 feet behind home plate.
- The **B-ring** ranges from 142 feet in CF to 173 feet behind home plate.
- The **A-ring** ranges from 181 feet in CF to 194 feet behind home plate.

In 23 seasons, 181 fair balls have hit catwalks: C-ring (96), B (41), D (38), A (6). This includes two during the relocated Rangers-Astros series in 2017 due to the devastation caused by Hurricane Harvey. Not included in that total is one fair ball that struck the roof, off the bat of MIN Miguel Sanó on Aug 7, 2016.

Four fair balls have hit catwalks in the postseason: Evan Longoria homered off the C-ring in Game 1 of the 2008 ALDS vs. CWS, B.J. Upton homered off the C-ring in Game 6 of the 2008 ALCS vs. BOS, Willy Adames homered off the D-ring in Game 4 of the 2019 ALDS vs. HOU and TOR Danny Jansen homered off the D-ring in Game 2 of the 2020 AL Wild Card Series.

Seven times in Tropicana Field history, a fair ball has hit a catwalk and not come down: TEX Joey Gallo, June 30, 2019 (D-ring); TB Avisaíl García, April 18, 2019 vs. BAL (D-ring); TB John Jaso, Sep 17, 2015 vs. BAL (C-ring); BOS David Ortiz, Sep 17, 2008 (D-ring); BOS Jason Bay, Sep 15, 2008 (C-ring); Carlos Peña, May 26, 2008 vs. TEX (B-ring); and José Canseco, May 2, 1999 vs. DET (B-ring).

Evan Longoria is the all-time leader in fair balls off the catwalk (11) and catwalk home runs (8). Alex Rodriguez and David Ortiz hit the catwalks five times, most of any visiting players. Carlos Peña hit the catwalks five times in 2007, most by any player in one season. All told, 39 different Rays have hit balls off the catwalks in the regular season: Evan Longoria (10), Jonny Gomes (8), Carlos Peña (8), Greg Vaughn (6), Fred McGriff (4), Steven Souza Jr. (3), José Canseco (3), Ben Grieve (3), Willy Adames (2), Curt Casali (2), Carl Crawford (2), Vinny Castilla (2), Avisaíl García (2), Travis Lee (2), Rocco Baldelli (1), Tim Beckham (1), Corey Dickerson (1), Logan Forsythe (1), Nick Franklin (1), Aubrey Huff (1), John Jaso (1), Matt Joyce (1), Pete LaForest (1), Brandon Lowe (1), Brendan McKay (1), Brad Miller (1), Logan Morrison (1), Eduardo Perez (1), Tommy Pham (1), Sean Rodríguez (1), Jared Sandberg (1), Kelly Shoppach (1), Grady Sizemore (1), Paul Sorrento (1), Bubba Trammell (1), B.J. Upton (1), Rickie Weeks Jr. (1), Gerald Williams (1) and Randy Winn (1).





# HUNTER STRICKLAND





### **Hunter Drew Strickland**

**OPENING DAY AGE 32** 

BATS **RIGHT** THROWS RIGHT HEIGHT 6'3" WEIGHT 225

BORN 9/24/88 in Thomaston, GA

MAJOR LEAGUE SERVICE 5 years, 33 days

RESIDES Griffin, GA

SIGNING SCOUT Rob English (Red Sox) ACQUIRED Signed as a free agent, 2/2/21

2020 | Released by the Nationals on March 14 and signed with the Mets on June 29, just prior to the beginning of summer camp...made his fifth consecutive Opening Day roster and totaled 4 apps with the Mets...designated for assignment on July 30 and Aug 31, each time accepting an outright assignment to the alternate training site...made 5 apps for the Toros del Este in the Dominican Winter League.

2019 | Signed by the Mariners on Jan 27 and made the Opening Day roster...joined Edwin Núñez in 1985 as the only pitchers in franchise history to record a save in each of the club's first 2 games of a season...placed on the 10-day IL (right lat strain) on March 30 and transferred to the 60-day IL on April 1...reinstated on July 28 and pitched that day, then traded to the Nationals three days later...won a World Series with the Nationals but was only on the postseason roster for the Wild Card Game vs. MIL (did not pitch) and NLDS vs. LAD (made 2 apps).

2018 | Recorded a career-high 14 saves in his final season with the Giants...missed nearly two months while on the injured list with a right hand fracture.

2017 Led the Giants with 21 holds, which tied for 9th in the NL...served a 6-game suspension from June 19-24 for throwing at and fighting WAS Bryce Harper in the 8th inning on May 29.

2016 | Led the Giants with a career-high 72 apps... made three scoreless apps in the NLDS vs. CHC.

2015 Was in the majors from May 23 through the end of the season...stranded 87.1 pct. (27 of 31) of inherited runners, best mark in the majors.

2014 | Made his season debut with Class-A San Jose on May 20, returning from Tommy John surgery...transferred to Double-A Richmond on May 27 and was a September call up for the Giants, his first career major league action...on Sep 1 at COL, made his major league debut and pitched a scoreless 8th inning...on Sep 22 at LAD, pitched a perfect 13th inning of a 5-2 win for his first career save... was on the Giants roster for the entire postseason, ending with their third World Series title in five seasons...went 1-0 with a 7.56 ERA (8.1-IP, 7-ER) in

8 apps and vielded 6 HR, a major league record for a reliever in a single postseason...pitched a scoreless 18th inning in Game 2 of the NLDS at WAS for the save...ranked by Baseball America as the No. 8 prospect in the Giants system following the season.

2013 | Claimed off waivers by the Giants on April 2...named to the California League midseason All-Star Team...suffered an elbow injury in late-May that required Tommy John surgery.

2012 | Split the season between Class-A Bradenton and Double-A Altoona, earning a June 15 promotion...went 4-4 with a 3.70 ERA (87.2-IP. 36-ER) in 33 apps (9 starts) between the two levels.

2011 Missed the entire season with a shoulder injury that required rotator cuff surgery.

2010 | Limited to 12 apps (10 starts) due to a season-ending elbow strain.

2009 | Traded from the Red Sox to the Pirates on July 22 as part of a package for first baseman Adam LaRoche...pitched the first six innings of a combined no-hitter with Diego Moreno for Class-A West Virginia in his Pirates organizational debut... ranked by Baseball America as the No. 19 prospect in the Pirates system following the season.

PERSONAL | Selected by the Red Sox in the 18th round of the 2007 Amateur Draft out of Pike County (Ga.) High School...his father, Ken, was a left-handed pitcher who reached Triple-A with the Tigers...his brother, Tanner, played college football at Georgia State University.



### CAREER PITCHING

YEAR	CLUB	W	L	ERA	G	GS	CG	SHO	SV	IP	Н	R	ER	HR	НВ	BB-I	SO	WP	BK
2007	GCL Red Sox	0	2	6.04	9	6	0	0	0	25.1	40	21	17	3	1	4-0	22	2	0
2008	Lowell	5	3	3.18	15	10	0	0	0	70.2	67	32	25	5	1	17-0	59	2	0
2009	Greenville	5	4	3.35	18	12	0	0	1	83.1	85	39	31	11	5	13-1	51	1	0
	West Virginia	4	2	3.77	8	8	0	0	0	43.0	42	23	18	3	5	6-0	23	3	1
2010	West Virginia	0	4	5.86	8	8	0	0	0	43.0	58	30	28	6	5	8-0	15	1	0
	Bradenton	2	1	4.50	4	2	0	0	0	14.0	16	11	7	1	1	6-0	10	0	0
2011									lnj	ured-Did	Not P	itch							
2012	Bradenton	2	2	2.98	10	9	0	0	0	45.1	47	16	15	5	6	8-0	25	1	0
	Altoona	2	2	4.46	23	0	0	0	2	42.1	50	23	21	5	3	15-0	33	1	0
2013	San Jose	1	0	0.86	20	0	0	0	9	21.0	10	2	2	1	1	5-1	23	0	0
2014	San Jose	0	0	3.00	3	0	0	0	0	3.0	2	1	1	0	0	0-0	7	0	0
	Richmond	1	1	2.02	38	0	0	0	11	35.2	25	10	8	3	0	4-0	48	1	0
	San Francisco	1	0	0.00	9	0	0	0	1	7.0	5	0	0	0	0	0-0	9	0	0
2015	Sacramento	1	1	1.66	15	0	0	0	5	21.2	14	5	4	0	1	3-0	25	1	0
	San Francisco	3	3	2.45	55	0	0	0	0	51.1	34	14	14	4	2	10-1	50	1	0
2016	San Francisco	3	3	3.10	72	0	0	0	3	61.0	50	21	21	4	2	19-3	57	3	0
2017	San Francisco	4	3	2.64	68	0	0	0	1	61.1	59	20	18	4	2	29-4	58	3	1
2018	San Francisco	3	5	3.97	49	0	0	0	14	45.1	43	25	20	5	1	21-2	37	4	0
	AZL Giants	0	0	0.00	1	1	0	0	0	1.0	2	1	0	0	0	0-0	2	0	0
	San Jose	0	0	13.50	1	0	0	0	0	0.2	1	1	1	1	0	1-0	1	0	0
	Sacramento	0	0	0.00	4	0	0	0	0	4.0	0	0	0	0	0	0-0	7	0	0
2019	Seattle	0	1	8.10	4	0	0	0	2	3.1	2	3	3	1	1	0-0	3	0	0
	Tacoma	0	0	3.00	3	0	0	0	0	3.0	2	1	1	1	0	1-0	4	0	0
	Washington	2	0	5.14	24	0	0	0	0	21.0	20	12	12	5	2	8-0	15	1	0
2020	New York-NL	0	1	8.10	4	0	0	0	0	3.1	5	4	3	0	0	1-0	4	0	0
Minor	League Totals	23	22	3.53	180	56	0	0	28	457.0	461	216	179	45	29	91-2	355	13	1
Major	League Totals	16	16	3.23	285	0	0	0	21	253.2	218	99	91	23	10	88-10	233	12	1

### DID YOU KNOW?

### **LET'S PLAY TWO!**

The Rays have played 34 doubleheaders in their history, going 5-14-15 (W-L-T). They are 2-4-7 in traditional doubleheaders and 3-10-8 in split doubleheaders. The five times they swept a doubleheader occurred on Sep 17, 2020 at BAL, May 1, 2014 at BOS, June 24, 2012 at PHI, April 28, 2011 at MIN and Sep 23, 2008 at BAL.

Four of these doubleheaders occurred at Tropicana Field, all of them traditional, and each time they split the twin bill.

- The first Tropicana Field doubleheader, Sep 30, 2004 vs. DET, was a result of games rescheduled due to Hurricane Frances four weeks prior. They lost the first game, 8-0, and won the second, 6-4.
- On June 10, 2017 vs. OAK, the Rays hosted MLB's first scheduled twin bill since July 16, 2011 (Angels at Athletics). They won the first game, 6-5, on a 10th-inning walk-off single by Evan Longoria. Forty minutes later, they began the next game, a 7-2 loss.
- On Sep 3, 2019 vs. BAL, the series finale was moved up a day as part
  of a doubleheader as Hurricane Dorian approached. The Rays lost
  the first game, 4-2, and won the second, 2-0.
- On Aug 8, 2020 vs. NYY, a schedule change due to the COVID-19 pandemic prompted a doubleheader. The Rays lost the first game, 8-4, and won the second, 5-3.





# **BRETT SULLIVAN**

74

C/OF



### **Brett Charles Sullivan**

BATS LEFT THROWS RIGHT HEIGHT 6'1" WEIGHT 195

OPENING DAY AGE 27 MAJOR LEAGUE SERVICE None
BORN 2/22/94 in Stockton, CA RESIDES Alamo, CA

SIGNING SCOUT Alan Hull (Rays)

ACQUIRED Selected in the 17th round of the 2015 Amateur Draft

2020 | Was a non-roster invite to Rays spring training and still in major league camp at the time of the COVID-19 shutdown...played 5 games for the Sugar Land Lightning Sloths in independent ball before being added to the Rays 60-man player pool on July 28...played for the Leones del Escogido in the Dominican Winter League.

2019 | Spent a second consecutive season with Double-A Montgomery and ranked among Southern League leaders in avg. (,280, 10th), doubles (25, tied for 6th), extra-base hits (40, 10th) and slugging pct. (,459, 8th)...tied for 8th among Rays minor leaguers in both doubles and extra-base hits...made 56 starts in left field, 14 starts at catcher and two pitching apps...hit for the cycle in a 5-1 win on June 5 vs. Tennessee (Cubs)...was the second cycle in Biscuits history, joining Elliot Johnson in Game 4 of the 2006 SL Championship Series, and first in the regular season...named to the Rays Organizational All-Star Team by MLB.com.

2018 | Tied for 7th in the SL with 65 RBI, which ranked 9th among Rays minor leaguers...named to the SL midseason All-Star Team...named SL Player of the Week for Aug 27–Sep 3, batting .481 (13-for-27) with 4 2B, 1 3B, 1 HR and 9 RBI.

2017 | Split the season between Class-A Charlotte and Montgomery, batting .294/.324/.433 (123-for-418) with 8 HR and 74 RBL..tied for 2nd in the Florida State League with 67 RBL earning FSL mid-

season and postseason All-Star honors...his 74 RBI between the two levels ranked 2nd among Rays minor leaguers behind Jesús Sánchez (82)...hit .313 (15-for-48) in 14 games with the Surprise Saguaros in the Arizona Fall League...ranked by Baseball America as having the Best Strike-Zone Judgment in the FSL in its Best Tools survey.

2016 | Spent the entire season with Class-A Bowling Green...led Rays minor leaguers with 81 RBI, tied for 1st with 34 2B and tied for 3rd with 133 hits...tied for 2nd in the Midwest League in RBI and tied for 3rd with 75 runs, earning midseason All-Star honors...named MWL Player of the Week for June 13-19, batting .500 (13-for-26) with 11 RBI... made 65 starts at catcher, his first career action there...named to the Rays Organizational All-Star Team by MLB.com.

2015 | Spent his first professional season with Rookie-level Princeton...led the Appalachian League with 34 XBH and tied for 3rd with 11 HR, 20 2B and 47 runs...his 11 HR all came in his final 46 games, including the first multi-HR game of his career on Aug 28 at Johnson City (Cardinals).

PERSONAL | Selected out of the University of the Pacific...as a sophomore, became the first player in program history to hit for the cycle...his brother, Tyler, is one year older and also played for Pacific, and was selected as a senior in the same draft in the 14th round by the White Sox.

YEAR	CLUB	AVG	G	AB	R	Н	2B	3B	HR	RBI	SH	SF	HB	BB-I	SO	SB	CS	GDP	OBP	SLG
2015	Princeton	.260	65	265	47	69	20	3	11	31	1	1	4	10-1	35	5	0	4	.296	.483
2016	Bowling Green	.283	118	470	75	133	34	0	13	81	1	6	0	24-2	70	17	4	11	.314	.438
2017	Charlotte	.301	83	326	44	98	19	5	8	67	0	3	2	14-1	29	14	4	4	.330	.463
	Montgomery	.272	24	92	12	25	5	0	0	7	0	0	1	3-0	11	4	0	0	.302	.326
2018	Montgomery	.266	111	421	47	112	19	4	7	65	0	7	4	34-0	55	17	7	7	.322	.380
2019	Montgomery	.280	102	364	53	102	25	5	10	51	1	6	0	32-1	48	21	5	2	.333	.459
2020	Sugar Land (IND)	.154	5	13	1	2	1	0	0	3	0	2	0	5-0	4	0	0	0	.350	.231
Minor	League Totals	.278	503	1938	278	539	122	17	49	302	3	23	11	117-5	248	78	20	28	.319	.434



# **GARRETT WHITLEY**

RESIDES Niskavuna, NY

**Garrett Alan Whitley** 

HEIGHT 6'0" BATS RIGHT THROWS RIGHT WEIGHT 200 OPENING DAY AGE 24 MAJOR LEAGUE SERVICE None

BORN 3/13/97 in Melrose, MA SIGNING SCOUT Tim Alexander (Rays)

ACQUIRED Selected in the first round (13th overall) of the 2015 Amateur Draft

2020 Was not part of the Rays 60-man player pool but played in the Instructional League...as a minor league call up to the March 2 spring game in Sarasota, was struck in the face by a foul ball that entered the Rays dugout and diagnosed with multiple facial fractures...played 12 games for the Rockland Boulders in independent ball.

2019 | Spent the entire season with Class-A Charlotte...tied for 5th in the Florida State League with 42 XBH and ranked 3rd with 66 BB.

2018 Underwent surgery to repair a torn labrum in his right shoulder on March 30.

2017 | Tied for 3rd among Rays minor leaguers with 13 HR and led Class-A Bowling Green with 57 BB...hit .250/.381/.452 (26-for-104) with 5 2B. 23B, 4 HR and 17 RBI in 27 games for the Perth Heat in the Australian Baseball League...ranked by Baseball America as the No. 9 prospect in the Rays system following the season.

2016 | Suffered a hamstring injury that kept him in extended spring...tied for the New York-Penn League lead with 7 3B and ranked 3rd with 21 SB.

2015 | Split his first professional season between the GCL Rays and Short-A Hudson Valley, batting .174 (24-for-138) with 3 HR and 17 RBI in 42 games...ranked by Baseball America as the Fastest Baserunner and Best Athlete in the organization following the season.

PERSONAL | Selected out of Niskayuna (N.Y.) High School, where he hit .351 with 3 HR, 13 RBI and 15 SB in 20 games as a senior...named the 2015 Gatorade Baseball Player of the Year in New York... was the highest high school draft selection out of New York state since the Indians drafted Manny Ramírez in 1991...had a 3.84 GPA and signed a letter of intent to play at Wake Forest University before signing with the Rays.

YEAR	CLUB	AVG	G	AB	R	Н	2B	3B	HR	RBI	SH	SF	НВ	BB-I	SO	SB	CS	GDP	OBP	SLG
2015	GCL Rays	.188	30	96	12	18	4	2	3	13	0	2	2	16-0	25	5	4	2	.310	.365
	Hudson Valley	.143	12	42	3	6	0	1	0	4	0	0	1	5-0	12	3	1	0	.250	.190
2016	Hudson Valley	.266	65	256	38	68	12	7	1	31	0	0	6	30-0	75	21	5	4	.356	.379
2017	Bowling Green	.249	104	358	65	89	18	4	13	61	3	1	7	57-0	122	21	4	4	.362	.430
2018		Injured–Did Not Play																		
2019	Charlotte	.226	114	371	51	84	25	7	10	40	2	2	2	62-0	163	16	12	2	.339	.412
2020	Rockland (IND)	.227	12	44	8	10	2	0	3	5	0	0	0	8-0	19	3	0	0	.346	.477
Minor League Totals		.236	325	1123	169	265	59	21	27	149	5	5	18	170-0	397	66	26	12	.344	.398



# TYLER ZOMBRO



RHP



### **Tyler Zombro**

BATS RIGHT THROWS RIGHT HEIGHT 5'10" WEIGHT 220

OPENING DAY AGE 26

BORN 9/2/94 in Harrisonburg, VA

RESIDES Staunton, VA

SIGNING SCOUT Lou Wieben (Rays)

ACQUIRED Signed as a non-drafted free agent, 7/3/17

 ${\bf 2020} \mid Reassigned from major league spring training to minor league camp on March 11...was not part of the Rays 60-man player pool.$ 

2019 Named Minor League Reliever of the Year by the Rays Baseball Operations department... went 2-1 with a 2.29 ERA (63-IP, 16-ER) in 41 apps (3 starts) between Double-A Montgomery and Triple-A Durham...between the two levels, opponents hit only .222 (50-for-225) against him, including .196 (32-for-163) in 34 apps (2 starts) from May 6 through the end of the season...tied for 4th in the Southern League with 11 saves.


2018 | Tied for 4th among Rays minor leaguers with 8 saves...recorded 4 outs (or more) in 28 of his 33 relief apps, including 26 apps of at least 2 IP... yielded a season-high 5 runs on May 25 vs. Dayton (Reds) but finished with a career-high 6 SO in 3 IP.

2017 | Began his professional career with a scoreless outing for the GCL Rays, then made 13 apps with Rookie-level Princeton to end the season.

PERSONAL | Signed as a non-drafted free agent out of George Mason University after going 6-5 with a 2.78 ERA (103.2-IP, 32-ER) as a senior...ranks among Mason's all-time leaders in innings (318.1, 1st), wins (23, tied for 2nd) and starts (46, 3rd)... studied pre-physical therapy, with a concentration in leadership, and a minor in sport management and kinesiology...his grandfather, Melvin "Wimpy" Zombro, played in the Philadelphia Athletics organization and has since gained legendary status as a senior softball player in the United States.

YEAR	CLUB	W	L	ERA	G	GS	CG	SHO	SV	IP	Н	R	ER	HR	HB	BB-I	SO	WP	BK
2017	GCL Rays	0	0	0.00	1	0	0	0	0	1.1	1	0	0	0	0	0-0	1	0	0
	Princeton	0	0	3.86	13	0	0	0	1	25.2	24	11	11	2	1	8-0	23	2	0
2018	Bowling Green	8	2	2.84	33	0	0	0	8	76.0	80	28	24	3	5	8-1	54	7	0
2019	Montgomery	2	0	1.87	37	3	0	0	11	57.2	44	14	12	1	3	7-0	53	1	0
	Durham	0	1	6.75	4	0	0	0	0	5.1	6	5	4	1	2	3-1	4	1	0
2020										Did Not	Pitch								
Minor League Totals		10	3	2.77	88	3	0		20	166.0	155	58	51	7	11	26-2	135	11	





# RECORDS & HISTORY



Veteran right-handed pitcher Chris Archer, who played his first six and a half seasons in Tampa Bay before being traded to the Pirates in 2018, returns to the Rays on a one-year contract for the 2021 season. Archer is among the many formidable starting pitchers the club has featured in recent history. He earned American League All-Star nods in 2015 and 2017 and enters the 2021 season still ranked among Rays all-time leaders with 54 wins (4th), 1,146 strikeouts (2nd) and 1,063 innings pitched (3rd).

WILL VRAGOVIC / TAMPA BAY RAYS

# **TEAM RECORDS**

# **GENERAL**

BLINERAL		
Most Wins, Sea	son	
97	2008	
Most Losses, Se	eason	
106	2002	
Most Home Wi	ns. Season	
57	2008	
Most Home Los	ses, Season	
51	2002	
Most Road Win		
48	2019	
Most Road Loss	es, Season	
61	2006	
Most Wins, Befo	ore All-Star Break	
55	2008, 2013	
B	•	
45	er All-Star Break	
45	2012	
Highest Winnin		
.667 (40-20)	2020	
Most Series Vic	tories	
34	2008	
Most Series Sw	eens	
12	2013, 2018	
	•	
Most Home Ser		
9	2018	
Most Road Seri		
6	2013	
Most Days in Fi	rst Place	
113	2008	
Most Days Ove	r.500	
184	2019	
Most Games Ov 34 (96-62)	9/24/08	
Most Walk-Off		
13	2011, 2013	
Most Wins, Mo	nth	
21	Aug 2020	
	July 2013	
	Aug 2008	
20	June 2004	
Longest Win St	reak	
12	6/9/04-6/22/04	
9	7/12/14-7/26/14	
8	8/19/18-8/26/18	
	4/18/18-4/28/18	

12	8/9/18-9/10/18
11	4/22/08-5/13/08
10	4/21/12-5/4/12
9	6/29/13-7/11/13
	6/24/09-7/10/09
ongest F	Road Win Streak
9	8/15/20-8/31/20
	7/28/19-8/13/19
8	7/4/14-7/23/14
	4/23/11-5/8/11
	9/27/09-4/19/10
7	6/15/04-6/22/04
ongest L	oss Streak
15	4/25/02-5/10/02
12	8/27/04-9/10/04
11	6/16/16-6/26/16
	9/3/09-9/13/09
	6/25/07-7/5/07
	6/30/98-7/13/98
10	5/26/14-6/5/14
	6/28/05-7/8/05
	0/20/03-7/0/03

	9/9/00-9/20/00
Longest F	lome Loss Streak
11	5/22/99-6/24/99
9	4/25/02-5/10/02
8	9/1/00-9/20/00
	6/30/98-7/13/98
	4/14/98-5/9/98

Longest Road Loss Streak	
13	6/13/02-7/20/02
12	7/30/06-8/30/06
11	6/20/16-7/18/16
10	5/17/14-6/3/14
	7/1/06-7/28/06

Largest Margin of Victory	
15	4/19/14 vs. NYY (16-1)
	9/5/07 vs. BAL (17-2)
14	8/16/16 vs. SD (15-1)
13	7/14/18 at MIN (19-6)
	5/22/09 at FLA (15-2)
	4/30/09 vs. BOS (13-0)
	7/29/06 at NYY (19-6)
	9/19/99 at TEX (15-2)
Largest Margin of Defeat	

Largest Margin of Defeat		
18	7/23/02 at BOS, G1 (22-4)	

# Largest Deficit Overcome in Victory

ine in victory
8/18/12 at LAA
(trailed 8-0, won 10-8)
7/25/09 at TOR
(trailed 9-1, won 10-9)
7/28/19 at TOR
(trailed 8-1, won 10-9)
9/28/11 vs. NYY
(trailed 7-0, won 8-7)
5/15/09 vs. CLE
(trailed 7-0, won 8-7)
8/6/19 vs. TOR
(trailed 6-0, won 7-6)
9/24/08 at BAL
(trailed 6-0, won 11-6)
4/7/06 at TOR
(trailed 6-0, won 9-7)
4/8/03 vs. BAL
(trailed 6-0, won 8-7)
8/22/01 vs. BAL
(trailed 7-1, won 11-10)
4/13/98 vs. MIN
(trailed 6-0, won 13-12)

# Largest Deficit Overcome in Victory, 9th Inning

4	8/10/11 at KC
	(trailed 7-3, won 8-7)
	7/23/02 at BOS, G2
	(trailed 4-0, won 5-4)

La	argest Blov	vn Lead in Defeat
1	)	5/25/09 at CLE
		(led 10-0, lost 11-10)
	8	6/21/05 at NYY
		(led 10-2, lost 20-11)
		5/7/99 at CLE

(led 10-2, lost 20-11)

# Largest Blown Lead in Defeat, Home Game

7	5/16/13 vs. TOR
	(led 7-0, lost 8-7)
6	4/16/07 vs. BAL
	(led 6-0 & 7-1, lost 9-7)

# Largest Blown Lead in Defeat, 9th Inning

6	9/20/18 at TOR
	(led 8-2, lost 9-8)
5	6/30/16 vs. DET
	(led 7-2, lost 10-7)
	6/5/07 at TOR
	(led 11-6, lost 12-11)



7/4/13-7/11/13 9/19/12-9/27/12 9/24/11-4/8/12

2004

.)

Largest Shutout Win		
13-0	4/30/09 vs. BOS	
12-0	8/28/17 at KC	
	8/3/16 vs. KC	
	7/1/13 at HOU	
	8/28/11 at TOR	
	4/21/10 at CWS	

#### **Largest Shutout Defeat**

0-14	7/1/04 vs. TOR
0-13	4/7/13 vs. CLE
	5/16/02 at NYY

et Wine ve One Club Sesson

IAIO2F AAIII2 A2	Olle Club, Jeason
15	2008 vs. BAL
14	2012 vs. TOR
	2009 vs. TOR
13	2019 vs. TOR
	2018 vs. TOR
	2013 vs. BAL

#### Most Losses vs. One Club, Season

16	2002 vs. BOS

#### Most Innings, Game

18	6/27/19 at MIN (won 5-2)
	9/20/13 vs. BAL (won 5-4)
16	7/3/18 at MIA (won 9-6)
	7/17/11 vs. BOS (lost 1-0)
	4/1/03 vs. BOS (lost 9-8)

## Most Innings, Road Game

18	6/27/19 at MIN (won 5-2)
16	7/3/18 at MIA (won 9-6)
15	5/28/17 at MIN (won 8-6)
	7/30/12 at OAK (lost 4-3)
14	9/13/12 at BAL (lost 3-2)
	9/10/08 at BOS (won 4-2)
	6/14/02 at FLA (won 4-3)

#### **Most Players Used, Season**

54	2018	
Most Pitchers Used, Season		
33	2019	
Most Players Used, Game		
28	9/15/17 vs. BOS (15 inn.)	
	9/20/13 vs. BAL (18 inn.)	
26	9/13/12 at BAL (14 inn.)	

	9/20/13 vs. BAL (18 inn.)
26	9/13/12 at BAL (14 inn.)
	9/28/11 vs. NYY (12 inn.)
25	9/18/19 at LAD (11 inn.)
	9/13/15 vs. BOS (13 inn.)
23	9/29/19 at TOR
	9/8/15 at DET (13 inn.)

9/18/13 vs. TEX (12 inn.)

#### Most Players Used, Game, Both Teams

53	9/28/11 vs. NYY (12 inn.)
52	9/15/17 vs. BOS (15 inn.)
49	9/18/19 at LAD (11 inn.)
	9/20/13 vs. BAL (18 inn.)
48	9/24/19 vs. NYY (12 inn.)
45	9/21/19 vs. BOS (11 inn.)
	9/8/15 at DET (13 inn.)
	9/13/12 at BAL (14 inn.)
44	7/3/18 at MIA (16 inn.)

#### Most Players Used, 9-Inning Game, Both Teams

42	9/17/19 at LAD
41	9/15/00 vs. OAK

Most Rookies Used, Seas	son
23	2018

# **Largest Active Roster**

39	9/21/19-9/29/19

#### Most All-Stars, Season

5	2009

#### Most Interleague Wins

15

Most Interleag	ue Losses
15	2003, 2005

Longest Time, Game		
6:54	9/20/13 vs. BAL (18 inn.)	
6:26	5/28/17 at MIN (15 inn.)	
6:05	9/15/17 vs. BOS (15 inn.)	
5:49	5/2/14 at NYY (14 inn.)	
5:44	7/17/11 vs. BOS (16 inn.)	
5:42	6/27/19 at MIN (18 inn.)	
5:31	7/3/18 at MIA (16 inn.)	
5:24	6/10/13 vs. BOS (14 inn.)	
5:16	5/24/14 vs. BOS (15 inn.)	
	8/4/00 vs. BAL (15 inn.)	
5:15	4/1/03 vs. BOS (16 inn.)	
5:14	9/13/12 at BAL (14 inn.)	
5:09	7/30/12 at OAK (15 inn )	

# Longest Time, 9-Inning Game

4:32	5/14/17 at BOS
4:24	8/10/20 at BOS
4:16	4/21/16 at BOS
4:15	5/31/02 vs. OAK
4:10	7/28/19 at TOR
	5/9/14 vs. CLE
4:09	9/11/19 at TEX
	0/19/12 vs BOS

#### **Shortest Time, Game**

1:19	6/21/03 at FLA (5 inn.)
1:53	8/9/11 vs. KC
1:54	6/8/03 at HOU
2:01	6/10/08 at LAA
	8/13/06 at OAK

# **RAYS TO HOMER IN THEIR FIRST PLATE** APPEARANCE AT TROPICANA FIELD

PLAYER	DATE	PITCH COUNT
Terry Shumpert	March 31, 2003 vs. BOS	1-0 pitch off Alan Embree
Joe Dillon	May 30, 2009 vs. MIN	1-1 pitch off Francisco Liriano
Wil Myers	June 24, 2013 vs. TOR	1-2 pitch off Esmil Rogers
Jake Elmore	April 22, 2015 vs. BOS	2-2 pitch off Edward Mujica
Nick Ciuffo	Sep 7, 2018 vs. BAL	1-0 pitch off Dylan Bundy
Eric Sogard	Aug 3, 2019 vs. MIA	0-1 pitch off Elieser Hernández





## TEAM BATTING / SINGLE GAME

Most R	uns, Game
19	7/14/18 at MIN
	7/29/06 at NYY
	6/24/04 at TOR
17	8/13/20 at BOS
	9/5/07 vs. BAL
16	7/12/19 at BAL
	4/19/14 vs. NYY
	4/11/11 at BOS
15	(13x), last 6/23/17 vs. BAL

#### Most Runs, Game, Opponent

22	7/23/02 at BOS, G1
21	7/22/07 at NYY
20	6/21/05 vs. NYY
	6/25/02 vs. TOR
	5/7/99 at CLE

#### Most Runs, Game, Both Clubs

32 6/24/04 at TOR

#### Most Runs, Home Game, Both Clubs

31 6/25/02 vs. TOR

#### Most Runs, Consecutive Games

## 27 7/13/18-7/14/18 at MIN 4/18/14-4/19/14 vs. NYY 7/21/06-7/22/06 vs. BAL

#### Most Runs Allowed, Consecutive Games

38 7/21/07-7/22/07 at NYY

#### Most Runs, Loss

11	8/7/10 at TOR (17-11)
	6/5/07 at TOR (12-11)
	6/21/05 at NYY (20-11)
	6/25/02 vs. TOR (20-11)
	5/7/99 at CLF (20-11)

#### Most Runs, Inning

11	8/28/07 at BAL (8th inn.)
	5/28/00 vs. SEA (8th inn.)
10	6/25/08 at FLA (5th inn.)
	7/22/06 vs. BAL (5th inn.)
	5/25/05 vs. OAK (1st inn.)

#### Most Runs, 1st Inning 10 5/25/05 vs. OAK

10 5/25/05 VS. OAF

#### Most Runs, 9th Inning

7 5/14/17 at BOS 7/7/04 at BAL

#### Most Runs, Series (4 Games)

42	8/10/20-8/13/20 at BOS
37	8/16/12-8/19/12 at LAA
35	7/12/18-7/15/18 at MIN
	8/23/07-8/26/07 vs. OAK

#### Most Runs, Series (3 Games)

34	8/29/08-8/31/08 vs. BAL
32	9/7/18-9/9/18 vs. BAL
31	5/16/16-5/18/16 at TOR
30	9/3/07-9/5/07 vs. BAL

#### Most Runs, Inning, Opponen

Most Runs, Inning, Opponent		
13	6/21/05 at NYY (8th inn.)	
	4/18/05 at NYY (2nd inn.)	
12	4/11/02 at BAL (6th inn.)	
11	9/26/09 at TEX (5th inn.)	
10	8/31/10 vs. TOR (6th inn.)	
	10/4/09 vs. NYY (6th inn.)	
	7/22/07 at NYY (4th inn.)	
	7/26/06 vs. LAA (2nd inn.)	
	7/23/02 at BOS (3rd inn.)	

# Most Runs, 1st Inning, Opponent 9 9/12/06 at NYY

#### Most Runs, 9th Inning, Opponent 9 6/2/06 vs. TOR

#### Most Runs, Series, Both Clubs (4 Games)

75 7/20/07-7/22/07 at NYY

#### Most Runs, Series, Both Clubs (3 Games)

55 6/7/05-6/9/05 at CIN

#### Most Hits, Game

6/24/04 at TOR
9/5/07 vs. BAL
7/24/03 at BOS
7/12/19 at BAL
7/14/18 at MIN
7/3/18 at MIA (16 inn.)
5/2/14 at NYY (14 inn.)
8/25/07 vs. OAK
8/22/01 vs. BAL
5/28/00 vs. SEA

#### Most Hits, Loss

19 4/1/03 vs. BOS (16 inn.)

#### Most Hits, Consecutive Games

36 5/30/02-5/31/02 vs. OAK

# Most Hits, Game,

All Extiu	Dasc IIIcs
6	7/31/20 at BAL
5	5/16/10 vs. SEA
	6/23/03 vs. NYY

7/16/00 vs. ATL

#### Most Hits, Game, Opponent

25	7/22/07 at NYY
23	6/16/15 vs. WAS
	6/21/05 at NYY

#### Most Hits, Inning

7/22/06 vs. BAL (5th inn.) 5/28/00 vs. SEA (8th inn.)

#### Most Consecutive Innings with a Hit

18 8/4/07-8/5/07 vs. BAL 16 7/14/07-7/17/07 vs. NYY, LAA

#### Most Hits, Inning, Opponent

6/21/05 at NYY (8th inn.)

#### **Most Consecutive Hits**

8 5/31/02 vs. OAK (all with 2 out)

## Most Consecutive Hits, Opponent

8 4/18/01 vs. BOS

#### Most Hits, Game, Both Clubs

41	6/21/05 at NYY
	4/13/98 vs. MIN (14 inn.)
39	7/22/06 vs. BAL
	6/24/04 at TOR
38	5/2/14 at NYY (14 inn.)
	9/11/07 at BOS

## Most Consecutive Games

#### without a Run

6/8/14-6/10/14

#### Fewest Hits, Game

0		8/15/12 at SEA
		6/25/10 vs. ARI
		5/9/10 at OAK
		7/23/09 at CWS
		4/27/02 at BOS
1	(13x), las	t 9/19/17 vs. CHC

#### Fewest Hits, Game, Both Clubs

3	7/26/10 vs. DET
4	8/7/20 vs. NYY
	9/12/14 at TOR
	10/2/12 vs. BAL

# Most Consecutive Innings with a Run

7	5/19/17-5/20/17
	7/29/06-7/29/06

#### Most Consecutive Scoreless Innings

31 6/7/14-6/11/14

#### Largest Margin, Outhit Opponents

17 (18-1) 4/30/09 vs. BOS

#### Largest Margin, Outhit by Opponents

18 (22-4) 5/29/07 vs. DET



leam Records

Most Extra-B	ase Hits, Game	
12	6/16/09 at COL	
11	7/13/19 at BAL, G2	
	4/12/19 at TOR	
	6/29/14 at BAL	
10	8/16/16 vs. SD	
	5/18/13 at BAL	
	8/25/07 vs. OAK	
	7/29/06 at NYY	
	5/30/99 at SEA	
Most Extra-B	ase Hits, Game,	
Opponent		
12	8/7/10 at TOR	
	7/23/02 at BOS, G1	
Most Extra-Base Hits, Game, Both Clubs		
18	6/26/11 at HOU	

Most Extra-Base	Hit	ts,	(	Ga	m	e,
Both Clubs						
	-				_	_

Most Extra-Base Hits, Inning 7/22/06 vs. BAL (5th inn.)

5/25/05 vs. OAK (1st inn.)

#### Most Extra-Base Hits, Inning, Opponent

8/31/10 vs. TOR 6/21/05 at NYY 7/23/02 at BOS, G1

Most Total Base	es, Game
41	6/16/09 at COI
	9/5/07 vs. BAI
39	6/29/14 at BAI

#### Most Total Bases, Game, Opponent

7/22/07 at NYY

6/24/04 at TOR

#### Most Singles, Game

7/8/03 at OAK

#### Most Singles, Game, Opponent

7/22/06 vs. BAL 9/13/05 vs. NYY

#### Most Doubles, Game

5/18/13 at BAL 7/19/04 vs. NYY

#### Most Doubles, Game, Opponent 7/21/07 at NYY, G2

# Most Triples, Game

4	4/20/19 vs. BOS
3	6/16/17 at DET
	7/18/16 at COL
	7/31/09 vs. KC
	7/30/05 vs. KC
	6/16/04 at SD

# Most Triples, Game, Opponent

4/5/03 vs. NYY

#### Most Home Runs, Game

7/13/19 at BAL, G2 5/7/09 at NYY 6/11/06 at KC 8/10/02 at KC

#### Most Home Runs, Game, Opponent

8/7/10 at TOR

#### Most Home Runs, Game, **Both Clubs**

8/23/17 vs. TOR 8/7/10 at TOR 9/15/08 vs. BOS 6/21/05 at NYY

# Most Home Runs, Home Game

7/27/20 vs. ATL 6/9/17 vs. OAK 9/21/16 vs. NYY 8/16/16 vs. SD 4/19/14 vs. NYY 9/18/08 vs. MIN 9/5/07 vs. BAL 4/22/00 vs. ANA (10 inn.)

#### Most Home Runs, Opponent, Tropicana Field

8/23/17 vs. TOR 9/15/08 vs. BOS 4/21/00 vs. ANA 4/24/99 vs. SEA 5/31/98 vs. SEA

#### Most Home Runs, Innina

9/21/16 vs. NYY, 3rd inn. (Wilson, Longoria, Miller, Dickerson) 3 (20x), last 9/23/19 vs. BOS. 4th inn. (Choi, B. Lowe, Adames) last on road: 9/13/19 at LAA, 3rd inn. (Adames, Meadows, Aguilar)

#### Most Home Runs, Inning, Opponent

8/27/07 at CWS (7th inn.) 6/21/05 at NYY (8th inn.) 7/23/02 at BOS, G1 (3rd inn.) 8/1/99 at OAK (4th inn.)

#### **Most Consecutive Home Runs**

5/29/18 at OAK (Cron, Wendle, Ramos) 9/21/16 vs. NYY (Longoria, Miller, Dickerson) 6/24/13 vs. TOR (Loney, Myers, Fuld) 6/9/08 at LAA (Longoria, Aybar, Navarro)

#### Most Consecutive **Home Runs, Opponent**

6/20/18 at HOU (Springer, Bregman, Altuve) 8/25/14 at BAL (Young, Hardy, Davis) 7/20/10 at BAL (Scott, Wigginton, Jones) 8/27/07 at CWS (Pierzynski, Dye, Uribe) 6/21/05 at NYY (Sheffield, Rodriguez, Matsui) 6/22/02 at COL (Butler, Walker, Helton) 7/26/01 at ANA (Glaus, Erstad, Anderson) 5/19/99 at TEX (Rodriguez, Palmeiro, Zeile)

#### Most Consecutive Home Runs, **Leading off Game**

7/18/19 at NYY, G1 (Meadows Díaz) 6/15/98 vs. TOR (McCracken, Boggs)

#### **Most Consecutive Games** with a Home Run

21	9/20/15-4/12/16
18	8/19/17-9/8/17
17	4/15/13-5/3/13

#### **Most Consecutive Games with** a HR, Start of Season

4/2/07-4/15/07

# **Most Consecutive Games**

8/10/07-8/18/07

#### Most Stolen Bases, Game

without a Home Run

	resicii bases, caine
8	5/3/09 vs. BOS
7	9/16/11 at BOS
6	5/19/10 at NYY
	5/24/06 at TOR
	8/13/03 vs. BAL (10 inn.)

#### Most Stolen Bases, Game, Opponent

8/6/11 vs. OAK

# **Most Consecutive Successful Stolen Base Attempts**

7/1/10-7/23/10 6/1/07-6/30/07

#### **Most Consecutive Games** with a Stolen Base

19	4/28/09-5/17/09
11	7/17/10-7/28/10

\* TIES A.L. RECORD



#### **Most Times Caught Stealing, Game**

4/25/10 vs. TOR

#### Most Walks Received, Game

	Trains necestra, came
12	6/19/10 at FLA (11 inn.)
11	9/7/18 vs. BAL
	5/2/17 at MIA
	6/15/16 vs. SEA (13 inn.)
	4/25/14 at CWS
	6/26/10 vs. ARI
	9/5/07 vs. NYY (10 inn.)
	4/12/06 vs. BAL
	7/7/04 at BAL
	6/24/04 at TOR
	6/30/00 vs. NYY

#### Most Walks Received, Game, Both Clubs

20	5/28/17 at MIN (15 inn.)
19	5/25/09 at CLE
	4/26/06 at NYY (10 inn.)
18	8/19/14 vs. DET (11 inn.)
	6/19/10 at FLA (11 inn.)
	6/8/07 at FLA
	4/1/03 vs. BOS (16 inn.)
	6/5/00 at PHI (12 inn.)

#### Most Walks Received, Inning

9/19/12 vs. BOS (6th inn.)

#### **Most Consecutive Batters** Reached Base

5/31/02 vs. OAK (4th inn.)

#### Most Consecutive Batters Reached Base & Scored

6/25/08 at FLA (5th inn.)

9/15/17 vs. BOS (15 inn.)

5/6/00 at BOS

#### Most Strikeouts, Game

24	// 13/ 17 V3. DO3 (13 IIII.)
23	5/8/19 vs. ARI (13 inn.)
	9/25/16 vs. BOS (10 inn.)
19	8/28/19 at HOU
	6/15/16 vs. SEA (13 inn.)
	7/2/15 vs. CLE (10 inn.)
17	9/10/20 vs. BOS
	5/28/17 at MIN (15 inn.)
	8/1/16 vs. KC
	6/8/14 vs. SEA
	8/8/10 at TOR
	6/14/06 at DET (12 inn.)
	4/8/01 at BOS

#### Most Strikeouts, Game, Both Clubs

42	5/8/19 vs. ARI (13 inn.)
39	6/27/19 at MIN (18 inn.)
37	9/15/17 vs. BOS (15 inn.)
35	8/17/19 vs. DET (13 inn.)
	6/15/16 vs. SEA (13 inn.)
	7/10/13 vs. MIN (13 inn.)

#### Most Strikeouts, 9-Inning Game, Both Clubs

30	9/10/20 vs. BOS
	6/30/19 vs. TEX
	9/21/07 vs. BOS

# Most Strikeouts,

## **Consecutive Games**

36	9/13/17-9/15/17
35	9/24/16-9/25/16
32	9/20/20-9/21/20
	7/28/19-7/30/19
	7/2/15-7/3/15
	7/1/15-7/2/15

#### Most Left on Base, Game

21	4/1/03 vs. BOS (16 inn.)
18	5/28/17 at MIN (15 inn.)
	6/16/16 vs. SEA (13 inn.)
	5/30/02 vs. OAK (13 inn.)
16	9/20/13 vs. BAL (18 inn.)
	8/29/07 at BAL (12 inn.)
	7/29/02 vs. BAL
	6/30/00 vs. NYY

#### Most Left on Base, Game, Opponent

18	8/4/14 at OAK (10 inn.)
	9/20/11 at NYY
17	5/28/17 at MIN (15 inn.)
	8/2/02 vs CWS (12 inn.)

#### Fewest Left on Base, Game

0	8/15/12 at SEA
	5/9/10 at OAK
	7/23/09 at CWS
	5/13/06 vs. TOR
	8/11/05 at BAL

#### Most Left on Base, Game, **Both Clubs**

35	5/28/17 at MIN (15 inn.)
34	4/1/03 vs. BOS (16 inn.)

#### Most Left on Base, 9-Inning Game, Both Clubs

9/20/11 at NYY

#### **Most Double Plays, Rays Hitters**

8/7/13 at ARI 6/17/03 at NYY, G1

#### Most GIDP, Rays Hitters

6 *	6/17/03 at NYY, G1
<b>Most Sacrifice</b>	Bunts, Game

# 7/21/02 at TOR **Most Sacrifice Flies, Game**

4 4/22/12 vs. MIN	4
3 9/29/17 vs. BAL	3
6/15/15 vs. WAS	
5/17/13 at BAL	

9/22/11 at NYY

7/4/08 vs. KC 8/22/06 vs. TEX

#### Most Hit Batters, Game

4/21/16 at BOS 8/30/14 vs. BOS 7/25/12 at BAL 7/24/11 at KC 8/15/05 vs. NYY 6/6/01 at TOR 5/22/99 vs. ANA

## Most Plate Appearances, Inning

16	5/28/00 vs. SEA (8th inn.)
15	8/28/07 at BAL (8th inn.)
14	8/23/08 at CWS (8th inn.)
	6/25/08 at FLA (5th inn.)
	7/22/06 vs. BAL (5th inn.)
	5/30/99 at SEA (4th inn.)

#### Most Pinch-Hitters, Inning

5 (consecutive)	6/18/06 at PHI
	(8th inn.)

#### Most Times Batted Around, Game

3	6/24/04 at TOR
	(4th, 6th and 8th inn.)
2	(26x), last: 8/13/20 at BOS
	(3rd and 6th inn.)
	last at home: 6/14/19 vs. LAA
	(6th and 7th inn.)

\* TIES A.L. RECORD



# TEAM PITCHING / SINGLE GAME

#### Most Strikeouts, Game

IVIO3C	Juneouts, Game
24	8/17/19 at DET (13 inn.)
22	6/27/19 at MIN (18 inn.)
21	7/30/12 at OAK (15 inn.)
19	7/27/20 vs. ATL
	5/8/19 at ARI (13 inn.)
	9/13/15 vs. BOS (13 inn.)
	8/19/15 at HOU (13 inn.)
	7/10/13 vs. MIN (13 inn.)
18	8/13/19 at SD
	9/29/18 vs. TOR
	10/1/17 vs. BAL
	9/8/15 at DET (13 inn.)
	5/10/13 vs. SD
	8/28/11 at TOR

#### Most Consecutive Strikeouts, Game

8 8/17/19 vs. DET

#### Most Strikeouts, Consecutive Games

3/	8/16/19-8/1//19
36	8/17/19-8/18/19
32	8/9/14-8/10/14
	7/10/13-7/11/13
	7/30/12-7/31/12
	7/20/12-7/21/12

## Fewest Strikeouts, Game

0 (8x), last 4/8/11 at CWS

#### Fewest Hits Allowed

U	//26/10 vs. D	<u>ا</u> عا
1	(16x), last 9/12/18 vs. C	LE

#### Most Walks Issued, Game

14	4/26/06 vs. NYY (10 inn.)
12	7/17/11 vs. BOS (16 inn.)
	6/4/04 at BAL (11 inn.)
	5/15/04 at CLE
	6/25/03 vs NYY

#### Most Walks Issued, Inning

5 (15x), last 8/29/19 at HOU (5th) last at home: 4/24/05 vs. BOS (8th)

#### **Most Consecutive Walks Issued**

5 7/7/07 at KC

#### Fewest Runs Allowed, Consecutive Games

0	8/28/20-8/29/20
	5/14/19-5/15/19
	9/17/18-9/18/18
	8/19/18-8/20/18
	7/7/18-7/8/18
	6/25/18-6/26/18
	8/21/14-8/22/14
	9/13/13-9/14/13
	7/1/13-7/2/13
	4/5/13-4/6/13
	7/28/12-7/29/12
	5/9/08-5/10/08
	9/3/03-9/4/03
	5/19/02-5/21/02
	9/23/01-9/25/01

# Most Consecutive Innings Pitched without a Hit

9 7/26/10-7/26/10

# Most Consecutive Innings without a Walk

30.0	9/1/19-9/4/19
24.0	4/15/16-4/17/16
	7/1/13-7/4/13
23.0	7/8/13-7/10/13
	9/27/10-9/29/10
22.0	8/9/15-8/12/15
	8/6/08-8/9/08

#### Most Consecutive Innings without a Home Run

without a nome kun		
68	8/6/14-8/14/14	

#### Most Hit Batters, Game

4	9/8/20 at WAS
	7/19/03 vs. TEX
	6/3/03 at CHC
	5/10/01 vs. BAL
	4/24/98 vs. ANA

#### Most Pitches, Game

301	9/20/13 vs.	BAL (18 inn
-----	-------------	-------------

#### Most Pitches, 9-Inning Game

233 8/8/01 vs. NYY

#### Most Pitchers Used, Game

12	9/15/17 vs. BOS (15 inn.)
11	9/20/13 vs. BAL (18 inn.)
9	(13x), last: 9/24/19
	vs. NYY (12 inn.)
	last on road: 9/18/19
	at LAD (11 inn.)

#### Most Pitchers Used, Game, Both Clubs

Game	, Both Clubs
21	9/15/17 vs. BOS (15 inn.)
	9/20/13 vs. BAL (18 inn.)
20	9/24/19 vs. NYY (11 inn.)
	9/21/19 vs. BOS (11 inn.)
19	6/27/19 at MIN (18 inn.)
	9/28/11 vs. NYY (12 inn.)

#### Most Pitchers Used, 9-Inning Game, Both Clubs

16	9/17/19 at LAD
15	9/11/19 at TEX
	9/10/18 vs. CLE
14	9/23/19 vs. BOS
	9/28/18 vs. TOR
	9/26/18 vs. NYY
	9/15/18 vs. OAK
	9/26/15 at TOR

#### Most Consecutive Scoreless Innings

27	8/18/18-8/21/18
	9/12/13-9/15/13
26	6/24/18-6/28/18
24	6/30/13-7/3/13
	7/27/12-7/30/12
	5/8/08-5/11/08

#### Most Consecutive Batters Retired, Start of Game

24 7/14/19 at BAL

# **TEAM BATTING / SINGLE SEASON**

,,	/
Most Runs	
803	2009
Most Hits	
1.531	1999
,	
Highest Batting Avera	
.274	1999, 2005
Most Doubles	
311	2001
Most Triples	
46	2004
Most Home Runs	
228	2017
Most Grand Slams	
7	2010
Most Stolen Bases	
194	2009
Most Extra-Base Hits	
537	2019
537	2019
Most Total Bases	
2,427	2019
Highest Slugging Pct.	
.439	2009

Highest On-Base Pct	
.343	1999, 2009
<b>Most Sacrifice Bunts</b>	
53	1998
<b>Most Sacrifice Flies</b>	
57	2010
Most Walks	
672	2010
Most Intentional Wal	ks
46	2003
Most Bases-Loaded \	Walks
25	2008, 2010
Most Strikeouts	
Wost Strikeouts	
1,538	2017
1,538	
1,538 Most Grounded into I	Double Plays

**Most Pinch-Hit Home Runs** 

**Most Saves** 

Most Times Batted Around, Season

2009

2015

	nes
101	2018
Most Home Run	s vs. One Club
37	2016 vs. NYY
Most Rays with	10+ Home Runs
10	2006
Most Rays with 2	20+ Home Runs
4	2016, 2017, 2019
Most Rays with	30+ Home Runs
2 1999,	2009, 2016, 2017
Most Rays with	
3	2009
Most Rays with	10+ Steals
	+0 + 5tcuis
2	2009, 2010
2 Most Rays with	2009, 2010 1 <b>00+ RBI</b>
2	2009, 2010
2 Most Rays with	2009, 2010 1 <b>00+ RBI</b>
2 Most Rays with	2009, 2010 1 <b>00+ RBI</b>
2 Most Rays with	2009, 2010 1 <b>00+ RBI</b>
2 Most Rays with	2009, 2010 1 <b>00+ RBI</b>
2 Most Rays with	2009, 2010 1 <b>00+ RBI</b>

# **TEAM PITCHING / SINGLE SEASON**

Most C	omplete Games	
15	2011	
Most S	utouts	
22	2014	
Most C	omplete-Game Shutouts	
5	2008, 2011	
Most 1	)-Game Winners	
5	2008, 2010, 2011, 2012	
Most 1	Game Winners	
2	2010, 2012, 2018	
Lowest	ERA	
3.19	2012	
Lowest	ERA, Home	
2.81	2012	
Lowest	ERA, Road	
3.60	2012	
Lowest	ERA, Starting Pitching	
3.34	2012	
Lowest	ERA, Bullpen	
2.88	2012	
Most V	ins, Starting Pitchers	
73	2010	

00	2013
Most Players to Record a	Save
12 *	2020
Fewest Hits Allowed	
1,233 ^	2012
Fewest Runs Allowed	
577 ^	2012
Fewest Earned Runs Allo	wed
518^	2012
Fewest Unearned Runs A	llowed
37 ^	2011
Fewest Home Runs Allov	ved
139^	2012
Most Home Runs Allowe	d
215	2002
Most Hit Batters	
95 +	2003
Fewest Walks Allowed	
453 ^	2019
Most Strikeouts	
1.621	2019

.228	2012
Lowest Opp Avg., Starting Pitching	
.225	2018
Lowest Opp Avg., I	Bullpen
.208	2012
Fewest Starting Pit	chers Used
7	2009, 2010
Most Starts, Rookie	es
71	2018
Most Wins, Rookie	s
42	2018





Individual Records

# INDIVIDUAL RECORDS

# INDIVIDUAL BATTING / SINGLE GAME

Most R	luns, Game	Most Ex	xtra-Base Hits, Game
5	Carl Crawford, 5/24/06 at TOR	4	Ben Zobrist, 6/11/11 at BAI
4	(21x), last Jake Bauers, 7/14/18 at MIN		Sam Fuld, 4/11/11 at BOS
Most Runs, Game, Opponent			Tomás Pérez, 7/29/06 at NY
5	Travis Shaw, 8/1/15 at BOS		Carl Crawford, 8/2/05 at TEX
3	Derek Jeter, 6/21/05 at NYY		José Cruz Jr., 5/21/04 vs. CLE
	Alex Rodriguez, 4/18/05 at NYY		Randy Winn, 6/9/02 vs. SE
	Shannon Stewart, 6/25/02 vs. TOR	Most Ex	xtra-Base Hits, Game, Opponent
Mast U	lits, Game	4	Dustin Pedroia, 7/2/08 vs. BO
5	Tim Beckham, 7/20/16 at COL		Alex Rodriguez, 4/18/05 at NY
5	Mikie Mahtook, 9/18/15 vs. BAL		Carlos Delgado, 9/25/03 at TOF
	•		Carl Everett, 8/29/00 vs. BOS
	Matt Joyce, 6/29/14 at BAL Ben Zobrist, 6/10/13 vs. BOS	Mast To	otal Bases, Game
	Jeff Keppinger, 6/23/12 at PHI	12	Travis d'Arnaud, 7/15/19 at NY
	B.J. Upton, 10/2/09 vs. NYY	12	Matt Joyce, 6/29/14 at BA
	Tomás Pérez, 7/29/06 at NYY		Evan Longoria, 10/3/12 vs. BA
	Carl Crawford, 5/24/06 at TOR		B.J. Upton, 9/9/12 vs. TE
	•		•
	Julio Lugo, 6/24/04 at TOR		Evan Longoria, 9/18/08 vs. MIN
	lits, Game, Opponent		Jonny Gomes, 7/30/05 vs. KG
5	(20x), last Anthony Santander, 8/25/19 vs. BAL		otal Bases, Game, Opponent
Most H	lits, Consecutive Games	16	Carlos Delgado, 9/25/03 at TOF
8	Ty Wigginton, 7/15/07-7/17/07	Most R	uns Batted In, Game
	Tomás Pérez, 7/29/06-7/30/06	8	Ben Zobrist, 4/28/11 at MIN, G
	Carl Crawford, 5/24/06-5/25/06	7	Carlos Peña, 9/5/07 vs. BA
Most H	lits, Inning	6	(9x), last Joey Butler, 10/4/15 vs. TOF
2	(40x), last Carlos Gómez, 7/31/18 vs. LAA	Most R	uns Batted In, Game, Opponent
Most H	Iome Runs, Game	8	Didi Gregorius, 4/3/18 at NY
3	Travis d'Arnaud, 7/15/19 vs. NYY		Nomar Garciaparra, 7/23/02 at BOS, G1
3	Evan Longoria, 10/3/12 vs. BAL	Most St	tolen Bases, Game
	B.J. Upton, 9/9/12 vs. TEX	6#	Carl Crawford, 5/3/09 vs. BOS
	Evan Longoria, 9/18/08 vs. MIN	4	Carl Crawford, 5/24/06 at TOP
	Jonny Gomes, 7/30/05 vs. KC	3	(15x), last Johnny Damon, 9/16/11 at BOS
Most H	Iome Runs, Game, Opponent	Most St	tolen Bases, Game, Opponent
4#	Carlos Delgado, 9/25/03 at TOR	4	Coco Crisp, 8/6/11 vs. OA
3	Danny Valencia, 5/15/16 vs. OAK	Mast Ci	• •
	Nomar Garciaparra, 7/23/02 at BOS, G1	2	teals of Third Base, Game  Mallex Smith, 4/9/18 at CWS
	Carlos Delgado, 4/4/01 vs. TOR		•
			Desmond Jennings, 4/13/15 at TOF
2	lome Runs, Inning		B.J. Upton, 8/2/10 vs. MIN
2	Julio Lugo, 7/22/06 vs. BAL		B.J. Upton, 5/15/09 vs. CLE
	Jared Sandberg, 6/11/02 vs. LAD		Jason Bartlett, 5/29/08 vs. CWS

# Most Doubles, Game

4	Tomás Pérez, 7/29/06 at NYY
3	(14x), last Kevin Kiermaier, 7/12/19 at BAL
	last at home: Yandy Díaz, 6/30/19 vs. TEX

#### Most Triples, Game

(14x), last Tim Beckham, 8/20/16 vs. TEX last on road: Evan Longoria, 7/18/16 at COL

8	Ben Zobrist, 4/28/11 at MIN, G1
7	Carlos Peña, 9/5/07 vs. BAL
6	(9x) last loov Butler 10/4/15 vs TOR

6#	Carl Crawford, 5/3/09 vs. BOS
4	Carl Crawford, 5/24/06 at TOR
3	(15x), last Johnny Damon, 9/16/11 at BOS

Julio Lugo, 9/11/05 vs. TOR

#### Most Consecutive Successful Stolen Base Attempts

32	Carl Crawford, 7/19/08-5/29/09
20	Desmond Jennings, 4/11/12-8/12/12

#### Most Consecutive Games with a Stolen Base

9	Carl Crawford, 4/28/09-5/6/09
5	Manuel Margot, 9/2/20-9/10/20
	Carl Crawford, 7/15/07-7/20/07

# TIES MODERN MAJOR LEAGUE RECORD



	olen Bases, Consecutive Games		
7	Carl Crawford, 5/3/09-5/4/09	5 J	José Cruz Jr., 5/20/04-5/22/04 (3-2B, 2-HR
	Carl Crawford, 5/2/09-5/3/09	Most Conse	cutive At-Bats without a Hit
Most Wa	alks, Game	41	Luke Scott, 6/1/12-7/6/12
5	Steven Souza Jr., 6/15/15 vs. WAS	37	José Cruz Jr., 4/16/04-5/1/04
	Matt Joyce, 4/25/14 at CWS	35	Josh Wilson, 9/14/07-9/27/07
Most Str	ikeouts, Game	34	Mikie Mahtook, 8/9/16-8/25/16
5	Brandon Lowe, 5/8/19 vs. ARI		Greg Vaughn, 4/19/02-5/1/02
	·	30	John Flaherty, 4/18/98-5/6/98
	crifice Flies, Game	Most Conso	cutive Multi-Hit Games
2	(17x), last Evan Longoria, 8/29/16 at BOS	8	Carl Crawford, 8/4/07-8/11/07
Most Sa	crifice Bunts, Game	7	Wil Myers, 7/13/13-7/26/13
2	(11x), last Desmond Jennings, 7/18/14 at MIN	,	Carl Crawford, 6/19/04-6/26/04
Most Gr	ounded into Double Plays, Game		,
3	Ben Zobrist, 8/10/12 at MIN		cutive Games with an Extra-Base Hit
3	Javier Valentín, 6/17/03 at NYY	8	Wilson Ramos, 4/16/18-4/28/18
	·		Evan Longoria, 9/2/09-9/8/09
	nes Hit by Pitch, Game	Most Conse	cutive Games with a Home Run
3 *	Brandon Guyer, 4/21/16 at BOS	6	Carlos Peña, 6/6/10-6/12/10
	Brandon Guyer, 10/2/15 vs. TOR	Most Conso	cutive Games with an RBI
	Jonny Gomes, 8/15/05 vs. NYY	8	Ben Zobrist, 9/25/09-10/2/09
Most At-	Bats, Game	0	Evan Longoria, 9/2/09-9/8/09
9	Rocco Baldelli, 4/1/03 vs. BOS (16 inn.)		Carlos Peña, 9/16/08-9/23/08
Most At	Bats, 9-Inning Game		Rocco Baldelli, 9/9/04-9/17/04
7	Julio Lugo, 6/24/04 at TOR		•
,	Carl Crawford, 6/24/04 at TOR		cutive Games with a Run
	·	11	Austin Meadows, 9/8/19-9/21/19
	s, Homestand	10	Brandon Lowe, 8/11/20-8/21/20
20	Aubrey Huff, 5/18/04-5/30/04 (12 games)		Ben Zobrist, 5/1/11-5/12/11
Most Hit	s, Road Trip		Álex Sánchez, 4/20/05-5/5/05
19	Carl Crawford, 8/6/07-8/15/07 (10 games)	Most Conse	cutive Games Reached Base Safely
	Carl Crawford, 5/22/06-6/1/06 (10 games)	48	Tommy Pham, 8/21/18-4/16/19
l ongest	Hitting Streak	39	Johnny Damon, 5/3/11-6/14/11
19	Jason Bartlett, 5/15/09-6/25/09	37	Ben Grieve, 4/18/01-5/30/01
	·	Most Conse	cutive Games with a Walk
	nsecutive Times Reached Base Safely	11	Carlos Peña, 5/15/09-5/25/09
10	Yandy Díaz, 8/20/20-8/23/20		,
	Ji-Man Choi, 9/11/19-9/12/19		cutive Plate Appearances
9	Tim Beckham, 7/18/16-7/21/16	with a Strike	
	Logan Forsythe, 9/1/15-9/4/15	8	Brandon Lowe, 5/8/19-5/10/19
	B.J. Upton, 9/11/11-9/12/11		Tomás Pérez, 4/28/06-4/30/06

\* TIES A.L. RECORD



**Most Consecutive Hits** 

Tim Beckham, 7/18/16-7/21/16 Ty Wigginton, 7/15/07-7/17/07 Aubrey Huff, 9/22/04-9/24/04

ndividual Records

## INDIVIDUAL PITCHING / SINGLE GAME

Most	Stri	keouts,	Game
------	------	---------	------

15	Chris Archer, 6/2/15 at LAA
	James Shields, 10/2/12 vs. BAL

#### Most Strikeouts, Game, Opponent

17 Brandon Morrow, 8/8/10 at TOR
Pedro Martínez, 5/6/00 at BOS

#### Most Strikeouts, Game, Reliever

9 Ryan Yarbrough, 5/31/18 at OAK

#### **Most Consecutive Strikeouts, Game**

7 Blake Snell, 6/3/18 at SEA ^ Chris Archer, 9/11/15 vs. BOS Andy Sonnanstine, 6/10/07 at FLA

#### **Most Innings Pitched, Game**

9.0 (91x), last Matt Andriese, 5/14/16 vs. OAK

#### Most Strikeouts, Inning

4# Alex Cobb, 5/10/13 vs. SD Jeremy Hellickson, 8/25/11 vs. DET

#### Most Innings Pitched, Game, Reliever

7.0 (5x), last Yonny Chirinos, 9/3/18 at TOR

#### Most Runs Allowed, Game

11 Ryan Rupe, 8/16/01 at NYY Julio Santana, 4/15/99 at TOR

#### Most Earned Runs Allowed, Game

11 Julio Santana, 4/15/99 at TOR

# Most Unearned Runs Allowed, Game

7 Eddie Gaillard, 5/7/99 at CLE

Most Walks Allowed, Game

# 9 Victor Zambrano, 5/20/04 vs. BOS Most Walks Allowed, Inning

5 Colin Poche, 8/29/19 at HOU (5th)
Casey Fossum, 8/12/06 at OAK (2nd)
Dewon Brazelton, 8/4/05 at TEX (8th)
Dewon Brazelton, 7/1/05 at MIN (8th)
Rick White, 6/10/98 at NYM (1st)

#### Most Hits Allowed, Game

Alex Cobb, 6/3/17 at SEA

James Shields, 6/28/12 vs. DET

Edwin Jackson, 9/17/07 at LAA

Geremi González, 7/5/04 at BAL, G2

Tanyon Sturtze, 9/9/02 vs. BOS

#### Most Consecutive Walks Issued

4 Enny Romero, 5/23/15 vs. OAK Mitch Talbot, 9/28/08 at DET Steve Trachsel, 5/26/00 vs. SEA

#### Most Wild Pitches, Game

4 Victor Zambrano, 6/13/03 vs. PIT

#### Most Home Runs Allowed, Game

6# James Shields, 8/7/10 at TOR

#### Most Home Runs Allowed, Inning

4 \* Travis Harper, 6/21/05 at NYY (8th inn.)

#### Most Consecutive Home Runs Allowed

(7x), last Nathan Eovaldi, 6/20/18 at HOU

#### Most Hit Batters, Game

4 # Victor Zambrano, 7/19/03 vs. TEX

#### Most Extra-Base Hits Allowed, Game

James Shields, 8/7/10 at TOR

#### Most Total Bases Allowed, Game

30 James Shields, 8/7/10 at TOR

#### Most Total Bases Allowed, Inning

23 + Travis Harper, 6/21/05 at NYY (8th)

#### Most Consecutive Hitless Innings, Start of Game

9.0	Matt Garza, 7/26/10 vs. DET (no-hitter)
7.2	Dewon Brazelton, 6/25/04 vs. FLA
	Tony Saunders, 4/22/99 vs. BAL
7.1	Alex Cobb, 9/11/14 at NYY
7.0	Erasmo Ramirez, 9/14/15 vs. NYY
	James Shields, 8/2/09 vs. KC

#### Most Consecutive Hitless Innings, Start of Game, Opponent

9.0 Félix Hernández, 8/15/12 at SEA (perfect game)
Edwin Jackson, 6/25/10 vs. ARI (no-hitter)
Dallas Braden, 5/9/10 at OAK (perfect game)
Mark Buehrle, 7/23/09 at CWS (perfect game)
Derek Lowe, 4/27/02 at BOS (no-hitter)
8.2 Carlos Carrasco, 7/1/15 vs. CLE
Brandon Morrow, 8/8/10 at TOR
8.0 Tim Wakefield, 6/19/01 vs. BOS
Pedro Martínez, 8/29/00 vs. BOS

#### Most Consecutive Batters Retired, Start of Game

19	Chris Archer, 7/29/15 vs. DET
18	Nathan Eovaldi, 7/8/18 at NYM
	Matt Garza, 4/30/09 vs. BOS
17	Blake Snell, 5/6/19 vs. ARI
16	Jake Odorizzi, 5/29/16 vs. NYY
	Alex Colomé 6/21/15 at CLE

#### Most Consecutive Batters Retired

22	Matt Garza, 7/26/10 vs. DET
19	Chris Archer, 7/29/15 vs. DET
18	Ryan Yarbrough, 7/14/19 at BAL
	Nathan Eovaldi, 7/8/18 at NYM
	Blake Snell, 6/25/18 vs. WAS
	Jeremy Hellickson, 8/10/10 at DET
	Matt Garza, 4/30/09 vs. BOS

#### **Most Consecutive Batters Retired, Multiple Games**

32	Steve Geltz, 6/9/13-6/24/15
26	Brandon Gomes, 7/31/15-8/21/15
	Kyle Farnsworth, 7/28/11-8/23/11
25	Roberto Hernández, 5/10/98-5/22/98

\* TIES A.L. RECORD, ^ TIES A.L. RECORD TO START GAME, # TIES MODERN MAJOR LEAGUE RECORD, + MODERN MAJOR LEAGUE RECORD



## INDIVIDUAL BATTING / SINGLE SEASON

Most Games Played	Most Bases-Loaded Walks
162 Evan Longoria, 2014	9 ** Carlos Peña, 2008
Delmon Young, 2007	Most Times Hit by Pitch
Aubrey Huff, 2003	24 Brandon Guyer, 2015
Most Consecutive Games Played	Most Strikeouts
398 Aubrey Huff, 5/28/02-8/21/04	182 Carlos Peña, 2012
Most At-Bats	Most Stolen Bases
Delmon Young, 2007	60 Carl Crawford, 2009
Most Hits	,
198 Aubrey Huff, 2003	Best Stolen Base Pct. (min. 20 attempts)
Most Infield Hits	93.9 (31 of 33) Desmond Jennings, 2012
39 Carl Crawford, 2003	Most Home Runs
	46 Carlos Peña, 2007
Most Pinch Hits	Most Home Runs, Right-Handed Batter
10 Brandon Guyer, 2015	36 Evan Longoria, 2016
Travis Lee, 2005	Most Home Runs, Switch-Hitter
Highest Batting Avg. (min. 502 PA)	27 Ben Zobrist, 2009
Jason Bartlett, 2009	Most Home Runs, Home
Highest Batting Avg., RISP (min. 100 PA)	23 Carlos Peña, 2007
Jason Bartlett, 2009	
Highest On-Base Pct. (min. 502 PA)	Most Home Runs, Road  27 Logan Morrison, 201
411 Carlos Peña, 2007	3 , .
Highest Slugging Pct. (min. 502 PA)	Most Grand Slams
627 Carlos Peña, 2007	2 (11x), last Daniel Robertson, 2018
	Most Pinch-Hit Home Runs
Most Doubles 47 Aubrey Huff, 2003	3 Ben Zobrist, 2009
47 Aubiey Hull, 2003	Bubba Trammell, 2000
Most Triples	Most Home Runs vs. One Club
19 Carl Crawford, 2004	9 Evan Longoria, 2013 vs. NY
Most RBI	Most Multi-Homer Games
121 Carlos Peña, 2007	4 Carlos Peña, 2009
Most Runs Scored	Carlos Peña, 2007
110 Carl Crawford, 2010	Jorge Cantú, 2005
Most Total Bases	Most Home Runs by Opponent
353 Aubrey Huff, 2003	10 David Ortiz, BOS, 2005
Most Extra-Base Hits	Most Home Runs Leading Off Game
84 Aubrey Huff, 2003	6 Corey Dickerson, 2017
Most Sacrifice Bunts  12 Félix Martínez, 2000	Most Grounded into Double Plays  27 Evan Longoria, 2009
Most Sacrifice Flies	Fewest Grounded into Double Plays (min. 502 PA)
12 Evan Longoria, 2017	2 Akinori Iwamura, 2008 (707 PA
Ben Zobrist, 2010	Carl Crawford, 2004 (672 PA
Most Walks	Carl Crawford, 2010 (663 PA
103 Carlos Peña, 2007	Carlos Peña, 2010 (582 PA
	Akinori Iwamura, 2007 (559 PA
Most Intentional Walks	

\*\* MAJOR LEAGUE RECORD



# INDIVIDUAL PITCHING / SINGLE SEASON

Most Games		Longest Los	ing Streak, Start of Season
85	Randy Choate, 2010	8	Edwin Jackson, 200
lost Games, Be	fore All-Star Break		Tanyon Sturtze, 200
49	Joel Peralta, 2013	Most Conse	cutive Scoreless Innings
last Games Af	ter All-Star Break	27.1	J.P. Howell, 6/14/12-8/30/1
40	Randy Choate, 2010	25.0	Álex Torres, 9/24/11-6/22/1
	Kandy Choate, 2010	24.2	Alex Cobb, 4/1/14-5/27/14
lost Starts		23.0	James Shields, 8/26/11-9/5/1
34	Chris Archer, 2017	22.1	Matt Moore, 6/25/13-7/11/13
	Chris Archer, 2015	22.0	Fernando Rodney, 6/16/12-8/7/1
	David Price, 2011	21.0	Alex Colomé, 5/4/16-6/15/1
	Scott Kazmir, 2007		Joe Borowski, 7/15/05-8/30/0
Nost Strikeouts		Most Conse	cutive Scoreless Innings, Tropicana Field
252	Chris Archer, 2015	29.1	David Price, 7/14/12-9/20/12
lost Innings Pit	ched	Most Conso	cutive Homerless Innings
249.1	James Shields, 2011	82.1	Alex Cobb, 7/18/14-9/28/1
Most Relief Inni	nas Pitched	76.0	Jake McGee, 9/6/13-9/9/14
118.2	Ryan Yarbrough, 2018		Jake Wicdee, 7/0/13-7/7/19
	,	Most Saves	5   5   004
Lowest ERA (mir	Blake Snell, 2018	48	Fernando Rodney, 2012
	Blake Shell, 2018		re Pct. (min. 20 Save Opp.)
Most Wins		96.0 (48 of 5	Fernando Rodney, 2012
21	Blake Snell, 2018	Most Conse	cutive Saves
Most Relief Win	s	22	Fernando Rodney, 5/27/12-8/13/12
14	Ryan Yarbrough, 2018	Most Conse	cutive Saves, Start of Season
Most Wins vs. O	ne Club	21	Alex Colomé, 4/17/16-7/21/10
4	David Price, 2010 vs. TOR	16	Rafael Soriano, 4/6/10-6/12/10
·	Paul Wilson, 2002 vs. BAL		Al Reyes, 4/5/07-6/17/0
	,	Mark Carren	•
810 (17-4)	t. (min. 15 decisions)  Matt Moore, 2013	Most Comp	James Shields, 201
	,		•
ongest Winning		Most Shutor	
10	Jalen Beeks, 8/2/18-6/6/19	4	James Shields, 201
9	Blake Snell, 8/10/18-9/23/18	Most Qualit	y Starts
	Matt Moore, 9/29/12-5/19/13	25	David Price, 2012
8	Charlie Morton, 3/29/19-6/10/19		James Shields, 201
	Yonny Chirinos, 8/22/18-4/29/19 David Price, 6/19/12-8/16/12		David Price, 2010
		Most Games	s Finished
	g Streak, Start of Season	66	Roberto Hernández, 199
8	Charlie Morton, 3/29/19-6/10/19	Most Home	Runs Allowed
	Matt Moore, 4/5/13-5/19/13	34	James Shields, 2010
6	Matt Andriese, 5/8/16-6/15/16		,
	Jeff Niemann, 4/19/10-6/8/10	Most Walks	
	J.P. Howell, 5/8/08-6/24/08	111	Tony Saunders, 1998
	James Shields, 4/11/07-6/9/07	Most Hit Ba	tters
Most Losses		20	Victor Zambrano, 200
19	Chris Archer, 2016	Most Wild P	Pitches
ongest Losing S	Streak	17	Matt Moore, 2013
good zoomig .	Geremi González, 8/24/03-7/5/04	.,,	
11		Most 10+ St	trikeout Games
10	Albie Lopez 4/29/01-7/2/01	_	
10	Albie Lopez, 4/29/01-7/2/01	9	Chris Archer, 201 Chris Archer, 201



# **ROOKIE RECORDS**

# **BATTING** / SINGLE SEASON & GAME

Most Games, Sea	ison
162	Delmon Young, 2007
Most At-Bats, Sea	ason
645	Delmon Young, 2007
Most Hits, Seaso	n
186	Delmon Young, 2007
Most Hits, Game	
5	Mikie Mahtook, 9/18/15 vs. BAL
Highest Batting	Avg. (min. 100 Games)
.300	Joey Wendle, 2018
Highest On-Base	Pct. (min. 100 Games)
.379	Steve Cox, 2000
Highest Slugging	g Pct. (min. 100 Games)
.534	Jonny Gomes, 2005
Longest Hitting 9	Streak
13	Streak Delmon Young, 6/15/07-6/28/07
	Delmon Young, 6/15/07-6/28/07 Rocco Baldelli, 3/31/03-4/16/03
13	Delmon Young, 6/15/07-6/28/07 Rocco Baldelli, 3/31/03-4/16/03
13 Most Home Runs	Delmon Young, 6/15/07-6/28/07 Rocco Baldelli, 3/31/03-4/16/03 <b>5, Season</b> Evan Longoria, 2008
13  Most Home Runs	Delmon Young, 6/15/07-6/28/07 Rocco Baldelli, 3/31/03-4/16/03 <b>5, Season</b> Evan Longoria, 2008
Most Home Runs 27 Most Home Runs	Delmon Young, 6/15/07-6/28/07 Rocco Baldelli, 3/31/03-4/16/03  5, Season  Evan Longoria, 2008  5, Month  Evan Longoria, June 2008
Most Home Runs 27 Most Home Runs 8	Delmon Young, 6/15/07-6/28/07 Rocco Baldelli, 3/31/03-4/16/03  5, Season  Evan Longoria, 2008  5, Month  Evan Longoria, June 2008

10	Akinori Iwamura, 2007
Most RBI,	Season
93	Delmon Young, 2007
Most RBI,	Game
6	Joey Butler, 10/4/15 vs. TOR
	Evan Longoria, 5/24/08 vs. BAL
5	Reid Brignac, 7/17/10 at NYY
	John Jaso, 6/6/10 at TEX
	Delmon Young, 5/17/07 vs. TEX
	Antonio Pérez, 7/24/03 at BOS
	Rocco Baldelli, 4/30/03 at MIN
	Aubrey Huff, 9/19/01 at BOS
	Bubba Trammell, 9/21/98 at BOS
Most Extra	a-Base Hits, Season
60	Evan Longoria, 2008
Most Extra	a-Base Hits, Game
3	(13x), last Brandon Lowe, 9/2/18 at CLE
Most Stole	en Bases, Season
27	Rocco Baldelli, 2003
Most Wall	rs, Season
59	John Jaso, 2010
Most Runs	Scored, Season

# PITCHING / SINGLE SEASON & GAME

Delmon Young, 2007

Most Doubles, Season

38

Most Wins, Season	
16	Ryan Yarbrough, 2018
Most Strikeouts, Se	ason
175	Matt Moore, 2012
Most Strikeouts, Ga	ime
12	Dan Wheeler, 9/12/99 vs. OAK
Most Innings, Seaso	on
202	Rolando Arrojo, 1998
Most Relief Innings	, Season
118.2	Ryan Yarbrough, 2018

Most Games, Season	
68	Steve Geltz, 2015
Most Saves, Season	
26	Lance Carter, 2003
Longest Winning Streak	
7	Ryan Yarbrough, 2018
	Wade Davis, 2010
	Jeff Niemann, 2009

Rocco Baldelli, 2003

89



Career Leaders

# **CAREER LEADERS**

<b>BATTING LEA</b>	DERS
Batting Avg. (min. 1,200	PA)
Carl Crawford	.296
Fred McGriff	.291
James Loney	.291
Jason Bartlett	.288
Aubrey Huff	.287
Julio Lugo	.287
Akinori Iwamura	.281
Rocco Baldelli	.280
Randy Winn	.279
Miguel Cairo	.275
On-Base Pct. (min. 1,200	PA)
Fred McGriff	.380
Ben Grieve	.364
Carlos Peña	.360
Ben Zobrist	.354
Akinori Iwamura	.354
Julio Lugo	.350
Jason Bartlett	.349
Aubrey Huff	.343
Randy Winn	.342
Matt Joyce	.342
Slugging Pct. (min. 1,20	0 PA)
Fred McGriff	.484
Carlos Peña	.483
Evan Longoria	.483
Aubrey Huff	.477
Jonny Gomes	.455
Jorge Cantú	.448
Carl Crawford	.444
Rocco Baldelli	.444
Matt Joyce	.435
Greg Vaughn	.434
Games	
Evan Longoria	1,435
Carl Crawford	1,235
Ben Zobrist	1,064
B.J. Upton	966
Aubrey Huff	799
Kevin Kiermaier	729
Carlos Peña	726

633 586

577

Matt Joyce

Toby Hall Fred McGriff

Evan Longoria	5,450
Carl Crawford	4,992
Ben Zobrist	3,850
B.J. Upton	3,568
Aubrey Huff	3,028
Kevin Kiermaier	2,499
Carlos Peña	2,432
Desmond Jennings	2,076
Fred McGriff	2,074
Toby Hall	2,050
Home Runs	
Evan Longoria	261
Carlos Peña	163
Aubrey Huff	128
B.J. Upton	118
Ben Zobrist	114
Carl Crawford	104
Fred McGriff	99
Matt Joyce	76
Kevin Kiermaier	71
Jonny Gomes	66
Triples	
Carl Crawford	105
Kevin Kiermaier	44
Ben Zobrist	32
Randy Winn	28
Desmond Jennings	22
Desmond Jennings Akinori Iwamura	22 21
Akinori Iwamura	21
Akinori Iwamura B.J. Upton	21 20
Akinori Iwamura B.J. Upton Evan Longoria	21 20 19
Akinori Iwamura B.J. Upton Evan Longoria Rocco Baldelli	21 20 19 17
Akinori Iwamura B.J. Upton Evan Longoria Rocco Baldelli Julio Lugo	21 20 19 17
Akinori Iwamura B.J. Upton Evan Longoria Rocco Baldelli Julio Lugo <b>Doubles</b>	21 20 19 17 15
Akinori Iwamura B.J. Upton Evan Longoria Rocco Baldelli Julio Lugo <b>Doubles</b> Evan Longoria	21 20 19 17 15
Akinori Iwamura B.J. Upton Evan Longoria Rocco Baldelli Julio Lugo Doubles Evan Longoria Ben Zobrist Carl Crawford	21 20 19 17 15 338 229
Akinori Iwamura B.J. Upton Evan Longoria Rocco Baldelli Julio Lugo <b>Doubles</b> Evan Longoria Ben Zobrist	21 20 19 17 15 338 229 215
Akinori Iwamura B.J. Upton Evan Longoria Rocco Baldelli Julio Lugo  Doubles Evan Longoria Ben Zobrist Carl Crawford B.J. Upton	21 20 19 17 15 338 229 215 202
Akinori Iwamura B.J. Upton Evan Longoria Rocco Baldelli Julio Lugo  Doubles Evan Longoria Ben Zobrist Carl Crawford B.J. Upton Aubrey Huff	21 20 19 17 15 338 229 215 202
Akinori Iwamura B.J. Upton Evan Longoria Rocco Baldelli Julio Lugo Doubles Evan Longoria Ben Zobrist Carl Crawford B.J. Upton Aubrey Huff Kevin Kiermaier Carlos Peña	21 20 19 17 15 338 229 215 202 172 113
Akinori Iwamura B.J. Upton Evan Longoria Rocco Baldelli Julio Lugo  Doubles Evan Longoria Ben Zobrist Carl Crawford B.J. Upton Aubrey Huff Kevin Kiermaier	21 20 19 17 15 338 229 215 202 172

Hits	
Carl Crawford	1,480
Evan Longoria	1,471
Ben Zobrist	1,016
B.J. Upton	910
Aubrey Huff	870
Kevin Kiermaier	619
Fred McGriff	603
Carlos Peña	559
Julio Lugo	550
Toby Hall	538
Runs	
Evan Longoria	780
Carl Crawford	765
Ben Zobrist	565
B.J. Upton	539
Carlos Peña	402
Aubrey Huff	400
Kevin Kiermaier	328
Desmond Jennings	311
Julio Lugo	283
Fred McGriff	277
RBI	
Evan Longoria	892
Carl Crawford	592
Ben Zobrist	511
Carlos Peña	468
Aubrey Huff	449
B.J. Upton	447
Fred McGriff	359
Matt Joyce	280
Kevin Kiermaier	257
Toby Hall	251
Walks	
Evan Longoria	569
Ben Zobrist	542
Carlos Peña	460
B.J. Upton	430
Fred McGriff	305
Carl Crawford	293
Matt Joyce	268
Aubrey Huff	247
Desmond Jennings	219
Greg Vaughn	192

CURRENT RAYS IN BOLD



Strikeouts	
Evan Longoria	1,220
B.J. Upton	1,020
Carlos Peña	811
Carl Crawford	768
Ben Zobrist	701
Kevin Kiermaier	576
Steven Souza Jr.	482
Desmond Jennings	481
Matt Joyce	468
Fred McGriff	433
Extra-Base Hits	
Extra-Base Hits  Evan Longoria	618
	618 424
Evan Longoria	
Evan Longoria Carl Crawford	424
Evan Longoria Carl Crawford Ben Zobrist	424 375
Evan Longoria Carl Crawford Ben Zobrist B.J. Upton	424 375 340
Evan Longoria Carl Crawford Ben Zobrist B.J. Upton Aubrey Huff	424 375 340 309
Evan Longoria Carl Crawford Ben Zobrist B.J. Upton Aubrey Huff Carlos Peña	424 375 340 309 283
Evan Longoria Carl Crawford Ben Zobrist B.J. Upton Aubrey Huff Carlos Peña Kevin Kiermaier	424 375 340 309 283 <b>228</b>

Stolen Bases	
Carl Crawford	409
B.J. Upton	232
Ben Zobrist	102
Kevin Kiermaier	97
Desmond Jennings	95
Julio Lugo	88
Randy Winn	80
Miguel Cairo	69
Jason Bartlett	61
Rocco Baldelli	59
Total Bases	
<b>Total Bases</b> Evan Longoria	2,630
	2,630 2,217
Evan Longoria	
Evan Longoria Carl Crawford	2,217
Evan Longoria Carl Crawford Ben Zobrist	2,217 1,651
Evan Longoria Carl Crawford Ben Zobrist B.J. Upton	2,217 1,651 1,506
Evan Longoria Carl Crawford Ben Zobrist B.J. Upton Aubrey Huff	2,217 1,651 1,506 1,444
Evan Longoria Carl Crawford Ben Zobrist B.J. Upton Aubrey Huff Carlos Peña	2,217 1,651 1,506 1,444 1,175
Evan Longoria Carl Crawford Ben Zobrist B.J. Upton Aubrey Huff Carlos Peña Kevin Kiermaier	2,217 1,651 1,506 1,444 1,175 <b>1,033</b>

Sacrifice Flies	
Evan Longoria	76
Ben Zobrist	46
Carl Crawford	35
B.J. Upton	30
Matt Joyce	28
Carlos Peña	27
Toby Hall	26
Aubrey Huff	26
John Flaherty	20
Jonny Gomes	19
Sacrifice Hits	
Carl Crawford	31
Miguel Cairo	24
Dioner Navarro	24
Sean Rodríguez	24
Desmond Jennings	22
Jason Bartlett	20
Julio Lugo	20
Randy Winn	20
Ben Zobrist	19
	17

CURRENT RAYS IN BOLD

PLAYER	DATE
Randy Winn	June 30, 1998 vs. ATL
Greg Vaughn	Aug 21, 2000 at CWS
Aubrey Huff *	Sep 6, 2003 vs. OAK
Geoff Blum	May 2, 2004 vs. OAK
Carl Crawford *	July 5, 2006 vs. BOS
B.J. Upton *	Sep 17, 2007 at LAA
B.J. Upton	April 8, 2008 vs. SEA
B.J. Upton *	July 8, 2009 vs. TOR
Ben Zobrist	Aug 16, 2011 at BOS (G2)
Desmond Jennings	July 3, 2012 vs. NYY
Mallex Smith	Sep 9, 2018 vs. BAL
Austin Meadows	May 31, 2019 vs. MIN
Willy Adames	June 19, 2019 vs. OAK



OPPONENTS

# **PITCHING LEADERS**

ERA (min. 300 IP)	
David Price	3.18
Blake Snell	3.24
Alex Cobb	3.50
Chris Archer	3.69
Jeremy Hellickson	3.78
Jake Odorizzi	3.82
Matt Garza	3.86
Matt Moore	3.88
James Shields	3.89
Scott Kazmir	3.92
Games	
Jake McGee	297
Joel Peralta	296
Grant Balfour	274
Esteban Yan	266
Dan Wheeler	258
J.P. Howell	252
Travis Harper	240
James Shields	218
Roberto Hernández	207
Alex Colomé	196
Games Started	
Games Started James Shields	217
	217 <b>177</b>
James Shields	
James Shields Chris Archer	177
James Shields  Chris Archer  David Price	<b>177</b> 170
James Shields  Chris Archer  David Price  Scott Kazmir	<b>177</b> 170 144
James Shields  Chris Archer  David Price  Scott Kazmir  Jake Odorizzi	177 170 144 124
James Shields Chris Archer David Price Scott Kazmir Jake Odorizzi Alex Cobb	177 170 144 124 115
James Shields Chris Archer David Price Scott Kazmir Jake Odorizzi Alex Cobb Jeremy Hellickson	177 170 144 124 115 108
James Shields Chris Archer David Price Scott Kazmir Jake Odorizzi Alex Cobb Jeremy Hellickson Blake Snell	177 170 144 124 115 108 108
James Shields Chris Archer David Price Scott Kazmir Jake Odorizzi Alex Cobb Jeremy Hellickson Blake Snell Matt Garza	177 170 144 124 115 108 108
James Shields Chris Archer David Price Scott Kazmir Jake Odorizzi Alex Cobb Jeremy Hellickson Blake Snell Matt Garza Matt Moore	177 170 144 124 115 108 108
James Shields Chris Archer David Price Scott Kazmir Jake Odorizzi Alex Cobb Jeremy Hellickson Blake Snell Matt Garza Matt Moore Innings Pitched	177 170 144 124 115 108 108 94 94
James Shields Chris Archer David Price Scott Kazmir Jake Odorizzi Alex Cobb Jeremy Hellickson Blake Snell Matt Garza Matt Moore Innings Pitched James Shields	177 170 144 124 115 108 108 94 94
James Shields Chris Archer David Price Scott Kazmir Jake Odorizzi Alex Cobb Jeremy Hellickson Blake Snell Matt Garza Matt Moore Innings Pitched James Shields David Price	177 170 144 124 115 108 108 94 94 1,454.2 1,143.2
James Shields Chris Archer David Price Scott Kazmir Jake Odorizzi Alex Cobb Jeremy Hellickson Blake Snell Matt Garza Matt Moore Innings Pitched James Shields David Price Chris Archer	177 170 144 124 115 108 108 94 94 1,454.2 1,143.2
James Shields Chris Archer David Price Scott Kazmir Jake Odorizzi Alex Cobb Jeremy Hellickson Blake Snell Matt Garza Matt Moore Innings Pitched James Shields David Price Chris Archer Scott Kazmir	177 170 144 124 115 108 108 94 94 1,454.2 1,143.2 1,063.0 834.0
James Shields Chris Archer David Price Scott Kazmir Jake Odorizzi Alex Cobb Jeremy Hellickson Blake Snell Matt Garza Matt Moore Innings Pitched James Shields David Price Chris Archer Scott Kazmir Alex Cobb	177 170 144 124 115 108 108 94 94 1,454.2 1,143.2 1,063.0 834.0 700.0
James Shields Chris Archer David Price Scott Kazmir Jake Odorizzi Alex Cobb Jeremy Hellickson Blake Snell Matt Garza Matt Moore Innings Pitched James Shields David Price Chris Archer Scott Kazmir Alex Cobb Jake Odorizzi	177 170 144 124 115 108 108 94 94 1,454.2 1,143.2 1,063.0 834.0 700.0 698.0
James Shields Chris Archer David Price Scott Kazmir Jake Odorizzi Alex Cobb Jeremy Hellickson Blake Snell Matt Garza Matt Moore Innings Pitched James Shields David Price Chris Archer Scott Kazmir Alex Cobb Jake Odorizzi Jeremy Hellickson	177 170 144 124 115 108 108 94 94 1,454.2 1,143.2 1,063.0 834.0 700.0 698.0 640.0

Wins	
James Shields	87
David Price	82
Scott Kazmir	55
Chris Archer	54
Alex Cobb	48
Blake Snell	42
Jeremy Hellickson	40
Jeff Niemann	40
Jake Odorizzi	40
Matt Moore	39
Losses	
James Shields	73
Chris Archer	68
David Price	47
Scott Kazmir	44
Jake Odorizzi	37
Bryan Rekar	37
Ryan Rupe	37
Jeremy Hellickson	36
	0.5
Alex Cobb	35
Alex Cobb 5 tied	35
5 tied	31
	31
5 tied Winning Pct. (min. 5	31 <b>60 Dec.)</b> .636 (82-47)
5 tied Winning Pct. (min. 5 David Price	31 .636 (82-47) .606 (40-26)
5 tied Winning Pct. (min. 5 David Price Jeff Niemann	31 60 Dec.) .636 (82-47) .606 (40-26) .583 (42-30)
5 tied  Winning Pct. (min. 5  David Price  Jeff Niemann  Blake Snell	31 60 Dec.) .636 (82-47) .606 (40-26) .583 (42-30) .582 (39-28)
5 tied Winning Pct. (min. 5 David Price Jeff Niemann Blake Snell Matt Moore	31 60 Dec.) .636 (82-47) .606 (40-26) .583 (42-30) .582 (39-28) .578 (48-35)
5 tied  Winning Pct. (min. 5  David Price  Jeff Niemann  Blake Snell  Matt Moore  Alex Cobb	31 60 Dec.) .636 (82-47) .606 (40-26) .583 (42-30) .582 (39-28) .578 (48-35) .565 (35-27)
5 tied  Winning Pct. (min. 5 David Price  Jeff Niemann Blake Snell Matt Moore Alex Cobb Victor Zambrano Wade Davis	31 60 Dec.) .636 (82-47) .606 (40-26) .583 (42-30) .582 (39-28) .578 (48-35) .565 (35-27) .560 (28-22)
5 tied  Winning Pct. (min. 5 David Price  Jeff Niemann Blake Snell Matt Moore Alex Cobb Victor Zambrano Wade Davis Scott Kazmir	31 60 Dec.) .636 (82-47) .606 (40-26) .583 (42-30) .582 (39-28) .578 (48-35) .565 (35-27) .560 (28-22) .556 (55-44)
5 tied  Winning Pct. (min. 5 David Price  Jeff Niemann Blake Snell Matt Moore Alex Cobb Victor Zambrano Wade Davis	31 60 Dec.) .636 (82-47) .606 (40-26) .583 (42-30) .582 (39-28) .578 (48-35) .565 (35-27) .560 (28-22)
5 tied  Winning Pct. (min. 5 David Price  Jeff Niemann Blake Snell Matt Moore Alex Cobb Victor Zambrano Wade Davis Scott Kazmir James Shields Jeremy Hellickson	31 60 Dec.) .636 (82-47) .606 (40-26) .583 (42-30) .582 (39-28) .578 (48-35) .565 (35-27) .560 (28-22) .556 (55-44) .544 (87-73)
5 tied  Winning Pct. (min. 5 David Price  Jeff Niemann Blake Snell Matt Moore Alex Cobb Victor Zambrano Wade Davis Scott Kazmir James Shields Jeremy Hellickson  Strikeouts	31 60 Dec.) .636 (82-47) .606 (40-26) .583 (42-30) .582 (39-28) .578 (48-35) .565 (35-27) .560 (28-22) .556 (55-44) .544 (87-73) .526 (40-36)
5 tied  Winning Pct. (min. 5 David Price  Jeff Niemann Blake Snell Matt Moore Alex Cobb Victor Zambrano Wade Davis Scott Kazmir James Shields Jeremy Hellickson  Strikeouts James Shields	31 60 Dec.) .636 (82-47) .606 (40-26) .583 (42-30) .582 (39-28) .565 (35-27) .560 (28-22) .556 (55-44) .544 (87-73) .526 (40-36)
5 tied  Winning Pct. (min. 5 David Price  Jeff Niemann Blake Snell Matt Moore Alex Cobb Victor Zambrano Wade Davis Scott Kazmir James Shields Jeremy Hellickson Strikeouts James Shields Chris Archer	31 60 Dec.) .636 (82-47) .606 (40-26) .583 (42-30) .582 (39-28) .565 (35-27) .560 (28-22) .556 (55-44) .544 (87-73) .526 (40-36)
5 tied  Winning Pct. (min. 5 David Price  Jeff Niemann Blake Snell Matt Moore Alex Cobb Victor Zambrano Wade Davis Scott Kazmir James Shields Jeremy Hellickson Strikeouts James Shields Chris Archer David Price	31 60 Dec.) .636 (82-47) .606 (40-26) .583 (42-30) .582 (39-28) .578 (48-35) .565 (35-27) .560 (28-22) .556 (55-44) .544 (87-73) .526 (40-36) 1,250 1,146 1,065
5 tied  Winning Pct. (min. 5 David Price  Jeff Niemann Blake Snell Matt Moore Alex Cobb Victor Zambrano Wade Davis Scott Kazmir James Shields Jeremy Hellickson  Strikeouts James Shields Chris Archer David Price Scott Kazmir	31 60 Dec.) .636 (82-47) .606 (40-26) .583 (42-30) .582 (39-28) .578 (48-35) .565 (35-27) .560 (28-22) .556 (55-44) .544 (87-73) .526 (40-36) 1,250 1,146 1,065
5 tied  Winning Pct. (min. 5 David Price  Jeff Niemann Blake Snell Matt Moore Alex Cobb Victor Zambrano Wade Davis Scott Kazmir James Shields Jeremy Hellickson  Strikeouts James Shields Chris Archer David Price Scott Kazmir Blake Snell	31 60 Dec.) .636 (82-47) .606 (40-26) .583 (42-30) .582 (39-28) .578 (48-35) .565 (35-27) .560 (28-22) .556 (55-44) .544 (87-73) .526 (40-36) 1,250 1,146 1,065 874 648
5 tied  Winning Pct. (min. 5 David Price  Jeff Niemann Blake Snell  Matt Moore Alex Cobb Victor Zambrano Wade Davis Scott Kazmir James Shields Jeremy Hellickson  Strikeouts James Shields Chris Archer David Price Scott Kazmir Blake Snell Jake Odorizzi	31 60 Dec.) .636 (82-47) .606 (40-26) .583 (42-30) .582 (39-28) .578 (48-35) .565 (35-27) .560 (28-22) .556 (55-44) .544 (87-73) .526 (40-36) 1,250 1,146 1,065 874 648 639
5 tied  Winning Pct. (min. 5 David Price  Jeff Niemann Blake Snell  Matt Moore Alex Cobb Victor Zambrano Wade Davis Scott Kazmir James Shields Jeremy Hellickson  Strikeouts James Shields Chris Archer David Price Scott Kazmir Blake Snell Jake Odorizzi Alex Cobb	31 60 Dec.) .636 (82-47) .606 (40-26) .583 (42-30) .582 (39-28) .578 (48-35) .565 (35-27) .560 (28-22) .556 (55-44) .544 (87-73) .526 (40-36) 1,250 1,146 1,065 874 648 639 570
5 tied  Winning Pct. (min. 5 David Price  Jeff Niemann Blake Snell Matt Moore Alex Cobb Victor Zambrano Wade Davis Scott Kazmir James Shields Jeremy Hellickson  Strikeouts James Shields Chris Archer David Price Scott Kazmir Blake Snell Jake Odorizzi Alex Cobb Matt Moore	31 60 Dec.) 636 (82-47) 606 (40-26) 583 (42-30) 582 (39-28) 578 (48-35) 565 (35-27) 560 (28-22) 556 (55-44) 544 (87-73) 526 (40-36) 1,250 1,146 1,065 874 648 639 570 494
5 tied  Winning Pct. (min. 5 David Price  Jeff Niemann Blake Snell  Matt Moore Alex Cobb Victor Zambrano Wade Davis Scott Kazmir James Shields Jeremy Hellickson  Strikeouts James Shields Chris Archer David Price Scott Kazmir Blake Snell Jake Odorizzi Alex Cobb	31 60 Dec.) .636 (82-47) .606 (40-26) .583 (42-30) .582 (39-28) .578 (48-35) .565 (35-27) .560 (28-22) .556 (55-44) .544 (87-73) .526 (40-36) 1,250 1,146 1,065 874 648 639 570

Saves	
Roberto Hernández	101
Alex Colomé	95
Fernando Rodney	85
Danys Báez	71
Rafael Soriano	45
Brad Boxberger	43
Esteban Yan	42
Troy Percival	34
Lance Carter	29
2 tied	26
Complete Games	
James Shields	19
David Price	10
Matt Garza	6
Joe Kennedy	6
Albie Lopez	5
Rolando Arrojo	4
Mark Hendrickson	4
Jeff Niemann	4
Tanyon Sturtze	4
5 tied	3
Shutouts	
James Shields	8
Chris Archer	3
Matt Garza	3
Jeff Niemann	3
Rolando Arrojo	2
Joe Kennedy	2
Albie Lopez	2
David Price	2
Bobby Witt	2
13 tied	1
Lowest Opp Avg. (min. 3	300 IP)
Blake Snell	.223
David Price	.233
Jake Odorizzi	.235

CURRENT RAYS IN BOLD

.238

.241

.242

.242

.243

.245

.246



**Chris Archer** 

Matt Garza

J.P. Howell

Matt Moore

Alex Cobb

Victor Zambrano

Jeremy Hellickson

# SINGLE-SEASON LEADERS

# **BATTING LEADERS**

BAI IING LEAL	
Batting Avg. (min. 502 PA	)
Jason Bartlett, 2009	.320
Carl Crawford, 2007	.315
Aubrey Huff, 2003	.311
Fred McGriff, 1999	.310
Carl Crawford, 2010	.307
Casey Kotchman, 2011	.306
Carl Crawford, 2009	.305
Carl Crawford, 2006	.305
Carl Crawford, 2005	.301
Joey Wendle, 2018	.300
On-Base Pct. (min. 502 PA	N)
Carlos Peña, 2007	.411
Ben Zobrist, 2009	.405
Fred McGriff, 1999	.405
Jason Bartlett, 2009	.389
B.J. Upton, 2007	.386
B.J. Upton, 2008	.383
Casey Kotchman, 2011	.378
Ben Zobrist, 2012	.377
Carlos Peña, 2008	.377
Fred McGriff, 2000	.373
Clumping Bot (min E02 B	۸١
Slugging Pct. (min. 502 P	
Carlos Peña, 2007	.627
Carlos Peña, 2007 José Canseco, 1999	.627 .563
Carlos Peña, 2007 José Canseco, 1999 <b>Austin Meadows, 2019</b>	.627 .563 <b>.558</b>
Carlos Peña, 2007 José Canseco, 1999 <b>Austin Meadows, 2019</b> Aubrey Huff, 2003	.627 .563 <b>.558</b> .555
Carlos Peña, 2007 José Canseco, 1999 <b>Austin Meadows, 2019</b> Aubrey Huff, 2003 Fred McGriff, 1999	.627 .563 <b>.558</b> .555 .552
Carlos Peña, 2007 José Canseco, 1999 <b>Austin Meadows, 2019</b> Aubrey Huff, 2003 Fred McGriff, 1999 Ben Zobrist, 2009	.627 .563 <b>.558</b> .555 .552
Carlos Peña, 2007 José Canseco, 1999 Austin Meadows, 2019 Aubrey Huff, 2003 Fred McGriff, 1999 Ben Zobrist, 2009 Carlos Peña, 2009	.627 .563 <b>.558</b> .555 .552 .543
Carlos Peña, 2007 José Canseco, 1999 Austin Meadows, 2019 Aubrey Huff, 2003 Fred McGriff, 1999 Ben Zobrist, 2009 Carlos Peña, 2009 Evan Longoria, 2008	.627 .563 .558 .555 .552 .543 .537
Carlos Peña, 2007 José Canseco, 1999 Austin Meadows, 2019 Aubrey Huff, 2003 Fred McGriff, 1999 Ben Zobrist, 2009 Carlos Peña, 2009 Evan Longoria, 2008 Evan Longoria, 2009	.627 .563 .558 .555 .552 .543 .537 .531
Carlos Peña, 2007 José Canseco, 1999 Austin Meadows, 2019 Aubrey Huff, 2003 Fred McGriff, 1999 Ben Zobrist, 2009 Carlos Peña, 2009 Evan Longoria, 2008 Evan Longoria, 2009 Evan Longoria, 2016	.627 .563 .558 .555 .552 .543 .537
Carlos Peña, 2007 José Canseco, 1999 Austin Meadows, 2019 Aubrey Huff, 2003 Fred McGriff, 1999 Ben Zobrist, 2009 Carlos Peña, 2009 Evan Longoria, 2008 Evan Longoria, 2009 Evan Longoria, 2016 Games	.627 .563 .558 .555 .552 .543 .537 .531 .526
Carlos Peña, 2007 José Canseco, 1999 Austin Meadows, 2019 Aubrey Huff, 2003 Fred McGriff, 1999 Ben Zobrist, 2009 Carlos Peña, 2009 Evan Longoria, 2008 Evan Longoria, 2009 Evan Longoria, 2016 Games Evan Longoria, 2014	.627 .563 .558 .555 .552 .543 .537 .531 .526
Carlos Peña, 2007 José Canseco, 1999 Austin Meadows, 2019 Aubrey Huff, 2003 Fred McGriff, 1999 Ben Zobrist, 2009 Carlos Peña, 2009 Evan Longoria, 2008 Evan Longoria, 2009 Evan Longoria, 2016 Games Evan Longoria, 2014 Delmon Young, 2007	.627 .563 .558 .555 .552 .543 .537 .531 .526 .521
Carlos Peña, 2007 José Canseco, 1999 Austin Meadows, 2019 Aubrey Huff, 2003 Fred McGriff, 1999 Ben Zobrist, 2009 Carlos Peña, 2009 Evan Longoria, 2008 Evan Longoria, 2009 Evan Longoria, 2016 Games Evan Longoria, 2014 Delmon Young, 2007 Aubrey Huff, 2003	.627 .563 .558 .555 .552 .543 .537 .531 .526 .521
Carlos Peña, 2007 José Canseco, 1999 Austin Meadows, 2019 Aubrey Huff, 2003 Fred McGriff, 1999 Ben Zobrist, 2009 Carlos Peña, 2009 Evan Longoria, 2008 Evan Longoria, 2016 Games Evan Longoria, 2014 Delmon Young, 2007 Aubrey Huff, 2003 Evan Longoria, 2016	.627 .563 .558 .555 .555 .543 .537 .526 .521
Carlos Peña, 2007 José Canseco, 1999 Austin Meadows, 2019 Aubrey Huff, 2003 Fred McGriff, 1999 Ben Zobrist, 2009 Evan Longoria, 2008 Evan Longoria, 2009 Evan Longoria, 2016 Games Evan Longoria, 2014 Delmon Young, 2007 Aubrey Huff, 2003 Evan Longoria, 2016 Evan Longoria, 2016	.627 .563 .558 .555 .555 .543 .537 .531 .526 .521
Carlos Peña, 2007 José Canseco, 1999 Austin Meadows, 2019 Aubrey Huff, 2003 Fred McGriff, 1999 Ben Zobrist, 2009 Carlos Peña, 2009 Evan Longoria, 2008 Evan Longoria, 2016 Games Evan Longoria, 2014 Delmon Young, 2007 Aubrey Huff, 2003 Evan Longoria, 2016 Evan Longoria, 2016 Evan Longoria, 2015 Evan Longoria, 2015 Evan Longoria, 2015	.627 .563 .558 .555 .555 .552 .543 .537 .531 .526 .521
Carlos Peña, 2007 José Canseco, 1999 Austin Meadows, 2019 Aubrey Huff, 2003 Fred McGriff, 1999 Ben Zobrist, 2009 Carlos Peña, 2009 Evan Longoria, 2008 Evan Longoria, 2016 Games Evan Longoria, 2014 Delmon Young, 2007 Aubrey Huff, 2003 Evan Longoria, 2016 Evan Longoria, 2016 Evan Longoria, 2015 Evan Longoria, 2015 Evan Longoria, 2015 Evan Longoria, 2015 Evan Longoria, 2013 Carlos Peña, 2012	.627 .563 .558 .555 .555 .543 .537 .531 .526 .521
Carlos Peña, 2007 José Canseco, 1999 Austin Meadows, 2019 Aubrey Huff, 2003 Fred McGriff, 1999 Ben Zobrist, 2009 Carlos Peña, 2009 Evan Longoria, 2008 Evan Longoria, 2016 Games Evan Longoria, 2014 Delmon Young, 2007 Aubrey Huff, 2003 Evan Longoria, 2016 Evan Longoria, 2016 Evan Longoria, 2015 Evan Longoria, 2013 Carlos Peña, 2012 James Loney, 2013	.627 .563 .558 .555 .552 .543 .537 .531 .526 .521
Carlos Peña, 2007 José Canseco, 1999 Austin Meadows, 2019 Aubrey Huff, 2003 Fred McGriff, 1999 Ben Zobrist, 2009 Carlos Peña, 2009 Evan Longoria, 2008 Evan Longoria, 2016 Games Evan Longoria, 2014 Delmon Young, 2007 Aubrey Huff, 2003 Evan Longoria, 2016 Evan Longoria, 2016 Evan Longoria, 2015 Evan Longoria, 2015 Evan Longoria, 2015 Evan Longoria, 2015 Evan Longoria, 2013 Carlos Peña, 2012	.627 .563 .558 .555 .552 .543 .537 .531 .526 .521

At-Bats	
Delmon Young, 2007	645
Carl Crawford, 2005	644
Rocco Baldelli, 2003	637
Aubrey Huff, 2003	636
Evan Longoria, 2016	633
Gerald Williams, 2000	632
Carl Crawford, 2003	630
Akinori Iwamura, 2008	627
Carl Crawford, 2004	626
Evan Longoria, 2014	624
Home Runs	
Carlos Peña, 2007	46
Carlos Peña, 2009	39
Logan Morrison, 2017	38
Evan Longoria, 2016	36
Aubrey Huff, 2003	34
José Canseco,1999	34
Austin Meadows, 2019	33
Evan Longoria, 2009	33
Evan Longoria, 2013	32
Fred McGriff, 1999	32
Triples	
Carl Crawford, 2004	19
Carl Crawford, 2006	16
Carl Crawford, 2005	15
Carl Crawford, 2010	13
Kevin Kiermaier, 2015	12
Mallex Smith, 2018	10
Carl Crawford, 2008	10
Akinori Iwamura, 2007	10
6 tied	9
Doubles	
Aubrey Huff, 2003	47
Ben Zobrist, 2011	46
Evan Longoria, 2010	46
Evan Longoria, 2009	44
Evan Longoria, 2016	41
Julio Lugo, 2004	41
Jorge Cantú, 2005	40
Evan Longoria, 2013	39
Ben Zobrist, 2012	39

Hits	
Aubrey Huff, 2003	198
Carl Crawford, 2005	194
Delmon Young, 2007	186
Carl Crawford, 2009	185
Carl Crawford, 2004	185
Carl Crawford, 2010	184
Carl Crawford, 2007	184
Rocco Baldelli, 2003	184
Carl Crawford, 2006	183
Julio Lugo, 2005	182
Runs	
Carl Crawford, 2010	110
Carl Crawford, 2004	104
Carl Crawford, 2005	101
Evan Longoria, 2009	100
Ben Zobrist, 2011	99
Carlos Peña, 2007	99
Evan Longoria, 2010	96
Carl Crawford, 2009	96
Carl Crawford, 2007	93
Aubrey Huff, 2004	92
RBI	
Carlos Peña, 2007	121
Jorge Cantú, 2005	117
Evan Longoria, 2009	113
Aubrey Huff, 2003	107
Fred McGriff, 2000	106
Evan Longoria, 2010	104
Aubrey Huff, 2004	104
Fred McGriff, 1999	104
Carlos Peña, 2008	102
Carlos Peña, 2009	100
Walks	
Carlos Peña, 2007	103
Ben Zobrist, 2012	97
B.J. Upton, 2008	97
Carlos Peña, 2008	96
Ben Zobrist, 2010	92
Ben Zobrist, 2009	91
Fred McGriff, 2000	
4 tied	91 87

CURRENT RAYS IN BOLD



Randy Winn, 2002

39

Strikeouts	
Carlos Peña, 2012	182
Steven Souza Jr., 2017	179
B.J. Upton, 2012	169
Carlos Peña, 2008	166
B.J. Upton, 2010	164
Carlos Peña, 2009	163
Evan Longoria, 2013	162
B.J. Upton, 2011	161
Ben Grieve, 2001	159
Steven Souza Jr., 2016	159
Total Bases	
Aubrey Huff, 2003	353
Evan Longoria, 2016	330
Evan Longoria, 2009	307
Carlos Peña, 2007	307
Evan Longoria, 2013	306
Carl Crawford, 2005	302
Carl Crawford, 2010	297
Jorge Cantú, 2005	297
Austin Meadows, 2019	296
Aubrey Huff, 2004	296

Aubrey Huff, 2003	84
Evan Longoria, 2016	81
Evan Longoria, 2009	77
Carlos Peña, 2007	76
Evan Longoria, 2013	74
Evan Longoria, 2010	73
Ben Zobrist, 2011	72
Austin Meadows, 2019	69
Jorge Cantú, 2005	69
2 tied	66
Sacrifice Flies	
Evan Longoria, 2017	12
Ben Zobrist, 2010	12
Joey Wendle, 2018	10
Evan Longoria, 2010	10
I I EL I 1000	10
John Flaherty, 1999	

Carl Crawford, 2009	60
Carl Crawford, 2004	59
Carl Crawford, 2006	58
Carl Crawford, 2003	55
Carl Crawford, 2007	50
Carl Crawford, 2010	47
Carl Crawford, 2005	46
B.J. Upton, 2008	44
B.J. Upton, 2010	42
B.J. Upton, 2009	42
Sacrifice Hits	
Félix Martínez, 2000	12
Jason Bartlett, 2010	11
Miguel Cairo, 1998	11
Randy Winn, 1998	11
Nick Green, 2005	10
Dave Martinez, 1999	10
Desmond Jennings, 2014	9
Carl Crawford, 2006	9
Gerald Williams, 2000	9
Quinton McCracken, 1998	9

CURRENT RAYS IN BOLD

Rolando Arrojo	April 1, 1998 vs. DET (start)
Mickey Callaway	June 12, 1999 at MTL (start)
Joe Kennedy	June 6, 2001 at TOR (start)
Seth McClung	March 31, 2003 vs. BOS (relief
Doug Waechter	Aug 27, 2003 vs. SEA (relief)
Scott Kazmir	Aug 23, 2004 at SEA (start)
Jeff Niemann	April 13, 2008 vs. BAL (start)
Jeremy Hellickson	Aug 2, 2010 vs. MIN (start)
Alex Colomé	May 30, 2013 at MIA (start)
Andrew Bellatti	May 9, 2015 vs. TEX (relief)
Jake Faria	June 7, 2017 vs. CWS (start)
Brendan McKay	June 29, 2019 vs. TEX (start)
Josh Fleming	Aug 23, 2020 vs. TOR (start)

# RS

PITCHING LEAD	DER
ERA (min. 162 IP)	
Blake Snell, 2018	1.89
David Price, 2012	2.56
David Price, 2010	2.72
James Shields, 2011	2.82
Alex Cobb, 2014	2.87
Jeremy Hellickson, 2011	2.95
Charlie Morton, 2019	3.05
Jeremy Hellickson, 2012	3.10
David Price, 2014	3.11
Chris Archer, 2015	3.23
Games	
Randy Choate, 2010	85
Joel Peralta, 2013	80
Joel Peralta, 2012	76
Fernando Rodney, 2012	76
Shawn Camp, 2006	75
Sergio Romo, 2018	73
Jake McGee, 2014	73
Grant Balfour, 2009	73
Roberto Hernández, 1999	72
3 tied	71
Games Started	
Chris Archer, 2017	34
Chris Archer, 2015	34
David Price, 2011	34
Scott Kazmir, 2007	34
9 tied	33

Innings Pitched			
James Shields, 2011	249.1		
James Shields, 2012	227.2		
David Price, 2011	224.1		
Tanyon Sturtze, 2002	224.0		
James Shields, 2009	219.2		
James Shields, 2008	215.0		
James Shields, 2007	215.0		
Chris Archer, 2015	212.0		
David Price, 2012	211.0		
David Price, 2010	208.2		

Wins			
Blake Snell, 2018	21		
David Price, 2012	20		
David Price, 2010	19		
Matt Moore, 2013	17		
Charlie Morton, 2019	16		
Ryan Yarbrough, 2018	16		
James Shields, 2011	16		
James Shields, 2012	15		
Matt Garza, 2010	15		
3 tied	14		
Losses			
Chris Archer, 2016	19		
Tanyon Sturtze, 2002	18		
James Shields, 2010	15		
Edwin Jackson, 2007	15		
Mark Hendrickson, 2004	15		
Bobby Witt, 1999	15		

Tony Saunders, 1998

Wilson Álvarez, 1998

6 tied

Winning Pct. (min. 15 Dec.)		
Matt Moore, 2013	.810	
Blake Snell, 2018	.808	
David Price, 2012	.800	
David Price, 2010	.760	
Charlie Morton, 2019	.727	
Ryan Yarbrough, 2018	.727	
Jeff Niemann, 2009	.684	
Erasmo Ramirez, 2015	.647	
James Shields, 2008	.636	
Jake Odorizzi, 2016	.625	

Strikeouts		
Chris Archer, 2015	252	
Chris Archer, 2017	249	
Charlie Morton, 2019	240	
Scott Kazmir, 2007	239 <b>233</b>	
Chris Archer, 2016		
James Shields, 2011	225	
James Shields, 2012	223	
Blake Snell, 2018	221	
David Price, 2011	218	
David Price, 2012	205	

Saves	
Fernando Rodney, 2012	48
Alex Colomé, 2017	47
Rafael Soriano, 2010	45
Roberto Hernández, 1999	43
Brad Boxberger, 2015	41
Danys Báez, 2005	41
Alex Colomé, 2016	37
Fernando Rodney, 2013	37
Roberto Hernández, 2000	32
Danys Báez, 2004	30
Complete Games	
James Shields, 2011	11
Joe Kennedy, 2002	5
David Price, 2013	4
Tanyon Sturtze, 2002	4
Albie Lopez, 2000	4

6 tied

15

14

13

Shutouts	
James Shields, 2011	4
Chris Archer, 2013	2
James Shields, 2012	2
Jeff Niemann, 2009	2
Matt Garza, 2008	2
James Shields, 2008	2
Bobby Witt, 1999	2
Rolando Arrojo, 1998	2
23 tied	1
Chris Archer, 2013 James Shields, 2012 Jeff Niemann, 2009 Matt Garza, 2008 James Shields, 2008 Bobby Witt, 1999 Rolando Arrojo, 1998	2 2 2 2 2 2 2 2

Lowest Opp Avg. (min. 162 IP)	
Blake Snell, 2018	.178
Jeremy Hellickson, 2011	.210
Charlie Morton, 2019	.215
James Shields, 2011	.217
Chris Archer, 2015	.220
David Price, 2010	.221
David Price, 2012	.226
David Price, 2011	.230
Alex Cobb, 2014	.231
lake Odorizzi 2015	231

CURRENT RAYS IN BOLD



# RAYS RECORDS AT TROPICANA FIELD

# **BATTING LEADERS** / ALL-TIME

## Batting Avg. (min. 500 PA)

Carl Crawford	.304
Akinori Iwamura	.297
Fred McGriff	.293
Jorge Cantú	.293
Jason Bartlett	.290
Aubrey Huff	.285
Randy Winn	.284
Rocco Baldelli	.284
James Loney	.280
Steve Cox	.275

Home Runs	
Evan Longoria	129
Carlos Peña	85
Aubrey Huff	69
B.J. Upton	60
Ben Zobrist	55
Carl Crawford	53
Fred McGriff	52
Matt Joyce	31
Kevin Kiermaier	31
Brad Miller	31

## RRI

	ILDI	
	Evan Longoria	419
	Carl Crawford	298
	Carlos Peña	243
	Aubrey Huff	240
	Ben Zobrist	232
	B.J. Upton	215
	Fred McGriff	180
	Kevin Kiermaier	142
	Matt Joyce	137
	Toby Hall	114

CURRENT RAYS IN ROLD

# **BATTING LEADERS** /

#### Batting Avg. (min. 200 PA)

.347
.344
.332
.328
.325
.325
.324
.319
.315
.312

# **SINGLE SEASON**

23
22
19
18
18
18
18
17

## RBI

Jorge Cantú, 2005	61
Carlos Peña, 2007	59
Carlos Peña, 2008	57
Ben Zobrist, 2009	56
Aubrey Huff, 2004	55
Evan Longoria, 2009	54
Fred McGriff, 1999	54
Aubrey Huff, 2003	53
Carlos Peña, 2009	51
Evan Longoria, 2008	51

CURRENT RAYS IN ROLD

#### **DID YOU KNOW?**

# 7-INNING DOUBLEHEADERS

On July 31, 2020, Major League Baseball and the MLBPA announced that both games of doubleheaders would be seven innings in length for the remainder of the season. This agreement remains in effect for the 2021 season. Prior to 2020, the Rays had only played four games that lasted fewer than 8½ innings, all ending early due to rain, and all losses: July 23, 2010 at CLE (7), Sep 12, 2009 at BOS (5½), May 12, 2005 at KC (6½) and June 21, 2003 at FLA (5½).



# PITCHING LEADERS / ALL-TIME

Wins	
James Shields	47
David Price	35
Scott Kazmir	26
Alex Cobb	23
Blake Snell	23
Chris Archer	22
Matt Moore	21
Jake Odorizzi	21
Matt Garza	20
Jeremy Hellickson	20

ERA (min. 200 IP)	
Blake Snell	2.51
David Price	2.89
Alex Cobb	3.10
Matt Garza	3.21
Chris Archer	3.30
James Shields	3.34
Jake Odorizzi	3.38
Wade Davis	3.44
Jeremy Hellickson	3.59
Scott Kazmir	3.67

Strikeouts	
James Shields	693
Chris Archer	598
David Price	551
Scott Kazmir	460
Jake Odorizzi	354
Blake Snell	330
Alex Cobb	317
Matt Moore	271
Jeremy Hellickson	258
Matt Garza	250

CURRENT RAYS IN BOLD

## PITCHING LEADERS / SINGLE SEASON

Wins	
Blake Snell, 2018	10
Ryan Yarbrough, 2018	9
James Shields, 2011	9
David Price, 2010	9
Charlie Morton, 2019	8
James Shields, 2012	8
Matt Garza, 2010	8
David Price, 2009	8
Scott Kazmir, 2008	8
James Shields, 2008	8

ERA (min. 50 IP)	
Blake Snell, 2018	1.27
David Price, 2012	1.81
Scott Kazmir, 2006	1.91
David Price, 2010	1.96
James Shields, 2011	2.36
Alex Cobb, 2017	2.46
Jeremy Hellickson, 2011	2.54
Charlie Morton, 2019	2.59
James Shields, 2008	2.59
Alex Cobb, 2014	2.59

Strikeouts	
Chris Archer, 2015	144
Charlie Morton, 2019	143
Scott Kazmir, 2007	137
Chris Archer, 2017	135
David Price, 2011	129
James Shields, 2012	128
James Shields, 2011	124
Chris Archer, 2016	123
James Shields, 2010	109
David Price, 2010	107

CURRENT RAYS IN BOLD

#### **DID YOU KNOW?**

# THE ORIGINAL RAYS / OPENING DAY ROSTER, 1998

Wilson Alvarez
Rolando Arrojo
Dan Carlson
Rick Gorecki
Roberto Hernández
Albie Lopez
Jim Mecir
Tony Saunders
Dennis Springer
Ramón Tatís
Esteban Yan

**PITCHERS** 

CATCHERS
Mike DiFelice
John Flaherty

# INFIELDERS Wade Boggs Miguel Cairo Aaron Ledesma Fred McGriff Bobby Smith Paul Sorrento Kevin Stocker

#### **OUTFIELDERS**

Rich Butler Mike Kelly Dave Martinez Quinton McCracken Bubba Trammell

# MANAGER Larry Rothsch

Larry Rothschild





# OPPONENT ALL-TIME LEADERS vs. RAYS

# **BATTING LEADERS**

Batting Avg. (min. 250 PA)	
lván Rodríguez	.351
Joe Mauer	.345
Victor Martínez	.333
Bernie Williams	.330
Shea Hillenbrand	.329
Edgar Martínez	.327
Vladimir Guerrero	.324
Ramón Hernández	.319
Hideki Matsui	.314
2 tied	.313
Home Runs	
Alex Rodriguez	56
David Ortiz	53
Manny Ramírez	41
Chris Davis	33
José Bautista	32
Carlos Delgado	32
Edwin Encarnación	32
Jason Giambi	32
Mark Teixeira	27
Adam Jones	26

Runs	
Derek Jeter	184
Alex Rodriguez	157
David Ortiz	144
Johnny Damon	125
Manny Ramírez	112
Dustin Pedroia	105
Brian Roberts	101
Robinson Canó	100
Brett Gardner	100
Jason Giambi	95
RBI	
RBI David Ortiz	178
	178 160
David Ortiz	
David Ortiz Alex Rodriguez	160
David Ortiz Alex Rodriguez Manny Ramírez	160 143
David Ortiz Alex Rodriguez Manny Ramírez Derek Jeter	160 143 124
David Ortiz Alex Rodriguez Manny Ramírez Derek Jeter Jason Giambi	160 143 124 117
David Ortiz Alex Rodriguez Manny Ramírez Derek Jeter Jason Giambi Jorge Posada	160 143 124 117 115
David Ortiz Alex Rodriguez Manny Ramírez Derek Jeter Jason Giambi Jorge Posada Johnny Damon	160 143 124 117 115 104

Hits	
Derek Jeter	317
David Ortiz	245
Alex Rodriguez	234
Robinson Canó	210
Johnny Damon	198
Adam Jones	197
Manny Ramírez	178
Dustin Pedroia	173
Brian Roberts	168
Jacoby Ellsbury	166
Stolen Bases	
Jacoby Ellsbury	39
	39 38
Jacoby Ellsbury	
Jacoby Ellsbury Brian Roberts	38
Jacoby Ellsbury Brian Roberts Johnny Damon	38 33
Jacoby Ellsbury Brian Roberts Johnny Damon Brett Gardner	38 33 31
Jacoby Ellsbury Brian Roberts Johnny Damon Brett Gardner Derek Jeter	38 33 31 30
Jacoby Ellsbury Brian Roberts Johnny Damon Brett Gardner Derek Jeter Rajai Davis	38 33 31 30 25
Jacoby Ellsbury Brian Roberts Johnny Damon Brett Gardner Derek Jeter Rajai Davis Alex Rodriguez	38 33 31 30 25 23

# **PITCHING LEADERS**

1.69
1.99
2.19
2.54
2.67
2.78
2.80
2.89
2.94
3.00
319
319 185
185
185 184
185 184 180
185 184 180 179
185 184 180 179 172

164

Tim Wakefield

CC Sabathia	18
Andy Pettitte	17
Rick Porcello	14
John Lackey	13
Jon Lester	13
5 tied	12
Saves	
Mariano Rivera	64
Jonathan Papelbon	26
Zack Britton	18
Joe Nathan	18
Troy Percival	18
Craig Kimbrel	17
Roberto Osuna	17
Keith Foulke	16
B.J. Ryan	16
Ugueth Urbina	16

Wins

Tim Wakefield

Mike Mussina

Games Started	
CC Sabathia	53
Tim Wakefield	36
Mike Mussina	33
Andy Pettitte	33
Rick Porcello	32
Roy Halladay	31
Jon Lester	30
Mark Buehrle	28
A.J. Burnett	28
Chris Tillman	28
Home Runs Allowed	
CC Sabathia	46
Chris Tillman	29
Tim Wakefield	26
Jon Lester	25
Bartolo Colón	23
Masahiro Tanaka	23
Dylan Bundy	21
Andy Pettitte	21
Wei-Yin Chen	20
Rick Porcello	20

21 19

# **MONTHLY RECORDS**

# **RAYS BY MONTH**

YEAR	MARCH	APRIL	MAY	JUNE	JULY	AUG	SEP	ОСТ
1998	0-1	12-13	12-16	10-17	9-16	10-20	10-16	
1999		12-12	11-16	10-16	10-17	16-12	9-18	1-2
2000		9-15	8-19	15-11	12-14	15-15	9-18	1-0
2001		8-18	7-20	9-18	11-15	13-16	9-11	5-2
2002		9-15	9-19	10-17	7-20	11-18	9-17	
2003	1-0	9-17	11-16	5-21	14-12	13-16	10-17	
2004	1-1	6-13	11-17	20-6	11-17	10-18	9-18	2-1
2005		8-16	11-18	8-18	13-14	15-13	12-14	0-2
2006		11-14	10-18	14-13	9-17	9-19	8-19	0-1
2007		11-14	11-15	11-17	7-20	15-14	11-16	
2008	1-0	14-12	19-10	16-10	13-12	21-7	13-14	
2009		9-14	16-14	19-7	12-12	15-12	11-17	2-2
2010		17-6	17-12	11-14	19-7	17-12	13-14	2-1
2011		15-12	14-13	16-11	11-15	18-10	17-10	
2012		15-8	14-14	12-15	13-13	17-11	17-10	2-1
2013		12-14	18-10	13-15	21-5	11-15	17-12	
2014	1-0	10-16	12-17	13-16	17-6	13-16	11-14	
2015		12-10	14-15	16-12	9-16	14-13	12-15	3-1
2016		11-12	11-16	11-17	9-16	14-15	10-18	2-0
2017		12-14	17-13	13-13	12-13	13-15	12-14	1-0
2018	1-2	12-12	15-13	13-14	13-12	17-10	19-9	
2019	3-1	16-8	16-11	13-16	14-12	17-10	17-8	
2020					4-4	21-7	15-9	
Totals	8-4	250-285	284-332	278-314	270-305	335-314	280-328	21-13
	.667	.467	.461	.470	.470	.516	.461	.618

# **BATTING LEADERS**

	_			
Hits.	Βv	м	10	าth

April	39	Rocco Baldelli *	2003
May	44	Corey Dickerson	2017
June	42	Randy Winn	2002
July	40	Julio Lugo	2005
Aug	50	Carl Crawford	2007
Sep	38	Carl Crawford	2010

#### Hits, Any Month

50	Carl Crawford	Aug	2007
44	Corey Dickerson	May	2017
	Aubrey Huff	Aug	2002
43	Carl Crawford	May	2009
42	Aubrey Huff	Aug	2003
	Randy Winn	June	2002

#### **RBI, By Month**

April	25	Ben Zobrist	2011
May	31	Evan Longoria	2009
June	27	Greg Vaughn	2001
July	27	Gerald Williams	2000
Aug	29	Carlos Peña	2008, 2009
Sep	29	Carlos Peña	2007

#### RBI, Any Month

31	Evan Longoria	May	2009
29	Carlos Peña	Aug	2009
	Carlos Peña	Aug	2008
	Carlos Peña	Sep	2007
28	Jorge Cantú	Aug	2005

#### Home Runs, By Month

April	11	Jonny Gomes	2006
May	10	Logan Morrison	2017
		Aubrey Huff	2003
June	9	Evan Longoria	2016
		José Canseco	1999
July	8	Travis d'Arnaud	2019
		Carlos Peña	2007
		Aubrey Huff	2004, 2005
		Gerald Williams	2000
Aug	12	Carlos Peña	2009
Sep	13	Carlos Peña	2007

\* ROOKIE



1999

2011 2018

2008 2009

2007

2004

2001

July May

Aug

Aug

May Aug

Aug

June

Monthly Records

Home	Runs, Any Month			Batting Avg., Best	Months (min. 50	AB)
13	Carlos Peña	Sep	2007	.422 (38 H/90 AB)	Fred McGriff	J
12	B.J. Upton	Sep	2012	.414 (36/87)	Matt Joyce	N
	Carlos Peña	Aug	2009	.389 (28/72)	Mallex Smith	Α
11	Jonny Gomes	April	2006	.389 (28/72)	Jason Bartlett	Α
10	Logan Morrison	May	2017	.388 (31/80)	Jason Bartlett	N
	Evan Longoria	Aug	2011	.388 (50/129)	Carl Crawford	Α
	Aubrey Huff	May	2003	.385 (37/96)	Aubrey Huff	Α
				.382 (29/76)	Fred McGriff	J

# **PITCHING LEADERS**

Innings Pitched, By Month			
April	46.1	James Shields	2011
May	47.1	James Shields	2007
June	47.1	Joe Kennedy	2002
July	48.1	David Price	2013
Aug	48.2	James Shields	2011
Sep	43.0	David Price	2010

inning	s Pitched, Any Wonth		
48.2	James Shields	Aug	2011
48.1	David Price	July	2013
47.1	James Shields	May	2007
	Joe Kennedy	June	2002
46.2	David Price	July	2014
46.1	James Shields	April	2011

Larned Kull Average, Dest Workins (IIIIII. 25 II )			
0.73 (3 ER/37 IP)	Chris Archer *	July	2013
0.84 (3/32.1)	Chris Archer	April	2015
1.03 (3/26.1)	Jake Odorizzi	Sep	2017
1.04 (3/26)	Blake Snell	Aug	2018
1.06 (4/34)	Jeff Niemann	July	2011
1.13 (4/32)	Matt Moore	April	2013
1.22 (5/37)	Scott Kazmir	May	2008
1.26 (5/35.2)	Blake Snell	Sep	2018
1.27 (5/35.1)	Matt Garza	Aug	2010
1.36 (5/33)	Jeremy Hellickson *	May	2011
1.43 (6/37.2)	Julio Santana	Aug	1998
1.44 (4/25)	Erasmo Ramirez	June	2015

Strikeouts, by Month			
April	43	Chris Archer	2016
May	58	Chris Archer	2017
June	54	David Price	2014
July	46	Chris Archer	2017
		James Shields	2012
Aug	50	Chris Archer	2015
		Scott Kazmir	2007
Sep	53	Blake Snell	2018

April	5	Matt Moore	2013
May	5	Scott Kazmir	2008
June	5	Jeremy Hellickson	2013
		David Price	2012
July	5	David Price	2013, 2014
Aug	4	Jalen Beeks	2018
		Blake Snell	2018
		Jake Odorizzi	2016
		Alex Cobb	2012
		Jeff Niemann	2011
		James Shields	2010, 2011
		Edwin Jackson	2008
		Scott Kazmir	2007
		Seth McClung	2005
		Wilson Álvarez	1999
		Jim Mecir	1998
Sep	5	Blake Snell	2018
Saves,	By Montl	h	
April	9	Al Reyes	2007
May	10	Alex Colomé	2017
		Brad Boxberger	2015
June	7	Alex Colomé	2016
		Danys Báez	2004
		Roberto Hernández	1998
July	11	Rafael Soriano	2010
Aug	11	Danys Báez	2005
Sep	10	Danys Báez	2005

\* ROOKIE



# TEAM & INDIVIDUAL FIELDING RECORDS

#### SINGLE SEASON & GAME

Most Double Plays, Team	
198	1999
Most Outfield Assists, Tear	m
47	1998
Best Fielding Pct., Team	
.990	2013
Fewest Errors, Team	
59^	2013
Most Errors, Team	
139	2001

#### Most Double Plays, Game

5	7/16/12 vs. CLE
	9/16/06 at TOR
	7/22/06 vs. BAL
	6/9/04 vs. SF (10 inn.)
	5/2/00 vs. TEX
	8/16/99 at DET
	5/18/99 at TEX
	9/17/98 vs. NYY

#### **Fewest Assists, Game**

0 #	5/17/03 at BAL
	5/1/02 at MIN

#### Most Errors, Game

5	5/12/12 at BAL
	4/15/01 vs. TOR
	5/12/00 vs. TOR

#### Most Errors, Inning

4	4/27/14 at CWS
3	5/12/17 at BOS
	5/12/14 at SEA
	5/12/12 at BAL
	7/2/07 at CLE
	7/2/06 at WAS
	6/5/03 at CHC
	5/16/02 at NYY
	9/5/01 at SEA
	8/14/00 at BOS

# Most Errors, Game, Both Clubs 7 5/12/12 at TOR

Games	
	8/24/10-9/4/10

4/23/08-5/3/08

# Most Consecutive Games with an Error

11 8/29/04-9/11/04

#### Most Passed Balls, Game

2 (13x), last 4/5/18 at BOS

#### Most Outfield Assists, Individual, Season

18 Quinton McCracken, 1998

#### Most Outfield Assists, Individual, Inning

J. Gomes, 9/6/05 at NYY
 R. Baldelli, 8/12/04 at BOS

#### Most Outfield Assists, Game

2 (21x), last Kevin Kiermaier, 7/29/20 at ATL

#### Most Caught Stealing, Game

J. Jaso, 5/30/10 vs. CWS D. Navarro, 7/16/06 at LAA T. Hall, 7/13/02 vs. SEA J. Flaherty, 7/16/99 vs. NYM

#### Most Infield Assists, 9-Inning Game

10	Miguel Cairo (2x),
	8/7/00 vs. MIN;
	7/31/98 vs. DET

#### Most Errors, Game

3 (7x), last Evan Longoria, 4/17/12 at TOR

#TIES MODERN MAJOR LEAGUE RECORD

^ EXCLUDES SHORTENED 2020 SEASON

#### **DID YOU KNOW?**

# **QUALIFYING NUMBERS**

- To qualify for the batting championship, a player must have a minimum of 502 plate appearances or 3.1 plate appearances per number of his team's games.
- To qualify for the ERA title, a pitcher must have at least 162 innings pitched.
- To qualify for the fielding championship:
  - [1] a catcher must have played in at least 81 games.
  - [2] an infielder or outfielder must have played in at least 108 games.
  - [3] a pitcher must have at least 162 innings pitched.





# SINGLE-SEASON FIELDING LEADERS

#### **CATCHERS**

Putou	ıts	
837	Dioner Navarro	2008
814	Dioner Navarro	2007
764	Mike Zunino	2019
759	Toby Hall	2005
752	René Rivera	2015

Assis	its	
87	John Flaherty	1999
67	Dioner Navarro	2007
60	René Rivera	2015
	Toby Hall	2003
55	Dioner Navarro	2008

Error	S	
14	Dioner Navarro	2007
11	René Rivera	2015
9	Toby Hall	2005
	Toby Hall	2003
8	Mike DiFelice	2000

Fieldi	ng Pct. (Qualifiers)	
.996	Michael Perez	2020
	José Lobaton	2013
.994	5 tied	

#### THIRD BASEMEN

Putou	ıts	
127	Evan Longoria	2010
124	Evan Longoria	2011
121	Evan Longoria	2014
112	Evan Longoria	2009
109	Evan Longoria	2015
Assist	ts	

302	Evan Longoria	2009
279	Evan Longoria	2013
276	Evan Longoria	2010
267	Evan Longoria	2017
262	Evan Longoria	2014

LITO	3	
15	Aubrey Huff	2001
14	Evan Longoria	2011
	Evan Longoria	2010
	Alex Gonzalez	2005
	Jared Sandberg	2002

Fieldi	ng Pct. (Qualifiers)	
.976	Evan Longoria	2015
.975	Evan Longoria	2016
	Akinori Iwamura	2007
.972	Evan Longoria	2013
.970	Evan Longoria	2009

FIKSI	DASEIVIEIN	
Putout	s	
1,300	Fred McGriff	2000
1,223	Travis Lee	2003
1,203	James Loney	2013
1,182	Carlos Peña	2012
1,150	Fred McGriff	1998
Assists	;	
130	Carlos Peña	2007
106	Carlos Peña	2008

Travis Lee

James Loney

Carlos Peña

2003

2013

2012

Errors		
13	Fred McGriff	1999
10	Carlos Peña	2009
	Fred McGriff	2000
9	James Loney	2014
	Fred McGriff	2001
Eioldin	a Ret (Qualifiers)	

Fieldi	ng Pct. (Qualifiers)	
.998	Casey Kotchman	2011
	Carlos Peña	2008
	Travis Lee	2006
	Travis Lee	2003
.997	Tino Martinez	2004

#### **SHORTSTOPS** Putouts

100

98

95

310	Julio Lugo	2005
236	Julio Lugo	2004
229	Chris Gomez	2002
211	Julio Lugo	2003
208	Yunel Escobar	2013
Assis	ts	
	Julio Lugo	2005
424		
424 422	Julio Lugo	2004
424 422 395 388	Julio Lugo Julio Lugo	2004 2013
424 422 395	Julio Lugo Julio Lugo Yunel Escobar	2005 2004 2013 2019 2000

368	Félix Martínez	2000
Errors	<b>i</b>	
25	Julio Lugo	2004
24	Julio Lugo	2005
20	Jason Bartlett	2009
17	Willy Adames	2019
	Julio Lugo	2003
Fieldi	ng Pct. (Qualifiers)	
.989	Yunel Escobar	2013
080	Chris Gomez	2002

.989	Yunel Escobar	2013
.980	Chris Gomez	2002
	Asdrúbal Cabrera	2015
.979	Kevin Stocker	1998
.977	Jason Bartlett	2010

#### **SECOND BASEMEN**

Putouts		
284	Akinori Iwamura	2008
278	Miguel Cairo	1998
253	Brent Abernathy	2002
251	Miguel Cairo	1999
218	2 tied	

Assists		
429	Miguel Cairo	1998
397	Akinori Iwamura	2008
377	Miguel Cairo	1999
350	Marlon Anderson	2003
332	Ben Zobrist	2013
Errors		

Errors		
16	Miguel Cairo	1998
15	Marlon Anderson	2003
13	Jorge Cantú	2006
12	B.J. Upton	2007
	Brent Abernathy	2002
Fieldir	ng Pct. (Qualifiers)	

Fielding Pct. (Qualifiers)		
.993	Ben Zobrist	2013
.990	Akinori Iwamura	2008
.989	Ben Zobrist	2011
.986	Miguel Cairo	1999
.985	Logan Forsythe	2015

# **OUTFIELDERS**

Putouts		
437	Rocco Baldelli	2003
412	Kevin Kiermaier	2015
397	B.J. Upton	2010
394	Randy Winn	2002
382	B.J. Upton	2011
Δeeie	te	

Assis	ts	
18	Quinton McCracken	1998
16	B.J. Upton	2008
	Delmon Young	2007
15	Kevin Kiermaier	2015
14	Rocco Baldelli	2003
Error	s	

1-7	Nocco Baideili	2000
Errors		
10	José Cruz Jr.	2004
8	Rocco Baldelli	2004
7	Carlos Gómez	2018
	B.J. Upton	2008
	Delmon Young	2007
Fieldir	ng Pct. (Qualifiers)	

Fielding Pct. (Qualifiers)		
1.000	Kevin Kiermaier	2020
	Tommy Pham	2019
	Desmond Jennings	2014
	Desmond Jennings	2012
	Ben Zobrist	2010



## CAREER STARTS BY POSITION

Catcher	
Toby Hall	550
John Flaherty	442
Dioner Navarro	416
José Molina	237
Mike DiFelice	234
First Base	
Carlos Peña	666
Fred McGriff	482
James Loney	383
Travis Lee	338
Steve Cox	201
Second Base	
Ben Zobrist	485
Miguel Cairo	349
Logan Forsythe	299
Akinori Iwamura	215
Jorge Cantú	210

Shortstop	
Julio Lugo	485
Jason Bartlett	380
Yunel Escobar	283
Willy Adames	268
Kevin Stocker	219
Third Base	
Evan Longoria	1,336
Aubrey Huff	272
Jared Sandberg	173
Wade Boggs	147
Bobby Smith	136
Left Field	
Carl Crawford	1,127
Desmond Jennings	207
Greg Vaughn	159
Tommy Pham	158
Corey Dickerson	156

Center Field	
B.J. Upton	794
Kevin Kiermaier	602
Rocco Baldelli	374
Randy Winn	326
Desmond Jennings	306
Right Field	
Steven Souza Jr.	345
Steven Souza Si.	
Matt Joyce	303
Matt Joyce	303

#### DID YOU KNOW?

## STORMY WEATHER

The Rays have had games affected by five hurricanes:

- Hurricane Dorian (Sep 2-4, 2019): MLB moved up the Rays-Orioles series finale to be part
  of a traditional doubleheader on Sep 3-just the third doubleheader in Tropicana Field history.
  The Rays split the twin bill, and won two of three games in the series.
- Hurricane Irma (Sep 11-13, 2017): MLB moved the three-game series against the Yankees from Tropicana Field to Citi Field in New York. The Rays lost two of three games. It was the fifth time in baseball history that weather concerns forced the relocation of games to a neutral site—but the second in a span of two weeks.
- Hurricane Jeanne (Sep 26, 2004): The Rays and Blue Jays were canceled at Tropicana Field with the storm approaching. The previous night's game, which began at 6:16 p.m., was played with the caveat that no inning could start after 9:15 p.m. The curfew was a precaution to make sure the Blue Jays were able to fly out of Florida after the game.
- Hurricane Frances (Sep 3-5, 2004): MLB postponed two games against the Tigers (Sep 4-5), and the Tigers left St. Pete after the Sep 3 series opener to avoid the storm. The Rays were scheduled to play a Labor Day doubleheader at Yankee Stadium on Sep 6, but were unable to leave Tampa International Airport until 3 p.m. that day. They arrived in New York at 5:25 p.m. and played a single game that night, a 7-4 loss which began at 7 p.m. The post-poned game was eventually made up in New York on Sep 23. The Rays and Tigers played (and split) a doubleheader on Sep 30-the first of three ever played at Tropicana Field.
- Hurricane Gordon (Sep 17, 2000): The Rays and Athletics were postponed at Tropicana Field with the storm bearing down. Instead of playing that afternoon, the Athletics flew to Baltimore. The game was never made up, one of three such games in club history.

In addition, Tropicana Field served as a neutral host for a similar situation, as the Rangers-Astros series Aug 29-31, 2017 was moved from Houston due to the devastation caused by Hurricane Harvey. The Astros won two of three games.

վԾ<sub>B</sub>⊢



# **HOME RUN RECORDS**

# **RAYS GRAND SLAMS:73**

PLAYER	GAME	PITCHER
P. Sorrento	5/3/98 at CLE	C. Nagy
P. Sorrento (2)	6/27/98 at PHI	C. Schilling
W. Boggs	9/13/98 vs. TEX	E. Loaiza
T. Lowery	8/18/99 at DET	D. Borkowski
R. Winn	10/3/99 vs. NYY	J. Juden
F. McGriff	4/3/00 at MIN	B. Radke
F. McGriff (2)	5/17/00 at TEX	D. Davis
J. Guillén	6/25/00 at TEX	K. Rogers
S. Cox	6/27/00 vs. TOR	K. Escobar
B. Grieve	6/12/01 vs. PHI	E. Oropesa
G. Vaughn	6/26/01 at BOS	R. Arrojo
G. Vaughn (2)	7/22/01 vs. TEX	P. Mahomes
B. Grieve (2)	7/27/01 at TEX	R. Bell
R. Winn (2)	4/4/02 vs. DET	J. Miller
J. Flaherty	5/28/02 vs. SEA	J. Pineiro
J. Sandberg	7/30/02 vs. BAL	J. Stephens
J. Lugo	6/13/03 vs. PIT	B. Boehringer
M. Anderson	6/24/03 vs. NYY	A. Reyes
D. Rolls	7/24/03 at BOS	C. Fox
R. Baldelli	7/22/04 at MIN	J. Rincón
T. Hall	8/4/04 vs. BOS	B. Arroyo
E. Perez	6/8/05 at CIN	E. Milton
A. Huff	7/22/05 vs. BAL	B. Chen
A. Huff (2)	7/26/05 vs. BOS	C. Bradford
J. Gomes	4/12/06 vs. BAL	S. Rleal
J. Cantú	7/21/06 vs. BAL	A. Loewen
C. Crawford	4/24/07 vs. NYY	M. Myers
C. Peña	6/12/07 vs. SD	D. Brocail
D. Navarro	7/20/07 at NYY	E. Ramirez
J. Gomes (2)	8/7/07 at DET	J. Grilli
C. Peña	9/5/07 vs. BAL	F. Cabrera
J. Velandia	9/25/07 vs. NYY	B. Bruney
D. Navarro (2)	5/8/08 at TOR	S. Camp
C. Crawford	6/19/08 vs. CHC	S. Eyre
E. Longoria	7/19/08 vs. TOR	R. Halladay
B. Zobrist	8/29/08 vs. BAL	F. Cabrera
B. Zobrist	9/13/08 at NYY	S. Ponson

PLAYER	GAME	PITCHER
C. Peña	4/13/09 vs. NYY	J. Albaladejo
B. Zobrist	4/17/09 vs. CWS	M. Thornton
E. Longoria	5/1/09 vs. BOS	J. Masterson
B. Zobrist	6/3/09 vs. KC	B. Bannister
G. Zaun	8/16/09 vs. TOR	B. League
C. Crawford (3)	6/2/10 at TOR	S. Downs
C. Peña	6/8/10 vs. TOR	R. Lewis
M. Joyce	7/3/10 at MIN	M. Guerrier
M. Joyce	7/26/10 vs. DET	M. Scherzer
J. Bartlett	8/5/10 vs. MIN	R. Mahay
K. Shoppach	8/14/10 vs. BAL	B. Matusz
B. Hawpe	9/11/10 at TOR	R. Romero
B. Zobrist (5)	7/15/11 vs. BOS	A. Miller
B. Upton	9/11/11 vs. BOS	M. Albers
C. Peña (5)	4/6/12 vs. NYY	C. Sabathia
L. Scott	4/18/12 at TOR	C. Villanueva
M. Joyce	5/19/12 vs. ATL	R. Delgado
M. Joyce (4)	5/25/12 at BOS	J. Lester
E. Longoria (3)	5/6/13 vs. TOR	M. Buehrle
W. Myers	6/22/13 at NYY	C. Sabathia
K. Kiermaier	7/9/14 vs. KC	Y. Ventura
J. Butler	10/4/15 vs. TOR	M. Buehrle
C. Dickerson	5/11/16 at SEA	T. Walker
L. Morrison	4/14/17 at BOS	R. Porcello
C. Rasmus	5/10/17 vs. KC	P. Moylan
S. Souza Jr.	6/18/17 at DET	B. Farmer
W. Ramos	9/22/17 at BAL	U. Jimenéz
D. Robertson	5/19/18 at LAA	A. Heaney
K. Kiermaier (2)	6/25/18 vs. WAS	G. Gonzalez
D. Robertson (2)	7/22/18 vs. MIA	K. Barraclough
J. Choi	9/7/18 vs. BAL	R. Meisinger
T. Pham	5/6/19 vs. ARI	M. Kelly
W. Adames	6/4/19 at DET	B. Farmer
T. d'Arnaud	7/21/19 vs. CWS	D. Cease
A. Meadows	8/23/19 at BAL	T. Blach
W. Adames (2)	8/30/20 at MIA	R. Dugger

# **INSIDE-THE-PARK HOME RUNS** / RAYS:17, OPPONENTS:10

PLAYER	GAME	PITCHER
D. Martinez, TB	7/10/98 vs. NYY	H. Irabu
T. Walker, MIN	9/5/99 at TB	R. Rupe
R. Winn, TB	10/3/99 vs. NYY	J. Juden
P. Konerko, CWS	4/11/00 at TB	E. Yan
L. Alicea, TEX	6/23/00 at TEX	C. Lidle
C. Gomez, TB	8/28/01 vs. SEA	R. Franklin
R. Winn, TB	5/8/02 vs. NYY	R. Clemens
A. Berroa, KC	8/1/03 at KC	J. Kennedy
A. Guiel, KC	8/1/03 at KC	G. González
R. Sánchez, TB	6/11/04 vs. COL	S. Chacon
C. Crawford, TB	4/6/05 vs. TOR	J. Towers
A. Berroa, KC	5/15/05 at KC	M. Hendrickson
C. Crawford, TB	4/13/07 at MIN	J. Santana
C. Crawford, TB	7/20/09 at CWS	G. Floyd

· ·		
PLAYER	GAME	PITCHER
E. Longoria, TB	6/12/11 at BAL	J. Accardo
B. Zobrist, TB	9/25/11 vs. TOR	B. Cecil
W. Myers, TB	5/4/14 at NYY	C. Sabathia
K. Kiermaier, TB	5/31/14 at BOS	A. Wilson
D. DeJesus, TB	9/7/14 vs. BAL	B. Norris
L. Forsythe, TB	7/8/15 at KC	J. Guthrie
J. Dyson, KC	7/8/15 at KC	C. Archer
E. Nuñez, MIN	6/2/16 at MIN	M. Moore
E. Carrera, TOR	5/6/17 vs. TOR	J. Odorizzi
E. Núñez, BOS	3/29/18 vs. BOS	C. Archer
D. Span, TB	4/28/18 at BOS	D. Price
K. Kiermaier, TB	5/23/19 at CLE	A. Plutko
A. García, TB	5/28/19 vs. TOR	C. Richard

# **RAYS PINCH-HIT HOME RUNS: 53**

KATS PINCH-HIT HUME KUNS		
PLAYER	GAME	PITCHER
P. Sorrento	5/28/98 vs. SEA	S. Gajkowski
P. Sorrento (GS) (2)	6/27/98 at PHI	C. Schilling
B. Trammell	9/19/98 vs. TOR	C. Almanzar
B. Trammell	4/7/00 vs. CLE	B. Witt
B. Trammell	4/22/00 vs. ANA	K. Mercker
B. Trammell (4)	6/4/00 at NYM	R. Rodriguez
R. Winn	4/14/01 at BAL	R. Kohlmeier
R. Winn (GS) (2)	4/4/02 vs. DET	M. Miller
J. Conti	7/31/02 vs. BAL	Y. Perez
T. Shumpert	3/31/03 vs. BOS	A. Embree
A. Martin	7/20/03 vs. TEX	R. Drese
M. Anderson	8/30/03 at OAK	C. Bradford
R. Fick	4/9/04 vs. BAL	J. Julio
E. Perez	4/22/05 vs. BOS	A. Embree
J. Gomes	4/30/05 at BAL	B. Ryan
T. Lee	6/13/05 vs. MIL	R. Bottalico
T. Lee (2)	8/14/05 at CLE	B. Wickman
G. Norton	5/6/06 at OAK	J. Duchscherer
B. Upton	9/8/07 vs. TOR	J. Accardo
J. Gomes (2)	6/28/08 at PIT	D. Marte
R. Baldelli	9/6/08 at TOR	B. Ryan
D. Johnson	9/9/08 at BOS	J. Papelbon
B. Zobrist (GS)	4/17/09 vs. CWS	M. Thornton
B. Zobrist	4/28/09 at MIN	J. Nathan
B. Zobrist (3)	5/ 21/09 vs.OAK	A. Bailey
G. Kapler	6/12/09 vs. WAS	R. Villone
G. Zaun (GS)	8/16/09 vs. TOR	B. League
G. Kapler (2)	8/28/09 at DET	B. Seay
W. Aybar	9/28/09 vs. BAL	M. Albers

_		
PLAYER	GAME	PITCHER
W. Aybar	6/29/10 at BOS	H. Okajima
M. Joyce (GS)	7/3/10 at MIN	M. Guerrier
J. Bartlett (GS)	8/5/10 vs. MIN	R. Mahay
R. Baldelli (2)	9/5/10 at BAL	M. González
W. Aybar (3)	9/14/10 vs. NYY	B. Logan
D. Johnson (2)	9/28/11 vs. NYY	C. Wade
B. Allen	4/26/12 vs. LAA	J. Walden
L. Scott	4/27/12 at TEX	M. Lowe
J. Keppinger	6/30/12 vs. DET	J. Benoit
C. Peña	8/18/12 at LAA	K. Jepsen
J. Loney	9/23/13 vs. BAL	T. Hunter
S. Rodríguez	5/25/14 vs. BOS	C. Breslow
J. Sands	6/16/14 vs. BAL	B. Matusz
T. Beckham	4/11/15 at MIA	M. Dunn
T. Beckham (2)	4/16/15 at TOR	A. Loup
B. Guyer	5/8/15 vs. TEX	A. Claudio
B. Guyer (2)	9/20/15 vs. BAL	Z. Britton
T. Motter	5/17/16 at TOR	D. Storen
L. Morrison	8/19/17 vs. SEA	E. Diaz
T. Plouffe	9/28/17 at NYY	C. Shreve
D. Robertson	7/22/18 vs. MIA	K. Barraclough
G. Heredia	4/14/19 at TOR	T. Mayza
J. Aguilar	9/17/19 at LAD	K. Maeda
B. McKay	9/23/19 vs. BOS	T. Kelley



# **LONGEST HOME RUNS AT TROPICANA FIELD**

DISTANCE	PLAYER	DATE & OPPONENT	LOCATION
478 feet	TB Vinny Castilla	April 4, 2001 vs. BOS	LF (Party Deck)
474 feet	TB Jonny Gomes	July 9, 2005 vs. DET	CF (Batter's Eye Roof)
473 feet	TB Evan Longoria	April 6, 2010 vs. BAL	LF (Party Deck)
472 feet	TEX Ivan Rodríguez	July 22, 2001	LF
472 feet	TB José Canseco	April 22, 2000 vs. ANA	CF (C-Ring Catwalk)
471 feet *	NYY Alex Rodriguez	April 17, 2015	LC (Captain Morgan Deck)
470 feet	ANA Troy Glaus	April 21, 2000	LF (C-Ring Catwalk)
469 feet *	SEA Nelson Cruz	Aug 18, 2017	LF (Party Deck)
468 feet *	MIA Marcell Ozuna	May 3, 2017	LC (Party Deck)
468 feet	TB Fred McGriff	May 5, 1999 vs. KC	RC (D-Ring Catwalk)

<sup>\*</sup> PER MLB STATCAST. DISTANCES WERE ESTIMATED BY RAYS PR STAFF PRIOR TO THE INTRODUCTION OF STATCAST IN 2015.

#### **DID YOU KNOW?**

# **HOMEGROWN RAYS**

There have been 88 "homegrown Rays" who were drafted by the Rays or signed their first professional contract with the club, and worked their way through the minor league system to make their major league debut with Tampa Bay.

RHP Ian Gibaut

OF Joey Gathright RHP Chad Gaudin

OF Jonny Gomes	
C Toby Hall	
RHP Jason Hammel	
RHP Travis Harper	
RHP Jeremy Hellickson	1
C Paul Hoover	
INF Aubrey Huff	
RHP Delvin James	
C John Jaso	
OF Desmond Jennings	6
LHP Jason Jimenez	
UTL Elliot Johnson	
OF Kenny Kelly	
LHP Joe Kennedy	
OF Kevin Kiermaier	
3B Evan Longoria	
INF/OF Brandon Lowe	
1B Nate Lowe	
C Luke Maile	
OF Mikie Mahtook	
LHP Mark Malaska	
RHP Seth McClung	
LHP Jake McGee	
LHP/1B Brendan McKa	y
LHP Matt Moore	
INF/OF Taylor Motter	
RHP Jeff Niemann	
RHP Chad Orvella	
OF Fernando Perez	
——— TR ⊢—	

RHP Tra	vis Phelps
LHP Day	vid Price
RHP Au	stin Pruitt
INF Jun	iel Querecuto
LHP C.J	. Riefenhauser
C Shaw	n Riggans
LHP Enr	ny Romero
RHP Rya	an Rupe
RHP Jua	an Salas
3B Jare	d Sandberg
RHP Jai	me Schultz
	oby Seay
INF/OF	Richie Shaffer
RHP Jar	nes Shields
LHP Bla	ke Snell
	dy Sonnanstine
	on Standridge
-	ne Stanek
	an Stokes
LHP Jor	n Switzer
OF B.J.	•
	ien Vogt
	ug Waechter
	n Wheeler
	n Wong
	nter Wood
	by Yates
OF Delr	mon Young





# **RAYS LEADOFF HOME RUNS: 98**

PLAYER	GAME	PITCHER
D. Martinez	5/11/98 vs. CLE	D. Burba
Q. McCracken	6/15/98 vs. TOR	W. Williams
M. Cairo	7/20/99 vs. PHI	P. Byrd
G. Williams	4/3/00 at MIN	B. Radke
G. Williams	5/15/00 at TEX	D. Oliver
G. Williams	6/23/00 at TEX	R. Helling
G. Williams (4)	7/21/00 at NYY	D. Gooden
R. Winn	7/16/01 at ATL	J. Marquis
R. Winn	6/9/02 vs. SD	B. Jones
R. Winn	6/11/02 vs. LAD	O. Daal
R. Winn	7/7/02 at ANA	R. Ortiz
R. Winn (5)	7/13/02 vs. SEA	J. Baldwin
J. Lugo	8/23/03 vs. CLE	C. Sabathia
C. Crawford	4/16/04 vs. CWS	D. Wright
C. Crawford	7/21/04 at MIN	B. Radke
C. Crawford	8/20/04 vs. OAK	R. Harden
C. Crawford	9/14/04 at BOS	P. Martínez
C. Crawford	7/5/05 at CWS	F. García
J. Lugo	8/13/05 at CLE	S. Elarton
J. Lugo	8/31/05 at BOS	T. Wakefield
J. Lugo (4)	6/16/06 at PHI	C. Hamels
D. Hollins	8/4/06 vs. BOS	C. Schilling
R. Baldelli	8/11/06 at OAK	D. Haren
R. Baldelli	8/30/06 at CWS	J. Garland
R. Baldelli	9/2/06 vs. SEA	C. Baek
R. Baldelli	9/13/06 at NYY	C. Lidle
R. Baldelli	9/22/06 vs. NYY	C. Wang
D. Hollins (2)	10/1/06 at CLE	C. Lee
C. Crawford (6)	4/7/07 vs. TOR	T. Ohka
R. Baldelli (6)	4/18/07 vs. BAL	E. Bedard
E. Dukes	5/16/07 vs. TEX	V. Padilla
E. Dukes (2)	5/19/07 vs. FLA	D. Willis
B. Upton	5/23/07 vs. SEA	M. Batista
A. Iwamura	6/19/07 at ARI	D. Davis
A. Iwamura	6/23/07 vs. LAD	R. Wolf
A. Iwamura	5/15/08 vs. NYY	I. Kennedy
A. Iwamura (4)	6/3/08 at BOS	J. Masterson
B. Upton	6/30/08 vs. BOS	J. Masterson
J. Bartlett	5/7/09 at NYY	A. Pettitte
B. Upton	6/30/09 at TOR	S. Richmond
J. Bartlett	9/9/09 at NYY	J. Chamberlain
J. Bartlett (3)	5/19/10 at NYY	A. Burnett
B. Upton	6/24/10 vs. SD	W. LeBlanc
B. Upton	8/23/10 vs. 3D	S. Kazmir
J. Jaso	8/25/10 at LAA	D. Haren
J. Jaso J. Jaso	9/4/10 at BAL	J. Guthrie
J. Damon	6/12/11 at BAL	B. Matusz
M. Joyce	8/22/11 at BAL 8/22/11 vs. DET	J. Verlander
D. Jennings	8/28/11 vs. DE1	J. Verlander B. Morrow
D. Jennings	0/20/11 at 10R	D. MOLIOM

9		
PLAYER	GAME	PITCHER
D. Jennings	4/24/12 vs. LAA	E. Santana
B. Upton	6/17/12 vs. MIA	J. Johnson
D. Jennings	7/25/12 at BAL	M. González
D. Jennings	8/12/12 at MIN	S. Diamond
B. Upton	9/9/12 vs. TEX	R. Oswalt
B. Upton (8)	9/12/12 at BAL	M. González
D. Jennings	4/16/13 at BAL	J. Arrieta
D. Jennings	4/18/13 at BAL	M. González
M. Joyce	6/10/13 vs. BOS	J. Lackey
M. Joyce	6/14/13 vs. KC	L. Mendoza
B. Zobrist	8/13/13 vs. SEA	E. Ramirez
D. DeJesus	9/22/13 vs. BAL	S. Feldman
M. Joyce (4)	9/24/13 at NYY	H. Kuroda
D. Jennings (7)	6/28/14 at BAL	W. Chen
B. Guyer	4/26/15 vs. TOR	M. Buehrle
B. Guyer	8/2/15 at BOS	W. Miley
B. Guyer	9/21/15 at BOS	E. Rodríguez
J. Jaso (3)	10/3/15 vs. TOR	M. Estrada
B. Guyer (4)	5/15/16 vs. OAK	S. Gray
S. Souza Jr.	5/20/16 at DET	A. Sanchez
L. Forsythe	7/29/16 vs. NYY	I. Nova
L. Forsythe	8/9/16 at TOR	M. Estrada
L. Forsythe (3)	9/6/16 vs. BAL	Y. Gallardo
C. Dickerson	4/5/17 vs. NYY	M. Pineda
C. Dickerson	4/21/17 vs. HOU	M. Fiers
C. Dickerson	4/24/17 at BAL	U. Jiménez
C. Dickerson	5/20/17 vs. NYY	M. Tanaka
C. Dickerson	5/22/17 vs. LAA	J. Ramírez
C. Dickerson (6)	6/3/17 at SEA	S. Gaviglio
P. Bourjos	7/29/17 at NYY	C. Smith
K. Kiermaier	8/20/17 vs. SEA	Y. Gallardo
K. Kiermaier	9/12/17 vs. NYY	S. Gray
K. Kiermaier (3)	9/24/17 at BAL	C. Tillman
D. Span	4/15/18 vs. PHI	B. Lively
B. Miller	5/27/18 vs. BAL	K. Gausman
M. Duffy	6/14/18 at NYY	D. Germán
A. Meadows	3/28/19 vs. HOU	J. Verlander
Y. Díaz	4/7/19 at SF	D. Pomeranz
A. Meadows	4/12/19 at TOR	T. Thornton
Y. Díaz (2)	4/27/19 at BOS	D. Price
B. Lowe	5/7/19 vs. ARI	T. Clarke
A. Meadows	5/26/19 at CLE	T. Bauer
T. d'Arnaud	7/15/19 at NYY	J. Paxton
A. Meadows T. Pham	7/18/19 at NYY, G2	D. Germán M. Gonzales
J. Wendle	8/19/19 vs. SEA	
	9/25/19 vs. NYY	J. Loaisiga
M. Brosseau	8/11/20 at BOS	M. Pérez
J. Wendle (2)	8/30/20 at MIA	S. Alcantara
A. Meadows (5)	9/12/20 vs. BOS	N. Eovaldi



# ATTENDANCE RECORDS

# ATTENDANCE MILESTONES

Most	Tropicana	Field	Sellouts,	Season

8 2008

#### Most Consecutive Sellouts (Home)

7/30/10-8/1/10 vs. NYY 166,711 7/9/98-7/12/98 vs. NYY

#### Largest Crowd (Home)

45,369 3/31/98 vs. DET (Inaugural Game)

#### Largest Crowd (Road)

55,771 4/5/02 at NYY

#### Largest 3-Game Series (Home)

6/30/98-7/2/98 vs. ATL

9/13/08-9/14/08 at NYY

#### Largest 4-Game Series (Home)

122,896

#### Largest 3-Game Series (Road) 161,935

Largest 4-Game Series (Road) 7/20/07-7/22/07 at NYY 216.099

# ATTENDANCE YEAR-BY-YEAR

YEAR	HOME ATT.	AVG.
1998	2,506,023	30,939
1999	1,696,294	20,942
2000	1,549,052	19,363
2001	1,298,365	16,029
2002	1,065,762	13,157
2003	1,058,677	13,070
2004	1,275,011	16,139
2005	1,141,669	14,095
2006	1,368,950	16,901
2007	1,387,603	17,131
2008	1,811,986	22,370
2009	1,874,962	23,148

YEAR	HOME ATT.	AVG.
2010	1,864,999	23,025
2011	1,529,188	18,879
2012	1,559,681	19,255
2013	1,510,300	18,646
2014	1,446,464	17,858
2015	1,247,668	15,403
2016	1,286,163	15,879
2017	1,253,619	15,670
2018	1,154,973	14,259
2019	1,178,735	14,552
2020		

#### **DID YOU KNOW?**

# SPLASH DOWN

Since the Rays Touch Tank opened in 2006 in right-center field, 7 HR have been hit into the water. Only two of those 7 HR were by Rays players: José Lobatón hit a walk-off solo homer in the 9th inning of Game 3 of the ALDS vs. Boston (Koji Uehara) to save the Rays from elimination, and Brad Miller did it against the Yankees on July 31, 2016.

BATTER	GAME	PITCHER
Luis Gonzalez, LAD	June 24, 2007	Edwin Jackson
Miguel Cabrera, DET	June 30, 2013	Jeremy Hellickson
José Lobatón, TB	Oct 7, 2013 *	Koji Uehara
Nelson Cruz, SEA	May 27, 2015	Brad Boxberger
Brad Miller, TB	July 31, 2016	Michael Pineda
Robbie Grossman, MIN	Sep 5, 2017	Alex Colomé
Kole Calhoun, LAA	Aug 1, 2018	Tyler Glasnow

\* POSTSEASON





# **REGULAR-SEASON SELLOUTS AT TROPICANA FIELD: 43**

DATE	ATT.	SCORE
March 31, 1998 vs. DET *	45,369	L, 6-11
April 6, 2004 vs. NYY *	41,744	W, 9-4
July 19, 2004 vs. NYY	41,755	W, 9-7
April 10, 2006 vs. BAL *	40,199	L, 3-6
April 6, 2007 vs. TOR *	38,437	W, 6-5
July 14, 2007 vs. NYY	36,048	L, 4-6
July 15, 2007 vs. NYY	36,048	L, 6-7
July 28, 2007 vs. BOS	36,048	L, 6-12 (12)
April 8, 2008 vs. SEA *	36,048	L, 5-6
April 26, 2008 vs. BOS	36,048	W, 2-1
May 31, 2008 vs. CWS	36,048	W, 2-0
July 2, 2008 vs. BOS	36,048	W, 7-6
Aug 2, 2008 vs. DET	36,048	W, 9-3
Sep 17, 2008 vs. BOS	36,048	W, 10-3
Sep 20, 2008 vs. MIN	36,048	W, 7-2
Sep 21, 2008 vs. MIN	36,048	L, 1-4
April 13, 2009 vs. NYY *	36,973	W, 15-5
April 14, 2009 vs. NYY	36,973	L, 2-7
Aug 1, 2009 vs. KC	36,973	W, 7-1
Sep 5, 2009 vs. DET	36,973	L, 6-8
April 6, 2010 vs. BAL *	36,973	W, 4-3
July 30, 2010 vs. NYY	36,973	W, 3-2

DATE	ATT.	SCORE
July 31, 2010 vs. NYY	36,973	L, 4-5
Aug 1, 2010 vs. NYY	36,973	W, 3-0
Aug 28, 2010 vs. BOS	36,973	W, 3-2 (10)
Sep 29, 2010 vs. BAL **	36,973	L, 0-2
April 1, 2011 vs. BAL *	34,078	L, 1-4
April 6, 2012 vs. NYY *	34,078	W, 7-6
April 7, 2012 vs. NYY	34,078	W, 8-6
April 2, 2013 vs. BAL *	34,078	L, 4-7
Aug 4, 2013 vs. SF	34,078	W, 4-3
Aug 25, 2013 vs. NYY	34,078	L, 2-3 (11)
March 31, 2014 vs. TOR *	31,042	W, 9-2
Aug 16, 2014 vs. NYY	31,042	L, 2-3
April 6, 2015 vs. BAL *	31,042	L, 2-6
Aug 8, 2015 vs. NYM	31,042	W, 5-4
April 3, 2016 vs. TOR *	31,042	L, 3-5
June 17, 2016 vs. SF	40,135	L, 1-5
April 2, 2017 vs. NYY *	31,042	W, 7-3
March 29, 2018 vs. BOS *	31,042	W, 6-4
March 28, 2019 vs. HOU *	25,025	L, 1-5
May 11, 2019 vs. NYY	25,025	W, 7-2
May 12, 2019 vs. NYY	25,025	L, 1-7

\* HOME OPENER \*\* RAYS GAVE AWAY 20,000 TICKETS

#### **DID YOU KNOW?**

## NON-ROSTER INVITES ON OPENING DAY ROSTER

Rolando Arrojo, RHP

#### 2000

Dave Eiland, RHP Herbert Perry, INF

#### 2001

Ken Hill, RHP

#### 2003

Rocco Baldelli, OF Jim Parque, LHP Steve Parris, RHP

#### 2005

Chris Singleton, OF Hideo Nomo, RHP

#### 2006

Jason Childers, RHP Ruddy Lugo, RHP Luis Ordaz, INF

#### 2007

Gary Glover, RHP Carlos Peña, 1B Al Reyes, RHP

#### 2008

Eric Hinske, INF/OF

#### 2011

Juan Cruz, RHP

#### 2013

Shelley Duncan, 1B/OF Jamey Wright, RHP

#### 2015

Bobby Wilson, C

#### 2016

Dana Eveland, LHP

#### 2017

Peter Bourjos, OF Tommy Hunter, RHP Jesús Sucre, C Rickie Weeks Jr., INF

#### 2018

Rob Refsnyder, INF/OF

#### 2020

Aaron Loup, LHP Kevan Smith, C Ryan Thompson, RHP





# **MISCELLANEOUS RECORDS**

# **RAYS COMPLETE-GAME SHUTOUTS: 41**

PITCHER	GAME	HITS
R. Arrojo	April 30, 1998 at MIN	3
R. Arrojo (2)	May 6, 1998 at KC	3
B. Witt	June 27, 1999 vs. TOR	3
B. Witt (2)	July 26, 1999 vs. ANA	4
S. Trachsel	May 6, 2000 at BOS	3
A. Lopez	Aug 8, 2000 vs. MIN	4
T. Harper	Sep 24, 2000 at TOR	2
A. Lopez (2)	April 13, 2001 at BAL	3
J. Kennedy	May 21, 2002 at SEA	4
J. Kennedy (2)	May 2, 2003 at DET	1
D. Waechter	Sep 3, 2003 vs. SEA	2
J. Sosa	Sep 4, 2003 vs. SEA	4
M. Hendrickson	April 7, 2006 at BAL	3
S. Kazmir	July 3, 2006 vs. BOS	2
E. Jackson	Aug 11, 2007 at TEX	4
A. Sonnanstine	April 19, 2008 vs. CWS	3
J. Shields	April 27, 2008 vs. BOS	2
J. Shields	May 9, 2008 vs. LAA	1
M. Garza	July 29, 2008 at TOR	5
M. Garza	Aug 15, 2008 at TEX	2
J. Niemann	June 3, 2009 vs. KC	2

PITCHER	GAME	HITS
J. Niemann	July 10, 2009 vs. OAK	7
W. Davis	Sep 17, 2009 vs. BAL	4
D. Price	April 25, 2010 vs. TOR	4
J. Niemann (3)	June 8, 2010 vs. TOR	2
M. Garza (3)	July 26, 2010 vs. DET	0
J. Shields	April 24, 2011 at TOR	4
J. Hellickson	May 13, 2011 vs. BAL	4
J. Shields	May 22, 2011 at FLA	3
J. Shields	June 14, 2011 vs. BOS	5
J. Shields	Aug 9, 2011 vs. KC	6
D. Price (2)	April 24, 2012 vs. LAA	5
J. Shields	July 31, 2012 at OAK	3
A. Cobb	Aug 23, 2012 vs. OAK	4
J. Shields (8)	Sep 9, 2012 vs. TEX	2
C. Archer	July 14, 2013 vs. HOU	5
M. Moore	July 22, 2013 at BOS	2
C. Archer	July 27, 2013 at NYY	2
D. Smyly	Aug 22, 2014 at TOR	2
C. Archer (3)	Aug 20, 2015 at HOU	1
M. Andriese	May 14, 2016 vs. OAK	2

# **RAYS LONGEST HITTING STREAKS**

GMS	PLAYER	DATES
19	Jason Bartlett	5/15/09-6/25/09
18	Wilson Ramos	4/14/18-5/12/18
	Q. McCracken	8/18/98-9/10/98
17	Tommy Pham	8/21/18-9/14/18
	Aubrey Huff	8/23/02-9/10/02
16	Austin Meadows	9/1/19-9/18/19
	James Loney	6/19/13-7/5/13
	Evan Longoria	5/6/13-5/22/13
	Johnny Damon	4/8/11-4/28/11
	Ben Zobrist	9/27/09-4/13/10
	Aaron Ledesma	9/15/98-5/14/99

GMS	PLAYER	DATES
15	Sean Rodriguez	5/29/10-6/15/10
	Aubrey Huff	5/22/04-6/8/04
14	Ben Zobrist	4/23/11-5/8/11
	Carlos Peña	7/1/07-7/18/07
	Fred McGriff	4/28/00-5/13/00

## RAYS ALL-TIME WIN-LOSS RECORDS

	HOME		ROAD		TOTAL	
	2020	ALL-TIME	2020	ALL-TIME	2020	ALL-TIME
Season	20-9	941-871	20-11	785-1025	40-20	1726-1896
Day Games	7-4	281-255	4-2	268-333	11-6	549-588
Night Games	13-5	660-616	16-9	517-692	29-14	1177-1308
vs. RHP	16-5	687-624	15-7	552-723	31-12	1239-1347
vs. LHP	4-4	254-247	5-4	233-302	9-8	487-549
One-Run Games	10-2	323-227	4-3	188-293	14-5	511-520
Extra Innings	3-2	93-67	1-1	59-80	4-3	153-149
Shutouts	2-1	107-106	2-0	95-105	4-1	202-211
Doubleheaders	0-0-1	0-0-4	1-0-0	5-14-11	1-0-1	5-14-15
Before All-Star Break	20-9	521-498	20-11	432-579	40-20	955-1077
After All-Star Break		420-373		349-446		776-819

## RAYS ALL-TIME WIN-LOSS RECORDS vs. OPPONENTS

OPPONENT	HOME W-L	ROAD W-L	TOTAL W-L	WIN PCT.
San Diego	9-6	5-1	14-7	.667
Chicago-NL	4-1	4-4	8-5	.615
Houston	18-9	18-15	36-24	.600
Philadelphia	9-6	9-6[1]	18-12	.600
Arizona	7-4	6-5	13-9	.591
Milwaukee	5-4	2-1	7-5	.583
Toronto	123-79 [2]	94-104 [13]	217-183	.543
Florida/Miami	34-26	32-31 [11]	66-57	.537
Colorado	5-1	6-9	11-10	.524
Kansas City	53-36	34-44	87-80	.521
Minnesota	42-36	40-44 [6]	82-80	.506
Baltimore	109-91	94-107	203-198	.506
St. Louis	3-5	5-3	8-8	.500
Detroit	41-37	36-41 [4]	77-78	.497
Montreal/Washington	10-5	6-12 [3]	16-17	.485
New York-NL	5-7	8-7 [5]	13-14	.481
Texas	48-42 [8]	39-56	87-98	.470
San Francisco	4-5	3-3	7-8	.467
Los Angeles-AL	42-49	42-52	84-101	.454
Chicago-AL	39-43	34-45	73-88	.453
Boston	97-106	81-118	178-224	.443
Seattle	38-49	41-52 [7]	79-101	.439
New York-AL	96-103 [9]	71-129 [10]	167-232	.419
Cleveland	38-44	30-52	68-96	.415
Los Angeles-NL	5-5	2-5	7-10	.412
Oakland	44-49	32-60	76-109	.411
Pittsburgh	2-4	4-5	6-9	.400
Atlanta	8-13	5-10[12]	13-23	.361
Cincinnati	3-6	2-4	5-10	.333

- [1] AT PHILADELPHIA (CITIZENS BANK PARK: 5-4; VETERANS STADIUM: 4-2)
- [2] INCLUDES 3-0 AT DISNEY WIDE WORLD OF SPORTS WHERE TAMPA BAY WAS THE HOME TEAM [3] AT WASHINGTON/MONTREAL (NATIONALS PARK: 3-6; RFK STADIUM: 1-2; OLYMPIC STADIUM: 2-4)
- [4] AT DETROIT (COMERICA PARK: 31-38; TIGER STADIUM: 5-3)
- [5] AT NEW YORK-NL (CITI FIELD: 6-3; SHEA STADIUM: 2-4) [6] AT MINNESOTA (TARGET FIELD: 23-13; METRODOME: 17-31)
- [7] AT SEATTLE (T-MOBILE PARK: 37-48; KINGDOME: 4-4)
- [8] INCLUDES 3-0 AT DISNEY WIDE WORLD OF SPORTS WHERE TAMPA BAY WAS THE HOME TEAM
  [9] INCLUDES 1-1 AT TOKYO DOME AND 1-2 AT CITI FIELD WHERE TAMPA BAY WAS THE HOME TEAM
- [10] AT NEW YORK-AL (NEW YANKEE STADIUM: 45-64; YANKEE STADIUM: 26-65)
- [11] AT FLORIDA/MIAMI (MARLINS PARK: 16-6; SUN LIFE STADIUM: 16-25)
  [12] AT ATLANTA (TRUIST PARK: 1-3; TURNER FIELD: 4-7)
  [13] AT TORONTO (INCLUDES 2-1 AT SAHLEN FIELD)



OPPONENTS

Miscellaneous Records

## WALK-OFF WINS: 169

DATE	OPP.	HOW WON, BATTER	FINAL
1998	(7)		
4/13	MIN	HR, Bobby Smith	13-12 (14)
5/12	CLE	HR, Kevin Stocker	6-5 (14)
6/7	MTL	Error, Dave Martinez	4-3 (11)
6/16	TOR	Double, Miguel Cairo	4-3
7/14	BOS	Single, Miguel Cairo	5-4
8/9	CLE	Double, John Flaherty	2-1
8/11	BAL	Single, Bobby Smith	2-1
1999	(2)		
7/20	PHI	SF, Fred McGriff	5-4 (13)
8/20	KC	HBP, John Flaherty	5-4
2000	(11)	•	
4/13	CWS	Single, Greg Vaughn	6-5 (12)
4/22	ANA	PH HR, Bubba Trammell	11-9 (10)
5/4	TEX	HR, Greg Vaughn	8-7 (11)
6/14	ANA	HR, Fred McGriff	3-2
6/15	ANA	Single, Russ Johnson	2-1
8/1	CLE	Single, Gerald Williams	6-5
8/5	BAL	Walk, Miguel Cairo	5-4 (10)
8/9	MIN	Error, José Guillén	5-4 (10)
8/13	CWS	HR, John Flaherty	5-3
9/26	NYY	Single, Fred McGriff	2-1
10/1	BOS	PH FC, Fred McGriff	3-2 (10)
2001			
5/27	ANA	Single, Gerald Williams	4-3 (10)
7/6	FLA	Single, Russ Johnson	5-4 (11)
8/11	MIN	HR, John Flaherty	4-3 (12)
8/22	BAL	Single, Jason Tyner	11-10
2002		g,	
4/3	DET	Single, Randy Winn	2-1 (13)
4/14	TOR	Single, Ben Grieve	5-4 (10)
5/11	BAL	Grand Slam, Randy Winn	6-4
5/30	OAK	Double, Greg Vaughn	4-3 (13)
6/8	SD	Single, Steve Cox	3-2 (10)
6/30	FLA	Single, Brent Abernathy	6-5 (12)
7/13	SEA	Single, Ben Grieve	4-3 (10)
8/15	CLE	HR, Andy Sheets	4-3
9/19	NYY	Single, Andy Sheets	3-2 (10)
2003		3 -, -,	
3/31	BOS	HR, Carl Crawford	6-4
4/5	NYY	Single, Al Martin	6-5
4/8	BAL	Infield single, Travis Lee	8-7
7/1	BOS	Error, Rocco Baldelli scored	4-3 (11)
7/3	BOS	Single, Marlon Anderson	6-5 (10)
7/4	CWS	HR, Carl Crawford	4-3
8/5	TOR	Single, Travis Lee	5-4
8/7	KC	Single, Julio Lugo	3-2
8/11	BAL	PH Double, J. Sandberg	4-3
8/13	BAL	Double, Travis Lee	6-5 (10)
2004		,	- , -,
4/9	BAL	PH Single, Eduardo Perez	4-3 (10)
5/23	CLE	Single, Tino Martinez	5-4 (10)
6/9	SF	Single, José Cruz Jr.	4-3 (10)
6/11	COL	Inside-the-park HR, Rey Sánchez	8-7 (10)
6/13	COL	Single, Julio Lugo	3-2

DATE	OPP.	HOW WON, BATTER	FINAL
8/6	SEA	Obstruction error, Carl Crawford awarded home	2-1 (10)
9/25	TOR	SF, Geoff Blum	6-3
2005	(7)		
4/8	OAK	Single, Nick Green	3-2 (10)
4/22	BOS	PH HR, Eduardo Perez	5-4
5/10	CWS	HR, Jorge Cantú	7-6
7/9	DET	HR, Jonny Gomes	5-4
7/25	BOS	Double, Aubrey Huff	4-3 (10)
8/16	NYY	Walk, Jonny Gomes	4-3 (11)
9/11	TOR	FC, Travis Lee	6-5 (11)
2006		·	
5/19	FLA	HR, Aubrey Huff	5-4 (10)
5/20	FLA	HR, Russell Branyan	4-3
8/6	BOS	HR, Greg Norton	7-6 (10)
8/18	CLE	Single, Carl Crawford	6-5
9/1	SEA	PH Single, Ty Wigginton	2-1
2007		31-,331011	
4/6	TOR	Single, B.J. Upton	6-5
5/2	MIN	PH FC, Dioner Navarro	4-3 (10)
5/5	OAK	Single, Brendan Harris	3-2 (12)
5/15	TEX	Single, Brendan Harris	4-3 (11)
5/17	TEX	HR, Delmon Young	8-6 (10)
5/28	DET	Single, Elijah Dukes	6-5
7/30	TOR		
8/19		HR, Carl Crawford	5-4 (11)
	CLE	Single, Joel Guzmán	4-3 (12)
9/8	TOR	PH HR, B.J. Upton	5-4
9/25	NYY	HR, Dioner Navarro	7-6 (10)
2008		6: 1 1:1 11	5 4 /4 4 \
4/25	BOS	Single, Nathan Haynes	5-4 (11)
5/9	LAA	HR, Evan Longoria	2-0
5/13	NYY	Single, Gabe Gross	2-1 (11)
5/25	BAL	Double, Evan Longoria	5-4
5/30	CWS	HR, Cliff Floyd	2-1
6/1	CWS	HR, Gabe Gross	4-3 (10)
6/21	HOU	PH Double, Gabe Gross	4-3
8/3	DET	Walk, Carlos Peña	6-5 (10)
8/6	CLE	HR, Carlos Peña	10-7
8/30	BAL	Double, Rocco Baldelli	10-9
9/16	BOS	Single, Dioner Navarro	2-1
2009			
5/15	CLE	HR, B.J. Upton	8-7
5/21	OAK	Single, Carl Crawford	6-5
6/27	FLA	SF, Willy Aybar	3-2
7/7	TOR	HR, Pat Burrell	3-1 (11)
7/8	TOR	Single, Ben Zobrist	10-9
8/4	BOS	HR, Evan Longoria	4-2 (13)
	TEX	Single, Carlos Peña	5-4
8/22	(7)		
8/22 <b>2010</b>		5 11 6 16 ( 1	4-3
-	BAL	Double, Carl Crawford	4-3
2010		HR, Willy Aybar	3-2
<b>2010</b> 4/6	BAL		
<b>2010</b> 4/6 5/15	BAL SEA	HR, Willy Aybar	3-2
<b>2010</b> 4/6 5/15 5/17	BAL SEA CLE	HR, Willy Aybar Bunt FC, Jason Bartlett Single, Jason Bartlett	3-2 4-3 (11) 6-5 (10)
<b>2010</b> 4/6 5/15 5/17 7/11	BAL SEA CLE CLE	HR, Willy Aybar Bunt FC, Jason Bartlett	3-2 4-3 (11)



DATE	OPP.	HOW WON, BATTER	FINAL
2011			
4/14	MIN	HR, Johnny Damon	4-3 (10)
4/16	MIN	Single, Johnny Damon	4-3
4/30	LAA	WP, Matt Joyce scored	2-1 (10)
5/3	TOR	HR, B.J. Upton	3-2
6/28	CIN	HR, Evan Longoria	4-3
8/4	TOR	Single, Robinson Chirinos	7-6 (12)
8/8	KC	HR, Casey Kotchman	2-1
8/10	KC	Triple/error, Sam Fuld	8-7
8/21	SEA	HR, Johnny Damon	8-7
8/24	DET	FC, Elliot Johnson	3-2 (10)
9/7	TEX	HR, Desmond Jennings	5-4 (10)
9/10	BOS	Single, Evan Longoria	6-5 (11)
9/28	NYY	HR, Evan Longoria	8-7 (12)
2012	(7)		
4/6	NYY	Single, Carlos Peña	7-6
4/26	LAA	PH HR, Brandon Allen	4-3
4/30	SEA	Single, Elliot Johnson	3-2 (12)
5/23	TOR	Double, B.J. Upton	5-4 (11)
7/20	SEA	Triple, Ben Zobrist	4-3 (14)
9/7	TEX	HR, Ben Zobrist	3-1 (11)
9/20	BOS	HR, B.J. Upton	7-4
2013	(13)		
4/3	BAL	HR, Matt Joyce	8-7
5/9	TOR	Walk, Luke Scott	5-4 (10)
5/11	SD	HR, Evan Longoria	8-7
5/28	MIA	Single, Desmond Jennings	7-6
6/29	DET	Single, Yunel Escobar	4-3 (10)
7/10	MIN	Single, Ben Zobrist	4-3 (13)
8/3	SF	Single, Wil Myers	2-1 (10)
8/14	SEA	Single, Jason Bourgeois	5-4
8/16	TOR	Triple, José Lobaton	5-4
8/18	TOR	HR, José Lobaton	2-1 (10)
9/18	TEX	Single, Desmond Jennings	4-3 (12)
9/20	BAL	Single, David DeJesus	5-4 (18)
9/23	BAL	PH HR, James Loney	5-4
2014	(6)		
5/22	OAK	HR, Sean Rodríguez	5-2 (11)
5/23	BOS	PH Double, Cole Figueroa	1-0
5/24	BOS	FC/Error, Desmond Jennings	6-5 (15)
9/1	BOS	Single, Matt Joyce	4-3 (10)

DATE	OPP.	HOW WON, BATTER	FINAL
9/6	BAL	PB by Nick Hundley	3-2
9/15	NYY	Single, Ben Zobrist	1-0
2015	(3)		
4/23	BOS	Single, René Rivera	2-1
9/20	BAL	Single, Kevin Kiermaier	7-6
10/3	TOR	Single, Tim Beckham	4-3
2016	(3)		
4/30	TOR	Single, Curt Casali	4-3
6/15	SEA	Walk, Logan Morrison	3-2 (13)
8/24	BOS	Error, Kevin Kiermaier	4-3 (11)
2017	(4)		
4/8	TOR	Walk, Brad Miller	3-2 (10)
4/19	DET	FC/Error, Logan Morrison	8-7
6/10	OAK	Single, Evan Longoria	6-5 (10)
8/6	MIL	HR, Steven Souza Jr.	2-1
2018	(9)		
4/20	MIN	Error, Denard Span	8-7 (10)
4/22	MIN	HR, Carlos Gómez	8-6
6/13	TOR	Single, Matt Duffy	1-0
6/24	NYY	HR, Jake Bauers	7-6 (12)
7/9	DET	Single, Daniel Robertson	10-9 (10)
7/22	MIA	PH GS, Daniel Robertson	6-4
8/7	BAL	HR, Willy Adames	4-3
8/23	KC	FC/Error, Kevin Kiermaier	4-3
9/10	CLE	HR, Ji-Man Choi	6-5
2019	(10)		
5/29	TOR	Single, Willy Adames	4-3 (11)
7/6	NYY	HR, Travis d'Arnaud	4-3
8/6	TOR	WP, Kevin Kiermaier scored	7-6 (10)
8/17	DET	PH Single, Mike Brosseau	1-0 (13)
8/18	DET	Single, Ji-Man Choi	5-4
8/21	SEA	WP, Willy Adames scored	7-6
9/2	BAL	Single, Tommy Pham	5-4 (10)
9/20	BOS	Single, Willy Adames	5-4 (11)
9/21	BOS	HR, Nate Lowe	5-4 (11)
9/24	NYY	HR, Ji-Man Choi	2-1 (12)
2020	(4)		
7/26	TOR	Triple, Kevin Kiermaier	6-5 (10)
8/9	NYY	Single, Michael Perez	4-3
8/22	TOR	Single, Kevin Kiermaier	2-1 (10)
9/6	MIA	SF, Brandon Lowe	5-4 (10)

## ${\color{blue} \textbf{OFFENSIVE LEADERS BY POSITION}} \ / \ while \ \textbf{Playing position}$

### **HOME RUNS**

POS	PLAYER	YEAR
С	Wilson Ramos	14 (2018)
	John Flaherty	14 (1999)
1B	Carlos Peña	46 (2007)
2B	Jorge Cantú	19 (2005)
3B	Evan Longoria	36 (2016)
SS	Willy Adames	20 (2019)
LF	Tommy Pham	20 (2019)
CF	B.J. Upton	27 (2012)
RF	Steven Souza Jr.	28 (2017)
DH	José Canseco	32 (1999)

### **RUNS BATTED IN**

POS	PLAYER	YEAR
С	John Flaherty	71 (1999)
1B	Carlos Peña	121 (2007)
2B	Ben Zobrist	71 (2011)
3B	Evan Longoria	113 (2009)
SS	Julio Lugo	69 (2004)
LF	Carl Crawford	88 (2010)
CF	Gerald Williams	83 (2000)
RF	José Cruz Jr.	78 (2004)
	Aubrey Huff	78 (2003)
DH	José Canseco	91 (1999)



2012

## **AWARD WINNERS**

## **LEAGUE AWARDS**

LEAGUE AWAK	
BBWAA AL Cy Young Award	
David Price	2012
Blake Snell	2018
BBWAA AL	
Manager of the Year (3)	
Joe Maddon	2008
Joe Maddon	2011
Kevin Cash	2020
BBWAA AL	
Rookie of the Year (3)	
Evan Longoria	2008
Jeremy Hellickson	2011
Wil Myers	2013
Rawlings AL	
Gold Glove Award (9)	
Carlos Peña, 1B	2008
Evan Longoria, 3B	2009
Carl Crawford, OF	2010
Evan Longoria, 3B	
Jeremy Hellickson, RHP ****	2012
Kevin Kiermaier, CF	2015
Kevin Kiermaier, CF	2016
Evan Longoria, 3B	2017
Kevin Kiermaier, CF	2019
All-Star Selections (41)	
Rolando Arrojo, RHP	1998
Roberto Hernández, RHP	1999
José Canseco, DH ***	
Fred McGriff, 1B	2000
Greg Vaughn, OF	2001
Randy Winn, OF	2002
Lance Carter, RHP	2003
Carl Crawford, OF	2004
Danys Báez, RHP	2005
Scott Kazmir, LHP	2006
Carl Crawford, OF	2007
Scott Kazmir, LHP	2008
Evan Longoria, 3B	
Dioner Navarro, C	
Jason Bartlett, SS	2009
Carl Crawford, OF	
Evan Longoria, 3B ***	
Carlos Peña, 1B	
Ben Zobrist, INF/OF	
Carl Crawford, OF *	2010
Evan Longoria, 3B *	
David Price, LHP **	
Rafael Soriano, RHP	
Matt Joyce, OF	2011
David Price, LHP	
James Shields, RHP	
David Price, LHP	2012

Fernando Rodney, RHP	
Matt Moore, LHP	2013
Ben Zobrist, INF/OF	
David Price, LHP	2014
Chris Archer, RHP	2015
Brad Boxberger, RHP	
Alex Colomé, RHP	2016
Corey Dickerson, DH *	2017
Chris Archer, RHP	
Wilson Ramos, C ***	2018
Blake Snell, LHP	
Brandon Lowe, INF	2019
Austin Meadows, OF	
Charlie Morton, RHP	
All-Star Coaches	
Larry Rothschild	2000
Joe Maddon & Staff	2009
Kevin Cash	2017
Kevin Cash	2018
Silver Slugger Award (3)	2007
Carlos Peña, 1B	2007
Evan Longoria, 3B	2010
Carl Crawford, OF	2010
Major League Baseball	
Executive of the Year	2010
Executive of the Year Erik Neander	2019
Executive of the Year Erik Neander Major League Baseball	2019
Executive of the Year Erik Neander Major League Baseball Delivery Man of the Year	
Executive of the Year Erik Neander  Major League Baseball Delivery Man of the Year Fernando Rodney	2012
Executive of the Year Erik Neander  Major League Baseball Delivery Man of the Year Fernando Rodney  Sporting News AL Comeba	2012
Executive of the Year Erik Neander  Major League Baseball Delivery Man of the Year Fernando Rodney  Sporting News AL Comeba Player of the Year (2)	2012 nck
Executive of the Year Erik Neander  Major League Baseball Delivery Man of the Year Fernando Rodney  Sporting News AL Comeba Player of the Year (2) Carlos Peña	2012 ack 2007
Executive of the Year Erik Neander  Major League Baseball Delivery Man of the Year Fernando Rodney  Sporting News AL Comeba Player of the Year (2) Carlos Peña Fernando Rodney	2012 nck
Executive of the Year Erik Neander  Major League Baseball Delivery Man of the Year Fernando Rodney  Sporting News AL Comeba Player of the Year (2) Carlos Peña Fernando Rodney  Sporting News	2012 ack 2007
Executive of the Year Erik Neander  Major League Baseball Delivery Man of the Year Fernando Rodney  Sporting News AL Comeba Player of the Year (2) Carlos Peña Fernando Rodney  Sporting News AL All-Star Team (7)	2012 ock 2007 2012
Executive of the Year Erik Neander  Major League Baseball Delivery Man of the Year Fernando Rodney  Sporting News AL Comeba Player of the Year (2) Carlos Peña Fernando Rodney  Sporting News AL All-Star Team (7) Carlos Peña, 1B	2012 ack 2007 2012
Executive of the Year Erik Neander  Major League Baseball Delivery Man of the Year Fernando Rodney Sporting News AL Comeba Player of the Year (2) Carlos Peña Fernando Rodney Sporting News AL All-Star Team (7) Carlos Peña, 1B Evan Longoria, 3B	2012 ack 2007 2012 2007 2009
Executive of the Year Erik Neander  Major League Baseball Delivery Man of the Year Fernando Rodney Sporting News AL Comeba Player of the Year (2) Carlos Peña Fernando Rodney Sporting News AL All-Star Team (7) Carlos Peña, 1B Evan Longoria, 3B Carl Crawford, OF	2012 ack 2007 2012
Executive of the Year Erik Neander  Major League Baseball Delivery Man of the Year Fernando Rodney  Sporting News AL Comeba Player of the Year (2) Carlos Peña Fernando Rodney  Sporting News AL All-Star Team (7) Carlos Peña, 1B Evan Longoria, 3B Carl Crawford, OF Evan Longoria, 3B	2012 ack 2007 2012 2007 2009
Executive of the Year Erik Neander  Major League Baseball Delivery Man of the Year Fernando Rodney  Sporting News AL Comeba Player of the Year (2) Carlos Peña Fernando Rodney  Sporting News AL All-Star Team (7) Carlos Peña, 1B Evan Longoria, 3B Carl Crawford, OF Evan Longoria, 3B Rafael Soriano, RHP	2012 ack 2007 2012 2007 2009 2010
Executive of the Year Erik Neander  Major League Baseball Delivery Man of the Year Fernando Rodney  Sporting News AL Comeba Player of the Year (2) Carlos Peña Fernando Rodney  Sporting News AL All-Star Team (7) Carlos Peña, 1B Evan Longoria, 3B Carl Crawford, OF Evan Longoria, 3B Rafael Soriano, RHP David Price, LHP *	2012 ack 2007 2012 2007 2009
Executive of the Year Erik Neander  Major League Baseball Delivery Man of the Year Fernando Rodney  Sporting News AL Comeba Player of the Year (2) Carlos Peña Fernando Rodney  Sporting News AL All-Star Team (7) Carlos Peña, 1B Evan Longoria, 3B Carl Crawford, OF Evan Longoria, 3B Rafael Soriano, RHP David Price, LHP * Fernando Rodney, RHP	2012 ack 2007 2012 2007 2009 2010
Executive of the Year Erik Neander  Major League Baseball Delivery Man of the Year Fernando Rodney  Sporting News AL Comeba Player of the Year (2) Carlos Peña Fernando Rodney  Sporting News AL All-Star Team (7) Carlos Peña, 1B Evan Longoria, 3B Carl Crawford, OF Evan Longoria, 3B Rafael Soriano, RHP David Price, LHP * Fernando Rodney, RHP  Sporting News	2012 ack 2007 2012 2007 2009 2010
Executive of the Year Erik Neander  Major League Baseball Delivery Man of the Year Fernando Rodney  Sporting News AL Comeba Player of the Year (2) Carlos Peña Fernando Rodney  Sporting News AL All-Star Team (7) Carlos Peña, 1B Evan Longoria, 3B Carl Crawford, OF Evan Longoria, 3B Rafael Soriano, RHP David Price, LHP * Fernando Rodney, RHP  Sporting News Executive of the Year (2)	2012 2007 2012 2007 2009 2010
Executive of the Year Erik Neander  Major League Baseball Delivery Man of the Year Fernando Rodney Sporting News AL Comeba Player of the Year (2) Carlos Peña Fernando Rodney  Sporting News AL All-Star Team (7) Carlos Peña, 1B Evan Longoria, 3B Carl Crawford, OF Evan Longoria, 3B Rafael Soriano, RHP David Price, LHP * Fernando Rodney, RHP Sporting News Executive of the Year (2) Andrew Friedman	2012 2007 2012 2007 2009 2010 2012
Executive of the Year Erik Neander  Major League Baseball Delivery Man of the Year Fernando Rodney  Sporting News AL Comeba Player of the Year (2) Carlos Peña Fernando Rodney  Sporting News AL All-Star Team (7) Carlos Peña, 1B Evan Longoria, 3B Carl Crawford, OF Evan Longoria, 3B Rafael Soriano, RHP David Price, LHP * Fernando Rodney, RHP  Sporting News Executive of the Year (2)	2012 2007 2012 2007 2009 2010

## Sporting News AL Pitcher of the Year

David Price \*

Sporting News AL Manager of the Year (4)		
Joe Maddon	2008	
Joe Maddon	2011	
Kevin Cash	2019	
Kevin Cash	2020	

## Sporting News AL Rookie of the Year (2

AL Rookie of the Year (2)	
Evan Longoria	2008
Wil Myers	2013

## Sporting News Minor League Pitcher of the Year

Jeremy Hellickson, RHP	2010
Topps Major League	

All-Rookie Team (12)	
Miguel Cairo, 2B	1998
Bobby Smith, 3B	
Rocco Baldelli, CF	2003
Jonny Gomes, DH	2005
Delmon Young, OF	2007
Evan Longoria, 3B	2008
Jeremy Hellickson, RHP	2011
Desmond Jennings, OF	
Wil Myers, OF	2013
Willy Adames, SS	2018
Ryan Yarbrough, LHP	
Nick Anderson, RHP	2019

## Topps Minor League Player of the Year (2)

Delmon Young	2005
Matt Moore	2011

## USA Today AL Manager

of the Year (2)	
Joe Maddon	2008
Joe Maddon	2011

## USA Today AL Rookie of the Year (2)

Evan Longoria	2008
Wil Myers	2013

### USA Today Minor League Player of the Year (4)

rayer or the rear (+)	
Josh Hamilton	2000
David Price	2008
Jeremy Hellickson	2010
Blake Snell	2015

\* ELECTED STARTER

\*\* NAMED STARTER BY MANAGER

\*\*\* ELECTED STARTER BUT DID NOT PLAY

\*\*\*\* TIED FOR AWARD



2010

AL Reliever of the Year Rafael Soriano

Wilson Defensive Playe of the Year (4)	r
Evan Longoria, 3B	2012
José Molina, C	2013
Kevin Kiermaier, CF	2016
Kevin Kiermaier, CF	2018
Outstanding AL Pitcher, Players' Choice Awards	
David Price, LHP	2010
David Price, LHP	2012
Blake Snell, LHP	2018
Outstanding AL Rookie Players' Choice Awards	
Evan Longoria, 3B	2008
Wil Myers, OF	2013
Baseball America Rookie of the Year	
Jeremy Hellickson	2011
Baseball America All-Rookie Team (10)	
Delmon Young, OF	2007
Evan Longoria, 3B	2008
Jeff Niemann, RHP	2009
Wade Davis, RHP	2010
	2010

Donnon roung, or	_00,
Evan Longoria, 3B	2008
Jeff Niemann, RHP	2009
Wade Davis, RHP	2010
Jeremy Hellickson, RHP	2011
Desmond Jennings, CF	
Wil Myers, OF	2013
Kevin Kiermaier, OF	2014
Joey Wendle, 2B	2018
Nick Anderson, RHP	2019

Baseball America Minor League
Player of the Year (4)

Rocco Baldelli	2002	
Delmon Young	2005	
Jeremy Hellickson	2010	
Blake Snell	2015	

### AL Player of the Month (3)

Evan Longoria	April 2009
B.J. Upton	June 2009
Austin Meadows	Sep 2019

### AL Pitcher of the Month (7)

Scott Kazmir	May 2008
David Price	Sep 2010
Jeremy Hellickson	May 2011
Chris Archer	July 2013
Blake Snell	Aug 2018
Blake Snell	Sep 2018
Tyler Glasnow	April 2019

### AL Rookie of the Month (9)

Rocco Baldelli	April 2003
Rocco Baldelli	May 2003
Damon Hollins	May 2005
Evan Longoria	June 2008
Wade Davis	July 2010
Jeremy Hellickson	May 2011
Chris Archer	July 2013

-			
	Wil Myers	Sep	2013
	Brandon Lowe	April	
	Roberto Clemen	-	
	Award Nominee		
	Greg Vaughn		2001
	Greg Vaughn		2002
	Lance Carter		2003
	Toby Hall		2004
	Toby Hall		2005
	Rocco Baldelli		2006
	Carl Crawford		2007
	Carlos Peña		2008
	James Shields		2009
	James Shields		2010
	James Shields		2011
	David Price		2012
	David Price		2013
	Evan Longoria		2014
	Chris Archer		2015
	Chris Archer		2016
	Evan Longoria		2017
	Mallex Smith		2018
	Kevin Kiermaier		2019
	Charlie Morton		2020
	AL Player of the	Week (43)	
	Q. McCracken	3/31/98-4	/5/98
	J. Canseco	4/19/99-4/2	
	F. McGriff	5/3/99-5	
	W. Boggs	8/2/99-8	
	A. Lopez	8/7/00-8/	
	G. Vaughn	6/4/01-6/	
	J. Cruz Jr.	5/17/04-5/2	
	A. Huff	7/25/05-7/3	
	S. Kazmir	5/15/06-5/2	
	C. Crawford	5/22/06-5/2	
	G. Norton	9/25/06-10	
	B. Upton	7/16/07-7/2	
	C. Crawford	7/30/07-8	
	S. Kazmir	9/10/07-9/	
	C. Peña	9/25/07-10	
	J. Shields	4/21/08-4/2	
	E. Longoria	6/23/08-6/2	
	C. Peña	9/15/08-9/2	
	E. Longoria	4/5/09-4/	
	E. Longoria	4/27/09-5	
	B. Upton	6/15/09-6/2	
	E. Longoria	8/31/09-9	
	C. Crawford	6/14/10-6/2	
	S. Clamiola	7/0//400	14 14 0

ers	Sep 2013	A. Cobb	9/16/13-9/	22/13
on Lowe	April 2019	J. Loney	9/23/13-9/	29/13
to Clemer	nte	D. Jennings	4/28/14-5	5/4/14
Nomine		C. Archer	6/1/15-6	5/7/15
aughn	2001	L. Forsythe	8/31/15-9	/6/15
aughn	2002	E. Longoria	5/30/16-6	5/5/16
Carter	2003	S. Souza Jr.	4/17/17-4/	23/17
all	2004	A. Meadows	4/8/19-4/	14/19
all	2005	N. Lowe	7/8/19-7/	14/19
Baldelli	2006	A. Meadows	9/2/19-9	/8/19
awford	2007	B. Lowe	8/10/20-8/	16/20
Peña	2008	Futures Game S	elections (4:	2)
Shields	2009	Álex Sánchez, O		1999
Shields	2010	Matt White, RHP		
Shields	2011	Josh Hamilton, (		2000
Price	2012	Toby Hall, C (U.S		2001
Price	2013	Carl Crawford, C	-	2002
ongoria	2014	Pete Laforest, C		2003
rcher	2015	Antonio Pérez, II		2000
rcher	2016	B.J. Upton, SS (U		2004
ongoria	2017	Delmon Young,		2004
Smith	2018	B.J. Upton, SS (U		2005
Ciermaier	2019	Delmon Young,		
Morton	2020	Juan Salas, RHP		2006
vor of the	Week (43)	Evan Longoria, 3		2007
Cracken	3/31/98-4/5/98	Jeff Niemann, Ri		
eco	4/19/99-4/25/99	Eduardo Morlan,		2008
riff	5/3/99-5/9/99	Desmond Jennin		2009
	8/2/99-8/8/99	Kyeong Kang, O	•	
igs ez	8/7/00-8/13/00	Jeremy Hellickso		2010
ghn	6/4/01-6/10/01	Desmond Jennin		
Jr.	5/17/04-5/23/04	Álex Torres, LHP	-	
51.	7/25/05-7/31/05	Tim Beckham, S		2011
nir	5/15/06-5/21/06	Hak Ju-Lee, SS (		
vford	5/22/06-5/28/06	Matt Moore, LHF		
ton	9/25/06-10/1/06	Felipe Rivero, LF		2012
on	7/16/07-7/22/07	Enny Romero, Ll		
vford	7/30/07-8/5/07	Taylor Guerrieri,		2013
nir	9/10/07-9/16/07	C.J. Riefenhause		
····	9/25/07-10/1/07	Enny Romero, Ll		
lds	4/21/08-4/27/08	Justin O'Conner		2014
goria	6/23/08-6/29/08	Enny Romero, Ll		
3011 <b>u</b> 3	9/15/08-9/21/08	Richie Shaffer, IN		2015
goria	4/5/09-4/12/09	Blake Snell, LHP		
goria	4/27/09-5/3/09	Willy Adames, S		2016
on	6/15/09-6/21/09	Chih-Wei Hu, RH		
goria	8/31/09-9/6/09	Ryne Stanek, RH		
vford	6/14/10-6/20/10	Lucius Fox, SS (V		2017
za	7/26/10-8/1/10	Brent Honeywel		
	.,20,10-0/1/10		. ,,,,,	



M. Garza

J. Damon

J. Shields

B. Zobrist

J. Shields

J. Shields

B. Upton

E. Longoria

E. Longoria

8/16/10-8/22/10

4/11/11-4/17/11

4/18/11-4/24/11

4/25/11-5/1/11

9/3/12-9/9/12

9/3/12-9/9/12

5/6/13-5/12/13

6/13/11-6/19/11

Nate Lowe, 1B (U.S.)

Jesús Sánchez, OF (World)

Ronaldo Hernández, C (AL)

Brendan McKay, LHP (AL)

Wander Franco, SS (AL)

2018

2019

### **TEAM AWARDS**

Don Zimmer Award	, BBWAA Tampa	Bay Chapter
------------------	---------------	-------------

Don Zimmer Award, BBV	VAA Tampa	Bay Chapter			
Quinton McCracken	1998	Carl Crawford	2006	Ben Zobrist	2014
Roberto Hernández	1999	Carlos Peña	2007	Logan Forsythe	2015
Gerald Williams	2000	Jason Bartlett	2008	Evan Longoria	2016
Tanyon Sturtze	2001	Ben Zobrist	2009	Steven Souza Jr.	2017
Randy Winn	2002	Carl Crawford	2010	Blake Snell	2018
Aubrey Huff	2003	James Shields	2011	Austin Meadows	2019
Carl Crawford	2004	Fernando Rodney	2012	Charlie Morton	
Jorge Cantú	2005	Evan Longoria	2013	Brandon Lowe	2020
Outstanding Rookie, BB	WAA Tampa	Bay Chapter			
Rolando Arrojo	1998	James Shields	2006	Jake Odorizzi	2014
Ryan Rupe	1999	Delmon Young	2007	Nate Karns	2015
Steve Cox	2000	Evan Longoria	2008	Blake Snell	2016
Joe Kennedy	2001	Jeff Niemann	2009	Jake Faria	2017
Carl Crawford	2002	Wade Davis	2010	Joey Wendle	2018
Rocco Baldelli	2003	Jeremy Hellickson	2011	Brandon Lowe	2019
Jorge Cantú	2004	Matt Moore	2012	Pete Fairbanks	2020
Jonny Gomes	2005	Wil Myers	2013		
Paul C. Smith Champion	Award, BBV	/AA Tampa Bay Chapter			
John Flaherty	1998	Carl Crawford	2006	Evan Longoria	2014
John Flaherty	1999	Carlos Peña	2007	Chris Archer	2015
Greg Vaughn	2000	Cliff Floyd	2008	Evan Longoria	2016
Russ Johnson	2001	Carlos Peña	2009	Alex Cobb	2017
John Flaherty	2002	Carl Crawford	2010	Mallex Smith	2018
Al Martin	2003	Johnny Damon	2011	Kevin Kiermaier	2019
Tino Martinez	2004	James Shields	2012	Kevin Kiermaier	2020
Toby Hall	2005	Ben Zobrist	2013		
Al Lopez Award					
Dan Wheeler	2000	Shawn Riggans	2007	Brandon Guyer	2014
Brent Abernathy	2001	Elliot Johnson	2008	Matt Andriese	2015
Steve Kent	2002	Jeff Niemann	2009	Taylor Motter	2016
Rocco Baldelli	2003	Reid Brignac	2010	Jake Bauers	2017
Chad Gaudin	2004	Elliot Johnson	2011	Joey Wendle	2018
Scott Kazmir	2005	Stephen Vogt	2012	Brandon Lowe	2019
Elijah Dukes	2006	Leslie Anderson	2013	Randy Arozarena	2020

#### **DID YOU KNOW?**

### **ABOUT PAUL C. SMITH & AL LOPEZ**



Paul C. Smith, a longtime local sports journalist, passed away in 2005 at age 46. He wrote for the St. Petersburg Times and the Rays official website, and was executive sports editor of the Tampa Tribune from 1990-2000.



Al Lopez, one of two Tampa natives in the Hall of Fame, passed away in 2005 at age 97. After a 19-year career as a major league catcher, he found great success as manager of the Indians and White Sox.

| T<sub>B</sub> |



## STREAKS & OPPONENTS

Longest Winning Streak vs. Opponent	
12	BAL, 4/30/08-9/24/08
11	MIN, 4/21/12-9/14/13
10	KC, 8/30/17-4/23/19
9	SEA, 7/31/11-7/20/12
	SD, 6/24/10-8/13/19
8	MIA, 5/22/11-6/15/12
	KC, 6/2/09-8/1/09

<b>Longest Losing</b>	Streak vs.	Opponent

14	MIN, 7/21/04-9/5/06
11	MIN, 4/25/02-5/8/03
	BOS, 4/6/01-6/26/01
	NYY, 9/17/98-9/24/99

### Longest Winning Streak vs. Opponent at Home

9	NYY, 7/21/11-7/3/12
	MIN, 8/8/00-4/24/02
8	TOR, 5/22/12-9/23/12
	SEA, 8/19/11-7/20/12

### Longest Losing Streak vs. Opponent at Home

11	BOS, 10/3/01-9/12/02
8	TEX, 5/24/99-5/3/00

### Longest Winning Streak at Opponent's Park

8	Fenway Park, 6/9/19-Current
7	Angel Stadium, 6/2/15-7/15/17
	Minute Maid Park, 5/22/10-7/2/13
	Sun Life Stadium, 6/9/07-5/23/09
6	Target Field, 7/6/11-9/14/13
	Angel Stadium, 7/28/12-8/19/12
	Camden Yards, 4/30/08-9/24/08
	T-Mobile Park, 8/27/03-6/3/05

### Longest Losing Streak at Opponent's Park

18	Progressive Field, 9/29/05-7/23/10
11	Yankee Stadium, 4/14/04-4/18/05
	Oakland Coliseum, 7/9/03-6/1/05
10	Metrodome, 7/21/04-4/12/07
9	T-Mobile Park, 5/9/16-6/3/18
	Fenway Park, 9/11/07-9/8/08
	Camden Yards, 8/25/06-7/26/07
	Yankee Stadium, 6/3/98-9/24/99

### Best Homestand (2 series)

7-0	8/20/18-8/26/18 vs. KC, BOS
6-1	7/5/10-7/11/10 vs. BOS, CLE
	6/30/08-7/7/08 vs. BOS, KC
	5/9/08-5/15/08 vs. LAA, NYY
5-1	(14x), last 9/20/19-9/25/19 vs. BOS, NYY

#### Best Homestand (3 or more series)

9-1	8/30/19-9/8/19 vs. CLE, BAL, TOR
	7/5/13-7/14/13 vs. CWS, MIN, HOU
8-1	6/22/18-7/1/18 vs. NYY, WAS, HOU
8-2	5/23/08-6/1/08 vs. BAL, TEX, CWS
	7/22/05-7/31/05 vs. BAL, BOS, KC
7-2	9/7/18-9/16/18 vs. BAL, CLE, OAK
	9/2/11-9/11/11 vs. BAL, TEX, BOS
	4/18/08-4/27/08 vs. CWS, TOR, BOS
8-3	7/26/10-8/5/10 vs. DET, NYY, MIN
	9/27/01-10/7/01 vs. TOR, BOS, NYY

### Best Road Trip (2 series)

5-0	7/18/14-7/23/14 at MIN, STL
5-1	8/28/20-9/2/20 at MIA, NYY
	8/9/19-8/14/19 at SEA, SD
	7/26/19-8/1/19 at TOR, BOS
	9/25/12-9/30/12 at BOS, CWS
	6/20/11-6/26/11 at MIL, HOU
	5/6/11-5/12/11 at BAL, CLE
	4/22/11-4/28/11, G2 at TOR, MIN
	6/24/08-6/29/08 at FLA, PIT
4-1	6/17/15-6/21/15 at WAS, CLE
	5/19/10-5/23/10 at NYY HOU

#### Best Road Trip (3 or more series)

9-1	8/10/20-8/20/20 at BOS, TOR, NYY
	4/12/10-4/22/10 at BAL, BOS, CWS
8-1	6/15/04-6/24/04 at SD, ARI, TOR
9-2	6/27/14-7/6/14 at BAL, NYY, DET
8-2	7/19/13-7/29/13 at TOR, BOS, NYY
	8/10/12-8/19/12 at MIN, SEA, LAA
7-2	4/5/19-4/14/19 at SF, CWS, TOR
6-2	9/24/13-9/30/13 at NYY, TOR, TEX
5-2	8/27/07-9/2/07 at CWS, BAL, NYY
7-3	5/29/15-6/7/15 at BAL, LAA, SEA
	8/7/08-8/17/08 at SEA, OAK, TEX

### Winless Homestands (2 or more series)

0-5	4/1/11-4/6/11, BAL, LAA
	9/15/00-9/20/00, OAK, SEA
	4/24/98-4/28/98 OAK ANA

#### Winless Road Trips (2 or more series)

0-8	5/26/14-6/3/14, TOR, BOS, MIA
0-7	6/20/16-6/26/16 at CLE, BAL
	7/14/06-7/20/06, LAA, MIN
0-6	7/8/08-7/13/08, NYY, CLE
	9/12/07-9/17/07, NYY, TOR
	8/7/07-8/13/07, SEA, OAK
	7/1/05-7/6/05, MIN, CWS
	4/26/05-5/1/05, TOR, BAL
	7/2/02-7/7/02, TEX, ANA
	4/26/02-5/2/02, BOS, MIN
0-5	7/29/20-8/20/20 at ATL, BAL
	8/6/13-8/11/13, ARI, LAD



## ALL-TIME ROSTER & COACHES

A	POS.	YEARS	BIRTHPLACE
Abbott, Paul	RHP	2004-05	Van Nuys, CA
Abernathy, Brent	2B	2001-03	Atlanta, GA
Abreu, Winston	RHP	2009	Cotui, DR
Adames, Willy	SS	2018-20	Santiago, DR
Aguilar, Jesús	1B	2019	Maracay, VEN
Aldred, Scott	LHP	1998-99	Flint, MI
Allen, Brandon	OF	2012	Conroe, TX
Alvarado, José	LHP	2017-20	Maracaibo, VEN
Álvarez, Wilson	LHP	1998-2002	Maracaibo, VEN
Anderson, Marlon	2B	2003	Montgomery, AL
Anderson, Nick	RHP	2019-20	Crosby, MN
Andriese, Matt	RHP	2015-18	Redlands, CA
Archer, Chris	RHP	2012-18	Clayton, NC
Arcia, Oswaldo	OF	2016	Anaco, DR
Arencibia, J.P.	С	2015	Miami, FL
Arozarena, Randy	OF	2020	Havana, Cuba
Arrojo, Rolando	RHP	1998-99	Havana, Cuba
Arroyo, Christian	INF	2018-19	Tampa, FL
Aybar, Willy	INF	2008-10	Bani, DR
В	POS.	YEARS	BIRTHPLACE
Backe, Brandon	RHP	2002-03	Galveston, TX
Badenhop, Burke	RHP	2012	Atlanta, GA
Báez, Danys	RHP	2004-05	Pinar Del Rio, Cuba
		2003-08.	
Baldelli, Rocco	OF	2010	Woonsocket, RI
Balfour, Grant	RHP	2007-10, 2014-15	Sydney, AUS
Banda, Anthony	LHP	2018-20	Corpus Christi, TX
Bartlett, Jason	SS	2008-10	Fort Myers, FL
Bauers, Jake	INF	2018	Newport Beach, CA
Bautista, José	INF	2004	Santo Domingo, DR
Beckham, Tim	INF	2013, 2015-17	Griffin, GA
Bedard, Erik	LHP	2014	Navan, CAN
Beeks, Jalen	LHP	2018-20	Fayetteville, AR
Beimel, Joe	LHP	2005	St. Mary's, PA
Belisario, Ronald	RHP	2015	Maracay, VEN
Beliveau, Jeff	LHP	2014-15	Providence, RI
Bell, Heath	RHP	2014	Oceanside, CA
Bell, Rob	RHP	2003-05	Newburgh, NY
Bellatti, Andrew	RHP	2015	San Diego, CA
Belnome, Vince	INF	2014	Coatesville, PA
Bemboom, Anthony	С	2019	St. Cloud, MN
Bennett, Jeff	RHP	2009	Donelson, TN
Benoit, Joaquin	RHP	2010	Santiago, DR
Bierbrodt, Nick	LHP	2001, 2003	Tarzana, CA
Birkins, Kurt	LHP	2008	West Hills, CA
Blalock, Hank	INF	2010	San Diego, CA
Blum, Geoff	INF	2004	Redwood City, CA
Boggs, Wade	3B	1998-99	Omaha, NE
Borowski, Joe	RHP	2005	Bayonne, NJ
Bourgeois, Jason	OF	2013	Houston, TX
Bourjos, Peter	OF	2017	Park Ridge, IL

Boxberger, Brad	RHP	2014-17	Fullerton, CA
Bradford, Chad	RHP	2008-09	Jackson, MS
Branyan, Russell	OF	2006	Warner Robins, GA
Brazelton, Dewon	RHP	2001-05	Tullahoma, TN
Brett, Ryan	INF	2015	Seattle, WA
Brewer, Jace	INF	2000	Washington, OK
Brignac, Reid	INF	2008-12	St. Amant, LA
Brosseau, Mike	INF	2019-20	Munster, IN
Buente, Jay	RHP	2011	Evansville, IN
Burrell, Pat	DH	2009-10	Eureka Springs, AR
Burroughs, Sean	3B	2006	Atlanta, GA
Butler, Joey	OF	2015	Pascagoula, MS
Butler, Rich	OF	1998-99	Toronto, CAN
C	POS.	YEARS	BIRTHPLACE
<u> </u>		2015	
Cabrera, Asdrúbal	INF	20.0	Puerto la Cruz, VEN
Cairo, Miguel	2B	1998-99	Anaco, VEN
Callaway, Mickey	RHP	1999, 2001	Memphis, TN
Camp, Shawn	RHP	2006-07	Fairfax, VA
Cannizaro, Andy	INF	2008	New Orleans, LA
Canseco, José	DH	1999-2000	Havana, Cuba
Cantú, Jorge	INF	2004-07	McAllen, TX
Canzler, Russ	INF	2011	Berwick, PA
Carlson, Dan	RHP	1998	Portland, OR
Carter, Lance	RHP	2002-05	Bradenton, FL
Casali, Curt	С	2014-17	Walnut Creek, CA
Casanova, Raúl	С	2007	Humacao, PR
Cash, Kevin	С	2005	Tampa, FL
Castilla, Vinny	3B	2000-01	Oaxaca, MEX
Castillo, Diego	RHP	2018-20	Cabrera, DR
Cedeño, Xavier	LHP	2015-17	Guayanilla, PR
Charlton, Norm	LHP	1999	Fort Polk, LA
Childers, Jason	RHP	2006	Statesboro, GA
Chirinos, Robinson	С	2011	Falcon, VEN
Chirinos, Yonny	RHP	2018-20	Bachaguero, VEN
Choate, Randy	LHP	2009-10	San Antonio, TX
Choi, Ji-Man	1B	2018-20	Incheon, SKO
Cishek, Steve	RHP	2017	Falmouth, MA
Ciuffo, Nick	С	2018-19	Mount Pleasant, SC
Clyburn, Danny	OF	1999	Lancaster, SC
Cobb, Alex	RHP	2011-17	Boston, MA
Colomé, Alex	RHP	2013-18	Santo Domingo, DF
Colomé, Jesús	RHP	2001-06	San Pedro de Macorís, DR
Conger, Hank	С	2016	Federal Way, WA
Conrad, Brooks	INF	2012	San Diego, CA
Conti, Jason	0F	2002	Pittsburgh, PA
Corcoran, Tim	RHP	2005-07	Baton Rouge, LA
	RHP	2009-10	Lafayette, LA
Cormier Lance		2007-10	Larayotto, LA
Cormier, Lance		2005	Stockton CA
Cortez, Fernando	INF	2005	Stockton, CA
Cortez, Fernando Cox, Steve	INF 1B	1999-2002	Delano, CA
Cortez, Fernando	INF		· · · · · · · · · · · · · · · · · · ·



Cron, C.J.	1B	2018	Fullerton, CA
Cruz, Juan	RHP	2011	Bonao, DR
Cruz Jr., José	OF	2004	Arroyo, PR
Cummings, Midre	OF	2004	St. Croix, USVI
Curtiss, John	RHP	2020	Keller, TX
D	POS.	YEARS	BIRTHPLACE
d'Arnaud, Travis	С	2019	Long Beach, CA
Damon, Johnny	DH	2011	Fort Riley, KS
Davis, Johnny	OF	2019	Compton, CA
Davis, Wade	RHP	2009-12	Lake Wales, FL
De La Rosa, Dane	RHP	2011-12	Torrence, CA
De León, José	RHP	2017, 2019	Isabela, PR
De Los Santos, Luis	RHP	2002	Santo Domingo, DR
Decker, Jaff	OF	2016	Phoenix, AZ
DeJesus, David	OF	2013-15	Brooklyn, NY
Delaney, Rob	RHP	2011	Westwood, NJ
Díaz, Jumbo	RHP	2017	La Romana, DR
Diaz, Matt	OF	2003-04	Winter Haven, FL
Díaz, Yandy	INF	2019-20	Sagua la Grande, Cuba
Dickerson, Corey	OF	2016-17	McComb, MS
DiFelice, Mike	С	1998-2001, 2008	Philadelphia, PA
Dillon, Joe	INF	2009	Modesto, CA
Dohmann, Scott	RHP	2007-08	New Orleans, LA
Dominguez, José	RHP	2015	San Pedro de Macorís, DR
Drake, Oliver	RHP	2019-20	Worcester, MA
Duda, Lucas	1B	2017	Riverside, CA
Duffy, Matt	INF	2016, 2018-19	Long Beach, CA
Dukes, Elijah	OF	2007	Homestead, FL
Duncan, Shelley	INF	2013	Tucson, AZ
Dunn, Scott	RHP	2006	San Antonio, TX
Duvall, Mike	LHP	1998-2000	Warrenton, VA
Dykstra, Allan	INF	2015	San Diego, CA
E	POS.	YEARS	BIRTHPLACE
Easley, Damion	INF	2003	New York, NY
Eiland, Dave	RHP	1998-2000	Dade City, FL
Ekstrom, Mike	RHP	2010-11	Portland, OR
Elmore, Jake	INF	2015	Dothan, AL
Enders, Trevor	LHP	2000	Milwaukee, WI
Eovaldi, Nathan	RHP	2018	Houston, TX
Escalona, Félix	INF	2002-03	Puerto Cabello, VEN
Escobar, Yunel	SS	2013-14	Havana, Cuba
Espinosa, Danny	INF	2017	Santa Ana, CA
Eveland, Dana	LHP	2016	Olympia, WA
F			
	POS.	YEARS	BIRTHPLACE
Fairbanks, Pete	RHP	2019-20	St. Louis, MO
Faria, Jake	RHP	2017-19	La Palma, CA
Farnsworth, Kyle	RHP	2011-13	Wichita, KS
Farquhar, Danny	RHP	2016-17	Pembroke Pines, FL
Eastharcton Taylor	INF	2017	Houston, TX
Featherston, Taylor	INE/OF	2004	
Fick, Robert	INF/OF	2004	Torrence, CA
Featherston, Taylor Fick, Robert Field, Johnny Figueroa, Cole	INF/OF OF INF	2004 2018 2014	Las Vegas, NV Tallahassee, FL

Flaherty, John	C	1998-2002	New York, NY
Fleming, Josh	LHP	2020	Columbia, IL
Floro, Dylan	RHP	2016	Merced, CA
Floyd, Cliff	DH	2008	Chicago, IL
Font, Wilmer	RHP	2018-19	La Guaira, VEN
Fordyce, Brook	С	2004	New London, CT
Forsythe, Logan	INF	2014-16	Memphis, TN
Fortunato, Bartolomé	RHP	2004	Santo Domingo, DR
Fossum, Casey	LHP	2005-07	Cherry Hill, NJ
Francisco, Ben	OF	2012	Santa Ana, CA
Franco, Julio	INF	1999	Hato Mayor, DR
Franklin, Nick	INF	2014-16	Sanford, FL
Frieri, Ernesto	RHP	2015	Bolivar, COL
Fuld, Sam	OF	2011-13	Durham, NH
G	POS.	YEARS	BIRTHPLACE
Gaillard, Eddie	RHP	1998-99	Camden, NJ
Gamboa, Eddie	RHP	2016	Merced, CA
García, Avisaíl	OF	2019	Anaco, VEN
García, Édgar	RHP	2020	Sabana Grande de Palenque, DR
Gardner, Lee	RHP	2002, 2005	Hartland, MI
Garton, Ryan	RHP	2016-17	Clearwater, FL
Garza, Matt	RHP	2008-10	Fresno, CA
Gathright, Joey	OF	2004-06	Hattiesburg, MS
Gaudin, Chad	RHP	2003-04	New Orleans, LA
Geltz, Steve	RHP	2014-16	Newfane, NY
Gibaut, Ian	RHP	2019	Houston, TX
Gilmartin, Sean	LHP	2020	Thousand Oaks, CA
Gimenez, Chris	С	2012-13	Gilroy, CA
Gipson, Charles	INF/OF	2004	Orange, CA
Glasnow, Tyler	RHP	2018-20	Newhall, CA
Glover, Gary	RHP	2007-08	Cleveland, OH
Gomes, Brandon	RHP	2011-15	Fall River, MA
Gomes, Jonny	OF	2003-08	San Francisco, CA
Gómez, Carlos	OF	2018	Santiago, DR
Gomez, Chris	SS	2001-02	Los Angeles, CA
Gonzalez, Alex	INF	2005	Miami, FL
González, Dicky	RHP	2004	Bayamon, PR
González, Geremi	RHP	2003-04	Maracaibo, VEN
Gooden, Dwight	RHP	2000	Tampa, FL
Gorecki, Rick	RHP	1998	Evergreen, IL
Graffanino, Tony	INF	1999-2000	Amityville, NY
Green, Nick	INF	2005-06	Pensacola, FL
Grieve, Ben	OF.	2001-03	Arlington, TX
Gross, Gabe	OF	2008-09	Baltimore, MD
Guillén, José	OF	1999-2001	San Cristobal, DR
Guillén, Ozzie	INF	2000	Ocumare del Tuy, VEN
Guilmet, Preston	RHP	2015	Roseville, CA
Guthrie, Mark	LHP	2000	Buffalo, NY
Guyer, Brandon	OF	2011-12, 2014-16	West Chester, PA
Guzmán, Freddy	OF	2014-10	Santo Domingo, DR
Guzmán, Freddy Guzmán, Joel	OF	2013	Quisqueya, PR
Guzmán, Juan	RHP	2007	Santo Domingo, DR
			3 .
Н	POS.	YEARS	BIRTHPLACE
Halama, John	LHP	2004	Brooklyn, NY
Hall, Toby	C	2000-06	Tacoma, WA



Hammel, Jason	RHP	2006-08	Greenville, SC
Hanigan, Ryan	С	2014	Washington, DC
Harper, Travis	RHP	2000-06	Harrisonburg, VA
Harris, Brendan	INF	2007	Albany, NY
Harville, Chad	RHP	2006	Selmer, TN
Hawpe, Brad	OF	2010	Fort Worth, TX
Haynes, Nathan	OF	2008	Oakland, CA
Hechavarria, Adeiny	SS	2017-18	Santiago de
Hellickson, Jeremy	RHP	2010-14	Cuba, Cuba Des Moines, IA
Hendrickson, Mark	LHP	2004-06	Mount Vernon, WA
Heredia, Guillermo	OF	2019	Matanzas, Cuba
Hernández, Michel	С	2008-09	Havana, Cuba
Hernández, Roberto M.	RHP	1998-2000	Santurce, PR
Hernández, Roberto H.	RHP	2013	Santo Domingo, DR
Hill, Ken	RHP	2001	Lynn, MA
Hinske, Eric	INF/OF	2008	Menasha, WI
Hollins, Damon	OF.	2005-06	Fairfield, CA
Hoover, Paul	C	2001-02	Columbus, OH
Howell, J.P.	LHP	2006-12	Modesto, CA
Hu, Chih-Wei	RHP	2017-18	Taichung, Taiwan
Huff, Aubrey	INF/OF	2000-06	Marion, OH
Hunter, Tommy	RHP	2000-00	Indianapolis, IN
			•
I-J	POS.	YEARS	BIRTHPLACE
Isringhausen, Jason	RHP	2009	Brighton, IL
Iwamura, Akinori	INF	2007-09	Ehime, Japan
Jackson, Edwin	RHP	2006-08	Neu-Ulm, GER
James, Delvin	RHP	2002	Nacogdoches, TX
Jaso, John	C/DH	2008-11, 2015	Chula Vista, CA
Jennings, Dan	LHP	2017	Berkeley, CA
Jennings, Desmond	0F	2010-16	Birmingham, AL
Jepsen, Kevin	RHP	2015-16	Anaheim, CA
		2015-16 2002	Anaheim, CA Modesto, CA
Jepsen, Kevin	RHP		
Jepsen, Kevin Jimenez, Jason	RHP LHP	2002	Modesto, CA
Jepsen, Kevin Jimenez, Jason Johnson, Charles	RHP LHP C	2002 2005 2008,	Modesto, CA Fort Pierce, FL
Jepsen, Kevin Jimenez, Jason Johnson, Charles Johnson, Dan	RHP LHP C INF/OF	2002 2005 2008, 2010-11 2008,	Modesto, CA Fort Pierce, FL Coon Rapids, MN
Jepsen, Kevin Jimenez, Jason Johnson, Charles Johnson, Dan Johnson, Elliot	RHP LHP C INF/OF	2002 2005 2008, 2010-11 2008, 2011-12	Modesto, CA Fort Pierce, FL Coon Rapids, MN Safford, AZ
Jepsen, Kevin Jimenez, Jason Johnson, Charles Johnson, Dan Johnson, Elliot Johnson, Jason	RHP LHP C INF/OF INF/OF	2002 2005 2008, 2010-11 2008, 2011-12 1998	Modesto, CA Fort Pierce, FL Coon Rapids, MN Safford, AZ Santa Barbara, CA
Jepsen, Kevin Jimenez, Jason Johnson, Charles Johnson, Dan Johnson, Elliot Johnson, Jason Johnson, Kelly	RHP LHP C INF/OF INF/OF	2002 2005 2008, 2010-11 2008, 2011-12 1998 2013	Modesto, CA Fort Pierce, FL Coon Rapids, MN Safford, AZ Santa Barbara, CA Austin, TX
Jepsen, Kevin Jimenez, Jason Johnson, Charles Johnson, Dan Johnson, Elliot Johnson, Jason Johnson, Kelly Johnson, Russ	RHP LHP C INF/OF INF/OF RHP INF/OF	2002 2005 2008, 2010-11 2008, 2011-12 1998 2013 2000-02	Modesto, CA Fort Pierce, FL Coon Rapids, MN Safford, AZ Santa Barbara, CA Austin, TX Baton Rouge, LA
Jepsen, Kevin Jimenez, Jason Johnson, Charles Johnson, Dan Johnson, Elliot Johnson, Jason Johnson, Kelly Johnson, Russ Joyce, Matt	RHP LHP C INF/OF INF/OF RHP INF/OF INF	2002 2005 2008, 2010-11 2008, 2011-12 1998 2013 2000-02 2009-14	Modesto, CA Fort Pierce, FL Coon Rapids, MN Safford, AZ Santa Barbara, CA Austin, TX Baton Rouge, LA Tampa, FL
Jepsen, Kevin Jimenez, Jason Johnson, Charles Johnson, Elliot Johnson, Jason Johnson, Kelly Johnson, Russ Joyce, Matt Judd, Mike	RHP LHP C INF/OF INF/OF RHP INF/OF INF	2002 2005 2008, 2010-11 2008, 2011-12 1998 2013 2000-02 2009-14 2001	Modesto, CA Fort Pierce, FL Coon Rapids, MN Safford, AZ Santa Barbara, CA Austin, TX Baton Rouge, LA Tampa, FL San Diego, CA
Jepsen, Kevin Jimenez, Jason Johnson, Charles Johnson, Elliot Johnson, Elliot Johnson, Kelly Johnson, Russ Joyce, Matt Judd, Mike	RHP LHP C INF/OF INF/OF INF/OF INF OF RHP POS.	2002 2005 2008, 2010-11 2008, 2011-12 1998 2013 2000-02 2009-14 2001 YEARS	Modesto, CA Fort Pierce, FL Coon Rapids, MN Safford, AZ Santa Barbara, CA Austin, TX Baton Rouge, LA Tampa, FL San Diego, CA BIRTHPLACE
Jepsen, Kevin Jimenez, Jason Johnson, Charles Johnson, Elliot Johnson, Elliot Johnson, Kelly Johnson, Russ Joyce, Matt Judd, Mike K Kapler, Gabe	RHP LHP C INF/OF INF/OF RHP INF/OF INF OF RHP POS.	2002 2005 2008, 2010-11 2008, 2011-12 1998 2013 2000-02 2009-14 2001 <b>YEARS</b> 2009-10	Modesto, CA Fort Pierce, FL Coon Rapids, MN Safford, AZ Santa Barbara, CA Austin, TX Baton Rouge, LA Tampa, FL San Diego, CA BIRTHPLACE Hollywood, CA
Jepsen, Kevin Jimenez, Jason Johnson, Charles Johnson, Blliot Johnson, Elliot Johnson, Kelly Johnson, Russ Joyce, Matt Judd, Mike K Kapler, Gabe Karns, Nate	RHP LHP C INF/OF INF/OF RHP INF/OF RHP POS. OF	2002 2005 2008, 2010-11 2008, 2011-12 1998 2013 2000-02 2009-14 2001 <b>YEARS</b> 2009-10 2014-15	Modesto, CA Fort Pierce, FL Coon Rapids, MN Safford, AZ Santa Barbara, CA Austin, TX Baton Rouge, LA Tampa, FL San Diego, CA BIRTHPLACE Hollywood, CA Franklin, PA
Jepsen, Kevin Jimenez, Jason Johnson, Charles Johnson, Dan Johnson, Elliot Johnson, Kelly Johnson, Russ Joyce, Matt Judd, Mike K Kapler, Gabe Karns, Nate Kazmir, Scott	RHP LHP C INF/OF INF/OF RHP INF/OF INF OF RHP POS. OF RHP	2002 2005 2008, 2010-11 2008, 2011-12 1998 2013 2000-02 2009-14 2001 <b>YEARS</b> 2009-10 2014-15 2004-09	Modesto, CA Fort Pierce, FL Coon Rapids, MN Safford, AZ Santa Barbara, CA Austin, TX Baton Rouge, LA Tampa, FL San Diego, CA BIRTHPLACE Hollywood, CA Franklin, PA Houston, TX Plant City, FL
Jepsen, Kevin Jimenez, Jason Johnson, Charles Johnson, Dan  Johnson, Elliot Johnson, Kelly Johnson, Russ Joyce, Matt Judd, Mike  K Kapler, Gabe Karns, Nate Kazmir, Scott Kelly, Kenny	RHP LHP C INF/OF INF/OF RHP INF/OF INF OF RHP POS. OF RHP LHP	2002 2005 2008, 2010-11 2008, 2011-12 1998 2013 2000-02 2009-14 2001 <b>YEARS</b> 2009-10 2014-15 2004-09 2000	Modesto, CA Fort Pierce, FL Coon Rapids, MN Safford, AZ Santa Barbara, CA Austin, TX Baton Rouge, LA Tampa, FL San Diego, CA BIRTHPLACE Hollywood, CA Franklin, PA Houston, TX
Jepsen, Kevin Jimenez, Jason Johnson, Charles Johnson, Elliot Johnson, Elliot Johnson, Kelly Johnson, Russ Joyce, Matt Judd, Mike K Kapler, Gabe Karns, Nate Kazmir, Scott Kelly, Kenny Kelly, Mike Kennedy, Joe	RHP LHP C INF/OF INF/OF RHP INF/OF RHP OF RHP OF RHP OF	2002 2005 2008, 2010-11 2008, 2011-12 1998 2013 2000-02 2009-14 2001 <b>YEARS</b> 2004-09 2004-09 2000	Modesto, CA Fort Pierce, FL Coon Rapids, MN Safford, AZ Santa Barbara, CA Austin, TX Baton Rouge, LA Tampa, FL San Diego, CA BIRTHPLACE Hollywood, CA Franklin, PA Houston, TX Plant City, FL Los Angeles, CA
Jepsen, Kevin Jimenez, Jason Johnson, Charles Johnson, Dan  Johnson, Elliot Johnson, Kelly Johnson, Russ Joyce, Matt Judd, Mike  K Kapler, Gabe Karns, Nate Kazmir, Scott Kelly, Kenny Kelly, Mike	RHP LHP C INF/OF INF/OF RHP OF RHP OF C C C C C C C C C C C C C C C C C C	2002 2005 2008, 2010-11 2008, 2011-12 1998 2013 2000-02 2009-14 2001 <b>YEARS</b> 2009-10 2004-09 2004-09 2000 1998 2001-03	Modesto, CA Fort Pierce, FL Coon Rapids, MN Safford, AZ Santa Barbara, CA Austin, TX Baton Rouge, LA Tampa, FL San Diego, CA BIRTHPLACE Hollywood, CA Franklin, PA Houston, TX Plant City, FL Los Angeles, CA La Mesa, CA
Jepsen, Kevin Jimenez, Jason Johnson, Charles Johnson, Dan Johnson, Elliot Johnson, Jason Johnson, Kelly Johnson, Russ Joyce, Matt Judd, Mike K Kapler, Gabe Karns, Nate Kazmir, Scott Kelly, Kenny Kelly, Mike Kennedy, Joe Kent, Steve Keppinger, Jeff	RHP LHP C INF/OF RHP INF/OF RHP OF RHP OF RHP LHP OF	2002 2005 2008, 2010-11 2008, 2011-12 1998 2013 2000-02 2009-14 2001 <b>YEARS</b> 2009-10 2014-15 2004-09 2000 1998 2001-03 2002	Modesto, CA Fort Pierce, FL  Coon Rapids, MN  Safford, AZ  Santa Barbara, CA Austin, TX  Baton Rouge, LA Tampa, FL San Diego, CA  BIRTHPLACE  Hollywood, CA Franklin, PA Houston, TX  Plant City, FL Los Angeles, CA La Mesa, CA Frankfurt, GER  Miami, FL
Jepsen, Kevin Jimenez, Jason Johnson, Charles Johnson, Dan Johnson, Elliot Johnson, Jason Johnson, Kelly Johnson, Russ Joyce, Matt Judd, Mike K Kapler, Gabe Karns, Nate Kazmir, Scott Kelly, Kenny Kelly, Mike Kennedy, Joe Kent, Steve Keppinger, Jeff Kiermaier, Kevin	RHP LHP C INF/OF RHP INF/OF INF OF RHP OF C C C C C C C C C C C C C C C C C C	2002 2005 2008, 2010-11 2008, 2011-12 1998 2013 2000-02 2009-14 2001 <b>YEARS</b> 2009-10 2014-15 2004-09 2000 1998 2001-03 2002 2012 2013-20	Modesto, CA Fort Pierce, FL  Coon Rapids, MN  Safford, AZ  Santa Barbara, CA Austin, TX  Baton Rouge, LA  Tampa, FL  San Diego, CA  BIRTHPLACE  Hollywood, CA Franklin, PA Houston, TX  Plant City, FL Los Angeles, CA La Mesa, CA Frankfurt, GER Miami, FL Fort Wayne, IN
Jepsen, Kevin Jimenez, Jason Johnson, Charles Johnson, Dan Johnson, Elliot Johnson, Jason Johnson, Kelly Johnson, Russ Joyce, Matt Judd, Mike K Kapler, Gabe Karns, Nate Kazmir, Scott Kelly, Kenny Kelly, Mike Kennedy, Joe Kent, Steve Keppinger, Jeff	RHP LHP C INF/OF RHP INF/OF RHP OF RHP LHP OF LHP LHP INF OF RHP RHP	2002 2005 2008, 2010-11 2008, 2011-12 1998 2013 2000-02 2009-14 2001 <b>YEARS</b> 2009-10 2014-15 2004-09 2000 1998 2001-03 2002 2012	Modesto, CA Fort Pierce, FL  Coon Rapids, MN  Safford, AZ  Santa Barbara, CA Austin, TX  Baton Rouge, LA  Tampa, FL  San Diego, CA  BIRTHPLACE  Hollywood, CA Franklin, PA Houston, TX Plant City, FL Los Angeles, CA La Mesa, CA Frankfurt, GER Miami, FL Fort Wayne, IN Spokane, WA
Jepsen, Kevin Jimenez, Jason Johnson, Charles Johnson, Dan  Johnson, Elliot Johnson, Kelly Johnson, Relly Johnson, Russ Joyce, Matt Judd, Mike  K Kapler, Gabe Karns, Nate Kazmir, Scott Kelly, Kenny Kelly, Mike Kennedy, Joe Kent, Steve Keppinger, Jeff Kiermaier, Kevin Kittredge, Andrew	RHP LHP C INF/OF RHP INF/OF RHP OF C C INF/OF INF C C C C C C C C C C C C C C C C C C C	2002 2005 2008, 2010-11 2008, 2011-12 1998 2013 2000-02 2009-14 2001 <b>YEARS</b> 2009-10 2014-15 2004-09 2000 1998 2001-03 2002 2012 2013-20 2017-20	Modesto, CA Fort Pierce, FL  Coon Rapids, MN  Safford, AZ  Santa Barbara, CA Austin, TX  Baton Rouge, LA  Tampa, FL  San Diego, CA  BIRTHPLACE  Hollywood, CA Franklin, PA Houston, TX  Plant City, FL Los Angeles, CA La Mesa, CA Frankfurt, GER Miami, FL Fort Wayne, IN

Kratz, Erik	С	2019	Telford, PA
Krauss, Marc	1B	2015	Deshler, OH
L	POS.	YEARS	BIRTHPLACE
LaForest, Pete	C	2003, 2005	Hull, CAN
Laker, Tim	C.	1998, 2005	Encino, CA
Lamb, David	INF	1999	West Hills, CA
Ledesma, Aaron	INF	1998-99	Union City, CA
Lee, Travis	1B	2003, 2005-06	San Diego, CA
Levine, Al	RHP	2003	Park Ridge, IL
Lidle, Cory	RHP	1999-2000	Hollywood, CA
Liefer, Jeff	3B	2003	Fontana, CA
Lobaton, José	С	2011-13	Acarigua, VEN
Lombard, George	0F	2003	Atlanta, GA
Loney, James	1B	2013-15	Houston, TX
Longoria, Evan	3B	2008-17	Downey, CA
Lopez, Albie	RHP	1998-2001	Mesa, AZ
López, Felipe	INF	2011	Bayamon, PR
Loup, Aaron	LHP	2020	Raceland, LA
Lowe, Brandon	INF	2018-20	Newport News, VA
Lowe, Nate	1B	2019-20	Norfolk, VA
Lowery, Terrell	OF.	1999	Oakland, CA
Lueke, Josh	RHP	2012-14	Covington, KY
Lugo, Julio	SS	2003-06	Barahona, DR
Lugo, Ruddy	RHP	2003-00	Barahona, DR
,			·
M	POS.	YEARS	BIRTHPLACE
Mahtook, Mikie	0F	2015-16	Lafayette, LA
Maile, Luke	С	2015-16	Edgewood, KY
Malaska, Mark	LHP	2003	Youngstown, OH
Margot, Manuel	0F	2020	San Cristobal, DR
Mariñez, Jhan	RHP	2016	Santo Domingo, DR
Marks, Justin	LHP	2016-17	Owensboro, KY
Martin, Al	0F	2003	West Covina, CA
Martin, J.D.	RHP	2013	Ridgecrest, GA
Martin, Tom	LHP	2002	Charleston, SC
Martinez, Dave	OF	1998-2000	Brooklyn, NY
Martínez, Félix	SS	2000-01	Nagua, DR
Martínez, José	1B/DH	2020	La Guaira, VEN
Martínez, Michael	INF	2017	Santo Domingo, DR
Martinez, Tino	1B	2004	Tampa, FL
Matsui, Hideki	DH	2012	Ishikawa, Japan
McCarty, Dave	INF/OF	2002	Houston, TX
McClain, Scott	INF	1998	Simi Valley, CA
McClung, Seth		2003,	Lewisburg, WV
McCracken, Quinton	RHP	2005-06	Lewisburg, ww
	RHP OF	2005-06 1998-2000	Wilmington, NC
McGee, Jake			
	OF	1998-2000	Wilmington, NC
McGee, Jake	OF LHP	1998-2000 2010-15 1998-2001,	Wilmington, NC Sparks, NV
McGee, Jake McGriff, Fred	OF LHP 1B LHP/	1998-2000 2010-15 1998-2001, 2004	Wilmington, NC Sparks, NV Tampa, FL
McGee, Jake McGriff, Fred McKay, Brendan	OF LHP 1B LHP/ 1B	1998-2000 2010-15 1998-2001, 2004 2019	Wilmington, NC Sparks, NV Tampa, FL Beaver Falls, PA
McGee, Jake McGriff, Fred McKay, Brendan Meacham, Rusty	OF LHP 1B LHP/ 1B RHP	1998-2000 2010-15 1998-2001, 2004 2019 2001	Wilmington, NC Sparks, NV Tampa, FL Beaver Falls, PA Stuart, FL
McGee, Jake McGriff, Fred McKay, Brendan Meacham, Rusty Meadows, Austin	OF LHP 1B LHP/ 1B RHP	1998-2000 2010-15 1998-2001, 2004 2019 2001 2018-20	Wilmington, NC Sparks, NV Tampa, FL Beaver Falls, PA Stuart, FL Atlanta, GA
McGee, Jake McGriff, Fred McKay, Brendan Meacham, Rusty Meadows, Austin Meadows, Brian	OF LHP  1B LHP/ 1B RHP OF RHP	1998-2000 2010-15 1998-2001, 2004 2019 2001 2018-20 2006	Wilmington, NC Sparks, NV Tampa, FL Beaver Falls, PA Stuart, FL Atlanta, GA Montgomery, AL



		2004-05,	
Miller, Trever	LHP	2008	Louisville, KY
Milner, Hoby	LHP	2018-19	Dallas, TX
Mohr, Dustan	OF	2007	Hattiesburg, MS
Molina, José	С	2012-14	Bayamon, PR
Moore, Adam	С	2018	Longview, TX
Moore, Matt	LHP	2011-16	Fort Walton Beach, FL
Moreno, Diego	RHP	2017	Higuerote, VEN
Morris, Jim	LHP	1999-2000	Brownwood, TX
Morrison, Logan	1B	2016-17	Kansas City, MO
Morton, Charlie	RHP	2019-20	Flemington, NJ
Moss, Damian	LHP	2004	Darlinghurst, AUS
Motter, Taylor	INF/OF	2016	West Palm Beach, FL
Munson, Eric	INF/OF	2005	San Diego, CA
Myers, Wil	OF	2013-14	Thomasville, NC
N	POS.	YEARS	BIRTHPLACE
Nava, Daniel Navarro, Dioner	OF C	2015 2006-10	Redwood City, CA Caracas, VEN
			· · · · · · · · · · · · · · · · · · ·
Nelson, Joe	RHP	2009	Alameda, CA
Newman, Alan	LHP	1999	La Habra, CA
Niemann, Jeff	RHP	2008-13	Houston, TX
Nomo, Hideo	RHP	2005	Osaka, Japan
Norris, Derek	С	2017	Goddard, KS
Norton, Greg	INF/OF	2006-07	San Leandro, CA
Nuñez, Franklin	RHP	2004-05	Nagua, DR
Nuño, Vidal	LHP	2018	San Diego, CA
0-P	POS.	YEARS	BIRTHPLACE
O'Grady, Brian	1B/OF	2020	Philadelphia, PA
Odorizzi, Jake	RHP	2013-17	Breese, IL
Odorizzi, Jake Ordaz, Luis	RHP	2013-17 2006	Breese, IL Maracaibo, VEN
Ordaz, Luis	INF	2006	Maracaibo, VEN
Ordaz, Luis Ordoñez, Rey	INF SS	2006 2003	Maracaibo, VEN Havana, Cuba
Ordaz, Luis Ordoñez, Rey Orvella, Chad	INF SS RHP	2006 2003 2005-07	Maracaibo, VEN Havana, Cuba Renton, WA
Ordaz, Luis Ordoñez, Rey Orvella, Chad Oviedo, Juan Carlos	INF SS RHP RHP	2006 2003 2005-07 2014	Maracaibo, VEN Havana, Cuba Renton, WA Bonoa, DR
Ordaz, Luis Ordoñez, Rey Orvella, Chad Oviedo, Juan Carlos Pagán, Emilio	INF SS RHP RHP	2006 2003 2005-07 2014 2019	Maracaibo, VEN Havana, Cuba Renton, WA Bonoa, DR Simpsonville, SC
Ordaz, Luis Ordoñez, Rey Orvella, Chad Oviedo, Juan Carlos Pagán, Emilio Parque, Jim	INF SS RHP RHP RHP	2006 2003 2005-07 2014 2019 2003	Maracaibo, VEN Havana, Cuba Renton, WA Bonoa, DR Simpsonville, SC Norwalk, CA
Ordaz, Luis Ordoñez, Rey Orvella, Chad Oviedo, Juan Carlos Pagán, Emilio Parque, Jim Parris, Steve	INF SS RHP RHP LHP RHP	2006 2003 2005-07 2014 2019 2003 2003	Maracaibo, VEN Havana, Cuba Renton, WA Bonoa, DR Simpsonville, SC Norwalk, CA Joliet, IL
Ordaz, Luis Ordoñez, Rey Orvella, Chad Oviedo, Juan Carlos Pagán, Emilio Parque, Jim Parris, Steve Paul, Josh	INF SS RHP RHP RHP RHP LHP RHP	2006 2003 2005-07 2014 2019 2003 2003 2006-07	Maracaibo, VEN Havana, Cuba Renton, WA Bonoa, DR Simpsonville, SC Norwalk, CA Joliet, IL Evanston, IL
Ordaz, Luis Ordoñez, Rey Orvella, Chad Oviedo, Juan Carlos Pagán, Emilio Parque, Jim Parris, Steve Paul, Josh Pearce, Steve	SS RHP RHP LHP RHP C INF	2006 2003 2005-07 2014 2019 2003 2003 2006-07 2016 2007-10,	Maracaibo, VEN Havana, Cuba Renton, WA Bonoa, DR Simpsonville, SC Norwalk, CA Joliet, IL Evanston, IL Lakeland, FL
Ordaz, Luis Ordoñez, Rey Orvella, Chad Oviedo, Juan Carlos Pagán, Emilio Parque, Jim Parris, Steve Paul, Josh Pearce, Steve	SS RHP RHP RHP LHP RHP C INF	2006 2003 2005-07 2014 2019 2003 2003 2006-07 2016 2007-10, 2012	Maracaibo, VEN Havana, Cuba Renton, WA Bonoa, DR Simpsonville, SC Norwalk, CA Joliet, IL Evanston, IL Lakeland, FL Santo Domingo, DR
Ordaz, Luis Ordoñez, Rey Orvella, Chad Oviedo, Juan Carlos Pagán, Emilio Parque, Jim Parris, Steve Paul, Josh Pearce, Steve Peña, Carlos	INF SS RHP RHP RHP C INF 1B	2006 2003 2005-07 2014 2019 2003 2003 2006-07 2016 2007-10, 2012 1998	Maracaibo, VEN Havana, Cuba Renton, WA Bonoa, DR Simpsonville, SC Norwalk, CA Joliet, IL Evanston, IL Lakeland, FL Santo Domingo, DR Salem, IN
Ordaz, Luis Ordoñez, Rey Orvella, Chad Oviedo, Juan Carlos Pagán, Emilio Parque, Jim Parris, Steve Paul, Josh Pearce, Steve Peña, Carlos Pennington, Brad Peralta, Joel	INF SS RHP RHP RHP LHP C INF 1B LHP RHP	2006 2003 2005-07 2014 2019 2003 2003 2006-07 2016 2007-10, 2012 1998 2011-14	Maracaibo, VEN Havana, Cuba Renton, WA Bonoa, DR Simpsonville, SC Norwalk, CA Joliet, IL Evanston, IL Lakeland, FL Santo Domingo, DR Salem, IN Bonao, DR
Ordaz, Luis Ordoñez, Rey Orvella, Chad Oviedo, Juan Carlos Pagán, Emilio Parque, Jim Parris, Steve Paul, Josh Pearce, Steve Peña, Carlos Pennington, Brad Peralta, Joel Percival, Troy	INF SS RHP RHP RHP C INF 1B LHP RHP RHP RHP	2006 2003 2005-07 2014 2019 2003 2003 2006-07 2016 2007-10, 2012 1998 2011-14 2008-09	Maracaibo, VEN Havana, Cuba Renton, WA Bonoa, DR Simpsonville, SC Norwalk, CA Joliet, IL Evanston, IL Lakeland, FL Santo Domingo, DR Salem, IN Bonao, DR Fontana, CA
Ordaz, Luis Ordoñez, Rey Orvella, Chad Oviedo, Juan Carlos Pagán, Emilio Parque, Jim Parris, Steve Paul, Josh Pearce, Steve Peña, Carlos Pennington, Brad Peralta, Joel Percival, Troy Pérez, Antonio	INF SS RHP RHP RHP LHP RHP C INF 1B LHP RHP RHP RHP INF	2006 2003 2005-07 2014 2019 2003 2003 2006-07 2016 2007-10, 2012 1998 2011-14 2008-09 2003	Maracaibo, VEN Havana, Cuba Renton, WA Bonoa, DR Simpsonville, SC Norwalk, CA Joliet, IL Evanston, IL Lakeland, FL Santo Domingo, DR Salem, IN Bonao, DR Fontana, CA Bani, DR
Ordaz, Luis Ordoñez, Rey Orvella, Chad Oviedo, Juan Carlos Pagán, Emilio Parque, Jim Parris, Steve Paul, Josh Pearce, Steve Peña, Carlos Pennington, Brad Percival, Troy Pérez, Antonio Perez, Eduardo	INF SS RHP RHP RHP LHP RHP C INF 1B LHP RHP RHP INF	2006 2003 2005-07 2014 2019 2003 2003 2006-07 2016 2007-10, 2012 1998 2011-14 2008-09 2003 2004-05	Maracaibo, VEN Havana, Cuba Renton, WA Bonoa, DR Simpsonville, SC Norwalk, CA Joliet, IL Evanston, IL Lakeland, FL Santo Domingo, DR Salem, IN Bonao, DR Fontana, CA Bani, DR Cincinnati, OH
Ordaz, Luis Ordoñez, Rey Orvella, Chad Oviedo, Juan Carlos Pagán, Emilio Parque, Jim Parris, Steve Paul, Josh Pearce, Steve Peña, Carlos Pennington, Brad Peralta, Joel Percival, Troy Pérez, Antonio Perez, Eduardo Perez, Eduardo Perez, Fernando Perez, Fernando Perez, Michael	INF SS RHP RHP RHP C INF 1B LHP RHP RHP INF INF INF INF INF INF INF	2006 2003 2005-07 2014 2019 2003 2006-07 2016 2007-10, 2012 1998 2011-14 2008-09 2003 2004-05 2008-09	Maracaibo, VEN Havana, Cuba Renton, WA Bonoa, DR Simpsonville, SC Norwalk, CA Joliet, IL Evanston, IL Lakeland, FL Santo Domingo, DR Salem, IN Bonao, DR Fontana, CA Bani, DR Cincinnati, OH Elizabeth, NJ Bayamon, PR
Ordaz, Luis Ordoñez, Rey Orvella, Chad Oviedo, Juan Carlos Pagán, Emilio Parque, Jim Parris, Steve Penal, Josh Pearce, Steve Peña, Carlos Pennington, Brad Peralta, Joel Percival, Troy Pérez, Antonio Perez, Eduardo Perez, Eduardo Perez, Efernando Perez, Michael Pérez, Imás	INF SS RHP RHP RHP C INF 1B LHP RHP RHP INF INF INF INF INF C C	2006 2003 2005-07 2014 2019 2003 2006-07 2016 2007-10, 2012 1998 2011-14 2008-09 2003 2004-05 2008-09 2018-20	Maracaibo, VEN Havana, Cuba Renton, WA Bonoa, DR Simpsonville, SC Norwalk, CA Joliet, IL Evanston, IL Lakeland, FL Santo Domingo, DR Salem, IN Bonao, DR Fontana, CA Bani, DR Cincinnati, OH Elizabeth, NJ Bayamon, PR Barquisimeto, VEN
Ordaz, Luis Ordoñez, Rey Orvella, Chad Oviedo, Juan Carlos Pagán, Emilio Parque, Jim Parris, Steve Paul, Josh Pearce, Steve Peña, Carlos Pennington, Brad Peralta, Joel Percival, Troy Pérez, Antonio Perez, Eduardo Perez, Efranado Perez, Michael Pérez, Imás Perry, Herbert	INF SS RHP RHP RHP LHP RHP C INF 1B LHP RHP RHP INF	2006 2003 2005-07 2014 2019 2003 2006-07 2016 2007-10, 2012 1998 2011-14 2008-09 2003 2004-05 2008-09 2018-20 2006 1999-2000	Maracaibo, VEN Havana, Cuba Renton, WA Bonoa, DR Simpsonville, SC Norwalk, CA Joliet, IL Evanston, IL Lakeland, FL Santo Domingo, DR Salem, IN Bonao, DR Fontana, CA Bani, DR Cincinnati, OH Elizabeth, NJ Bayamon, PR Barquisimeto, VEN Live Oak, FL
Ordaz, Luis Ordoñez, Rey Orvella, Chad Oviedo, Juan Carlos Pagán, Emilio Parque, Jim Parris, Steve Peña, Carlos Penarce, Steve Peña, Carlos Pennington, Brad Peralta, Joel Percival, Iroy Pérez, Antonio Perez, Eduardo Perez, Eduardo Perez, Eduardo Perez, Michael Pérez, Tomás Perry, Herbert Peterson, Shane	INF SS RHP RHP RHP LHP RHP C INF 1B LHP RHP RHP C INF OF C INF 3B OF	2006 2003 2005-07 2014 2019 2003 2003 2006-07 2016 2007-10, 2012 1998 2011-14 2008-09 2003 2004-05 2008-09 2018-20 2006 2006 2006 2018-20 2006 2018-20 2006	Maracaibo, VEN Havana, Cuba Renton, WA Bonoa, DR Simpsonville, SC Norwalk, CA Joliet, IL Evanston, IL Lakeland, FL Santo Domingo, DR Salem, IN Bonao, DR Fontana, CA Bani, DR Cincinnati, OH Elizabeth, NJ Bayamon, PR Barquisimeto, VEN Live Oak, FL Fallbrook, CA
Ordaz, Luis Ordoñez, Rey Orvella, Chad Oviedo, Juan Carlos Pagán, Emilio Parque, Jim Parris, Steve Paul, Josh Pearce, Steve Peña, Carlos Pennington, Brad Peralta, Joel Percival, Troy Pérez, Antonio Perez, Eduardo Perez, Eduardo Perez, Michael Perez, Michael Pérez, Tomás Perry, Herbert Peterson, Shane Pham, Tommy	INF SS RHP RHP RHP LHP RHP C INF 1B LHP RHP C INF C INF 3B OF OF	2006 2003 2005-07 2014 2019 2003 2003 2006-07 2016 2007-10, 2012 1998 2011-14 2008-09 2004-05 2008-09 2018-20 2006 1999-2000 2017 2018-19	Maracaibo, VEN Havana, Cuba Renton, WA Bonoa, DR Simpsonville, SC Norwalk, CA Joliet, IL Evanston, IL Lakeland, FL Santo Domingo, DR Salem, IN Bonao, DR Fontana, CA Bani, DR Cincinnati, OH Elizabeth, NJ Bayamon, PR Barquisimeto, VEN Live Oak, FL Fallbrook, CA Las Vegas, NV
Ordaz, Luis Ordoñez, Rey Orvella, Chad Oviedo, Juan Carlos Pagán, Emilio Parque, Jim Parris, Steve Paul, Josh Pearce, Steve Peña, Carlos Pennington, Brad Percival, Troy Pérez, Antonio Perez, Eduardo Perez, Eduardo Perez, Fernando Perez, Michael Pérez, Tomás Perry, Herbert Peterson, Shane Pham, Tommy Phelps, Josh	INF SS RHP RHP RHP LHP C INF  1B LHP RHP RHP INF INF INF OF C INF  3B OF OF	2006 2003 2005-07 2014 2019 2003 2003 2006-07 2016 2007-10, 2012 292 2011-14 2008-09 2003 2004-05 2008-09 2018-20 2006 2017 2018-19 2005	Maracaibo, VEN Havana, Cuba Renton, WA Bonoa, DR Simpsonville, SC Norwalk, CA Joliet, IL Evanston, IL Lakeland, FL Santo Domingo, DR Salem, IN Bonao, DR Fontana, CA Bani, DR Cincinnati, OH Elizabeth, NJ Bayamon, PR Barquisimen, VEN Live Oak, FL Fallbrook, CA Las Vegas, NV Anchorage, AK
Ordaz, Luis Ordoñez, Rey Orvella, Chad Oviedo, Juan Carlos Pagán, Emilio Parque, Jim Parris, Steve Paul, Josh Pearce, Steve Peña, Carlos Pennington, Brad Peralta, Joel Percival, Troy Pérez, Antonio Perez, Eduardo Perez, Eduardo Perez, Michael Pérez, Tomás Perry, Herbert Peterson, Shane Pham, Tommy Phelps, Josh Phelps, Jravis	INF SS RHP RHP RHP RHP C INF 1B LHP RHP INF INF OF C INF	2006 2003 2005-07 2014 2019 2003 2003 2006-07 2016 2007-10, 2012 1998 2011-14 2008-09 2018-20 2008 2004-05 2008-09 2018-20 2006 2007 2008-09 2018-20 2008 2008-09 2018-20 2008-09 2018-20 2008-09 2018-20 2008-09 2018-20 2008-09 2018-20 2008-09 2018-20 2008-09 2018-20 2008-09 2018-20 2008-09 2018-20 2008-09 2018-20 2008-09 2008	Maracaibo, VEN Havana, Cuba Renton, WA Bonoa, DR Simpsonville, SC Norwalk, CA Joliet, IL Lakeland, FL Santo Domingo, DR Salem, IN Bonao, DR Fontana, CA Bani, DR Cincinnati, OH Elizabeth, NJ Bayamon, PR Barquisimeto, VEN Live Oak, FL Fallbrook, CA Las Vegas, NV Anchorage, AK Neosho, MO
Ordaz, Luis Ordoñez, Rey Orvella, Chad Oviedo, Juan Carlos Pagán, Emilio Parque, Jim Parris, Steve Paul, Josh Pearce, Steve Peña, Carlos Pennington, Brad Peralta, Joel Percival, Troy Pérez, Antonio Perez, Eduardo Perez, Eduardo Perez, Fernando Perez, Michael Pérez, Tomás Perry, Herbett Peterson, Shane Pham, Tommy Phelps, Josh Phelps, Josh Phelps, Iravis Phillips, Brett	INF SS RHP RHP RHP C INF 1B LHP RHP RHP INF INF OF C INF	2006 2003 2005-07 2014 2019 2003 2006-07 2016 2007-10, 2012 1998 2011-14 2008-09 2008-09 2018-20 2006 1999-2000 2017 2018-19 2018-19 2018-20 2	Maracaibo, VEN Havana, Cuba Renton, WA Bonoa, DR Simpsonville, SC Norwalk, CA Joliet, IL Lakeland, FL Santo Domingo, DR Salem, IN Bonao, DR Fontana, CA Bani, DR Cincinnati, OH Elizabeth, NJ Bayamon, PR Barquisimeto, VEN Live Oak, FL Fallbrook, CA Las Vegas, NV Anchorage, AK Neosho, MO Seminole, FL
Ordaz, Luis Ordoñez, Rey Orvella, Chad Oviedo, Juan Carlos Pagán, Emilio Parque, Jim Parris, Steve Paul, Josh Pearce, Steve Peña, Carlos Pennington, Brad Peralta, Joel Percival, Troy Pérez, Antonio Perez, Eduardo Perez, Eduardo Perez, Michael Pérez, Tomás Perry, Herbert Peterson, Shane Pham, Tommy Phelps, Josh Phelps, Travis Phillips, Brett Piatt, Adam	INF SS RHP RHP RHP LHP RHP C INF 1B LHP RHP RHP INF INF INF INF OF C INF 3B OF INF SHP OF OF OF OF	2006 2003 2005-07 2014 2019 2003 2006-07 2016 2007-10, 2012 1998 2011-14 2008-09 2008-09 2018-20 2006 1999-2000 2017 2018-19 2018-19 2018-19 2018-20 2020 2018-20 2020 2020 2020	Maracaibo, VEN Havana, Cuba Renton, WA Bonoa, DR Simpsonville, SC Norwalk, CA Joliet, IL Lakeland, FL Santo Domingo, DR Salem, IN Bonao, DR Fontana, CA Bani, DR Cincinnati, OH Elizabeth, NJ Bayamon, PR Barquisimeto, VEN Live Oak, FL Fallbrook, CA Las Vegas, NV Anchorage, AK Neosho, MO Seminole, FL Chicago, IL
Ordaz, Luis Ordoñez, Rey Orvella, Chad Oviedo, Juan Carlos Pagán, Emilio Parque, Jim Parris, Steve Paul, Josh Pearce, Steve Peña, Carlos Pennington, Brad Peralta, Joel Percival, Troy Pérez, Antonio Perez, Eduardo Perez, Eduardo Perez, Michael Pérez, Tomás Perry, Herbert Peterson, Shane Pham, Tommy Phelps, Josh Phelps, Josh Phelps, Travis Phillips, Brett	INF SS RHP RHP RHP C INF 1B LHP RHP RHP INF INF OF C INF	2006 2003 2005-07 2014 2019 2003 2006-07 2016 2007-10, 2012 1998 2011-14 2008-09 2008-09 2018-20 2006 1999-2000 2017 2018-19 2018-19 2018-20 2	Maracaibo, VEN Havana, Cuba Renton, WA Bonoa, DR Simpsonville, SC Norwalk, CA Joliet, IL Lakeland, FL Santo Domingo, DR Salem, IN Bonao, DR Fontana, CA Bani, DR Cincinnati, OH Elizabeth, NJ Bayamon, PR Barquisimeto, VEN Live Oak, FL Fallbrook, CA Las Vegas, NV Anchorage, AK Neosho, MO Seminole, FL

Poche, Colin	LHP	2019	Flower Mound, TX
Price, David	LHP	2008-14	Nashville, TN
Prieto, Ariel	RHP	2001	Havana, Cuba
Pruitt, Austin	RHP	2017-19	Plano, TX
Puello, César	OF	2017	La Romana, DR
Q-R	POS.	YEARS	BIRTHPLACE
Qualls, Chad	RHP	2010	Harbor City, CA
Querecuto, Juniel	INF	2016	Barquisimeto, VEN
Ramírez, Alexei	INF	2016	Pinar del Rio, Cuba
Ramirez, Erasmo	RHP	2015-17	Managua, NIC
Ramírez, Manny	DH	2011	Santo Domingo, DR
Ramos, Cesar	LHP	2011-14	Los Angeles, CA
Ramos, Wilson	С	2017-18	Valencia, VEN
Rasmus, Colby	OF	2017	Columbus, GA
Reed, Cody	LHP	2020	Memphis, TN
Refsnyder, Rob	OF	2018	Seoul, SKO
Rekar, Bryan	RHP	1998-2001	Oak Lawn, IL
Renfroe, Hunter	OF	2020	Crystal Springs, MS
Reyes, Al	RHP	2007-08	San Cristobal, DR
Reyes, Carlos	RHP	2003	Miami, FL
Rhymes, Will	INF	2012	Houston, TX
Richard, Chris	1B	2009	San Diego, CA
Richards, Trevor	RHP	2019-20	Aviston, IL
Ridgway, Jeff	LHP	2007	Port Angeles, WA
Riefenhauser, C.J.	LHP	2014-15	Yonkers, NY
Riggans, Shawn	С	2007-09	Fort Lauderdale, FL
Ritchie, Todd	RHP	2004	Portsmouth, VA
Rivera, René	С	2015	Bayamon, PR
Roberts, Ryan	INF	2012-13	Fort Worth, TX
Robertson, Daniel	INF	2017-20	Upland, CA
Robinson, Kerry	OF	1998	St. Louis, MO
Rocker, John	LHP	2003	Statesboro, GA
Rodney, Fernando	RHP	2012-13	Samana, DR
Rodriguez, Sean	INF/OF	2010-14	Miami, FL
Roe, Chaz	RHP	2017-20	Steubenville, OH
Rolls, Damian	INF	2000-04	Kansas City, KS
Romano, Jason	INF	2004	Tampa, FL
Romero, Enny	LHP	2013, 2015-16	Santo Domingo, DR
Romo, Sergio	RHP	2017-18	Brawley, CA
Rose, Brian	RHP	2001	New Bedford, MA
December 1 Advant			
Kuebei, Matt	LHP	1998	Cincinnati, OH
Ruggiano, Justin	LHP	1998 2007-08,	Cincinnati, OH
Ruggiano, Justin Rupe, Ryan	LHP OF	1998 2007-08, 2010-11	Cincinnati, OH Austin, TX
Ruebel, Matt Ruggiano, Justin Rupe, Ryan Russell, Adam Ryu, Jae Kuk	LHP OF RHP	1998 2007-08, 2010-11 1999-2002	Cincinnati, OH  Austin, TX  Houston, TX
Ruggiano, Justin Rupe, Ryan Russell, Adam Ryu, Jae Kuk	LHP OF RHP RHP	1998 2007-08, 2010-11 1999-2002 2011	Cincinnati, OH  Austin, TX  Houston, TX  North Olmstead, OH Choon Chung Do,
Ruggiano, Justin Rupe, Ryan Russell, Adam Ryu, Jae Kuk S	LHP OF RHP RHP	1998 2007-08, 2010-11 1999-2002 2011 2007-08	Cincinnati, OH  Austin, TX  Houston, TX  North Olmstead, OH  Choon Chung Do, SKO
Ruggiano, Justin Rupe, Ryan Russell, Adam Ryu, Jae Kuk <b>S</b> Sadler, Casey	CHP OF RHP RHP RHP POS.	1998 2007-08, 2010-11 1999-2002 2011 2007-08 YEARS	Cincinnati, OH  Austin, TX  Houston, TX  North Olmstead, OH Choon Chung Do, SKO  BIRTHPLACE
Ruggiano, Justin Rupe, Ryan Russell, Adam Ryu, Jae Kuk  S Sadler, Casey Salas, Juan	CHP OF RHP RHP RHP RHP RHP	1998 2007-08, 2010-11 1999-2002 2011 2007-08 YEARS 2019	Cincinnati, OH  Austin, TX  Houston, TX  North Olmstead, OH Choon Chung Do, SKO  BIRTHPLACE  Stillwater, OK
Ruggiano, Justin Rupe, Ryan Russell, Adam Ryu, Jae Kuk S Sadler, Casey Salas, Juan Sánchez, Álex	CHP  OF  RHP  RHP  RHP  RHP  POS.  RHP	1998 2007-08, 2010-11 1999-2002 2011 2007-08 <b>YEARS</b> 2019 2006-08	Cincinnati, OH  Austin, TX  Houston, TX  North Olmstead, OH Choon Chung Do, SKO  BIRTHPLACE  Stillwater, OK Santo Domingo, DR
Ruggiano, Justin Rupe, Ryan Russell, Adam Ryu, Jae Kuk  S Sadler, Casey Salas, Juan Sánchez, Álex Sánchez, Rey	CHP  OF  RHP  RHP  RHP  POS.  RHP  RHP  OF	1998 2007-08, 2010-11 1999-2002 2011 2007-08 <b>YEARS</b> 2019 2006-08 2005	Cincinnati, OH  Austin, TX  Houston, TX  North Olmstead, OH Choon Chung Do, SKO  BIRTHPLACE  Stillwater, OK Santo Domingo, DR  Havana, Cuba
Ruggiano, Justin Rupe, Ryan Russell, Adam	CHP  OF  RHP  RHP  RHP  POS.  RHP  RHP  INF	1998 2007-08, 2010-11 1999-2002 2011 2007-08 YEARS 2019 2006-08 2005 2004	Cincinnati, OH  Austin, TX  Houston, TX  North Olmstead, OH Choon Chung Do, SKO  BIRTHPLACE  Stillwater, OK Santo Domingo, DR Havana, Cuba Rio Piedras, PR



Saunders, Tony	LHP	1998-99	Baltimore, MD
Schultz, Jaime	RHP	2018	Albany, NY
Scott, Luke	DH	2012-13	De Leon Springs, FL
Seay, Bobby	LHP	2001, 2003-04	Baton Rouge, LA
Seo, Jae	RHP	2006-07	Kwanju, SKO
Shaffer, Richie	INF	2015-16	Flemington, NJ
Sheets, Andy	INF	2001-02	Olympia, WA
Sherriff, Ryan	LHP	2020	Culver City, CA
Shields, James	RHP	2006-12	Newhall, CA
Shoppach, Kelly	C	2010-11	Fort Worth, TX
Shouse, Brian	LHP	2009	Effingham, IL
Shumpert, Terry	INF/OF	2003	Paducah, KY
Silvestri, Dave	INF	1998	St. Louis, MO
Simon, Randall	INF	2004	Willemstad, CUR
Singleton, Chris	OF	2005	Martinez, CA
Sizemore, Grady	OF	2015	Seattle, WA
Slegers, Aaron	RHP	2019-20	Scottsdale, AZ
Smith, Bobby	INF	1998-2002	Oakland, CA
Smith, Jason	INF	2002-03	Meridian, MI
Smith, Kevan	С	2020	Pittsburgh, PA
Smith, Mallex	OF	2017-18	Tallahassee, FL
Smyly, Drew	LHP	2014-16	Little Rock, AR
Snell, Blake	LHP	2016-20	Seattle, WA
Snyder, Brandon	INF	2018	Las Vegas, NV
Sogard, Eric	INF	2019	Phoenix, AZ
Solis, Ali	С	2014	Mexicali, MEX
Sonnanstine, Andy	RHP	2007-11	Barberton, OH
Soriano, Rafael	RHP	2010	San Jose, DR
Soriano, Karaer	КПГ	2010	Jan Juse, Dit
Sorrento, Paul	1B/OF	1998-99	Somerville, MA
Sorrento, Paul	1B/OF	1998-99	Somerville, MA
Sorrento, Paul Sosa, Jorge	1B/OF RHP	1998-99 2002-04	Somerville, MA Santo Domingo, DR
Sorrento, Paul Sosa, Jorge Souza Jr., Steven	1B/OF RHP OF	1998-99 2002-04 2015-17	Somerville, MA Santo Domingo, DR Everett, WA
Sorrento, Paul Sosa, Jorge Souza Jr., Steven Span, Denard	1B/OF RHP OF OF	1998-99 2002-04 2015-17 2018	Somerville, MA Santo Domingo, DR Everett, WA Washington, DC
Sorrento, Paul Sosa, Jorge Souza Jr., Steven Span, Denard Sparks, Jeff	1B/OF RHP OF OF RHP	1998-99 2002-04 2015-17 2018 1999-2000	Somerville, MA Santo Domingo, DR Everett, WA Washington, DC Houston, TX
Sorrento, Paul Sosa, Jorge Souza Jr., Steven Span, Denard Sparks, Jeff Springer, Dennis	1B/OF RHP OF OF RHP	1998-99 2002-04 2015-17 2018 1999-2000 1998	Somerville, MA Santo Domingo, DR Everett, WA Washington, DC Houston, TX Fresno, CA
Sorrento, Paul Sosa, Jorge Souza Jr., Steven Span, Denard Sparks, Jeff Springer, Dennis Springer, Russ	1B/OF RHP OF OF RHP RHP	1998-99 2002-04 2015-17 2018 1999-2000 1998 2009	Somerville, MA Santo Domingo, DR Everett, WA Washington, DC Houston, TX Fresno, CA Alexandria, IL
Sorrento, Paul Sosa, Jorge Souza Jr., Steven Span, Denard Sparks, Jeff Springer, Dennis Springer, Russ Standridge, Jason	1B/OF RHP OF OF RHP RHP RHP	1998-99 2002-04 2015-17 2018 1999-2000 1998 2009 2001-04	Somerville, MA Santo Domingo, DR Everett, WA Washington, DC Houston, TX Fresno, CA Alexandria, IL Birmingham, AL
Sorrento, Paul Sosa, Jorge Souza Jr., Steven Span, Denard Sparks, Jeff Springer, Dennis Springer, Russ Standridge, Jason Stanek, Ryne	1B/OF RHP OF OF RHP RHP RHP	1998-99 2002-04 2015-17 2018 1999-2000 1998 2009 2001-04 2017-19	Somerville, MA Santo Domingo, DR Everett, WA Washington, DC Houston, TX Fresno, CA Alexandria, IL Birmingham, AL St. Louis, MO
Sorrento, Paul Sosa, Jorge Souza Jr., Steven Span, Denard Sparks, Jeff Springer, Dennis Springer, Russ Standridge, Jason Stanek, Ryne Stocker, Kevin	1B/OF RHP OF OF RHP RHP RHP RHP SS	1998-99 2002-04 2015-17 2018 1999-2000 1998 2009 2001-04 2017-19 1998-2000	Somerville, MA Santo Domingo, DR Everett, WA Washington, DC Houston, TX Fresno, CA Alexandria, IL Birmingham, AL St. Louis, MO Spokane, WA
Sorrento, Paul Sosa, Jorge Souza Jr., Steven Span, Denard Sparks, Jeff Springer, Dennis Springer, Russ Standridge, Jason Stanek, Ryne Stocker, Kevin Stokes, Brian	1B/OF RHP OF OF RHP RHP RHP RHP SS RHP	1998-99 2002-04 2015-17 2018 1999-2000 1998 2009 2001-04 2017-19 1998-2000 2006-07	Somerville, MA Santo Domingo, DR Everett, WA Washington, DC Houston, TX Fresno, CA Alexandria, IL Birmingham, AL St. Louis, MO Spokane, WA Pomona, CA
Sorrento, Paul Sosa, Jorge Souza Jr., Steven Span, Denard Sparks, Jeff Springer, Dennis Springer, Russ Standridge, Jason Stanek, Ryne Stocker, Kevin Stokes, Brian Sturdevant, Tyler	1B/OF RHP OF OF RHP RHP RHP RHP SS RHP	1998-99 2002-04 2015-17 2018 1999-2000 1998 2009 2001-04 2017-19 1998-2000 2006-07 2016	Somerville, MA Santo Domingo, DR Everett, WA Washington, DC Houston, TX Fresno, CA Alexandria, IL Birmingham, AL St. Louis, MO Spokane, WA Pomona, CA Littleton, CA
Sorrento, Paul Sosa, Jorge Souza Jr., Steven Span, Denard Sparks, Jeff Springer, Dennis Springer, Russ Standridge, Jason Stanek, Ryne Stocker, Kevin Stokes, Brian Sturdevant, Tyler Sturtze, Tanyon	1B/OF RHP OF OF RHP RHP RHP SS RHP RHP RHP	1998-99 2002-04 2015-17 2018 1999-2000 1998 2009 2001-04 2017-19 1998-2000 2006-07 2016 2000-02	Somerville, MA Santo Domingo, DR Everett, WA Washington, DC Houston, TX Fresno, CA Alexandria, IL Birmingham, AL St. Louis, MO Spokane, WA Pomona, CA Littleton, CA Worcester, MA
Sorrento, Paul Sosa, Jorge Souza Jr., Steven Span, Denard Sparks, Jeff Springer, Dennis Springer, Russ Standridge, Jason Stanek, Ryne Stocker, Kevin Stokes, Brian Sturdevant, Tyler Sturtze, Tanyon Sucre, Jesús	1B/OF RHP OF OF RHP RHP RHP SS RHP RHP RHP	1998-99 2002-04 2015-17 2018 1999-2000 1998 2009 2001-04 2017-19 1998-2000 2006-07 2016 2000-02 2017-18	Somerville, MA Santo Domingo, DR Everett, WA Washington, DC Houston, TX Fresno, CA Alexandria, IL Birmingham, AL St. Louis, MO Spokane, WA Pomona, CA Littleton, CA Worcester, MA Cumaná, VEN
Sorrento, Paul Sosa, Jorge Souza Jr., Steven Span, Denard Sparks, Jeff Springer, Dennis Springer, Russ Standridge, Jason Stanek, Ryne Stocker, Kevin Stokes, Brian Sturdevant, Tyler Sturtze, Tanyon Sucre, Jesús Sulser, Cole	1B/OF RHP OF OF RHP RHP RHP SS RHP RHP C RHP	1998-99 2002-04 2015-17 2018 1999-2000 1998 2009 2001-04 2017-19 1998-2000 2006-07 2016 2000-02 2017-18	Somerville, MA Santo Domingo, DR Everett, WA Washington, DC Houston, TX Fresno, CA Alexandria, IL Birmingham, AL St. Louis, MO Spokane, WA Pomona, CA Littleton, CA Worcester, MA Cumaná, VEN Poway, CA
Sorrento, Paul Sosa, Jorge Souza Jr., Steven Span, Denard Sparks, Jeff Springer, Dennis Springer, Russ Standridge, Jason Stanek, Ryne Stocker, Kevin Stokes, Brian Sturdevant, Tyler Sturtze, Tanyon Sucre, Jesús Sulser, Cole Sutton, Drew	1B/OF RHP OF OF RHP RHP RHP RHP RHP C RHP RHP RHP RHP RHP RHP RHP RHP	1998-99 2002-04 2015-17 2018 1999-2000 1998 2001-04 2017-19 1998-2000 2006-07 2016 2000-02 2017-18 2019 2012 2019 2012	Somerville, MA Santo Domingo, DR Everett, WA Washington, DC Houston, TX Fresno, CA Alexandria, IL Birmingham, AL St. Louis, MO Spokane, WA Pomona, CA Littleton, CA Worcester, MA Cumaná, VEN Poway, CA El Dorado, AR
Sorrento, Paul Sosa, Jorge Souza Jr., Steven Span, Denard Sparks, Jeff Springer, Dennis Springer, Russ Standridge, Jason Stanek, Ryne Stocker, Kevin Stokes, Brian Sturdevant, Tyler Sturtze, Tanyon Sucre, Jesús Sulser, Cole Sutton, Drew Switzer, Jon	1B/OF RHP OF OF RHP RHP RHP RHP RHP C RHP RHP RHP RHP LHP	1998-99 2002-04 2015-17 2018 1999-2000 1998 2009-2001-04 2017-19 1998-2000 2006-07 2016 2000-02 2017-18 2019 2012 2003, 2005-07	Somerville, MA Santo Domingo, DR Everett, WA Washington, DC Houston, TX Fresno, CA Alexandria, IL Birmingham, AL St. Louis, MO Spokane, WA Pomona, CA Littleton, CA Worcester, MA Cumaná, VEN Poway, CA El Dorado, AR Houston, TX
Sorrento, Paul Sosa, Jorge Souza Jr., Steven Span, Denard Sparks, Jeff Springer, Dennis Springer, Russ Standridge, Jason Stanek, Ryne Stocker, Kevin Stokes, Brian Sturdevant, Tyler Sturtze, Tanyon Sucre, Jesús Sulser, Cole Sutton, Drew Switzer, Jon	1B/OF RHP OF OF RHP RHP RHP RHP RHP RHP C RHP	1998-99 2002-04 2015-17 2018 1999-2000 1998 2001-04 2017-19 1998-2000 2006-07 2016 2000-02 2017-18 2019 2012 2003, 2005-07 YEARS	Somerville, MA Santo Domingo, DR Everett, WA Washington, DC Houston, TX Fresno, CA Alexandria, IL Birmingham, AL St. Louis, MO Spokane, WA Pomona, CA Littleton, CA Worcester, MA Cumaná, VEN Poway, CA El Dorado, AR Houston, TX BIRTHPLACE
Sorrento, Paul Sosa, Jorge Souza Jr., Steven Span, Denard Sparks, Jeff Springer, Dennis Springer, Russ Standridge, Jason Stanek, Ryne Stocker, Kevin Stokes, Brian Sturdevant, Tyler Sturtze, Tanyon Sucre, Jesús Sulser, Cole Sutton, Drew Switzer, Jon T-V Talbot, Mitch	1B/OF RHP OF OF RHP RHP RHP RHP RHP RHP C RHP RHP LHP LHP RHP RHP RHP RHP RHP RHP RHP RHP RHP R	1998-99 2002-04 2015-17 2018 1999-2000 1998 2001-04 2017-19 1998-2000 2006-07 2016 2000-02 2017-18 2019 2012 2003, 2005-07 YEARS	Somerville, MA Santo Domingo, DR Everett, WA Washington, DC Houston, TX Fresno, CA Alexandria, IL Birmingham, AL St. Louis, MO Spokane, WA Pomona, CA Littleton, CA Worcester, MA Cumaná, VEN Poway, CA El Dorado, AR Houston, TX BIRTHPLACE Cedar City, UT
Sorrento, Paul Sosa, Jorge Souza Jr., Steven Span, Denard Sparks, Jeff Springer, Dennis Springer, Russ Standridge, Jason Stanek, Ryne Stocker, Kevin Stokes, Brian Sturdevant, Tyler Sturtze, Tanyon Sucre, Jesús Sullser, Cole Sutton, Drew Switzer, Jon T-V Talbot, Mitch Tatís, Ramón	1B/OF RHP OF OF RHP RHP RHP RHP RHP RHP C RHP INF LHP RHP LHP RHP LHP	1998-99 2002-04 2015-17 2018 1999-2000 1998 2001-04 2017-19 1998-2000 2006-07 2016 2000-02 2017-18 2019 2012 2003, 2005-07  YEARS 2008 1998	Somerville, MA Santo Domingo, DR Everett, WA Washington, DC Houston, TX Fresno, CA Alexandria, IL Birmingham, AL St. Louis, MO Spokane, WA Pomona, CA Littleton, CA Worcester, MA Cumaná, VEN Poway, CA El Dorado, AR Houston, TX BIRTHPLACE Cedar City, UT Guayubin, DR
Sorrento, Paul Sosa, Jorge Souza Jr., Steven Span, Denard Sparks, Jeff Springer, Dennis Springer, Russ Standridge, Jason Stanek, Ryne Stocker, Kevin Stokes, Brian Sturdevant, Tyler Sturtze, Tanyon Sucre, Jesús Sulser, Cole Sutton, Drew Switzer, Jon T-V Talbot, Mitch Tatís, Ramón Taylor, Billy	IB/OF RHP OF OF RHP RHP RHP RHP RHP RHP RHP LHP RHP RHP RHP RHP RHP RHP RHP RHP RHP LHP	1998-99 2002-04 2015-17 2018 1999-2000 1998 2009-0 2001-04 2017-19 1998-2000 2006-07 2016 2000-02 2017-18 2019 2012 2003, 2005-07 YEARS 2008 1998 2000	Somerville, MA Santo Domingo, DR Everett, WA Washington, DC Houston, TX Fresno, CA Alexandria, IL Birmingham, AL St. Louis, MO Spokane, WA Pomona, CA Littleton, CA Worcester, MA Cumaná, VEN Poway, CA El Dorado, AR Houston, TX BIRTHPLACE Cedar City, UT Guayubin, DR Monticello, FL
Sorrento, Paul Sosa, Jorge Souza Jr., Steven Span, Denard Sparks, Jeff Springer, Dennis Springer, Russ Standridge, Jason Stanek, Ryne Stocker, Kevin Stokes, Brian Sturdevant, Tyler Sturtze, Tanyon Sucre, Jesús Sulser, Cole Sutton, Drew Switzer, Jon  T-V Talbot, Mitch Tatís, Ramón Taylor, Billy Taylor, Reggie	IB/OF RHP OF OF RHP RHP RHP RHP RHP RHP RHP RHP LHP RHP RHP LHP RHP RHP C RHP LHP RHP C RHP	1998-99 2002-04 2015-17 2018 1999-2000 1998 2009 2001-04 2017-19 1998-2000 2006-07 2016 2000-02 2017-18 2019 2012 2003, 2005-07 YEARS 2008 1998 2000 2005	Somerville, MA Santo Domingo, DR Everett, WA Washington, DC Houston, TX Fresno, CA Alexandria, IL Birmingham, AL St. Louis, MO Spokane, WA Pomona, CA Littleton, CA Worcester, MA Cumaná, VEN Poway, CA El Dorado, AR Houston, TX BIRTHPLACE Cedar City, UT Guayubin, DR Monticello, FL Newberry, SC
Sorrento, Paul Sosa, Jorge Souza Jr., Steven Span, Denard Sparks, Jeff Springer, Dennis Springer, Russ Standridge, Jason Stanek, Ryne Stocker, Kevin Stokes, Brian Sturdevant, Tyler Sturtze, Tanyon Sucre, Jesús Sulser, Cole Sutton, Drew Switzer, Jon  T-V Talbot, Mitch Tatis, Ramón Taylor, Billy Taylor, Reggie Teaford, Everett	IB/OF RHP OF RHP RHP RHP RHP RHP RHP RHP RHP RHP LHP LHP RHP RHP LHP RHP LHP RHP LHP RHP LHP RHP LHP	1998-99 2002-04 2015-17 2018 1999-2000 1998 2009 2001-04 2017-19 1998-2000 2006-07 2016 2000-02 2017-18 2019 2012 2003, 2005-07 YEARS 2008 1998 2000 2005 2015	Somerville, MA Santo Domingo, DR Everett, WA Washington, DC Houston, TX Fresno, CA Alexandria, IL Birmingham, AL St. Louis, MO Spokane, WA Pomona, CA Littleton, CA Worcester, MA Cumaná, VEN Poway, CA El Dorado, AR Houston, TX BIRTHPLACE Cedar City, UT Guayubin, DR Monticello, FL Newberry, SC Alpharetta, GA

Thompson, Ryan	RHP	2020	Turner, OR
Timmons, Ozzie	OF	2000	Tampa, FL
Torres, Álex	LHP	2011-13	Valencia, VEN
Trachsel, Steve	RHP	2000	Oxnard, CA
Trammell, Bubba	OF	2003	Knoxville, TN
Truby, Chris	INF	2003	Palm Springs, CA
Tsutsugo, Yoshi	3B/OF	2020	Hashimoto, Japan
Tyner, Jason	OF	2000-03	Beaumont, TX
Upton, B.J.	INF/OF	2004, 2006-12	Norfolk, VA
Valentín, Javier	С	2003	Manati, PR
Vaughn, Greg	OF	2000-02	Sacramento, CA
Velandia, Jorge	INF	2007	Caracas, VEN
Velazquez, Andrew	INF	2018-19	Bronx, NY
Venafro, Mike	LHP	2003	Tacoma Park, MD
Venters, Jonny	LHP	2018	Pikeville, KY
Vogt, Stephen	C/DH	2012	Visalia. CA
3. 1			
W-Z	POS.	YEARS	BIRTHPLACE
Wade, Terrell	LHP	1998	Rembert, SC
Waechter, Doug	RHP	2003-06	St. Petersburg, FL
Walker, Tyler	RHP	2006	San Francisco, CA
Wallace, Jeff	LHP	2001	Wheeling, WV
Walton, Jerome	OF	1998	Coweta County, GA
Webb, John	RHP	2004-05	Pensacola, FL
Webb, Ryan	RHP	2016	Clearwater, FL
Weber, Ryan	RHP	2018	St. Petersburg, FL
Weeks Jr., Rickie	1B	2017	Altamonte Springs, F
Wendle, Joey	INF	2018-20	Wilmington, DE
Wheeler, Dan	RHP	1999-2001, 2007-10	Providence, RI
White, Rick	RHP	1998-2000	Springfield, OH
Whitley, Chase	RHP	2016-17	Ranburne, AL
Wigginton, Ty	INF	2006-07	San Diego, CA
Williams, Gerald	OF	2000-01	New Orleans, LA
Williams, Justin	OF	2018	Houma, LA
Wilson, Bobby	С	2015-16	Dunedin, FL
Wilson, Josh	INF	2007	Pittsburgh, PA
Wilson, Paul	RHP	2000-02	Orlando, FL
Winn, Randy	OF	1998-2002	Los Angeles, CA
Witasick, Jay	RHP	2007	Baltimore, MD
Witt, Bobby	RHP	1999	Arlington, TX
Witt, Kevin	DH	2006	High Point, NC
Wong, Kean	INF	2019	Hilo, HI
Wood, Hunter	RHP	2017-19	Rogers, AR
	RHP	2017-19	Oklahoma City, OK
Wright, Jamey	LHP	2013	
Wright, Wesley			Montgomery, AL
Yan, Esteban	RHP	1998-2002	Campina, DR
Yarbrough, Ryan	LHP	2018-20	Austin, TX
Yates, Kirby	RHP	2014-15	Lihue, HI
Young, Delmon	OF	2006-07, 2013	Montgomery, AL
Zambrano, Victor	RHP	2001-04	Los Teques, VEN
Zaun, Gregg	С	2009	Glendale, CA
Zobrist, Ben	INF/OF	2006-14	Eureka, IL
Zunino, Mike	С	2019-20	Cape Coral, FL



COACHES	POS.	YEARS	BIRTHPLACE
Anderson, Brian	Assistant Pitching	2008-09	Portsmouth, VA
Daldall: Dana	1B	2015-17	Wassassleet DI
Baldelli, Rocco	Field Coord.	2018	- Woonsocket, RI
Bogar, Tim	Quality Assurance	2008	Indianapolis, IN
Boggs, Wade	Hitting	2001	Omaha, NE
Boroski, Stan	Assistant Pitching	2010-11	Martins Ferry, OH
	Bullpen	2012-20	_
Bosio, Chris	Pitching	2003	Carmichael, CA
Brown, Jackie	Pitching	2002	Holdenville, OK
Butcher, Mike	Pitching	2006	Davenport, IA
Cardenal, José	1B	2000-01	Matanzas, Cuba
Cash, Kevin	Manager	2015-20	Tampa, FL
Callina Tarre	Bullpen	2001	Midland MI
Collins, Terry	3B	2001	Midland, MI
Daulton, Darren	Bullpen	2001	Arkansas City, KS
Elia, Lee	Hitting	2003-05	Philadelphia, PA
Erlichman, Jonathan	Process & Analytics	2019-20	Toronto, CAN
Evers, Bill	Bench	2006	New York, NY
Ezell, Glenn	Bullpen	2001-02	Kentwood, LA
Fischer, Bill	Pitching	2000-01	Wausau, WI
Falan Tana	3B	2002-14	- Columbus, GA
Foley, Tom	Bench	2015-17	- Columbus, GA
Gomez, Orlando	Bullpen	1998-2000	Juan Diaz, PR
Greene, Todd	Quality Assurance	2009	Augusta, GA
Harda Bill	1B	1998-99, 2003-05	MUIII A7
Hatcher, Billy	3B	2000	- Williams, AZ
	Bench	2001-02	_
Henderson, Steve	Hitting	1998, 2006-09	Houston, TX

Hernandez, Chuck	Pitching	2004-05	Tampa, FL
Hendrick, George	1B	2006-14	Los Angeles, CA
Hickey, Jim	Pitching	2007-17	Chicago, IL
Hoover, Paul	Field Coord.	2019-20	Columbus, OH
Howard, Frank	Bench	1998-99	Columbus, OH
Linares, Rodney	3B	2019-20	Brooklyn, NY
Maddon, Joe	Manager	2006-14	Hazleton, PA
Martinez, Dave	1B	2007	Decelos NV
Martinez, Dave	Bench	2008-14	Brooklyn, NY
May, Lee	1B	2001-02	Birmingham, AL
May, Milt	Hitting	2002	Gary, IN
McLaren, John	Bench	2003	Galveston, TX
MaDa a Hal	Bench	2001	Acces Deals El
McRae, Hal	Manager	2001-02	- Avon Park, FL
Manatana Chadha	3B	2015-17	T 47
Montoyo, Charlie	Bench	2018	Tucson, AZ
Mottola, Chad	Hitting	2016-20	Augusta, GA
Nelson, Jamie	Coach	2013-17	Clinton, OK
Piniella, Lou	Manager	2003-05	Tampa, FL
Overture of Math	3B	2018	Albanii NV
Quatraro, Matt	Bench	2019-20	- Albany, NY
Ramos, Bobby	Bullpen	1998, 2006-11	Calabazar de Sagua, Cuba
Riddoch, Greg	3B	1998-99	Greeley, CO
Roberts, Leon	Hitting	1999-2000	Vicksburg, MI
Rothschild, Larry	Manager	1998-2001	Chicago, IL
Russell, Bill	Bench	2000	Pittsburg, KS
Shelton, Derek	Hitting	2010-16	Carbondale, IL
Sinatro, Matt	Bullpen	2003-05	West Hartford, CT
Snyder, Kyle	Pitching	2018-20	Houston, TX
Timmons, Ozzie	1B	2018-20	Tampa, FL
Williams, Rick	Pitching	1998-2000	Fort Worth, TX
Zimmer, Don	Sr. Advisor	2004-14	Cincinnati, OH

### DID YOU KNOW?

## **LONGEST SERVICE TIME WITH THE RAYS**

B.J. Upton	6 years, 126 days
Kevin Kiermaier	6 years, 131 days
Ben Zobrist	7 years, 134 days
Carl Crawford	8 years, 72 days
Evan Longoria	9 years, 170 days

Chris Archer	5 years, 109 days
David Price	5 years, 116 days
Rocco Baldelli	6 years, 33 days
Alex Cobb	6 years, 61 days
James Shields	6 years, 125 days

CURRENT RAYS IN BOLI





## ALL-TIME NUMERICAL ROSTER

0	
Mallex Smith	2017-18
1	
Miguel Cairo	1998-2000
Antonio Pérez	2003
Rey Sánchez	2004
Joey Gathright	2004-06
Akinori Iwamura	2007-09
Sean Rodriguez	2010-14
Tim Beckham	2013, 2015-17
Willy Adames	2018-20
2	
Scott McClain	1998
Randy Winn	1998-2002
*Billy Hatcher	2001-02
B.J. Upton	2004, 2006-12
Álex Sánchez	2005
Fernando Cortez	2005
Kelly Johnson	2013
Nick Franklin	2014-16
Michael Martínez	2017
Shane Peterson	2017
Denard Span	2018
Yandy Díaz	2019-20
3	
Quinton McCracken	1998-2000
Brent Abernathy	2001-03
Félix Escalona	2002-03
Jason Smith	2002-03
Jorge Cantú	2004-07
Jorge Velandia	2007
Evan Longoria	2008-17
4	
Aaron Ledesma	1998-99
*Dave Martinez	1998-2000, 2007-14
Gerald Williams	2000-01
Jason Conti	2002
*Lee Elia	2003-05
*Jamie Nelson	2013-17
Blake Snell	2016-20
5	
*Steve Henderson	1998, 2006-09
*Leon Roberts	1999-2000
*Terry Collins	2001
Félix Escalona	2002-03
**Rocco Baldelli	2003-08, 2010, 2015-18
Pat Burrell	2009-10
Sam Fuld	2011-13
Brandon Guyer	2011-12, 2014-16

Matt Duffy

2016, 2018-19

*Orlando Gomez	1998-2000
John Flaherty	1998-2002
*Tom Foley	2002-17
Justin Williams	2018
Erik Kratz	2019
7	
*Greg Riddoch	1998-99
*Bobby Ramos	1998, 2006-11
*José Cardenal	2000-01
*John McLaren	2003-05
Jeff Keppinger	2012
David DeJesus	2013-15
Daniel Nava	2015
Logan Morrison	2016-17
Michael Perez	2018-20
8	_3.020
<u> </u>	1000 0001 0000
Mike DiFelice	1998-2001, 2008
Carl Crawford	2002-10
Marlon Anderson	2003
Jason Romano	2004
Alex Gonzalez	2005
Josh Paul	2006-07
Jason Bartlett	2008-10
Desmond Jennings	2010-16
Rickie Weeks Jr.	2017
Danny Espinosa	2017
Rob Refsnyder	2018
Brandon Lowe	2018-20
9	
Bobby Smith	1998-2002
Vinny Castilla	2000-01
Chris Gomez	2001-02
Al Martin	2003
Robert Fick	2004
B.J. Upton	2004, 2006-12
Tomás Pérez	2006
Shawn Riggans	2006-09
Josh Wilson	2007
Elliot Johnson	2008, 2011-12
Gregg Zaun	2009
Hank Blalock	2010
Wil Myers	2013-14
Joey Butler	2015
Oswaldo Arcia	2016
Juniel Querecuto	2016
	2018
Jake Bauers	
Jake Bauers Eric Sogard	2019
Eric Sogard	2019
	1998-99

Damian Rolls	2000-04
*Darren Daulton	2001
Jared Sandberg	2001-03
Rey Ordoñez	2003
Chris Singleton	2005
Luis Ordaz	2006
Dustan Mohr	2007
Justin Ruggiano	2007-08, 2010-11
Kelly Shoppach	2010-11
Brandon Guyer	2011-12, 2014-16
Will Rhymes	2012
Logan Forsythe	2014-16
Jake Elmore	2015
Corey Dickerson	2016-17
Johnny Field	2018
Mike Zunino	2019-20
11	201720
*Larry Rothschild	1998-2001
Jason Tyner	2000-03
*Hal McRae	2001-02
Geoff Blum	2004
Hideo Nomo	2005
Shawn Riggans	2006-09
Jae Kuk Ryu	2007-08
Justin Ruggiano	2007-08, 2010-11
Joe Dillon	2009
Brad Hawpe	2010
Casey Kotchman	2010
Brandon Guyer	2011-12, 2014-16
Yunel Escobar	2013-14
Logan Forsythe	2014-16
Adeiny Hechavarria	2017-18
	2017-16
Andrew Velazquez Hunter Renfroe	2018-19
	2020
12 - RETIRED	1000 00 2001
**Wade Boggs	1998-99, 2001
13	1000 0000
Miguel Cairo	1998-2000
Ozzie Guillén	2000
Carl Crawford	2002-10
Ben Francisco	2012
Jason Bourgeois	2013
Heath Bell	2014
Asdrúbal Cabrera	2015
	2016-18
Brad Miller Manuel Margot	2020
Manuel Margot <b>14</b>	2020
Manuel Margot	
Manuel Margot <b>14</b>	
Manuel Margot <b>14</b> **Dave Martinez	1998-2000, 2007-14

\* FIFI D STAFF \*\* BOTH PLAYER & FIELD STAFF



David Price	2008-14
Jaff Decker	2016
Trevor Plouffe	2016
Brett Phillips	2020
	2020
15	
Kerry Robinson	1998
David Lamb	1999
Kenny Kelly	2000
**Paul Hoover	2001-02, 2019-20
*Tom Foley	2002-17
*Matt Sinatro	2003-05
**Rocco Baldelli	2003-08, 2010, 2015-18
Casey Fossum	2005-07
Delmon Young	2006-07, 2013
Cliff Floyd	2008
Reid Brignac	2008-12
Shelley Duncan	2013
Emilio Pagán	2019
Aaron Loup	2020
16	
Tim Laker	1998, 2005
Dwight Gooden	2000
Félix Martínez	2000-01
*Tom Foley	2002-17
Travis Lee	2003, 2005-06
**Kevin Cash	2005, 2015-20
Brendan Harris	2007
Justin Ruggiano	2007-08, 2010-11
Willy Aybar	2008-10
*Derek Shelton	2010-16
Chris Gimenez	2012-13
17	
Dave Silvestri	1998
Rolando Arrojo	1998-99
Joe Kennedy	2001-03
Charles Gipson	2001-03
**Kevin Cash	2004 2005, 2015-20
Raúl Casanova	2005, 2015-20
*Brian Anderson	2007
*Derek Shelton	2010-16
Jumbo Díaz	2010-16
Taylor Featherston	2017
Austin Meadows	2017
	2018-20
18	
Julio Franco	1999
*Bill Russell	2000
Ben Grieve	2001-03
Nick Green	2005-06
Ben Zobrist	2006-14
Peter Bourjos	2017
Joey Wendle	2018-20

19	
Kevin Stocker	1998-2000
Aubrey Huff	2000-06
Scott Kazmir	2004-09
Gabe Kapler	2009-10
Brandon Allen	2012
Ryan Roberts	2012-13
Jerry Sands	2014
Curt Casali	2014-17
Nick Ciuffo	2018-19
20	
Bobby Smith	1998-2002
Mike DiFelice	1998-2001, 2008
Vinny Castilla	2000-01
*Billy Hatcher	2001-02
Dave McCarty	2002
Javier Valentín	2003
Midre Cummings	2004
*Bill Evers	2006-07
Matt Joyce	2009-14
Steven Souza Jr.	2015-17
Tyler Glasnow	2018-20
21	
Bubba Trammell	1998-2000
Aubrey Huff	2000-06
Josh Phelps	2005
Ty Wigginton	2006-07
Andy Sonnanstine	2007-11
José Lobaton	2011-13
James Loney	2013-15
Bobby Wilson	2015, 2016
Taylor Featherston	2017
Lucas Duda	2017
Christian Arroyo	2018-19
Jesús Aguilar	2019
Cody Reed	2020
22	
John Flaherty	1998-2002
*Billy Hatcher	2001-02
Terry Shumpert	2003
*Matt Sinatro	2003-05
José Cruz Jr.	2004
Casey Fossum	2005-07
Shawn Camp	2006-07
Matt Garza	2008-10
Johnny Damon	2011
Chris Archer	2012-18
Christian Arroyo	2018-19
23	
*Orlando Gomez	1998-2000
John Flaherty	1998-2002
Greg Vaughn	2000-02
Julio Lugo	2003-06
Carlos Peña	2007-10, 2012

Casey Kotchman	2011
Jake Odorizzi	2013-17
*Kyle Snyder	2018-20
24	
Charles Johnson	1998
Mike Kelly	1998
Ryan Rupe	1999-2002
**Paul Hoover	2001-02, 2019-20
George Lombard	2003
Tino Martinez	2004
Eric Munson	2005
Kevin Witt	2006
Sean Burroughs	2006
Kurt Birkins	2008
Dan Johnson	2008, 2010-11
*Todd Greene	2009
Manny Ramírez	2011
Rich Thompson	2012
J.D. Martin	2013
Ryan Hanigan	2014
Grady Sizemore	2015
Hank Conger	2016
Alexei Ramírez	2016
Nathan Eovaldi	2018
Avisaíl García	2019
25	
*Frank Howard	1998-99
*Frank Howard *Orlando Gomez	1998-2000
*Orlando Gomez	1998-2000
*Orlando Gomez **Paul Hoover	1998-2000 2001-02, 2019-20
*Orlando Gomez **Paul Hoover Russ Johnson Damion Easley Chris Truby	1998-2000 2001-02, 2019-20 2000-02 2003 2003
*Orlando Gomez  **Paul Hoover Russ Johnson Damion Easley Chris Truby Matt Diaz	1998-2000 2001-02, 2019-20 2000-02 2003 2003 2003-04
*Orlando Gomez **Paul Hoover Russ Johnson Damion Easley Chris Truby	1998-2000 2001-02, 2019-20 2000-02 2003 2003 2003-04 2006-14
*Orlando Gomez  **Paul Hoover Russ Johnson Damion Easley Chris Truby Matt Diaz  *George Hendrick *Charlie Montoyo	1998-2000 2001-02, 2019-20 2000-02 2003 2003 2003-04 2006-14 2015-18
*Orlando Gomez  **Paul Hoover Russ Johnson Damion Easley Chris Truby Matt Diaz *George Hendrick	1998-2000 2001-02, 2019-20 2000-02 2003 2003 2003-04 2006-14
*Orlando Gomez  **Paul Hoover Russ Johnson Damion Easley Chris Truby Matt Diaz  *George Hendrick *Charlie Montoyo Yoshi Tsutsugo	1998-2000 2001-02, 2019-20 2000-02 2003 2003 2003-04 2006-14 2015-18 2020
*Orlando Gomez  **Paul Hoover Russ Johnson Damion Easley Chris Truby Matt Diaz  *George Hendrick *Charlie Montoyo Yoshi Tsutsugo  26 Tim Laker	1998-2000 2001-02, 2019-20 2000-02 2003 2003 2003-04 2006-14 2015-18 2020
*Orlando Gomez  **Paul Hoover Russ Johnson Damion Easley Chris Truby Matt Diaz  *George Hendrick *Charlie Montoyo Yoshi Tsutsugo  26 Tim Laker Tony Graffanino	1998-2000 2001-02, 2019-20 2000-02 2003 2003 2003-04 2006-14 2015-18 2020
*Orlando Gomez  **Paul Hoover Russ Johnson Damion Easley Chris Truby Matt Diaz *George Hendrick *Charlie Montoyo Yoshi Tsutsugo  26 Tim Laker Tony Graffanino Andy Sheets	1998-2000 2001-02, 2019-20 2000-02 2003 2003 2003-04 2006-14 2015-18 2020  1998, 2005 1999-2000 2001-02
*Orlando Gomez  **Paul Hoover Russ Johnson Damion Easley Chris Truby Matt Diaz **George Hendrick *Charlie Montoyo Yoshi Tsutsugo  26 Tim Laker Tony Graffanino Andy Sheets Jared Sandberg	1998-2000 2001-02, 2019-20 2000-02 2003 2003 2003-04 2006-14 2015-18 2020  1998, 2005 1999-2000 2001-02 2001-03
*Orlando Gomez  **Paul Hoover Russ Johnson Damion Easley Chris Truby Matt Diaz *George Hendrick *Charlie Montoyo Yoshi Tsutsugo  26 Tim Laker Tony Graffanino Andy Sheets Jared Sandberg Brook Fordyce	1998-2000 2001-02, 2019-20 2000-02 2003 2003 2003-04 2006-14 2015-18 2020  1998, 2005 1999-2000 2001-02 2001-03 2004
*Orlando Gomez  **Paul Hoover Russ Johnson Damion Easley Chris Truby Matt Diaz *George Hendrick *Charlie Montoyo Yoshi Tsutsugo 26 Tim Laker Tony Graffanino Andy Sheets Jared Sandberg Brook Fordyce Scott Kazmir	1998-2000 2001-02, 2019-20 2000-02 2003 2003 2003-04 2006-14 2015-18 2020  1998, 2005 1999-2000 2001-02 2001-03 2004 2004-09
*Orlando Gomez  **Paul Hoover Russ Johnson Damion Easley Chris Truby Matt Diaz *George Hendrick *Charlie Montoyo Yoshi Tsutsugo 26 Tim Laker Tony Graffanino Andy Sheets Jared Sandberg Brook Fordyce Scott Kazmir Delmon Young	1998-2000 2001-02, 2019-20 2000-02 2003 2003 2003-04 2006-14 2015-18 2020  1998, 2005 1999-2000 2001-02 2001-03 2004 2004-09 2006-07, 2013
*Orlando Gomez  **Paul Hoover Russ Johnson Damion Easley Chris Truby Matt Diaz  *George Hendrick  *Charlie Montoyo Yoshi Tsutsugo  26 Tim Laker Tony Graffanino Andy Sheets Jared Sandberg Brook Fordyce Scott Kazmir Delmon Young Gabe Gross	1998-2000 2001-02, 2019-20 2000-02 2003 2003 2003-04 2006-14 2015-18 2020 1998, 2005 1999-2000 2001-02 2001-03 2004-09 2006-07, 2013 2008-09
*Orlando Gomez  **Paul Hoover Russ Johnson Damion Easley Chris Truby Matt Diaz  *George Hendrick  *Charlie Montoyo Yoshi Tsutsugo  26 Tim Laker Tony Graffanino Andy Sheets Jared Sandberg Brook Fordyce Scott Kazmir Delmon Young Gabe Gross Dan Johnson	1998-2000 2001-02, 2019-20 2000-02 2003 2003 2003 2003-04 2006-14 2015-18 2020  1998, 2005 1999-2000 2001-02 2001-03 2004 2004-09 2006-07, 2013 2008-09 2008, 2010-11
*Orlando Gomez  **Paul Hoover Russ Johnson Damion Easley Chris Truby Matt Diaz  *George Hendrick  *Charlie Montoyo Yoshi Tsutsugo  26  Tim Laker Tony Graffanino Andy Sheets Jared Sandberg Brook Fordyce Scott Kazmir Delmon Young Gabe Gross Dan Johnson Stephen Vogt	1998-2000 2001-02, 2019-20 2000-02 2003 2003 2003-04 2006-14 2015-18 2020  1998, 2005 1999-2000 2001-02 2001-03 2004 2006-07, 2013 2008-09 2008, 2010-11 2012
*Orlando Gomez  **Paul Hoover Russ Johnson Damion Easley Chris Truby Matt Diaz  *George Hendrick *Charlie Montoyo Yoshi Tsutsugo  26 Tim Laker Tony Graffanino Andy Sheets Jared Sandberg Brook Fordyce Scott Kazmir Delmon Young Gabe Gross Dan Johnson Stephen Vogt Jesse Crain	1998-2000 2001-02, 2019-20 2000-02 2003 2003 2003-04 2006-14 2015-18 2020  1998, 2005 1999-2000 2001-02 2001-03 2004 2004-09 2006-07, 2013 2008-09 2008, 2010-11 2012 2013
*Orlando Gomez  **Paul Hoover Russ Johnson Damion Easley Chris Truby Matt Diaz **George Hendrick *Charlie Montoyo Yoshi Tsutsugo  26 Tim Laker Tony Graffanino Andy Sheets Jared Sandberg Brook Fordyce Scott Kazmir Delmon Young Gabe Gross Dan Johnson Stephen Vogt Jesse Crain Brad Boxberger	1998-2000 2001-02, 2019-20 2000-02 2003 2003 2003-04 2006-14 2015-18 2020  1998, 2005 1999-2000 2001-02 2001-03 2004 2004-09 2006-07, 2013 2008-09 2008, 2010-11 2012 2013 2014-17
*Orlando Gomez  **Paul Hoover Russ Johnson Damion Easley Chris Truby Matt Diaz  *George Hendrick *Charlie Montoyo Yoshi Tsutsugo  26 Tim Laker Tony Graffanino Andy Sheets Jared Sandberg Brook Fordyce Scott Kazmir Delmon Young Gabe Gross Dan Johnson Stephen Vogt Jesse Crain	1998-2000 2001-02, 2019-20 2000-02 2003 2003 2003-04 2006-14 2015-18 2020  1998, 2005 1999-2000 2001-02 2001-03 2004 2004-09 2006-07, 2013 2008-09 2008, 2010-11 2012 2013
*Orlando Gomez  **Paul Hoover Russ Johnson Damion Easley Chris Truby Matt Diaz **George Hendrick *Charlie Montoyo Yoshi Tsutsugo  26 Tim Laker Tony Graffanino Andy Sheets Jared Sandberg Brook Fordyce Scott Kazmir Delmon Young Gabe Gross Dan Johnson Stephen Vogt Jesse Crain Brad Boxberger	1998-2000 2001-02, 2019-20 2000-02 2003 2003 2003-04 2006-14 2015-18 2020  1998, 2005 1999-2000 2001-02 2001-03 2004 2004-09 2006-07, 2013 2008-09 2008, 2010-11 2012 2013 2014-17
*Orlando Gomez  **Paul Hoover Russ Johnson Damion Easley Chris Truby Matt Diaz  *George Hendrick  *Charlie Montoyo Yoshi Tsutsugo  26 Tim Laker Tony Graffanino Andy Sheets Jared Sandberg Brook Fordyce Scott Kazmir Delmon Young Gabe Gross Dan Johnson Stephen Vogt Jesse Crain Brad Boxberger Ji-Man Choi	1998-2000 2001-02, 2019-20 2000-02 2003 2003 2003-04 2006-14 2015-18 2020  1998, 2005 1999-2000 2001-02 2001-03 2004 2004-09 2006-07, 2013 2008-09 2008, 2010-11 2012 2013 2014-17

2001, 2003-04

\* FIELD STAFF;

\*\* BOTH PLAYER & FIELD STAFF

Bobby Seay



		José Lobaton	
Geoff Blum			2011-13
Damon Hollins			2012
Scott Dohmann	2007-08	Allan Dykstra	2015
Gabe Kapler	2009-10	Xavier Cedeño	2015-17
Desmond Jennings	2010-15	Adam Moore	2018
Sam Fuld	2011-13	Kean Wong	2019
Cesar Ramos	2011-14	Brian O'Grady	2020
Mikie Mahtook	2015-16	32	
Carlos Gómez	2018	Albie Lopez	1998-2001
*Rodney Linares	2019-20	Nick Bierbrodt	2001, 2003
28		Adam Piatt	2003
Eddie Gaillard	1998-99	Damian Moss	2004
Steve Cox	1999-2002	Michael Restovich	2005
Jim Parque	2003	Shawn Riggans	2006-09
Danys Báez	2004-05	Eric Hinske	2008
Al Reyes	2007-08	Chris Richard	2009
John Jaso	2008-11, 2015	33	
José Molina	2012-14	*Frank Howard	1998-99
Steve Pearce	2016	José Canseco	1999-2000
Colby Rasmus	2017	Damian Rolls	2000-04
Daniel Robertson	2017-20	Eduardo Perez	2000-04
29		Dan Miceli	2004-03
Fred McGriff	1998-2001, 2004	James Shields	2006-12
Jason Smith	2002-03	Drew Smyly	2014-16
*Chris Bosio	2002-03	Derek Norris	2014-10
Reggie Taylor	2005	Steve Cishek	2017
Russell Branyan	2006	*Matt Quatraro	2017-2018-20
Joel Guzmán	2007		2010-20
Dan Johnson	2008, 2010-11	34	
Rafael Soriano	2010	Dan Wheeler	1999-2001, 2007-10
Tim Beckham	2013. 2015-17	Paul Abbott	2004-05
Ryan Brett	2015, 2013-17	Jeff Niemann	2008-13
Daniel Robertson	2017-20	C.J. Riefenhauser	2014-15
Brandon Snyder	2018	Jake Faria	2017-19
Tommy Pham	2018-19	Trevor Richards	2019-20
Pete Fairbanks	2020	35	
	2020	Dennis Springer	1998
30		Bryan Rekar	1998-2001
Rolando Arrojo	1998-99	Herbert Perry	1999-2000
Scott Aldred	1998-99	Dan Wheeler	1999-2001, 2007-10
José Guillén	1999-2001	*Bill Fischer	2000-01
**Ozzie Timmons	2000, 2018-20	*Milt May	2002
Brandon Backe	2002-03	Randall Simon	2004
*Tom Foley	2002-17	Delmon Young	2006-07, 2013
Mark Hendrickson	2004-06	Elijah Dukes	2007
Dioner Navarro	2006-10	Hideki Matsui	2012
Brandon Guyer	2011-12, 2014-16	Jamey Wright	2013
Luke Scott	2012-13	Cole Figueroa	2014
Vince Belnome	2014	Matt Andriese	2015-18
Erasmo Ramirez	2015-17	Brandon Lowe	2018-20
César Puello	2017	Nate Lowe	2019-20
31		36	
Tony Saunders	1998-99	Matt Ruebel	1998
Jonny Gomes	2003-08	Terrell Wade	1998
Todd Ritchie	2004	Tim Laker	1998, 2005
Lance Cormier	2009-10	20.01	

	Mark Guthrie	2000
	Tony Fiore	2000-01
	Luis De Los Santos	2002
	Jorge Sosa	2002-04
	Jeff Liefer	2003
	Edwin Jackson	2006-08
	Russ Springer	2009
	Randy Choate	2009-10
-	Adam Russell	2011
-	Brooks Conrad	2012
-	Marc Krauss	2015
-	Richie Shaffer	2015-16
-	Andrew Kittredge	2017-20
-	37	
-	Scott Aldred	1998-99
-	Norm Charlton	1999
	Billy Taylor	2000
-	Rusty Meacham	2001
-	Brandon Backe	2002-03
-	Seth McClung	2003, 2005-06
-	Nathan Haynes	2008
-	Russ Springer	2009
-	Randy Choate	2009-10
-	Juan Cruz	2011
-	Alex Colomé	2013-18
-	Travis d'Arnaud	2019
-	38	
	*Rick Williams	1998-2000
-	Doug Creek	2000-02
-	Travis Harper	2000-06
-	Lance Carter	2002-05
-	Andy Sonnanstine	2007-11
-	Fernando Perez	2008-09
-	Robinson Chirinos	2011-12
	Jeff Beliveau	2013-15
_	Taylor Motter	2016
_	Vidal Nuño	2018
_	Colin Poche	2019-20
-	39	
-	Roberto M.	
-	Hernández	1998-2000
-	Lee Gardner	2002, 2005
-	Steve Parris	2003
-	Pete Laforest	2003, 2005
-	Jason Childers	2006
-	J.P. Howell	2006-12
-	Kevin Kiermaier	2013-20
-	40	
-	Wilson Álvarez	1998-2002
-	Al Levine	2003
	Doug Waechter	2003-06
_	Jae Seo	2006-07
_	Troy Percival	2008-09
_	Wade Davis	2009-12
	uuc Duvis	2007 12

\* FIELD STAFF; \*\* BOTH PLAYER & FIELD STAFF



Roberto H. Hernández	2013
Erik Bedard	2014
J.P. Arencibia	2015
Kevin Jepsen	2015, 2016
Wilson Ramos	2017-18
Anthony Bemboom	2019
José Martínez	2020
41	
Jason Johnson	1998
Danny Clyburn	1999
Paul Wilson	2000-02
Rob Bell	2003-05
Brian Stokes	2006-07
Michel Hernández	2008-09
*Stan Boroski	2010-20
José Lobaton	2011-13
Kevin Kiermaier	2013-20
43	20.020
Esteban Yan	1998-2002
Mike Venafro	2003
Jon Switzer	2003, 2005-07
Dicky González	2004
Joey Gathright	2004-06
Elliot Johnson	2008, 2011-12
Kyle Farnsworth	2011-13
Freddy Guzmán	2013
Ali Solis	2014
Ernesto Frieri	2015
Danny Farquhar	2016-17
Dan Jennings	2017
Michael Perez	2018-20
Mike Brosseau	2019-20
44	
Paul Sorrento	1998-99
**Ozzie Timmons	2000, 2018-20
Toby Hall	2000-06
Ken Hill	2001
Reid Brignac	2008-12
Jason Isringhausen	2009
Drew Sutton	2012
*Jamie Nelson	2013-17
René Rivera	2015
Hunter Wood	2017-19
C.J. Cron	2018
Pete Fairbanks	2019-20
Kevan Smith	2020
45	
Jim Mecir	1998-2000
Trevor Enders	2000
	2002-05
Dewon Brazelton	
Dewon Brazelton Ruddy Lugo	
Dewon Brazelton Ruddy Lugo Jay Witasick	2006-07 2007

Russ Canzler	2011	
Enny Romero	2013, 2015-16	
Jesús Sucre	2017-18	
Austin Pruitt	2017-19	
46		
Dan Carlson	1998	
Alan Newman	1999	
Steve Trachsel	2000	
Bobby Seay	2001, 2003-04	
Jesús Colomé	2001-06	
Mark Malaska	2003	
Brian Meadows	2006	
Jeff Ridgway	2007	
Joe Nelson	2009	
*Stan Boroski	2010-20	
Juan Carlos Oviedo	2014	
Bobby Wilson	2015, 2016	
Luke Maile	2015-16	
José Alvarado	2017-20	
47		
Mike Duvall	1998-2000	
*Lee May	2001-02	
Victor Zambrano	2001-04	
Franklin Nuñez	2004-05	
Scott Dunn	2006	
Gary Glover	2007-08	
Jeff Bennett	2009	
Brandon Gomes	2011-15	
Chase Whitley	2016-17	
Ryan Weber	2018	
Oliver Drake	2019-20	
48		
Dave Eiland	1998-2000	
Ariel Prieto	2001	
Delvin James	2002	
John Rocker	2003	
Jon Switzer	2003, 2005-07	
Joe Borowski	2005	
*Mike Butcher	2006	
*Jim Hickey	2007-17	
Ryan Yarbrough	2018-20	
49		
Tanyon Sturtze	2000-02	
Jesús Colomé	2001-06	
Jason Hammel	2006-08	
Winston Abreu	2009	
Dane De La Rosa	2011-12	
Wesley Wright	2013	
Kirby Yates	2014-15	
Dylan Floro	2016	
Tommy Hunter	2017	
Jonny Venters	2018	

50		
Terrell Lowery	1999	
Mike Judd	2001	
Joe Kennedy	2001-03	
*Jackie Brown	2002	
Chad Gaudin	2003-04	
James Shields	2006-12	
Grant Balfour	2007-10, 2014-15	
*Stan Boroski	2010-20	
Everett Teaford	2015	
Jhan Mariñez	2016	
Tyler Sturdevant	2016	
Austin Pruitt	2017-19	
Charlie Morton	2019-20	
51		
Rick White	1998-2000	
Jeff Wallace	2001	
Steve Kent	2002	
Frever Miller	2004-05, 2008	
Tyler Walker	2006	
Mitch Talbot	2008	
Jay Buente	2011	
Nate Karns	2014-15	
Dana Eveland	2016	
*Chad Mottola	2016-20	
52		
Ramón Tatís	1998	
Brian Rose	2001	
fom Martin	2002	
ee Gardner	2002, 2005	
Jon Switzer	2002, 2005	
John Halama	2003, 2003-07	
Brian Shouse	2004	
Josh Lueke	2009	
José Dominguez	2012-14	
Ryan Garton	2015	
Chaz Roe	2010-17	
	2017-20	
53		
Matt Ruebel	1998	
Bobby Witt	1999	
Jason Standridge	2001-04	
John Webb	2004-05	
Juan Salas	2006-08	
Chad Bradford	2008-09	
Joaquin Benoit	2010	
Alex Cobb	2011-17	
	2018-20	
Anthony Banda		
-		
54	2000-01	
<b>54</b> *Bill Fischer	2000-01 2002	
*Bill Fischer Jason Jimenez		
*Bill Fischer Jason Jimenez Geremi González	2002	
54 *Bill Fischer Jason Jimenez Geremi González Chad Orvella Chad Harville	2002 2003-04	

\* FIELD STAFF; \*\* BOTH PLAYER & FIELD STAFF



Brendan McKay

2019

Álex Torres	2011-13		
Steve Geltz	2014-16		
Sergio Romo	2017-18		
Hunter Wood	2017-19		
Guillermo Heredia	2019		
55			
Rick Gorecki	1998		
*Steve Henderson	1998, 2006-09		
*Glen Ezell	2001-02		
*Chuck Hernandez	2004-05		
Chad Qualls	2010		
Rob Delaney	2011		
Cesar Ramos	2011-14		
Matt Moore	2011-16		
Adam Kolarek	2017-19		
Ryne Stanek	2017-19		
56			
Bryan Rekar	1998-2001		
*Hal McRae	2001-02		
*Matt Sinatro	2003-05		
*Don Zimmer	2004		
Tim Corcoran	2005-07		
Álex Torres	2011-13		
Fernando Rodney	2012-13		
Ronald Belisario	2015		
Dana Eveland	2016		
Adam Kolarek	2017-19		
Randy Arozarena	2020		
57			
Brad Pennington	1998		
Juan Guzmán	2000		
Carlos Reyes	2003		
Bartolomé			
Fortunato	2004		
Trever Miller	2004-05, 2008		
Scott Kazmir	2004-09		
*Don Zimmer	2005		
Jake McGee	2010-15		
Jaime Schultz	2018		
Aaron Slegers	2019-20		
58			
Travis Harper	2000-06		
*Don Zimmer	2006		
Wade Davis	2009-12		
Jeremy Hellickson	2010-14		
Preston Guilmet	2015		
Ryan Webb	2016		
Justin Marks	2016-17		

Chih-Wei Hu	2017-18		
lan Gibaut	2019		
Édgar García	2020		
59			
Mickey Callaway	1999, 2001		
Jorge Sosa	2002-04		
José Bautista	2004		
Jorge Cantú	2004-07		
Shawn Camp	2006-07		
*Don Zimmer	2007		
Dale Thayer	2009-10		
José Lobaton	2011-13		
Curt Casali	2014-17		
Andrew Bellatti	2015		
Eddie Gamboa	2016		
Justin Marks	2016-17		
Ryne Stanek	2017-19		
60			
Julio Santana	1998-99		
Victor Zambrano	2001-04		
Jonny Gomes	2003-08		
*Don Zimmer	2008		
Hoby Milner	2018-19		
61			
Mickey Callaway	1999, 2001		
Travis Phelps	2001-02		
*Don Zimmer	2009		
Hunter Wood	2017-19		
Josh Fleming	2020		
62	2020		
	1999-2000		
Tony Graffanino			
Jeff Sparks *Don Zimmer	1999-2000 2010		
Joel Peralta Wilmer Font	2011-14		
	2018-19		
63			
Jim Morris	1999-2000		
*Don Zimmer	2011		
Diego Castillo	2018-20		
64			
Andy Cannizaro	2008		
*Don Zimmer	2012		
*Don Zimmer	2012		
*Don Zimmer Diego Moreno	2012		
*Don Zimmer Diego Moreno <b>65</b>	2012 2017		

*Bobby Ramos	1998, 2006-11
Jace Brewer	2000
*Don Zimmer	2014
67	
Ricardo Pinto	2019
68	
Jalen Beeks	2018-20
69	
Rob Delaney	2011
70	
*Joe Maddon	2006-14
Nick Anderson	2019-20
71	
Steve Cox	1999-2002
Damian Rolls	2000-04
Cole Sulser	2019
Ryan Sherriff	2020
72	
*Tim Bogar	2008
Yonny Chirinos	2018-20
73	
Johnny Davis	2019
74	
J.P. Howell	2006-12
77	
*Scott Cursi	1999-2017
81	
Toby Hall	2000-06
Ryan Thompson	2020
84	
John Curtiss	2020
85	
Sean Gilmartin	2020
87	
José De León	2017, 2019
97	
Joe Beimel	2005
*Jonathan	
Erlichman	2019-20
98	

\* FIELD STAFF; \*\* BOTH PLAYER & FIELD STAFF

2006-07

Jae Seo



# **ALL-TIME TRADES**

DATE	TEAM	TRADE
11/11/97	Reds	Acquired OF Mike Kelly for a player to be named (OF Dmitri Young).
11/18/97	Padres	Acquired C John Flaherty for SS Andy Sheets (12th pick in expansion draft)
		and RHP Brian Boehringer (15th pick in expansion draft).
11/18/97	Braves	Acquired 1B Fred McGriff for cash.
11/18/97	Phillies	Acquired SS Kevin Stocker for OF Bobby Abreu (3rd pick in expansion draft).
3/29/99	Orioles	Acquired OF Danny Clyburn and a player to be named (SS Angel Volquez) for RHP Jason Johnson.
7/21/99	Red Sox	Traded RHP Julio Santana for cash and a player to be named (LHP Will Silverthorn).
7/23/99	Pirates	Acquired OF José Guillén and RHP Jeff Sparks for C Joe Oliver and C Humberto Cota.
7/24/99	Phillies	Acquired RHP Marty Barnett for LHP Scott Aldred.
12/13/99	Rockies	Acquired 3B Vinny Castilla for RHP Rolando Arrojo and INF Aaron Ledesma.
12/13/99	Royals	Acquired INF Damian Rolls for cash.
4/13/00	Astros	Acquired RHP Dwight Gooden for cash.
5/12/00	Cubs	Acquired LHP Mark Guthrie and cash for OF Dave Martinez.
5/27/00	Astros	Acquired INF Russ Johnson for RHP Marc Valdes.
5/31/00	White Sox	Acquired RHP Tanyon Sturtze for INF Tony Graffanino.
7/28/00	Mets	Acquired RHP Paul Wilson and OF Jason Tyner for RHP Rick White and OF Bubba Trammell.
7/28/00	Athletics	Acquired RHP Jesús Colomé and cash for RHP Jim Mecir and LHP Todd Belitz.
7/31/00	Blue Jays	Acquired INF Brent Abernathy for RHP Steve Trachsel and LHP Mark Guthrie.
1/8/01	Athletics,	Oakland sent OF Ben Grieve to Tampa Bay and SS Angel Berroa and C A.J. Hinch
	Royals	to Kansas City. Kansas City sent OF Johnny Damon and INF Mark Ellis to Oakland. Tampa Bay sent RHP Cory Lidle to Oakland and RHP Roberto Hernández to Kansas City.
3/28/01	Dodgers	Acquired RHP Mike Judd for cash.
4/4/01	Mariners	Traded OF Kenny Kelly for cash.
7/25/01	Diamondbacks	Acquired LHP Nick Bierbrodt, OF Jason Conti and cash for RHP Albie Lopez and C Mike DiFelice.
7/27/01	Cubs	Acquired RHP Manny Aybar and a player to be named (SS Jason Smith) for 1B Fred McGriff.
12/13/01	Angels	Acquired LHP Steve Kent for cash.
12/17/01	Angels	Acquired INF Wilmy Caceres for RHP Mickey Callaway.
7/21/02	Mariners	Traded LHP Doug Creek for cash.
10/28/02	Mariners	Received the rights to negotiate with Lou Piniella and acquired SS Antonio Pérez for OF Randy Winn.
12/15/02	Mets	Acquired SS Rey Ordoñez and cash for two players to be named (1B Josh Pressley and INF Russ Johnson).
3/24/03	Brewers	Acquired C Javier Valentín for OF Jason Conti.
7/31/03	Royals	Traded RHP Al Levine for cash.
11/21/03	Cardinals	Acquired 1B Tino Martinez for RHP Evan Rust and 1B John-Paul Davis.
12/14/03	Astros	Acquired INF Geoff Blum for RHP Brandon Backe.
12/14/03	Blue Jays, Rockies	Toronto sent LHP Mark Hendrickson to Tampa Bay and a player to be named (RHP Sandy Nin) to Colorado. Colorado sent RHP Justin Speier to Toronto. Tampa Bay sent RHP Joe Kennedy to Colorado.
4/3/04	Dodgers	Acquired INF/OF Jason Romano for INF Antonio Pérez.
6/28/04	Royals	Traded INF/OF José Bautista for cash.
7/30/04	Mets	Acquired LHP Scott Kazmir and RHP José Díaz for RHP Victor Zambrano and RHP Bartolomé Fortunato.
12/12/04	Blue Jays	Acquired C Kevin Cash for RHP Chad Gaudin.
12/13/04	Diamondbacks	Acquired RHP Angel Garcia (selected by Arizona in the Rule 5 Draft) from Minnesota for cash.
2/6/05	Diamondbacks	Acquired LHP Casey Fossum for OF José Cruz Jr. and cash.
3/31/05	Braves	Acquired INF Nick Green for RHP Jorge Sosa.
12/7/05	Padres	Acquired 3B Sean Burroughs for RHP Dewon Brazelton.



DATE	TEAM	TRADE
12/7/05	Padres	Traded RHP Steve Andrade (selected in the Rule 5 Draft from Toronto) for cash.
12/19/05	Angels	Acquired C Josh Paul for INF Travis Schlichting.
1/14/06	Dodgers	Acquired RHP Edwin Jackson and LHP Chuck Tiffany for RHP Danys Báez, RHP Lance Carter and a player to be named.
4/6/06	Mariners	Acquired RHP Marcos Carvajal for RHP Jose de la Cruz.
4/28/06	Giants	Acquired RHP Tyler Walker for RHP Carlos Hines.
6/20/06	Royals	Acquired LHP J.P. Howell for OF Joey Gathright and INF Fernando Cortez.
6/27/06	Dodgers	Acquired RHP Jae Seo, C Dioner Navarro and a player to be named
		(OF Justin Ruggiano) for LHP Mark Hendrickson, C Toby Hall and cash.
7/12/06	Astros	Acquired RHP Mitch Talbot and SS Ben Zobrist for INF Aubrey Huff and cash.
7/31/06	Dodgers	Acquired INF Joel Guzmán and OF Sergio Pedroza for SS Julio Lugo.
8/24/06	Padres	Acquired RHP Evan Meek and a player to be named (RHP Dale Thayer) for OF Russell Branyan.
12/7/06	Athletics	Traded OF Ryan Goleski (selected in the Rule 5 Draft from Cleveland) for cash.
1/2/07	Reds	Acquired INF Brendan Harris for cash.
2/13/07	Cubs	Acquired RHP Jae Kuk Ryu for OF Andrew Lopez and RHP Greg Reinhard.
7/27/07	Brewers	Acquired RHP Grant Balfour for RHP Seth McClung.
7/28/07	Astros	Acquired RHP Dan Wheeler for INF Ty Wigginton.
7/28/07	Reds	Acquired RHP Calvin Medlock and LHP Brian Shackelford for INF Jorge Cantú, OF Shaun Cumberland and cash.
11/20/07	Phillies	Traded OF Chris Snelling for cash.
11/28/07	Twins	Acquired RHP Matt Garza, SS Jason Bartlett and RHP Eduardo Morlan
		for OF Delmon Young, INF Brendan Harris and OF Jason Pridie.
11/28/07	Mets	Traded RHP Brian Stokes for cash.
12/3/07	Nationals	Acquired LHP Glenn Gibson for OF Elijah Dukes.
12/6/07	Cubs	Traded RHP Tim Lahey (selected in the Rule 5 Draft from Minnesota) for cash.
1/17/08	Braves	Acquired INF Willy Aybar and INF Chase Fontaine for LHP Jeff Ridgway.
4/22/08	Brewers	Acquired OF Gabe Gross for RHP Josh Butler.
8/7/08	Orioles	Acquired RHP Chad Bradford for cash.
12/10/08	Tigers	Acquired OF Matt Joyce for RHP Edwin Jackson.
2/9/09	Indians	Acquired INF Isaias Velasquez for RHP Juan Salas.
4/5/09	Rockies	Acquired RHP Aneury Rodriguez for RHP Jason Hammel.
7/2/09	Indians	Acquired RHP John Meloan for RHP Winston Abreu.
8/7/09	Orioles	Acquired C Gregg Zaun for a player to be named (INF Rhyne Hughes).
8/28/09	Angels	Acquired 2B Sean Rodríguez, LHP Álex Torres and 3B Matt Sweeney for LHP Scott Kazmir.
11/3/09	Pirates	Acquired RHP Jesse Chavez for 2B Akinori Iwamura.
12/2/09	Indians	Acquired C Kelly Shoppach for a player to be named (RHP Mitch Talbot).
12/11/09	Braves	Acquired RHP Rafael Soriano for RHP Jesse Chavez.
7/31/10	Diamondbacks	Acquired RHP Chad Qualls for a player to be named (RHP Matt Gorgen).
12/17/10	Padres	Acquired INF Cole Figueroa, RHP Brandon Gomes, LHP Cesar Ramos and RHP Adam Russell for SS Jason Bartlett and cash.
1/8/11	Cubs	Acquired RHP Chris Archer, C Robinson Chirinos, OF Sam Fuld, OF Brandon Guyer and SS Hak-Ju Lee for RHP Matt Garza, OF Fernando Perez and LHP Zachary Rosscup.
11/27/11	Mariners	Acquired RHP Josh Lueke and cash for C John Jaso.
12/12/11	Marlins	Acquired RHP Burke Badenhop for C Jake Jefferies.
1/30/12	Indians	Traded INF Russ Canzler for cash.
5/16/12	Phillies	Acquired OF Rich Thompson for OF Kyle Hudson.
5/21/12	Pirates	Acquired INF Drew Sutton for cash.
7/24/12	Diamondbacks	Acquired INF Ryan Roberts for INF Tyler Bortnick.
8/31/12	Astros	Acquired OF Ben Francisco for a player to be named (LHP Theron Geith).
12/1/12	Brewers	Acquired OF Raul Mondesi Jr. for RHP Burke Badenhop.
12/4/12	Marlins	Acquired SS Yunel Escobar for INF Derek Dietrich.
12/9/12	Royals	Acquired OF Wil Myers, RHP Jake Odorizzi, LHP Mike Montgomery and
		3B Patrick Leonard for RHP James Shields, RHP Wade Davis and a player to
		be named (INF Elliot Johnson).



DATE	TEAM	TRADE
2/14/13	Rockies	Traded SS Reid Brignac for cash.
3/27/13	Angels	Acquired RHP Steve Geltz for RHP Dane De La Rosa.
4/5/13	Athletics	Traded C Stephen Vogt for cash.
4/8/13	Rangers	Traded C Robinson Chirinos for cash.
4/16/13	Rangers	Acquired LHP Jeff Beliveau for cash.
7/29/13	White Sox	Acquired RHP Jesse Crain for two players to be named (LHP Sean Bierman, INF Ben Kline) and cash.
8/23/13	Nationals	Acquired OF David DeJesus for a player to be named (LHP Matthew Spann).
12/3/13	Reds, Diamondbacks	Cincinnati sent C Ryan Hanigan to Tampa Bay. Arizona sent RHP Heath Bell and cash to Tampa Bay and LHP David Holmberg to Cincinnati. Tampa Bay sent RHP Justin Choate and a player to be named (OF Todd Glaesmann) to Arizona.
1/22/14	Padres	Acquired RHP Matt Andriese, RHP Brad Boxberger, INF Logan Forsythe, RHP Matt Lollis and INF Maxx Tissenbaum for RHP Jesse Hahn and LHP Álex Torres.
2/13/14	Nationals	Acquired RHP Nate Karns for C José Lobaton, LHP Felipe Rivero and OF Drew Vettleson.
7/31/14	Tigers, Mariners	Detroit sent LHP Drew Smyly and SS Willy Adames to Tampa Bay and OF Austin Jackson to Seattle. Seattle sent INF Nick Franklin to Tampa Bay. Tampa Bay sent LHP David Price to Detroit.
11/5/14	Angels	Acquired RHP Mark Sappington for LHP Cesar Ramos.
11/14/14	Diamondbacks	Acquired INF Andrew Velazquez and OF Justin Williams for RHP Jeremy Hellickson.
11/20/14	Dodgers	Acquired RHP José Dominguez and RHP Greg Harris for RHP Joel Peralta and LHP Adam Liberatore.
12/9/14	Pirates	Acquired a player to be named (RHP Buddy Borden) for INF/OF Sean Rodriguez.
12/16/14	Angels	Acquired RHP Kevin Jepsen for OF Matt Joyce.
12/19/14	Padres, Nationals	San Diego sent C René Rivera, RHP Burch Smith and 1B/OF Jake Bauers to Tampa Bay and RHP Joe Ross and a player to be named (INF Trea Turner) to Washington. Washington sent OF Steven Souza Jr. and LHP Travis Ott to Tampa Bay. Tampa Bay sent OF Wil Myers, C Ryan Hanigan, LHP Jose Castillo and RHP Gerardo Reyes to San Diego.
1/10/15	Athletics	Acquired C/DH John Jaso, INF Daniel Robertson, OF Boog Powell and cash for INF/OF Ben Zobrist and INF Yunel Escobar.
3/31/15	Mariners	Acquired RHP Erasmo Ramirez for LHP Mike Montgomery.
4/27/15	Dodgers	Acquired LHP Xavier Cedeño for cash.
6/25/15	Angels	Acquired 1B Marc Krauss for RHP Kyle Winkler.
7/28/15	Angels	Acquired RHP Eduar Lopez for OF David DeJesus.
7/31/15	Twins	Acquired RHP Chih-Wei Hu and RHP Alexis Tapia for RHP Kevin Jepsen.
11/5/15	Mariners	Acquired RHP Danny Farquhar, INF Brad Miller and 1B/OF Logan Morrison for RHP Nate Karns, OF Boog Powell and LHP C.J. Riefenhauser.
12/3/15	Astros	Acquired C Hank Conger for cash.
1/28/16	Rockies	Acquired OF Corey Dickerson and 3B Kevin Padlo for LHP Jake McGee and RHP German Márquez.
6/24/16	Twins	Acquired OF Oswaldo Arcia for cash.
8/1/16	Indians	Acquired OF Nathan Lukes and RHP Jhon Salinas for OF Brandon Guyer.
8/1/16	Orioles	Acquired C Jonah Heim for INF Steve Pearce.
8/1/16	Giants	Acquired SS Matt Duffy, RHP Michael Santos and SS Lucius Fox for LHP Matt Moore.
11/2/16	Reds	Acquired LHP John Lamb for cash.
11/18/16	Mariners	Acquired 1B Dalton Kelly, RHP Andrew Kittredge and RHP Dylan Thompson for INF/OF Richie Shaffer and INF/OF Taylor Motter.
1/11/17	Mariners	Acquired OF Mallex Smith, SS Carlos Vargas and LHP Ryan Yarbrough for LHP Drew Smyly.
1/18/17	Tigers	Acquired a player to be named (RHP Drew Smith) for OF Mikie Mahtook.
1/23/17	Dodgers	Acquired RHP José De León for 2B Logan Forsythe.
2/7/17	Nationals	Acquired RHP Jeffery Rosa for LHP Enny Romero.
5/18/17	Indians	Acquired INF Michael Martínez for cash.
6/9/17	Phillies	Acquired INF Taylor Featherston for cash.
6/17/17	Athletics	Acquired INF Trevor Plouffe for cash.
6/26/17	Marlins	Acquired SS Adeiny Hechavarria for RHP Ethan Clark and OF Braxton Lee.
7/22/17	Dodgers	Acquired RHP Sergio Romo for cash.



OPPONENTS

DATE	TEAM	TRADE
7/27/17	White Sox	Acquired LHP Dan Jennings for 1B Casey Gillaspie.
7/27/17	Mets	Acquired 1B Lucas Duda for RHP Drew Smith.
7/28/17	Mariners	Acquired RHP Steve Cishek and cash for RHP Erasmo Ramirez.
7/31/17	Orioles	Acquired RHP Tobias Myers for INF Tim Beckham.
8/6/17	Mariners	Acquired LHP Anthony Misiewicz, INF/OF Luis Rengifo and a player to be named (INF Osmy Gregorio) for RHP Ryan Garton and C Mike Marjama.
11/30/17	Diamondbacks	Acquired RHP Curtis Taylor for RHP Brad Boxberger.
12/11/17	Athletics	Acquired INF Joey Wendle for a player to be named (C Jonah Heim).
12/12/17	Padres	Acquired INF Ryan Schimpf for INF Deion Tansel.
12/20/17	Giants	Acquired INF Christian Arroyo, LHP Matt Krook, OF Denard Span and RHP Stephen Woods Jr. for 3B Evan Longoria.
2/17/18	Angels	Acquired 1B C.J. Cron for a player to be named (INF Luis Rengifo).
2/17/18	Twins	Acquired RHP Jermaine Palacios for RHP Jake Odorizzi.
2/20/18	Diamondbacks,	Arizona sent LHP Anthony Banda and two players to be named (RHP Sam McWil-
	Yankees	liams, LHP Colin Poche) to Tampa Bay and INF Brandon Drury to New York-AL. New York sent INF Nick Solak to Tampa Bay and RHP Taylor Widener to Arizona. Tampa Bay sent OF Steven Souza Jr. to Arizona.
2/22/18	Pirates	Acquired RHP Daniel Hudson and INF Tristan Gray for OF Corey Dickerson.
3/27/18	Indians	Acquired OF Rob Refsnyder for cash.
4/10/18	Diamondbacks	Acquired OF Jeremy Hazelbaker for cash.
5/25/18	Mariners	Acquired RHP Andrew Moore and RHP Tommy Romero for RHP Alex Colomé, OF Denard Span and cash.
5/25/18	Athletics	Acquired RHP Wilmer Font for RHP Peter Bayer.
6/10/18	Brewers	Acquired 1B Ji-Man Choi for INF Brad Miller and cash.
7/14/18	Phillies	Acquired LHP Hoby Milner for cash.
7/25/18	Red Sox	Acquired LHP Jalen Beeks for RHP Nathan Eovaldi.
7/25/18	Diamondbacks	Acquired C Michael Perez and RHP Brian Shaffer for RHP Matt Andriese.
7/26/18	Braves	Traded LHP Jonny Venters for an international signing slot.
7/31/18	Cardinals	Acquired OF Tommy Pham and international slot money for LHP Genesis Cabrera, RHP Roel Ramirez and OF Justin Williams.
7/31/18	Phillies	Traded C Wilson Ramos for cash.
7/31/18	Pirates	Acquired RHP Tyler Glasnow, OF Austin Meadows and a player to be named (RHP Shane Baz) for RHP Chris Archer.
8/6/18	Pirates	Acquired RHP Matt Seelinger for SS Adeiny Hechavarria.
11/8/18	Mariners	Acquired OF Guillermo Heredia, LHP Michael Plassmeyer and C Mike Zunino for OF Jake Fraley and OF Mallex Smith.
12/13/18	Indians,	Cleveland sent INF Yandy Díaz and RHP Cole Sulser to Tampa Bay and DH Edwin
	Mariners	Encarnación and a Competitive Balance Round B draft selection to Seattle. Seattle sent 1B Carlos Santana and cash to Cleveland. Tampa Bay sent 1B Jake Bauers to Cleveland and cash to Seattle.
12/21/18	Athletics,	Oakland sent RHP Emilio Pagán and a Competitive Balance Round A draft selection
	Rangers	to Tampa Bay and INF Eli White and cash to Texas. Texas sent INF Jurickson Profar to Oakland and RHP Rollie Lacy to Tampa Bay. Tampa Bay sent LHP Kyle Bird, LHP Brock Burke and RHP Yoel Espinal to Texas.
1/4/19	Blue Jays	Acquired RHP Oliver Drake for cash.
1/8/19	Dodgers	Acquired RHP Caleb Sampen for RHP Jaime Schultz.
3/30/19	Pirates	Acquired RHP Aaron Slegers for cash.
5/6/19	Mets	Acquired a player to be named (RHP Neraldo Catalina) for RHP Wilmer Font.
5/10/19	Dodgers	Acquired C Travis d'Arnaud for cash.
5/16/19	Giants	Acquired C Erik Kratz and cash for a player to be named (RHP Matt Seelinger).
7/3/19	Dodgers	Acquired RHP Nathan Witt for RHP Casey Sadler.
7/3/19	Indians	Traded INF/OF Andrew Velazquez for international bonus pool money.
7/13/19	Rangers	Acquired RHP Pete Fairbanks for INF Nick Solak.
7/28/19	Indians	Acquired OF Ruben Cardenas and international slot money for
7/28/19	Blue Jays	INF Christian Arroyo and RHP Hunter Wood.  Acquired INF Eric Sogard for two players to be named
		(RHP Edisson González, RHP Curtis Taylor).
7/31/19	Brewers	Acquired 1B Jesús Aguilar for RHP Jake Faria.

DATE	TEAM	TRADE
7/31/19	Dodgers	Acquired OF Niko Hulsizer for LHP Adam Kolarek.
7/31/19	Giants	Acquired LHP Jacob Lopez for 1B/OF Joe McCarthy.
7/31/19	Marlins	Acquired RHP Nick Anderson and RHP Trevor Richards for
		OF Jesús Sánchez and RHP Ryne Stanek.
11/20/19	Reds	Traded RHP José De León for cash.
11/27/19	Reds	Acquired 1B/OF Brian O'Grady for cash.
12/6/19	Padres	Acquired INF Xavier Edwards, OF Hunter Renfroe and a player to be named
		(INF Esteban Quiroz) for INF Jake Cronenworth and OF Tommy Pham.
1/9/20	Astros	Acquired RHP Peyton Battenfield and OF Cal Stevenson for RHP Austin Pruitt.
1/9/20	Cardinals	Acquired OF Randy Arozarena, 1B/DH José Martínez and a Competitive Balance
		Round A draft selection for LHP Matthew Liberatore, C Edgardo Rodriguez and
		a Competitive Balance Round B draft selection.
2/8/20	Padres	Acquired OF Manuel Margot and C/OF Logan Driscoll for RHP Emilio Pagán.
8/18/20	Phillies	Acquired RHP Édgar García for a player to be named (RHP Rodolfo Sánchez).
8/23/20	Giants	Traded INF Daniel Robertson for cash.
8/27/20	Royals	Acquired OF Brett Phillips for INF/OF Lucius Fox.
8/28/20	Reds	Acquired LHP Cody Reed for RHP Riley O'Brien.
8/30/20	Cubs	Traded 1B/DH José Martínez for a player to be named (SS Pedro Martínez) and cash.
8/31/20	Giants	Traded LHP Anthony Banda for cash.
12/10/20	Rangers	Acquired C/OF Heriberto Hernández, INF Osleivis Basabe and OF Alexander Ovalles
		for 1B/3B Nate Lowe, 1B Jake Guenther and a player to be named (OF Carl Chester).
12/29/20	Phillies	Acquired RHP Garrett Cleavinger for LHP José Alvarado.
12/29/20	Padres	Acquired C Blake Hunt, C Francisco Mejía, RHP Luis Patiño and
		RHP Cole Wilcox for LHP Blake Snell.
2/8/21	Angels	Traded RHP Aaron Slegers for a player to be named or cash.
2/17/21	Red Sox	Acquired RHP Chris Mazza, LHP Jeffrey Springs and cash for C Ronaldo Hernández
		and INF Nick Sogard.
2/17/21	Marlins	Acquired 1B Evan Edwards for RHP John Curtiss.

#### DID YOU KNOW?

# PLAYERS TO HOMER IN THEIR FIRST AT-BAT WITH THE RAYS

PLAYER	DATE	PITCH COUNT
Bubba Trammell	April 3, 1998 vs. CWS	0-2 pitch off James Baldwin
Esteban Yan [1][2]	June 5, 2000 at NYM	first pitch off Bobby J. Jones
Gerald Williams [2]	April 3, 2000 at MIN	first pitch off Brad Radke
Terry Shumpert <sup>[2]</sup>	March 31, 2003 vs. BOS	1-0 pitch off Alan Embree
George Lombard [2]	April 19, 2003 at BAL	1-0 pitch off Rodrigo López
Kevin Cash <sup>[2]</sup>	June 15, 2005 vs. MIL	first pitch off Victor Santos
Elijah Dukes	April 2, 2007 at NYY	1-1 pitch off Carl Pavano
Brendan Harris	April 7, 2007 vs. TOR	1-2 pitch off Tomo Ohka
Dan Johnson <sup>[2]</sup>	Sep 10, 2008 at BOS	3-2 pitch off Jonathan Papelbon
Brandon Guyer [1][2]	May 6, 2011 at BAL	3-1 pitch off Zack Britton
Brandon Allen	April 26, 2012 vs. LAA	2-2 pitch off Jordan Walden
Ryan Roberts	July 25, 2012 at BAL	first pitch off Miguel González
Jake Elmore [2]	April 22, 2015 vs. BOS	2-2 pitch off Edward Mujica
Shane Peterson <sup>[2]</sup>	April 14, 2017 at BOS	2-2 pitch off Rick Porcello

[1] FIRST MAJOR LEAGUE PLATE APPEARANCE [2] FIRST PA WITH RAYS





## **2020 TRANSACTIONS**

#### March

- 8 Optioned INF Vidal Bruján, INF/OF Lucius Fox, C Ronaldo Hernández, RH Brent Honeywell Jr. and INF Kevin Padlo to the minor leagues; reassigned RH Paul Campbell and INF Tristan Gray to minor league camp.
- 11 Reassigned 1B/OF Dalton Kelly, OF Ryan LaMarre, INF/OF Miles Mastrobuoni, C René Pinto, RH Joe Ryan and RH Tyler Zombro to minor league camp.
- 12 Reassigned RH Dylan Covey, LH Shane McClanahan, RH Deck McGuire, RH Phoenix Sanders and LH D.J. Snelten to minor league camp.
- 26 Optioned OF Randy Arozarena, LH Anthony Banda, INF/OF Mike Brosseau, 1B/3B Nate Lowe, LH/1B Brendan McKay, INF/OF Brian O'Grady and RH Trevor Richards to the minor leagues.

#### May

28 Released RH Deck McGuire and RH Brooks Pounders.

#### June

28 Announced 60-man player pool for the 2020 season.

#### July

- 16 Placed OF Austin Meadows on the COVID-19 Related IL; selected LH Aaron Loup to the major league roster.
- 18 Released C/OF Chris Herrmann and OF Ryan LaMarre.
- 21 Traded the unrestricted rights to Rule 5 Draft selection RH Stephen Woods Jr. to the Kansas City Royals for a player to be named (OF Michael Gigliotti); placed LH Colin Poche (torn left UCL) on the 45-day IL; selected C Kevan Smith to the major league roster; sent RH Dylan Covey to the Red Sox per the assignment clause in his minor league contract.
- 23 Optioned INF Daniel Robertson to the alternate training site; assigned OF Randy Arozarena to the alternate training site and placed him on the COVID-19 Related IL; assigned LH Anthony Banda, 1B/3B Nate Lowe and LH/1B Brendan McKay to the alternate training site; recalled INF/OF Mike Brosseau and RH Trevor Richards to the active roster; selected RH Ryan Thompson to the major league roster.
- 24 Added C René Pinto to the 60-man player pool; placed RH Diego Castillo on the paternity list; recalled INF Daniel Robertson from the alternate training site.

### Opening Day Roster

### Pitchers (15)

LH José Alvarado, RH Nick Anderson, LH Jalen Beeks, RH Yonny Chirinos, RH Oliver Drake, RH Pete Fairbanks, RH Tyler Glasnow, RH Andrew Kittredge, LH Aaron Loup, RH Charlie Morton, RH Trevor Richards, RH Chaz Roe, LH Blake Snell, RH Ryan Thompson, LH Ryan Yarbrough

### Catchers (3)

Michael Perez, Kevan Smith, Mike Zunino

### Infielders (8)

Willy Adames, Mike Brosseau, Ji-Man Choi, Yandy Díaz, Brandon Lowe, José Martínez, Daniel Robertson, Joey Wendle

### Outfielders (4)

Kevin Kiermaier, Manuel Margot, Hunter Renfroe, Yoshi Tsutsugo

### 10-Day IL (2)

OF Austin Meadows, LH Colin Poche

- 27 Optioned INF Daniel Robertson to the alternate training site; reinstated RH Diego Castillo from the paternity list.
- 28 Added C/OF Brett Sullivan to the 60-man player pool; added LH Anthony Banda and INF Daniel Robertson to the taxi squad.

#### Auaust

- 1 Placed C Kevan Smith on the COVID-19 Related IL, recalled INF Daniel Robertson from the alternate training site.
- 2 Optioned INF Daniel Robertson to the alternate training site; reinstated C Kevan Smith from the COVID-19
  Related II
- 4 Optioned RH Trevor Richards to the alternate training site; placed OF Manuel Margot on the bereavement list; reinstated OF Austin Meadows from the COVID-19 Related IL; recalled INF/OF Brian O'Grady from the alternate training site.



- 6 Optioned INF/OF Brian O'Grady and RH Ryan Thompson to the alternate training site; placed RH Yonny Chirinos (right triceps inflammation) on the 10-day IL, retroactive to Aug 3; recalled RH Trevor Richards from the alternate training site.
- 7 Reinstated OF Manuel Margot from the bereavement list and placed him on the COVID-19 Related IL (intake screening); placed LH José Alvarado on the paternity list; selected LH Sean Gilmartin to the major league roster.
- 8 Added RH Ryan Thompson per MLB's 29th Man Rule.
- 8 Returned RH Ryan Thompson per MLB's 29th Man Rule; optioned LH Sean Gilmartin to the alternate training site.
- 9 Placed RH Oliver Drake (right biceps tendinitis) on the 10-day IL; designated LH Sean Gilmartin and C Kevan Smith for assignment; reinstated OF Manuel Margot from the COVID-19 Related IL; recalled RH Ryan Thompson from the alternate training site; selected RH John Curtiss to the major league roster; added LH Anthony Banda, C Ronaldo Hernández, 1B/OF Brian O'Grady, INF Daniel Robertson and RH Aaron Slegers to the taxi squad.
- 10 Placed RH Charlie Morton (right shoulder inflammation) on the 10-day IL; reinstated LH José Alvarado from the paternity list; added LH Anthony Banda, C Ronaldo Hernández, 1B/OF Brian O'Grady, INF Daniel Robertson and RH Aaron Slegers to the taxi squad.
- 11 Outrighted LH Sean Gilmartin to the alternate training site.
- 12 Placed RH Andrew Kittredge (right UCL sprain) on the 45-day IL; selected RH Aaron Slegers to the major league roster; outrighted C Kevan Smith to the alternate training site.
- 13 Optioned RH Aaron Slegers to the alternate training site; recalled LH Anthony Banda from the alternate training site.
- 14 Added INF Xavier Edwards to the 60-man player pool.
- 15 Placed LH José Alvarado (left shoulder inflammation) on the 10-day IL; recalled RH Aaron Slegers from the alternate training site.
- 16 Added RH Sam McWilliams to the taxi squad; reinstated RH Yonny Chirinos (right triceps inflammation) from the 10-day IL and added him to the active roster per MLB's 29th Man Rule.
- 17 Optioned RH Aaron Slegers to the alternate training site.
- 18 Designated INF Daniel Robertson for assignment; acquired RH Édgar García from the Philadelphia Phillies in exchange for a player to be named or cash considerations and assigned him to the alternate training site; signed LH Dietrich Enns to a minor league contract and added him to the 60-man player pool.
- 19 Added LH Sean Gilmartin to the taxi squad; placed RH Yonny Chirinos (torn right UCL) on the 10-day IL, retroactive to Aug 17; recalled RH Aaron Slegers from the alternate training site.
- 22 Added LH Josh Fleming to the taxi squad; placed RH Chaz Roe (right elbow soreness) on the 10-day IL, retroactive to Aug 20; transferred RH Yonny Chirinos (torn right UCL) to the 45-day IL; selected LH Sean Gilmartin to the major league roster.
- 23 Placed RH Nick Anderson (right forearm inflammation) on the 10-day IL, retroactive to Aug 20; designated LH Sean Gilmartin for assignment; selected LH Josh Fleming to the major league roster; recalled RH Édgar García from the alternate training site; traded INF Daniel Robertson to the San Francisco Giants for a player to be named or cash considerations.
- 25 Outrighted LH Sean Gilmartin to the alternate training site.
- 26 Placed LH Jalen Beeks (left elbow sprain) on the 45-day IL; selected LH Ryan Sherriff to the major league roster.
- 27 Added RH Brent Honeywell Jr. to the 60-man player pool; acquired OF Brett Phillips from the Kansas City Royals in exchange for INF/OF Lucius Fox.
- 28 Added LH Dietrich Enns, C Ronaldo Hernández, INF Nate Lowe, RH Sam McWilliams and INF/OF Brian O'Grady to the taxi squad; added RH Riley O'Brien to the 60-man player pool; acquired LH Cody Reed from the Cincinnati Reds in exchange for RH Riley O'Brien; placed OF Brett Phillips on the COVID-19 Related IL (intake screening).
- 29 Placed LH Ryan Yarbrough (left groin tightness) on the 10-day IL; placed C Mike Zunino (left oblique strain) on the 10-day IL, retroactive to Aug 26; transferred RH Chaz Roe (right elbow soreness) to the 45-day IL; selected C Kevan Smith to the major league roster; recalled INF/OF Brian O'Grady from the alternate training site.
- 30 Traded 1B/DH José Martínez to the Chicago Cubs in exchange for a player to be named (INF Pedro Martínez) and a player to be named or cash considerations; recalled OF Randy Arozarena from the alternate training site.
- 31 Designated LH Anthony Banda for assignment and traded him to the San Francisco Giants in exchange for cash considerations; reinstated LH/1B Brendan McKay from COVID-19 Related Rehab and kept him on option at the alternate training site; added LH Cody Reed to the active roster.

#### September

- 1 Added INF **Greg Jones** to the 60-man player pool; placed INF **Yandy Díaz** (right hamstring strain) on the 10-day IL; recalled 1B/3B **Nate Lowe** from the alternate training site.
- 2 Optioned INF/OF Brian O'Grady to the alternate training site; reinstated RH Charlie Morton (right shoulder inflammation) from the 10-day IL.
- 3 Optioned RH Édgar García to the alternate training site.



- 4 Optioned LH Ryan Sherriff to the alternate training site; transferred LH José Alvarado (left shoulder inflammation) to the 45-day IL; reinstated OF Brett Phillips from the COVID-19 Related IL (intake screening); reinstated RH Nick Anderson (right forearm inflammation) from the 10-day IL.
- 7 Optioned RH Trevor Richards to the alternate training site; reinstated LH Ryan Yarbrough (left groin tightness) from the 10-day IL; added INF Vidal Bruján, LH Sean Gilmartin, C Ronaldo Hernández and INF Kevin Padlo to the taxi squad.
- 9 Added RH Seth Johnson and INF Ford Proctor to the 60-man player pool.
- 10 Placed LH Cody Reed (left pinky finger irritation) on the 10-day IL, retroactive to Sep 7; recalled LH Ryan Sherriff from the alternate training site; acquired INF Pedro Martínez from the Chicago Cubs as one of the players to be named in the Aug 30 trade and added him to the 60-man player pool.
- 12 Acquired OF Michael Gigliotti from the Kansas City Royals as the player to be named in the July 21 trade and added him to the 60-man player pool; placed INF Pedro Martínez on the alternate training site COVID-19 Related IL (intake screening).
- 15 Placed 1B Ji-Man Choi (left hamstring strain) on the 10-day IL, retroactive to Sep 13; reinstated RH Oliver Drake (right biceps tendinitis) from the 10-day IL.
- 17 Added RH Trevor Richards per MLB's 29th Man Rule; added LH Dietrich Enns, RH Édgar García, LH Sean Gilmartin, C Ronaldo Hernández and INF/OF Brian O'Grady to the taxi squad.
- 17 Returned RH Trevor Richards per MLB's 29th Man Rule.
- 18 Transferred LH Cody Reed (left pinky finger irritation) to the 45-day IL; placed OF Austin Meadows (left oblique strain) on the 10-day IL; selected LH Sean Gilmartin to the major league roster.
- 20 Optioned LH Sean Gilmartin to the alternate training site; reinstated C Mike Zunino (left oblique strain) from the 10-day IL.

#### Rays on the Injured List

LH José Alvarado (39, left shoulder inflammation, 28-11), RH Nick Anderson (13, right forearm inflammation, 10-3), LH Jalen Beeks (28, left elbow sprain, 19-9), RH Yonny Chirinos (12, right triceps inflammation, 9-3; 37, torn right UCL, 26-11), 1B Ji-Man Choi (14, left hamstring strain, 10-4), INF Yandy Díaz (24, right hamstring strain, 15-9), RH Oliver Drake (32, right biceps tendinitis, 23-9), RH Andrew Kittredge (42, right UCL sprain, 30-12), OF Manuel Margot (3, COVID-19 Related IL, 2-1), OF Austin Meadows (10, COVID-19 Related IL, 4-6; 9, left oblique strain, 7-2), RH Charlie Morton (21, right shoulder inflammation, 17-4), OF Brett Phillips (6, COVID-19 Related IL, 5-1), LH Colin Poche (60, torn left UCL, 40-20), LH Cody Reed (19, left pinky finger irritation, 12-7), RH Chaz Roe (35, right elbow soreness, 24-11), C Kevan Smith (1, COVID-19 Related IL, 0-1), LH Ryan Yarbrough (9, left groin tightness, 6-3), C Mike Zunino (22, left oblique strain, 15-7)

### **DID YOU KNOW?**

## YOUNGEST RAYS ALL-TIME, AT TIME OF DEBUT

PLAYER	AGE
B.J. Upton	19 years, 11 months, 10 days
Chad Gaudin	20 years, 4 months, 8 days
Scott Kazmir	20 years, 7 months, 1 day
Carl Crawford	20 years, 11 months, 15 days
Delmon Young	20 years, 11 months, 15 days
Rocco Baldelli	21 years, 6 months, 6 days
José Alvarado	21 years, 11 months, 12 days
Seth McClung	22 years, 1 month, 24 days
Matt Moore	22 years, 2 months, 27 days





# **2020 DAY-BY-DAY**

2 7/25 vs. TOR W, 4-1 Yarbrough (1-0) Gaviglio (0-1) Drake (1) 1-1 T-1/-3 3 7/26 vs. TOR W, 6-5 (10) Roe (1-0) Fallogueli (0-1) 2-1 T-1/+1.0 4 7/27 vs. ATL W, 14-5 Castillo (1-0) Folloguelic (0-1) 2-1 T-1/+1.0 5 7/28 vs. ATL W, 14-5 Castillo (1-0) Folloguelic (0-1) 3-1 1/+1.0 5 7/28 vs. ATL W, 14-5 Castillo (1-0) Folloguelic (0-1) Parke (2) 4-1 1/+1.0 6 7/29 at ATL L, 4-7 O'Day (1-0) Drake (0-1) Melancon (1) 4-2 T-1/- 7 7/30 at ATL L, 3-6 Fry (1-0) Tarbrough (0-1) Melancon (2) 4-3 2-1/- 8 7/31 at BAL L, 3-6 Fry (1-0) Fairbanks (1-1) Sulser (2) 4-4 T-2/-2.0 9 8/1 at BAL L, 4-5 (11) Lakins (1-0) Drake (0-2) 4-5 T-3/-3.0 8/3 - OFF (1) Lakins (1-0) Drake (0-2) 4-5 T-3/-3.0 8/3 - OFF (1) Drake (0-2) 4-5 T-3/-3.0 8/3 - OFF (1) Lakins (1-0) Drake (0-2) 4-5 T-3/-3.0 8/3 - OFF (1) Sulser (3) 4-6 4/-4.0 8/3 - OFF (1) Sulser (3) 4-6 4/-4.0 8/3 - Vs. NYY - Rescheduled for August 8 (Schedule change due to COVID-19 pandemic (1-0) Solve (1-0) So	#	GAME	FINAL	WINNER	LOSER	SAVE	W-L	POS. GA/GB
3 7/26 vs. TOR W, 6-5 (10) Roe (1-0) Yamsguchi (0-1) - 2-1 T-1/+1.6 4 7/27 vs. ATL W, 14-5 Castillo (1-0) Foltynewicz (0-1) - 3-1 1/+0.5 5 7/28 vs. ATL W, 5-2 Fairbanks (1-0) Wight (0-1) Drake (2) 4-1 1/+0.5 6 7/29 at ATL L, 4-7 O'Day (1-0) Drake (0-1) Melancon (1) 4-2 T-1/- 7 7/30 at ATL L, 1-2 Fried (1-0) Yarbrough (0-1) Melancon (2) 4-3 2/-1.0 8 7/31 at BAL L, 3-6 Fry (1-0) Fairbanks (1-1) Sulser (2) 4-4 T-2/-2.0 9 8/1 at BAL L, 4-5 (11) Lakins (1-0) Drake (0-2) - 4-5 T-3/-3.0 10 8/2 at BAL L, 1-5 Phillips (1-0) Beeks (0-1) Sulser (3) 4-6 4/-4.0 8/3 - OFF (1) Lakins (1-0) Drake (0-2) - 4-5 T-3/-3.0 11 8/4 vs. BOS W, 5-1 Morton (1-1) Eovaldi (1-1) Anderson (1) 5-6 3/-4.0 12 8/5 vs. BOS L, 0-5 Pérez (2-1) Yarbrough (0-2) - 5-7 4/-4.5 13 8/7 vs. NYY Rescheduled for August 8 (Schedule change due to COVID-19 pandemic) 5-7 T-2/-4.0 14 8/6 vs. NYY Rescheduled for August 8 (Schedule change due to COVID-19 pandemic) 5-7 T-2/-4.0 15 8/8 vs. NYY W, 4-0 Roe (2-0) Ottawino (2-1 - 6-7 T-2/-4.0 16 8/9 vs. NYY W, 4-3 Thompson (1-0) Britton (0-1) - 6-8 3/-4.0 17 8/10 at BOS W, 8-7 Loup (1-0) Springs (0-1) Kittedge (1) 9-8 2/-1.5 18 8/11 at BOS W, 8-2 Curtis (1-0) Perez (2-2) - 10-8 2/-1.5 18 8/11 at BOS W, 8-2 Curtis (1-0) Perez (2-2) - 10-8 2/-1.5 18 8/11 at BOS W, 8-2 Loup (1-0) Springs (0-1) Kittedge (1) 9-8 2/-1.5 18 8/14 at TOR L, 4-12 Font (1-1) Thompson (1-1) Roaderson (3) 13-9 T-2/-2.0 18 8/14 at TOR W, 7-5 (8) Loup (2-0) Romano (1-1) Roaderson (3) 13-9 T-2/-2.0 18 8/15 at TOR W, 3-2 Loup (2-0) Romano (1-1) Roaderson (3) 13-9 T-2/-2.0 18 8/15 at TOR Genes suspended with Rays leading 1-0, in bottom of 4th 1-2 Roaderson (3) 13-9 T-2/-2.0 18 8/15 at TOR Genes suspended with Rays leading 1-0, in bottom of 4th 1-2 Roaderson (3) 13-9 T-2/-2.0 18 8/15 at TOR W, 5-5 (8) Loup (2-0) Romano (1-1) Roaderson (3) 13-9 T-2/-2.0 18 8/15 at TOR Genes suspended with Rays leading 1-0, in bottom of 4th 1-2 Roaderson (3) 13-9 T-2/-2.0 18 8/15 at TOR W, 5-5 (10) Hatch (1-1) Berei (1-1) Roaderson (3) 13-9 T-2/-2.0 18 8/15 at TOR W, 5-5 (1	1	7/24 vs. TOR	L, 4-6	Romano (1-0)	Morton (0-1)	Giles (1)	0-1	T-4/-1.0
14	2	7/25 vs. TOR	W, 4-1	Yarbrough (1-0)	Gaviglio (0-1)	Drake (1)	1-1	T-1/
5         7/28 vs. ATL         W, 5-2         Fairbanks (1-0)         Wright (0-1)         Drake (2)         4-1         1/+1.0           6         7/29 at ATL         L, 4-7         O'Day (1-0)         Drake (0-1)         Melancon (1)         4-2         T-1/	3	7/26 vs. TOR	W, 6-5 (10)	Roe (1-0)	Yamaguchi (0-1)		2-1	T-1/+1.0
6 7/29 at ATL L, 4-7 O'Day (1-0) Drake (0-1) Melancon (1) 4-2 T-1/- 7 7/30 at ATL L, 1-2 Fried (1-0) Yarbrough (0-1) Melancon (2) 4-3 2-1.0 8 7/31 at BAL L, 3-6 Fry (1-0) Fairbanks (1-1) Sulser (2) 4-4 T-2/-2.0  9 8/1 at BAL L, 4-5 (11) Lakins (1-0) Drake (0-2) 4-5 T-3/-3.0 10 8/2 at BAL L, 1-5 Phillips (1-0) Beeks (0-1) Sulser (2) 4-5 T-3/-3.0 11 8/4 vs. BOS W, 5-1 Morton (1-1) Eovald (1-1) Anderson (1) 5-6 3/-4.0 12 8/5 vs. BOS L, 0-5 Pérez (2-1) Yarbrough (0-2) 5-7 4/-4.5 8/6 vs. NYY - Rescheduled for August 8 (Schedule change due to COVID-19 pandemic) 5-7 T-2/-4.0 13 8/7 vs. NYY W, 1-0 Roe (2-0) Ottavino (2-1) 6-8 3/-4.0 14 8/6 vs. NYY (1) L, 4-8 Green (2-0) Glasnow (0-1) 6-8 3/-4.0 15 8/6 vs. NYY (2) W, 5-3 Fairbanks (2-1) King (0-1) Anderson (2) 7-8 3/-3.0 16 8/9 vs. NYY (2) W, 5-3 Fairbanks (2-1) King (0-1) Morton (2) 6-8 3/-4.0 17 8/10 at BOS W, 8-7 Loup (1-0) Springs (0-1) 6-8 3/-4.0 18 8/1 at BOS W, 8-7 Loup (1-0) Springs (0-1) 6-8 2/-1.5 18 8/11 at BOS W, 8-2 Curtiss (1-0) Pérez (2-2) 10-8 2/-1.5 19 8/12 at BOS W, 8-5 Sell (1-0) Godley (0-2) 11-8 2/-1.5 20 8/13 at BOS W, 17-8 Beeks (1-1) Hart (0-1) Banda (1) 12-8 2/-1.0 21 8/14 at TOR L, 4-12 Font (1-1) Thompson (1-1) Randerson (3) 13-9 T-2/-2.0 22 8/15 at TOR W, 3-2 Loup (2-0) Romano (1-1) Anderson (3) 13-9 T-2/-2.0 23 8/15 at TOR W, 7-5 (8) Loup (3-0) Font (1-2) Slegers (1) 14-9 2/-2.5 24 8/18 at NYY W, 4-3 Fairbanks (3-1) Britton (0-1) Rees (1) 1-9 2/-2.5 25 8/19 at NYY W, 4-5 Fairbanks (3-1) Britton (0-1) Curtiss (1) 1-1 (1-1	4	7/27 vs. ATL	W, 14-5	Castillo (1-0)	Foltynewicz (0-1)		3-1	1/+0.5
7	5	7/28 vs. ATL	W, 5-2	Fairbanks (1-0)	Wright (0-1)	Drake (2)	4-1	1/+1.0
8	6	7/29 at ATL	L, 4-7	O'Day (1-0)	<b>Drake</b> (0-1)	Melancon (1)	4-2	T-1/
	7	7/30 at ATL	L, 1-2	Fried (1-0)	Yarbrough (0-1)	Melancon (2)	4-3	2/-1.0
9 8/1 at BAL L, 4-5 (11) Lakins (1-0) <b>Drake</b> (0-2) 4-5 T.3/-3.0 (10 8/2 at BAL L, 1-5 Phillips (1-0) <b>Beeks</b> (0-1) Sulser (3) 4-6 4/-4.0 (1-4.0	8	7/31 at BAL	L, 3-6	Fry (1-0)	Fairbanks (1-1)	Sulser (2)	4-4	T-2/-2.0
10   8/2 at BAL				JULY 4-4 (4-	1 Home, 0-3 Road)			
8/3 · OFF (1)	9	8/1 at BAL	L, 4-5 (11)	Lakins (1-0)	Drake (0-2)		4-5	T-3/-3.0
11   8/4 vs. BOS	10	8/2 at BAL	L, 1-5	Phillips (1-0)	Beeks (0-1)	Sulser (3)	4-6	4/-4.0
12   8/5 vs. BOS		8/3 - OFF (1)					4-6	4/-4.5
8/6 vs. NYY - Rescheduled for August 8 (Schedule change due to COVID-19 pandemic)         5-7         T.2/4.0           13         8/7 vs. NYY         W, 1-0         Roe (2-0)         Ottavino (2-1          6-7         T.2/3.0           14         8/8 vs. NYY (1)         L, 4-8         Green (2-0)         Glasnow (0-1)          6-8         3/-4.0           15         8/8 vs. NYY (2)         W, 5-3         Fairbanks (2-1)         King (0-1)         Anderson (2)         7-8         3/-3.0           16         8/9 vs. NYY         W, 4-3         Thompson (1-0)         Britton (0-1)          8-8         T-2/-2.0           17         8/10 at BOS         W, 8-7         Loup (1-0)         Springs (0-1)         Kittredge (1)         9-8         2/-1.5           18         8/11 at BOS         W, 8-2         Curtiss (1-0)         Pérez (2-2)          11-8         2/-1.5           19         8/12 at BOS         W, 9-5         Snell (1-0)         Godley (0-2)          11-8         2/-1.5           19         8/13 at BOS         W, 17-8         Beeks (1-1)         Hart (0-1)         Banda (1)         12-9         7-2.20           8/13 at TOR         Guerte dwith Rays leading, 1-0, in bottom	11	8/4 vs. BOS	W, 5-1	Morton (1-1)	Eovaldi (1-1)	Anderson (1)	5-6	3/-4.0
13   8/7 vs. NYY	12	8/5 vs. BOS	L, 0-5	Pérez (2-1)	Yarbrough (0-2)		5-7	4/-4.5
14   8/8 vs. NYY(1)   L, 4-8   Green (2-0)   Glasnow (0-1)     6-8   3/-4.0		8/6 vs. NYY - Res	cheduled for A	ugust 8 (Schedule o	hange due to COVID-	19 pandemic)	5-7	T-2/-4.0
15   8/8 vs. NYY   (2)   W, 5-3   Fairbanks (2-1)   King (0-1)   Anderson (2)   7-8   3/-3.0	13	8/7 vs. NYY	W, 1-0	Roe (2-0)	Ottavino (2-1		6-7	T-2/-3.0
16         8/9 vs. NYY         W, 4-3         Thompson (1-0)         Britton (0-1)          8-8         T-2/-2.0           17         8/10 at BOS         W, 8-7         Loup (1-0)         Springs (0-1)         Kittredge (1)         9-8         2/-1.5           18         8/11 at BOS         W, 8-7         Loup (1-0)         Pérez (2-2)          10-8         2/-1.5           19         8/12 at BOS         W, 9-5         Snell (1-0)         Godley (0-2)          11-8         2/-1.5           20         8/13 at BOS         W, 17-8         Beeks (1-1)         Hart (0-1)         Banda (1)         12-8         2/-1.0           21         8/14 at TOR         L, 4-12         Font (1-1)         Thompson (1-1)          12-9         7-2/-2.0           8/15 at TOR         W, 3-2         Loup (2-0)         Romano (1-1)         Anderson (3)         13-9         7-2/-2.0           8/17 - OFF (2)         Loup (3-0)         Font (1-2)         Slegers (1)         14-9         2/-2.5           24         8/18 at NYY         W, 6-3         Snell (2-0)         Tanaka (0-1)         Roe (1)         15-9         2/-1.5           25         8/19 at NYY         W, 6-3         Snell (2-0) </td <td>14</td> <td>8/8 vs. NYY (1)</td> <td>L, 4-8</td> <td>Green (2-0)</td> <td>Glasnow (0-1)</td> <td></td> <td>6-8</td> <td>3/-4.0</td>	14	8/8 vs. NYY (1)	L, 4-8	Green (2-0)	Glasnow (0-1)		6-8	3/-4.0
16         8/9 vs. NYY         W, 4-3         Thompson (1-0)         Britton (0-1)          8-8         T-2/-2.0           17         8/10 at BOS         W, 8-7         Loup (1-0)         Springs (0-1)         Kittredge (1)         9-8         2/-1.5           18         8/11 at BOS         W, 8-2         Curtiss (1-0)         Pérez (2-2)          10-8         2/-1.5           19         8/12 at BOS         W, 9-5         Snell (1-0)         Godley (0-2)          11-8         2/-1.0           20         8/13 at BOS         W, 17-8         Beeks (1-1)         Hart (0-1)         Banda (1)         12-8         2/-1.0           21         8/14 at TOR         L, 4-12         Font (1-1)         Thompson (1-1)          12-9         3/-2.5           22         8/15 at TOR         W, 3-2         Loup (2-0)         Romano (1-1)         Anderson (3)         13-9         T-2/-2.0           23         8/16 at TOR         W, 7-5 (8)         Loup (3-0)         Font (1-2)         Slegers (1)         14-9         2/-2.5           24         8/18 at NYY         W, 6-3         Snell (2-0)         Tanaka (0-1)         Roe (1)         15-9         2/-1.5           25 <t< td=""><td>15</td><td>8/8 vs. NYY (2)</td><td>W, 5-3</td><td>Fairbanks (2-1)</td><td>King (0-1)</td><td>Anderson (2)</td><td>7-8</td><td>3/-3.0</td></t<>	15	8/8 vs. NYY (2)	W, 5-3	Fairbanks (2-1)	King (0-1)	Anderson (2)	7-8	3/-3.0
18	16	8/9 vs. NYY	W, 4-3	Thompson (1-0)			8-8	T-2/-2.0
18         8/11 at BOS         W, 8-2         Curtiss (1-0)         Pérez (2-2)          10-8         2/-1.5           19         8/12 at BOS         W, 9-5         Snell (1-0)         Godley (0-2)          11-8         2/-1.5           20         8/13 at BOS         W, 17-8         Beeks (1-1)         Hart (0-1)         Banda (1)         12-9         2/-2.2           1         8/14 at TOR         L, 4-12         Font (1-1)         Thompson (1-1)          12-9         7-2/-2.0           8/15 at TOR         W, 3-2         Loup (2-0)         Romano (1-1)         Anderson (3)         13-9         T-2/-2.0           23         8/16 at TOR         W, 7-5 (8)         Loup (3-0)         Font (1-2)         Slegers (1)         14-9         2/-2.2           24         8/18 at NYY         W, 6-3         Snell (2-0)         Tanaka (0-1)         Roe (1)         15-9         2/-1.5           25         8/19 at NYY         W, 6-3         Snell (2-0)         Ottavino (2-2)          17-9         1/-0.5           26         8/20 at NYY         W, 10-5         Castillo (2-0)         Ottavino (2-2)          17-9         1/-0.5           27         8/21 vs. TOR	17	8/10 at BOS	W, 8-7	Loup (1-0)	Springs (0-1)	Kittredge (1)	9-8	2/-1.5
19 8/12 at BOS W, 9-5 Snell (1-0) Godley (0-2) 11-8 2/-1.5 20 8/13 at BOS W, 17-8 Beeks (1-1) Hart (0-1) Banda (1) 12-8 2/-1.0 21 8/14 at TOR L, 4-12 Font (1-1) Thompson (1-1) 12-9 72/-2.0 21 8/15 at TOR - Game suspended with Rays leading, 1-0, in bottom of 4th 12-9 3/-2.5 22 8/15 at TOR W, 3-2 Loup (2-0) Romano (1-1) Anderson (3) 13-9 72/-2.0 23 8/16 at TOR W, 7-5 (8) Loup (3-0) Font (1-2) Slegers (1) 14-9 2/-2.0 24 8/18 at NYY W, 6-3 Snell (2-0) Tanaka (0-1) Roe (1) 15-9 2/-1.5 25 8/19 at NYY W, 4-2 Fairbanks (3-1) Britton (0-2) Beeks (1) 16-9 2/-0.5 26 8/20 at NYY W, 10-5 Castillo (2-0) Ottavino (2-2) 17-9 1/+0.5 27 8/21 vs. TOR L, 5-6 (10) Hatch (1-1) Loup (3-1) Romano (1) 17-10 T-1/- 28 8/22 vs. TOR W, 2-1 (10) Banda (1-0) Bass (1-1) 18-10 1/+0.5 29 8/33 vs. TOR W, 5-4 Fleming (1-0) Boruck (1-1) Curtiss (1) 19-10 1/+1.0 30 8/24 vs. TOR L, 4-6 Hatch (2-1) Loup (3-2) Romano (2) 19-11 1/+0.5 31 8/25 vs. BAL W, 4-2 Glasnow (1-1) Milone (1-4) García (1) 20-11 1/+1.0 32 8/26 vs. BAL W, 4-3 Sherriff (1-0) Givens (0-1) Castillo (1) 21-11 1/+2.5 33 8/28 at MIA W, 4-0 Fleming (2-0) López (3-2) 23-11 1/+4.0 34 8/29 at MIA W, 4-0 Fleming (2-0) López (3-2) 23-11 1/+4.0 35 8/30 at MIA W, 4-0 Fleming (2-0) López (3-2) 23-11 1/+4.0 36 8/31 at NYY W, 5-3 Glasnow (2-1) Cole (4-2) Castillo (2) 22-11 1/+4.5 37 9/1 at NYY L, 3-5 Tanaka (1-1) Thompson (1-2) 24-11 1/+3.5 38 9/2 at NIYY W, 5-3 Curtiss (2-0) Montgomery (2-2) 25-12 1/+4.5 39 9/4 vs. MIA W, 5-4 Fleming (3-0) López (3-3) Anderson (4) 27-12 1/+5.5 40 9/5 vs. MIA W, 5-4 Fleming (3-0) López (3-3) Anderson (4) 27-12 1/+5.5 41 9/5 vs. MIA W, 5-4 Fleming (3-0) López (3-3) Anderson (4) 27-12 1/+5.5 41 9/5 vs. MIA W, 5-4 (1-0) Scherz (4-2) Morton (1-2) 28-13 1/+5.5 42 9/7 at WAS L, 3-5 Sánchez (2-4) Morton (1-2) 28-13 1/+5.5	18	8/11 at BOS	W, 8-2				10-8	2/-1.5
20 8/13 at BOS	19						11-8	2/-1.5
21 8/14 at TOR	20	8/13 at BOS	W, 17-8	Beeks (1-1)		Banda (1)	12-8	2/-1.0
8/15 at TOR - Game suspended with Rays leading, 1-0, in bottom of 4th  12-9 3/-2.5  22 8/15 at TOR W, 3-2 Loup (2-0) Romano (1-1) Anderson (3) 13-9 T-2/-2.0  8/16 at TOR W, 7-5 (8) Loup (3-0) Font (1-2) Slegers (1) 14-9 2/-2.0  8/17 - OFF (2) 14-9 2/-2.5  8/18 at NYY W, 6-3 Snell (2-0) Tanaka (0-1) Roe (1) 15-9 2/-1.5  25 8/19 at NYY W, 4-2 Fairbanks (3-1) Britton (0-2) Beeks (1) 16-9 2/-0.5  26 8/20 at NYY W, 10-5 Castillo (2-0) Ottavino (2-2) 17-9 1/+0.5  27 8/21 vs. TOR L, 5-6 (10) Hatch (1-1) Loup (3-1) Romano (1) 17-10 T-1/-  28 8/22 vs. TOR W, 2-1 (10) Banda (1-0) Bass (1-1) 18-10 1/+0.5  29 8/23 vs. TOR W, 5-4 Fleming (1-0) Borucki (1-1) Curtiss (1) 19-10 1/+1.0  30 8/24 vs. TOR L, 4-6 Hatch (2-1) Loup (3-2) Romano (2) 19-11 1/+0.5  31 8/25 vs. BAL W, 4-2 Glasnow (1-1) Milone (1-4) García (1) 20-11 1/+1.0  32 8/26 vs. BAL W, 4-3 Sherriff (1-0) Givens (0-1) Castillo (1) 21-11 1/+2.5  8/27 vs. BAL - PPD (1) - Social Injustice - Rescheduled for Sep 17  33 8/28 at MIA W, 2-0 Fairbanks (4-1) Bleier (1-1) Castillo (2) 22-11 1/+4.0  34 8/29 at MIA W, 4-0 Fleming (2-0) López (3-2) 23-11 1/+4.0  35 8/30 at MIA W, 12-7 Snell (3-0) Alcantara (1-1) 24-11 1/+3.5  37 9/1 at NYY W, 5-3 Glasnow (2-1) Cole (4-2) Castillo (3) 25-12 1/+3.5  38 9/2 at NYY W, 5-2 Curtiss (2-0) Montgomery (2-2) 26-12 1/+5.0  39 9/4 vs. MIA W, 5-4 Fleming (3-0) López (3-3) Anderson (4) 27-12 1/+5.5  40 9/5 vs. MIA W, 5-4 (10) Curtiss (3-0) Kintzler (1-3) 28-13 1/+5.5  41 9/6 vs. MIA W, 5-4 (10) Curtiss (3-0) Kintzler (1-3) 28-13 1/+5.5  42 9/7 at WAS L, 1-6 Scherz (4-2) Morton (1-2) 28-14 1/+4.5	21	8/14 at TOR	L, 4-12	Font (1-1)	Thompson (1-1)		12-9	T-2/-2.0
23 8/16 at TOR W, 7-5 (8) Loup (3-0) Font (1-2) Slegers (1) 14-9 2/-2.0 8/17 - OFF (2) 14-9 2/-2.5 24 8/18 at NYY W, 6-3 Snell (2-0) Tanaka (0-1) Roe (1) 15-9 2/-1.5 25 8/19 at NYY W, 4-2 Fairbanks (3-1) Britton (0-2) Beeks (1) 16-9 2/-0.5 26 8/20 at NYY W, 10-5 Castillo (2-0) Ottavino (2-2) 17-9 1/+0.5 27 8/21 vs. TOR L, 5-6 (10) Hatch (1-1) Loup (3-1) Romano (1) 17-10 T-1/- 28 8/22 vs. TOR W, 2-1 (10) Banda (1-0) Bass (1-1) 18-10 1/+0.5 29 8/23 vs. TOR W, 5-4 Fleming (1-0) Borucki (1-1) Curtiss (1) 19-10 1/+1.0 30 8/24 vs. TOR L, 4-6 Hatch (2-1) Loup (3-2) Romano (2) 19-11 1/+0.5 31 8/25 vs. BAL W, 4-2 Glasnow (1-1) Milone (1-4) García (1) 20-11 1/+1.0 32 8/26 vs. BAL W, 4-3 Sherriff (1-0) Givens (0-1) Castillo (1) 21-11 1/+2.5 8/27 vs. BAL-PPD (1) - Social Injustice - Rescheduled for Sep 17 21-11 1/+2.5 38 8/28 at MIA W, 2-0 Fairbanks (4-1) Bleier (1-1) Castillo (2) 22-11 1/+4.0 35 8/30 at MIA W, 4-0 Fleming (2-0) López (3-2) 23-11 1/+4.0 36 8/31 at NYY W, 5-3 Glasnow (2-1) Cole (4-2) Castillo (3) 25-11 1/+3.5 36 8/31 at NYY W, 5-3 Tanaka (1-1) Thompson (1-2) Chapman (1) 25-12 1/+3.5 37 9/1 at NYY W, 5-3 Tanaka (1-1) Thompson (1-2) Chapman (1) 25-12 1/+3.5 38 9/2 at NYY W, 5-3 Curtiss (2-0) Montgomery (2-2) 26-12 1/+5.5 40 9/5 vs. MIA U, 5-4 (10) Curtiss (3-0) López (3-3) Anderson (4) 27-12 1/+5.5 41 9/6 vs. MIA W, 5-4 (10) Curtiss (3-0) Kintzler (1-3) 28-13 1/+5.5 42 9/7 at WAS L, 3-5 Sánchez (2-4) Warbrough (0-3) Hudson (9) 28-15 1/+3.5		8/15 at TOR - Ga	me suspended	with Rays leading,			12-9	3/-2.5
23 8/16 at TOR	22	8/15 at TOR	W, 3-2	Loup (2-0)	Romano (1-1)	Anderson (3)	13-9	T-2/-2.0
24         8/18 at NYY         W, 6-3         Snell (2-0)         Tanaka (0-1)         Roe (1)         15-9         2/-1.5           25         8/19 at NYY         W, 4-2         Fairbanks (3-1)         Britton (0-2)         Beeks (1)         16-9         2/-0.5           26         8/20 at NYY         W, 10-5         Castillo (2-0)         Ottavino (2-2)          17-9         1/+0.5           27         8/21 vs. TOR         L, 5-6 (10)         Hatch (1-1)         Loup (3-1)         Romano (1)         17-10         T-1/-           28         8/22 vs. TOR         W, 2-1 (10)         Banda (1-0)         Bass (1-1)          18-10         1/+0.5           29         8/23 vs. TOR         W, 5-4         Fleming (1-0)         Borucki (1-1)         Curtiss (1)         19-10         1/+10.5           30         8/24 vs. TOR         L, 4-6         Hatch (2-1)         Loup (3-2)         Romano (2)         19-11         1/+0.5           31         8/25 vs. BAL         W, 4-2         Glasmow (1-1)         Milone (1-4)         García (1)         20-11         1/+10.5           32         8/26 vs. BAL         W, 4-3         Sherriff (1-0)         Givens (0-1)         Castillo (1)         21-11         1/+2.5	23	8/16 at TOR	W, 7-5 (8)	Loup (3-0)	Font (1-2)	Slegers (1)	14-9	2/-2.0
25         8/19 at NYY         W, 4-2         Fairbanks (3-1)         Britton (0-2)         Beeks (1)         16-9         2/-0.5           26         8/20 at NYY         W, 10-5         Castillo (2-0)         Ottavino (2-2)          17-9         1/+0.5           27         8/21 vs. TOR         L, 5-6 (10)         Hatch (1-1)         Loup (3-1)         Romano (1)         17-10         T-1/           28         8/22 vs. TOR         W, 2-1 (10)         Banda (1-0)         Bass (1-1)          18-10         1/+0.5           29         8/23 vs. TOR         W, 5-4         Fleming (1-0)         Borucki (1-1)         Curtiss (1)         19-10         1/+10.0           30         8/24 vs. TOR         L, 4-6         Hatch (2-1)         Loup (3-2)         Romano (2)         19-11         1/+0.5           31         8/25 vs. BAL         W, 4-2         Glasnow (1-1)         Milone (1-4)         García (1)         20-11         1/+10.0           32         8/26 vs. BAL         W, 4-3         Sherriff (1-0)         Givens (0-1)         Castillo (1)         21-11         1/+2.5           8/27 vs. BAL - PPD (1) - Social Injustice - Rescheduled for Sep 17         21-11         1/+2.5         2-11         1/+4.0           34 </td <td></td> <td>8/17 - OFF (2)</td> <td></td> <td></td> <td></td> <td>_</td> <td>14-9</td> <td>2/-2.5</td>		8/17 - OFF (2)				_	14-9	2/-2.5
26         8/20 at NYY         W, 10-5         Castillo (2-0)         Ottavino (2-2)          17-9         1/+0.5           27         8/21 vs. TOR         L, 5-6 (10)         Hatch (1-1)         Loup (3-1)         Romano (1)         17-10         T-1/-           28         8/22 vs. TOR         W, 2-1 (10)         Banda (1-0)         Bass (1-1)          18-10         1/+0.5           29         8/23 vs. TOR         W, 5-4         Fleming (1-0)         Borucki (1-1)         Curtiss (1)         19-10         1/+10.0           30         8/24 vs. TOR         L, 4-6         Hatch (2-1)         Loup (3-2)         Romano (2)         19-11         1/+0.5           31         8/25 vs. BAL         W, 4-2         Glasnow (1-1)         Milone (1-4)         García (1)         20-11         1/+10.0           32         8/26 vs. BAL         W, 4-3         Sherriff (1-0)         Givens (0-1)         Castillo (1)         21-11         1/+2.5           33         8/28 at MIA         W, 2-0         Fairbanks (4-1)         Bleier (1-1)         Castillo (1)         21-11         1/+2.5           33         8/28 at MIA         W, 4-0         Fleming (2-0)         López (3-2)          23-11         1/+4.0	24	8/18 at NYY	W, 6-3	Snell (2-0)	Tanaka (0-1)	Roe (1)	15-9	2/-1.5
27         8/21 vs. TOR         L, 5-6 (10)         Hatch (1-1)         Loup (3-1)         Romano (1)         17-10         T-1/-           28         8/22 vs. TOR         W, 2-1 (10)         Banda (1-0)         Bass (1-1)          18-10         1/+0.5           29         8/23 vs. TOR         W, 5-4         Fleming (1-0)         Borucki (1-1)         Curtiss (1)         19-10         1/+1.0           30         8/24 vs. TOR         L, 4-6         Hatch (2-1)         Loup (3-2)         Romano (2)         19-11         1/+0.5           31         8/25 vs. BAL         W, 4-2         Glasnow (1-1)         Milone (1-4)         García (1)         20-11         1/+1.0           32         8/26 vs. BAL         W, 4-3         Sherriff (1-0)         Givens (0-1)         Castillo (1)         21-11         1/+2.5           8/27 vs. BAL - PPD (1) - Social Injustice - Rescheduled for Sep 17         21-11         1/+2.5         21-11         1/+2.5           33         8/28 at MIA         W, 2-0         Fairbanks (4-1)         Bleier (1-1)         Castillo (2)         22-11         1/+4.0           34         8/29 at MIA         W, 4-2         Snell (3-0)         López (3-2)          23-11         1/+4.0           35	25	8/19 at NYY	W, 4-2	Fairbanks (3-1)	Britton (0-2)	Beeks (1)	16-9	2/-0.5
28         8/22 vs. TOR         W, 2-1 (10)         Banda (1-0)         Bass (1-1)          18-10         1/+0.5           29         8/23 vs. TOR         W, 5-4         Fleming (1-0)         Borucki (1-1)         Curtiss (1)         19-10         1/+1.0           30         8/24 vs. TOR         L, 4-6         Hatch (2-1)         Loup (3-2)         Romano (2)         19-11         1/+0.5           31         8/25 vs. BAL         W, 4-2         Glasnow (1-1)         Milone (1-4)         García (1)         20-11         1/+1.0           32         8/26 vs. BAL         W, 4-3         Sherriff (1-0)         Givens (0-1)         Castillo (1)         21-11         1/+2.5           8/27 vs. BAL - PPD (1) - Social Injustice - Rescheduled for Sep 17         21-11         1/+2.5         21-11         1/+2.5           34         8/29 at MIA         W, 2-0         Fairbanks (4-1)         Bleier (1-1)         Castillo (2)         22-11         1/+4.0           34         8/29 at MIA         W, 4-0         Fleming (2-0)         López (3-2)          23-11         1/+4.0           35         8/30 at MIA         W, 12-7         Snell (3-0)         Alcantara (1-1)          24-11         1/+3.5           36	26	8/20 at NYY	W, 10-5	Castillo (2-0)	Ottavino (2-2)		17-9	1/+0.5
29         8/23 vs. TOR         W, 5-4         Fleming (1-0)         Borucki (1-1)         Curtiss (1)         19-10         1/+1.0           30         8/24 vs. TOR         L, 4-6         Hatch (2-1)         Loup (3-2)         Romano (2)         19-11         1/+0.5           31         8/25 vs. BAL         W, 4-2         Glasnow (1-1)         Milone (1-4)         García (1)         20-11         1/+1.0           32         8/26 vs. BAL         W, 4-3         Sherriff (1-0)         Givens (0-1)         Castillo (1)         21-11         1/+2.5           8/27 vs. BAL - PPD (1) - Social Injustice - Rescheduled for Sep 17         21-11         1/+2.5         3         8/28 at MIA         W, 2-0         Fairbanks (4-1)         Bleier (1-1)         Castillo (2)         22-11         1/+4.0           34         8/29 at MIA         W, 4-0         Fleming (2-0)         López (3-2)          23-11         1/+4.0           35         8/30 at MIA         W, 12-7         Snell (3-0)         Alcantara (1-1)          24-11         1/+3.5           36         8/31 at NYY         W, 5-3         Glasnow (2-1)         Cole (4-2)         Castillo (3)         25-11         1/+4.5           37         9/1 at NYY         L, 3-5         Tan	27	8/21 vs. TOR	L, 5-6 (10)	Hatch (1-1)	Loup (3-1)	Romano (1)	17-10	T-1/
30 8/24 vs. TOR	28	8/22 vs. TOR	W, 2-1 (10)	Banda (1-0)	Bass (1-1)		18-10	1/+0.5
31         8/25 vs. BAL         W, 4-2         Glasnow (1-1)         Millone (1-4)         García (1)         20-11         1/+1.0           32         8/26 vs. BAL         W, 4-3         Sherriff (1-0)         Givens (0-1)         Castillo (1)         21-11         1/+2.5           8/27 vs. BAL - PPD (1) - Social Injustice - Rescheduled for Sep 17         21-11         1/+2.5           33         8/28 at MIA         W, 2-0         Fairbanks (4-1)         Bleier (1-1)         Castillo (2)         22-11         1/+4.0           34         8/29 at MIA         W, 4-0         Fleming (2-0)         López (3-2)          23-11         1/+4.0           35         8/30 at MIA         W, 12-7         Snell (3-0)         Alcantara (1-1)          24-11         1/+3.5           36         8/31 at NYY         W, 5-3         Glasnow (2-1)         Cole (4-2)         Castillo (3)         25-11         1/+4.5           37         9/1 at NYY         L, 3-5         Tanaka (1-1)         Thompson (1-2)         Chapman (1)         25-12         1/+3.5           38         9/2 at NYY         W, 5-2         Curtiss (2-0)         Montgomery (2-2)          26-12         1/+4.5           9/3 - OFF (3)         26-12         1/+5	29	8/23 vs. TOR	W, 5-4	Fleming (1-0)	Borucki (1-1)	Curtiss (1)	19-10	1/+1.0
32 8/26 vs. BAL W, 4-3 Sherriff (1-0) Givens (0-1) Castillo (1) 21-11 1/+2.5 8/27 vs. BAL - PPD (1) - Social Injustice - Rescheduled for Sep 17 21-11 1/+2.5 33 8/28 at MIA W, 2-0 Fairbanks (4-1) Bleier (1-1) Castillo (2) 22-11 1/+4.0 34 8/29 at MIA W, 4-0 Fleming (2-0) López (3-2) 23-11 1/+4.0 35 8/30 at MIA W, 12-7 Snell (3-0) Alcantara (1-1) 24-11 1/+3.5 36 8/31 at NYY W, 5-3 Glasnow (2-1) Cole (4-2) Castillo (3) 25-11 1/+4.5 37 9/1 at NYY L, 3-5 Tanaka (1-1) Thompson (1-2) Chapman (1) 25-12 1/+3.5 89 9/2 at NYY W, 5-2 Curtiss (2-0) Montgomery (2-2) 26-12 1/+4.5 9/3 - OFF (3) 26-12 1/+5.0 39 9/4 vs. MIA W, 5-4 Fleming (3-0) López (3-3) Anderson (4) 27-12 1/+5.5 40 9/5 vs. MIA L, 3-7 Alcantara (2-1) Snell (3-1) Kintzler (9) 27-13 1/+5.5 41 9/6 vs. MIA W, 5-4 (10) Curtiss (3-0) Kintzler (1-3) 28-13 1/+5.5 42 9/7 at WAS L, 3-5 Sánchez (2-4) Yarbrough (0-3) Hudson (9) 28-15 1/+3.5	30	8/24 vs. TOR	L, 4-6	Hatch (2-1)	Loup (3-2)	Romano (2)	19-11	1/+0.5
8/27 vs. BAL - PPD (1) - Social Injustice - Rescheduled for Sep 17  21-11 1/+2.5  33 8/28 at MIA W, 2-0 Fairbanks (4-1) Bleier (1-1) Castillo (2) 22-11 1/+4.0  44 8/29 at MIA W, 4-0 Fleming (2-0) López (3-2) 23-11 1/+4.0  55 8/30 at MIA W, 12-7 Snell (3-0) Alcantara (1-1) 24-11 1/+3.5  68 8/31 at NYY W, 5-3 Glasnow (2-1) Cole (4-2) Castillo (3) 25-11 1/+4.5  68 8/31 at NYY W, 5-3 Tanaka (1-1) Thompson (1-2) Chapman (1) 25-12 1/+3.5  79 79 at NYY  W, 5-2 Curtiss (2-0) Montgomery (2-2) 26-12 1/+4.5  89/3 - OFF (3) 26-12 1/+5.0  99 9/4 vs. MIA W, 5-4 Fleming (3-0) López (3-3) Anderson (4) 27-12 1/+5.5  40 9/5 vs. MIA U, 3-7 Alcantara (2-1) Snell (3-1) Kintzler (9) 27-13 1/+5.5  41 9/6 vs. MIA W, 5-4 (10) Curtiss (3-0) Kintzler (1-3) 28-13 1/+5.5  42 9/7 at WAS L, 3-5 Sánchez (2-4) Yarbrough (0-3) Hudson (9) 28-15 1/+3.5	31	8/25 vs. BAL	W, 4-2	Glasnow (1-1)	Milone (1-4)	García (1)	20-11	1/+1.0
33 8/28 at MIA W, 2-0 Fairbanks (4-1) Bleier (1-1) Castillo (2) 22-11 1/+4.0 34 8/29 at MIA W, 4-0 Fleming (2-0) López (3-2) 23-11 1/+4.0 35 8/30 at MIA W, 12-7 Snell (3-0) Alcantara (1-1) 24-11 1/+3.5 36 8/31 at NYY W, 5-3 Glasnow (2-1) Cole (4-2) Castillo (3) 25-11 1/+4.5  **AUGUST 21-7 (8-4 Home, 13-3 Road)**  37 9/1 at NYY L, 3-5 Tanaka (1-1) Thompson (1-2) Chapman (1) 25-12 1/+3.5 38 9/2 at NYY W, 5-2 Curtiss (2-0) Montgomery (2-2) 26-12 1/+5.0 39 9/4 vs. MIA W, 5-4 Fleming (3-0) López (3-3) Anderson (4) 27-12 1/+5.5 40 9/5 vs. MIA L, 3-7 Alcantara (2-1) Snell (3-1) Kintzler (9) 27-13 1/+5.5 41 9/6 vs. MIA W, 5-4 (10) Curtiss (3-0) Kintzler (1-3) 28-13 1/+5.5 42 9/7 at WAS L, 3-5 Sánchez (2-4) Yarbrough (0-3) Hudson (9) 28-15 1/+3.5	32	8/26 vs. BAL	W, 4-3	Sherriff (1-0)	Givens (0-1)	Castillo (1)	21-11	1/+2.5
34 8/29 at MIA W, 4-0 Fleming (2-0) López (3-2) 23-11 1/+4.0 35 8/30 at MIA W, 12-7 Snell (3-0) Alcantara (1-1) 24-11 1/+3.5 36 8/31 at NYY W, 5-3 Glasnow (2-1) Cole (4-2) Castillo (3) 25-11 1/+4.5  ***BUGUST 21-7 (8-4 Home, 13-3 Road)**  37 9/1 at NYY L, 3-5 Tanaka (1-1) Thompson (1-2) Chapman (1) 25-12 1/+3.5 38 9/2 at NYY W, 5-2 Curtiss (2-0) Montgomery (2-2) 26-12 1/+5.0 39 9/4 vs. MIA W, 5-4 Fleming (3-0) López (3-3) Anderson (4) 27-12 1/+5.5 40 9/5 vs. MIA L, 3-7 Alcantara (2-1) Snell (3-1) Kintzler (9) 27-13 1/+5.5 41 9/6 vs. MIA W, 5-4 (10) Curtiss (3-0) Kintzler (1-3) 28-13 1/+5.5 42 9/7 at WAS L, 1-6 Scherzer (4-2) Morton (1-2) 28-14 1/+4.5 43 9/8 at WAS L, 3-5 Sánchez (2-4) Yarbrough (0-3) Hudson (9) 28-15 1/+3.5		8/27 vs. BAL - PP	D (1) - Social Ir	njustice - Reschedule	ed for Sep 17		21-11	1/+2.5
35 8/30 at MIA W, 12-7 Snell (3-0) Alcantara (1-1) 24-11 1/+3.5 36 8/31 at NYY W, 5-3 Glasnow (2-1) Cole (4-2) Castillo (3) 25-11 1/+4.5  AUGUST 21-7 (8-4 Home, 13-3 Road)  37 9/1 at NYY L, 3-5 Tanaka (1-1) Thompson (1-2) Chapman (1) 25-12 1/+3.5 38 9/2 at NYY W, 5-2 Curtiss (2-0) Montgomery (2-2) 26-12 1/+4.5 9/3 - OFF (3) 26-12 1/+5.0 39 9/4 vs. MIA W, 5-4 Fleming (3-0) López (3-3) Anderson (4) 27-12 1/+5.5 40 9/5 vs. MIA L, 3-7 Alcantara (2-1) Snell (3-1) Kintzler (9) 27-13 1/+5.5 41 9/6 vs. MIA W, 5-4 (10) Curtiss (3-0) Kintzler (1-3) 28-13 1/+5.5 42 9/7 at WAS L, 1-6 Scherzer (4-2) Morton (1-2) 28-14 1/+4.5 43 9/8 at WAS L, 3-5 Sánchez (2-4) Yarbrough (0-3) Hudson (9) 28-15 1/+3.5	33	8/28 at MIA	W, 2-0	Fairbanks (4-1)	Bleier (1-1)	Castillo (2)	22-11	1/+4.0
36 8/31 at NYY W, 5-3 Glasnow (2-1) Cole (4-2) Castillo (3) 25-11 1/+4.5  AUGUST 21-7 (8-4 Home, 13-3 Road)  37 9/1 at NYY L, 3-5 Tanaka (1-1) Thompson (1-2) Chapman (1) 25-12 1/+3.5  38 9/2 at NYY W, 5-2 Curtiss (2-0) Montgomery (2-2) 26-12 1/+4.5  9/3 - OFF (3) 26-12 1/+5.0  9/4 vs. MIA W, 5-4 Fleming (3-0) López (3-3) Anderson (4) 27-12 1/+5.5  40 9/5 vs. MIA L, 3-7 Alcantara (2-1) Snell (3-1) Kintzler (9) 27-13 1/+5.5  41 9/6 vs. MIA W, 5-4 (10) Curtiss (3-0) Kintzler (1-3) 28-13 1/+5.5  42 9/7 at WAS L, 1-6 Scherzer (4-2) Morton (1-2) 28-14 1/+4.5  43 9/8 at WAS L, 3-5 Sánchez (2-4) Yarbrough (0-3) Hudson (9) 28-15 1/+3.5	34	8/29 at MIA	W, 4-0	Fleming (2-0)	López (3-2)		23-11	1/+4.0
AUGUST 21-7 (8-4 Home, 13-3 Road)  37 9/1 at NYY	35	8/30 at MIA	W, 12-7	Snell (3-0)	Alcantara (1-1)		24-11	1/+3.5
37         9/1 at NYY         L, 3-5         Tanaka (1-1)         Thompson (1-2)         Chapman (1)         25-12         1/+3.5           38         9/2 at NYY         W, 5-2         Curtiss (2-0)         Montgomery (2-2)          26-12         1/+4.5           9/3 - OFF (3)         26-12         1/+5.0         1/+5.0         26-12         1/+5.0           39         9/4 vs. MIA         W, 5-4         Fleming (3-0)         López (3-3)         Anderson (4)         27-12         1/+5.5           40         9/5 vs. MIA         L, 3-7         Alcantara (2-1)         Snell (3-1)         Kintzler (9)         27-13         1/+5.5           41         9/6 vs. MIA         W, 5-4 (10)         Curtiss (3-0)         Kintzler (1-3)          28-13         1/+5.5           42         9/7 at WAS         L, 1-6         Scherzer (4-2)         Morton (1-2)          28-14         1/+4.5           43         9/8 at WAS         L, 3-5         Sánchez (2-4)         Yarbrough (0-3)         Hudson (9)         28-15         1/+3.5	36	8/31 at NYY	W, 5-3	Glasnow (2-1)	Cole (4-2)	Castillo (3)	25-11	1/+4.5
38 9/2 at NYY W, 5-2 <b>Curtiss</b> (2-0) Montgomery (2-2) 26-12 1/+4.5 9/3 - OFF (3) 26-12 1/+5.0 39 9/4 vs. MIA W, 5-4 <b>Fleming</b> (3-0) López (3-3) <b>Anderson</b> (4) 27-12 1/+5.5 40 9/5 vs. MIA L, 3-7 Alcantara (2-1) <b>Snell</b> (3-1) Kintzler (9) 27-13 1/+5.5 41 9/6 vs. MIA W, 5-4 (10) <b>Curtiss</b> (3-0) Kintzler (1-3) 28-13 1/+5.5 42 9/7 at WAS L, 1-6 Scherzer (4-2) <b>Morton</b> (1-2) 28-14 1/+4.5 43 9/8 at WAS L, 3-5 Sánchez (2-4) <b>Yarbrough</b> (0-3) Hudson (9) 28-15 1/+3.5	_			AUGUST 21-7 (8	3-4 Home, 13-3 Road)	)		
9/3 - OFF (3)  39 9/4 vs. MIA W, 5-4 Fleming (3-0) López (3-3) Anderson (4) 27-12 1/+5.5  40 9/5 vs. MIA L, 3-7 Alcantara (2-1) Snell (3-1) Kintzler (9) 27-13 1/+5.5  41 9/6 vs. MIA W, 5-4 (10) Curtiss (3-0) Kintzler (1-3) 28-13 1/+5.5  42 9/7 at WAS L, 1-6 Scherzer (4-2) Morton (1-2) 28-14 1/+4.5  43 9/8 at WAS L, 3-5 Sánchez (2-4) Yarbrough (0-3) Hudson (9) 28-15 1/+3.5	37	9/1 at NYY	L, 3-5	Tanaka (1-1)	Thompson (1-2)	Chapman (1)	25-12	1/+3.5
39         9/4 vs. MIA         W, 5-4         Fleming (3-0)         López (3-3)         Anderson (4)         27-12         1/+5.5           40         9/5 vs. MIA         L, 3-7         Alcantara (2-1)         Snell (3-1)         Kintzler (9)         27-13         1/+5.5           41         9/6 vs. MIA         W, 5-4 (10)         Curtiss (3-0)         Kintzler (1-3)          28-13         1/+5.5           42         9/7 at WAS         L, 1-6         Scherzer (4-2)         Morton (1-2)          28-14         1/+4.5           43         9/8 at WAS         L, 3-5         Sánchez (2-4)         Yarbrough (0-3)         Hudson (9)         28-15         1/+3.5	38	9/2 at NYY	W, 5-2	Curtiss (2-0)	Montgomery (2-2)		26-12	1/+4.5
40 9/5 vs. MIA L, 3-7 Alcantara (2-1) <b>Snell</b> (3-1) Kintzler (9) 27-13 1/+5.5 41 9/6 vs. MIA W, 5-4 (10) <b>Curtiss</b> (3-0) Kintzler (1-3) 28-13 1/+5.5 42 9/7 at WAS L, 1-6 Scherzer (4-2) <b>Morton</b> (1-2) 28-14 1/+4.5 43 9/8 at WAS L, 3-5 Sánchez (2-4) <b>Yarbrough</b> (0-3) Hudson (9) 28-15 1/+3.5		9/3 - OFF (3)					26-12	1/+5.0
41     9/6 vs. MIA     W, 5-4 (10)     Curtiss (3-0)     Kintzler (1-3)      28-13     1/+5.5       42     9/7 at WAS     L, 1-6     Scherzer (4-2)     Morton (1-2)      28-14     1/+4.5       43     9/8 at WAS     L, 3-5     Sánchez (2-4)     Yarbrough (0-3)     Hudson (9)     28-15     1/+3.5	39	9/4 vs. MIA	W, 5-4	Fleming (3-0)	López (3-3)	Anderson (4)	27-12	1/+5.5
42       9/7 at WAS       L, 1-6       Scherzer (4-2)       Morton (1-2)        28-14       1/+4.5         43       9/8 at WAS       L, 3-5       Sánchez (2-4)       Yarbrough (0-3)       Hudson (9)       28-15       1/+3.5	40	9/5 vs. MIA	L, 3-7	Alcantara (2-1)	Snell (3-1)	Kintzler (9)	27-13	1/+5.5
43 9/8 at WAS L, 3-5 Sánchez (2-4) <b>Yarbrough</b> (0-3) Hudson (9) 28-15 1/+3.5	41	9/6 vs. MIA	W, 5-4 (10)	Curtiss (3-0)	Kintzler (1-3)		28-13	1/+5.5
, , , , , , , , , , , , , , , , , , ,	42	9/7 at WAS	L, 1-6	Scherzer (4-2)	Morton (1-2)		28-14	1/+4.5
<u>-</u>	43	9/8 at WAS	L, 3-5	Sánchez (2-4)	Yarbrough (0-3)	Hudson (9)	28-15	1/+3.5
		9/9 - OFF (4)					28-15	1/+4.0



#	GAME	FINAL	WINNER	LOSER	SAVE	W-L	POS. GA/GB
44	9/10 vs. BOS	L, 3-4	Weber (1-2)	Fairbanks (4-2)	Barnes (5)	28-16	1/+3.5
45	9/11 vs. BOS	W, 11-1	Snell (4-1)	Hall (0-3)		29-16	1/+4.5
46	9/12 vs. BOS	W, 5-4	Glasnow (3-1)	Walden (0-2)	Castillo (4)	30-16	1/+4.5
47	9/13 vs. BOS	L, 3-6	Pérez (3-4)	Fairbanks (4-3)	Barnes (6)	30-17	1/+3.5
	9/14 - OFF (5)					30-17	1/+3.5
48	9/15 vs. WAS	W, 6-1	Yarbrough (1-3)	Sánchez (2-5)	Anderson (5)	31-17	1/+4.0
49	9/16 vs. WAS	L, 2-4 (10)	Hudson (2-2)	Anderson (1-1)	McGowin (1)	31-18	1/+3.0
50	9/17 at BAL (1)	W, 3-1	Castillo (3-0)	Valdez (1-1)		32-18	1/+3.5
51	9/17 at BAL (2)	W, 10-6	Fairbanks (5-3)	Sulser (1-5)		33-18	1/+3.5
52	9/18 at BAL	W, 2-1	Glasnow (4-1)	Cobb (1-4)	Sherriff (1)	34-18	1/+3.5
53	9/19 at BAL	W, 3-1	Morton (2-2)	López (2-1)	Thompson (1)	35-18	1/+3.5
54	9/20 at BAL	L, 1-2	Means (2-3)	Yarbrough (1-4)	Valdez (2)	35-19	1/+3.5
55	9/21 at NYM	W, 2-1	Fleming (4-0)	deGrom (4-2)	Anderson (6)	36-19	1/+4.5
56	9/22 at NYM	L, 2-5	Lugo (3-3)	Snell (4-2)	Díaz (5)	36-20	1/+3.5
57	9/23 at NYM	W, 8-5	Glasnow (5-1)	Wacha (1-4)		37-20	1/+4.5
	9/24 - OFF (6)					37-20	1/+5.0
58	9/25 vs. PHI	W, 6-4	Anderson (2-1)	Morgan (0-1)	Curtiss (2)	38-20	1/+6.0
59	9/26 vs. PHI	W, 4-3	Fairbanks (6-3)	Wheeler (4-2)	Slegers (2)	39-20	1/+6.0
60	9/27 vs. PHI	W, 5-0	Fleming (5-0)	Nola (5-5)		40-20	1/+7.0
			SEPTEMBER 15-9	(8-4 Home, 7-5 Roa	d)		

### **DID YOU KNOW?**

# TAMPA BAY RAYS EXPANSION DRAFT SELECTIONS NOVEMBER 18, 1997

### **ROUND 1**

- **1.** Tony Saunders, LHP Florida
- 2. Quinton McCracken, OF Colorado
- Bobby Abreu, OF Houston
- Miguel Cairo, 2B Chicago (NL)
- **5.** Rich Butler, OF Toronto
- Bobby Smith, 3B Atlanta
- **7.** Jason Johnson, RHP Pittsburgh
- 8. Dmitri Young, OF/1B Cincinnati
- **9.** Esteban Yan, RHP Baltimore
- Mike DiFelice, C St. Louis
- Bubba Trammell, OF Detroit
- **12.** Andy Sheets, SS Seattle
- 13. Dennis Springer, RHP
  Anaheim

### **ROUND 2**

- **14.** Dan Carlson, RHP San Francisco
- **15.** Brian Boehringer, RHP New York (AL)
- **16.** Mike Duvall, LHP Florida **17.** John LeRoy, RHP
- Atlanta
- **18.** Jim Mecir, RHP Boston
- **19.** Bryan Rekar, RHP Colorado
- **20.** Rick Gorecki, RHP Los Angeles
- **21.** Ramón Tatís, LHP Chicago (NL)
- **22.** Kerry Robinson, OF St. Louis
- **23.** Steve Cox, 1B Oakland
- **24.** Albie Lopez, RHP Cleveland
- 25. José Paniagua, RHP Montreal
- **26.** Carlos Mendoza, OF New York (NL)

### **ROUND 3**

- **27.** Ryan Karp, LHP Philadelphia
- **28.** Santos Hernandez, RHP San Francisco
- **29.** Randy Winn, OF Florida
- **30.** Terrell Wade, LHP Atlanta
- **31.** Aaron Ledesma, SS Baltimore
- **32.** Brooks Kieschnick, 1B Chicago (NL)
- **33.** Luke Wilcox, OF New York (AL)
- **34.** Herbert Perry, 1B Cleveland
- **35.** Vaughn Eshelman, LHP Oakland





# **YEARLY COMPARISON**

### **TEAM BATTING YEAR-BY-YEAR COMPARISON**

YEAR	AVG	AB	R	н	2B	3B	HR	SB	OBP	SLG
1998	.261	5555	620	1450	267	43	111	120	.321	.385
1999	.274	5586	772	1531	272	29	145	73	.343	.411
2000	.257	5505	733	1414	253	22	162	90	.329	.399
2001	.258	5524	672	1426	311	21	121	115	.320	.388
2002	.253	5604	673	1418	297	35	133	102	.314	.390
2003	.265	5654	715	1501	298	38	137	142	.320	.404
2004	.258	5483	714	1416	278	46	145	132	.320	.405
2005	.274	5552	750	1519	289	40	157	151	.329	.425
2006	.255	5474	689	1395	267	33	190	134	.314	.420
2007	.268	5593	782	1500	291	36	187	131	.336	.433
2008	.260	5541	774	1443	284	37	180	142	.340	.422
2009	.263	5462	803	1434	297	36	199	194	.343	.439
2010	.247	5439	802	1343	295	37	160	172	.333	.403
2011	.244	5436	707	1324	273	37	172	155	.322	.402
2012	.240	5398	697	1293	250	30	175	134	.317	.394
2013	.257	5538	700	1421	296	23	165	73	.329	.408
2014	.247	5516	612	1361	263	24	117	63	.317	.367
2015	.252	5485	644	1383	278	32	167	87	.314	.406
2016	.243	5481	672	1333	288	32	216	60	.307	.426
2017	.256	5478	694	1340	226	32	228	88	.317	.422
2018	.258	5475	716	1415	274	43	150	128	.333	.406
2019	.254	5628	769	1427	291	29	217	94	.325	.431
2020	.238	1975	289	470	105	12	80	48	.328	.425

### **TEAM PITCHING YEAR-BY-YEAR COMPARISON**

YEAR	ERA	IP	н	R	HR	AVG	ВВ	so
1998	4.35	1443.0	1425	751	171	.261	643	1008
1999	5.06	1433.0	1606	913	172	.286	695	1055
2000	4.86	1431.1	1553	842	198	.278	533	955
2001	4.94	1423.2	1513	887	207	.273	569	1030
2002	5.29	1440.1	1567	918	215	.279	620	925
2003	4.93	1436.2	1454	852	196	.264	639	877
2004	4.81	1417.0	1459	842	192	.265	580	923
2005	5.39	1421.2	1570	936	194	.280	615	949
2006	4.96	1420.1	1600	856	180	.286	606	979
2007	5.53	1429.2	1649	944	199	.290	568	1194
2008	3.82	1457.2	1349	671	166	.246	526	1143
2009	4.33	1427.1	1421	754	183	.257	515	1125
2010	3.78	1453.2	1347	649	175	.244	478	1189
2011	3.58	1449.0	1263	614	161	.234	504	1143
2012	3.19	1459.2	1233	577	139	.228	469	1383
2013	3.74	1464.0	1315	646	153	.240	482	1310
2014	3.56	1463.2	1292	625	145	.234	482	1437
2015	3.74	1453.1	1314	642	175	.240	477	1355
2016	4.20	1426.1	1395	713	210	.255	491	1357
2017	3.97	1445.0	1324	704	193	.242	503	1352
2018	3.74	1448.1	1236	646	164	.230	501	1421
2019	3.65	1474.1	1274	656	181	.230	453	1621
2020	3.56	527.2	475	229	70	.238	168	552



OPPONENTS

## **RAYS TEAM FIELDING**

YEAR	PCT.	G	PO	Α	E	TC	DP	TP	PB
1998	.985	162	4329	1765	94	6188	178	0	19
1999	.978	162	4299	1776	135	6210	198	0	12
2000	.981	161	4294	1814	118	6226	169	0	14
2001	.977	162	4271	1533	139	5943	144	0	8
2002	.979	161	4321	1567	126	6014	168	1	13
2003	.983	162	4310	1581	103	5994	158	0	9
2004	.980	161	4251	1530	119	5900	139	0	8
2005	.979	162	4265	1446	124	5835	139	0	13
2006	.981	162	4261	1596	116	5973	156	1	8
2007	.980	162	4289	1548	117	5954	155	0	14
2008	.985	162	4373	1495	90	5958	153	0	10
2009	.983	162	4282	1511	98	5891	135	0	7
2010	.986	162	4361	1499	85	5945	134	0	9
2011	.988	162	4347	1519	73	5939	138	1	5
2012	.981	162	4379	1641	114	6134	155	0	6
2013	.990	163	4392	1593	59	6044	147	0	10
2014	.985	162	4391	1309	88	5788	96	0	9
2015	.984	162	4360	1408	95	5863	118	0	8
2016	.984	162	4279	1410	94	5783	129	0	13
2017	.983	162	4335	1433	100	5868	129	0	15
2018	.986	162	4345	1483	85	5913	136	0	17
2019	.985	162	4423	1414	87	5924	129	0	16
2020	.985	60	1583	541	33	2157	52	0	7

## **SEASON STANDINGS**

YEAR	w	L	POS	PCT.	GB/GA
1998	63	99	5th	.414	51.0
1999	69	93	5th	.426	29.0
2000	69	92	5th	.429	18.0
2001	62	100	5th	.383	34.0
2002	55	106	5th	.342	48.0
2003	63	99	5th	.389	38.0
2004	70	91	4th	.435	30.5
2005	67	94	5th	.416	28.0
2006	61	101	5th	.377	36.0
2007	66	96	5th	.407	30.0
2008	97	65	1st	.599	2.0
2009	84	78	3rd	.519	19.0
2010	96	66	1st	.593	1.0
2011	91	71	2nd*	.562	6.0
2012	90	72	3rd	.556	5.0
2013	92	71	2nd*	.564	5.5
2014	77	85	4th	.475	19.0
2015	80	82	4th	.494	13.0
2016	68	94	5th	.420	25.0
2017	80	82	3rd	.494	13.0
2018	90	72	3rd	.556	18.0
2019	96	66	2nd*	.593	7.0
2020	40	20	1st	.667	7.0

#### \* A.L. WILD CARD

## **INTERLEAGUE RECORD**

YEAR	W	L	PCT.
1998	5	11	.333
1999	4	14	.222
2000	9	9	.500
2001	10	8	.556
2002	7	11	.389
2003	3	15	.167
2004	15	3	.833
2005	3	15	.167
2006	11	7	.611
2007	7	11	.389
2008	12	6	.667
2009	13	5	.722
2010	7	11	.389
2011	12	6	.667
2012	9	9	.500
2013	12	8	.600
2014	10	10	.500
2015	14	6	.700
2016	10	10	.500
2017	11	9	.550
2018	7	13	.350
2019	14	6	.700
2020	13	7	.650

## **SEASON SUMMARIES 2020-1998**

**2020** / 40-20, .667, 1st, +7.0

The season was shortened to 60 games as a result of the COVID-19 pandemic...Opening Day, which was originally scheduled for March 26, took place on July 24...the Rays won their third AL East title, swept the Blue Jays in the AL Wild Card Series and won "winner take all" games against the Yankees and Astros to advance to the World Series for the second time...the Rays finished the regular season with the best winning pct. in club history... they averaged 4.82 R/G, their highest since 2010 (4.95), and ranked 3rd in the majors with a 3.56 ERA...the Rays had 12 pitchers with a save, tying the major league record set by the 1973 Rangers... from Aug 9-Sep 1, their injured list grew from four to a club-record-tying 13 players—and they went a major-league-best 18-4 (.818) over that stretch.

**2019** / 96-66, .593, 2nd, -7.0, Wild Card

The Rays advanced to the postseason for the fifth time in club history, third as a Wild Card...they won the AL Wild Card Game in Oakland before falling to the Astros in a decisive Game 5 in the ALDS...they recorded their seventh 90-win season in 12 years as the Rays, and their 96 wins fell one shy of the club record (2008)...the Rays used 57 players and 33 pitchers, both setting single-season club records...they led the AL with a 3.65 ERA, becoming the first team in major league history to lead their league in ERA while using at least 33 pitchers...the Rays bullpen led the majors with a 3.66 ERA...the Rays went 48-33 on the road, a team record for road wins in a season...the Rays ended the regular season with a club-record 39 players on their active roster.

**2018** / 90-72, .556, 3rd, -18.0

The Rays finished with 90 wins, their most since 2013 (92) and tops in the majors among teams missing the postseason...the Rays became the first team in AL history to start 3-12 or worse and finish at least 10 games over .500...they set single-season club records by using 17 starting pitchers and 23 rookies...according to Stats LLC, the Rays were the first team in major league history to use at least 23 rookies and finish at least 18 games over .500... Blake Snell captured the AL Cy Young Award... while popularizing the "opener" concept, the Rays bullpen combined for 824.1 IP, shattering the major league record by 167.1 IP, ahead of the 2012 Rockies (657 IP)...the club's avg. increased by 13 points and on-base pct. increased by 16 points over 2017, both the largest improvements in the majors.

**2017** / 80-82, .494, 3rd, -13.0

The Rays finished with a 12-win improvement over 2016, matching the 2nd-largest increase in club history...they used a then-club-record 53 players, as 23 players served 27 stints on the injured list and three times a club-record-tying 13 players were on the injured list...they hit a club-record 228 HR but ranked 25th in the majors and 14th in the AL with 694 runs...48 pct. of their runs scored via the home run, the highest rate in club history...the win in the regular season finale was the 1,500th win in franchise history.

**2016** / 68-94, .420, 5th, -25.0

The Rays finished with their fewest wins since 2007, due in part to a 3-24 stretch between June 16–July 16, the worst 27-game stretch by any AL club in a season since the Tigers began the 2003 season at 3-25...the offense had a then-club-record 536 XBH and then-club-record 216 HR but scored only 672 runs, joining the 2016 Mets (218 HR, 671 runs) as the first two teams in major league history to hit at least 200 HR and score fewer than 700 runs...they went 13-27 (325) in 1-run games, the worst mark in franchise history.

**2015** / 80-82, .494, 4th, -13.0

The Rays finished 6 games out of a postseason berth despite making 145 roster moves during the season...21 players spent a total of 26 stints on the injured list...rookie manager Kevin Cash was forced to use a then-club-record 18 rookies...the Rays went a major-league-worst 2-13 (.133) in extra innings...Rays starters led the AL with a 3.63 ERA, the third time in five years they did so.

**2014** / 77-85, .475, 4th, -19.0

The Rays went 41-40 on the road, their fifth straight season of playing .500 or better in road games...they were 24-42 after 66 games, but went 53-43 the rest of the way...this included a 37-19 stretch to climb to 61-61 on Aug 15, becoming the fourth team in major league history—second Rays team—to reach .500 after being 18 games below... Rays pitchers recorded 22 shutouts, the most by an AL team since the 1972 Athletics (23), one year before the DH rule was instituted...Rays starters posted a 3.48 ERA, best mark by a sub-.500 team since the 1983 Rangers.

**2013** / 92-71, .564, 2nd, -5.5, Wild Card

The Rays reached the postseason in their 163rd game, winning a tiebreaker at Texas, the 14th team



in major league history to reach in that fashion... they won the AL Wild Card Game in Cleveland before falling to the Red Sox in 4 games in the ALDS...it was their fourth postseason trip in six years...with only 59 errors, the Rays and Orioles (54) both broke the all-time mark for fewest errors in a season...the Rays committed 55 fewer errors than in 2012 (114), the biggest drop by any team since the 1964 Washington Senators (55)...Rays pitchers posted the lowest opp avg. (240) in the AL for the fourth straight season, the first AL staff to do so since the 1982-85 Tigers.

### **2012** / 90-72, .556, 3rd, -5.0

The Rays won their 90th game on the final day, giving them three straight seasons of 90 wins or more...despite being the youngest among the three major sports franchises in Tampa Bay, the Rays became the first to record five straight winning seasons...the 577 runs allowed were fewest by an AL team since the 1990 Athletics (570)...the Rays led the majors with a 3.19 ERA, .228 opp avg. and 1,383 SO, joining the 1999 Red Sox as the only teams in the last 30 years to lead the AL in all three categories...their .228 opp avg. was the lowest by an AL team in the DH era (since 1973)...David Price won the club's first AL Cy Young Award.

### **2011** / 91-71, .562, 2nd, -6.0, Wild Card

The Rays advanced to the postseason for the third time in four seasons, first time as the AL Wild Card winner...they were 9 GB of playoff contention through Sep 3 and came back to clinch a postseason berth on the final day of the season...the 9-game deficit is the largest any team has overcome in September to advance to the postseason...the Rays became the third major league team (first AL team) to advance to the postseason after starting the season 0-6 and just the second team to advance to the postseason after starting 1-8...the Rays used 16 rookies, tying the club record (2001) at the time.

### **2010** / 96-66, .593, 1st, +1.0

With 96 wins, the Rays led the AL in wins for the first time and won their second AL East title... they were a major-league-best 47-34 on the road, marking the team's first winning season on the road in club history...they became the second team in modern major league history (since 1900) to score 800 runs (802) while hitting .250 or lower (.247), joining the 1991 Tigers...the offense walked a club-record and major-league-high 672 times and became just the fifth team all-time to lead the AL in walks and strikeouts in the same season and make the postseason...the Rays became the second team all-time to reach the postseason after being no-hit twice in one year, joining the 1917 White

Sox...the Rays and Yankees were separated by no more than 2.5 games every day after July 27.

### **2009** / 84-78, .519, 3rd, -19.0

With 84 wins, the Rays became just the eighth team all-time to win 180 games over two seasons after losing 180 games the previous two seasons...the Rays recorded a club-record 194 SB and then-club-record 199 HR...only one other team in major league history surpassed 190 HR and 190 SB in the same season: the 1996 Rockies...the Rays used just seven different starting pitchers, fewest in the majors and tied for fewest in club history (2010).

### **2008** / 97-65, .599, 1st, +2.0

In their first season as the "Rays," the club shocked the world by capturing the AL pennant...they became just the second team in major league history to advance to the postseason after owning the worst record in the majors the year before, joining the 1991 Braves...their 97 wins were the most ever by a team that finished the previous season with the majors' worst record...the Rays improved 31 games from 2007, the 3rd-greatest turnaround in AL history...they became the second team all-time to win 95-plus games a year after losing 95-plus... the Rays lowered their ERA from a major-league-worst 5.53 in 2007 to 3.82, the 4th-greatest turnaround in the modern era (since 1900).

### **2007** / 66-96, .407, 5th, -30.0

Led by AL strikeout champion Scott Kazmir, Rays pitchers topped the league with 1,194 SO...the Rays became the first team to lead the AL in strikeouts and post the league's highest ERA (5.53)...the bullpen pitched to a 6.16 ERA, the first bullpen since the 1953 Tigers to record an ERA in excess of 6.00.

### **2006** / 61-101, .377, 5th, -36.0

The Rays became the first team in major league history to lose 100 games or more and have a winning record at home (41-40)...beginning on July 1, the Rays went 3-33 (.086) away from Tropicana Field, the worst road record after July 1 in modern major league history (since 1900).

### **2005** / 67-95, .414, 5th, -28.0

The Rays fashioned a 39-34 (.534) record after the All-Star break, an improvement of .219 pct. points over their 28-61 (.315) mark before the All-Star break...it marked the AL's 4th-best turnaround behind the 1935 St. Louis Browns (+.279), 2001 Athletics (+.267) and the 1944 Tigers (+.222)... they finished with a .274 team avg., tying the best in franchise history and 3rd-best in the majors behind the Red Sox (.281) and Yankees (.276).



### **2004** / 70-91, .435, 4th, -30.5

On June 26, the Rays became the first team in history to climb over .500 after being 18 games or more under .500...they were 10-28 on May 19, but went 26-7 in their next 33 games to improve to 36-35...through May 19, the Rays had the worst record in the majors (10-28)...over the next seven weeks (May 20-July 7), they had the best record at 32-13...the Rays won a club-record 12 consecutive games, June 9-22, and lost 12 straight, Aug 27-Sep 10, joining the 1987 Brewers as the only teams in major league history to win 12 or more in a row and lose 12 or more in a row in the same season.

### **2003** / 63-99, .389, 5th, -38.0

Tampa native Lou Piniella returned home, and in his first year as Rays manager led them to an 8-game improvement over 2002...the Rays were just 7 games under .500 after the All-Star break (31-38), compared to 28 games under in the first half (32-60)...the Rays played 90 games decided by 2 runs or fewer and went 39-51 in them.

### **2002** / 55-106, .342, 5th, -48.0

The Rays became the first team to lose 100 games in back-to-back seasons since the 1977-79 Blue Jays and reached 100 losses quicker than any AL club since the 1949 Senators...they lost 16 games after leading in the 8th or 9th inning, including 10 with 1 out or 2 outs in the 9th.

### **2001** / 62-100, .383, 5th, -34.0

The Rays became the first AL team to lose 100 games since the 1996 Tigers, but they went 24-23 starting on Aug 10...they were 27-61 during the first half and 35-39 in the second half.

### **2000** / 69-92, .429, 5th, -18.0

Due to injuries, the Rays employed 38 players by May 28...through the team's first 79 games, the Rays lost José Canseco (heel), Vinny Castilla (rib, back), Greg Vaughn (hamstring) and Gerald Williams (hip) for a combined total of 84 days due to injury...the Rays had the "Hit Show" (Canseco, Fred McGriff, Vaughn, Castilla) in the lineup together for only 38 of 109 games before Canseco was claimed off waivers by the Yankees on Aug 7.

### **1999** / 69-93, .426, 5th, -29.0

The Rays suffered the most injuries in the majors, as 18 different players totaled 22 stints on the injured list after Opening Day...15 of the Rays 25-man Opening Day roster spent time on the injured list, including eight of the 11 pitchers and four of the five pitchers in the season-opening starting rotation.

### **1998** / 63-99, .389, 5th, -51.0

The Rays finished in the AL's top five in fielding pct. (2nd) and ERA (4th), the only expansion team to ever make that claim in its first season...they became the first expansion team ever to go 4 games over .500 at any point in their first season when they were 10-6 on April 19...the Rays became the third expansion team among the four major sports (MLB, NFL, NHL, NBA) to reach 4 games over .500 at any point in their first season...the NHL's Philadelphia Flyers (15-9-5) and the Los Angeles Kings (10-6-3) both did it in 1967...the Vegas Golden Knights (5-1-0) joined this list in 2017.

DID YOU KNOW?							
RAYS RECORDS ON HOLIDAYS							
Opening Day	11-12	Father's Day	12-10				
Easter	8-6	Independence Day	8-14				
Mother's Day	10-12	Labor Day	7-12				
Memorial Day	7-12						



## RAYS CHRONOLOGY

### **MARCH 9, 1995**

At a meeting in West Palm Beach, Fla., baseball owners officially welcome the Tampa Bay Devil Rays and Arizona Diamondbacks as the 13th and 14th expansion teams in major league history by a vote of 28-0.

### **APRIL 27, 1995**

The Rays and the City of St. Petersburg agree on a 30-year lease for the team to play their home games at the ThunderDome.

### **JULY 19, 1995**

Chuck LaMar is named Rays Senior Vice President of Baseball Operations and General Manager.

### **SEPTEMBER 26, 1995**

The Rays sign their first player: pitcher Adam Sisk, a 6-foot-4 righthander from Edison Community College in Fort Myers, Fla.

### **MAY 7, 1996**

The Rays announce they will become the first team in the modern era (since 1900) to host spring training in their home city in 1998. The NL's St. Louis Cardinals will leave after training in St. Petersburg since 1946.

## **JUNE 3, 1996**

The Rays begin their first mini-camp as 24 players, all minor league free agents signed before the Amateur Draft, assemble at the Huggins-Stengel complex in St. Petersburg under the watchful eye of the Rays coaching staff directed by field coordinator Tom Foley.

## **JUNE 4, 1996**

Outfielder and first baseman Paul Wilder becomes the Rays first-ever draft pick as the team participates in its first Amateur Draft. Rays Managing Partner Vince Naimoli announces the selection while in the team's "war room" at the Stouffer-Vinoy Resort in St. Petersburg. The Rays eventually select 97 players, the fifth-highest total ever taken in the history of the Amateur Draft.

## JUNE 19, 1996

The first Rays game is played. A Gulf Coast League record crowd of 7,582 are on hand at Al Lang Stadium as the GCL Devil Rays host their Yankee counterparts. A 10-1 loss can't dim the festive atmosphere nor the unbridled affection that is showered down on the young Rays. The game was carried live by News Radio 970 WFLA and SportsChannel Florida. Eighteen-year-old righthander Pablo Ortega throws the first Rays pitch (a ball).

### **JUNE 19, 1996**

Butte Copper Kings infielder Jim Kerr hits the first home run in Rays history in their Pioneer League opener against Idaho Falls.

## **JUNE 20, 1996**

The first win in the history of the Rays organization, a 4-3 triumph over the Gulf Coast League Astros. Eighteen-year-old Jose Rodriguez from the Dominican Republic gets the win.

### **OCTOBER 3, 1996**

Tropicana Field is born. The Rays and Tropicana Dole Beverages North America of nearby Bradenton, Fla., announce an agreement to rename the ThunderDome.

### **OCTOBER 7, 1996**

Vince Naimoli and St. Petersburg Mayor David Fischer preside over the official groundbreaking ceremony for a 15-month, \$63 million renovation of Tropicana Field.

## **JANUARY 16, 1997**

The Rays are voted into the AL by a 28-2 count among MLB owners, becoming the Junior Circuit's 15th franchise. The decision is announced at the owner's meetings in Phoenix.

## **SEPTEMBER 9, 1997**

The Rays organization celebrates the first championship as Manager Bill Evers' St. Petersburg Rays beat Vero Beach, 5-1, at Al Lang to win the Class-A Florida State League Championship.

## **OCTOBER 15, 1997**

MLB approves a resolution creating a 16-team NL and a 14-team AL for the 1998 season, meaning the Rays will be located in the AL East Division.

## **NOVEMBER 7, 1997**

Florida Marlins pitching coach Larry Rothschild is named the first Rays manager.



### **NOVEMBER 11, 1997**

The Rays acquire outfielder Mike Kelly from the Cincinnati Reds for a player to be named later. Kelly becomes the first player to be added to the 40-man major league roster. This is the Rays first-ever trade involving a major league player.

### **NOVEMBER 18, 1997**

The Rays select 35 players in the Major League Expansion Draft. The Rays select left-handed pitcher Tony Saunders from the Marlins with the first pick in the draft.

### FEBRUARY 15, 1998

The Rays first major league spring training camp opens. Fifty-one players, including 41 pitchers, take the field at 9:35 a.m. for a three-hour workout at the Rays Spring Training Complex in St. Petersburg. The day is also marred by the team's first injury as catcher Cesar Devarez suffers a dislocated left knee cap.

### **FEBRUARY 26, 1998**

The first spring training game involving Rays major leaguers takes place. The Rays beat Florida State University at Al Lang Stadium. The Rays use 30 players in the win over FSU and rally from a 3-1 deficit with a five-run 8th inning. Matt White is the Rays starting pitcher and Jason Johnson gets the win

### **MARCH 2, 1998**

Tampa Bay wins its first major league spring training game, 6-2, over the visiting Royals. Lefty Ryan Karp is the winner as the Rays win it with a four-run rally in the 7th inning.

## **MARCH 27, 1998**

In the first game at Tropicana Field, the Rays beat Atlanta, 5-0, in an exhibition game that draws 26,519. Rolando Arrojo beats Tom Glavine and Russ Mormon hits the first home run, a 380-foot shot to left-center.

## **MARCH 31, 1998**

It all begins. The Rays lose to the Tigers, 11-6, in Tampa Bay's first official major league game before 45,369 fans. It remains the largest home crowd in franchise history.

## **APRIL 1, 1998**

"Say hello to victory, Tampa Bay," says Rays radio voice Paul Olden as the Rays win for the first time, 11-8, over Detroit. Cuban ace Rolando Arrojo is the winner in his major league debut.

### **JUNE 21, 1998**

Raymond, the team's mascot, debuts prior to the Rays-Red Sox game at Tropicana Field.

### **AUGUST 7, 1999**

Wade Boggs homers at Tropicana Field off Indians lefthander Chris Haney for his 3,000th career hit. Boggs is the first to reach the milestone with a home run.

### **APRIL 18, 2001**

Hal McRae is named the second manager in club history, replacing Larry Rothschild.

### OCTOBER 28, 2002

Tampa native Lou Piniella is named manager of the Rays.

### MARCH 30, 2004

The Rays open the major league season at the Tokyo Dome in Japan with an 8-3 win over the Yankees in front of 55,000 and a national TV audience.

### **JUNE 26, 2004**

The Rays beat the Marlins, 6-4, and become the first team in history to climb over .500 after being 18 or more games below .500. The Rays were 10-28 on May 19, but 26-7 in their next 33 games to get to 36-35.

### **OCTOBER 6, 2005**

Stuart Sternberg becomes the principal owner of the Rays and takes control of the operation of the organization. Matt Silverman is named club president. Sternberg announces that the team will offer free parking at all Rays home games in 2006, making the Rays the only major league baseball franchise to offer free parking on all team-owned lots.

## **NOVEMBER 3. 2005**

The Rays announce that Andrew Friedman will oversee the Rays baseball operations efforts and that former NL Executive of the Year Gerry Hunsicker will be brought on to assist Friedman.

### **NOVEMBER 15. 2005**

The Rays name Angels bench coach Joe Maddon as the fourth manager in team history.

### **DECEMBER 2005**

The Rays begin a \$10 million refurbishment of Tropicana Field. Bathrooms are renovated, 35,000 seats are cleaned and painted, concrete walls are



covered with stucco and drywall, the suite and club sections are upgraded, new directional signs and outdoor awnings are added and a new sound system is installed. Concourses are converted into interactive fun zones for all fans.

### **SEPTEMBER 20, 2006**

The Rays and the Board of County Commissioners of Charlotte County, Fla., formally sign a 20-year agreement for the Rays to conduct spring training at a renovated Charlotte Sports Park beginning in February 2009.

### **JANUARY 2007**

For the second consecutive year, improvements are made to Tropicana Field. The changes—estimated at \$8 million and paid for by the club—include a new look to the exterior of the stadium and a state-of-the-art 36-by-64' full-color scoreboard. The FieldTurf surface installed before the 2000 season is replaced by the very latest FieldTurf product.

### MAY 15-17, 2007

In another step toward creating a more regional presence for the team, the Rays play the first regular season major league games ever in Orlando and sweep the Rangers in a three-game series at The Ballpark at Disney's Wide World of Sports Complex.

## **NOVEMBER 8, 2007**

The organization launches new uniforms, new colors, a new icon and a new name—the Rays. The rebranding effort begins with a fashion show in downtown St. Petersburg and a free concert by Hollywood's Kevin Costner and his band Modern West. Approximately 7,000 attend the event at Straub Park.

## SEPTEMBER 9, 2008

The Rays call up Dan Johnson from Durham, who arrives at Fenway Park at game time. His 2-run, pinch-hit homer in the 9th off Jonathan Papelbon gives the Rays a 5-4 win, keeping them in first place over the Red Sox.

## **SEPTEMBER 20, 2008**

The Rays defeat the Twins, 7-2, at Tropicana Field in front of a national TV audience and clinch their first postseason appearance.

## **SEPTEMBER 26, 2008**

The Rays lose at the Tigers, 6-4, but clinch the AL East title when the Red Sox lose to Yankees, 19-8.

### **OCTOBER 19, 2008**

Matt Garza starts it and rookie David Price finishes it as the Rays win Game 7 of the ALCS, 3-1, to clinch the AL pennant in front of 40,473 at Tropicana Field.

### OCTOBER 22, 2008

The Rays host the Phillies in their first World Series game, becoming just the second team in major league history to compete in the World Series a year after having the worst record in the majors.

### **FEBRUARY 25, 2009**

The Rays play the Reds in their first spring training game at Charlotte Sports Park after training in St. Petersburg for 11 years. Carl Crawford gets the first hit in the newly renovated park, but the Rays manage only three other hits and fall, 7-0.

### **JULY 26, 2010**

Matt Garza throws the first no-hitter in franchise history in a 5-0 win over the Tigers at Tropicana Field.

### **OCTOBER 3, 2010**

The Rays clinch their second AL East title on the last day of the regular season, breaking a tie with the Yankees. The Yankees lose at the Red Sox, clinching it for the Rays who later win, 3-2, in 12 innings at the Royals.

### **SEPTEMBER 28-29, 2011**

It's been called the greatest day of the regular season in major league history. The Red Sox lose at 12:02 a.m. and the Rays beat the Yankees 8-7 on a walk-off home run by Evan Longoria at 12:05 a.m. As a result, the Rays win the AL Wild Card, completing the greatest September comeback ever.

## **NOVEMBER 14, 2012**

The Baseball Writers' Association of America announces left-handed pitcher David Price as the winner of the 2012 AL Cy Young Award.

## **SEPTEMBER 30, 2013**

The Rays win the 14th tiebreaker game in major league history, 5-2 over the Rangers, punching a post-season ticket for the fourth time in six years. David Price becomes the fifth pitcher in baseball history to earn a complete-game victory in a one-game playoff.

## **DECEMBER 3, 2013**

The Rays announce a major upgrade to Tropicana Field to significantly enhance the fan experience, creating a 360-degree pedestrian circulation around the lower seating bowl at Tropicana Field.



### **JUNE 4, 2014**

The Rays beloved Senior Advisor Don Zimmer passes away at age 83.

### OCTOBER 14. 2014

Matt Silverman is named president of baseball operations, replacing Andrew Friedman, who had recently accepted a similar role with the Dodgers. Brian Auld is named team president following Silverman.

### **DECEMBER 5. 2014**

Tampa native Kevin Cash is named the fifth manager in club history.

### **JANUARY 14. 2016**

By a 5-3 vote, St. Petersburg City Council members agree to give the Rays three years to search for a new stadium site in Pinellas and Hillsborough counties.

## MARCH 20-22, 2016

The Rays travel to Havana, Cuba to play the Cuban National Team in an exhibition at Estadio Latino-americano, joining the 1999 Orioles as the only major league clubs to play a game in Cuba in the last 57 years. The Rays prevail, 4-1, before an estimated 55,000 fans—including President Barack Obama, First Lady Michelle Obama and Cuban President Raúl Castro. Obama's visit is the first by a sitting U.S. President since Calvin Coolidge in 1928.

## SEPTEMBER 11-13, 2017

The forecast for Hurricane Irma's arrival in Florida prompts Major League Baseball to move a threegame series with the Yankees from Tropicana Field to Citi Field. It is believed to be only the fifth time in the history of MLB that weather concerns required the relocation of games to a neutral site.

### **NOVEMBER 1, 2017**

Matt Silverman moves from president of baseball operations back to the team president role, sharing the title with Brian Auld. The move completes the transition of baseball leadership, passing the baton to senior vice president of baseball operations/general manager Erik Neander as the top-ranking baseball official.

## **DECEMBER 20, 2017**

The Rays complete a five-player trade sending 3B Evan Longoria to the San Francisco Giants. Longoria departs as the longest-tenured player in franchise history after spending nearly 10 seasons in a Rays uniform. He leaves as the club's all-time leader with 1,435 games, 261 HR, 892 RBI, 338 2B, 618 XBH, 780 runs, 569 BB and 2,630 total bases.

### **NOVEMBER 14, 2018**

The Baseball Writers' Association of America announces left-handed pitcher Blake Snell as the winner of the 2018 AL Cy Young Award.

### **JUNE 25, 2019**

During a press conference at the Dalí Museum, principal owner Stuart Sternberg introduces an innovative plan for the team to build new home ballparks in both Tampa Bay and Montreal and divide its home games across both geographies.

### **SEPTEMBER 27, 2019**

In Toronto, the Rays beat the Blue Jays, 6-2, to clinch their fifth trip to the postseason.

### **OCTOBER 2, 2019**

The Rays win the AL Wild Card Game in Oakland and advance to the Division Series for the fifth time in franchise history.

### MARCH 20, 2020

MLB announces the suspension of spring training and the delay of the 2020 regular season due to the COVID-19 pandemic. MLB announces an abbreviated 60-game format for 2020 on June 23.

### **SEPTEMBER 23, 2020**

The Rays clinch their third AL East title with an 8-5 win over the Mets at Citi Field.

### OCTOBER 17, 2020

The Rays advance to the World Series for the second time in franchise history with a 4-2 win over the Astros in Game 7 of the ALCS. The entire series is played at Petco Park in San Diego due to health, safety and competitive considerations as a result of the COVID-19 pandemic.

## OCTOBER 24, 2020

In one of the wildest finishes in postseason history, the Rays win Game 4 of the World Series in Arlington in walk-off fashion, 8-7. A Brett Phillips single and two Dodgers errors on the play allow Kevin Kiermaier and Randy Arozarena to score the tying and winning runs.

## **NOVEMBER 10, 2020**

Kevin Cash is named the 2020 AL Manager of the Year by the Baseball Writers' Association of America.



## **OPENING DAY LINEUPS**

#### **OPENING DAY RECORD ALL-TIME: 11-12**

MARCH	31,	1998
-------	-----	------

DET 11   TB 6
---------------

CF	Quinton McCracken	
2B	Miguel Cairo	
3B	Wade Boggs	
1B	Fred McGriff	
LF	Mike Kelly	
DH	Paul Sorrento	
С	John Flaherty	
RF	Dave Martinez	
SS	Kevin Stocker	
Р	Wilson Álvarez	

### **APRIL 5, 1999**

#### TB 7 | BAL 10

CF	Randy Winn
RF	Dave Martinez
DH	José Canseco
1B	Fred McGriff
С	John Flaherty
3B	Wade Boggs
LF	Paul Sorrento
2B	Miguel Cairo
SS	Kevin Stocker
Р	Wilson Álvarez

#### **APRIL 3, 2000**

#### TB7 | MIN 0

CF	Gerald Williams	
RF	Dave Martinez	
DH	José Canseco	
1B	Fred McGriff	
LF	Greg Vaughn	
3B	Herbert Perry	
С	John Flaherty	
SS	Kevin Stocker	
2B	Miguel Cairo	
Р	Steve Trachsel	

#### **APRIL 3, 2001** TOR 1 | TB 8

CF	Gerald Williams
DH	Steve Cox
LF	Greg Vaughn
1B	Fred McGriff
RF	Ben Grieve
3B	Vinny Castilla
2B	Bobby Smith
С	John Flaherty
SS	Félix Martínez
Р	Albie Lopez

#### **APRIL 2, 2002**

#### DET 5 | TB 9

LF	Jason Tyner
CF	Randy Winn
1B	Steve Cox
DH	Greg Vaughn
С	Toby Hall
RF	Ben Grieve
3B	Bob Smith
2B	Brent Abernathy
SS	Chris Gomez
Р	Tanyon Sturtze

#### **MARCH 31, 2003** BOS 4 | TB 6

LF	Carl Crawford
CF	Rocco Baldelli
3B	Aubrey Huff
1B	Travis Lee
DH	Al Martin
RF	Ben Grieve
С	Toby Hall
2B	Brent Abernathy
SS	Rey Ordoñez
Р	Joe Kennedy

#### **MARCH 30, 2004**

#### NYY3 | TB8

	• • • • • • • • • • • • • • • • • • • •
LF	Carl Crawford
3B	Damian Rolls
CF	Rocco Baldelli
DH	Aubrey Huff
RF	José Cruz Jr.
1B	Tino Martinez
SS	Julio Lugo
С	Toby Hall
2B	Rey Sánchez
Р	Victor Zambrano

### **APRIL 4, 2005**

TOR	5   TB 2
LF	Carl Craw
SS	Julio Lugo

LF	Carl Crawford
SS	Julio Lugo
RF	Aubrey Huff
1B	Travis Lee
DH	Josh Phelps
2B	Jorge Cantú
CF	Chris Singleton
С	Toby Hall
3B	Alex Gonzalez
Р	Dewon Brazelton

#### **APRIL 3, 2006**

TB 6	BAL 9	
SS	Julio Lugo	
LF	Carl Crawford	
2B	Jorge Cantú	
3B	Aubrey Huff	
DH	Jonny Gomes	
1B	Travis Lee	
С	Toby Hall	
RF	Damon Hollins	
CF	Joey Gathright	
Р	Scott Kazmir	

### **APRIL 2, 2007**

NYY 9
Carl Crawford
Ben Zobrist
Rocco Baldelli
Ty Wigginton
Delmon Young
Akinora Iwamura
Dioner Navarro
Elijah Dukes
B.J. Upton
Scott Kazmir

#### **MARCH 31, 2008**

#### TB 6 | BAL 2

	/
2B	Akinora Iwamura
LF	Carl Crawford
1B	Carlos Peña
CF	B.J. Upton
DH	Cliff Floyd
3B	Willy Aybar
RF	Eric Hinske
С	Dioner Navarro
SS	Jason Bartlett
Р	James Shields

#### **APRIL 7, 2009**

TB 3	BOS 5
2B	Akinora Iwamura
LF	Carl Crawford
3B	Evan Longoria
1B	Carlos Peña
DH	Pat Burrell
CF	Matt Joyce
С	Dioner Navarro
RF	Gabe Gross
SS	Jason Bartlett
Р	James Shields



### **APRIL 6, 2010**

BAL:	3   TB 4
SS	Jason Bartlett
LF	Carl Crawford
RF	Ben Zobrist
3B	Evan Longoria
1B	Carlos Peña
CF	B.J. Upton
DH	Pat Burrell
2B	Sean Rodríguez
С	Dioner Navarro
Р	James Shields

#### APRIL 1, 2011 BAL 4 | TB 1

	7 1 10 1
2B	Ben Zobrist
LF	Johnny Damon
3B	Evan Longoria
DH	Manny Ramírez
1B	Dan Johnson
CF	B.J. Upton
RF	Matt Joyce
SS	Reid Brignac
С	John Jaso
Р	David Price

#### APRIL 6, 2012 NYY 6 | TB 7

CF	Desmond Jennings
RF	Ben Zobrist
3B	Evan Longoria
DH	Jeff Keppinger
SS	Sean Rodríguez
1B	Carlos Peña
2B	Elliot Johnson
С	José Molina
LF	Matt Joyce
Р	James Shields

#### APRIL 2, 2013 BAL 7 | TB 4

CF	Desmond Jennings
RF	Sam Fuld
2B	Ben Zobrist
3B	Evan Longoria
LF	Matt Joyce
SS	Yunel Escobar
1B	James Loney
С	José Molina
DH	Kelly Johnson
Р	David Price

#### MARCH 31, 2014

TOR	2   TB 9	
LF	David DeJesus	
RF	Wil Myers	
2B	Ben Zobrist	
3B	Evan Longoria	
1B	James Loney	
CF	Desmond Jennings	
DH	Matt Joyce	
С	José Molina	
SS	Yunel Escobar	
Р	David Price	

#### APRIL 6, 2015 BAL 6 | TB 2

DH	John Jaso
RF	Steven Souza Jr.
SS	Asdrúbal Cabrera
3B	Evan Longoria
1B	James Loney
LF	Desmond Jennings
С	René Rivera
2B	Logan Forsythe
CF	Kevin Kiermaier
Р	Chris Archer

## APRIL 3, 2016

IOK	3 1 1 1 3
2B	Logan Forsythe
1B	Logan Morrison
3B	Evan Longoria
DH	Corey Dickerson
LF	Desmond Jennings
SS	Brad Miller
RF	Steven Souza Jr.
CF	Kevin Kiermaier
С	Hank Conger
D	Chris Archar

#### APRIL 2, 2017 NYY 3 | TB 7

DH	Corey Dickerson
CF	Kevin Kiermaier
3B	Evan Longoria
2B	Brad Miller
RF	Steven Souza Jr.
1B	Logan Morrison
SS	Tim Beckham
LF	Mallex Smith
С	Derek Norris
Р	Chris Archer

#### MARCH 29, 2018

BOS	4   IB 6	
3B	Matt Duffy	
CF	Kevin Kiermaier	
RF	Carlos Gómez	
1B	C.J. Cron	
С	Wilson Ramos	
LF	Denard Span	
SS	Adeiny Hechavarria	
2B	Daniel Robertson	
DH	Rob Refsnyder	
Р	Chris Archer	

#### MARCH 28, 2019 HOU 5 | TB 1

1100	וטויט
RF	Austin Meadows
LF	Tommy Pham
1B	Ji-Man Choi
DH	Brandon Lowe
3B	Yandy Díaz
2B	Joey Wendle
SS	Willy Adames
CF	Kevin Kiermaier
С	Mike Zunino
Р	Blake Snell

### JULY 24, 2020

TOR	TOR 6 ∣ TB 4									
1B	Yandy Díaz									
RF	Hunter Renfroe									
3B	Yoshi Tsutsugo									
DH	José Martínez									
LF	Manuel Margot									
2B	Mike Brosseau									
SS	Willy Adames									
CF	Kevin Kiermaier									
С	Mike Zunino									
Р	Charlie Morton									



Historic Box Scores

## HISTORIC BOX SCORES



TROPICANA FIELD

ROBERT ROGERS / TAMPA BAY RAYS

7 8 9

### **DEVIL RAYS INAUGURAL GAME**

ST. PETERSBURG, FLA. - Hall of Famers Ted Williams, Stan Musial, Al Lopez and Monte Irvin threw out the ceremonial first pitches and minutes later, at 5:08 p.m. on March 31, 1998. Major League Baseball was born in Tampa Bay as Wilson Álvarez delivered a ball to Tigers leadoff hitter Brian Hunter, Álvarez retired the Tigers 1-2-3 in the 1st inning. then nine of the next 13 batters hit safely. The Rays fell behind 11-0 in the 5th inning before Wade Boggs hit a 2-run homer off Justin Thompson in the 6th to account for the first 2 runs in Rays history. The Devil Rays rallied for 4 runs in the 9th inning and left the tying run in the on-deck circle when Paul Sorrento struck out to end the game. Tampa native Luis Gonzalez hit the first home run at Tropicana Field and added a single and double.

					_			_	-			_	-		••	•••	-		
DETROIT			0	4	- 2	!	0	5	0	(	)	0	0		11	18	1		9
ТАМРА ВАУ			0	0	0	)	0	0	2	(	)	0	4		6	12	0		9
DETROIT	AB	R	Н	ВІ	ВВ	so	T/	١M٨	PA B	AY				AB	R	Н	ВІ	ВВ	SO
B.Hunter, cf	6	1	2	2	0	1	Q	.Mc	Crac	cken,	cf			5	2	2	1	0	0
B.Roberts, dh	5	0	1	1	0	1	M	.Ca	iro, i	2b				4	0	1	0	0	0
P.Incaviglia, ph-dh	1	0	0	0	0	0	1	R.Bı	utlei	r, ph				1	0	1	1	0	0
B.Higginson, rf	4	0	1	0	1	1	W	.Bo	ggs	, 3b				4	1	1	3	1	0
T.Clark, 1b	5	2	2	0	0	1	F.	Mc(	Griff	, 1b				4	0	1	0	0	0
D.Easley, 2b-ss	5	3	3	0	0	0	M	.Ke	lly, l	f				5	0	0	0	0	1
L.Gonzalez, If	5	2	3	2	0	1	P.	Sor	rent	o, dh				5	0	1	0	0	1
J.Randa, 3b	5	1	3	3	0	1	J.	Flal	nert	у, с				4	1	2	0	0	1
J.Oliver,c	5	1	2	3	0	0	D.	.Ma	rtin	ez, rf				2	0	1	0	1	0
B.Ripken, ss	3	1	1	0	1	0	1	B.Sr	nith	, ph				1	1	1	0	0	0
F.Catalanotto, ph-2b	1	0	0	0	0	1	K.	Sto	cker	r, ss				3	0	1	0	0	0
TOTALS	45	11	18	11	2	7	1	B.Tr	amn	nell,	ph			0	1	0	0	1	0
<b>2B:</b> Randa, J (2); Hunte	er, B (	1);					T	OTA	LS					38	6	12	5	3	3

Higginson, B(1); Gonzalez, L(1); Easley, D(1 HR: Gonzalez, L(1, off Carlson, D; 5th inn, 1 on, 0 out). TB: Gonzalez, L(7); Randa, J(5); Easley, D (4); Hunter, B (3); Oliver, J (2); Clark, T(2); Higginson, B(2); Ripken, B(1); Roberts, B (1). RBI: Oliver, J (3); Randa, J (3); Hunter, B(2); Gonzalez, L(2); Roberts, B(1). Team RISP: 6-for-18. DP: 2 (Randa. J-Easley, D-Clark, T: Ripken, B-Easley, D-Clark, T). E: Bochtler, D (1).

DETROIT	IP	Н	R	ER	ВВ	SO	HR
J.Thompson (W,1-0)	6.0	8	2	2	0	2	1
S.Runyan	1.0	0	0	0	1	0	0
R.Duran	1.0	0	0	0	0	0	0
B.Florie	0.1	4	4	3	1	0	0
D.Bochtler	0.2	0	0	0	1	1	0
TOTALS	9.0	12	6	5	3	3	1

ı	P.Sorrento, dh	5	0	1	0	0	1
ı	J.Flaherty, c	4	1	2	0	0	1
)	D.Martinez, rf	2	0	1	0	1	0
)	B.Smith, ph	1	1	1	0	0	0
ı	K.Stocker, ss	3	0	1	0	0	0
7	B.Trammell, ph	0	1	0	0	1	0
	TOTALS	38	6	12	5	3	3
).	2B: Sorrento, P(1); Fla	herty	, J	(1).			
	HR: Boggs, W (1, off Th	omp	sor	ı, J; (	5th	inn	,
	1 on, 1 out). HBP: McGi	riff, F	(1,	by D	ura	an, I	R).
	TB: Boggs, W (4); Flahe	erty, J	1(3	); So	rre	nto	P

(2); McCracken, Q (2); McGriff, F (1); Stocker, K(1); Smith, B(1); Butler(1), R; Martinez(1), D; Cairo (1), M. GIDP: McCracken, Q(2). RBI: Boggs, W(3); McCracken, Q(1); Butler, R(1), Team RISP: 2-for-9.

TAMPA BAY	IP H	R	ER	ВВ	SO	HR
W.Álvarez (L, 0-1)	2.1 9	6	6	0	2	0
D.Carlson	2.2 6	5	5	2	3	1
D.Springer	3.0 3	0	0	0	0	0
J.Mecir	1.0 0	0	0	0	2	0
TOTALS	9.0 18	11	11	2	7	1

Umpires: HP-Rich Garcia, 1B-Mike Reilly, 2B-Tim McClelland, 3B-John Hirschbeck. T: 3:01. Att: 45,369. Weather: 72° F, Wind 0 mph, In Dome.





ROBERT ROGERS / TAMPA BAY RAYS

#### **APRIL 1, 1998**

#### DEVIL RAYS FIRST WIN

ST. PETERSBURG, FLA. - April 1. but it was no joke, the Devil Rays won their first game. In Game 2 of the season-opening series, the Devil Ravs rallied from a 3-0, 1st-inning deficit and banged out 18 hits on their way to an 11-8 victory. Rookie Rolando Arrojo earned the win in his major league debut and Fred McGriff had three run-scoring hits including a 2-run single in the Rays decisive 3-run 8th inning. The Rays batted around in the 4th and 8th innings (they batted around four times in the 3-game series). 2-out, RBI singles by Wade Boggs and McGriff helped the Rays jump ahead in the 4th inning after trailing 3-2. The Rays got a hit in every inning except the 5th.

TROPICANA FIELD			1	2	3		4	5	6	7	8	9		R	Н	E	L	OB.
DETROIT			3	-	-		0	1	0	2	1	1		-		1		10
TAMPA BAY			2	0	0		4	0	1	1	3	Х		11	18	1		10
DETROIT	AB	R	Н	ВІ	ВВ	SO	T	AM	PA B	AY			AB	R	Н	ВІ	ВВ	SO
B.Hunter, cf	4	1	0	0	1	1	0	.Mo	Crac	ken, c	f		5	2	3	0	0	0
B.Roberts, dh	4	1	1	1	0	0	N	1.Ca	iro, 2	2b			5	2	3	1	0	0
B.Higginson, rf	5	3	3	1	0	0	W	I.Bo	ggs,	3b			4	2	2	1	1	1
T.Clark, 1b	5	1	3	2	0	0	F.	Mc	Griff,	1b			4	1	3	4	1	0
L.Gonzalez, If	4	1	3	3	1	0	P.	102	rento	o, dh			5	0	1	1	0	1
D.Easley, 2b-ss	3	0	1	0	1	1	D	.Ma	rtine	ez, rf			5	0	1	1	0	0
J.Randa, 3b	5	0	1	1	0	1	J.	Fla	herty	/, C			5	1	1	0	0	1
R.Casanova,c	3	0	0	0	1	1	R	.Bu	tler, l	lf			4	2	2	1	1	0
K. Bartee, ph	0	1	0	0	0	0	K	.Sto	cker				5	1	2	1	0	1
J. Oliver, c	1	0	0	0	0	1	T	OT/	۱LS				42	11	18	10	3	4
B.Ripken, ss	3	0	1	0	0	2	2	R٠١	AcCr:	acken	0 (	1)· N	AcGr	iff	F (1	١٠		
F. Catalanotto, ph-2b	1	0	0	0	1	0				/4\ <b>3</b>						11		

2B: Clark, T(1); Gonzalez, L(2).

HBP: Roberts, B(1, by Arrojo, R); Easley, D(1, by Hernández, R). TB: Gonzalez, L(4); Clark, T (4); Higginson, B(3); Ripken, B(1); Roberts, B (1); Easley, D(1); Randa, J(1), RBI: Gonzalez, L(5); Clark, T(2); Higginson, B(1); Randa, J (4); Roberts, B(2). Team RISP: 7-for-15.

E: Casanova, R(1). SB: Hunter, B(1).

CS: Ripken, B(1). PO: Roberts, B (1st base by Arrojo, R).

TOTALS

38 8 13 8 5 7

DETROIT	IP H	R	ER	ВВ	SO	HR
B.Moehler (L, 0-1)	3.2 10	6	6	0	0	0
A.Sager	1.2 3	1	0	0	0	0
S.Runyan	0.2 0	0	0	1	2	0
B.Florie	1.0 1	1	1	0	0	1
D.Brocail	0.1 4	3	3	1	0	0
R.Duran	0.2 0	0	0	1	2	0
TOTALS	8.018	11	10	3	4	1

2B: McCracken, Q (1); McGriff, F (1); Boggs, W (1). 3B: Stocker, K (1). HR: Butler, R (1, off Florie, B; 7th inn, 0 on, 2 out). TB: Butler, R (5); McCracken, Q (4); McGriff, F (4); Stocker, K (4); Cairo, M (3); Boggs, W (3); Sorrento, P (1); Flaherty, J (1); Martinez, D (1). RBI: McGriff, F (4); Butler, R (2); Martinez, D (1); Boggs, W (4); Stocker, K (1); Sorrento, P (1); Cairo, M (1). Team RISP: 9-for-18. E: Arrojo, R (1).

SB: McCracken, Q(1); Cairo, M(1).

 TAMPA BAY
 IP
 H
 ER
 ER
 BB
 SO HR

 R.Arrojo (W,1-0)
 6.0
 8
 4
 1
 6
 0

 R.Tatís
 0.1
 3
 2
 2
 0
 0
 0
 0
 0
 0
 0
 0
 0
 0
 0
 0
 0
 0
 0
 0
 0
 0
 0
 0
 0
 0
 0
 0
 0
 0
 0
 0
 0
 0
 0
 0
 0
 0
 0
 0
 0
 0
 0
 0
 0
 0
 0
 0
 0
 0
 0
 0
 0
 0
 0
 0
 0
 0
 0
 0
 0
 0
 0
 0
 0
 0
 0
 0
 0
 0
 0
 0
 0
 0
 0
 0
 0
 0
 0
 0
 0
 0
 0
 0
 0
 0
 0
 0

WP: Brocail, D (1). Umpires: HP-Mike Reilly, 1B-Tim McClelland, 2B-John Hirschbeck, 3B-Rich Garcia. T: 3:32. Att: 30,109. Weather: 72° F, Wind 0 mph, In Dome.



## HISTORIC FIRSTS

#### RAYS FIRSTS

#### Pitch/Batter

Wilson Álvarez, to Brian Hunter, 3/31/98 vs. DET at 5:08 p.m. (ball); grounded out to 1B Fred McGriff

#### Hit

Dave Martinez, single off Justin Thompson, 3/31/98 vs. DET (3rd inn.)

#### Double

John Flaherty, off Justin Thompson, 3/31/98 at DET (5th inn.)

Kevin Stocker, off Brian Moehler, 4/1/98 vs. DET (2nd inn.)

#### **Home Run**

Wade Boggs, off Justin Thompson, 3/31/98 vs. DET (6th inn.)

#### **Grand Slam**

Paul Sorrento, off Charles Nagy, 5/3/98 at CLE (3rd inn.)

#### Cycle

B.J. Upton, 10/2/09 vs. NYY

#### Run

Quinton McCracken. 3/31/98 vs. DET (6th inn.)

#### Runs Ratted In

Wade Boggs, 3/31/98 vs. DET (6th inn.)

#### Race on Ralle

Dave Martinez, off Sean Runyan, 3/31/98 vs. DET (7th inn.)

#### Strikeout (Pitcher)

Wilson Álvarez, struck out Bip Roberts, 3/31/98 vs. DET (1st inn.)

#### Strikeout (Batter)

Mike Kelly, off Justin Thompson, 3/31/98 vs. DET (6th inn.)

#### Stolen Race

Quinton McCracken/ Miguel Cairo double steal, 4/1/98 vs. DET (6th inn.)

#### Caught Stealing

Aaron Ledesma, by Charlie O'Brien, 4/4/98 vs. CWS (3rd inn.)

#### Sacrifice Fly

Rich Butler, off Jason Bere, 4/5/98 vs. CWS (4th inn.)

#### Sacrifice Bunt

John Flaherty, off Carlos Castillo, 4/12/98 at CWS (7th inn.)

#### Hit by Pitch

Fred McGriff, off Roberto Duran, 3/31/98 vs. DET (8th inn.)

#### **Ground into Double Play**

Quinton McCracken, off Justin Thompson, 3/31/98 vs. DET (3rd inn.)

Rolando Arrojo, 4/1/98 vs. DET (1st inn.)

#### Wild Pitch

Ramón Tatís, 4/3/98 vs. CWS (8th inn.)

Win Rolando Arrojo,

#### 4/1/98 vs. DET I nee

Wilson Álvarez. 3/31/98 vs. DET

Roberto Hernández, 4/12/98 at CWS

#### Complete Game/ **Complete Game Shutout**

Rolando Arrojo, 4/30/98 at MIN

#### No-Hitter

Matt Garza, 7/26/10 vs. DET

### TROPICANA FIELD FIRSTS

DET Tony Clark, single off Wilson Álvarez, 3/31/98 (2nd inn.)

DET Joe Randa, off Wilson Álvarez. 3/31/98 (2nd inn.)

#### Triple

Kevin Stocker, off DET Brian Moehler, 4/1/98 (2nd inn.)

#### **Home Run**

DET Luis Gonzalez. off Dan Carlson, 3/31/98 (5th inn.)

#### **Grand Slam**

KC Johnny Damon, off Dennis Springer, 5/14/98 (2nd inn.)

DET Carlos Guillén, 8/1/06

DET Tony Clark, off Wilson Álvarez, 3/31/98 (2nd inn.)

#### **Runs Batted In**

DET Joe Randa, off Wilson Álvarez, 3/31/98 (2nd inn.)

#### Base on Balls

DET Billy Ripken, off Dan Carlson, 3/31/98 (7th inn.)

#### Strikeout

Wilson Álvarez, struck out DET Bip Roberts, 3/31/98 (1st inn.)

#### Stolen Base

Quinton McCracken/ Miguel Cairo double steal vs. DET. 4/1/98 (6th inn.)

#### **Caught Stealing**

DET Billy Ripken, by John Flaherty, 4/1/98 (6th inn.)

#### Sacrifice Fly

CWS Albert Belle, off Rick Gorecki, 4/3/98 (1st inn.)

#### Sacrifice Bunt

MIN Denny Hocking, off Roberto Hernández, 4/13/98 (9th inn.)

#### Hit by Pitch

Fred McGriff, by DET Roberto Duran, 3/31/98 (8th inn.)

#### **Ground into Double Play**

Quinton McCracken, off DET Justin Thompson. 3/31/98 (3rd inn.)

DET Doug Bochtler, 3/31/98 (9th inn.)

#### Wild Pitch

DET Doug Brocail. 4/1/98 (8th inn.)

DET Justin Thompson. 3/31/98

Wilson Álvarez vs. DET. 3/31/98

ANA Trov Percival. 4/26/98

#### **Complete Game**

MIN Brad Radke, 4/14/98

#### Complete Game Shutout

BAL Mike Mussina, 5/9/98

#### No-Hitter

ARI Edwin Jackson, 6/25/10



## 102 YEARS OF MLB IN ST. PETERSBURG



Players take a lunch break during spring training at Coffee Pot Park in 1915. Future Hall of Famer Grover Cleveland Alexander is in the center of the photo, sipping out of a metal cup.

PHOTO COURTESY OF: CITY OF CLEARWATER / PHILLIES

Т

HIS SEASON MARKS THE 102ND YEAR MAJOR LEAGUE BASEBALL HAS HAD A PRESENCE IN ST. PETERSBURG, DATING BACK TO 1914 WHEN THE ST. LOUIS BROWNS OPENED SPRING TRAINING WORKOUTS.

MLB has also had a presence in St. Pete every year since travel restrictions during World War II prohibited teams from traveling south for spring training from 1943-45.

Nine teams have trained in St. Petersburg: the St. Louis Browns (1914), Philadelphia Phillies (1915-18), Boston Braves (1922-37), New York Yankees (1925-42; 1946-50; 1952-61), St. Louis Cardinals (1938-42; 1946-97), New York Giants (1951), New York Mets (1962-87), Baltimore Orioles (1993-95) and the Devil Rays/Rays (1998-2008).

In 1910, a former Pittsburgh laundry owner named Al Lang moved to St. Petersburg to benefit his health. He soon became interested in the local economy and focused on trying to help the sagging tourism industry. As a baseball fan, he believed the answer was to attract a major league team for spring training.

Lang convinced the St. Louis Browns, under manager Branch Rickey, to move to St. Petersburg in 1914. A baseball committee, formed to attract a major league team to the city, raised \$20,000 to buy a large tract of land for a ballpark. The site chosen for the field was Coffee Pot Bayou in St. Pete, where a 2,000-seat grandstand was built.

The first game between two major league teams in St. Petersburg took place on March 27,

1914 as the Grapefruit League was established. The Browns hosted the Chicago Cubs, who were training in Tampa and made the trip by steamboat across Tampa Bay. The Cubs won, 3-2. James Leslie (Hippo) Vaughn was the winning pitcher for the Cubs as an estimated 4,000 looked on.

The resourceful Lang helped engineer a new ballpark, Waterfront Park—located at the approximate site where the parking lot for Al Lang Field is today—and a new arrival, the Boston Braves, christened the new park in 1922. The Yankees joined the Braves in St. Pete in 1925. They would remain for all but four years until 1962, when Casey Stengel and the expansion New York Mets moved in and the Yankees went to Fort Lauderdale.

When the Boston Braves left for Bradenton in 1937, the St. Louis Cardinals came to St. Petersburg the following year and would stay 57 of the next 60 years, missing only the war years.

Minor league baseball in the city began in 1920 as the St. Pete Saints entered the Florida State League.

There was one other professional league in St. Petersburg prior to the Rays arrival in 1998. The Senior Professional Baseball Association—a league of former major leaguers who were 35 years of age or older—sprang up for one season, 1989-90. The St. Pete Pelicans were the first and only league champions.



## **2020 RAYS POSTSEASON REVIEW**

#### A.L. CHAMPS

The Rays won the AL pennant for the second time in franchise history (2008), but lost the World Series to the Dodgers...they set a major league record by playing 20 postseason games, thanks in part to the expanded playoff format...the Ravs were the ninth team in major league history to play a "winner take all" game in the Division Series and League Championship Series but only the third to win both, joining the 2012 Giants and 1981 Dodgers.

 The Rays clinched a postseason spot on Sep 17, won the AL East on Sep 23 and secured the No. 1 seed on Sep 26...it marked the second time in club history the Rays finished with the best record in the AL (2010).

### PLAYOFF PAD

With the exception of the Wild Card Series, where the higher seed hosted each game, the rest of the postseason was played at neutral sites due to health. safety and competitive considerations in the COVID-19 pandemic...the Rays spent 17 nights in San Diego for the ALDS and ALCS before flying to Arlington to the World Series, which was played in front of a limited capacity.

### **POWER BALL**

The Rays hit 34 HR, the most in a single postseason in major league history...67.1 pct. (53 of 79) of the Rays runs came on home runs.

ALWUS	vs.	IUKUNI	U
DAVE WIN	2-0		

RAYS	WIN 2	0		
DATE	SCORE	WINNER	LOSER	ATT
9/29	W, 3-1	Snell	Ray	-
9/30	W, 8-2	Glasnow	Ryu	

#### ALDS vs. NEW YORK

RAYS	WIN 3-	2		
DATE	SCORE	WINNER	LOSER	ATT
10/5	L, 3-9	Cole	Snell	
10/6	W, 7-5	Glasnow	Нарр	
10/7	W, 8-4	Morton	Tanaka	
10/8	L, 1-5	Green	Thompson	
10/9	W, 2-1	Castillo	Chapman	

#### **ALCS vs. HOUSTON**

RAYS	WIN 4	-3		
DATE	SCORE	WINNER	LOSER	ATI
10/11	W, 2-1	Snell	Valdéz	
10/12	W, 4-2	Morton	McCullers Jr.	
10/13	W, 5-2	Yarbrough	Urquidy	
10/14	L, 3-4	Greinke	Glasnow	
10/15	L, 3-4	Pressly	Anderson	
10/16	L, 4-7	Valdéz	Snell	
10/17	W, 4-2	Morton	McCullers Jr.	

WINNER

LOSER

ATT

#### **WORLD SERIES** VS. LOS ANGELES

**DODGERS WIN 4-2** 

DATE SCORE

10/20	L, 3-8	Kershaw	Glasnow	11,388
10/21	W, 6-4	Anderson	Gonsolin	11,472
10/23	L, 2-6	Buehler	Morton	11,447
10/24	W, 8-7	Curtiss	Jansen	11,441
	L, 2-4	Kershaw	Glasnow	11,437
10/27	L, 1-3	González	Anderson	11,437
			BOLD INDICATES	HOME GAME
	De	tcopark		
	/ =	Ti		-
	CHI.	TVI		
Bellevin		TA FA		
cru co_		4 =		
1111	1 4		lan.	TA SE
-			Allega	HAIVE
	9		1000	
10		SENTIM	6	
un GER		18/12	1	
	- California	THE PARTY	AW .	
7		THE STATE OF THE S	HIT	101
		1120	Little	
RAND	Y AROZA	RENA		

#### POSTSEASON ROSTER

#### Manager & Coaches

- Kevin Cash (Manager)
- Stan Boroski (Bullpen) Jonathan Erlichman
- (Process & Analytics) Paul Hoover (Field Coord.)
- Rodney Linares (3B)
- Chad Mottola (Hitting) Matt Quatraro (Bench) 33
- Kyle Snyder (Pitching) 30 Ozzie Timmons (1B)

#### Pitchers

- 46 Alvarado, José (L) [7]
- Anderson, Nick (R)
- Castillo, Diego (R)
- Curtiss, John (R) Drake, Oliver (R) [2]
- Fairbanks, Pete (R)
- Fleming, Josh (L) [8] 20 Glasnow, Tyler (R)
- Loup, Aaron (L)
- McClanahan, Shane (L)
- Morton, Charlie (R)
- 34 Richards, Trevor (R) [5] Sherriff, Ryan (L) [9
- Slegers, Aaron (R) [4]
- Snell, Blake (L)
- Thompson, Ryan (R) 48 Yarbrough, Ryan (L)

- Perez, Michael
- 10 Zunino, Mike

#### Infielders

- Adames, Willy
- 43 Brosseau, Mike
- 26 Choi, Ji-Man Díaz, Yandy
- Lowe, Brandon
- Lowe, Nate [1]
- 18 Wendle, Joev

#### Outfielders

- 56 Arozarena, Randy 39 Kiermaier Kevin
- 13
- Margot, Manuel Meadows, Austin [6]
- 14 Phillips, Brett [3] Renfroe, Hunter
- 25 Tsutsugo, Yoshi

#### Field Staff

Joseph Benge (Head Athletic Trainer)

Mark Vinson (First Asst. Athletic Trainer) Mike Sandoval

(Asst. Athletic Trainer)

Trung Cao (Strength & Cond. Coord.) Chris Fernandez

(Video Coord.) Misha Dworken

WILL VRAGOVIC /

TAMPA

BAY

RAYS

(Bullpen Catcher) Jean Ramirez (Bullpen Catcher)

[7] WCS ROSTER ONLY
[3] WCS, ALDS, ROSTER ONLY
[3] WCS, ALDS, WA ROSTER ONLY
[4] WCS, ALDS, WA ROSTER ONLY
[5] ALDS ROSTER ONLY, REPLACED INJURED
OLIVER DRAKE PRIOR TO GAME 41
[6] ALDS, ALCS, WA ROSTER ONLY
[7] ALCS ROSTER ONLY
[8] ALCS, WA ROSTER ONLY
[9] WS ROSTER ONLY

#### compared to 41.5 pct. (120 of 289) in the regular season...according to the Elias Sports Bureau, this was the highest rate for a team in a single postsea-



son (min. 10 games) in major league history, ahead of the 1998 Indians (63.2 pct.).

#### THE GREAT RANDINO

Rookie Randy Arozarena enjoyed a historic postseason, batting .377/.442/.831 (29-for-77) with 10 HR and 14 RBI in 20 games (all starts) and setting major league records for a single postseason in home runs, hits, extra-base hits (14, tied) and total bases (64)...the previous record was 8 HR by TEX Nelson Cruz in 2011, HOU Carlos Beltrán in 2004 and SF Barry Bonds in 2002.

 He was named Most Valuable Player of the ALCS, the first rookie position player to win MVP of a League Championship Series or World Series.

DATTEDS

 His 10 HR are the most in a Rays postseason career, ahead of Evan Longoria (9).

#### FRENCH POETRY

In Game 5 of the ALDS vs. NYY, Mike Brosseau hit a go-ahead, solo homer off Aroldis Chapman in the 8th inning to end a 10-pitch at-bat...it was his second time facing Chapman after he was nearly hit in the head by a 100.5 mph pitch on Sep 1 at NYY.

 He entered as a pinch-hitter in the 6th and became the third player in postseason history to enter as a sub and deliver a go-ahead homer in a "winner take all" game, joining NYY Aaron Boone's walk-off in Game 7 of the 2003 ALCS vs. BOS and PIT Hal Smith in Game 7 of the 1960 World Series vs. NYY.

#### 2020 RAYS POSTSEASON STATISTICS

Arozarena, R 377 20 77 19 29 3 1 10 14 0 0 1 8-2 19 0 2 2 .442 .8 Brosseau, M 250 14 24 2 6 0 0 1 2 0 0 1 2-0 11 0 0 1 .333 .3 Choi, J 250 18 40 8 10 1 0 2 4 0 0 1 10-1 11 0 0 1 .412 .4 Díaz, Y 194 13 36 3 7 0 1 0 1 0 0 0 11-0 10 10 0 0 0 .383 .2 Kiermaier, K 255 18 55 8 14 5 0 3 7 0 0 1 1 0 0 1 10-0 17 0 1 0 .281 .5 Lowe, B 118 20 76 7 9 0 0 4 8 0 0 0 6-0 28 0 0 2 .183 .2 Lowe, N 000 1 3 0 0 0 0 0 0 0 0 0 0 0 0 0 0 0 0	BATTERS	AVG	G	AB	R	Н	2B	3B	HR	RBI	SH	SF	HBP	BB-I	SO	SB	CS	GDP	OBP	SLG
Brosseau, M   250	Adames, W	.136	20	59	3	8	4	0	0	4	0	0	1	13-0	25	1	1	1	.301	.203
Choi, J	Arozarena, R	.377	20	77	19	29	3	1	10	14	0	0	1	8-2	19	0	2	2	.442	.831
Diaz, Y   1.94	Brosseau, M	.250	14	24	2	6	0	0	1	2	0	0	1	2-0	11	0	0	1	.333	.375
Kiermaier, K   2.55   18   55   8   14   5   0   3   7   0   0   1   1-0   17   0   1   0   281   5	Choi, J	.250	18	40	8	10	1	0	2	4	0	0	1	10-1	11	0	0	1	.412	.425
Lowe, B         .118         20         76         7         9         0         0         4         8         0         0         6-0         28         0         0         2         183         2           Lowe, N         .000         1         3         0 </td <td>Díaz, Y</td> <td>.194</td> <td>13</td> <td>36</td> <td>3</td> <td>7</td> <td>0</td> <td>1</td> <td>0</td> <td>1</td> <td>0</td> <td>0</td> <td>0</td> <td>11-0</td> <td>10</td> <td>0</td> <td>0</td> <td>0</td> <td>.383</td> <td>.250</td>	Díaz, Y	.194	13	36	3	7	0	1	0	1	0	0	0	11-0	10	0	0	0	.383	.250
Lowe, N         .000         1         3         0	Kiermaier, K	.255	18	55	8	14	5	0	3	7	0	0	1	1-0	17	0	1	0	.281	.509
Margot, M         .276         19         58         10         16         1         0         5         11         1         0         1         5-0         19         2         1         0         344         .5           Meadows, A         .137         16         51         4         7         0         0         2         2         0         0         2-0         18         0         0         0.170         .2           Perez, M         .286         8         7         1         2         0         0         1         0	Lowe, B	.118	20	76	7	9	0	0	4	8	0	0	0	6-0	28	0	0	2	.183	.276
Meadows, A         .137         16         51         4         7         0         0         2         2         0         0         2-0         18         0         0         0.170         2           Perez, M         .286         8         7         1         2         0         0         1         3         0         1         1         <	Lowe, N	.000	1	3	0	0	0	0	0	0	0	0	0	0-0	2	0	0	0	.000	.000
Perez, M         .286         8         7         1         2         0         0         1         3         0         0         0-0         2         0         0         .286         .7         1         2         0         0         1         3         0	Margot, M	.276	19	58	10	16	1	0	5	11	1	0	1	5-0	19	2	1	0	.344	.552
Phillips, B   3.33	Meadows, A	.137	16	51	4	7	0	0	2	2	0	0	0	2-0	18	0	0	0	.170	.255
Renfroe, H	Perez, M	.286	8	7	1	2	0	0	1	3	0	0	0	0-0	2	0	0	0	.286	.714
Tsutsugo, Y         .125         8         16         0         2         0         1         1         1         0         0         0         0         1         1         1         0	Phillips, B	.333	7	3	0	1	0	0	0	1	0	0	0	0-0	1	0	0	0	.333	.333
Wendle, J.         .190         20         58         8         11         2         0         5         0         1         1         3-0         16         1         0         2         238         2           Zunino, M         .170         19         53         4         9         0         0         4         8         0         1         1         1-0         27         0         0         1         196         .3           Team Total         .211         20         639         79         135         17         2         34         77         1         2         8         63-3         220         4         5         11         .289         .48           PITCHERS         W         L         ERA         G         GS         CG         SHO         SV         IP         H         R         ER         HR         HB         BB-I         SO         WP           PITCHERS         W         L         ERA         G         GS         CG         SHO         SV         IP         H         R         ER         HR         BB-I         SO         WP           Allorado, J         <	Renfroe, H	.174	12	23	2	4	1	0	2	7	0	0	0	1-0	11	0	0	0	.208	.478
Zunino, M         .170         19         53         4         9         0         0         4         8         0         1         1         1-0         27         0         0         1.96         .3           Team Total         .211         20         639         79         135         17         2         34         77         1         2         8         63-3         220         4         5         11.289         .4           PITCHERS         W         L         ERA         G         GS         CG         SHO         SV         IP         H         R         ER         HR         HB         BB-I         SO         WP           Alvarado, J         0         0         0.000         2         0         0         0         1.2         1         0         0         0         3         0         4-1         9         1           Anderson, N         1         2         5.52         10         0         0         0         1.14.2         16         9         9         3         0         4-1         9         1           Castillo, D         1         0         6.30	Tsutsugo, Y	.125	8	16	0	2	0	0	0	0	0	0	0	0-0	3	0	0	1	.125	.125
Team Total         .211         20         639         79         135         17         2         34         77         1         2         8         63-3         220         4         5         11         .289         .4           PITCHERS         W         L         ERA         G         GS         CG         SHO         SV         IP         H         R         ER         HR         HB         BB-I         SO         WP           Alvarado, J         0         0         0         0         0         0         0         1         14.2         16         9         9         3         0         4-1         9         1           Castillo, D         1         0         1.64         10         0         0         0         11.0         7         3         2         0         1         7-0         12         0           Curtiss, J         1         0         6.30         9         1         0         0         0         1.0         1         0         0         0         0         0         0         0         0         0         0         0         0         0	Wendle, J	.190	20		8	11	2	0	0	5	0	1	1	3-0	16	1	0	2	.238	.224
PITCHERS         W         L         ERA         G         GS         CG         SHO         SV         IP         H         R         ER         HR         HB         BB-I         SO         WP           Alvarado, J         0         0         0.00         2         0         0         0         1.2         1         0         0         0         3-0         4         0           Anderson, N         1         2         5.52         10         0         0         1         14.2         16         9         9         3         0         4-1         9         1           Castillo, D         1         0         1.64         10         0         0         0         11.0         7         3         2         0         1         7-0         12         0           Cuttiss, J         1         0         6.30         9         1         0         0         10.0         14         7         7         3         0         5-0         9         0           Drake, O         0         0.00         3.365         9         0         0         0         1.0         1         0	Zunino, M	.170	19	53	4	9	0	0	4		0	1	1	1-0	27	0	0	1		.396
Alvarado, J  O  O  O  O  O  O  O  O  O  O  O  O  O	Team Total	.211	20	639	79	135	17	2	34	77	1	2	8	63-3	220	4	5	11	.289	.404
Anderson, N  1 2 5.52 10 0 0 0 1 14.2 16 9 9 3 0 4-1 9 1  Castillo, D  1 0 1.64 10 0 0 0 10.0 14 7 7 3 2 0 1 7-0 12 0  Curtiss, J  1 0 6.30 9 1 0 0 0 10.0 14 7 7 3 0 0 5-0 9 0  Drake, O  0 0 0.00 1 0 0 0 0 1.0 1 0 0 0 0 1.0 1 0 0 0 0	PITCHERS	W	L	ERA	G	GS	CG :	SHO	SV		IP	Н	R	ER	HR I	НВ	BB-I	S	O WP	ВК
Castillo, D         1         0         1.64         10         0         0         0         3         11.0         7         3         2         0         1         7.0         12         0           Curtiss, J         1         0         6.30         9         1         0         0         0         10.0         14         7         7         3         0         5-0         9         0           Drake, O         0         0         0.00         1         0         0         0         1         0 <td< td=""><td>Alvarado, J</td><td>0</td><td>0</td><td>0.00</td><td>2</td><td>0</td><td>0</td><td>0</td><td>0</td><td>1</td><td>.2</td><td>1</td><td>0</td><td>0</td><td>0</td><td>0</td><td>3-0</td><td></td><td>4 0</td><td>) 0</td></td<>	Alvarado, J	0	0	0.00	2	0	0	0	0	1	.2	1	0	0	0	0	3-0		4 0	) 0
Curtiss, J         1         0         6.30         9         1         0         0         10.0         14         7         7         3         0         5-0         9         0           Drake, O         0         0         0.00         1         0         0         0         1.0         1         0         0         0         0.0         0	Anderson, N	1	2	5.52	10	0	0	0	1	14	.2	16	9	9	3	0	4-1		9 1	0
Drake, O         0         0         0.00         1         0         0         0         1         0         0         0         1         0         0         0         1         0 <th< td=""><td>Castillo, D</td><td>1</td><td>0</td><td>1.64</td><td>10</td><td>0</td><td>0</td><td>0</td><td>3</td><td>11</td><td>.0</td><td>7</td><td>3</td><td>2</td><td>0</td><td>1</td><td>7-0</td><td>1</td><td>2 0</td><td>0</td></th<>	Castillo, D	1	0	1.64	10	0	0	0	3	11	.0	7	3	2	0	1	7-0	1	2 0	0
Fairbanks, P         0         0         3.65         9         0         0         0         3         12.1         12         5         5         3         0         6-1         17         3           Fleming, J         0         0         6.35         2         0         0         0         5.2         8         4         4         1         0         2-0         3         0           Glasnow, T         2         3         6.28         6         6         0         0         28.2         26         20         20         9         0         17-0         40         6           Loup, A         0         0         3.38         9         0         0         0         5.1         5         2         2         0         1         2-0         7         1           McClanahan, S         0         0         8.31         4         0         0         0         4.1         8         5         4         2         0         2-0         4         0           Morton, C         3         1         2.70         4         4         0         0         2.0         1	Curtiss, J	1	0	6.30	9	1	0	0	0	10	.0	14	7	7	3	0	5-0		9 0	0 (
Fleming, J         0         0         6.35         2         0         0         0         5.2         8         4         4         1         0         2.0         3         0           Glasnow, T         2         3         6.28         6         6         0         0         0         28.2         26         20         20         9         0         17-0         40         6           Loup, A         0         0         3.38         9         0         0         0         5.1         5         2         2         0         1         2-0         7         1           McClanahan, S         0         0         8.31         4         0         0         0         4.1         8         5         4         2         0         2-0         4         0           Morton, C         3         1         2.70         4         4         0         0         2.0         18         7         6         1         2         5-0         23         0           Sherriff, R         0         0         0.00         2         0         0         0         0         0         0 <td>Drake, O</td> <td>0</td> <td>0</td> <td>0.00</td> <td>1</td> <td>0</td> <td>0</td> <td>0</td> <td>0</td> <td>1</td> <td>.0</td> <td>1</td> <td>0</td> <td>0</td> <td>0</td> <td>0</td> <td>0-0</td> <td></td> <td>1 0</td> <td>0</td>	Drake, O	0	0	0.00	1	0	0	0	0	1	.0	1	0	0	0	0	0-0		1 0	0
Glasnow,T 2 3 6.28 6 6 0 0 0 28.2 26 20 20 9 0 17.0 40 6 Loup,A 0 0 3.38 9 0 0 0 0 5.1 5 2 2 0 1 20.0 9 0 7 1 1 McClanahan,S 0 0 8.31 4 0 0 0 0 4.1 8 5 4 2 0 2.0 20 4 0 Morton,C 3 1 2.70 4 4 0 0 0 20.0 18 7 6 1 2 5.0 23 0 Sherriff,R 0 0 0 0.00 2 0 0 0 0 2.0 18 7 6 1 2 5.0 23 0 Slegers,A 0 0 1.80 3 0 0 0 0 0 2.0 0 0 0 0 0 0 0 1.0 1 0 Slegers,A 0 0 1.80 3 0 0 0 0 29.2 20 10 10 5 0 2.1 3 0 Snell,B 2 2 3.03 6 6 0 0 0 29.2 20 10 10 5 0 14.0 37 2 Thompson,R 0 1 1.93 9 1 0 0 0 9.1 7 2 2 1 1 4.0 10 0 Yarbrough,R 1 0 3.68 5 2 0 0 0 14.2 16 6 6 5 1 4.0 7 0	Fairbanks, P	0	0	3.65	9	0	0	0	3	12	.1	12	5	5	3	0	6-1	1	7 3	3 0
Loup, A         0         0         3.38         9         0         0         0         5.1         5         2         2         0         1         2.0         7         1           McClanahan, S         0         0         8.31         4         0         0         0         4.1         8         5         4         2         0         2.0         4         0           Morton, C         3         1         2.70         4         4         0         0         0         20.0         18         7         6         1         2         5-0         23         0           Sherriff, R         0         0         0.00         2         0         0         0         2.0         0         0         0         0         0         1         0         1         0         1         0	Fleming, J	0	0	6.35	2	0	0	0	0	5	.2	8	4	4	1	0	2-0	1	3 0	0 (
McClanahan, S         0         0         8.31         4         0         0         0         4.1         8         5         4         2         0         2.0         4         0           Morton, C         3         1         2.70         4         4         0         0         0         2.0         18         7         6         1         2         5-0         23         0           Sherriff, R         0         0         0.00         2         0         0         0         2.0         0         0         0         0         0         0         1         0         0         1         0         0         1         0	Glasnow, T	2	3	6.28	6	6	0	0	0	28	.2	26	20	20	9	0	17-0	4	0 6	5 0
Morton, C         3         1         2.70         4         4         0         0         20.0         18         7         6         1         2         5-0         23         0           Sherriff, R         0         0         0.00         2         0         0         0         2.0         0         0         0         0         0         1         0         1         0         1         0         0         1         0         0         1         0         0         1         0         0         1         0         0         0         0         0         0         0         0         0         1         1         0         0         2         0	Loup, A	0	0	3.38	9	0	0	0	0	5	.1	5	2	2	0	1	2-0	1	7 1	I 0
Sherriff, R         0         0         0.00         2         0         0         0         2.0         0         0         0         0         1.0         1         0           Slegers, A         0         0         1.80         3         0         0         0         5.0         4         1         1         0         0         2.1         3         0           Snell, B         2         2         3.03         6         6         0         0         29.2         20         10         10         5         0         14-0         37         2           Thompson, R         0         1         1.93         9         1         0         0         9.1         7         2         2         1         1         4-0         10         0           Yarbrough, R         1         0         3.68         5         2         0         0         0         14.2         16         6         6         5         1         4-0         7         0	McClanahan, S	0	0	8.31	4	0	0	0	0	4	.1	8	5	4	2	0	2-0	1	4 0	0 (
Slegers, A         0         0         1.80         3         0         0         0         5.0         4         1         1         0         0         2.1         3         0           Snell, B         2         2         3.03         6         6         0         0         0         29.2         20         10         10         5         0         14-0         37         2           Thompson, R         0         1         1.93         9         1         0         0         9.1         7         2         2         1         1         4-0         10         0           Yarbrough, R         1         0         3.68         5         2         0         0         0         14.2         16         6         6         5         1         4-0         7         0	Morton, C	3	1	2.70	4	4	0	0	0	20	.0	18	7	6	1	2	5-0	2	3 0	0 (
Snell, B         2         2         3.03         6         6         0         0         29.2         20         10         10         5         0         14-0         37         2           Thompson, R         0         1         1.93         9         1         0         0         9.1         7         2         2         1         1         4-0         10         0           Yarbrough, R         1         0         3.68         5         2         0         0         14.2         16         6         6         5         1         4-0         7         0	Sherriff, R	0	0	0.00	2	0	0	0	0	2	.0	0	0	0	0	0	1-0	1	1 0	0 (
Thompson, R 0 1 1.93 9 1 0 0 0 9.1 7 2 2 1 1 4-0 10 0 Yarbrough, R 1 0 3.68 5 2 0 0 0 14.2 16 6 6 5 1 4-0 7 0	Slegers, A	0	0	1.80	3	0	0	0	0	5	.0	4	1	1	0	0	2-1		3 0	0
Yarbrough, R 1 0 3.68 5 2 0 0 0 14.2 16 6 6 5 1 4-0 7 0	Snell, B	2	2	3.03	6	6	0	0	0	29	.2	20	10	10	5	0	14-0	3	7 2	2 0
	Thompson, R	0	1	1.93	9	1	0	0	0	9	.1	7	2	2	1	1	4-0	1	0 0	0
Team Total 11 9 4.00 20 20 0 0 7 175.1 163 81 78 33 6 78-3 187 13	Yarbrough, R	1	0	3.68	5	2	0	Λ	0	1.4	2	1/	4	6	5	1	4.0		7 0	0 (
				5.00			U	U		14	.∠	10	0	0			4-0		/ 0	



2019 Rays Postseason Review

## **2019 RAYS POSTSEASON REVIEW**

WILD CARD vs. OAKLAND

**RAYS WIN 1-0** 

#### PHOTO FINISH

The Rays entered the final week of the regular season tied with the Indians for the AL's second Wild Card spot. then won four consecutive games to clinch a postseason berth for the fifth time in franchise history and first time in six seasons...thev held at least a share of one of the AL's five postseason spots for 167 of 186 days (89.8 pct), including 29 consecutive from Sep 1 through season's end after finishing a 3-game sweep of the Wild Card-contending Indians... the Rays were in contention to host the Wild Card Game until losing the penultimate game of the season.

### 25 > 54.005

Through eight seasons under the Wild Card Game format, the Rays joined the Yankees and Giants as the only teams to win it twice... the Rays advanced to the Division Series with a 5-1 win over the Athletics in front of 54,005 at the Oakland Coliseum, the

DATE SCORE WINNER LOSER ATT W. 5-1 10/2 Morton 54.005 Manaea ALDS vs. HOUSTON ASTROS WIN 3-2 DATE SCORE WINNER LOSER ATT 43.360 10/4 L. 2-6 Verlander Glasnow L, 1-3 10/5 Cole Snell 43.378 Greinke W, 10-3 32,251 10/7 Morton 10/8 W. 4-1 Yarbrough Verlander 32,178 10/10 L. 1-6 Cole Glasnow 43,418 ROLD INDICATES HOME GAME CHARLIE MORTON

highest attendance for a Wild Card Game under the new format...it was the highest attendance for a Rays game (regular season or postseason) since Sep 14, 2008 at NYY (54,279), which was in the final month of games at Old Yankee Stadium

 The Rays held a lead from the fifth pitch of the Wild Card Game through the final pitch, after Yandy Díaz hit a leadoff homer...it was the first postseason leadoff homer in franchise history and second in Wild Card Game history, following MIN Brian Dozier in the 2017 AL Wild Card Game at NYY.

### **ELIMINATED BY A.L. CHAMPS**

The Rays pushed the eventual AL champion Astros to a decisive fifth game in the ALDS, with the home team winning every game...the Rays outscored the Astros, 14-4, in 2 games at Tropicana Field but lost the 3 games at Minute Maid Park by a combined 15-4 score...it was the second time in franchise history the Rays forced a decisive Game 5 after trailing 0-2, losing both series (2010 ALDS)...Game 5 was the fourth time in a stretch of nine days that the Rays played in a potential elimination game...the Rays fell behind, 4-0, in the bottom of the 1st inning after allowing hits to the first four Astros batters and five of the first six.

#### POSTSEASON ROSTER

#### Manager & Coaches

- 16 Kevin Cash (Manager)
- 41 Stan Boroski (Bullpen)
- Jonathan Erlichman (Process & Analytics)
- 25 Paul Hoover (Field Coord.) Rodney Linares (3B)
- Chad Mottola (Hitting)
- 33 Matt Quatraro (Bench)
- Kyle Snyder (Pitching) 30 Ozzie Timmons (1B)

#### **Pitchers**

- 70 Nick Anderson (R)
- Diego Castillo (R)
- Yonny Chirinos (R) [2]
- Oliver Drake (R)
- Tyler Glasnow (R)
- Brendan McKay (L) [2] Charlie Morton (R)
- Emilio Pagán (R)
- 38 Colin Poche (L)
- Blake Snell (L)
- 48 Ryan Yarbrough (L)

#### Catchers

- 37 Travis d'Arnaud 10 Mike Zunino

#### Infielders

- Willy Adames
- 21 Jesús Aquilar [1]
- 43 Mike Brosseau [1] 26 Ji-Man Choi
- Yandy Díaz 2

WILL VRAGOVIC / TAMPA BAY RAYS

- Matt Duffy 5
- 8 Brandon Lowe
- 28 Daniel Robertson [1]
- 9 Eric Sogard [2]

#### 18 Joey Wendle Outfielders

### 24 Avisaíl García

- 39 Kevin Kiermaier
- Austin Meadows
- 29 Tommy Pham

#### **Field Staff**

Joseph Benge (Head Athletic Trainer)

Mark Vinson (First Asst. Athletic Trainer)

Mike Sandoval

(Strength & Cond. Coord.)

(Asst. Athletic Trainer) Trung Cao

Chris Fernandez (Video Coord.)

99 Misha Dworken (Bullpen Catcher)

98 Jean Ramirez (Bullpen Catcher)

[1] WILD CARD GAME ROSTER [2] ALDS ROSTER



#### **POWER SURGE**

The Rays hit 4 HR in the Wild Card Game and 4 HR in Game 3 of the ALDS, twice tying their single-game postseason record...the Rays, who hit the fewest homers among the AL's five postseason clubs, totaled 11 HR in six postseason games...all 11 HR came in the club's 4 games when facing elimination, a major league record for homers in elimination games in a single postseason.

#### **CHARLIE 2.0**

BATTERS

In his first season with the Rays, Charlie Morton went 2-0 with a 0.90 ERA (10-IP, 1-ER) in two post-season starts...with his win in the Wild Card Game, he became the first pitcher in major league history to record the win in three "winner take all" playoff games...he defeated his former team in Game 3 of the ALDS, helping the Rays avoid elimination...it was his fourth career win in a potential elimination

AVG

game, tied for the most in major league history... he won Game 7 of the ALCS the following year to extend both of these postseason records.

#### CUBAN SMOKE

Yandy Díaz was reinstated from the 60-day IL for the last game of the regular season and hit leadoff in the Wild Card Game...he homered in the 1st and 3rd innings, becoming the fifth Ray with a multi-HR game in the postseason and the first to do it in a "winner take all" game.

• Díaz was the 10th player in postseason history with a multi-HR effort in a "winner take all" game but only the second out of the leadoff spot, joining BOS Johnny Damon in Game 7 of the 2004 ALCS...he became the first leadoff hitter in major league history to homer in each of his first 2 AB of a postseason.

BB-I

SO SB CS GDP OBP

SLG

#### 2019 RAYS POSTSEASON STATISTICS

R

AB

Adames, W			4.00	-	_	-	-	-	_	-				_					
	.294	6	17	3	5		_	2	2	0	0	0	3-0	5		1	0	.400	.706
Brosseau, M	.000	1	2	0	0	0	0	0	0	0	0	0	1-0	1	0	0	0	.333	.000
Choi, J	.188	6	16	2	3	0	0	1	1	0	0	0	7-0	10	0	0	0	.435	.375
d'Arnaud, T	.105	6	19	1	2	0	0	0	2	0	1	2	1-0	6	0	0	0	.217	.105
Díaz, Y	.231	4	13	2	3	0	0	2	2	0	0	0	0-0	4	0	0	0	.231	.692
Duffy, M	.600	3	5	2	3	0	0	0	0	0	0	0	0-0	0	0	0	0	.600	.600
García, A	.300	5	20	4	6	0	0	1	3	0	0	0	0-0	5	0	0	1	.300	.450
Kiermaier, K	.136	6	22	1	3	1	0	1	3	0	0	0	0-0	7	0	0	0	.136	.318
Lowe, B	.211	5	19	1	4	1	0	1	1	0	0	0	1-0	10	0	0	0	.250	.421
Meadows, A	.130	6	23	2	3	2	0	0	3	0	0	0	3-0	10	0	0	1	.231	.217
Pham, T	.360	6	25	2	9	0	0	2	3	0	0	0	1-0	4	1	0	2	.385	.600
Sogard, E	.500	2	4	2	2	0	0	1	2	0	0	0	0-0	1	0	0	0	.500	1.250
Wendle, J	.200	5	10	1	2	1	0	0	1	0	0	0	0-0	5	0	0	1	.200	.300
Team Total	.231	6	195	23	45	6	0	11	23	0	1	2	17-0	68	1	1	5	.298	.431
		•	.,,			۰	۰	• • • • • • • • • • • • • • • • • • • •	23	٠	•	-			•	•	•	,0	
PITCHERS	w	L	ERA	G	GS	CG	SHO	sv		P	Н	R	ER		нв	BB-I	S		
										Р		_				-	S		ВК
PITCHERS	w	L	ERA	G	GS	CG	SHO	sv	ı	<b>P</b>	н	R	ER	HR	НВ	BB-I	S	) WF	<b>BK</b>
PITCHERS Anderson, N	<b>W</b>	<b>L</b>	<b>ERA</b> 1.59	<b>G</b>	<b>GS</b>	<b>CG</b>	<b>SHO</b>	<b>SV</b>	<b>I</b> 5.	P 2 2	<b>H</b> 5	<b>R</b>	<b>ER</b> 1	<b>HR</b>	<b>HB</b>	<b>BB-I</b> 0-0	S	<b>O WF</b>	0
PITCHERS Anderson, N Castillo, D	<b>W</b> 0 0	<b>L</b> 0 0	<b>ERA</b> 1.59 0.00	<b>G</b> 4 4	<b>GS</b> 0 1	<b>CG</b> 0 0	<b>SHO</b> 0 0	<b>SV</b> 0 0	5. 5.	P 2 2 0	<b>H</b> 5	1 0	<b>ER</b> 1 0	<b>HR</b> 0 0	0 0	0-0 2-0	S	<b>D WF</b>	0 0
PITCHERS Anderson, N Castillo, D Drake, O	<b>W</b> 0 0 0	<b>L</b> 0 0 0	1.59 0.00 6.00	<b>G</b> 4 4 2	0 1 0	0 0 0	0 0 0	0 0 0	5. 5. 3.	P 2 2 0 0 0	<b>H</b> 5 5 3	1 0 2	1 0 2	<b>HR</b> 0 0 0	0 0 0	0-0 2-0 1-0	S	<b>D</b> WF 8 1 8 0 4 0	B
PITCHERS  Anderson, N  Castillo, D  Drake, O  Glasnow, T	0 0 0 0	0 0 0 2	1.59 0.00 6.00 7.71	4 4 2 2	0 1 0 2	0 0 0 0	0 0 0	0 0 0 0	5. 5. 3. 7.	P 2 2 0 0 1 1	<b>H</b> 5 5 3 9	1 0 2 6	1 0 2 6	0 0 0 0	0 0 0 0	0-0 2-0 1-0 3-0	S	D WF 8 1 8 0 4 0 8 0 2 0	BK 00 00 00 00 00 00 00 00 00 00 00 00 00
Anderson, N Castillo, D Drake, O Glasnow, T McKay, B	<b>W</b> 0 0 0 0 0 0	L 0 0 0 2	1.59 0.00 6.00 7.71 0.00	4 4 2 2 3	0 1 0 2 0	0 0 0 0	0 0 0 0	0 0 0 0	5. 5. 3. 7.	P 2 2 0 0 1	<b>H</b> 5 5 3 9	R 1 0 2 6 2	1 0 2 6 0	HR 0 0 0 0 1 1 0	0 0 0 0	0-0 2-0 1-0 3-0 0-0	S(	D WF 8 1 8 0 4 0 8 0 2 0	B
PITCHERS Anderson, N Castillo, D Drake, O Glasnow, T McKay, B Morton, C	<b>W</b> 0 0 0 0 0 0 2	L 0 0 0 2 0	1.59 0.00 6.00 7.71 0.00 0.90	4 4 2 2 3 2	0 1 0 2 0 2	0 0 0 0 0	0 0 0 0 0	0 0 0 0 0	5. 5. 3. 7. 1.	P 2 2 0 0 1 0 0 0 0 0 0 0 0 0 0 0 0 0 0 0	<b>H</b> 5 5 3 9 2 8	R 1 0 2 6 2 2	1 0 2 6 0	HR 0 0 0 0 1 0 1 1 0 1 1	0 0 0 0 0	0-0 2-0 1-0 3-0 0-0 5-0	S(	D WF 8 1 8 0 4 0 8 0 2 0 3 0	BK 00 00 00 00 00 00 00 00 00 00 00 00 00
Anderson, N Castillo, D Drake, O Glasnow, T McKay, B Morton, C Pagán, E	0 0 0 0 0 0 2	L 0 0 0 0 2 0 0 0 0 0 0	1.59 0.00 6.00 7.71 0.00 0.90 6.00	4 4 2 2 3 2 4	0 1 0 2 0 2	0 0 0 0 0 0	5HO 0 0 0 0 0	0 0 0 0 0 0	5. 5. 3. 7. 1. 10.	P 2 2 0 0 1 0 0 1 1	5 5 3 9 2 8 5	R 1 0 2 6 2 2 3	1 0 2 6 0 1 2	HR 0 0 0 1 1 0 1 2	0 0 0 0 0 0 0	BB-I 0-0 2-0 1-0 3-0 0-0 5-0 2-0	5(	D WF 8 1 8 0 4 0 8 0 2 0 3 0 2 0	BK 00 00 00 00 00 00 00 00 00 00 00 00 00
PITCHERS Anderson, N Castillo, D Drake, O Glasnow, T McKay, B Morton, C Pagán, E Poche, C	0 0 0 0 0 0 2 0	L 0 0 0 2 0 0 0	ERA 1.59 0.00 6.00 7.71 0.00 0.90 6.00 2.08	4 4 2 2 3 2 4 5	0 1 0 2 0 2 0	0 0 0 0 0 0 0	\$HO 0 0 0 0 0 0	0 0 0 0 0 0 0 0	5. 5. 3. 7. 1. 10. 3.	P 2 2 2 0 0 0 1 1 0 0 1 1 2 2	5 5 3 9 2 8 5 2	R 1 0 2 6 2 2 3 1	ER 1 0 2 6 0 1 2 1	HR 0 0 0 1 1 0 1 2 1 1	0 0 0 0 0 0 0 0	BB-I 0-0 2-0 1-0 3-0 0-0 5-0 2-0 0-0	1:	D WF 8 1 8 0 4 0 8 0 2 0 3 0 2 0 6 0	BK 00 00 00 00 00 00 00 00 00 00 00 00 00
PITCHERS Anderson, N Castillo, D Drake, O Glasnow, T McKay, B Morton, C Pagán, E Poche, C Roe, C	W 0 0 0 0 0 0 0 0 0 0 0 0 0 0 0 0 0 0 0	L 0 0 0 2 0 0 0 0 0	1.59 0.00 6.00 7.71 0.00 0.90 6.00 2.08 6.75	4 4 2 2 3 2 4 5	0 1 0 2 0 2 0 0 0	0 0 0 0 0 0 0 0	\$HO 0 0 0 0 0 0 0	0 0 0 0 0 0 0 0	5. 5. 3. 7. 1. 10. 3. 4.	P 2 2 2 0 0 0 0 1 1 0 0 0 1 1 2 2 1 1	5 5 3 9 2 8 5 2 3	R 1 0 2 6 2 2 3 1 2	ER 1 0 2 6 0 1 2 1 2	HR 0 0 0 1 1 0 1 2 1 0 0	0 0 0 0 0 0 0 0	BB-I 0-0 2-0 1-0 3-0 0-0 5-0 2-0 0-0 1-0	50	D WF 8 1 8 0 4 0 8 0 2 0 3 0 2 0 6 0 2 0	B B B B B B B B B B B B B B B B B B B

H 2B 3B HR RBI SH SF HBP



## **2013 RAYS POSTSEASON REVIEW**

### **POSTSEASON** THE HARD WAY

With a 5-2 win at Texas in a Game 163 tiebreaker on Sep 30, the Rays became the 14th team to enter the postseason via a tiebreaker and only the second in the Wild Card era (since 1995) to win a tiebreaker game on the road (1999 Mets)...road teams had been 1-5 previously... the Rays advanced to the ALDS by winning 3 games in which they would have been eliminated had they lost-all over a four-day span in three different cities... in Game 162 on Sep 29 at TOR, the Rays avoided a third consecutive loss to remain tied with Texas in the standings...the Rays snapped the Rangers 7-game win streak on Sep 30 at TEX in Game 163 and the Indians 10-game win streak in the AL Wild Card game on Oct 2 at CLE...the Rays advanced to the postseason for the fourth time in club history. all coming in a six-season span from 2008-13.

#### WILD CARD vs. CLEVELAND **RAYS WIN 1-0** DATE SCORE WINNER LOSER ATT W. 4-0 43.579 10/2 Cobb Salazar ALDS vs. BOSTON **RED SOX WIN 3-1** DATE SCORE WINNER LOSER ATT 10/4 L. 2-12 Lester Moore 38.177 Lackey 10/5 L. 4-7 Price 38,705 W, 5-4 Rodney **Uehara** 33,675 10/7 10/8 L. 1-3 Breslow McGee 32.807 BOLD INDICATES HOME GAME

### SHUTOUT AT CLEVELAND

The Rays blanked the Indians, 4-0, in the AL Wild Card Game behind Alex Cobb. Joel Peralta, Jake McGee and Fernando Rodney...it was the Indians 44th postseason home game in their history, but only the second time they were shut out...the Rays snapped the Indians winning streak covering the last 10 games of the regular season...earlier in the regular season, the Rays snapped Toronto's 10-game streak...according to the Elias Sports Bureau, the Rays became the first team to snap two 10-game winning streaks (or longer) in one season since the 2006 Rockies (Dodgers-11, Athletics-10).

JOSÉ LOBATON

### DONE IN BY THE WORLD CHAMPS

The Rays lost the ALDS to the Red Sox, 3-1...Rays starting pitchers allowed 18 R/16 ER in 17.1 IP in the series and Rays batters hit .179 (5-for-28) with RISP...according to the Elias Sports Bureau, the Rays lone win-in Game 3 at Tropicana Field-was only the second postseason game in which a team took a lead in the bottom of the 8th inning, surrendered it in the 9th and won it in the bottom of the 9th...the first was Game 7 of the 1960 World Series—the Pirates trailed the Yankees, 7-4, entering the bottom of 8th inning, scored 5 runs to take a 9-7 lead, allowed 2 runs in the top of the

#### POSTSEASON ROSTER

#### Manager & Coaches

- 70 Joe Maddon (Manager)
- 50 Stan Boroski (Bullpen)
- Tom Foley (3B) George Hendrick (1B)
- Jim Hickey (Pitching)
- Dave Martinez (Bench)
- 44 Jamie Nelson (Coach) Derek Shelton (Hitting)
- 65 Don Zimmer (Sr. Advisor)

#### Pitchers

- 22 Chris Archer (R)
- 53 Alex Cobb (R)
- Jeremy Hellickson (R) [2]
- 57 Jake McGee (L)
- 55 Matt Moore (L) 62 Joel Peralta (R)
- 14 David Price (L) [2]
- Fernando Rodney (R)
- Álex Torres (L)
- 35 Jamey Wright (R)
- 49 Wesley Wright (L)

#### Catchers

- 16 Chris Gimenez [1]
- 59 Insé Lohaton
- 28 José Molina
- Infielders Yunel Escobar
- 2 Kelly Johnson
- 21 James Loney Evan Longoria
- Sean Rodriguez
- 18 Ben Zobrist

MIKE EHRMANN / GETTY IMAGES

#### **Outfielders**

- David DeJesus
  - Sam Fuld
- Desmond Jennings
- 20 Matt Joyce
- Kevin Kiermaier [1]
- Wil Myers

### **Designated Hitter**

15 Delmon Young

#### **Field Staff**

Ron Porterfield (Head Athletic Trainer)

Paul Harker (Asst. Athletic Trainer)

Mark Vinson (Asst. Athletic Trainer)

Kevin Barr (Strength & Cond. Coord.)

Chris Fernandez (Video Coord.)

77 Scott Cursi (Bullpen Catcher)

[1] WILD CARD GAME ROSTER [2] ALDS ROSTER



9th and won, 10-9, on Bill Mazeroski's home run leading off the bottom half.

#### **ICE CREAM MAN**

In the Rays 5-4 win in Game 3 of the ALDS, catcher José Lobaton became just the 13th player to hit a walk-off home run in a postseason elimination game...he was the first AL player to do it since BOS David Ortiz in Game 4 of the 2004 ALCS vs. NYY... Lobaton, known for eating ice cream after hitting a home run, also became just the third player to hit a walk-off home run to avoid being swept in a postseason series...he joined Ortiz in 2004 and BOS Trot Nixon in Game 3 of 2003 ALDS vs. OAK.

 Lobaton's homer was hit into the Rays Touch Tank, the third home run to land there and first by a Rays player...the previous times were by DET Miguel Cabrera on June 30, 2013 and LAD Luis Gonzalez on June 24, 2007.

#### **HAPPY BIRTHDAY**

In Game 3 of the ALDS, Evan Longoria homered on his 28th birthday, becoming the second player in major league history to hit a postseason homer on his birthday...he joined KC Willie Mays Aikens, who hit 2 HR in Game 1 of the 1980 World Series.

#### NINE FOR NINE

In the Rays 3-1 loss in Game 4 of the ALDS, Rays Manager Joe Maddon used nine pitchers, which set a major league postseason record at the time for a 9-inning game...this has since been broken by the Padres, who used 11 pitchers in their 12-3 loss in Game 3 of the 2020 NLDS vs. LAD.

#### 2013 RAYS POSTSEASON STATISTICS

BATTERS	AVG	G	AB	R	Н	2B	3B	HR	RBI	SH	SF	HBP	BB-I	SO	SB	CS	GDP	OBP	SLG
DeJesus, D	.231	5	13	2	3	1	0	0	1	0	0	2	1-0	6	0	0	1	.375	.308
Escobar, Y	.421	5	19	3	8	2	0	0	2	0	0	0	0-0	1	0	0	1	.421	.526
Fuld, S	.000	2	1	1	0	0	0	0	0	0	0	0	0-0	1	0	0	0	.000	.000
Jennings, D	.313	5	16	1	5	1	0	0	2	0	0	0	2-0	3	1	0	0	.389	.375
Johnson, K	.333	2	3	0	1	0	1	0	0	0	0	0	0-0	2	0	0	0	.333	1.000
Joyce, M	.000	4	. 8	0	0	0	0	0	0	0	0	0	0-0	4	0	0	0	.000	.000
Kiermaier, K	.000	1	0	0	0	0	0	0	0	0	0	0	0-0	0	0	0	0	.000	.000
Lobatón, J	.286	4	7	1	2	0	0	1	1	0	0	0	0-0	2	0	0	0	.286	.714
Loney, J	.375	5	16	1	6	2	0	0	2	0	0	1	2-0	3	0	0	2	.474	.500
Longoria, E	.176	5	17	2	3	0	0	1	3	0	0	0	3-0	6	0	0	1	.300	.353
McGee, J	.000	1	0	0	0	0	0	0	0	0	0	0	0-0	0	0	0	0	.000	.000
Molina, J	.000	4	. 8	0	0	0	0	0	0	0	0	0	1-0	4	0	1	0	.111	.000
Myers, W	.100	5	20	0	2	0	0	0	0	0	0	0	1-0	7	0	0	0	.143	.100
Rodney, F	.000	1	0	0	0	0	0	0	0	0	0	0	0-0	0	0	0	0	.000	.000
Rodríguez, S	.167	4	6	1	1	0	0	1	1	0	0	0	0-0	0	0	0	0	.167	.667
Young, D	.273	5	11	1	3	0	0	1	3	0	1	0	1-1	1	0	0	0	.308	.545
Zobrist, B	.167	5	18	3	3	0	0	1	1	0	0	0	2-0	4	0	0	1	.250	.333
Team Total	.227	5	163	16	37	6	1	5	16	0	1	3	13-1	33	1	1	6	.294	.368
PITCHERS	w	L	ERA	G	GS	CG	SHO	SV		IP	Н	R	ER	HR	НВ	BB-	ı s	o w	Р ВК
Archer, C	0	0	0.00	2	0	0	0	0	1	.2	1	0	0	0	0	0-0	)	2 (	0 0
Cobb, A	1	0	1.54	2	2	0	0	0	11	.2	13	3	2	0	1	3-0	) 1	0	1 0
Hellickson, J	0	0	0.00	1	1	0	0	0	1	.0	1	0	0	0	0	2-0	)	0 (	0 0
McGee, J	0	1	6.00	4	0	0	0	0	3	.0	3	2	2	0	0	3-1		3 (	0 0
Moore, M	0	1	9.95	2	1	0	0	0	6	.1	9	8	7	0	1	3-1		7	1 0
Peralta, J	0	0	0.00	3	0	0	0	0	3	.1	3	0	0	0	0	1-0	)	4	1 0
Price, D	0	1	9.00	1	1	0	0	0	7	.0	9	7	7	2	0	2-0	)	5 (	0 0
Rodney, F	1	0	7.71	3	0	0	0	0	2	.1	1	2	2	0	1	3-0	)	4	1 0
Torres, A	0	0	0.00	3	0	0	0	0	4	.0	2	0	0	0	1	0-0	)	5 (	0 0
Wright, J	0	0	18.00	2	0	0	0	0	2	.0	4	4	4	0	0	3-0	)	1 (	0 0
Wright, W	0	0	0.00	2	0	0	0	0	0	.2	1	0	0	0	0	1-1		1 (	0 0
Team Total	2	3	5.02	5	5	0	1	0	43	.0	47	26	24	2	4	21-3	4	2 4	4 0



## **2011 RAYS POSTSEASON REVIEW**

ALDE VE TEVAS

### THIRD TIME IN FOUR YEARS

The Rays advanced to the postseason for the third time in a span of four seasons (2008-11), first time as the AL Wild Card...during that span only two other teams made as many postseason appearances: Phillies (4) and Yankees (3)...the Ravs became the third major league team and first AL team to advance to the postseason after starting the season 0-6, and just the second major league team to advance to the postseason after starting 1-8...the 1995 Reds won the NL Central after starting 0-6 and 1-8. and the 1974 Pirates won the NL East after starting 0-6.

ALL	Jo vs.	IEXAS	1								
RANGERS WIN 3-1											
DATE	SCORE	WINNER	LOSER	ATT							
9/30	W, 9-0	Moore	Wilson	50,498							
10/1	L, 6-8	Holland	Shields	51,351							
10/3											
10/4	L, 3-4	Harrison	Hellickson	28,299							
			BOLD INDICATES	HOME GAME							
	-			-							
		TR	0	Section 1							
			0								
		Vi-									
		1	To a second								
-			CIP								
				_							
	1										
		11/1/19		- 1							
	7	144	4 4	- 1							
				•							
MATT	MOORE										

#### HISTORIC COMEBACK

The Rays became the first team in major league history to be at least 9 GB of a playoff berth in September and make the postseason...the Rays were 9 GB of playoff contention on Sep 3...the 2011 World Series champion Cardinals were 8.5 GB on Sep 5...the Rays were 16-8 and the Red Sox were 6-18 over the last 24 games of the regular season, starting Sep 4.

### RAYS vs. RANGERS. PART II

For the second year in a row, the Rays lost to the Rangers in the ALDS...the Rays actually outscored the Rangers, 21-16, but lost the series, 3-1...in these two series, the visiting teams went 8-1...the Rays went 3-1 with 26 runs and 21 XBH at Texas, but 0-5 with 8 runs and 8 XBH at home.

### MATT MOORE

At 22 years, 104 days, Matt Moore became the youngest starting pitcher in major league history to win his team's first game of the postseason... previously that mark was held by CIN Gary Nolan (22 years, 129 days) in the 1970 NLCS...Moore did not allow a run in 7 IP in the Rays 9-0 win over the Rangers in Game 1 of the ALDS at TEX...he allowed 2 hits, 2 BB and recorded 6 SO while throwing 98 pitches.

 Moore became the fifth rookie starter to win his team's first game of the postseason and the first to do it since NYY Jim Beattie in Game 1 of the 1978 ALCS over the Royals...he also became the first rookie in major league history to go at least 7 IP and allow no runs and 2 hits (or fewer) in a postseason game...he remains the 2nd-youngest pitcher to ever do that, behind NYY Waite Hoyt (22 years, 27 days) in Game 2 of the 1921 World Series vs. the New York Giants.

#### POSTSEASON ROSTER

#### Manager & Coaches

- 70 Joe Maddon (Manager)
- 46 Stan Boroski (Asst. Pitching)
- 6 Tom Foley (3B)
- 25 George Hendrick (1B)
- Jim Hickey (Pitching) 4 Dave Martinez (Bench)
- 7 Bobby Ramos (Bullpen)
- 17 Derek Shelton (Hitting) 63 Don Zimmer (Sr. Advisor)

#### Pitchers

- 37 Juan Cruz (R)
- 40 Wade Davis (R)
- 43 Kyle Farnsworth (R)
- Brandon Gomes (R)
- Jeremy Hellickson (R)
- 74 J.P. Howell (L)
- 57 Jake McGee (L)
- 55 Matt Moore (L)
- 62 Joel Peralta (R)
- 14 David Price (I)
- 33 James Shields (R)

#### Catchers

SKIP MILOS / TAMPA BAY RAYS

- 28 John Jaso
- 31 José Lobaton
- 10 Kelly Shoppach

#### Infielders

- Reid Brignac Elliot Johnson
- Casey Kotchman
- Evan Longoria
- Sean Rodriguez
- 18 Ben Zobrist

#### Outfielders

- 22 Johnny Damon
- 5 Sam Fuld
- Desmond Jennings
- 20 Matt Joyce
- 2 B.J. Upton

### Field Staff

Paul Harker

Ron Porterfield (Head Athletic Trainer)

(Asst. Athletic Trainer)

Mark Vinson (Asst. Athletic Trainer)

Kevin Barr (Strength & Cond. Coord.)

Chris Fernandez (Video Coord )

77 Scott Cursi (Bullpen Catcher)



• His .091 opp avg. (3-for-33) remains the 2nd-lowest by a rookie in the postseason (min. 10 IP), topped only by PIT Bruce Kison in 1971 (.088)...remains one of 15 rookies all-time to post a sub-1.00 ERA in the postseason (min. 10 IP)...he was the first to do that since NYY Orlando Hernández in 1998.

#### REMARKABLE ROOKIES

Matt Moore and Jeremy Hellickson started Game 1 and Game 4 of the ALDS...the Rays were the 10th team, first since the 2007 Rockies, to use two rookie starters in the postseason...the Rays had seven rookies on their 25-man postseason roster.

#### JAMES SHIELDS

The 29-year-old started and lost Game 2 of the ALDS at Texas, 8-6...he took a 3-0 lead into the 4th inning but allowed 5 runs that frame, which included 2 HBP and 2 WP...he remains the only pitcher in major league history with 2 HBP and 2 WP in a postseason game...it was the first time in his career (in 190 regular and postseason starts) with 2 HBP in an inning and only the second time he threw 2 WP in an inning, following July 6, 2007 at KC...his line: 5 IP, 8 H, 7 R/ER, 0 BB, 6 SO.

#### **2011 RAYS POSTSEASON STATISTICS**

BATTERS	AVG	G	AB.	R	Н	2	в зв	HR	RBI	SH	SF	HBP	BB-I	SC	SB	CS	GDP	OBP	SLG
Brignac, R	.000	3	1	0	0	)	0 0	0	0	0	0	0	1-0		0 0	0	0	.500	.000
Damon, J	.235	4	17	3	4		0 0	1	3	0	0	0	0-0	4	4 0	0	0	.235	.412
Fuld, S	.000	3	3	0	C	)	0 0	0	0	0	0	0	0-0		1 0	0	0	.000	.000
Jaso, J	.000	2	4	0	C	)	0 0	0	0	0	0	0	0-0		1 0	0	0	.000	.000
Jennings, D	.333	4	15	3	5	j	1 0	2	2	0	0	0	3-0		1 0	0	0	.444	.800
Johnson, E	.000	1	0	0	C	)	0 0	0	0	0	0	0	0-0	(	0 0	0	0	.000	.000
Joyce, M	.200	4	15	1	3	;	1 0	1	4	0	0	0	1-0		5 0	0	0	.250	.467
Kotchman, C	.250	4	16	1	4	ļ	1 0	0	2	0	0	0	0-0		1 0	0	0	.250	.313
Longoria, E	.188	4	16	2	3	;	0 0	1	3	0	0	0	2-0		8 0	0	0	.278	.375
Rodríguez, S	.167	4	12	3	2	?	1 0	0	1	0	0	0	2-0	(	0 0	0	0	.286	.250
Shoppach, K	.400	4	10	3	4	ļ	0 0	2	6	0	0	0	1-0	-	4 0	0	1	.455	1.000
Upton, B	.286	4	14	3	4	ļ	3 0	0	0	0	0	0	4-0		5 1	2	0	.444	.500
Zobrist, B	.235	4	17	2	4	ļ	0 0	0	0	0	0	1	0-0	A	4 0	0	0	.278	.235
Team Total	236	4	140	21	33	3	7 0	7	21	0	0	1	14-0	3!	5 1	2	1	.310	.436
PITCHERS	w	L	ERA	G	GS	CG	SHO	sv		IP	Н	R	ER	HR	НВ	BB-	ı s	o w	Р ВК
Cruz, J	0	0	0.00	2	0	0	0	0	2	.0	1	0	0	0	0	2-1	1	2	0 0
Davis, W	0	0	0.00	2	0	0	0	0	2	.1	1	0	0	0	0	1-0	)	1	0 0
Gomes, B	0	0	7.71	3	0	0	0	0	2	.1	1	2	2	1	0	2-0	)	3	0 0
Hellickson, J	0	1	6.75	1	1	0	0	0	4	.0	4	3	3	3	0	1-0	)	1	0 0
Howell, J	0	0	-,	1	0	0	0	0	C	0.0	1	0	0	0	0	0-0	)	0	0 0
McGee, J	0	0	0.00	1	0	0	0	0	C	).1	0	0	0	0	1	0-0	)	0	0 0
Moore, M	1	0	0.90	2	1	0	0	0	10	0.0	3	1	1	1	1	3-0	)	8	1 0
Peralta, J	0	0	0.00	3	0	0	0	0	2	.1	1	0	0	0	0	2-0	)	0	0 0
Price, D	0	1	4.05	1	1	0	0	0	6	.2	7	3	3	1	0	1-0	)	3	1 0
Shields, J	0	1	12.60	1	1	0	0	0	5	0.0	8	7	7	0	2	0-0	)	6	2 0
Team Total	1	3	4.11	4	4	0	1	0	35	.0	27	16	16	6	4	12-1	2	4	4 0



## **2010 RAYS POSTSEASON REVIEW**

WINNER

Lee

Wilson

Renoit

Davis

Lee

LOSER

Price

Shields

Oliver

Hunter

Price

ROLD INDICATES HOME GAME

ATT

35,474

35,535

51,746

49.218

41,845

ALDS vs. TEXAS

**RANGERS WIN 3-2** 

DATE SCORE

10/10 W 5-2

10/12 L.1-5

L. 0-6

10/6 L. 1-5

10/7

10/9 W, 6-3

### 2010 POSTSEASON

The Rays won the AL East for the second time in three years...after the current divisional format was adopted in 1994, the Rays became the first team other than the Yankees to win two AL East championships in a full 162-game season... with 96 wins, the Rays led the AL in wins for the first time and finished 2nd in the majors to the Phillies (97)...in addition, the Rays became:

- The first team in major league history to endure 10 straight losing seasons, then make the postseason two of the next three seasons.
- The first team to average 90-plus wins over three consecutive seasons after 10 straight losing seasons.
- The fourth team to average 90-plus wins over three seasons after averaging 90-plus losses the three previous seasons, joining the 1996-2001 Athletics, 1975-80 Brewers and 1988-93 Braves.

DAVID PRICE

### RANGERS DEFEAT RAYS IN ALDS

For the first time in major league history, the road team won every game of a postseason series...the Rays became the first team in major league history to lose three home games in any 5-game postseason series...it was the first ALDS to reach 5 games in five years—since the Angels won at home over the Yankees in 2005.

- The Ravs became the third team to force a Game 5 in a best-of-five series after losing the first 2 games of the series at home...the 1981 Brewers (vs. New York) and 2001 Yankees (vs. Oakland) did it before them...a Division Series was necessary in 1981 due to the split season.
- The Rays became the 11th team to force a Game 5 in a 5-game series after losing the first 2 games (home or road)...the Rays were the first team since the 1981 Brewers to force a Game 5 after an 0-2 start and lose Game 5.

### DAVID PRICE AND CLIFF LEE

Price had 14 SO and 0 BB in the series, and Lee had 21 SO and 0 BB...no pitchers in baseball history have totaled more strikeouts without allowing a walk in a postseason series than Lee and Price...ATL Kevin Millwood (2002 NLDS) and CLE Andrew Miller (2016 ALCS) have since tied Price's mark.

#### POSTSEASON ROSTER

#### Manager & Coaches

- 70 Joe Maddon (Manager)
- 46 Stan Boroski (Asst. Pitching)
- Tom Foley (3B)
- George Hendrick (1B) Jim Hickey (Pitching)
- Dave Martinez (Bench)
- Bobby Ramos (Bullpen)
- Derek Shelton (Hitting) 62 Don Zimmer (Sr. Advisor)

#### Pitchers

- 50 Grant Balfour (R)
- 53 Joaquin Benoit (R)
- Randy Choate (L)
- 40 Wade Davis (R) 22 Matt Garza (R)
- 34 Jeff Niemann (R)
- 14 David Price (L)
- Chad Qualls (R)
- James Shields (R)
- Rafael Soriano (R) 35 Dan Wheeler (R)

#### Catchers

SKIP MILOS / TAMPA BAY

RAY

28 John Jaso

10 Kelly Shoppach

#### Infielders

- 16 Willy Aybar [1]
  - Jason Bartlett
- 15 Reid Brignac
- 24 Dan Johnson Evan Longoria
- Carlos Peña
- Sean Rodriguez

#### **Outfielders**

- Rocco Baldelli
- 13 Carl Crawford
- 27 Desmond Jennings 20 Matt Joyce
- 2 B.J. Upton
- 18 Ben Zobrist

### Field Staff

Ron Porterfield (Head Athletic Trainer) Paul Harker

(Asst. Athletic Trainer)

Nick Paparesta

(Asst. Athletic Trainer)

(Strength & Cond. Coord.)

Chris Fernandez (Video Coord.)

77 Scott Cursi (Bullpen Catcher)

[1] REPLACED INJURED ROCCO BALDELLI ON ALDS ROSTER PRIOR TO GAME 2



- Price lost to Lee twice at home in the series, posting a 4.97 ERA (12.2-IP, 7-ER)...he went 9-2 with a 1.96 ERA (114.2-IP, 25-ER) at home during the regular season...prior to the series, he was 4-0 with a 1.79 ERA (45.1-IP, 9-ER) in 7 starts vs. former Cy Young Award winners, and the Rays won all 7 games.
- At the time, Lee set an ALDS record with 21 SO and tied SD Kevin Brown in 1998 for the overall LDS record...this record is now held by HOU Gerrit Cole (25) in 2019...Rangers pitching set a Division Series record at the time with 55 SO, topping the 1998 Padres (49 SO vs. HOU)...the 2001 Indians (48 vs. SEA) held the previous ALDS record...the Rangers staff posted a 2.40 ERA (45-IP, 12-ER), including a 1.15 ERA (31.1-IP, 4-ER) by Rangers starters.

#### ODDS AND ENDS

- The battery of Wade Davis and John Jaso in Game 4 marked the first time in 63 years a team started a rookie pitcher and a rookie catcher in a postseason win...in Game 7 of the 1947 World Series, the Yankees defeated the Brooklyn Dodgers, 5-2, with a battery of Spec Shea and Yogi Berra.
- Carlos Peña became the first player in history with a single, double, triple and home run in four consecutive postseason at-bats (last 2 AB of Game 3 and first 2 AB of Game 4).

#### **2010 RAYS POSTSEASON STATISTICS**

BATTERS	AVG	G	AB	R	н	2B	3B	HR	RBI	SH	SF	HBP	BB-I	SO	SB	CS	GDP	OBP	SLG
Aybar, W	.167	3	6	0	1	1	0	0	0	0	0	0	0-0	2	0	0	0	.167	.333
Baldelli, R	.000	1	3	0	0	0	0	0	0	0	0	0	0-0	2	0	0	0	.000	.000
Bartlett, J	.400	5	15	0	6	1	0	0	0	0	0	1	1-0	1	0	0	0	.471	.467
Brignac, R	.000	2	3	0	0	0	0	0	0	0	0	0	0-0	3	0	0	0	.000	.000
Crawford, C	.143	5	21	1	3	0	0	1	1	0	0	0	0-0	4	- 1	0	1	.143	.286
Jaso, J	.300	3	10	0	3	0	0	0	1	0	0	0	1-0	2	0	0	0	.364	.300
Jennings, D	.000	2	2	1	0	0	0	0	0	0	0	0	0-0	1	0	0	0	.000	.000
Johnson, D	.222	5	9	1	2	1	0	0	0	0	0	0	3-0	4	0	0	1	.417	.333
Joyce, M	.222	4	. 9	0	2	0	0	0	0	0	0	0	0-0	4	- 1	0	0	.222	.222
Longoria, E	.200	5	20	2	4	2	0	1	2	0	0	0	1-0	4	0	0	0	.238	.450
Pena, C	.286	4	14	4	4	1	1	1	4	0	0	0	3-0	7	0	0	0	.412	.714
Rodríguez, S	.200	4	10	2	2	0	0	0	0	0	0	0	0-0	5	0	0	0	.200	.200
Shoppach, K	.000	3	9	0	0	0	0	0	0	0	0	0	1-0	3	0	0	0	.100	.000
Upton, B	.190	5	21	0	4	2	0	0	2	0	0	0	0-0	7	2	0	0	.190	.286
Zobrist, B	.300	5	20	2	6	2	0	1	2	0	0	0	2-0	6	0	0	0	.364	.550
Team Total	.215	5	172	13	37	10	1	4	12	0	0	1	12-0	55	4	0	2	.270	.355
PITCHERS	w	L	ERA	G	GS	CG	SHO	sv		IP	Н	R	ER	HR	НВ	BB-	ı s	O WF	ВК
Balfour, G	0	0	0.00	3	0	0	0	0	3	.2	2	0	0	0	0	0-0	)	1 (	0
Benoit, J	1	0	0.00	3	0	0	0	0	3	.2	0	0	0	0	0	0-0	)	3 (	0
Choate, R	0	0	0.00	3	0	0	0	0	1	.0	0	0	0	0	0	0-0	)	0 0	0
Davis, W	1	0	3.60	1	1	0	0	0	5	.0	7	2	2	1	0	3-0	)	7 0	0
Garza, M	0	0	1.50	1	1	0	0	0	6	.0	5	2	1	1	0	2-0	)	4 0	0 (
Niemann, J	0	0	0.00	1	0	0	0	0	3	.0	1	0	0	0	0	1-0	)	4 0	0 (
Price, D	0	2	4.97	2	2	0	0	0	12	.2	17	8	7	2	0	0-0	) 1	4 (	0 (
Qualls, C	0	0	10.80	2	0	0	0	0	1	.2	4	2	2	1	0	0-0	)	0 0	0 (
Shields, J	0	1	8.31	1	1	0	0	0	4	.1	4	4	4	1	2	0-0	)	2 (	0 (
Soriano, R	0	0	9.00	3	0	0	0	1	3	.0	4	3	3	2	0	0-0	)	1 (	0 (
Wheeler, D	0	0	0.00	1	0	0	0	0	1	.0	0	0	0	0	0	0-0	)	2 (	0
Team Total	2	3	3.80	5	5	0	0	1	45	.0	44	21	19	8	2	6-0	) 3	8 0	0



## 2008 RAYS POSTSEASON REVIEW

### 2008 POSTSEASON

Only one team in major league history lost more games than the Rays (96) the year before going to the World Series: the 1991 Braves, who were 65-97...the Ravs were the second team in major league history and the fifth team in the four major sports to advance to its league's championship series the year after having the worst record in the league...the others to do that: 1991 Braves, 1958-59 Minneapolis Lakers, 1958-59 Toronto Maple Leafs and 1949-50 New York Rangers.

### RAYS SET A.L. POSTSEASON HOMER MARK

The Rays hit 26 HR in the postseason, an AL record at the time...the previous record was 24, by the Angels in 2002...that mark remained one shy of the major league record until the 2020 postseason, when the Rays hit 34 HR and the Dodgers hit 30 HR...the Rays had 10 different player hit a postseason homer.

 The Rays hit 16 HR in the ALCS, most in LCS history, ahead of the Astros (14) in 2004...this has since been tied by the 2020 Dodgers... ALDS vs. CHICAGO
RAYS WIN 3-1

IMIS WINS-1												
DATE	SCORE	WINNER	LOSER	ATT								
10/2 10/3	W, 6-4 W, 6-2	Shields Kazmir	Vazquez Buehrle	35,041 35,257								
10/5	L, 3-5	Danks	Garza	40,142								
10/6	W, 6-2	Sonnanstine	Floyd	40,454								

#### **ALCS vs. BOSTON**

RAYS WIN 4-3											
DATE	SCORE	WINNER	LOSER	ATT							
10/10 10/11		Matsuzaka 11) Price	Shields Timlin	35,001 34,904							
10/13	W, 9-1	Garza	Lester	38,031							
10/14	W, 13-4	Sonnanstine	Wakefield	38,133							
10/16	L, 7-8	Masterson	Howell	38,437							
10/18	L, 2-4	Beckett	Shields	40,947							
10/19	W, 3-1	Garza	Lester	40,473							

## WORLD SERIES vs. PHILADELPHIA

PHILI	PHILLIES WIN 4-1												
DATE	SCORE	WINNER	LOSER	ATT									
10/22	L, 2-3 W, 4-2	Hamels Shields	Kazmir Myers	40,78 40,84									
10/25	L, 4-5	Romero	Howell	45,900									
10/26 10/27	L, 2-10 L. 3-4	Blanton Romero	Sonnanstine Howell	45,900 45,940									
			BOLD INDICATES	HOME GAN									



they belted 13 HR from Games 2-5, most home runs over a 4-game stretch in postseason history...the Yankees tied this mark in the 2020 postseason.

- B.J. Upton's 7 HR in the postseason fell 1 HR shy of the major league record
  for a single postseason at the time (8, SF Barry Bonds in 2002, HOU Carlos
  Beltran in 2004)...four of his 7 HR came in the ALCS, tying the LCS record at
  the time...he became the first player to hit 5 HR (or more) in the postseason
  after hitting 10 HR (or fewer) during the regular season.
- Evan Longoria's 6 HR were a major league rookie record for a single postseason, until TB Randy Arozarena (10) broke it in 2020...the previous record was

#### POSTSEASON ROSTER

#### Manager & Coaches

- 70 Joe Maddon (Manager)
- 17 Brian Anderson (Asst. Pitching)
- 72 Tim Bogar (Quality Assurance)
- 6 Tom Foley (3B)
- 55 Steve Henderson (Hitting) 25 George Hendrick (1B)
- 48 Jim Hickey (Pitching)
- 4 Dave Martinez (Bench) 7 Bobby Ramos (Bullpen)
- 61 Don Zimmer (Sr. Advisor)

#### Pitchers

- 50 Grant Balfour (R)
- 53 Chad Bradford (R)
- 22 Matt Garza (R)
- 39 J.P. Howell (L)
- 36 Edwin Jackson (R) [2]
- 19 Scott Kazmir (L) 57 Trever Miller (L)
- 14 David Price (L)
- 33 James Shields (R)
- 1 Andy Sonnanstine (R)
- 35 Dan Wheeler (R)

#### Catchers

- 41 Michel Hernández
  - 30 Dioner Navarro

#### O Dioner Navarri

- Infielders
- 16 Willy Aybar
- 8 Jason Bartlett 1 Akinori Iwamura
- 3 Evan Longoria
- 23 Carlos Peña
- 18 Ben Zobrist

#### **Outfielders**

- 5 Rocco Baldelli
- 13 Carl Crawford
- 26 Gabe Gross
- 32 Eric Hinske [1]
- 38 Fernando Perez
- 2 B.J. Upton

#### **Designated Hitter**

15 Cliff Floyd

SKIP MILOS

/ TAMPA BAY RAYS

#### Field Staff

Ron Porterfield (Head Athletic Trainer)

Paul Harker (Asst. Athletic Trainer)

Mark Vinson (Asst. Athletic Trainer)

Kevin Barr (Strength & Cond. Coord.)

Chris Fernandez
(Video Coord.)

77 Scott Cursi (Bullpen Catcher)

[1] ALDS, WS ROSTER ONLY,

REPLACED INJURED CLIFF FLOYD ON

WS ROSTER PRIOR TO GAME 4

[2] ALCS, WS ROSTER ONLY



4 HR, by FLA Miguel Cabrera in 2003...four of his 6 HR came in the ALCS, tying the LCS record at the time...all 4 HR in the ALCS came in consecutive games (Games 2-5), which remains tied for a LCS record...he turned 23 on Oct 7, the youngest player in major league history to hit 6 HR (or more) in a single postseason.

#### RAYS SET POSTSEASON STEAL MARK

The Rays recorded 24 SB in the postseason, which remains a major league record ahead of the 1992 Braves (20) and 1975 Reds (20)...the Rays were caught just three times in 16 games.

#### ALCS MVP MATT GARZA

Matt Garza went 2-0 with a 1.38 ERA (13-IP, 8-H, 2-ER, 6-BB, 14-SO) in the ALCS...he won Game 3

and Game 7 for the Rays...it was the 11th time that a pitcher won ALCS MVP honors (10th different pitcher)...at 24, Garza became the youngest pitcher to ever win ALCS MVP honors, passing Mike Boddicker (26) of the 1983 Orioles.


#### DAVID PRICE

The 23-year-old top overall pick of the 2007 Amateur Draft became the quickest No. 1 overall selection to play in the World Series...he earned his first win at the major league level in Game 2 of the ALCS and recorded the final 4 outs in Game 7 for his first career save...at the time, he was the third rookie pitcher to record a win and a save in the same postseason series.

#### 2008 RAYS POSTSEASON STATISTICS

BATTERS	AVG	G	AB	R	Н	2B	3B	HR	RBI	SH	SF	HBP	BB-I	SO	SB	CS	GDP	OBP	SLG
Aybar, W	.353	14	34	5	12	2	0	2	7	1	1	0	1-0	6	0	0	0	.361	.588
Baldelli, R	.200	8	20	4	4	0	0	2	6	0	0	0	3-0	5	0	0	0	.304	.500
Bartlett, J	.235	16	51	8	12	1	1	1	3	1	0	2	4-0	10	2	0	2	.316	.353
Crawford, C	.290	16	62	9	18	3	1	2	8	0	0	1	3-0	10	7	0	0	.333	.468
Floyd, C	.222	7	18	3	4	1	0	1	2	0	0	0	0-0	7	0	0	0	.222	.444
Garza, M	.000	1	2	0	0	0	0	0	0	0	0	0	0-0	0	0	0	0	.000	.000
Gross, G	.053	10	19	0	1	0	0	0	2	0	1	0	3-0	7	2	0	1	.174	.053
Hinske, E	.500	2	2	1	1	0	0	1	1	0	0	0	0-0	1	0	0	0	.500	2.000
lwamura, A	.273	16	66	8	18	4	1	1	5	0	0	0	7-1	12	2	0	0	.342	.409
Kazmir, S	.000	1	2	0	0	0	0	0	0	0	0	0	0-0	2	0	0	0	.000	.000
Longoria, E	.194	16	62	10	12	3	0	6	13	0	0	0	5-0	20	1	0	3	.254	.532
Navarro, D	.293	16	58	4	17	4	0	0	5	0	0	0	4-0	11	0	1	2	.339	.362
Pena, C	.264	15	53	9	14	2	0	3	10	0	0	0	10-2	17	3	2	1	.381	.472
Perez, F	.111	5	9	2	1	0	0	0	0	0	0	0	0-0	2	1	0	0	.111	.111
Sonnanstine, A	1.000	1	1	0	1	0	0	0	0	0	0	0	0-0	0	0	0	0	1.000	1.000
Upton, B	.288	16	66	16	19	1	1	7	16	0	1	0	5-1	16	6	0	4	.333	.652
Zobrist, B	.091	7	11	0	1	0	0	0	0	0	0	0	2-0	0	0	0	0	.231	.091
Team Total	.252	16	536	79	135	21	4	26	78	3	3	3	47-4	126	24	3	13	.314	.451
PITCHERS	w	L	ERA	G	GS	CG :	SHO	sv		IP	Н	R	ER	HR I	НВ	BB-I	s	o w	Р ВК
Balfour, G	0	0	6.23	10	0	0	0	0	8	.2	11	6	6	2	1	8-3		7	1 0
Bradford, C	0	0	1.13	7	0	0	0	0	8	.0	6	1	1	0	0	3-1		3	0 0
Garza, M	2	1	3.96	4	4	0	0	0	25	.0	21	11	11	4	1	12-0	2	5	2 0
Howell, J	0	3	3.00	12	0	0	0	0	12	.0	9	4	4	0	2	4-1	1	7	1 0
Jackson, E	0	0	2.08	3	0	0	0	0	4	.1	2	1	1	1	0	3-1		5	0 0
Kazmir, S	1	1	4.21	5	5	0	0	0	25	.2	26	12	12	4	3	18-0	2	2	1 0
Miller, T	0	0	10.80	6	0	0	0	0	1	.2	2	2	2	1	0	3-0		2	0 0
Price, D	1	0	1.59	5	0	0	0	1	5	.2	2	2	1	1	0	4-0		8	0 0
Shields, J	2	2	2.88	4	4	0	0	0	25	.0	28	9	8	3	1	8-0	1	7	1 0
Sonnanstine, A	2	1	4.24	3	3	0	0	0	17	.0	15	11	8	4	0	5-0		8	0 0
Wheeler, D	0	0	6.23	7	0	0	0	1	8	.2	9	6	6	3	0	4-0		9	1 0
Team Total	8	8	3.81	16	16	0	0	2	141	.2	131	65	60	23	8	72-6	12	3	7 0





# RAYS OPPONENTS



Seven of the 30 managers in baseball have spent time with the Rays, including Kevin Cash's former major league field coordinator Rocco Baldelli (Twins) and bench coach Charlie Montoyo (Blue Jays). Toronto visits Tropicana Field for the first of nine games from April 23-25 while the Rays welcome Baldelli and the Twins from September 3-5. The 2021 schedule also includes two home games (June 8-9) and two road games (June 29-30) against former Rays bench coach Dave Martinez and the Nationals.

ALEX TRAUTWIG / MLB PHOTOS VIA GETTY IMAGES; MARK BLINCH / GETTY IMAGES; BRACE HEMMELGARN / MINNESOTA TWINS

## **AMERICAN LEAGUE OPPONENTS**



#### **SERIES FACTS**

Last TB 3-Game Sweep, at TB	9/7/18-9/9/18
Last TB 4-Game Sweep, at TB	9/20/13-9/23/13
Last TB 3-Game Sweep, at BAL	5/17/13-5/19/13
Last TB 4-Game Sweep, at BAL	9/22/08-9/24/08
Last BAL 3-Game Sweep, at TB	5/6/14-5/8/14
Last BAL 4-Game Sweep, at TB	N/A
Last BAL 3-Game Sweep, at BAL	7/31/20-8/2/20
Last BAL 4-Game Sweep, at BAL	6/24/16-6/26/16
Largest Crowd at TB	42,486; 5/9/98
Largest Crowd at BAL	47,628; 5/17/98
Most Runs Scored vs. BAL	17, 9/5/07 at TB
Most Runs Allowed vs. BAL	17, 2x-last 5/13/18 at BAL
Largest Margin of Victory	15 (17-2), 9/5/07 at TB
Largest Margin of Defeat	16, 2x-last (1-17), 5/13/18 at BAL
Longest Winning Streak	12, 4/30/08-9/24/08
Longest Losing Streak	8, 4/18/07-8/3/07

#### **ALL-TIME RESULTS**

YEAR	OVERALL	HOME	ROAD
1998	7-5	2-4	5-1
1999	7-5	4-2	3-3
2000	5-8	4-3	1-5
2001	9-10	4-5	5-5
2002	9-10	5-5	4-5
2003	11-8	7-2	4-6
2004	8-11	4-6	4-5
2005	6-12	4-5	2-7
2006	6-13	4-6	2-7
2007	7-11	4-5	3-6
2008	15-3	8-1	7-2
2009	10-8	6-3	4-5
2010	11-7	5-4	6-3
2011	9-9	3-6	6-3
2012	8-10	5-4	3-6
2013	13-6	7-3	6-3
2014	7-12	3-6	4-6
2015	9-10	5-8	4-2
2016	6-13	4-5	2-8
2017	11-8	6-3	5-5
2018	11-8	7-2	4-6
2019	12-7	6-3	6-4
2020	6-4	2-0	4-4
Totals	203-198	109-91	94-107



#### BOSTON RED SOX

A.L. EAST

#### **SERIES FACTS**

Last TB 3-Game Sweep, at TB	8/24/18-8/26/18
Last TB 4-Game Sweep, at TB	N/A
Last TB 3-Game Sweep, at BOS	7/30/19-8/1/19
Last TB 4-Game Sweep, at BOS	8/10/20-8/13/20
Last BOS 3-Game Sweep, at TB	4/19/19-4/21/19
Last BOS 4-Game Sweep, at TB	9/9/02-9/12/02
Last BOS 3-Game Sweep, at BOS	4/5/18-4/8/18
Last BOS 4-Game Sweep, at BOS	5/25/06-5/28/06
Largest Crowd at TB	41,169; 6/20/98
Largest Crowd at BOS	38,525; 8/16/11
Most Runs Scored vs. BOS	17, 8/13/20 at BOS
Most Runs Allowed vs. BOS	22, 7/23/02 at BOS
Largest Margin of Victory	13 (13-0), 4/30/09 at TB
Largest Margin of Defeat	18 (4-22), 7/23/02 at BOS
Longest Winning Streak	6, 2x-last 7/24/19-9/21/19
Longest Losing Streak	11, 4/6/01-6/26/01

YEAR	OVERALL	HOME	ROAD
1998	3-9	2-4	1-5
1999	9-4	4-3	5-1
2000	6-6	4-2	2-4
2001	5-14	2-7	3-7
2002	3-16	0-10	3-6
2003	7-12	5-5	2-7
2004	5-14	3-6	2-8
2005	6-13	5-4	1-9
2006	9-10	7-3	2-7
2007	5-13	3-6	2-7
2008	10-8	8-1	2-7
2009	9-9	6-3	3-6
2010	11-7	5-4	6-3
2011	12-6	5-4	7-2
2012	9-9	4-5	5-4
2013	7-12	3-6	4-6
2014	10-9	7-3	3-6
2015	10-9	4-5	6-4
2016	7-12	4-6	3-6
2017	8-11	4-5	4-6
2018	8-11	5-5	3-6
2019	12-7	4-6	8-1
2020	7-3	3-3	4-0
Totals	178-224	97-106	81-118



American League Opponents



#### **SERIES FACTS**

Last TB 3-Game Sweep, at TB	6/12/15-6/14/15
Last TB 4-Game Sweep, at TB	7/26/10-7/29/10
Last TB 3-Game Sweep, at CWS	4/8/19-4/10/19
Last TB 4-Game Sweep, at CWS	N/A
Last CWS 3-Game Sweep, at TB	8/3/18-8/5/18
Last CWS 4-Game Sweep, at TB	6/25/07-6/28/07
Last CWS 3-Game Sweep, at CWS	7/4/05-7/6/05
Last CWS 4-Game Sweep, at CWS	N/A
Largest Crowd at TB	36,599; 4/4/98
Largest Crowd at CWS	39,024; 7/20/09
Most Runs Scored vs. CWS	12, 2x-last 4/21/10 at CWS
Most Runs Allowed vs. CWS	13, 2x-last 9/27/16 at CWS
Largest Margin of Victory	12 (12-0), 4/21/10 at CWS
Largest Margin of Defeat	10 (2-12), 4/19/09 at TB
Longest Winning Streak	5, 3x-last 6/12/15-8/4/15
Longest Losing Streak	6, 6/25/07-4/18/08

ALL-TIME RESULTS			
YEAR	OVERALL	HOME	ROAD
1998	6-5	3-3	3-2
1999	4-6	2-2	2-4
2000	4-6	2-4	2-2
2001	2-5	1-2	1-3
2002	3-4	2-2	1-2
2003	3-3	2-1	1-2
2004	2-4	1-2	1-2
2005	2-4	2-1	0-3
2006	3-3	2-1	1-2
2007	1-6	0-4	1-2
2008	6-4	4-3	2-1
2009	2-6	1-3	1-3
2010	4-3	2-2	2-1
2011	4-4	3-1	1-3
2012	3-4	0-3	3-1
2013	5-2	3-0	2-2
2014	2-5	1-2	1-3
2015	5-1	3-0	2-1
2016	3-4	2-1	1-3
2017	3-3	2-1	1-2
2018	2-4	0-3	2-1
2019	4-2	1-2	3-0
Totals	73-88	39-43	34-45

#### **SERIES FACTS**

Last TB 3-Game Sweep, at TB	8/30/19-9/1/19
Last TB 4-Game Sweep, at TB	N/A
Last TB 3-Game Sweep, at CLE	8/12/05-8/14/05
Last TB 4-Game Sweep, at CLE	N/A
Last CLE 3-Game Sweep, at TB	8/22/03-8/24/03
Last CLE 4-Game Sweep, at TB	6/29/15-7/2/15
Last CLE 3-Game Sweep, at CLE	6/20/16-6/22/16
Last CLE 4-Game Sweep, at CLE	5/25/09-5/28/09
Largest Crowd at TB	40,329; 4/7/00
Largest Crowd at CLE	43,303; 8/27/99
Most Runs Scored vs. CLE	13, 8/24/05 at TB
Most Runs Allowed vs. CLE	20, 5/7/99 at CLE
Largest Margin of Victory	10 (13-3), 8/24/05 at TB
Largest Margin of Defeat	13, 2x-last (0-13), 4/7/13 at TB
Longest Winning Streak	6, 5/21/04-8/14/05
Longest Losing Streak	7, 2x-last 4/22/07-8/18/07

YEAR	OVERALL	HOME	ROAD
1998	3-7	3-2	0-5
1999	4-5	2-1	2-4
2000	2-8	1-5	1-3
2001	1-5	0-3	1-2
2002	2-4	1-2	1-2
2003	2-5	0-3	2-2
2004	3-3	3-0	0-3
2005	6-4	1-3	5-1
2006	1-6	1-2	0-4
2007	2-8	2-4	0-4
2008	2-5	2-1	0-4
2009	3-5	3-1	0-4
2010	7-2	5-1	2-1
2011	4-2	2-1	2-1
2012	4-4	2-2	2-2
2013	4-2	2-1	2-1
2014	2-4	1-2	1-2
2015	2-5	0-4	2-1
2016	1-5	1-2	0-3
2017	3-4	1-3	2-1
2018	4-2	2-1	2-1
2019	6-1	3-0	3-1
Totals	68-96	38-44	30-52



#### **SERIES FACTS**

Last TB 3-Game Sweep, at TB	7/9/18-7/11/18
Last TB 4-Game Sweep, at TB	7/26/10-7/29/10
Last TB 3-Game Sweep, at DET	N/A
Last TB 4-Game Sweep, at DET	N/A
Last DET 3-Game Sweep, at TB	9/4/09-9/6/09
Last DET 4-Game Sweep, at TB	6/30/16-7/3/16
Last DET 3-Game Sweep, at DET	N/A
Last DET 4-Game Sweep, at DET	N/A
Largest Crowd at TB	45,369; 3/31/98
Largest Crowd at DET	45,768; 4/7/98
Most Runs Scored vs. DET	14, 5/3/99 at TB
Most Runs Allowed vs. DET	18, 5/18/01 at TB
Largest Margin of Victory	8, 7x-last (9-1), 6/18/17 at DET
Largest Margin of Defeat	16 (2-18), 5/18/01 at TB
Longest Winning Streak	6, 7/26/10-8/10/10
Longest Losing Streak	6, 2x-last 5/21/16-7/3/16

#### **ALL-TIME RESULTS**

YEAR	OVERALL	HOME	ROAD
1998	6-5	3-3	3-2
1999	5-4	3-3	2-1
2000	5-4	1-2	4-2
2001	2-4	1-2	1-2
2002	4-2	3-0	1-2
2003	4-2	2-1	2-1
2004	3-3	1-2	2-1
2005	2-5	1-3	1-2
2006	3-5	2-2	1-3
2007	4-3	2-1	2-2
2008	4-3	3-0	1-3
2009	2-5	0-3	2-2
2010	6-1	4-0	2-1
2011	1-6	1-3	0-3
2012	2-5	1-3	1-2
2013	3-3	2-1	1-2
2014	4-3	1-2	3-1
2015	3-3	2-1	1-2
2016	1-6	0-4	1-2
2017	5-2	3-0	2-2
2018	4-2	3-0	1-2
2019	4-2	2-1	2-1
Totals	77-78	41-37	36-41



#### **SERIES FACTS**

Last TB 3-Game Sweep, at TB	7/10/15-7/12/15
Last TB 4-Game Sweep, at TB	N/A
Last TB 3-Game Sweep, at HOU	6/24/11-6/26/11
Last TB 4-Game Sweep, at HOU	N/A
Last HOU 3-Game Sweep, at TB	N/A
Last HOU 4-Game Sweep, at TB	N/A
Last HOU 3-Game Sweep, at HOU	6/6/03-6/8/03
Last HOU 4-Game Sweep, at HOU	N/A
Largest Crowd at TB	29,953; 6/21/08
Largest Crowd at HOU	43,409; 6/20/18
Most Runs Scored vs. HOU	14, 6/26/11 at HOU
Most Runs Allowed vs. HOU	15, 8/27/19 at HOU
Largest Margin of Victory	12 (12-0), 7/1/13 at HOU
Largest Margin of Defeat	14 (1-15), 8/27/19 at HOU
Longest Winning Streak	7, 5/22/10-7/2/13
Longest Losing Streak	4, 6/6/03-6/20/08

YEAR	OVERALL	HOME	ROAD
2003	0-3	0-0	0-3
2008	1-2	1-2	0-0
2010	2-1	0-0	2-1
2011	3-0	0-0	3-0
2013	5-2	2-1	3-1
2014	5-2	3-1	2-1
2015	5-2	3-0	2-2
2016	3-3	2-1	1-2
2017	4-3	1-2	3-1
2018	4-3	3-1	1-2
2019	4-3	3-1	1-2
Totals	36-24	18-9	18-15



American League Opponents



#### **SERIES FACTS**

Last TB 3-Game Sweep, at TB	6/2/09-6/4/09
Last TB 4-Game Sweep, at TB	8/20/18-8/23/18
Last TB 3-Game Sweep, at KC	5/14/18-5/16/18
Last TB 4-Game Sweep, at KC	7/27/00-7/30/00
Last KC 3-Game Sweep, at TB	8/21/98-8/23/98
Last KC 4-Game Sweep, at TB	N/A
Last KC 3-Game Sweep, at KC	5/30/16-6/1/16
Last KC 4-Game Sweep, at KC	7/7/15-7/9/15
Largest Crowd at TB	36,973; 8/1/09
Largest Crowd at KC	38,709; 8/2/03
Most Runs Scored vs. KC	13, 8/10/02 at KC
Most Runs Allowed vs. KC	12, 7/8/07 at KC
Largest Margin of Victory	12 (12-0), 8/28/17 at KC
Largest Margin of Defeat	10, 2x-last (1-11), 8/26/13 at KC
Longest Winning Streak	10, 8/30/17-4/23/19
Longest Losing Streak	7.7/9/14-8/29/15

#### ALL-TIME RESULTS

YEAR	OVERALL	HOME	ROAD
1998	3-8	0-5	3-3
1999	8-2	5-1	3-1
2000	5-5	1-3	4-2
2001	2-4	2-1	0-3
2002	2-4	1-2	1-2
2003	3-4	2-2	1-2
2004	6-3	4-2	2-1
2005	5-3	4-0	1-3
2006	5-1	3-0	2-1
2007	3-4	2-2	1-2
2008	5-3	3-1	2-2
2009	9-1	6-1	3-0
2010	4-4	2-2	2-2
2011	5-2	4-0	1-2
2012	2-4	2-1	0-3
2013	1-6	1-3	0-3
2014	2-4	1-2	1-2
2015	1-6	1-2	0-4
2016	2-5	2-2	0-3
2017	3-4	1-3	2-1
2018	7-0	4-0	3-0
2019	4-3	2-1	2-2
Totals	87-80	53-36	34-44



#### **LOS ANGELES ANGELS**

#### **SERIES FACTS**

Last TB 3-Game Sweep, at TB	7/31/18-8/2/18
Last TB 4-Game Sweep, at TB	N/A
Last TB 3-Game Sweep, at LAA	5/6/16-5/8/16
Last TB 4-Game Sweep, at LAA	8/16/12-8/19/12
Last LAA 3-Game Sweep, at TB	9/3/02-9/5/02
Last LAA 4-Game Sweep, at TB	N/A
Last LAA 3-Game Sweep, at LAA	8/10/09-8/12/09
Last LAA 4-Game Sweep, at LAA	5/6/04-5/9/04
Largest Crowd at TB	33,395; 4/25/98
Largest Crowd at LAA	44,125; 7/15/06
Most Runs Scored vs. LAA	13, 6/9/08 at LAA
Most Runs Allowed vs. LAA	15, 7/26/06 at TB
Largest Margin of Victory	10 (11-1), 6/11/09 at TB
Largest Margin of Defeat	10 (2-12), 6/6/06 at TB
Longest Winning Streak	6, 2x-last 7/28/12-8/19/12
Longest Losing Streak	6, 6/6/06-7/24/06

YEAR	OVERALL	HOME	ROAD
1998	5-6	1-4	4-2
1999	5-7	3-3	2-4
2000	6-6	4-2	2-4
2001	2-7	1-5	1-2
2002	1-8	0-3	1-5
2003	3-6	2-4	1-2
2004	1-6	1-2	0-4
2005	5-4	3-0	2-4
2006	2-7	2-4	0-3
2007	2-6	2-1	0-5
2008	6-3	5-1	1-2
2009	2-4	2-1	0-3
2010	5-4	1-2	4-2
2011	4-4	1-4	3-0
2012	9-1	3-0	6-1
2013	3-4	1-2	2-2
2014	2-5	1-2	1-3
2015	3-3	1-2	2-1
2016	4-3	1-3	3-0
2017	4-3	2-2	2-1
2018	6-1	3-0	3-1
2019	4-3	2-2	2-1
Totals	84-101	42-49	42-52



#### **SERIES FACTS**

Last TB 3-Game Sweep, at TB	4/20/18-4/22/18
Last TB 4-Game Sweep, at TB	7/8/13-7/11/13
Last TB 3-Game Sweep, at MIN	7/18/14-7/20/14
Last TB 4-Game Sweep, at MIN	N/A
Last MIN 3-Game Sweep, at TB	5/6/05-5/8/05
Last MIN 4-Game Sweep, at TB	N/A
Last MIN 3-Game Sweep, at MIN	7/1/05-7/3/05
Last MIN 4-Game Sweep, at MIN	7/17/06-7/20/06
Largest Crowd at TB	36,052; 5/30/09
Largest Crowd at MIN	43,830; 4/3/00
Most Runs Scored vs. MIN	19, 7/14/18 at MIN
Most Runs Allowed vs. MIN	16, 6/1/04 at MIN
Largest Margin of Victory	13 (19-6), 7/14/18 at MIN
Largest Margin of Defeat	12 (4-16), 6/1/04 at MIN
Longest Winning Streak	11, 4/21/12-9/14/13
Longest Losing Streak	14, 7/21/04-9/5/06

#### **ALL-TIME RESULTS**

YEAR	OVERALL	HOME	ROAD
1998	4-7	2-3	2-4
1999	5-5	2-4	3-1
2000	6-4	3-1	3-3
2001	6-1	4-0	2-1
2002	2-5	2-1	0-4
2003	0-6	0-3	0-3
2004	5-4	2-1	3-3
2005	0-6	0-3	0-3
2006	1-6	1-2	0-4
2007	4-3	2-1	2-2
2008	3-3	2-2	1-1
2009	3-3	2-1	1-2
2010	5-3	2-2	3-1
2011	7-3	3-1	4-2
2012	5-1	2-1	3-0
2013	6-1	4-0	2-1
2014	4-2	1-2	3-0
2015	2-4	1-2	1-2
2016	4-3	1-2	3-1
2017	4-2	2-1	2-1
2018	4-3	3-0	1-3
2019	2-5	1-3	1-2
Totals	82-80	42-36	40-44



#### **SERIES FACTS**

Last TB 3-Game Sweep, at TB	6/22/18-6/24/18
Last TB 4-Game Sweep, at TB	N/A
Last TB 3-Game Sweep, at NYY	8/18/20-8/20/20
Last TB 4-Game Sweep, at NYY	N/A
Last NYY 3-Game Sweep, at TB	4/17/15-4/19/15
Last NYY 4-Game Sweep, at TB	7/9/98-7/12/98
Last NYY 3-Game Sweep, at NYY	6/17/19-6/19/19
Last NYY 4-Game Sweep, at NYY	9/7/09-9/9/09
Largest Crowd at TB	44,589; 7/11/98
Largest Crowd at NYY	55,771; 4/5/02
Most Runs Scored vs. NYY	19, 7/29/06 at NYY
Most Runs Allowed vs. NYY	21, 7/22/07 at NYY
Largest Margin of Victory	15 (16-1), 4/19/14 at TB
Largest Margin of Defeat	17 (4-21), 7/22/07 at NYY
Longest Winning Streak	7, 9/22/11-4/8/12
Longest Losing Streak	11, 9/17/98-9/24/99

YEAR	OVERALL	HOME	ROAD
1998	1-11	1-5	0-6
1999	4-8	1-5	3-3
2000	6-6	4-2	2-4
2001	6-13	5-5	1-8
2002	5-13	3-6	2-7
2003	5-14	2-8	3-6
2004	4-15	4-5	0-10
2005	11-8	5-5	6-3
2006	5-13	3-6	2-7
2007	8-10	4-5	4-5
2008	7-11	4-5	3-6
2009	7-11	4-5	3-6
2010	10-8	5-4	5-4
2011	9-9	6-3	3-6
2012	10-8	7-2	3-6
2013	12-7	5-4	7-3
2014	11-8	5-5	6-3
2015	7-12	4-6	3-6
2016	8-11	5-4	3-7
2017	7-12	5-4	2-8
2018	9-10	6-4	3-6
2019	7-12	5-4	2-8
2020	8-2	3-1	5-1
Totals	167-232	96-103	71-129



American League Opponents



#### **SERIES FACTS**

Last TB 3-Game Sweep, at TB	4/19/13-4/21/13
Last TB 4-Game Sweep, at TB	7/24/98-7/27/98
Last TB 3-Game Sweep, at OAK	N/A
Last TB 4-Game Sweep, at OAK	N/A
Last OAK 3-Game Sweep, at TB	N/A
Last OAK 4-Game Sweep, at TB	9/10/99-9/13/99
Last OAK 3-Game Sweep, at OAK	8/30/13-9/1/13
Last OAK 4-Game Sweep, at OAK	N/A
Largest Crowd at TB	37,194; 7/26/98
Largest Crowd at OAK	48,099; 8/28/04
Most Runs Scored vs. OAK	14, 2x-last 8/25/07 at TB
Most Runs Allowed vs. OAK	17, 9/15/00 at TB
Largest Margin of Victory	11 (14-3), 8/25/07 at TB
Largest Margin of Defeat	14 (3-17), 9/15/00 at TB
Longest Winning Streak	6, 5/26/98-9/4/98
Longest Losing Streak	7, 2x-last 9/2/01-5/26/02

ALL-TIME RESULTS				
YEAR	OVERALL	HOME	ROAD	
1998	6-5	4-2	2-3	
1999	1-9	0-4	1-5	
2000	2-7	1-4	1-3	
2001	2-7	1-2	1-5	
2002	1-8	1-5	0-3	
2003	3-6	2-1	1-5	
2004	2-7	2-4	0-3	
2005	5-4	5-1	0-3	
2006	3-6	1-2	2-4	
2007	6-4	4-3	2-1	
2008	6-3	2-1	4-2	
2009	4-6	3-4	1-2	
2010	5-4	2-0	3-4	
2011	2-5	1-2	1-3	
2012	4-5	2-4	2-1	
2013	3-3	3-0	0-3	
2014	2-4	1-2	1-2	
2015	4-3	2-2	2-1	
2016	2-5	1-2	1-3	
2017	5-2	3-1	2-1	
2018	5-2	2-1	3-1	
2019	3-4	1-2	2-2	
Totals	76-109	44-49	32-60	



# **MARINERS**

#### **SERIES FACTS**

Last TB 3-Game Sweep, at TB	8/19/11-8/21/11
Last TB 4-Game Sweep, at TB	4/30/12-5/3/12
Last TB 3-Game Sweep, at SEA	8/9/19-8/11/19
Last TB 4-Game Sweep, at SEA	N/A
Last SEA 3-Game Sweep, at TB	5/25/15-5/27/15
Last SEA 4-Game Sweep, at TB	N/A
Last SEA 3-Game Sweep, at SEA	6/1/18-6/3/18
Last SEA 4-Game Sweep, at SEA	N/A
Largest Crowd at TB	40,212; 5/30/98
Largest Crowd at SEA	46,867; 5/24/98
Most Runs Scored vs. SEA	15, 5/30/99 at SEA
Most Runs Allowed vs. SEA	13, 7/13/03 at SEA
Largest Margin of Victory	10, 2x-last (14-4), 5/28/00 at TB
Largest Margin of Defeat	11 (2-13), 7/13/03 at SEA
Longest Winning Streak	9, 7/31/11-7/20/12
Longest Losing Streak	8, 6/20/00-6/3/01

YEAR	OVERALL	HOME	ROAD
1998	5-6	2-4	3-2
1999	4-8	2-4	2-4
2000	3-9	1-5	2-4
2001	2-7	1-2	1-5
2002	4-5	2-4	2-1
2003	5-4	2-1	3-3
2004	5-2	2-2	3-0
2005	2-4	1-2	1-2
2006	3-6	2-1	1-5
2007	3-4	1-2	2-2
2008	4-3	1-2	3-1
2009	3-5	1-1	2-4
2010	7-2	4-2	3-0
2011	6-4	3-0	3-4
2012	6-4	5-2	1-2
2013	3-3	2-1	1-2
2014	3-4	1-3	2-1
2015	3-4	0-3	3-1
2016	2-4	2-1	0-3
2017	1-5	1-2	0-3
2018	1-6	1-3	0-3
2019	4-2	1-2	3-0
Totals	79-101	38-49	41-52



#### **SERIES FACTS**

Last TB 3-Game Sweep, at TB	8/16/10-8/18/10
Last TB 4-Game Sweep, at TB	N/A
Last TB 3-Game Sweep, at TEX	9/17/18-9/19/18
Last TB 4-Game Sweep, at TEX	N/A
Last TEX 3-Game Sweep, at TB	7/21/17-7/23/17
Last TEX 4-Game Sweep, at TB	N/A
Last TEX 3-Game Sweep, at TEX	8/14/15-8/16/15
Last TEX 4-Game Sweep, at TEX	N/A
Largest Crowd at TB	37,070; 7/21/01
Largest Crowd at TEX	49,197; 4/28/12
Most Runs Scored vs. TEX	15, 2x-last 7/20/03 at TB
Most Runs Allowed vs. TEX	15, 9/26/09 at TEX
Largest Margin of Victory	13 (15-2), 9/19/99 at TEX
Largest Margin of Defeat	12 (3-15), 9/26/09 at TEX
Longest Winning Streak	4, 3x-last 4/18-9/19/18
Longest Losing Streak	7, 5/19/99-7/25/99

#### **ALL-TIME RESULTS**

YEAR	OVERALL	HOME	ROAD
1998	4-7	3-2	1-5
1999	4-8	0-6	4-2
2000	5-7	3-3	2-4
2001	4-5	3-3	1-2
2002	4-5	1-2	3-3
2003	3-6	3-3	0-3
2004	2-7	1-2	1-5
2005	6-2	4-1	2-1
2006	3-6	3-3	0-3
2007	5-4	3-0	2-4
2008	6-3	2-1	4-2
2009	3-6	2-1	1-5
2010	4-2	3-0	1-2
2011	4-5	3-3	1-2
2012	5-4	2-1	3-3
2013	4-4	2-2	2-2
2014	5-2	2-1	3-1
2015	2-5	2-2	0-3
2016	4-2	2-1	2-1
2017	2-4	0-3	2-1
2018	5-1	2-1	3-0
2019	3-3	2-1	1-2
Totals	87-98	48-42	39-56



#### **SERIES FACTS**

Last TB 3-Game Sweep, at TB	5/27/19-5/29/19
Last TB 4-Game Sweep, at TB	9/5/19-9/8/19
Last TB 3-Game Sweep, at TOR	5/16/16-5/18/16
Last TB 4-Game Sweep, at TOR	N/A
Last TOR 3-Game Sweep, at TB	9/2/14-9/4/14
Last TOR 4-Game Sweep, at TB	N/A
Last TOR 3-Game Sweep, at TOR	9/25/15-9/27/15
Last TOR 4-Game Sweep, at TOR	N/A
Largest Crowd at TB	41,546; 4/3/01
Largest Crowd at TOR	48,414; 4/13/15
Most Runs Scored vs. TOR	19, 6/24/04 at TOR
Most Runs Allowed vs. TOR	20, 6/25/02 at TB
Largest Margin of Victory	12 (12-0), 2x-last, 8/28/11 at TOR
Largest Margin of Defeat	14 (0-14), 7/1/04 at TB
Longest Winning Streak	6, 5/15/03-8/5/03
Longest Losing Streak	5, 2x-last 7/19/15-10/2/15

YEAR	OVERALL	HOME	ROAD
1998	5-7	5-1	0-6
1999	5-8	3-3	2-5
2000	5-7	2-4	3-3
2001	9-10	5-5	4-5
2002	8-11	5-4	3-7
2003	11-8	5-4	6-4
2004	9-9	6-3	3-6
2005	8-11	3-6	5-5
2006	6-12	3-6	3-6
2007	9-9	5-4	4-5
2008	11-7	7-2	4-5
2009	14-4	8-1	6-3
2010	10-8	6-3	4-5
2011	12-6	6-3	6-3
2012	14-4	8-1	6-3
2013	11-8	6-4	5-4
2014	8-11	4-6	4-5
2015	10-9	6-3	4-6
2016	11-8	5-5	6-3
2017	9-10	6-4	3-6
2018	13-6	7-2	6-4
2019	13-6	8-2	5-4
2020	6-4	4-3	2-1
Totals	217-183	123-79	94-104



**National League Opponents** 

## **NATIONAL LEAGUE OPPONENTS**



#### ARIZONA DIAMONDBACKS

#### **ALL-TIME RESULTS**

YEAR	OVERALL	HOME	ROAD
2004	3-0	0-0	3-0
2006	3-0	3-0	0-0
2007	1-2	0-0	1-2
2010	1-2	1-2	0-0
2013	1-3	1-1	0-2
2016	2-1	0-0	2-1
2019	2-1	2-1	0-0
Totals	13-9	7-4	6-5



# **ATLANTA**

#### **ALL-TIME RESULTS**

YEAR	OVERALL	HOME	ROAD
1998	0-3	0-3	0-0
1999	0-3	0-0	0-3
2000	1-2	1-2	0-0
2001	2-1	0-0	2-1
2003	1-2	1-2	0-0
2006	1-2	1-2	0-0
2010	1-2	0-0	1-2
2012	1-2	1-2	0-0
2015	3-1	2-0	1-1
2018	1-3	0-2	1-1
2020	2-2	2-0	0-2
Totals	13-23	8-13	5-10



# CHICAGO

N.L. CENTRAL

#### **ALL-TIME RESULTS**

YEAR	OVERALL	HOME	ROAD
2003	1-2	0-0	1-2
2008	3-0	3-0	0-0
2014	2-1	0-0	2-1
2017	2-2	1-1	1-1
Totals	8-5	4-1	4-4



#### CINCINNATI REDS

N.L. CENTRAL

#### **ALL-TIME RESULTS**

YEAR	OVERALL	HOME	ROAD
2003	0-3	0-3	0-0
2005	0-3	0-0	0-3
2011	1-2	1-2	0-0
2014	2-1	0-0	2-1
2017	2-1	2-1	0-0
Totals	5-10	3-6	2-4



#### COLORADO ROCKIES

N.L. WEST

#### **ALL-TIME RESULTS**

YEAR	OVERALL	HOME	ROAD
2002	0-3	0-0	0-3
2004	3-0	3-0	0-0
2007	1-2	0-0	1-2
2009	1-2	0-0	1-2
2013	2-1	0-0	2-1
2016	2-1	0-0	2-1
2019	2-1	2-1	0-0
Totals	11-10	5-1	6-9



#### LOS ANGELES DODGERS

YEAR	OVERALL	HOME	ROAD
2002	1-2	1-2	0-0
2007	2-1	2-1	0-0
2013	0-3	0-0	0-3
2016	2-2	1-1	1-1
2019	2-2	1-1	1-1
Totals	7-10	5-5	2-5



#### **SERIES FACTS**

Last TB 3-Game Sweep, at TB	9/29/15-10/1/15
Last TB 4-Game Sweep, at TB	N/A
Last TB 3-Game Sweep, at MIA	8/28/20-8/30/20
Last TB 4-Game Sweep, at MIA	N/A
Last MIA 3-Game Sweep, at TB	5/18/07-5/20/07
Last MIA 4-Game Sweep, at TB	N/A
Last MIA 3-Game Sweep, at MIA	5/20/05-5/22/05
Last MIA 4-Game Sweep, at MIA	N/A
Largest Crowd at TB	42,823; 6/10/00
Largest Crowd at MIA	31,111; 6/10/12
Most Runs Scored vs. MIA	15, 2x-last 5/22/09 at FLA
Most Runs Allowed vs. MIA	14, 2x-last 6/11/10 at TB
Largest Margin of Victory	13 (15-2), 5/22/09 at FLA
Largest Margin of Defeat	11 (0-11), 6/16/01 at FLA
Longest Winning Streak	9, 7/22/18-9/4/20
Longest Losing Streak	7,7/4/04-6/26/05

#### **ALL-TIME RESULTS**

YEAR	OVERALL	HOME	ROAD
1998	1-3	1-1	0-2
1999	1-5	0-3	1-2
2000	3-3	2-1	1-2
2001	2-4	2-1	0-3
2002	4-2	2-1	2-1
2003	0-3	0-0	0-3
2004	4-2	2-1	2-1
2005	0-6	0-3	0-3
2006	4-2	3-0	1-2
2007	2-4	0-3	2-1
2008	5-1	2-1	3-0
2009	5-1	3-0	2-1
2010	2-4	1-2	1-2
2011	4-2	3-0	1-2
2012	5-1	2-1	3-0
2013	4-0	2-0	2-0
2014	0-4	0-2	0-2
2015	5-1	3-0	2-1
2016	1-3	0-2	1-1
2017	3-1	1-1	2-0
2018	2-4	1-2	1-2
2019	4-0	2-0	2-0
2020	5-1	2-1	3-0
Totals	66-57	34-26	32-31



#### **ALL-TIME RESULTS**

YEAR	OVERALL	HOME	ROAD
2005	2-1	2-1	0-0
2011	2-1	0-0	2-1
2014	2-1	2-1	0-0
2017	1-2	1-2	0-0
Totals	7-5	5-4	2-1



## NEW YORK

NI FAST

#### **ALL-TIME RESULTS**

YEAR	OVERALL	HOME	ROAD
1998	1-2	0-0	1-2
1999	1-2	1-2	0-0
2000	1-2	0-0	1-2
2001	2-1	2-1	0-0
2009	2-1	0-0	2-1
2012	0-3	0-3	0-0
2015	2-1	2-1	0-0
2018	2-1	0-0	2-1
2020	2-1	0-0	2-1
Totals	13-14	5-7	8-7



### PHILADELPHIA PHILLIES

YEAR	OVERALL	HOME	ROAD
1998	2-1	0-0	2-1
1999	1-2	1-2	0-0
2000	2-1	0-0	2-1
2001	3-0	3-0	0-0
2006	2-1	0-0	2-1
2009	2-1	2-1	0-0
2012	2-1	0-0	2-1
2015	1-2	0-0	1-2
2018	0-3	0-3	0-0
2020	3-0	3-0	0-0
Totals	18-12	9-6	9-6





#### **ALL-TIME RESULTS**

YEAR	OVERALL	HOME	ROAD
2003	1-2	1-2	0-0
2005	1-2	0-0	1-2
2008	2-1	0-0	2-1
2014	1-2	1-2	0-0
2017	1-2	0-0	1-2
Totals	6-9	2-4	4-5



#### **SAN DIEGO PADRES**

#### **ALL-TIME RESULTS**

YEAR	OVERALL	HOME	ROAD
2002	1-2	1-2	0-0
2004	3-0	0-0	3-0
2007	1-2	1-2	0-0
2010	1-2	1-2	0-0
2013	3-0	3-0	0-0
2016	3-0	3-0	0-0
2019	2-1	0-0	2-1
Totals	14-7	9-6	5-1



# **SAN FRANCISCO**

N.L. WEST

#### **ALL-TIME RESULTS**

YEAR	OVERALL	HOME	ROAD
2002	1-2	0-0	1-2
2004	2-1	2-1	0-0
2013	2-1	2-1	0-0
2016	0-3	0-3	0-0
2019	2-1	0-0	2-1
Totals	7-8	4-5	3-3



#### ST. LOUIS **CARDINALS**

#### **ALL-TIME RESULTS**

YEAR	OVERALL	HOME	ROAD
2005	0-3	0-3	0-0
2008	1-2	0-0	1-2
2011	2-1	2-1	0-0
2014	3-1	1-1	2-0
2017	2-1	0-0	2-1
Totals	8-8	3-5	5-3




#### WASHINGTON **NATIONALS**

#### **ALL-TIME RESULTS**

YEAR	OVERALL	HOME	ROAD
1998 *	1-2	1-2	0-0
1999 *	1-2	0-0	1-2
2000 *	2-1	2-1	0-0
2001 *	1-2	0-0	1-2
2006	1-2	0-0	1-2
2009	3-0	3-0	0-0
2012	1-2	0-0	1-2
2015	3-1	1-1	2-0
2018	2-2	2-0	0-2
2020	1-3	1-1	0-2
Totals	16-17	10-5	6-12

\* AS MONTREAL EXPOS





# MINOR LEAGUE **OPERATIONS**



The Rays enter the 2021 season with five prospects among Baseball America's Top 100 rankings. This is headlined by infielder Wander Franco, who became the fourth player to rank as the publication's top prospect in consecutive years, joining Bryce Harper (2011-12), Joe Mauer (2004-05) and Andruw Jones (1996-97). Others included are ALCS MVP Randy Arozarena (No. 17), newly acquired righthander Luis Patiño (No. 23), infielder Vidal Bruján (No. 56) and lefthander Shane McClanahan (No. 100).

MICHAEL REAVES / GETTY IMAGES; DENIS POROY / GETTY IMAGES; WILL VRAGOVIC / TAMPA BAY RAYS

## PLAYER DEVELOPMENT STAFF

#### TAMPA BAY RAYS

Tropicana Field One Tropicana Drive St. Petersburg, FL 33705

PHONE (727) 825-3267 FAX (727) 825-3493 WEB raysbaseball.com DIR., MINOR LEAGUE OPERATIONS

Jeff McLerran

DIR., INTERNATIONAL OPERATIONS **Patrick Walters** 

ASST. DIR., MINOR LEAGUE OPERATIONS **George Pappas** 

ASST. DIR., MINOR LEAGUE OPERATIONS & BASEBALL DEVELOPMENT
Simon Rosenbaum

SR. ADVISOR, PLAYER DEVELOPMENT & BASEBALL OPERATIONS Mitch Lukevics SR. ADMINISTRATOR, INTERNATIONAL & MINOR LEAGUE OPERATIONS GIOVANNA RODRIGUEZ ASST., MINOR LEAGUE OPERATIONS Wilson Made, Isha Rahman EDUCATION COORD. Lenore Sutton

Jairo De La Rosa

#### MINOR LEAGUE COORDINATORS



JOHNS FIELD



ALEJANDRO FREIRE FIELD



DAN DEMENT



GREG BROWN HITTING



STEVE LIVESEY



DEWEY ROBINSON DIR., PITCHING DEVELOPMENT



ROLANDO GARZA PITCHING



JORGE MONCADA PITCHING



FRANCISCO CATCHING



OCHOA INFIELD



CHRIS PRIETO OUTFIELD & BASERUNNING

NOT PICTURED: WINSTON DOOM (ASST. DIR., PITCHING DEVELOPMENT), COLE FIGUEROA (ASST. DIR., HITTING DEVELOPMENT)

### TRAINING & EQUIPMENT STAFF



AARON SCOTT MEDICAL COORDINATOR



JOEL SMITH REHAB COORDINATOR



CHRIS TOMASHOFF LATIN AMERICA MEDICAL COORDINATOR



TRAINOR

STRENGTH &
CONDITIONING
COORDINATOR



TIM MCKECHNEY EQUIPMENT MANAGER



SHANE ROSSETTI ASSISTANT MINOR LEAGUE EQUIPMENT MANAGER



#### TRIPLE-A EAST / SOUTHEAST DIVISION

## **DURHAM BULLS**

2019 RECORD: 75-64 (T-2nd)





#### **BRADY WILLIAMS** / MANAGER

TENURE This is his 22nd season in professional baseball, 12th as a manager. He joined the Rays on March 5, 2006.

Brady, 41, begins his second season managing Durham after five years at the helm for Montgomery...in 2019, his Bulls clinched the International League Wild Card on the final day of the regular season...following the season, was selected by *Baseball America* as the Best Managerial Prospect in the IL...joined the Bulls on the heels of

four consecutive Southern League postseason appearances...previously served one year as the manager of Charlotte (2013) and three years as the manager of Bowling Green (2010-12)...took his first managerial assignment at Hudson Valley in 2009...coached at Class-A Vero Beach in 2008 after serving the previous two years as a coach at Class-A Columbus (2007) and Southwest Michigan (2006)...selected by the Red Sox in the 45th round of the 1999 Amateur Draft, the former first baseman played five seasons of minor league ball with the Red Sox (1999-2001), Twins (2002) and Rays (2003) before joining the coaching ranks...appeared in 5 games in 2003 for Class-A Bakersfield, his final playing experience...Williams attended Pasco Hernando Community College and was a member of the 1991 Dunedin Little League team that advanced to the World Series...is the son of former Rays special instructor and big league manager Jimy Williams.

#### MANAGERIAL CAREER

YEAR	CLUB	RECORD
2009	Hudson Valley (SS-A)	38-37
2010	Bowling Green (A)	61-78
2011	Bowling Green (A)	77-63
2012	Bowling Green (A)	80-60
2013	Charlotte (A)	67-65
2014	Montgomery (AA)	66-74

YEAR	CLUB	RECORD
2015	Montgomery (AA)	77-61
2016	Montgomery (AA)	76-64
2017	Montgomery (AA)	76-64
2018	Montgomery (AA)	79-61
2019	Durham (AAA)	75-64
Totals		772-691

#### DID YOU KNOW?

VEAD DIAVED/LEAGUE

#### **ORGANIZATION LEAGUE MVPs**

ILAK	PLATER (LEAGUE)					
1997	Jared Sandberg (Appalachian)					
1999 Andrew Beinbrink (New York-Penn						
	Steve Cox (International)					
2000	Josh Hamilton (South Atlantic)					
2001	Toby Hall (International)					
	Jonny Gomes (Appalachian)					
2002	Rocco Baldelli (California)					
	Wes Bankston (Appalachian)					
2005	Delmon Young (Southern)					

YEAR	PLAYER (LEAGUE)
2006	Reid Brignac (California)
	Kevin Witt (International)
2007	Evan Longoria (Southern)
2009	Desmond Jennings (Southern)
2010	Dan Johnson (International)
2011	Russ Canzler (International)
2017	Brandon Lowe (Florida State)
2018	Wander Franco (Appalachian)





#### **DURHAM BULLS STAFF**



RICK KNAPP **PITCHING** COACH



KYLE WILSON HITTING COACH



**ALBERTO** BASTARDO BULLPEN COACH (1st HALF)



JOSÉ **GONZALEZ** BULLPEN COACH (2nd HALF)



REINALDO RUIZ COACH



SCOTT THURSTON ATHLETIC TRAINER



KRIS RUSSELL ATHLETIC TRAINER



BRYAN KING CONDITIONING COACH

### **ORGANIZATION 20-GAME HITTING STREAKS**

No Rays major leaguer has ever compiled a hitting streak longer than the 19 games by Jason Bartlett, who in 2009 broke the former team record (Quinton McCracken's 18 in 1998). However, 15 minor leaguers have achieved streaks of at least 20 games within a season:

- 28 Aubrey Huff, Orlando 8/10/99 - 9/7/99
- 27 Darnell McDonald, Durham 6/23/06 - 7/24/06
- 25 Wander Franco, Princeton 6/23/18 - 7/25/18
- 24 Francisco Leandro, Visalia 7/12/05 - 8/5/05
- 22 Jake Cronenworth, Charlotte 4/6/17 - 5/1/17
- 22 Matt Diaz, Durham 6/20/04 - 7/11/04
- 22 Joev Gomes, Bakersfield 5/7/03 - 5/29/03
- 22 Marcus McCain, Butte 7/23/96 - 8/14/96

- 21 Hak-Ju Lee, Montgomery 6/17/12 - 7/11/12
- 20 Mike Brosseau, Durham 5/10/19 - 6/1/19
- 20 Juan García, DSL Rays 1 6/27/18 - 8/6/18
- 20 Joey Gomes, Visalia 7/4/05 - 7/24/05
- 20 Colt Simmons, Charleston 4/13/04 - 5/8/04
- 20 Jason Pridie, Princeton 7/3/02 - 7/24/02
- 20 Carl Crawford, Charleston 4/18/00 - 5/9/00



#### **DOUBLE-A SOUTH / SOUTH DIVISION**

## MONTGOMERY BISCUITS

2019 RECORD: 88-50 (1st)





#### MORGAN ENSBERG / MANAGER

TENURE This is his 28th season in professional baseball, fourth as a manager. He joined the Rays on January 1, 2019.

Morgan, 45, begins his second season managing Montgomery...led the Biscuits to a franchise-record 88 wins in 2019, earning Southern League Manager of the Year honors... the 88 wins were the 2nd-most among all minor league teams behind Class-A Delmarva (90) of the Orioles organization...joined the Rays after managing for two seasons in the

Astros system, with Class-A Buies Creek in the Carolina League in 2018 and Short-A Tri-City in the New York-Penn League in 2017...spent the 2016 season as the Astros minor league mindset coach, the 2014-15 seasons as the Astros minor league special assignment coach and the 2013 season as the infield coach at Class-A Lancaster...joined the coaching ranks in 2011 and spent two seasons as a hitters and infielders coach for the University of California San Diego...played parts of eight seasons in the majors with the Astros (2000, 2002-07), Padres (2007) and Yankees (2008)...named the Astros MVP in 2005, when they won the NL pennant...came to Rays camp as a non-roster invite in 2009, but was released at the end of spring training.

#### **CAREER BATTING**

	AVG	G	AB	R	Н	2B	3B	HR	RBI	BB	SO	SB
Major League Totals	.263	731	2204	340	579	102	10	110	347	332	436	22

#### MANAGERIAL CAREER

YEAR	CLUB	RECORD
2017	Tri-City (SS-A)	34-39
2018	Buies Creek (A)	80-57
2019	Montgomery (AA)	88-50
Totals		202-146

#### **MONTGOMERY BISCUITS STAFF**



REITH PITCHING COACH



JAMIE NELSON HITTING COACH



REDUS



JAMES RAMSDELL ATHLETIC TRAINER



CARLOS GONZALEZ CONDITIONING COACH



#### **HIGH-A EAST / SOUTH DIVISION**

# BOWLING GREEN HOT RODS





2019 RECORD: 81-58 (2nd)

#### JEFF SMITH / MANAGER

TENURE This is his 27th season in professional baseball, 13th as a manager. He joined the Rays on December 8, 2018.

Jeff, 46, takes over managing Bowling Green in their first season under the High-A classification...spent one season with Charlotte, leading the Stone Crabs to the Florida State League's best record in 2019...following the season, was selected by Baseball America as the Best Managerial Prospect in the FSL...joined the Rays after two seasons in the

majors as first base coach for the Twins, where he also assisted with catching and baserunning...managed in the Twins organization for Class-A Fort Myers (2008-09, 2015-16). Double-A New Britain (2010-14) and Class-A Beloit (2006-07) and coached for the GCL Twins in 2005...named FSL Manager of the Year in 2009, leading the Miracle to an 80-58 record...was selected by the Twins in the 1995 Amateur Draft and played in the organization through the 2002 season...also played minor league ball in the Red Sox (2003) and Rangers (2004) organizations...totaled 658 games in the minors before suffering a career-ending left knee injury.

#### MANAGERIAL CAREER

YEAR	CLUB	RECORD
2006	Beloit (A)	39-31
2007	Beloit (A)	35-35
2008	Fort Myers (A)	77-59
2009	Fort Myers (A)	80-58
2010	New Britain (AA)	44-98
2011	New Britain (AA)	72-70
2012	New Britain (AA)	75-67

YEAR	CLUB	RECORD
2013	New Britain (AA)	66-76
2014	New Britain (AA)	73-69
2015	Fort Myers (A)	76-63
2016	Fort Myers (A)	70-68
2019	Charlotte (A)	82-53
Totals		789-747

#### **BOWLING GREEN HOT RODS STAFF**



JIM

**PADUCH** 

PITCHING

COACH











SKEETER **NORTH BARNES** HITTING COACH COACH

BRIAN NEWMAN ΔTHI FTIC TRAINER

**JORDAN** BROWN CONDITIONING COACH

#### LOW-A EAST / SOUTH DIVISION

## CHARLESTON RIVERDOGS

2019 RECORD: 73-66 (2nd) - NYY AFFILIATE





#### BLAKE BUTERA / MANAGER

TENURE This is his seventh season in professional baseball, third as a manager. He joined the Rays as a coach on April 1, 2017.

Blake, 28, begins his first season as manager of Charleston after two seasons at the helm for Hudson Valley...led the Renegades to a postseason berth in both seasons, including a league-most 45 wins in 2018 and a share of the league's best record in 2019...coached with the Leones del Escogido in the Dominican Winter League following the cancella-

tion of the 2020 minor league season...assisted with extended spring training in 2018, rotating managerial duties ahead of the New York-Penn League season...began his coaching career with Princeton in 2017... selected by the Rays in the 35th round of the 2015 Amateur Draft out of Boston College...appeared in 80 minor league games over two seasons before he was released on March 29, 2017...at Boston College, was voted team captain his senior year and finished his career as the Eagles' all-time leader in walks (112) and at-bats (774)...his father, Barry, reached Triple-A with the Red Sox and his brother, Barry, spent two seasons in the Astros minor league system after being selected out of Boston College in the 2009 Amateur Draft.

#### MANAGERIAL CAREER

YEAR	CLUB	RECORD
2018	Hudson Valley (SS-A)	45-30
2019	Hudson Valley (SS-A)	43-32
Totals		88-62

#### CHARLESTON RIVERDOGS STAFF



STEVE WATSON PITCHING COACH



WUARNNER RINCONES HITTING COACH



SEAN SMEDLEY COACH



TSUTOMU KAMIYA ATHLETIC TRAINER



JAMES McCALLIE CONDITIONING COACH



#### **GULF COAST LEAGUE / ROOKIE**

# GCL **RAYS**

2019 RECORD: 25-28 (4th)





#### RAFAEL VALENZUELA / MANAGER

TENURE This is his 10th season in professional baseball, second as a manager.

Rafael, 33, enters his second season managing the GCL Rays...has served as a coach for three different affiliates, most recently with Princeton in 2018...for the second half of the 2017 season, he replaced Craig Albernaz, who was named manager of Hudson Valley, on the Durham coaching staff...he spent the first half of the 2017 season traveling with the major league Rays and throwing batting practice...began his coaching

career with the GCL Rays in 2016 following a four-year playing career in the Astros organization (2010-13).

#### MANAGERIAL CAREER

YEAR	CLUB	RECORD
2019	GCL Rays (R)	25-28

# **GULF COAST LEAGUE RAYS STAFF**



**ALBERTO** 











**BASTARDO** PITCHING COACH

JOSÉ GONZALEZ PITCHING

COACH

R.C. LICHTENSTEIN PITCHING COACH

MARTY DEMERRITT PITCHING COACH

CASTILLO HITTING COACH

**FRANK MALDONADO** HITTING COACH

GERMÁN MELÉNDEZ COACH













MIL MORRISON COACH



COACH

FRANK **JAGODA** COACH



TRAINER

RUBEN SANTIAGO ATHLETIC TRAINER

PAUL **JONES** CONDITIONING


COACH

NOT PICTURED: RONNIE RICHARDSON (COACH), HALEE WILLIAMS (ASST. REHAB)

#### **DOMINICAN SUMMER LEAGUE / ROOKIE**

# DSL RAYS

2019 RECORD: Team 1: 27-44 (8th) / Team 2: 46-24 (2nd)



## DOMINICAN SUMMER LEAGUE RAYS COORDINATORS

HITTING COORDINATOR Rafael Guerrero

STRENGTH & CONDITIONING COORD. César Gutierrez

ATHLETIC TRAINER Oscar Orengo

VIDEO ASSISTANT Luis Medina



# ESTEBAN GONZÁLEZ / MANAGER, TEAM 1

TENURE This is his 18th season in professional baseball, seventh as a manager.

González, 37, returns for his fourth season as manager for the DSL Rays 1 after serving as a coach with the DSL Rays 2 from 2015-16...previously spent nine seasons with the VSL Rays...managed the VSL Rays from 2010-12 and coached from 2013-14 and 2007-09...a September 2002 signee of then-Astros scout Andrés Reiner, Esteban spent three years as an infielder in the Astros system (2003-05)...he played his first two seasons for

the VSL Astros before advancing to Rookie-level Greeneville in 2005.

#### MANAGERIAL CAREER

YEAR	CLUB	RECORD
2010	VSL Rays (R)	37-33
2011	VSL Rays (R)	38-33
2012	VSL Rays (R)	19-52
2017	DSL Rays 1 (R)	23-48

YEAR	CLUB	RECORD
2018	DSL Rays 1 (R)	51-20
2019	DSL Rays 1 (R)	27-44
Totals		195-230

# DOMINICAN SUMMER LEAGUE RAYS STAFF / TEAM 1











LEVI ROMERO PITCHING COACH

JOSÉ SÁNCHEZ ASSISTANT PITCHING COACH

ALEJANDRO SEGOVIA HITTING COACH

JIMINSON NΔTFRΔ COACH

**PABLO PACHECO** ATHI FTIC TRAINER

NOT PICTURED: HECTOR GIMENEZ (CATCHING COACH), JULIO PULIDO (STRENGTH & CONDITIONING COACH)



#### JULIO ZORRILLA / MANAGER, TEAM 2

TENURE This is his 21st season in professional baseball, 13th as a manager.

Julio, 49, will serve as a manager for the DSL Rays for the 12th straight season...the 2009 season was his first as a manager...served as the infield coach for the DSL Rays in 2007-08...former second baseman played six years in the Mets organization (1993-98)...signed on July 12, 1992 by Mets scout Eddy Toledo, the Rays former director of operations in the Dominican Republic...played 1993-94 for the DSL Mets...was named a South Atlantic

League All-Star in 1995 for Capital City...the San Pedro de Macorís, D.R., native attended Jose Joaquin High School...Julio and his wife, Yesenia Castro, have three daughters: Samasly, Yuliana and Asly.

#### MANAGERIAL CAREER

YEAR	CLUB	RECORD
2009	DSL Rays (R)	30-37
2010	DSL Rays (R)	42-30
2011	DSL Rays (R)	35-35
2012	DSL Rays (R)	28-42
2013	DSL Rays (R)	36-35
2014	DSL Rays (R)	30-40

YEAR	CLUB	RECORD
2015	DSL Rays (R)	38-34
2016	DSL Rays 1 (R)	34-35
2017	DSL Rays 2 (R)	41-30
2018	DSL Rays 2 (R)	44-27
2019	DSL Rays 2 (R)	46-24
Totals		404-369

# **DOMINICAN SUMMER LEAGUE RAYS STAFF / TEAM 2**











LUIS URENA PITCHING COACH

YOMELBIN ALMONTE ASSISTANT PITCHING COACH

OMAR LUNA HITTING COACH

**ELVIN DEL ROSARIO** COACH

WILMER **DOMINGUEZ** CATCHING COACH







**EVER** PEREZ ATHLETIC TRAINER

CÉSAR **NAVARRO** ASSISTANT ATHLETIC TRAINER

LUIS MARTE STRENGTH & CONDITIONING COACH

# **2021 MINOR LEAGUE SCHEDULES**

#### **DURHAM BULLS** / TRIPLE-A EAST / SOUTHEAST DIVISION

MAY	
4-9	@Memphis
11-16	Jacksonville
18-23	Charlotte
25-30	@Jacksonville
JUNE	
1-6	Norfolk
8-13	Charlotte

15-20	@Norfolk
22-27	@Jacksonville
29-30	Gwinnett
JULY	
1-4	Gwinnett
	Gwinnett @Norfolk
6-11	

20-25	Charlotte
27-31	@Norfolk
AUGUS	T
1	@Norfolk
3-8	Memphis
10-15	@Gwinnett
17-22	Jacksonville
24-29	@Charlotte

31	@Jacksonville
SEPTE	MBER
1-5	@Jacksonville
7-12	Norfolk
14-19	@Charlotte

# MONTGOMERY BISCUITS / DOUBLE-A SOUTH / SOUTH DIVISION

MAY	
4-9	@Tennessee
11-16	Chattanooga
18-23	@Birmingham
25-30	@Mississippi
JUNE	
1-6	Biloxi

8-13	Birmingham
15-20	@Pensacola
22-27	@Biloxi
29-30	Mississippi
JULY	
1-4	Mississippi
6-11	@Rocket City

13-18	Biloxi
20-25	Pensacola
27-31	@Biloxi
AUGUS	T
	0.001
1	@Biloxi
1 3-8	@Biloxi Tennessee
_	

17-22	Mississippi
24-29	@Birmingham
31	Pensacola
SEPTE	MBER
1-5	@Pensacola
7-12	@Mississippi
14-19	Birmingham

#### **BOWLING GREEN HOT RODS** / HIGH-A EAST / SOUTH DIVISION

MAY	
4-9	@Greenville
11-16	Asheville
18-23	@Rome
25-30	@Asheville
JUNE	
1-6	Rome

8-13	Aberdeen
15-20	@Rome
22-27	@Hickory
29-30	Greensboro
JULY	
1-4	Greensboro
6-11	@Rome

Winston-Salem
Rome
@Aberdeen
ST
@Aberdeen
@Aberdeen @Wilmington

17-22	@Greensboro
24-29	Rome
31	Hickory
SEPTE	MBER
1-5	Hickory
7-12	@Winston-Salem
14-19	Wilmington

# CHARLESTON RIVERDOGS / LOW-A EAST / SOUTH DIVISION

MAY	
4-9	Myrtle Beach
11-16	@Columbia
18-23	Down East
25-30	Fayetteville
JUNE	
1-6	@Augusta

Columbia
@Myrtle Beach
Augusta
@Kannapolis
@Kannapolis
@Columbia

13-18	Augusta
20-25	@Myrtle Beach
27-31	Columbia
AUGU	ST
1	Columbia
1 3-8	Columbia Augusta

17-22	Columbia
24-29	@Augusta
31	@Columbia
SEPTE	MBER
1-5	@Columbia
7-12	Myrtle Beach
14-19	@Down East



123

112

107

106

103

# **MINOR LEAGUE** SINGLE-SEASON LEADERS

**Innings Pitched** 

#### **BATTING LEADERS**

Hits	
Steve Cox, 1999	182
Delmon Young, 2005	176
Joey Gomes, 2005	172
Matt Diaz, 2001	172
Matt Diaz, 2003	170
Carl Crawford, 2000	170
Andrew Toles, 2013	169
Fernando Perez, 2006	168
Reid Brignac, 2006	167
Matt Diaz, 2004	167
Home Runs	
Kevin Witt, 2006	36
	36 34
Kevin Witt, 2006	
Kevin Witt, 2006 Scott McClain, 1998	34
Kevin Witt, 2006 Scott McClain, 1998 Dan Johnson, 2010	34 30
Kevin Witt, 2006 Scott McClain, 1998 Dan Johnson, 2010 Ryan Royster, 2007	34 30 30
Kevin Witt, 2006 Scott McClain, 1998 Dan Johnson, 2010 Ryan Royster, 2007 Jonny Gomes, 2002	34 30 30 30
Kevin Witt, 2006 Scott McClain, 1998 Dan Johnson, 2010 Ryan Royster, 2007 Jonny Gomes, 2002 Earl Snyder, 2005	34 30 30 30 29
Kevin Witt, 2006 Scott McClain, 1998 Dan Johnson, 2010 Ryan Royster, 2007 Jonny Gomes, 2002 Earl Snyder, 2005 Ozzie Timmons, 2000	34 30 30 30 29 29
Kevin Witt, 2006 Scott McClain, 1998 Dan Johnson, 2010 Ryan Royster, 2007 Jonny Gomes, 2002 Earl Snyder, 2005 Ozzie Timmons, 2000 Luke Wilcox, 1999	34 30 30 30 29 29

RBI	
Steve Cox, 1999	127
Delmon Young, 2004	115
Scott McClain, 1998	109
Stephen Vogt, 2011	105
Scott McClain, 1999	104
Ozzie Timmons, 1999	104
Chris Nowak, 2006	103
Nate Lowe, 2018	102
Wes Bankston, 2004	101
3 tied	99
Batting Avg. (min. 316 PA)	
Jason Pridie, 2002	.368
Matt Diaz, 2003	.354
Stephen Vogt, 2010	.345

Ozzie Timmons, 1999	104	Jonny Gomes, 2002	
Chris Nowak, 2006	103	Reid Brignac, 2006	
Nate Lowe, 2018	102	Ozzie Timmons, 2000	
Wes Bankston, 2004	101	Carl Crawford, 2000	
3 tied	99	2 tied	
Batting Avg. (min. 316 PA)	)	Stolen Bases	
Jason Pridie, 2002	.368	Álex Sánchez, 1997	_
Matt Diaz, 2003	.354	Joey Gathright, 2003	
Stephen Vogt, 2010	.345	Andrew Toles, 2013	
Steve Cox, 1999	.341	Ty Morrison, 2010	
Toby Hall, 2001	.335	Fernando Perez, 2005	
Joey Gathright, 2003	.334	Vidal Bruján, 2018	
Toby Hall, 2000	.333	Carl Crawford, 2000	
Matt Diaz, 2004	.332	Álex Sánchez, 2000	
Rocco Baldelli, 2002	.331	Desmond Jennings, 2009	
Nate Lowe, 2018	.330	4 tied	

Fernando Perez, 2006 Vidal Bruján, 2018

Steve Cox, 1999

Scott McClain, 1999 Jason Pridie, 2004

# **PITCHING LEADERS**

Wins	
Jake Faria, 2015	17
Heath Rollins, 2007	17
J.D. Martin, 2013	16
Blake Snell, 2015	15
Chris Mason, 2007	15
Andy Sonnanstine, 2006	15
6 tied	14

Strikeouts	
Matt Moore, 2011	210
Matt Moore, 2010	208
Joe Ryan, 2019	183
Andy Sonnanstine, 2005	178
Matt Moore, 2009	176
Jake McGee, 2007	175
Neal Frendling, 2000	174
Brent Honeywell Jr., 2017	172
Jake McGee, 2006	171
Wade Davis, 2007	169

Andy Sonnanstine, 2006 185.2 Jim Magrane, 2001 182.0 Dan Wheeler, 1998 181.0 Andy Sonnanstine, 2005 180.2 Dylan Floro, 2014 178.2 Mark Malaska, 2001 174.2 Jim Magrane, 2000 173.0 2 tied 172.1 ERA (min. 130 IP) Blake Snell, 2015 1.41 Dylan Floro, 2013 1.77 Michael Plassmeyer, 2019 1.91 Matt Moore, 2011 1.92 Jake Faria, 2015 1.92 Jake Faria, 2015 1.92 Wade Davis, 2007 2.53 Heath Rollins, 2007 2.54 Chris Mason, 2007 2.55		
Jim Magrane, 2001       182.0         Dan Wheeler, 1998       181.0         Andy Sonnanstine, 2005       180.2         Dylan Floro, 2014       178.2         Mark Malaska, 2001       174.2         Jason Standridge, 2002       173.0         2 tied       172.1         ERA (min. 130 IP)       181         Blake Snell, 2015       1.41         Dylan Floro, 2013       1.77         Michael Plassmeyer, 2019       1.92         Jake Faria, 2015       1.92         Jake Faria, 2015       1.92         Darin Downs, 2009       2.23         Wade Davis, 2007       2.54         Chris Mason, 2007       2.54         Chris Mason, 2007       2.57	Pablo Ortega, 1997	188.2
Dan Wheeler, 1998         181.0           Andy Sonnanstine, 2005         180.2           Dylan Floro, 2014         178.2           Mark Malaska, 2001         174.2           Jason Standridge, 2002         173.0           Jim Magrane, 2000         173.0           2 tied         172.1           ERA (min. 130 IP)         Blake Snell, 2015         1.41           Dylan Floro, 2013         1.77           Michael Plassmeyer, 2019         1.91           Matt Moore, 2011         1.92           Jake Faria, 2015         1.92           Darin Downs, 2009         2.23           Wade Davis, 2007         2.50           Chris Mason, 2007         2.54           Chris Mason, 2007         2.57	Andy Sonnanstine, 2006	185.2
Andy Sonnanstine, 2005 180.2  Dylan Floro, 2014 178.2  Mark Malaska, 2001 174.2  Jason Standridge, 2002 173.0  Jim Magrane, 2000 173.0  2 tied 172.1  ERA (min. 130 IP)  Blake Snell, 2015 1.41  Dylan Floro, 2013 1.77  Michael Plassmeyer, 2019 1.91  Matt Moore, 2011 1.92  Darin Downs, 2009 2.23  Wade Davis, 2007 2.50  Chris Mason, 2007 2.55	Jim Magrane, 2001	182.0
Dylan Floro, 2014         178.2           Mark Malaska, 2001         174.2           Jason Standridge, 2002         173.0           Jim Magrane, 2000         173.0           2 tied         172.1           ERA (min. 130 IP)           Blake Snell, 2015         1.41           Dylan Floro, 2013         1.77           Michael Plassmeyer, 2019         1.91           Matt Moore, 2011         1.92           Jake Faria, 2015         1.92           Darin Downs, 2009         2.23           Wade Davis, 2007         2.50           Chris Mason, 2007         2.54           Chris Mason, 2007         2.57	Dan Wheeler, 1998	181.0
Mark Malaska, 2001     174.2       Jason Standridge, 2002     173.0       Jim Magrane, 2000     173.0       2 tied     172.1       ERA (min. 130 IP)       Blake Snell, 2015     1.41       Dylan Floro, 2013     1.77       Michael Plassmeyer, 2019     1.91       Matt Moore, 2011     1.92       Jake Faria, 2015     1.92       Darin Downs, 2009     2.23       Wade Davis, 2007     2.50       Heath Rollins, 2007     2.54       Chris Mason, 2007     2.57	Andy Sonnanstine, 2005	180.2
Mark Malaska, 2001     174.2       Jason Standridge, 2002     173.0       Jim Magrane, 2000     173.0       2 tied     172.1       ERA (min. 130 IP)       Blake Snell, 2015     1.41       Dylan Floro, 2013     1.77       Michael Plassmeyer, 2019     1.91       Matt Moore, 2011     1.92       Jake Faria, 2015     1.92       Darin Downs, 2009     2.23       Wade Davis, 2007     2.50       Heath Rollins, 2007     2.54       Chris Mason, 2007     2.57	Dylan Floro, 2014	178.2
Jim Magrane, 2000 173.0 2 tied 172.1  ERA (min. 130 IP)  Blake Snell, 2015 1.41  Dylan Floro, 2013 1.77  Michael Plassmeyer, 2019 1.91  Matt Moore, 2011 1.92  Darin Downs, 2009 2.23  Wade Davis, 2007 2.56  Chris Mason, 2007 2.57		174.2
2 tied 172.1  ERA (min. 130 IP)  Blake Snell, 2015 1.41  Dylan Floro, 2013 1.77  Michael Plassmeyer, 2019 1.91  Matt Moore, 2011 1.92  Jake Faria, 2015 1.92  Jake Faria, 2015 2.23  Wade Davis, 2007 2.55  Heath Rollins, 2007 2.54  Chris Mason, 2007 2.57	Jason Standridge, 2002	173.0
ERA (min. 130 IP) Blake Snell, 2015 1.41 Dylan Floro, 2013 1.77 Michael Plassmeyer, 2019 1.91 Matt Moore, 2011 1.92 Jake Faria, 2015 1.92 Darin Downs, 2009 2.23 Wade Davis, 2007 2.50 Heath Rollins, 2007 2.54 Chris Mason, 2007 2.57	Jim Magrane, 2000	173.0
Blake Snell, 2015       1.41         Dylan Floro, 2013       1.77         Michael Plassmeyer, 2019       1.91         Matt Moore, 2011       1.92         Jake Faria, 2015       1.92         Darin Downs, 2009       2.23         Wade Davis, 2007       2.54         Chris Mason, 2007       2.54         Chris Mason, 2007       2.57	2 tied	172.1
Dylan Floro, 2013       1.77         Michael Plassmeyer, 2019       1.91         Matt Moore, 2011       1.92         Jake Faria, 2015       1.92         Darin Downs, 2009       2.23         Wade Davis, 2007       2.50         Heath Rollins, 2007       2.54         Chris Mason, 2007       2.57	ERA (min. 130 IP)	
Michael Plassmeyer, 2019       1.91         Matt Moore, 2011       1.92         Jake Faria, 2015       1.92         Darin Downs, 2009       2.23         Wade Davis, 2007       2.50         Heath Rollins, 2007       2.54         Chris Mason, 2007       2.57	Blake Snell, 2015	1.41
Matt Moore, 2011     1.92       Jake Faria, 2015     1.92       Darin Downs, 2009     2.23       Wade Davis, 2007     2.50       Heath Rollins, 2007     2.54       Chris Mason, 2007     2.57	Dylan Floro, 2013	1.77
Jake Faria, 2015     1.92       Darin Downs, 2009     2.23       Wade Davis, 2007     2.50       Heath Rollins, 2007     2.54       Chris Mason, 2007     2.57	Michael Plassmeyer, 2019	1.91
Darin Downs, 2009         2.23           Wade Davis, 2007         2.50           Heath Rollins, 2007         2.54           Chris Mason, 2007         2.57	Matt Moore, 2011	1.92
Wade Davis, 2007         2.50           Heath Rollins, 2007         2.54           Chris Mason, 2007         2.57	Jake Faria, 2015	1.92
Heath Rollins, 2007       2.54         Chris Mason, 2007       2.57	Darin Downs, 2009	2.23
Chris Mason, 2007 2.57	Wade Davis, 2007	2.50
· · · · · · · · · · · · · · · · · · ·	Heath Rollins, 2007	2.54
Jason Standridge, 1999 2.57	Chris Mason, 2007	2.57
	Jason Standridge, 1999	2.57

Evan Rust, 2002	31
Brad Schreiber, 2015	30
Lee Gardner, 2003	30
John Daniels, 1997	29
Josh Parker, 2003	28
Eddy Reyes, 1999	27
Neal Frontz, 2008	26
Billy Taylor, 2000	26
Eddie Gaillard, 1999	26
2 tied	25

CURRENT RAYS IN ROLD



# BASEBALL AMERICA AWARDS

20. Kevin Padlo, INF

#### TOP 30 RAYS PROSPECTS / ENTERING 2021

1. Wander Franco, SS
2. Randy Arozarena, OF
3. Luis Patiño, RHP
4. Vidal Bruján, INF
5. Shane McClanahan, LHP
6. Shane Baz, RHP
7. Brendan McKay, LHP/1B
8. Xavier Edwards, INF
9. Cole Wilcox, RHP
10. Nick Bitsko, RHP

11. JJ Goss, RHP
12. Joe Ryan, RHP
13. Ronaldo Hernández, C *
14. Greg Jones, INF
15. Taylor Walls, INF
16. Josh Lowe, OF
17. Brent Honeywell Jr., RHP
<b>18.</b> Seth Johnson, RHP
19. Alika Williams, INF

<b>21.</b> Taj Bradley, RHP	
<b>22.</b> Moisés Gómez, OF	
23. Nick Schnell, OF	
<b>24.</b> Josh Fleming, LHP	
25. Ryan Thompson, RHP	
<b>26.</b> Blake Hunt, C	
27. Pedro Martínez, INF	
28. Heriberto Hernández, C/OF	
29. John Doxakis, LHP	

30. Ian Seymour, LHP

\* TRADED TO BOSTON

# **BEST TOOLS, ORGANIZATION** / ENTERING 2021

Best Hitter for Average	Wander Franco
Best Power Hitter	Moisés Gómez
Best Strike-Zone Judgment	Wander Franco
Fastest Baserunner	Vidal Bruján
Best Athlete	Greg Jones
Best Fastball	Shane Baz
Best Curveball	Shane McClanahan
Best Slider	Shane Baz

Best Changeup	Josh Fleming
Best Control	Brendan McKay
Best Defensive Catcher	Chris Betts
Best Defensive Infielder	Taylor Walls
Best Infield Arm	Taylor Walls
Best Defensive Outfielder	Josh Lowe
Best Outfield Arm	Josh Lowe

#### **ORGANIZATION CYCLES** Matt Quatraro July 6, 1997 with Charleston José Guillén April 22, 2000 with Durham Matt Diaz June 14, 2000 with St. Petersburg Luis De Paula July 21, 2000 with Hudson Valley Gabriel Martinez July 26, 2002 with Princeton Elliot Johnson Sep 15, 2006 with Montgomery B.J. Upton Oct 2, 2009 with Tampa Bay Grant Kay July 14, 2014 with Hudson Valley Evan Longoria Aug 1, 2017 with Tampa Bay Willy Adames April 23, 2018 with Durham Freddvil Chevez June 15, 2018 with DSL Rays 2 Wander Franco July 14, 2018 with Princeton **Brett Sullivan** June 5, 2019 with Montgomery Jim Haley Aug 23, 2019 with Montgomery ┨Т<sub>В</sub>Ъ



Minor League Awards

# MINOR LEAGUE AWARDS

1998	Andy Sonnanstine	2006	Blake Snell	2014
1999	Wade Davis	2007	Blake Snell	2015
2000	David Price	2008	Brent Honeywell Jr.	2016
2001	Jeremy Hellickson	2009	Yonny Chirinos	2017
2002	Jeremy Hellickson	2010	Brock Burke	2018
2003	Matt Moore	2011	Joe Ryan	2019
2004	Chris Archer	2012		
2005	Dylan Floro	2013		
1998	Reid Brignac	2006	Johnny Field	2014
1999	Ryan Royster	2007	Richie Shaffer	2015
2000	Fernando Perez	2008	Casey Gillaspie	2016
2001	Desmond Jennings	2009	Jesús Sánchez	2017
2002	Dan Johnson	2010	Nate Lowe	2018
2003	Stephen Vogt	2011	Wander Franco	2019
2004	Todd Glaesmann	2012		
2005	Andrew Toles	2013		
Champion				
2007	Joe Cruz	2012	Miles Mastrobuoni	2017
2008	Geoff Rowan	2013	Carl Chester	2018
2009	Jacob Faria	2014	Simon Rosenblum-Larson	2019
2010	Mark Sappington	2015		
2011	Zac Law	2016		
	1999 2000 2001 2002 2003 2004 2005  1998 1999 2000 2001 2002 2003 2004 2005  Champion 2007 2008 2009 2010	1999         Wade Davis           2000         David Price           2001         Jeremy Hellickson           2002         Jeremy Hellickson           2003         Matt Moore           2004         Chris Archer           2005         Dylan Floro           1998         Reid Brignac           1999         Ryan Royster           2000         Fernando Perez           2001         Desmond Jennings           2002         Dan Johnson           2003         Stephen Vogt           2004         Todd Glaesmann           2005         Andrew Toles           Champion           2007         Joe Cruz           2008         Geoff Rowan           2009         Jacob Faria           Mark Sappington	1999         Wade Davis         2007           2000         David Price         2008           2001         Jeremy Hellickson         2019           2002         Jeremy Hellickson         2010           2003         Matt Moore         2011           2004         Chris Archer         2012           2005         Dylan Floro         2013           1998         Reid Brignac         2006           1999         Ryan Royster         2007           2000         Fernando Perez         2008           2001         Desmond Jennings         2009           2002         Dan Johnson         2010           2003         Stephen Vogt         2011           2004         Todd Glaesmann         2012           2005         Andrew Toles         2013           Champion           2007         Joe Cruz         2012           2008         Geoff Rowan         2013           2009         Jacob Faria         2014           2010         Mark Sappington         2015	1999         Wade Davis         2007         Blake Snell           2000         David Price         2008         Brent Honeywell Jr.           2001         Jeremy Hellickson         2019         Yonny Chirinos           2002         Jeremy Hellickson         2010         Brock Burke           2003         Matt Moore         2011         Joe Ryan           2004         Chris Archer         2012           2005         Dylan Floro         2013           1998         Reid Brignac         2006           1999         Ryan Royster         2007           2000         Fernando Perez         2008           2001         Desmond Jennings         2009           2002         Dan Johnson         2010           2003         Stephen Vogt         2011           2004         Todd Glaesmann         2012           2005         Andrew Toles         2013           Champion         2013           Champion         2014           2007         Joe Cruz         2012           2008         Geoff Rowan         2013           Carl Chester         Simon Rosenblum-Larson

DID	V	OII	KN	OW'	?

# TAMPA BAY ORGANIZATION CHAMPIONS

YEAR	TEAM	LEAGUE	
1997	St. Petersburg Devil Rays	Florida State League (A)	
1999	Orlando Rays	Southern League (AA)	
	Hudson Valley Renegades	New York-Penn League (SS-A)	
2002	Durham Bulls	International League (AAA)	
2003	Durham Bulls	International League (AAA)	
2006	Montgomery Biscuits	Southern League (AA)	
2007	Columbus Catfish	South Atlantic League (A)	
	Montgomery Biscuits	Southern League (AA)	
2009	Durham Bulls	International League (AAA)	
	VSL Rays	Venezuelan Summer League (R)	
2011	VSL Rays	Venezuelan Summer League (R)	
2012	Hudson Valley Renegades	New York-Penn League (SS-A)	
2013	Durham Bulls	International League (AAA)	
2015	Charlotte Stone Crabs	Florida State League (A)	
2017	Durham Bulls	International League (AAA)	
	Hudson Valley Renegades	New York-Penn League (SS-A)	
2018	Durham Bulls	International League (AAA)	
	Bowling Green Hot Rods	Midwest League (A)	
	DSL Rays 1	Dominican Summer League (R)	





# MINOR LEAGUE HISTORY

TEAM	LEAGUE	YEAR(S)
Durham Bulls	Triple-A East/International League	1998-Current
DOUBLE-A		
TEAM	LEAGUE	YEAR(S)
Montgomery Biscuits	Double-A South/Southern League	2004-Current
Orlando Rays	Southern League	1999-2003
HIGH-A (ADVANCED)		
TEAM	LEAGUE	YEAR(S)
Bowling Green Hot Rods	High-A East	2021-Current
Charlotte Stone Crabs	Florida State League	2009-20
Vero Beach Devil Rays	Florida State League	2007-08
Visalia Oaks	California League	2005-06
Bakersfield Blaze	California League	2001-04
St. Petersburg Devil Rays	Florida State League	1997-2000
CLASS-A (FULL SEASON)		
TEAM	LEAGUE	YEAR(S)
Charleston (S.C.) RiverDogs	Low-A East	2021-Current
Bowling Green Hot Rods	Midwest/South Atlantic	2009-20
Columbus Catfish	South Atlantic League	2007-08
Southwest Michigan Devil Rays	Midwest League	2005-06
Charleston (S.C.) RiverDogs	Midwest/South Atlantic	1997-2004
CLASS-A (SHORT SEASON)		
TEAM	LEAGUE	YEAR(S)
Hudson Valley Renegades	New York-Penn League	1996-2020
Butte Copper Kings	Pioneer League	1996
ROOKIE-LEVEL		
TEAM	LEAGUE	YEAR(S)
GCL Rays (Port Charlotte)	Gulf Coast League	2009-Current
DSL Rays	Dominican Summer League	2008-Current
	Appalachian League	1997-2020
Princeton Rays	Appaideman League	
Princeton Rays VSL Rays	Venezuelan Summer League	2008-15

#### **DID YOU KNOW?**

#### **ERIK WALKER COMMUNITY CHAMPION AWARD**

The Erik Walker Community Champion Award annually recognizes one Rays minor league player who exemplifies teamwork, sportsmanship and community involvement, attributes exhibited by Rays minor league pitcher Erik Walker, who died tragically in an October 2006 canoeing accident. Walker was drafted by the Rays in June 2006 and had just completed his first professional season with the Hudson Valley Renegades when his life was cut short on Oct 26, just 11 days after his 23rd birthday. Each of the Rays domestic minor league affiliates nominates a candidate for the award.

-l Tr≀ l-



DV

# MINOR LEAGUE PLAYERS

# ABENA, DEIVI / LEFT-HANDED PITCHER

BATS Left BORN 12/17/99 in Santo Domingo, DR

THROWS Left RESIDES Santo Domingo, DR

HEIGHT 6'4" SIGNING SCOUT Felix Fermin/Daniel Santana

WEIGHT 160 ACQUIRED Signed as free agent on November 6, 2019

#### ACOSTA, LUIS / RIGHT-HANDED PITCHER

BATS Right BORN 2/8/02 in La Vega, DR

THROWS **Right** RESIDES **La Vega, DR** 

HEIGHT 5'11" SIGNING SCOUT Felix Fermin/Daniel Santana

WEIGHT 185 ACQUIRED Signed as a free agent on November 6, 2019

# ALBERTO, ALEXANDER / RIGHT-HANDED PITCHER

BATS Right BORN 11/2/01 in Santo Domingo, DR

THROWS Right
HEIGHT 6'8"

RESIDES VIlla Altagracia, DR
SIGNING SCOUT Daniel Santana

WEIGHT 190 ACQUIRED Signed as free agent on November 25, 2019

# ALEXANDER, HILL / OUTFIELDER

BATS Right
THROWS Right
HEIGHT 6'1"

BORN 6/13/96 in Dallas, TX
RESIDES Arlington, TX
SIGNING SCOUT Pat Murphy

WEIGHT 220 ACQUIRED Selected in the 28th round of the 2019 Amateur Draft

HR RBI YEAR CLUB AVG AB 2B 3B SH BB-I SO SB CS GDP OBP SLG .385 2019 Hudson Valley .264 231 43 41 .354

# ALFONZO, EMILIO / RIGHT-HANDED PITCHER

DODN 9/2/00 in Continues VEN

THRO HEIGH	WS Right HT 6'6" HT 170	RES SIG	NINC		ano, ⊺Edv	VEN vard	Roja	s/Ma		oche/R			nco						
YEAR	CLUB	W	L	ERA	G	GS	CG	SHO	SV	IP	Н	R	ER	HR	НВ	BB-I	SO	WP	
2017	DSL Rays 2	5	0	1.78	14	1	0	0	0	30.1	10	8	6	0	4	24-0	24	4	
	DCI Dave 1	0	٥	0.00	1	0	٥	0	۸	11	0	0	٥	Λ	0	0.0	0	Λ	

ILAN	CLUB	44	-	LIVA	u	43	Cu	3110	34	II		n	LI	ш	пр	DD-I	30	AAL	DI
2017	DSL Rays 2	5	0	1.78	14	1	0	0	0	30.1	10	8	6	0	4	24-0	24	4	0
	DSL Rays 1	0	0	0.00	1	0	0	0	0	1.1	0	0	0	0	0	0-0	0	0	0
2018	DSL Rays 2	1	3	2.82	13	11	0	0	0	51.0	42	25	16	0	3	26-0	45	6	0
2019	GCL Rays	3	2	4.11	11	5	0	0	0	35.0	25	16	16	1	6	31-0	32	3	0
Minor	League Totals	9	5	2.91	39	17	0	0	0	117.2	77	49	38	1	13	81-0	101	13	0

# ALLEN, LOGAN / OUTFIELDER

BATS Right BORN 8/13/98 in Bryant, AR

THROWS **Right**HEIGHT **5'10"**RESIDES **Benton, AR**SIGNING SCOUT **Jonathan Hall** 

WEIGHT 190 ACQUIRED Selected in the 14th round of the 2019 Amateur Draft

YEAR CLUB AVG BB-I G AB н 2B 3B HR RBI SH SF HB SO SB CS GDP SLG .300 2019 Princeton 300 3 10 2-0

# ÁLVAREZ, ROBERTO / CATCHER

BATS Right BORN 7/28/99 in Puerto La Cruz, VEN

THROWS Right RESIDES Maracay, VEN

HEIGHT 5'11" SIGNING SCOUT Marlon Roche/Ronnie Blanco

WEIGHT 150 ACQUIRED Signed as a free agent on August 10, 2015

YEAR	CLUB	AVG	G	AB	R	Н	2B	3B	HR	RBI	SH	SF	НВ	BB-I	SO	SB	CS	GDP	OBP	SLG
2016	DSL Rays 2	.291	43	158	11	46	6	1	0	20	0	2	6	13-0	25	2	2	5	.363	.342
2017	GCL Rays	.221	39	136	15	30	5	1	0	13	2	1	4	7-0	22	2	0	1	.277	.272
2018	Princeton	.320	44	169	19	54	12	1	2	13	0	0	0	8-0	16	2	1	10	.350	.438
2019	Bowling Green	.249	102	377	30	94	13	3	3	42	1	4	7	17-0	70	2	0	11	.291	.324
Minor	League Totals	.267	228	840	75	224	36	- 6	5	88	3	7	17	45-0	133	8	3	27	.315	.342

# ANDÚJAR, GUSTAVO / RIGHT-HANDED PITCHER

BATS Right

BORN 4/6/00 in Puerta Plata, DR

THROWS Right

RESIDES Puerto Plata, DR

THROWS Right
HEIGHT 5'11"

RESIDES Puerto Plata, DR
SIGNING SCOUT Matias Laureano/Daniel Santana

WEIGHT 165 ACQUIRED Signed as a free agent on October 31, 2017

YEAR CLUB **ERA** GS CG SHO SV IΡ ER HR HB BB-I SO. WP BK 2018 DSL Ravs 1 5 3.58 12 5 0 0 27.2 25 19 0 15-1 15 5 2 1 n 11 6 58 2019 DSL Rays 1 0 3 4.28 14 14 0 0 0 61.0 31 29 5 3 23-0 55 11 0 4.06 88.2 40 2 **Minor League Totals** 38-1

# APONTE, CÉSAR / INFIELDER

BATS Right BORN 7/6/02 in Caracas, VEN THROWS Right RESIDES Barlovento, VEN

HEIGHT 6'3" SIGNING SCOUT William Bergolla

WEIGHT 160 ACQUIRED Signed as a free agent on July 16, 2018

YEAR CLUB AVG AB R Н 2B 3B HR RBI BB-I SO SB CS GDP OBP SLG .237 97 .258 2019 DSL Rays 1 27 14 23 2 0 0 7 0 1 4 13-0 15 5 5 3 348 9-0 DSL Rays 2 .217 28 92 13 20 0 0 12 0 2 14 3 3 .308 .293 .228 189 43 n 10 n .275 **Minor League Totals** 55 27 22-0 20 329

# ARANDA, JONATHAN / INFIELDER

BATS **Right**THROWS **Right**HEIGHT **5'10"**BORN **5/23/98** in Tijuana, MEX
RESIDES **Tijuana**, MEX
SIGNING SCOUT **Eddie Diaz** 

WEIGHT 175 ACQUIRED Signed as a free agent on July 2, 2015

YEAR CLUB AVG G AB **2B** 3R HR RRI SH SF HR BB-I SO SB CS GDP ORP SLG DSL Rays 1 2016 .257 49 175 23 45 5 17 17-0 32 5 4 .345 .366 6 2017 Princeton .000 1 4 0 0 0 0 0 0 0 0 0 0-0 3 0 0 0 .000 .000 .293 49 174 24 9 1 0 15 0 2 3 14-0 28 14 4 4 .356 GCL Rays 51 .352 2018 Princeton 286 36 126 24 36 8 4 1 25 n 2 3 12-0 18 0 4 357 437 1 Hudson Valley .200 9 30 2 0 0 4 0 0 0 2-0 2 0 0 .250 .200 2019 .235 5 17 3 4 0 0 0 0 0 0 0 2-0 0 2 .235 Charlotte 1 0 316 GCL Rays .286 2 7 1 2 n 0 n n 0 0 1 1-0 1 0 n n 444 .286 .275 58 2 0 30-1 43 **Bowling Green** 59 211 28 13 3 35 4 0 .359 398 128 .348 .372 **Minor League Totals** .272 210 744 105 202 36 12 5 96 2 9 14 78-1 20 10 16



## ARIAS, GABRIEL / INFIELDER

BORN 10/13/03 in Invivienda, DR BATS Right

RESIDES Invivienda, DR THROWS Right HEIGHT 5'11" SIGNING SCOUT Daniel Santana

**WEIGHT 170** ACQUIRED Signed as a free agent on January 15, 2021

#### ARIZA, LUIS / INFIELDER

BATS Right BORN 5/8/04 in Miranda, VEN

THROWS Right RESIDES Miranda, VEN

HEIGHT 5'11" SIGNING SCOUT William Bergolla

**WEIGHT 155** ACQUIRED Signed as a free agent on January 15, 2021

#### BACH, CARTER / LEFT-HANDED PITCHER

BORN 2/14/98 in Clifton, VA BATS Right

THROWS Left RESIDES Clifton, VA

**HEIGHT 6'7"** SIGNING SCOUT Joe Hastings

ACQUIRED Selected in the 34th round of the 2019 Amateur Draft WEIGHT 230

YEAR CLUB G GS CG SHO SV Н HR ΗВ BB-I SO WP BK ER 2019 Princeton 5.18 20-0 25 16 33.0 42 25

#### BARETE, CRISTOPHER / OUTFIELDER

BATS Left BORN 12/10/01 in San Pedro de Macorís, DR

THROWS Left RESIDES San Pedro de Macorís, DR

HEIGHT 5'9" SIGNING SCOUT Daniel Santana

**WEIGHT 155** ACQUIRED Signed as a free agent on August 29, 2018

VEAR CITIE ΔVG 2B 3B HR RBI SH SF HB RR-I SO ΔR R Н SB CS GDP ORP SLG 2019 DSL Rays 1 .200 190 30 38 12 0 20-0 32 .253

#### BARNHART, HUNTER / RIGHT-HANDED PITCHER

BATS Right BORN 2/14/02 in Paso Robles, CA THROWS Right RESIDES Paso Robles, CA

**HEIGHT 6'2"** SIGNING SCOUT Grea Whitworth

**WEIGHT 205** ACQUIRED Selected in the third round of the 2020 Amateur Draft

# BARRAGAN, EDWIN / INFIELDER

BATS Right BORN 7/2/03 in Valencia, VEN

RESIDES Valencia, VEN **THROWS Right** 

**HEIGHT 5'7"** SIGNING SCOUT Marlon Roche/William Bergolla **WEIGHT 160** ACQUIRED Signed as a free agent on July 2, 2019

#### BARREAT, ELIS / INFIELDER

BATS Right BORN 5/22/03 in La Victoria, VEN

THROWS Right RESIDES Maracay, VEN

HEIGHT 5'9' SIGNING SCOUT Marlon Roche/William Bergolla **WEIGHT 160** ACQUIRED Signed as a free agent on July 2, 2019



#### BARRIOS, ORLANDO / RIGHT-HANDED PITCHER

BATS **Right**THROWS **Right**BORN **8/27/01 in Anaco, VEN**RESIDES **Anaco, VEN** 

HEIGHT 6'6" SIGNING SCOUT Carlos León

WEIGHT 180 ACQUIRED Signed as a free agent on June 15, 2018

YEAR CLUB GS CG SHO SV ΙP SO **ERA** G ER HR HB RR-I 2019 DSL Rays 1 6.46 14 0 0 0 23.2 33 20 17 0 19-0 26 9

#### BASABE, OSLEIVIS / INFIELDER

BATS Right BORN 9/13/00 in Bobures, VEN

THROWS Right RESIDES Bobures, VEN

HEIGHT 6'1" SIGNING SCOUT Carlos Plaza (Rangers)

WEIGHT 165 ACQUIRED Via trade from Texas on December 10, 2020

YEAR CLUB AVG G ΑB R 2B 3B HR RBI SF BB-I SO SB CS GDP OBP SLG 2018 .344 474 DSL Rangers 1 52 192 37 66 16 3 3/1 2 3 2 23-0 25 12 6 414 .325 49 .404 AZL Rangers 151 2 5 8-0 20 2 5 355 300 2 3 0 .300 Spokane 10 0 0 0 0 1 0 0 0-0 1 0 0 0 .300 Minor League Totals .334 89 353 66 118 18 8 2 31-0 46 19 .386 .439

#### BATTENFIELD, PEYTON / RIGHT-HANDED PITCHER

BATS Right BORN 8/10/97 in Tulsa, OK

THROWS Right RESIDES Stillwater, OK

HEIGHT 6'4" SIGNING SCOUT Jim Stevenson (Astros)

WEIGHT 225 ACQUIRED Via trade from Houston on January 9, 2020

YEAR CLUB ERA G GS CG SHO SV ΙP R ER HR HR BB-I SO WP 1.60 14 39.1 23 15-0 46

# BERGLUND, MICHAEL / CATCHER

BATS Left BORN 7/18/97 in Corpus Christi, TX

THROWS Right RESIDES Corpus Christi, TX
HEIGHT 6'2" SIGNING SCOUT Pat Murphy

WEIGHT 175 ACQUIRED Selected in the eighth round of the 2018 Amateur Draft

YEAR CLUB AVG Н 2B 3B RBI BB-I SO SB CS GDP OBP SLG .257 .324 2018 GCL Rays 34 105 16 27 0 n 14 n 2 2 24-0 18 2 2 3 .398 .250 Princeton .250 1 4 1 1 0 0 0 1 0 0 0 1-0 1 0 0 0 .400 Hudson Valley .200 2 5 0 0 ٥ 2 0 1 n 4-0 3 ٥ 0 ٥ 500 .200 Injured-Did Not Play 2019

Minor League Totals .254 37 114 19 29 7 0 0 17 0 3 2 29-0 22 2 2 3 .405 .316

# BITSKO, NICK / RIGHT-HANDED PITCHER

BORN 6/16/02 in Doylestown, PA **BATS Right** THROWS Right RESIDES Doylestown, PA HEIGHT 6'4" SIGNING SCOUT Zach Clark

WEIGHT 225 ACQUIRED Selected in the first round (24th overall) of the 2020 Amateur Draft

2020 Was on the Instructional League roster but did not pitch...underwent surgery on Dec 1 to repair a labrum issue in his right shoulder...ranked by Baseball America as the No. 10 prospect in the Rays system following the season. PERSONAL Selected out of Central Bucks East (Penn.) High School...went a combined 4-2 with a 1.27 ERA (33-IP, 6-ER) and 68 SO over his freshman and sophomore high school seasons, and entered the 2020 season as Pennsylvania's reigning Gatorade Baseball Player of the Year and a Perfect Game preseason All-American...ranked among the Top 20 overall players in the 2020 Amateur Draft by several publications: No. 14 by MLB.com, No. 15 by ESPN. com, No. 16 by FanGraphs, No. 18 by The Athletic and No. 19 by Baseball America...in January 2020, announced his decision to graduate from high school early, making him eligible for the 2020 Amateur Draft...at the time of his reclassification, was ranked by Baseball America as the No. 1 prospect in their 2021 high school draft rankings...committed to pitch at the University of Virginia before signing with the Rays.

#### **BRADLEY, TAJ** / RIGHT-HANDED PITCHER

BATS Right BORN 3/20/01 in Los Angeles, CA **THROWS Right** RESIDES Stone Mountain, GA HEIGHT 6'2' SIGNING SCOUT Milt Hill

**WEIGHT 190** ACQUIRED Selected in the fifth round of the 2018 Amateur Draft

2020 Pitched in the Instructional League in October...ranked by Baseball America as the No. 21 prospect in the Rays system following the season. PERSONAL Selected out of Redan (Ga.) High School, the same school that produced former All-Stars Brandon Phillips, Domonic Brown and Wally Joyner...committed to the University of South Carolina before signing with the Rays.

YEAR	CLUB	W	L	ERA	G	GS	CG	SHO	SV	IP	Н	R	ER	HR	HB	BB-I	SO	WP	BK
2018	GCL Rays	1	4	5.09	10	9	0	0	0	23.0	26	18	13	1	7	12-0	24	4	1
2019	Princeton	2	5	3.18	12	11	0	0	0	51.0	42	29	18	4	2	19-1	57	6	0
Minor	League Totals	3	9	3.77	22	20	0		0	74.0	68	47	31	- 5	9	31-1	81	10	

# BRECHT, BEN / LEFT-HANDED PITCHER

BORN 1/7/98 in Evanston, IL **BATS Left** THROWS Left RESIDES Wilmette, IL **HEIGHT 6'7"** SIGNING SCOUT Greg Whitworth

ACQUIRED Selected in the fifth round of the 2019 Amateur Draft **WEIGHT 225** 

YEAR CLUB FRΔ G GS CG SHO SV ΙP н HR HR RR-I SO WP BK 2.19 24.2 18 23 4-0

# BRIGDEN, TREVOR / RIGHT-HANDED PITCHER

BORN 9/20/95 in Toronto, CAN BATS Left THROWS Right RESIDES North York, CAN HEIGHT 6'3' SIGNING SCOUT Paul Kirsch **WEIGHT 210** ACQUIRED Selected in the 17th round of the 2019 Amateur Draft

YEAR CLUB W ERA G GS CG SHO SV HR HB BB-I SO WP BK Princeton 2.45 1-0



# BRINK, JORDAN / RIGHT-HANDED PITCHER

BATS Left BORN 3/18/93 in Fresno, CA
THROWS Right RESIDES Clovis, CA

HEIGHT 6'0" SIGNING SCOUT Gabe Zappin (Cubs)

WEIGHT 200 ACQUIRED Selected from St. Louis in the Triple-A phase of the 2020 Rule 5 Draft

WEIG	200		2011	(LD SCI				Louis		cpic	~ P.	iuse	o		-0	0 5.	u		
YEAR	CLUB	w	L	ERA	G	GS	CG	SHO	SV	IP	Н	R	ER	HR	НВ	BB-I	SO	WP	BK
2014	AZL Cubs	0	1	13.50	3	2	0	0	0	2.2	5	4	4	1	0	2-0	3	1	0
2015	Eugene	1	0	1.93	2	0	0	0	0	4.2	5	3	1	0	0	1-0	8	1	0
	AZL Cubs	0	0	0.00	2	0	0	0	0	2.0	3	0	0	0	0	0-0	1	0	0
2016	AZL Cubs	2	1	3.18	10	3	0	0	1	17.0	12	10	6	2	3	12-0	21	5	0
	Eugene	0	0	5.40	2	0	0	0	0	3.1	2	2	2	0	0	1-0	4	1	0
2017										Did Not I	Pitch								
2018										Did Not I	Pitch								
2019	AZL Brewers	0	0	0.00	3	1	0	0	0	5.1	1	0	0	0	0	1-0	9	0	0
Minor	League Totals	3	2	3.34	22	6	0	0	1	35.0	28	19	13	3	3	17-0	46	8	

# BRUNDAGE, BEAU / OUTFIELDER

BATS Left
THROWS Right
HEIGHT 6'3"
BORN 4/29/97 in Portland, OR
RESIDES West Linn, OR
SIGNING SCOUT Paul Kirsch

WEIGHT 170 ACQUIRED Selected in the 33rd round of the 2018 Amateur Draft

YEAR	CLUB	AVG	G	AB	R	Н	2B	3В	HR	RBI	SH	SF	НВ	BB-I	SO	SB	CS	GDP	OBP	SLG
2018	Princeton	.228	30	101	15	23	1	1	0	4	0	2	4	7-0	34	4	1	0	.298	.257
2019	Bowling Green	.180	44	133	16	24	5	2	1	16	0	0	5	26-0	44	5	3	3	.335	.271
	Hudson Valley	.259	33	116	16	30	5	2	1	11	1	1	3	17-0	28	4	5	2	.365	.362
Mino	r League Totals	.220	107	350	47	77	11			31	1	3	12	50-0	106	13	9	<del></del> 5	.335	.297

# CALMES, NIGEL / RIGHT-HANDED PITCHER

BATS **Right** BORN **9/21/99 in Paradera, Aruba** 

THROWS Right RESIDES Orenjestad, Aruba

HEIGHT 6'1" SIGNING SCOUT Chairon Isenia/Steve Miller/Daniel Santana WEIGHT 175 SIGNING SCOUT Chairon Isenia/Steve Miller/Daniel Santana ACQUIRED Signed as a free agent on December 27, 2017

# CANDELARIO, STIR / OUTFIELDER

BATS Right
THROWS Right
HEIGHT 6'0"
BORN 9/3/00 in Santo Domingo, DR
RESIDES Santo Domingo, DR
SIGNING SCOUT Daniel Santana

WEIGHT 185 ACQUIRED Signed as a free agent on March 28, 2018

YEAR CLUB AVG G ΑB R Н 2B 3B HR RBI SH SF HB BB-I SO SB CS GDP OBP SLG 23 2018 DSL Rays 1 .255 54 196 31 50 11 3 2 2 4 22-0 57 4 4 2 339 .372 .183 241 33 2019 DSL Rays 1 65 20 2 6 12 .284 .282 **Minor League Totals** .215 119 437 64 0/1 19 3 51-1 128 .309 .323



11-1

Minor League Players

# CARDENAS, RUBEN / OUTFIELDER

BATS Right BORN 10/10/97 in Burbank, CA THROWS Right RESIDES Santa Clarita, CA

**HEIGHT 6'2"** SIGNING SCOUT David Compton (Indians)

**WEIGHT 185** ACQUIRED Via trade from Cleveland on July 28, 2019

YEAR	CLUB	AVG	G	AB	R	Н	2B	3B	HR	RBI	SH	SF	НВ	BB-I	SO	SB	CS	GDP	OBP	SLG
2018	AZL Indians 1	.300	37	130	20	39	13	3	0	26	1	0	3	18-0	19	3	0	3	.397	.446
	Mahoning Valley	.385	5	13	5	5	2	0	0	4	0	0	0	5-0	1	0	1	0	.556	.538
2019	Lake County	.284	84	320	44	91	19	6	10	54	1	3	3	27-2	69	9	7	7	.343	.475
	Bowling Green	.234	30	111	14	26	5	1	3	16	0	1	2	13-2	21	2	3	3	.323	.378
Minor	League Totals	.280	156	574	83	161	39	10	13	100		4	8	63-4	110	14	11	13	.357	.451

# CARO, CHRISTOPHER / RIGHT-HANDED PITCHER

BORN 12/14/98 in San Cristobal, DR BATS Right THROWS Right RESIDES San Cristobal, DR HEIGHT 6'0" SIGNING SCOUT Remmy Hernandez/Daniel Santana **WEIGHT 175** ACQUIRED Signed as a free agent on March 28, 2019 YEAR CLUB ERA G GS CG SHO SV IΡ Н HR HB BB-I SO BK 8

10.1

# CARRERA, FAUSTINO / LEFT-HANDED PITCHER

BATS Left BORN 3/9/99 in Ciudad Obregón, MEX

0 3.48

2019 DSL Rays 2

THROWS Left RESIDES Ciudad Obregón, MEX **HEIGHT 5'10"** 

SIGNING SCOUT Sergio Hernandez/Louie Eljaua (Cubs)

**WEIGHT 165** ACQUIRED Selected from Chicago-NL in the Triple-A phase of the 2019 Rule 5 Draft

YEAR	CLUB	W	L	ERA	G	GS	CG	SHO	SV	IP	Н	R	ER	HR	HB	BB-I	SO	WP	BK
2016	DSL Cubs 2	7	2	1.06	13	13	0	0	0	76.1	55	13	9	0	3	19-0	55	3	1
2017	AZL Cubs	2	4	3.88	10	9	0	0	0	51.0	48	26	22	2	1	9-0	30	8	1
2018	Eugene	5	2	2.54	13	9	0	0	0	67.1	48	20	19	4	4	19-0	58	2	3
2019	South Bend	8	7	3.62	22	21	0	0	0	117.0	113	57	47	13	2	29-0	105	6	1
Minor	League Totals	22	15	2.80	58	52	0	0	0	311.2	264	116	97	19	10	76-0	248	19	6

# CARVAJAL, LINSE / RIGHT-HANDED PITCHER

BORN 12/5/98 in Barahona, DR BATS Right

THROWS Right RESIDES Cristobal, DR **HEIGHT 6'3"** SIGNING SCOUT Daniel Santana

**WEIGHT 165** ACQUIRED Signed as a free agent on November 6, 2019

# CASTELLANOS, DAIWER / OUTFIELDER

THRO	Right WS Right HT 5'11" HT 155	RESIE SIGN	DES <b>B</b> ING S	6/00 i ejuma COUT I Signe	, VEN	N on Ro	che/	/Wil		-			1							
YEAR	CLUB	AVG	G	AB	R	Н	2B	3B	HR	RBI	SH	SF	НВ	BB-I	SO	SB	CS	GDP	OBP	SLG
2018	DSL Rays 2	.277	47	159	37	44	3	4	1	17	1	1	7	18-0	15	10	4	4	.373	.365
2019	GCL Rays	.273	35	128	19	35	1	1	0	11	0	1	2	11-0	12	4	3	1	.338	.297
	Princeton	.275	10	40	7	11	2	0	1	4	0	0	1	3-0	11	2	0	0	.341	.400
Minor	League Totals	.275	92	327	63	90	6	- 5	2	32	1	2	10	32-0	38	16	7		.356	.343

#### CASTILLO, ESTANLI / OUTFIELDER

**BATS Right** BORN 10/7/01 in Santo Domingo, DR THROWS Right **RESIDES Santo Domingo, DR** 

**HEIGHT 6'4"** SIGNING SCOUT Daniel Santana

**WEIGHT 195** ACQUIRED Signed as a free agent on July 2, 2018

YEAR CLUB 2B 3B HR RBI SH SO R Н BB-I SB CS GDP SLG 2019 DSL Rays 1 .272 232 20 63 8 0 27 0 3 13-0 61 .309 .332

#### CASTILLO, FRANKLIN / LEFT-HANDED PITCHCER

BORN 11/3/01 in Soplaviento, COL THROWS Left **RESIDES Soplaviento, COL** 

HEIGHT 5'11" SIGNING SCOUT Angel Contreras

**WEIGHT 155** ACQUIRED Signed as a free agent on August 30, 2019

#### CATALINA. NERALDO / RIGHT-HANDED PITCHER

BORN 6/21/00 in El Seibo, DR BATS Right

THROWS Right RESIDES El Seibo, DR

HEIGHT 6'6" SIGNING SCOUT Fernando Encarnación (Mets)

WEIGHT 200 ACQUIRED Via trade from New York-NL on May 12, 2019

YEAR CLUB FRΔ G GS CG SHO ΙP ER HR HR RR-I SO WP BK н 2.14 21.0 0

#### CERDA. CHRISTIAN / CATCHER

BATS Right **BORN 12/27/02 in Bronx, NY THROWS Right RESIDES Santo Domingo, DR** HEIGHT 6'0" SIGNING SCOUT Daniel Santana

**WEIGHT 190** ACQUIRED Signed as a free agent on July 2, 2019

#### CHEVEZ. FREDDVIL / INFIELDER

BATS Right BORN 3/13/00 in Masaya, NIC THROWS Right RESIDES Masaya, NIC

**HEIGHT 6'4"** SIGNING SCOUT Daniel Santana

WEIGHT 200 ACQUIRED Signed as a free agent on February 16, 2017

YEAR CLUB 3B HR RBI SH RR-I SO SB CS GDP ORP SLG AVG ΔR н 2B SF HB 2017 .221 217 27 48 25-0 51 .312 .323 DSL Rays 2 61 32 .214 0 9 2018 DSL Rays 2 63 243 30 52 11 5 37 2 15-0 52 2 0 2 .283 329 2019 DSL Ravs 2 331 37 148 49 Λ 32 11-0 11 3 .412 .466 .245 26 98 9 24 2 1 0 8 0 1 1 2-0 19 0 0 3 .265 .286 .245 187 173 3 12 109 0 7 25 .350 **Minor League Totals** 706 97 32 53-0 133 11 .317

# COLMENAREZ, CARLOS / INFIELDER

BATS Left BORN 11/15/03 in Aragua, VEN THROWS Right RESIDES Santo Domingo, DR **HEIGHT 5'10"** SIGNING SCOUT Daniel Santana

**WEIGHT 185** ACQUIRED Signed as a free agent on January 15, 2021



# CONTRERAS, ELVIS / LEFT-HANDED PITCHER

BATS Left THROWS Left HEIGHT 5'11" WEIGHT 150 BORN **2/13/99** in Pedro Santana, DR RESIDES **Santiago de los Caballeros, DR** SIGNING SCOUT **Felix Fermin/Daniel Santana** 

ACQUIRED Signed as a free agent on November 6, 2019

#### CORDERO, DAURIS / RIGHT-HANDED PITCHER

BATS Right THROWS Right HEIGHT 6'3" BORN **7/18/99** in San Cristobal, DR RESIDES **San Cristobal**, DR SIGNING SCOUT **Daniel Santana** 

WEIGHT 180 ACQUIRED Signed as a free agent on February 18, 2016

YEAR	CLUB	W	L	ERA	G	GS	CG	SHO	SV	IP	Н	R	ER	HR	НВ	BB-I	SO	WP	ВК
2016	DSL Rays 1	2	0	6.56	13	0	0	0	2	23.1	29	17	17	3	1	9-0	21	6	0
2017	DSL Rays 2	2	0	5.06	9	2	0	0	0	16.0	19	9	9	0	0	8-0	9	2	0
2018	DSL Rays 2	1	1	3.68	15	13	0	0	0	63.2	56	33	26	0	1	30-0	47	16	2
2019	GCL Rays	2	1	2.45	10	0	0	0	0	29.1	21	9	8	1	4	12-0	33	3	0
Minor	League Totals	7	2	4.08	47	15	0	0	2	132.1	125	68	60	4	6	59-0	110	27	2

# CORTORREAL, ANEUDY / RIGHT-HANDED PITCHER

BATS Right THROWS Right HEIGHT 6'3" BORN 12/13/99 in Santo Domingo, DR RESIDES Santo Domingo, DR SIGNING SCOUT Daniel Santana

WEIGHT 200 ACQUIRED Signed as a free agent on October 3, 2018

YEAR	CLUB	W	L	ERA	G	GS	CG	SHO	SV	IP	Н	R	ER	HR	HB	BB-I	SO	WP	BK
2019	DSL Rays 2	5	0	2.03	16	1	0	0	2	31.0	20	8	7	1	2	21-0	44	7	1
	GCL Rays	0	1	3.86	3	0	0	0	0	4.2	6	3	2	0	0	3-0	7	3	0
Minor	League Totals	- 5	1	2.27	19	1	0		2	35.2	26	11	9	1	2	24-0	51	10	

## COSTANZO, MICHAEL / LEFT-HANDED PITCHER

BATS Left
THROWS Left
HEIGHT 6'1"
WEIGHT 190

ACQUIRED Selected in the 31st

WEIGHT 190 ACQUIRED Selected in the 31st round of the 2018 Amateur Draft

YEAR	CLUB	W	L	ERA	G	GS	CG	SHO	SV	IP	Н	R	ER	HR	НВ	BB-I	SO	WP	BK
2018	Princeton	2	1	2.08	19	0	0	0	6	26.0	30	9	6	2	2	5-0	37	1	0
2019	Hudson Valley	0	0	5.40	3	0	0	0	0	6.2	8	4	4	2	0	0-0	7	1	0
	Bowling Green	1	3	3.73	16	1	0	0	3	31.1	33	14	13	2	1	8-1	29	7	0
Minor	League Totals	3	4	3.23	38	1	0	0	9	64.0	71	27	23	6	3	13-1	73	9	

# CROISIER, ANGEL / INFIELDER

BATS Right THROWS Right HEIGHT 5'9" WEIGHT 170 BORN 1/4/03 in Santo Domingo, DR
RESIDES Santo Domingo, DR
SIGNING SCOUT Daniel Santana

WEIGHT 170 ACQUIRED Signed as a free agent on January 30, 2020



# CRUZ, SAMUEL / RIGHT-HANDED PITCHER

BATS Right
THROWS Right
RESIDES San Pedro de Macorís, DR

HEIGHT 6'3" SIGNING SCOUT Remmy Hernandez/Daniel Santana
WEIGHT 160 ACQUIRED Signed as a free agent on November 29, 2018

YEAR CLUB G GS CG SHO SV ΙP HR SO WP ERA Н R BB-I ER 2019 DSL Rays 1 0 12.42 15 0 0 16.2 19 29 23 32-0

#### CUMBIE, TREY / LEFT-HANDED PITCHER

BATS Left
THROWS Left
HEIGHT 6'2"
BORN 7/12/96 in Lufkin, TX
RESIDES Lufkin, TX
SIGNING SCOUT Pat Murphy

WEIGHT 200 ACQUIRED Selected in the 13th round of the 2018 Amateur Draft

YEAR	CLUB	W	L	ERA	G	GS	CG	SHO	SV	IP	Н	R	ER	HR	НВ	BB-I	SO	WP	BK
2018	Hudson Valley	3	1	3.62	17	0	0	0	1	32.1	27	14	13	2	3	7-0	43	2	0
2019	Bowling Green	2	1	3.06	17	0	0	0	4	32.1	28	14	11	3	1	18-0	50	5	0
	Charlotte	1	0	1.91	16	1	0	0	2	28.1	23	7	6	0	1	11-1	28	2	0
Minor	League Totals	6	2	2.90	50	1	0	0	7	93.0	78	35	30	5	5	36-1	121	9	0

# CURET, YONIEL / RIGHT-HANDED PITCHER

BATS Right BORN 11/3/02 in San Pedro de Macorís, DR

THROWS Right RESIDES San Pedro de Macorís, DR
HEIGHT 6'2" SIGNING SCOUT Daniel Santana

WEIGHT 190 ACQUIRED Signed as a free agent on July 2, 2019

#### DACOSTA, FRANKLIN / LEFT-HANDED PITCHER

BATS Left BORN 2/27/00 in La Guaira, VEN
THROWS Left RESIDES Catia La Mar. VEN

THROWS Left RESIDES Catia La Mar, VEN

HEIGHT 5'11" SIGNING SCOUT Juan Castillo/Marlon Roche/Ronnie Blanco
WEIGHT 160 ACQUIRED Signed as a free agent on October 31, 2016

YEAR	CLUB	w	L	ERA	G	GS	CG	SHO	SV	IP	Н	R	ER	HR	НВ	BB-I	SO	WP	ВК
2017	DSL Rays 1	0	2	4.13	14	3	0	0	0	32.2	27	18	15	0	3	14-0	27	8	0
2018	DSL Rays 1	2	3	2.79	15	6	0	0	0	42.0	31	14	13	0	1	17-0	55	3	0
2019	GCL Rays	3	2	2.09	10	5	0	0	0	38.2	31	11	9	2	1	10-0	36	4	0
Minor	League Totals	5	7	2.94	39	14	0		0	113.1	89	43	37	2	5	41-0	118	15	

# DE LA CRUZ, WILLMER / INFIELDER

BATS **Switch**THROWS **Right**BORN **4/6/03** in **Santo Domingo**, **DR**RESIDES **Santo Domingo**, **DR** 

HEIGHT 5'8" SIGNING SCOUT Daniel Santana

WEIGHT 170 ACQUIRED Signed as a free agent on July 2, 2019

## DE LA ROSA, MANUEL / LEFT-HANDED PITCHER

BATS Left
THROWS Left
HEIGHT 6'0"

BORN 4/20/03 in Santo Domingo, DR
RESIDES Santo Domingo, DR
SIGNING SCOUT Daniel Santana

WEIGHT 155 ACQUIRED Signed as a free agent on September 4, 2019



## DEL ROSARIO, DAURY / INFIELDER

BATS Switch BORN 2/14/02 in San Pedro de Macorís, DR THROWS Right RESIDES San Pedro de Macorís, DR

HEIGHT 6'1 SIGNING SCOUT Remmy Hernandez/Daniel Santana **WEIGHT 180** ACQUIRED Sigend as a free agent on July 2, 2018

YEAR CLUB BB-I SO R Н 2B 3B HR RBI SH SF HB CS GDP SLG 2019 DSL Rays 2 .193 207 29 40 8 1 26 4 36-0 61 5 .321 .256

# DÍAZ, JHON / OUTFIELDER

**BATS Left** BORN 10/1/02 in Santo Domingo, DR

THROWS Left **RESIDES Santo Domingo, DR HEIGHT 5'9"** SIGNING SCOUT Daniel Santana

**WEIGHT 165** ACQUIRED Signed as a free agent on August 29, 2019

#### DIMON, DAWSON / CATCHER

BATS Right BORN 5/17/99 in Lancaster, CA **THROWS Right** RESIDES Lancaster, CA HEIGHT 6'1' SIGNING SCOUT Grea Whitworth

**WEIGHT 185** ACQUIRED Selected in the 34th round of the 2018 Amateur Draft

YEAR CLUB CS GDP 2B 3B SB OBP SLG 2018 GCL Rays 10/ 31 4-0 .359 226 13 0 n n Λ Λ n 6 2019 .226 9 31 5 7 4 0 0 3 0 0 0 3-0 16 0 0 0 .294 .355 GCL Rays .138 11 29 0 4 0 0 2 0 0 0 0-0 10 1 0 1 .138 .172 **Minor League Totals** .187 33 91 17 6 7-0 33 .275 .253

#### DISHMEY, CHRISTOPHER / RIGHT-HANDED PITCHER

BATS Right BORN 11/12/00 in Samaná, DR THROWS Right RESIDES Samaná, DR

**HEIGHT 6'2"** SIGNING SCOUT Daniel Santana

VEAR CILIR

WEIGHT 200 ACQUIRED Signed as a free agent on November 25, 2019

# **DODSON, TANNER** / RIGHT-HANDED PITCHER ◆ OUTFIELDER

BORN 5/9/97 in Sacramento, CA **BATS Right** THROWS Right RESIDES Port Charlotte, FL HEIGHT 6'1 SIGNING SCOUT Alan Hull

**WEIGHT 160** ACQUIRED Selected in Competitive Balance Round B of the 2018 Amateur Draft GS CG SHO

ILAN	CLOD	**	-	LIVA	٠	43	cu .	3110	34				I.	LIV	IIIN.	IID	ויטט	30	***	DI
2018	Hudson Valley	1	0	1.44	9	0	0	0	1	25	5.0	12	7	4	0	3	5-0	25	1	0
2019	Charlotte	0	1	5.29	8	3	0	0	0	17	7.0	28	11	10	2	1	9-1	15	2	0
Minor	League Totals	1	1	3.00	17	3	0	0	1	42	.0	40	18	14	2	4	14-1	40	3	0
YEAR	CLUB	AVG	G	i AB	R	Н	2B	3B	HR	RBI	SH	SF	НВ	BB-I	so	SB	cs	GDP	ОВР	SLG
2018	Hudson Valley	.273	49	198	30	54	7	3	2	19	0	3	3	20-0	34	8	3	5	.344	.369
2019	Charlotte	.250	15	60	9	15	4	1	0	8	0	0	0	3-0	10	3	1	0	.286	.350
Minor	League Totals	.267	64	258	39	69	11	4	2	27	0	3	3	23-0	44	11	4	5	.331	.364

ςv

RR-I

WP RK

# DOMÍNGUEZ, JUSTINO / RIGHT-HANDED PITCHER

BATS Right BORN 9/26/01 in Mao, DR

THROWS Right RESIDES Santiago de los Caballeros, DR

HEIGHT 5'11" SIGNING SCOUT Carlos Herazo/Daniel Santana/Remmy Hernandez

WEIGHT 180 ACQUIRED Signed as a free agent on July 2, 2018

SV SO YEAR CLUB **ERA** G GS CG SHO IΡ Н BB-I ER HR 2019 DSL Rays 1 8.71 0 20.2 25 24 20 23-0 15 2

#### DOXAKIS, JOHN / LEFT-HANDED PITCHER

BATS Right
THROWS Left
HEIGHT 6'4"
BORN 8/20/98 in Houston, TX
RESIDES Houston, TX
SIGNING SCOUT Pat Murphy

WEIGHT 210 ACQUIRED Selected in the second round of the 2019 Amateur Draft

**2020** Pitched in the Instructional League in October...ranked by *Baseball America* as the No. 29 prospect in the Rays system following the season. **PERSONAL** His last name is pronounced dox-ACK-iss...selected out of Texas A&M University, where he went 7-4 with a 2.06 ERA (104.2-IP, 24-ER) and 115 SO in 16 apps (all starts) as a junior.

 YEAR
 CLUB
 W
 L
 ERA
 G
 GS
 CG
 SHO
 SV
 IP
 H
 R
 ER
 HR
 HB
 BB-I
 SO
 WP
 BM

 2019
 Hudson Valley
 0
 0
 1.93
 12
 10
 0
 0
 32.2
 20
 8
 7
 0
 3
 11-0
 31
 0
 0

## DRISCOLL, LOGAN / CATCHER + OUTFIELDER

BORN 11/3/97 in Colorado Springs, CO

THROWS Right RESIDES Burke, VA

BATS Left

HEIGHT 6'0" SIGNING SCOUT Daniel Sader (Padres)

WEIGHT 210 ACQUIRED Via trade from San Diego on February 9, 2020

YEAR CLUB 2B SO SLG 3B HR RBI SH RR-I SB CS GDP ORP 2019 Tri-City .268 142 38 2 20 0 15-0 23 .458

# EDWARDS, EVAN / FIRST BASEMAN

BATS Left BORN 6/21/97 in Greensboro, NC
THROWS Left RESIDES Greensboro, NC

HEIGHT 6'0" SIGNING SCOUT Blake Newsome (Marlins)

WEIGHT 200 ACQUIRED Via trade from Miami on February 17, 2021

YEAR CLUB AVG AB R н 2B 3B HR RBI SH SF HB BB-I SO SB CS GDP OBP SLG G 2010 222 1 9 111 Ratavia 5 18 1 0 2 n 0 n 2-0 1 n n 300 285 68 256 32 73 8 48 0 3 28-0 74 0 .361 441 **Minor League Totals** .281 73 274 33 77 15 1 9 50 0 3 30-0 83 .357 .442

#### EDWARDS, K.V. / OUTFIELDER

BATS **Right**THROWS **Right**HEIGHT **6'2"**BORN **3/5/98 in Hammond, IN**RESIDES **Oklahoma City, OK**SIGNING SCOUT **Matt Alison** 

WEIGHT 190 ACQUIRED Selected in the 36th round of the 2018 Amateur Draft

SO SLG YEAR CLUB ΔVG ΔR **2B** 3B HR RRI SH SF HR BB-I SB CS GDP ORP .341 .325 2018 GCL Ravs 247 77 11 19 4 n 8 2 n 3 8-1 25 4 18-0 19 280 2019 **Hudson Valley** 213 62 211 35 45 4 12 2 1 2 71 7 Δ 336 6 Δ **Minor League Totals** .222 86 288 46 64 10 5 4 4 26-1 .333



# EMBRY, JONATHAN / CATCHER

BORN 11/26/96 in Louisville, KY **BATS Left** THROWS Right RESIDES Lousiville, KY

HEIGHT 5'10" SIGNING SCOUT Lou Wieben

**WEIGHT 185** ACQUIRED Selected in the 10th round of the 2019 Amateur Draft

YEAR CLUB BB-I SO CS GDP Н 2B 3B HR RBI SH SF HB SB SLG 2019 Hudson Valley .185 37 119 13 22 0 11 0 2 24-1 32 3 .329 .261

# FELIPE, ÁNGEL / RIGHT-HANDED PITCHER

BATS Right BORN 8/30/97 in Villa Mella, DR RESIDES Baní, DR

THROWS Right HEIGHT 6'5' SIGNING SCOUT Miquel Richardson/Daniel Santana **WEIGHT 190** ACQUIRED Signed as a free agent on June 15, 2015

YEAR CLUB ERA G GS CG SHO SV ΙP Н R ER HR HB BB-I SO WP BK 2015 2 DSL Rays 2 8.68 7 0 n n n 9 1 4 10 9 0 1 13-0 6 12 0 2016 DSL Ravs 1 3 4.15 13 6 n n 1 26.0 23 19 12 n 3 21-0 18 2017 GCL Rays 0 2 14 25 10 n 0 n 12 0 19 19 19 1 2 18-0 1 1 14 6 2018 GCL Rays 1 6.17 12 0 0 0 0 23.1 30 17 16 0 2 15-0 26 9 0 2019 Princeton 3 4 4.45 15 0 0 0 0 30.1 23 23 15 0 4 24-1 36 8 0 **Minor League Totals** 6 12 6.33 57 O 0 2 101.0 88 71 12 91-1 100 49 3

# FELIZ, ALEXIS / INFIELDER

**BATS Left** BORN 9/26/02 in La Romana, DR

THROWS Right RESIDES La Romana, DR HEIGHT 5'10" SIGNING SCOUT Daniel Santana

**WEIGHT 155** ACQUIRED Signed as a free agent on July 2, 2019

# FELIZ, LUIS / OUTFIELDER

BORN 5/8/02 in Monte Plata, DR BATS Switch THROWS Right RESIDES Monte Plata, DR

**HEIGHT 5'10"** SIGNING SCOUT Daniel Santana

**WEIGHT 155** ACQUIRED Signed as a free agent on May 22, 2019

SLG YEAR CLUB AVG 3B HR SH HB BB-I SO SB CS GDP OBP DSL Rays 2 15 5 14-0 .390 .426

#### FERNÁNDEZ, CHRISTIAN / RIGHT-HANDED PITCHER

BATS Right BORN 8/11/99 in Cabimas, VEN THROWS Right RESIDES Cabimas, VEN

**HEIGHT 6'2"** 

SIGNING SCOUT William Bergolla/Marlon Roche/Ronnie Blanco

**WEIGHT 170** ACQUIRED Signed as a free agent on March 23, 2016

YEAR	CLUB	W	L	ERA	G	GS	CG	SHO	SV	IP	Н	R	ER	HR	НВ	BB-I	<b>SO</b>	WP	BK
2016	DSL Rays 2	1	3	4.84	16	0	0	0	1	35.1	30	20	19	3	4	21-0	34	4	0
2017	DSL Rays 1	0	5	3.41	14	14	0	0	0	60.2	45	33	23	2	9	24-0	52	5	0
2018	DSL Rays 2	0	0	2.60	4	4	0	0	0	17.1	11	6	5	1	2	8-0	17	2	1
	GCL Rays	3	1	2.61	10	6	0	0	0	41.1	36	14	12	3	5	17-0	45	6	0
2019	Princeton	2	2	6.00	12	11	0	0	0	51.0	53	36	34	9	5	19-0	51	8	1
Minor	League Totals	6	11	4.07	56	35	0	0	1	205.2	175	109	93	18	25	89-0	199	25	2

# FERNÁNDEZ, MARIO / CATCHER

BATS **Right**THROWS **Right**BORN **9/28/00 in Maracay, VEN**RESIDES **Mariara, VEN** 

HEIGHT 5'11" SIGNING SCOUT Edward Rojas

WEIGHT 170 ACQUIRED Signed as a free agent on April 23, 2019

YEAR CLUB BB-I R H 2B 3B HR RBI SH SO SB CS GDP SLG 2019 DSL Rays 1 .118 12 34 2 4 0 0 3 0 2-0 5 .286 .147

# FIGUEREO, ALBERTO / INFIELDER

BATS Switch
THROWS Right
HEIGHT 5'8"

BORN 4/24/00 in Azua, DR
RESIDES Azua, DR
SIGNING SCOUT Daniel Santana

WEIGHT 145 ACQUIRED Signed as a free agent on July 3, 2017

YEAR CLUB G ΑB R 2B 3B HR RBI SF ΗВ BB-I SO SB CS GDP OBP SLG 2018 .282 23/ 38 DSL Rays 2 64 10 8 6 n 25 2 1 9 32-1 36 3 n 384 .368 2 8-0 4 2 GCL Rays 267 105 12 28 3 2 21 .314 .277 100 94 .351 **Minor League Totals** 339 61 11 4 11 40-1 59 40 .368

#### FIGUEROA, HECTOR / RIGHT-HANDED PITCHER

BORN 11/30/94 in Santo Domingo, DR

THROWS Right RESIDES Villa Mella, DR

BATS Right

HEIGHT 6'3" SIGNING SCOUT Ramon Peña/Felix Nivar/Marcelino Vallejo (Indians)

WEIGHT 190 ACQUIRED Selected from Cleveland in the Triple-A phase of the 2018 Rule 5 Draft

YEAR	CLUB	W	L	ERA	G	GS	CG	SHO	SV	IP	Н	R	ER	HR	НВ	BB-I	SO	WP	BK
2015	DSL Indians	4	0	2.93	17	0	0	0	3	30.2	31	20	10	1	4	16-0	22	6	0
2016										Did Not	Pitch								
2017	DSL Indians	3	1	3.74	16	0	0	0	1	33.2	39	19	14	1	2	11-0	28	4	0
2018	AZL Indians 1	1	0	2.78	14	0	0	0	2	22.2	22	7	7	0	0	10-0	22	2	0
2019	Hudson Valley	0	2	2.10	14	0	0	0	5	25.2	24	10	6	1	1	9-0	23	6	0
	Bowling Green	1	1	0.84	6	0	0	0	0	10.2	9	4	1	0	0	3-0	8	2	0
Minor	League Totals	9	4	2.77	67	0	0	0	11	123.1	125	60	38	3	7	49-0	103	20	

# FORTUNA, SAUL / OUTFIELDER

BATS Right
THROWS Right
HEIGHT 6'3"
WEIGHT 185
BORN 8/3/00 in San Juan de la Maguana, DR
RESIDES San Juan de la Maguana, DR
SIGNING SCOUT Daniel Santana/Carlos Herazo
ACQUIRED Signed as a free agent on March 12, 2018

YEAR CLUB ΔVG G ΔR R н 2R 3B HR RBI SH SF HB RR-I SO SB CS GDP ORP SLG 2018 DSL Rays 2 .257 58 218 25 56 7 27 0 3 11-0 60 3 7 9 .310 .312 GCL Rays .205 44 7 9 2 1 0 1-0 0 .217 .364 2019 11 1 n 13 0 n 6 Minor League Totals .248 69 262 32 65 2 0 4 12-0 73 .295 .321



0 0

# TROPICANA FIELD & MISC

# FRANK, TYLER / INFIELDER

BORN 1/15/97 in Tamarac, FL BATS Right THROWS Right RESIDES Loxahatchee, FL HEIGHT 6'0" SIGNING SCOUT Victor Rodriguez

**WEIGHT 185** ACQUIRED Selected in the second round of the 2018 Amateur Draft

YEAR	CLUB	AVG	G	AB	R	Н	2B	3B	HR	RBI	SH	SF	HB	BB-I	SO	SB	CS	GDP	OBP	SLG
2018	Hudson Valley	.288	51	177	37	51	14	1	2	22	0	4	12	33-0	28	3	3	3	.425	.412
2019	Charlotte	.154	16	52	8	8	1	0	0	4	0	1	1	9-0	13	3	0	0	.286	.173
Minor	League Totals	.258	67	229	45	59	15	1	2	26	0	5	13	42-0	41	6	3	3	.394	.358

#### FRANKLIN, AUSTIN / RIGHT-HANDED PITCHER

BATS Right BORN 10/2/97 in Andalusia, AL RESIDES Florala, AL THROWS Right HEIGHT 6'3" SIGNING SCOUT Brett Foley

**WEIGHT 215** ACQUIRED Selected in the third round of the 2016 Amateur Draft

YEAR CLUB	W	L	ERA	G	GS	CG	SHO	SV	IP	Н	R	ER	HR	НВ	BB-I	SO	WP	ВК
2016 GCL Rays	1	2	2.70	11	9	0	0	1	43.1	30	16	13	0	2	16-0	40	3	0
2017 Hudson Valley	4	2	2.21	13	13	0	0	0	69.1	51	21	17	4	4	31-0	71	6	2
2018 Bowling Green	6	5	3.62	16	15	0	0	0	82.0	77	35	33	6	3	31-0	65	6	0
2019								Inju	red-Did	Not Pit	ch							
Minor League Totals	11	9	2.91	40	37	0	0	1	194.2	158	72	63	10	9	78-0	176	15	2

# FRANSUA, VICTOR / RIGHT-HANDED PITCHER

BORN 8/13/00 in San Pedro de Macorís, DR BATS Right THROWS Right RESIDES San Pedro de Macorís, DR

HEIGHT 6'1' SIGNING SCOUT Remmy Hernandez/Daniel Santana **WEIGHT 180** ACQUIRED Signed as a free agent on November 6, 2019

# GALARRAGA, ÁNGEL / CATCHER

BATS Left BORN 8/1/02 in Caracas, VEN THROWS Right **RESIDES Caracas, VEN** HEIGHT 6'1 SIGNING SCOUT Juan Castillo **WEIGHT 180** 

ACQUIRED Signed as a free agent on May 22, 2019

YEAR CLUB AB Н 2B 3B HR RBI SH SF HB BB-I SO SB CS GDP OBP SLG R 2019 DSL Rays 2 .200 15 2 1-0 .200 n 3 0 0 n 0 3 250

# GALUE, OVER / RIGHT-HANDED PITCHER

4.26

BORN 7/31/01 in Santa Barbara, VEN BATS Right THROWS Right **RESIDES Santa Barbara, VEN HEIGHT 6'2"** SIGNING SCOUT William Bergolla/Marlon Roche/Ronnie Blanco **WEIGHT 190** ACQUIRED Signed as a free agent on July 31, 2017 YEAR CLUB ERA GS CG SHO SV ER HR HB BB-I SO WP BK 2018 DSL Rays 1 0 0 6.75 3 3 0 0 0 4.0 4 3 3 0 4-0 3 2019 DSL Rays 2 3.12 3 0 0 0 8.2 6 3 3 0 0 3-0 0 Minor League Totals 10 7-0

# GARCÍA, CARLOS / RIGHT-HANDED PITCHER

BATS Right BORN 11/28/98 in Samaná, DR THROWS Right RESIDES Samaná, DR

**HEIGHT 6'3"** SIGNING SCOUT Daniel Santana

**WEIGHT 185** ACQUIRED Signed as a free agent on December 19, 2017

YEAR	CLUB	W	L	ERA	G	GS	CG	SHO	SV	IP	Н	R	ER	HR	НВ	BB-I	SO	WP	BK
2018	DSL Rays 1	2	0	0.81	19	1	0	0	6	33.1	12	3	3	0	5	13-0	35	2	0
2019	GCL Rays	1	0	1.29	11	0	0	0	0	21.0	20	4	3	0	4	11-0	25	0	0
	Charlotte	1	0	0.00	2	0	0	0	0	4.1	1	0	0	0	2	1-0	6	0	0
Mino	r League Totals	4	0	0.92	32	1	0		6	58.2	33	7	6		11	25-0	66		

#### GASTON, SANDY / RIGHT-HANDED PITCHER

BATS Right BORN 12/16/01 in Matanzas, Cuba

THROWS Right RESIDES Santo Domingo, DR

HEIGHT 6'3" SIGNING SCOUT Carlos Rodriguez/Danny Santana WEIGHT 200 ACQUIRED Signed as a free agent on November 1, 2018

YEAR CLUB GS CG SHO 2019 GCL Rays 27.0 23 6.00 11 6 0 0 20

# GAU, CHRISTOPHER / RIGHT-HANDED PITCHER

BATS Left BORN 2/3/97 in Jacksonville, FL **THROWS Right** RESIDES Jacksonville, FL

**HEIGHT 6'2"** SIGNING SCOUT Brett Foley

ACQUIRED Selected in the 14th round of the 2018 Amateur Draft **WEIGHT 205** 

YEAR	CLUB	W	L	ERA	G	GS	CG	SHO	SV	IP	Н	R	ER	HR	НВ	BB-I	SO	WP	BK
2018	Princeton	5	1	2.92	13	0	0	0	0	24.2	21	10	8	3	1	7-0	30	3	1
2019	Bowling Green	0	1	36.00	2	0	0	0	0	1.0	3	4	4	0	0	2-0	2	4	0
	Hudson Valley	3	6	4.01	15	3	0	0	0	49.1	34	27	22	4	3	18-0	52	5	0
Minor	League Totals	8	8	4.08	30	3	0	0	0	75.0	58	41	34	7	4	27-0	84	12	<u> </u>

# GERONIMO, DARWIN / RIGHT-HANDED PITCHER

**BATS Right** BORN 3/24/00 in Santo Domingo, DR THROWS Right **RESIDES Santo Domingo, DR** 

**HEIGHT 6'2"** SIGNING SCOUT Daniel Santana

**WEIGHT 185** ACQUIRED Signed as a free agent on November 25, 2019

#### GIGLIOTTI, MICHAEL / OUTFIELDER

.429

.296 157

14 3

595 100 176

HEIGH	Left WS Left HT 6'1" HT 180	RESIGN	DES <b>D</b> ING S	4/96 i avie, l COUT I Via tr	FL Nick	Ham	ilton	(Ro	yals)		pte	mbe	r 12,	2020					
YEAR	CLUB	AVG	G	AB	R	Н	2B	3B	HR	RBI	SH	SF	НВ	BB-I	SO	SB	CS	GDP	OBP
2017	Burlington	.329	42	155	30	51	8	3	3	30	1	2	1	32-0	21	15	5	3	.442
	Lexington	.302	22	86	14	26	5	1	1	8	2	1	3	8-0	20	7	5	0	.378
2018	Lexington	.235	6	17	3	4	1	0	1	2	1	0	0	6-0	5	1	0	0	.435
2019	Lexington	.309	59	236	42	73	19	1	1	23	5	3	8	27-0	49	29	7	4	.394
	Wilmington	.184	24	87	8	16	2	1	0	5	2	0	2	8-0	23	5	3	2	.268

0

70 12

0 3-0 3

84-0 121

SLG .477 .419 .471 411 .230

.529 .500

0 1



AZL Royals

**Minor League Totals** 

#### GOBILLOT, JOE / LEFT-HANDED PITCHER

BATS Left
THROWS Left
HEIGHT 6'6"
BORN 6/3/98 in Houston, TX
RESIDES Houston, TX
SIGNING SCOUT Steve Ames

WEIGHT 225 ACQUIRED Selected in the 16th round of the 2019 Amateur Draft

YEAR CLUB G GS CG SHO RR-I SO SV BK 2019 GCL Rays 4.05 4 5 3 0 11-0 10 8

# GÓMEZ, YONATHAN / RIGHT-HANDED PITCHER

BATS **Right**THROWS **Right**BORN **8/17/01 in Valencia, VEN**RESIDES **Valencia, VEN** 

THROWS Right
HEIGHT 6'2"

RESIDES Valencia, VEN
SIGNING SCOUT Eddie Diaz/Jesus Valdez Jr.

WEIGHT 155 ACQUIRED Signed as a free agent on November 23, 2018

YEAR CLUB ERA G GS CG SHO SV ΙP Н ER ΗВ BB-I SO BK 2019 DSL Rays 2 0 3.58 32.2 28 18 0 15-0 18 13 26

# GONZÁLEZ, JOSÉ / RIGHT-HANDED PITCHER

BATS Right BORN 4/1/02 in Santo Domingo, DR
THROWS Right RESIDES Santo Domingo, DR

HEIGHT 6'3" SIGNING SCOUT Remmy Hernandez/Daniel Santana WEIGHT 175 ACQUIRED Signed as a free agent on July 2, 2018

YEAR CLUB **ERA** GS CG SHO SV ER HR HB BB-I SO WP BK DSL Rays 1 4.57 43.1 48 19-0

#### GOSS, JJ / RIGHT-HANDED PITCHER

BATS Right
THROWS Right
HEIGHT 6'3"

BORN 12/25/00 in Houston, TX
RESIDES Cypress, TX
SIGNING SCOUT Pat Murphy

WEIGHT 175 ACQUIRED Selected in Competitive Balance Round A of the 2019 Amateur Draft

**2020** Pitched in the Instructional League in October...ranked by *Baseball America* as the No. 11 prospect in the Rays system following the season. **PERSONAL** Selected out of Cypress Ranch (Texas) High School after going 11-2 with a 0.64 ERA (87.1-IP, 8-ER) and 147 SO as a senior...ranked by ESPN's Keith Law as the No. 14 overall player in the 2019 Amateur Draft...committed to Texas A&M University before signing with the Rays.

YEAR CLUB FRΔ G GS CG SHO ΙP FR HR RR-I SO WP BK 2019 GCL Ravs 5.82 17.0 19

# GREGORIO, OSMY / INFIELDER

BATS <b>Right</b>	BORN 5/27/98 in San Pedro de Macorís, DR
THROWS Right	RESIDES Boca Chica, DR
HEIGHT 6'2"	SIGNING SCOUT Emilio De Los Santos/Eddy Tol

HEIGHT 6'2" SIGNING SCOUT Emilio De Los Santos/Eddy Toledo (Mariners)
WEIGHT 175 ACQUIRED Via trade from Seattle on August 6, 2017

YEAR	CLUB	AVG	G	AB	R	Н	2B	3B	HR	RBI	SH	SF	HB	BB-I	SO	SB	CS	GDP	OBP	SLG
2016	DSL Mariners 1	.227	46	172	26	39	5	3	1	10	2	0	5	24-1	30	6	7	2	.338	.308
2017	Everett	.222	5	18	1	4	0	0	0	3	0	0	0	2-0	10	1	0	0	.300	.222
	AZL Mariners	.220	50	191	28	42	7	3	2	23	6	3	2	17-0	70	14	1	2	.286	.319
2018	Princeton	.245	39	143	25	35	6	2	3	21	1	2	4	15-0	31	6	2	4	.329	.378
2019	Bowling Green	.201	115	408	58	82	14	2	7	37	1	4	5	36-0	111	19	4	9	.272	.297
Minor	League Totals	.217	255	932	138	202	32	10	13	94	10	9	16	94-1	252	46	14	17	.297	.314

#### GROSS, ANDREW / RIGHT-HANDED PITCHER

BATS Right BORN 9/19/96 in Phoenix, AZ THROWS Right RESIDES Chandler, AZ **HEIGHT 6'4"** SIGNING SCOUT Jonathan Hall

**WEIGHT 195** ACQUIRED Selected in the 39th round of the 2019 Amateur Draft

YEAR CLUB G GS CG SHO SV ΙP BB-I SO WP ER HR HB 2019 Hudson Valley 3.41 20 0 0 0 29.0 28 17 11 11-4

# GUAIQUIRIAN, ÁNGEL / RIGHT-HANDED PITCHER

BATS Right BORN 3/21/03 in Barcelona, VEN

THROWS Right RESIDES Barcelona, VEN

HEIGHT 6'3" SIGNING SCOUT Carlos León/Juan Castillo/Federico Hernandez **WEIGHT 175** 

ACQUIRED Signed as a free agent on July 2, 2019

# GUZMÁN, CRISTIAN / RIGHT-HANDED PITCHER

BATS Right BORN 5/8/02 in Coro, VEN

THROWS Right RESIDES Coro, VEN

HEIGHT 5'11" SIGNING SCOUT Edward Rojas/Marlon Roche/William Bergolla **WEIGHT 155** ACQUIRED Signed as a free agent on October 17, 2018

# HAKANSON, JEFF / RIGHT-HANDED PITCHER

**BATS Right** BORN 8/4/98 in Tampa, FL

THROWS Right RESIDES Tampa, FL HEIGHT 6'0" SIGNING SCOUT Brett Foley

ACQUIRED Selected in the fifth round of the 2020 Amateur Draft **WEIGHT 185** 

# HALEY, JIM / INFIELDER

BORN 2/23/95 in Lansdowne, PA **BATS Right** THROWS Right RESIDES Upper Darby, PA

**HEIGHT 6'2"** SIGNING SCOUT Lou Wieben

ACQUIRED Selected in the 19th round of the 2016 Amateur Draft **WEIGHT 195** 

YEAR	CLUB	AVG	G	AB	R	Н	2B	3B	HR	RBI	SH	SF	HB	BB-I	SO	SB	CS	GDP	OBP	SLG
2016	Hudson Valley	.285	65	246	27	70	7	3	1	19	0	3	3	20-0	42	13	7	1	.342	.350
2017	Charlotte	.224	42	125	8	28	4	0	0	16	1	1	1	7-0	31	9	1	2	.269	.256
	Bowling Green	.320	27	100	9	32	6	0	1	14	0	3	2	4-0	17	2	0	1	.349	.410
2018	Bowling Green	.323	80	300	47	97	22	2	7	47	3	4	6	15-0	52	13	2	6	.363	.480
2019	Charlotte	.280	85	318	46	89	13	1	8	47	0	1	7	19-0	85	18	3	7	.333	.403
	Montgomery	.286	37	133	27	38	6	2	8	34	0	2	1	6-0	23	9	2	0	.317	.541
Minor	League Totals	.290	336	1222	164	354	58	8	25	177	-4	14	20	71-0	250	64	15	17	.335	.412

# HERNÁNDEZ, HERIBERTO / CATCHER + OUTFIELDER

BATS Right BORN 12/16/99 in Bonao, DR

THROWS Right RESIDES Bonao, DR

HEIGHT 6'1" SIGNING SCOUT Willy Espinal (Rangers)

WEIGHT 180 ACQUIRED Via trade from Texas on December 10, 2020

2020 Played in the Instructional League in October...acquired from the Rangers on Dec 10 in a six-player trade involving 1B/3B Nate Lowe...ranked by Baseball America as the No. 28 prospect in the Rays system following the season...ranked by FanGraphs as the No. 131 overall prospect in the minors. 2019 Spent most of the season with the AZL Rangers, but played 3 games with Short-A Spokane following an Aug 31 promotion...hit .345/.436/.635 (69-for-200) with 17 2B, 11 HR and 49 RBI in 53 games between the two levels...named to the Arizona League postseason All-Star Team...led the league with 48 RBI, 66 hits, 32 XBH and 124 total bases and ranked among league leaders in avg. (.344, 5th), doubles (17, tied for 2nd), home runs (11, tied for 2nd), on-base pct. (.433, 5th) and slugging pct. (.646, 3rd)...named to the Rangers Organizational All-Star Team by MLB.com and to the Rookie-level All-Star Team by Baseball America...ranked by Baseball America as the No. 20 prospect in the Rangers system following the season. 2018 Led the Dominican Summer League with 32 XBH...ranked 2nd with 12 HR, a .635 SLG and a 1.099 OPS and tied for 5th with 49 RBI. PERSONAL Signed by the Rangers on Dec 13, 2017 out of the Dominican Republic.

YE	AR CLUB	AVG	G	AB	R	Н	2B	3B	HR	RBI	SH	SF	НВ	BB-I	SO	SB	CS	GDP	OBP	SLG
20	18 DSL Rangers 2	.292	60	178	56	52	15	5	12	49	0	2	6	53-1	41	5	5	2	.464	.635
20	19 AZL Rangers	.344	50	192	42	66	17	4	11	48	0	1	4	27-1	57	3	3	4	.433	.646
	Spokane	.375	3	8	4	3	0	0	0	1	0	0	0	2-0	3	3	0	0	.500	.375
Mi	nor League Totals	.320	113	378	102	121	32	<del></del> 9	23	98	0	3	10	82-2	101	11	8	<del></del> 6	.450	.635

# HIOTT, GARRETT / OUTFIELDER

BATS Left
THROWS Right
HEIGHT 6'0"
BORN 7/7/97 in Margate, FL
RESIDES Deerfield Beach, FL
SIGNING SCOUT Brett Foley

BATS Picht

WEIGHT 185 ACQUIRED Selected in the 25th round of the 2019 Amateur Draft

YEAR	CLUB	AVG	G	AB	R	Н	2B	3B	HR	RBI	SH	SF	HB	BB-I	SO	SB	CS	GDP	OBP	SLG	
2019	Hudson Valley	.271	56	203	37	55	4	5		28	0	2	4	32-0	46	20	5	4	.378	.355	

# HOGAN, MILLER / RIGHT-HANDED PITCHER

RODN 7/18/06 in Wichita KS

THRO HEIGH	ws Right HT 6'2" HT 200	RES	SIDES	Olath SCOU ED Sel	e, KS ⊺ Mat	tt Ali:	son		und	of the 2	2018	Amat	eur l	Oraft					
YEAR	CLUB	W	L	ERA	G	GS	CG	SHO	SV	IP	Н	R	ER	HR	НВ	BB-I	SO	WP	BK
2018	Hudson Valley	2	4	4.76	11	8	0	0	0	34.0	34	18	18	3	2	8-0	32	1	0
2019	Charlotte	0	0	0.00	1	0	0	0	0	2.0	0	0	0	0	0	2-0	1	0	0
	Bowling Green	7	3	3.08	20	9	0	0	1	79.0	73	29	27	8	3	9-0	79	4	0
Minor	League Totals	9	7	3.52	32	17	0	0	1	115.0	107	47	45	11	5	19-0	112	- 5	



# HOLLIS, CONNOR / INFIELDER

BATS Right BORN 11/18/94 in Arlington, TX
THROWS Right RESIDES Arlington, TX

HEIGHT 5'10" RESIDES Arington, IX

WEIGHT 175 ACQUIRED Signed as a non-drafted free agent on June 22, 2018

YEAR	CLUB	AVG	G	AB	R	Н	2B	3B	HR	RBI	SH	SF	HB	BB-I	SO	SB	CS	GDP	OBP	SLG
2018	Princeton	.365	48	170	48	62	11	0	7	26	0	2	7	28-0	30	8	3	2	.469	.553
2019	Bowling Green	.281	41	153	28	43	13	2	4	18	0	2	7	13-0	33	4	1	6	.360	.471
	GCL Rays	.000	2	4	1	0	0	0	0	0	0	0	0	2-0	0	1	0	0	.333	.000
	Charlotte	.226	12	31	7	7	1	0	0	3	0	0	2	7-0	7	1	1	0	.400	.258
Mino	r League Totals	.313	103	358	84	112	25		11	47		4	16	50-0	70	14	5		.416	.486

#### **HUFFINS, ZACH** / OUTFIELDER

BATS Right BORN 6/16/99 in Winston Salem, NC

THROWS Right HEIGHT 6'2" RESIDES West Lafayette, IN SIGNING SCOUT David Hamlett

WEIGHT 185 ACQUIRED Selected in the 13th round of the 2019 Amateur Draft

 YEAR
 CLUB
 AVG
 G
 AB
 R
 H
 28
 3B
 HR
 RB
 SF
 HB
 BB-I
 SO
 SB
 CS
 GDP
 OBP
 SLG

 2019
 GCL Rays
 .272
 28
 92
 15
 25
 3
 3
 0
 7
 0
 0
 6-0
 24
 7
 1
 0
 .316
 .370

# HULSIZER, NIKO / OUTFIELDER

BATS Right BORN 2/1/97 in Mohnton, PA

THROWS Right RESIDES Mohnton, PA

HEIGHT 6'2" SIGNING SCOUT Marty Lamb (Dodgers)

WEIGHT 200 ACQUIRED Via trade from Los Angeles-NL on July 31, 2019

YEAR	CLUB	AVG	G	AB	R	Н	2B	3B	HR	RBI	SH	SF	НВ	BB-I	SO	SB	CS	GDP	OBP	SLG
2018	Ogden	.281	48	160	47	45	13	0	9	32	0	1	11	30-0	52	12	2	5	.426	.531
2019	Great Lakes	.268	58	209	46	56	17	1	15	49	0	2	8	37-3	75	4	1	0	.395	.574
	R. Cucamonga	.259	25	85	15	22	6	0	5	18	0	3	1	9-0	33	3	2	1	.327	.506
	GCL Rays	.111	4	9	0	1	0	0	0	1	0	0	0	2-0	4	0	1	0	.273	.111
	Charlotte	.235	9	34	4	8	2	0	1	4	0	1	0	4-0	11	0	1	1	.308	.382
Minor	Loague Totale	266	1///	407	112	122	20	1	20	104	_	7	20	22.2	175	10	7		204	<u> 527</u>

# INFANTE, DIEGO / OUTFIELDER

BATS Right BORN 10/22/99 in La Guaira, VEN

THROWS Right RESIDES La Guaira, VEN

HEIGHT 6'2" SIGNING SCOUT Juan Castillo/Marlon Roche/Ronnie Blanco

WEIGHT 195 ACQUIRED Signed as a free agent on July 2, 2016

YEAR	CLUB	AVG	G	AB	R	Н	2B	3B	HR	RBI	SH	SF	НВ	BB-I	SO	SB	CS	GDP	OBP	SLG
2017	DSL Rays 2	.255	43	161	25	41	10	2	0	15	1	0	0	14-0	33	10	1	4	.314	.342
2018	GCL Rays	.232	34	125	16	29	4	1	1	21	0	0	0	8-0	34	6	0	1	.278	.304
2019	Princeton	.288	61	240	37	69	14	1	12	52	0	1	5	16-0	71	4	1	3	.344	.504
Minor	League Totals	.264	138	526	78	139	28	4	13	88	1	1	- 5	38-0	138	20	2	<del></del> 8	.319	.407

# JAVIER, SEBASTIAN / RIGHT-HANDED PITCHER

BATS Right
THROWS Right
BORN 12/26/03 in Santo Domingo, DR
RESIDES Santo Domingo, DR

HEIGHT 6'0" RESIDES Santo Domingo, DR
SIGNING SCOUT Daniel Santana

WEIGHT 185 ACQUIRED Signed as a free agent on January 15, 2021



# JIMÉNEZ, ANTONIO / LEFT-HANDED PITCHER

BATS Left THROWS Left HEIGHT 5'11" **WEIGHT 145** 

BORN 5/6/01 in San Pedro de Macorís, DR RESIDES San Pedro de Macorís, DR SIGNING SCOUT Daniel Santana

ACQUIRED Signed as a free agent on June 14, 2018

YEAR	CLUB	W	L	ERA	G	GS	CG	SHO	SV	IP	Н	R	ER	HR	HB	BB-I	<b>SO</b>	WP	BK
2018	DSL Rays 1	3	1	2.89	11	0	0	0	1	18.2	17	7	6	0	1	13-0	20	5	0
2019	DSL Rays 2	2	2	2.90	14	13	0	0	0	62.0	44	28	20	0	10	30-0	68	18	0
Minor	League Totals	5	3	2.90	25	13	0	0	1	80.2	61	35	26	0	11	43-0	88	23	0

# JIMÉNEZ, ARISON / OUTFIELDER

BATS Right THROWS Right BORN 11/5/02 in Mao, DR

RESIDES Mao, DR

HEIGHT 5'10" SIGNING SCOUT Victor Torres/Daniel Santana **WEIGHT 155** ACQUIRED Signed as a free agent on July 2, 2019

# JIMÉNEZ, HUMBERTO / RIGHT-HANDED PITCHER

BATS Right THROWS Right BORN 9/29/01 in Barquisimeto, VEN

HEIGHT 6'2"

**RESIDES Barquisimeto, VEN** SIGNING SCOUT Carlos León

**WEIGHT 175** ACQUIRED Signed as a free agent on January 15, 2021

# JOHNSON, CHRISTIAN / OUTFIELDER

BATS Right THROWS Right HEIGHT 5'11"

BORN 6/4/01 in Jackson, MS RESIDES Clinton, MS

SIGNING SCOUT Rickey Drexler **WEIGHT 180** 

ACQUIRED Selected in the 19th round of the 2019 Amateur Draft

YEAR CLUB AVG 2B 3B HR RBI SH BB-I SO SB CS GDP OBP SLG GCL Rays .169 23 65 1-0 .185

# JOHNSON, DAHIANDY / OUTFIELDER

**BATS Left** THROWS Right HEIGHT 6'3' WEIGHT 200

BORN 9/25/99 in La Romana, DR RESIDES La Romana, DR SIGNING SCOUT Daniel Santana

ACQUIRED Signed as a free agent on August 11, 2017

YEAR CLUB AVG AB **2B** 3B HR RBI HB BB-I SO SB CS GDP OBP SLG 2018 DSL Ravs 2 .215 51 181 26 39 1 3 26 0 3 3 20-0 39 2 .300 .315 2019 DSL Rays 2 .268 62 235 39 63 10 2 51 0 3 4 32-0 42 5 3 3 .361 404 6 **Minor League Totals** .245 113 416 102 335

# JOHNSON, KALEO / INFIELDER

BATS Right
THROWS Right
HEIGHT 6'3"

BORN 8/26/96 in Hayward, CA
RESIDES San Leandro, CA
SIGNING SCOUT Paul Kirsch

WEIGHT 220 ACQUIRED Selected in the 32nd round of the 2018 Amateur Draft

YEAR	CLUB	AVG	G	AB	R	Н	2B	3B	HR	RBI	SH	SF	НВ	BB-I	SO	SB	CS	GDP	OBP	SLG
2018	GCL Rays	.311	47	167	32	52	13	2	7	25	0	2	13	13-0	33	4	3	5	.400	.539
	Hudson Valley	.265	9	34	5	9	1	0	1	8	0	1	2	3-0	10	0	0	0	.350	.382
2019	Bowling Green	.286	60	238	26	68	13	1	7	37	0	1	5	14-0	59	4	1	8	.337	.437
	Charlotte	.231	61	221	17	51	13	0	4	24	0	2	8	10-0	66	1	0	1	.286	.344
Minor	League Totals	.273	177	660	80	180	40	3	19	94	0	6	28	40-0	168	9	4	14	.338	.429

#### JOHNSON, SETH / RIGHT-HANDED PITCHER

BATS Right
THROWS Right
HEIGHT 6'1"

BORN 9/19/98 in Concord, NC
RESIDES Port Charlotte, FL
SIGNING SCOUT Joe Hastings

WEIGHT 195 ACQUIRED Selected in Competitive Balance Round A of the 2019 Amateur Draft

**2020** Pitched in the Instructional League in October...ranked by *Baseball America* as the No. 18 prospect in the Rays system following the season. **2019** Split his first professional season between the GCL Rays and Rookie-level Princeton, going 0-1 with a 2.12 ERA (17-IP, 4-ER) in 9 starts. **PERSONAL** Selected out of Campbell University, and was the highest draft selection in program history...ranked by *Baseball America* as the No. 28 overall player in the 2019 Amateur Draft...spent his first two seasons at Louisburg (N.C.) Junior College, primarily as a shortstop.

YEAR	CLUB	W	L	ERA	G	GS	CG	SHO	SV	IP	Н	R	ER	HR	HB	BB-I	SO	WP	BK
2019	GCL Rays	0	0	0.00	5	5	0	0	0	10.0	7	0	0	0	0	2-0	7	1	0
	Princeton	0	1	5.14	4	4	0	0	0	7.0	10	5	4	0	0	1-0	9	0	0
Minor	League Totals	0	1	2.12	9	9	0	0	0	17.0	17	- 5	4		0	3-0	16	1	

# KIMURA, IGOR / RIGHT-HANDED PITCHER

BATS **Right**THROWS **Right**HEIGHT **6'1"**BORN **4/14/99 in Maringá, Brazil**RESIDES **Maringá, Brazil**SIGNING SCOUT **Tiago Campos** 

WEIGHT 205 ACQUIRED Signed as a free agent on July 24, 2018

YEAR	CLUB	W	L	ERA	G	GS	CG	SHO	SV	IP	Н	R	ER	HR	HB	BB-I	SO	WP	BK
2018	DSL Rays 2	0	0	0.00	4	0	0	0	2	7.0	1	0	0	0	0	1-0	9	0	0
2019	DSL Rays 2	3	2	3.29	16	8	0	0	0	54.2	47	21	20	0	3	19-0	47	10	0
Minor	League Totals	3	2	2.92	20	8	0	0	2	61.2	48	21	20	0	3	20-0	56	10	

# KINAMON, DUKE / INFIELDER

BATS Right
THROWS Right
HEIGHT 5'10"

BORN 9/4/96 in Fairfield, CA
RESIDES Peachtree City, GA
SIGNING SCOUT Alan Hull

WEIGHT 190 ACQUIRED Selected in the 24th round of the 2019 Amateur Draft

YEAR	CLUB	AVG	G	AB	R	Н	2B	3B	HR	RBI	SH	SF	HB	BB-I	SO	SB	CS	GDP	OBP	SLG
2019	Hudson Valley	.000	1	2	1	0	0	0	0	0	0	0	0	1-0	1	0	0	0	.333	.000
	GCL Rays	.130	9	23	3	3	0	0	0	2	0	0	1	2-0	8	0	0	0	.231	.130
Minor	League Totals	.120	10	25	4	3	0	0		2	0	0	1	3-0	9	0	0		.241	.120



# KING, PEDRO / RIGHT-HANDED PITCHER

BORN 10/10/99 in Samaná, DR BATS Right THROWS Right RESIDES Samaná, DR

HEIGHT 6'5' SIGNING SCOUT Daniel Santana

**WEIGHT 170** ACQUIRED Signed as a free agent on October 13, 2017

YEAR CLUB GS CG SHO HR RR-I WP FRΔ G SV ER HB SO BK 2018 DSL Rays 1 0 0 2.08 14 0 0 0 26.0 20 9 2 10-0 23 5 0 6 6 2019 DSL Rays 2 3 2 2.54 15 9 0 0 0 49.2 41 19 14 2 5 26-0 40 4 0 Minor League Totals 2.38 75.2 28 36-0 0

#### LABOSKY, JACK / RIGHT-HANDED PITCHER

**BATS Right** BORN 7/19/96 in Clovis, CA THROWS Right RESIDES Murdock, FL HEIGHT 6'3" SIGNING SCOUT Joe Hastings

WEIGHT 230 ACQUIRED Selected in the 22nd round of the 2018 Amateur Draft

YEAR	CLUB	W	L	ERA	G	GS	CG	SHO	SV	IP	Н	R	ER	HR	HB	BB-I	SO	WP	BK
2018	Hudson Valley	3	2	2.63	17	0	0	0	3	37.2	37	14	11	2	0	5-0	34	1	0
2019	Charlotte	3	6	2.62	33	1	0	0	5	65.1	62	24	19	3	0	7-0	50	0	0
Minor	Leanue Totals	- 6	8	2.62	50	1			- 8	103.0	00	38	30		_	12.0	8/1		_

## LANTIGUA, ALBERT / CATCHER

BATS Left BORN 10/9/99 in Santo Domingo, DR THROWS Right **RESIDES Santo Domingo, DR HEIGHT 5'9"** SIGNING SCOUT Daniel Santana

**WEIGHT 160** ACQUIRED Signed as a free agent on January 17, 2019

YEAR CLUB ΔVG 2B 3B HR RBI SH SF HB RR-I SO ORP G ΔR R Н SB CS GDP SLG 2019 DSL Rays 1 .079 14 4-0

# LARA, JEREMI / OUTFIELDER

BATS Right BORN 10/4/02 in Santo Domingo, DR RESIDES Boca Chica, DR

THROWS Right HEIGHT 6'2" SIGNING SCOUT Daniel Santana

**WEIGHT 190** ACQUIRED Signed as a free agent on July 2, 2019

# LASORSA, JOE / LEFT-HANDED PITCHER

BATS Left BORN 4/29/98 in Jamaica, NY THROWS Left RESIDES Katonah, NY **HEIGHT 6'5"** SIGNING SCOUT Zach Clark **WEIGHT 215** 

ACQUIRED Selected in the 18th round of the 2019 Amateur Draft

YEAR	CLUB	W	L	ERA	G	GS	CG	SHO	SV	IP	н	R	ER	HR	нв	BB-I	50	WP	BK	
2019	Hudson Valley	5	3	2.23	17	0	0	0	1	36.1	29	13	9	2	1	9-1	30	3	0	

# LEE, NICK / RIGHT-HANDED PITCHER

BATS **Right**THROWS **Right**BORN **2/10/97 in Sulphur, LA**RESIDES **Nokomis, FL** 

HEIGHT 6'5" SIGNING SCOUT Rickey Drexler

WEIGHT 195 ACQUIRED Selected in the ninth round of the 2018 Amateur Draft

YEAR	CLUB	W	L	ERA	G	GS	CG	SHO	SV	IP	Н	R	ER	HR	НВ	BB-I	SO	WP	BK
2018	Hudson Valley	1	1	9.42	9	2	0	0	0	14.1	17	16	15	0	4	15-0	12	5	0
2019									Inj	ured-Did	Not Pit	ch							

# LEÓN, LUIS / CATCHER

BATS Switch BORN 9/10/98 in Maracay, VEN

THROWS Right RESIDES Mariara, VEN

HEIGHT 6'0" SIGNING SCOUT Marlon Roche/Ronnie Blanco
WEIGHT 175 ACQUIRED Signed as a free agent on July 2, 2015

				_			_			-										
YEAR	CLUB	AVG	G	AB	R	Н	2B	3B	HR	RBI	SH	SF	НВ	BB-I	SO	SB	CS	GDP	OBP	SLG
2016	DSL Rays 1	.227	55	207	23	47	12	1	1	24	1	1	1	20-0	39	3	3	3	.297	.309
2017	GCL Rays	.205	49	185	24	38	8	2	1	14	3	0	0	12-1	28	7	1	5	.254	.286
2018	GCL Rays	.230	40	148	17	34	5	0	2	14	0	0	1	21-0	26	2	3	4	.329	.304
	Princeton	.250	1	4	3	1	0	0	0	0	0	0	1	1-0	1	0	0	0	.500	.250
2019	Princeton	.341	43	173	29	59	12	1	5	30	0	1	1	11-0	40	0	0	5	.382	.509
	Hudson Valley	.125	3	8	0	1	1	0	0	0	0	0	0	1-0	1	0	0	1	.222	.250
Minor	League Totals	.248	191	725	96	180	38	4	9	82	4	2	4	66-1	135	12	7	18	.314	.349

# LEÓN, MAICOR / LEFT-HANDED PITCHER

BATS Left BORN 3/6/01 in Güigüe, VEN
THROWS Left RESIDES Güigüe, VEN

HEIGHT 5'9" SIGNING SCOUT William Bergolla/Marlon Roche/Ronnie Blanco

WEIGHT 165 ACQUIRED Signed as a free agent on July 3, 2017

YEAR CLUB ERA G GS CG SHO SV ΙP н ER HR HB BB-I SO WP BK 0 4.1 5 5 5 2018 DSL Ravs 2 0 10.38 4 3 0 0 0 1 2-0 1 7 17.0 4-0 2 2019 DSL Rays 1 1.59 7 Λ Λ 0 13 4 3 12 2 1 3 **Minor League Totals** 3.38 21.1 6-0

# LEÓN, YONATHAN / INFIELDER

BATS Right
THROWS Right
HEIGHT 6'0"

BORN 10/18/02 in Miranda, VEN
RESIDES Miranda, VEN
SIGNING SCOUT William Bergolla

WEIGHT 155 ACQUIRED Signed as a free agent on July 2, 2019

# LOPEZ, JACOB / LEFT-HANDED PITCHER

BATS Left
THROWS Left
HEIGHT 6'4"
BORN 3/11/98 in Grenada Hills, CA
RESIDES Saugus, CA
SIGNING SCOUT Charles Fick (Giants)

WEIGHT 235 ACQUIRED Via trade from San Francisco on July 31, 2019

YEAR	CLUB	W	L	ERA	G	GS	CG	SHO	SV	IP	Н	R	ER	HR	HB	BB-I	SO	WP	BK
2018	AZL Giants	1	1	1.42	9	4	0	0	0	25.1	18	4	4	2	0	6-0	34	0	0
2019	Salem-Keizer	2	3	3.02	9	9	0	0	0	41.2	41	17	14	2	4	7-0	39	3	0
	Hudson Valley	2	0	2.40	3	3	0	0	0	15.0	8	4	4	2	0	4-0	18	0	0
Minor	r League Totals	5	4	2.41	21	16	0	0	0	82.0	67	25	22	6	4	17-0	91	3	0



# LÓPEZ, JANICK / RIGHT-HANDED PITCHER

BORN 4/24/99 in Maracay, VEN BATS Right THROWS Right RESIDES Palo Negro, VEN

**HEIGHT 6'3"** SIGNING SCOUT Marlon Roche/Ronnie Blanco

**WEIGHT 185** ACQUIRED Signed as a free agent on November 21, 2016

YEAR	CLUB	W	L	ERA	G	GS	CG	SHO	SV	IP	Н	R	ER	HR	HB	BB-I	SO	WP	BK
2017	DSL Rays 2	4	1	7.71	15	0	0	0	0	23.1	25	23	20	3	4	24-0	16	11	0
2018	DSL Rays 1	0	3	3.19	14	14	0	0	0	53.2	46	26	19	2	3	36-0	36	11	0
2019	DSL Rays 2	2	2	10.67	9	1	0	0	0	14.1	21	20	17	1	1	13-0	17	9	0
Minor	League Totals	6	6	5.52	38	15	0	0	0	91.1	92	69	56	6	8	73-0	69	31	

# LÓPEZ, JOHAN / INFIELDER

BATS Right BORN 7/28/00 in San Felipe, VEN

THROWS Right RESIDES San Felipe, VEN HEIGHT 5'10" SIGNING SCOUT Marlon Roche/Ronnie Blanco

**WEIGHT 165** ACQUIRED Signed as a free agent on August 1, 2016

YEAR CLUB CS GDP AVG AB R Н 2B 3B HR RBI SH SF BB-I SO SB OBP SLG 2017 DSL Rays 1 .219 59 201 24 44 9 13 0 7 17-0 41 11 6 .302 .289 2018 .240 52 183 35 44 12 2 23 3 8 20-0 28 5 .336 .339 DSL Rays 1 0 12 6 6 2019 DSL Rays 2 .357 30 126 39 45 7 28 1 n 4 16-0 12 24 4 2 445 .548 .279 .396 GCL Rays 34 111 20 31 6 2 12 3 2 2 12-0 8 2 .354 Minor League Totals .264 164 65-0 .375 175 621 118 34 10 76 12 89 49 .351

# LÓPEZ, JOSÉ / LEFT-HANDED PITCHER

**BATS Left** BORN 2/15/99 in Santo Domingo, DR

THROWS Left **RESIDES Santo Domingo, DR** 

**HEIGHT 6'1"** SIGNING SCOUT Miguel Richardson/Daniel Santana WEIGHT 200 ACQUIRED Signed as a free agent on October 28, 2016

YEAR	CLUB	W	L	ERA	G	GS	CG	SHO	SV	IP	Н	R	ER	HR	НВ	BB-I	SO	WP	BK
2017	DSL Rays 2	2	5	3.08	15	4	0	0	0	38.0	21	19	13	1	6	28-0	38	8	2
2018	GCL Rays	3	1	2.28	11	7	0	0	0	43.1	44	20	11	2	2	17-0	36	8	0
2019	Princeton	4	3	2.54	12	12	0	0	0	49.2	42	23	14	3	0	23-0	55	6	1
Minor	League Totals	9	9	2.61	38	23	0	0	0	131.0	107	62	38	6	8	68-0	129	22	3

# LUGO, AUDRY / RIGHT-HANDED PITCHER

BORN 10/29/98 in San Cristobal, DR BATS Right

RESIDES San Cristobal, DR THROWS Right

HEIGHT 5'11" SIGNING SCOUT Victor Torres/Daniel Santana

**WEIGHT 160** ACQUIRED Signed as a free agent on September 5, 2018

YEAR	CLUB	W	L	ERA	G	GS	CG	SHO	SV	IP	Н	R	ER	HR	НВ	BB-I	SO	WP	BK
2019	DSL Rays 1	0	0	1.54	6	0	0	0	2	11.2	5	3	2	0	1	3-0	10	3	0
	GCL Rays	1	0	2.59	12	0	0	0	2	24.1	19	9	7	2	3	10-0	29	3	0
	Hudson Valley	0	0	0.00	1	0	0	0	0	2.0	2	0	0	0	0	1-0	2	0	0
Minor	League Totals	1	0	2.13	19	0	0	0	4	38.0	26	12	9	2	4	14-0	41	6	<u> </u>



# MANZUETA, ONEILL / OUTFIELDER

BATS Right
THROWS Right
HEIGHT 6'0"
SIGNING SCOUT Daniel Santana
BORN 2/7/01 in Santo Domingo, DR
RESIDES Santo Domingo, DR
SIGNING SCOUT Daniel Santana

WEIGHT 190 ACQUIRED Signed as a free agent on April 13, 2018

YEAR	CLUB	AVG	G	AB	R	Н	2B	3B	HR	RBI	SH	SF	НВ	BB-I	SO	SB	CS	GDP	OBP	SLG
2018	DSL Rays 1	.224	47	161	28	36	7	1	4	25	0	0	3	33-1	43	5	2	4	.365	.354
2019	DSL Rays 2	.296	31	115	29	34	11	3	3	20	0	2	4	17-0	31	5	2	2	.399	.522
	GCL Rays	.202	31	99	13	20	8	2	0	8	0	1	2	7-0	26	2	1	4	.266	.323
Mino	League Totals	.240	109	375	70	90	26	6	7	53	0	3	<del></del> 9	57-1	100	12	5	10	.351	.397

# MARTE, JELFRY / INFIELDER

BATS **Switch**THROWS **Right**RESIDES **La Vega, DR** 

HEIGHT 5'11" SIGNING SCOUT Daniel Santana

WEIGHT 165 ACQUIRED Signed as a free agent on December 18, 2017

YEAR	CLUB	AVG	G	AB	R	Н	2B	3B	HR	RBI	SH	SF	НВ	BB-I	SO	SB	CS	GDP	OBP	SLG
2018	GCL Rays	.281	43	153	16	43	3	1	0	14	4	0	2	6-0	26	7	4	0	.317	.314
2019	Princeton	.188	45	176	24	33	4	1	0	9	3	1	6	16-0	54	2	5	2	.276	.222
	GCL Rays	.316	6	19	2	6	0	3	0	7	0	0	0	2-0	7	0	0	0	.381	.632
Minor	League Totals	.236	94	348	42	82	7	5	0	30	7	1	8	24-0	87	9	9	2	.299	.284

# MARTÍNEZ. PEDRO / INFIELDER

BATS Switch
THROWS Right
BORN 1/28/01 in Porlamar, VEN
RESIDES Margarita, VEN

HEIGHT 5'11" SIGNING SCOUT Hector Ortega/Louie Eljaua/Julio Figueroa (Cubs)
WEIGHT 165 ACQUIRED Via trade from Chicago-NL on September 6, 2020

2020 Acquired from the Cubs on Sep 10 as one of the players to be named in the José Martínez trade and added to the 60-man player pool...played in the Instructional League in October...played 5 games for the Bravos de Margarita in the Venezuelan Winter League...ranked by Baseball America as the No. 27 prospect in the Rays system following the season. 2019 Hit .311 (64-for-206) with 2 HR, 24 RBI and 19 SB in 54 games between two levels...ranked by Baseball America as the No. 16 prospect in the Cubs system following the season. 2018 Named to the Dominican Summer League midseason All-Star Team. PERSONAL Signed by the Cubs on May 14. 2018 out of Venezuela.

YEAR	CLUB	AVG	G	AB	R	Н	2B	3B	HR	RBI	SH	SF	НВ	BB-I	SO	SB	CS	GDP	OBP	SLG
2018	DSL Cubs 2	.310	54	197	37	61	3	5	2	25	2	0	3	26-1	26	31	9	1	.398	.406
2019	AZL Cubs 1	.352	27	108	12	38	6	3	2	17	1	0	0	12-0	27	8	5	5	.417	.519
	Eugene	.265	27	98	15	26	2	3	0	7	0	0	2	12-0	36	11	5	1	.357	.347
Mino	r League Totals	.310	108	403	64	125	11	11	4	49	<del></del> 3	0	5	50-1	89	50	19		.393	.422

# MARTÍNEZ, RAUDELIS / CATCHER

BATS Left BORN 5/30/02 in Santa Clara, Cuba THROWS Right RESIDES San Pedro de Macorís, DR

HEIGHT 5'11" SIGNING SCOUT Remmy Hernandez/Daniel Santana
WEIGHT 185 ACQUIRED Signed as a free agent on September 16, 2020



# MARTÍNEZ, YUNIOR / OUTFIELDER

BATS Switch BORN 12/24/98 in Santiago, DR

THROWS **Right** RESIDES **Santiago, DR** 

HEIGHT 6'1" SIGNING SCOUT Victor Torres/Daniel Santana

WEIGHT 165 ACQUIRED Signed as a free agent on November 18, 2015

YEAR	CLUB	AVG	G	AB	R	Н	2B	3B	HR	RBI	SH	SF	НВ	BB-I	SO	SB	CS	GDP	OBP	SLG
2016	DSL Rays 1	.219	47	187	36	41	8	1	0	10	1	1	6	18-0	45	14	5	0	.307	.273
2017	DSL Rays 1	.265	50	189	25	50	1	2	1	5	2	0	3	10-1	52	35	13	1	.312	.307
2018	GCL Rays	.255	41	149	24	38	7	2	1	10	2	0	2	10-1	39	8	5	3	.311	.349
2019	Princeton	.265	41	151	23	40	5	3	5	22	0	1	1	4-0	44	10	5	1	.287	.437
Minor	League Totals	.250	179	676	108	169	21	8	7	47	- 5	2	12	42-2	180	67	28		.305	.336

#### MATEO, ISRAEL / RIGHT-HANDED PITCHER

BATS Right BORN 11/22/01 in San Pedro de Macorís, DR

THROWS Right RESIDES San Pedro de Macorís, DR

HEIGHT 5'11" SIGNING SCOUT Remmy Hernandez/Daniel Santana
WEIGHT 135 ACQUIRED Signed as a free agent on November 6, 2019

# McGEE, EASTON / RIGHT-HANDED PITCHER

BATS Right BORN 12/26/97 in Hopkinsville, KY

THROWS Right RESIDES Hopkinsville, KY
HEIGHT 6'7" RESIDES HOPKINSVILLE, KY
SIGNING SCOUT James Bonnici

WEIGHT 220 ACQUIRED Selected in the fourth round of the 2016 Amateur Draft

YEAR	CLUB	W	L	ERA	G	GS	CG	SHO	SV	IP	Н	R	ER	HR	НВ	BB-I	SO	WP	BK
2016	GCL Rays	1	1	3.09	6	4	0	0	0	23.1	19	8	8	1	2	8-0	14	2	0
2017	Princeton	1	3	4.30	11	11	0	0	0	52.1	70	27	25	6	2	7-0	29	3	1
2018	Hudson Valley	7	3	5.23	13	13	0	0	0	63.2	73	39	37	4	2	13-0	37	2	1
2019	Bowling Green	7	5	3.67	24	22	0	0	0	125.0	129	57	51	13	3	25-1	95	3	0
Minor	League Totals	16	12	4.12	54	50	0	0	0	264.1	291	131	121	24	9	53-1	175	10	2

#### McGOWAN, JACSON / INFIELDER

BATS Right BORN 6/18/97 in Indianapolis, IN

THROWS Right RESIDES Avon, IN

HEIGHT 6'3" SIGNING SCOUT James Bonnici

WEIGHT 210 ACQUIRED Selected in the 11th round of the 2018 Amateur Draft

YEAR	CLUB	AVG	G	AB	R	Н	2B	3B	HR	RBI	SH	SF	НВ	BB-I	SO	SB	CS	GDP	OBP	SLG
2018	Hudson Valley	.269	59	212	30	57	8	2	2	39	0	9	2	30-0	65	1	0	6	.352	.354
2019	Hudson Valley	.244	67	238	23	58	17	1	2	43	0	5	1	39-0	77	6	1	6	.346	.349
Minor	League Totals	.256	126	450	53	115	25	3	4	82		14	3	69-0	142	7		12	.349	.351

# McKENDRY, EVAN / RIGHT-HANDED PITCHER

BATS <b>Right</b>	BORN 2/6/98 in Pembroke Pines, FL
THROWS Right	RESIDES Pembroke Pines, FL
HEIGHT 6'4"	SIGNING SCOUT Victor Rodriguez

WEIGHT 205 ACQUIRED Selected in the ninth round of the 2019 Amateur Draft

YEAR	CLUB	W	L	ERA	G	GS	CG	SHO	SV	IP	Н	R	ER	HR	HB	BB-I	SO	WP	BK
2019	GCL Rays	0	0	0.00	2	2	0	0	0	4.0	1	0	0	0	1	0-0	2	0	0
	Hudson Valley	4	1	1.60	9	7	0	0	0	39.1	38	10	7	1	3	4-0	43	3	0
Minor	League Totals	4	1	1.45	11	9	0	0	0	43.1	39	10	7	1	4	4-0	45	3	0



#### MEAD, CURTIS / INFIELDER

BATS Right BORN 10/26/00 in Adelaide, Australia

THROWS Right RESIDES Adelaide, Australia

HEIGHT 6'2" SIGNING SCOUT Howard Norsetter/Roberto Aquino/Derrick Chung (Phillies)

WEIGHT 170 ACQUIRED Via trade from Philadelphia on November 20, 2019

VEAR CITIE 3B HR RBI SH SO SB CS GDP SIG Н 2B SF HB BB-I ORP AB 2018 GCL Phillies West .167 2 6 1 1 0 0 0 0 0 0 0-0 0 0 0 .167 .167 n 2019 GCL Phillies East 285 44 158 26 45 12 2 4 19 1 0 3 13-0 23 4 3 .351 462 6 Minor League Totals .280 164 46 13-0 23 344 .451

# MEJÍA, SAMUEL / RIGHT-HANDED PITCHER

BATS **Right** BORN **6/17/02 in La Altagracia, DR** 

THROWS **Right**HEIGHT **6'1"**RESIDES **La Altagracia**, **DR**SIGNING SCOUT **Daniel Santana** 

WEIGHT 160 ACQUIRED Signed as a free agent on September 4, 2019

# MELENDEZ, KEVIN / CATCHER

BATS Right BORN 3/15/00 in Caguas, PR

THROWS Right RESIDES Caguas, PR

HEIGHT 5'10" SIGNING SCOUT Victor Rodriguez

WEIGHT 200 ACQUIRED Selected in the 12th round of the 2018 Amateur Draft

YEAR CLUB AVG ΔR 2R 3B HR RBI SH RR-I SO SB CS GDP OBP SLG 2018 216 97 21 29 .322 .289 GCL Rays 31 17 Δ 0 12 0 2 Δ 12-0 2 2 2019 Princeton .215 39 144 15 31 7 0 5 25 0 0 1 7-0 48 2 0 4 .257 .368 **Minor League Totals** .216 70 241 32 52 11 n 5 19-0 .285 .336

#### MELO, FERNANDO / LEFT-HANDED PITCHER

BATS Left BORN 12/31/99 in La Romana, DR

THROWS Left RESIDES La Romana, DR

HEIGHT 6'6" SIGNING SCOUT Daniel Santana

WEIGHT 200 ACQUIRED Signed as a free agent on May 9, 2017

YEAR CLUB W ERA G GS CG SHO SV ΙP Н R ER HR HB BB-I SO WP вк 2017 DSL Ravs 2 35.10 5 0 0 0 3.1 11 17 13 0 3 7-0 2 9 0 2018 DSL Rays 2 1 4 5.82 14 10 0 0 0 38.2 25 3 4 37-0 14 2 36 33 31 2019 GCL Rays 21.0 Q 4 29 11 0 0 0 0 14 12 1٨ Λ 3 16-0 18 0 30 10 63.0 **Minor League Totals** 6.86 60-0

# MERCADO, MICHAEL / RIGHT-HANDED PITCHER

BATS Right BORN 4/15/99 in Greenville, SC

THROWS **Right**HEIGHT **6'4"**RESIDES **San Diego, CA**SIGNING SCOUT **Jaime Jones** 

WEIGHT 165 ACQUIRED Selected in the second round of the 2017 Amateur Draft

YEAR CLUB ERA G GS CG SHO ΙP Н R ER HR ΗВ BB-I SO WP BK 2017 GCL Rays 0 n 1.69 8 8 n n n 21 1 21 4 4 1 n 4-0 14 4 0 2018 Hudson Valley 1 2 5.22 11 11 0 0 n 50.0 55 34 29 6 1 16-0 38 4 0 2019 Injured-Did Not Pitch **Minor League Totals** 1 2 4.16 19 19 0 71.1 76 20-0 0



Minor League Players

### MERIÑO, PATRICK / OUTFIELDER

BATS Right

BORN 8/13/98 in La Habana, Cuba

THROWS Right RESIDES Juan Dolio, DR
HEIGHT 6'2" RESIDES Juan Dolio, DR
SIGNING SCOUT Remmy Herr

HEIGHT 6'2" SIGNING SCOUT Remmy Hernandez/Daniel Santana WEIGHT 215 ACQUIRED Signed as a free agent on June 15, 2019

YEAR CLUB BB-I SO CS GDP SLG R Н 2B 3B HR RBI SH SF HB 2019 DSL Rays 2 .255 29 30 25 0 8 17 0 23-0 28 .426 .561

### MEZA, JULIO / CATCHER

BATS Right
THROWS Right
HEIGHT 6'0"

BORN 5/4/99 in Barquisimeto, VEN
RESIDES Barquisimeto, VEN
SIGNING SCOUT Marlon Roche

WEIGHT 165 ACQUIRED Signed as a free agent on March 27, 2017

YEAR	CLUB	AVG	G	AB	R	Н	2B	3B	HR	RBI	SH	SF	HB	BB-I	SO	SB	CS	GDP	OBP	SLG
2017	DSL Rays 2	.216	37	116	16	25	8	1	0	8	3	1	6	12-0	15	1	2	3	.319	.302
2018	DSL Rays 1	.306	47	170	30	52	9	1	1	26	3	3	5	9-0	25	5	5	1	.353	.388
2019	GCL Rays	.237	39	139	11	33	4	1	0	16	1	4	5	5-0	28	0	0	4	.281	.281
Minor	League Totals	.259	123	425	57	110	21	3	1	50	7	8	16	26-0	68	6	7	8	.320	.329

### MILLAN, SANTIAGO / OUTFIELDER

BATS Right
THROWS Right
HEIGHT 6'2"

BORN 5/27/03 in Porlamar, VEN
RESIDES Porlamar, VEN
SIGNING SCOUT William Bergolla

WEIGHT 175 ACQUIRED Signed as a free agent on September 11, 2019

### MOATS, DALTON / LEFT-HANDED PITCHER

BATS Left
THROWS Left
HEIGHT 6'3"
BURN 5/24/95 in Kansas City, MO
RESIDES Kansas City, MO
RESIDES Kansas City, MO
SIGNING SCOUT Rickey Drexler
ACQUIRED Selected in the 15th roun

WEIGHT 210 ACQUIRED Selected in the 15th round of the 2016 Amateur Draft

YEAR	CLUB	W	L	ERA	G	GS	CG	SHO	SV	IP	Н	R	ER	HR	HB	BB-I	SO	WP	BK
2016	Princeton	3	2	2.40	17	0	0	0	2	30.0	34	13	8	2	1	5-0	29	1	1
2017	Bowling Green	0	0	1.21	12	0	0	0	2	22.1	14	3	3	1	0	2-0	27	1	0
	Charlotte	6	1	2.21	25	0	0	0	11	40.2	25	10	10	2	1	10-2	26	2	0
2018	Montgomery	2	3	5.34	41	10	0	0	0	62.1	58	41	37	12	1	29-0	65	5	1
2019	Montgomery	2	3	3.17	42	2	0	0	6	65.1	60	30	23	8	1	24-4	62	4	0
Minor	League Totals	13	9	3.30	137	12	0	0	21	220.2	191	97	81	25	4	70-6	209	13	2

### MOLINA, ANTHONY / RIGHT-HANDED PITCHER

BATS Right
THROWS Right
HEIGHT 6'1"
BORN 1/12/02 in San Joaquin, VEN
RESIDES San Joaquin, VEN
SIGNING SCOUT William Bergolla

WEIGHT 170 ACQUIRED Signed as a free agent on July 2, 2018

YEAR	CLUB	W	L	ERA	G	GS	CG	SHO	SV	IP	Н	R	ER	HR	НВ	BB-I	SO	WP	BK
2019	DSL Rays 1	2	3	3.23	14	8	0	0	0	53.0	66	30	19	1	0	9-0	31	5	0



### MONCADA, LUIS / LEFT-HANDED PITCHER

BATS Left BORN 2/28/98 in Ciudad Ojeda, VEN
THROWS Left RESIDES Ciudad Ojeda, VEN

HEIGHT 6'1" SIGNING SCOUT Euclides Vargas/Ronnie Blanco
WEIGHT 150 ACQUIRED Signed as a free agent on March 27, 2015

YEAR CLUB	w	L	ERA	G	GS	CG	SHO	SV	IP	Н	R	ER	HR	НВ	BB-I	SO	WP	вк
2015 VSL Rays	3	1	6.95	14	0	0	0	0	22.0	33	24	17	1	4	15-0	14	3	1
2016 DSL Rays 2	0	6	2.19	14	14	0	0	0	61.2	49	21	15	1	1	29-0	51	10	1
2017 Princeton	4	2	5.59	13	6	0	0	0	38.2	46	27	24	6	3	18-0	28	7	0
2018 Princeton	3	1	3.13	11	9	0	0	0	46.0	34	17	16	2	0	18-0	53	8	1
2019								Inju	red–Did I	Not Pit	ch							
Minor League Totals	10	10	3.85	52	29	0		0	168.1	162	89	72	10	8	80-0	146	28	3

### MOORE, STEFFON / LEFT-HANDED PITCHER

BATS Left BORN 6/25/97 in West Point, MS THROWS Left RESIDES West Point, MS HEIGHT 6'3" SIGNING SCOUT Rickey Drexler **WEIGHT 185** ACQUIRED Selected in the 26th round of the 2018 Amateur Draft YEAR CLUB ERA G GS CG SHO ER HR ΗВ BB-I SO WP вк 2018 GCL Rays n n 0.00 3 0 0 n 1 5 1 2 1 0 n n 0-0 6 2 0 8 2 3

n 2.31 23.1 11-0 0 Princeton 6 0 Λ 7.1 Q 2 Q.N 2 0 2019 **Bowling Green** n 1 11 05 5 1 Λ 17 15 2 12 Hudson Valley 5.68 17 0 0 0 2 31.2 28 21 20 25-0 41 45 35 15 **Minor League Totals** 4.66 45-0 86

### MOSS, ADDISON / RIGHT-HANDED PITCHER

BATS Right BORN 9/10/97 in Virginia Beach, VA

THROWS Right RESIDES Spring, TX

HEIGHT 6'1" SIGNING SCOUT Pat Murphy

WEIGHT 195 ACQUIRED Selected in the 37th round of the 2019 Amateur Draft

VEAR CITIE w FRΔ G GS CG SHO HR IP FR HR RR-I SO WP BK 2019 GCL Rays 0 0.00 1 0 0 0 0 1.1 0 0 0 0 0-0 3 0 Princeton 0 0 5.68 5 0 0 0 2 6.1 5 4 2 1 2-0 11 0 4.70 2 7.2 **Minor League Totals** 6 0 0 2-0 14 2 0

### MUFFLEY, JORDYN / CATCHER

BATS Right BORN 4/14/97 in Kalamazoo, MI

THROWS Right
HEIGHT 6'1"

RESIDES Portage, MI
SIGNING SCOUT Tom Couston

WEIGHT 195 ACQUIRED Selected in the 24th round of the 2017 Amateur Draft

YEAR CLUB AVG ΑB 2B 3B HR RBI SF SO CS GDP OBP SLG SB 2017 GCL Rays 150 14 40 2 0 n 2 0 5 3-0 5 2 2 292 200 6 6 1 Princeton .278 22 72 9 20 6 0 9 4 4-0 15 0 .346 .403 Hudson Valley .175 38 137 13 24 1 0 2 13 0 2 2 3-0 26 4 0 3 .201 .226 .273 **Minor League Totals** .201 74 249 28 50 9 0 3 24 3 11 10-0 46 7 .260



### MULLER, CHRIS / RIGHT-HANDED PITCHER

BATS Right BORN 4/22/96 in Dallas, TX RESIDES Dallas, TX

THROWS Right

**HEIGHT 6'5"** SIGNING SCOUT Pat Murphy

**WEIGHT 210** ACQUIRED Selected in the 17th round of the 2017 Amateur Draft

YEAR	CLUB	W	L	ERA	G	GS	CG	SHO	SV	IP	Н	R	ER	HR	НВ	BB-I	SO	WP	BK
2018	GCL Rays	1	2	2.30	9	0	0	0	0	15.2	10	6	4	1	4	11-0	13	1	0
	<b>Hudson Valley</b>	0	1	2.25	5	0	0	0	0	8.0	4	2	2	0	1	2-0	7	0	0
2019	Bowling Green	2	5	2.88	31	1	0	0	4	56.1	39	26	18	4	1	26-0	87	14	1
Minor	League Totals	3	8	2.70	45	1	0	0	4	80.0	53	34	24	5	6	39-0	107	15	1

### MUÑOZ, VICTOR / RIGHT-HANDED PITCHER

BATS Right BORN 12/25/00 in Mao, DR

THROWS Right RESIDES Mao, DR

**HEIGHT 6'3"** SIGNING SCOUT Daniel Santana

**WEIGHT 160** ACQUIRED Signed as a free agent on July 2, 2017

YEAR	CLUB	w	L	ERA	G	GS	CG	SHO	SV	IP	Н	R	ER	HR	НВ	BB-I	SO	WP	BK
2018	DSL Rays 2	4	2	5.06	16	0	0	0	0	32.0	25	24	18	3	8	18-0	28	6	0
2019	DSL Rays 1	1	0	1.45	4	4	0	0	0	18.2	14	6	3	0	1	5-0	17	5	0
	GCL Rays	0	1	3.57	7	4	0	0	0	22.2	21	14	9	2	2	13-0	21	0	0
Minor	League Totals	5	3	3.68	27	8	0	0	0	73.1	60	44	30	5	11	36-0	66	11	0

### MURRAY, JAYDEN / RIGHT-HANDED PITCHER

BATS Right BORN 4/11/97 in Vernal, UT

THROWS Right RESIDES Vernal, UT

**HEIGHT 6'3"** SIGNING SCOUT David Hamlett

**WEIGHT 190** ACQUIRED Selected in the 23rd round of the 2019 Amateur Draft

YEAR	CLUB	W	L	ERA	G	GS	CG	SHO	SV	IP	Н	R	ER	HR	HB	BB-I	SO.	WP	BK
2019	Princeton	0	2	2.88	11	8	0	0	1	34.1	30	11	11	4	2	8-0	37	3	0
	Hudson Valley	1	0	0.00	1	1	0	0	0	6.0	1	0	0	0	1	0-0	10	0	0
Minor	League Totals	1	2	2.45	12	9	0	0	1	40.1	31	11	11	4	3	8-0	47	3	

### MURRAY, TANNER / INFIELDER

BORN 9/3/99 in Santa Clara, CA BATS Right THROWS Right RESIDES Boulder Creek, CA

**HEIGHT 6'2"** SIGNING SCOUT Tim Fortugno

**WEIGHT 190** ACQUIRED Selected in the fourth round of the 2020 Amateur Draft

### MYERS, TOBIAS / RIGHT-HANDED PITCHER

BAIS <b>RIGHT</b>	BORI	4 0/2/A	o in vvi	nter	maven, FL	-			
THROWS Right	RESII	DES Win	ter Hav	/en, l	FL				
HEIGHT <b>6'1"</b>	SIGN	ING SCO	∪T <b>Kelv</b>	/in C	olon (Orio	oles)			
WEIGHT 200	ACQ	UIRED <b>V</b> i	a trade	fror	n Baltimo	re on J	uly 31,	, 201	7
VEAD CILID	w			cc	CC C110	CV	ID.		

YEAR	CLUB	W	L	ERA	G	GS	CG	SHO	SV	IP	Н	R	ER	HR	HB	BB-I	SO	WP	BK
2016	GCL Orioles	0	0	4.70	3	3	0	0	0	7.2	10	5	4	1	0	2-0	4	0	0
2017	Aberdeen	2	2	3.94	7	7	1	0	0	29.2	28	20	13	0	4	6-0	35	7	1
	Hudson Valley	2	0	3.08	5	5	0	0	0	26.1	17	9	9	1	0	4-0	38	3	0
2018	Bowling Green	10	6	3.71	23	21	0	0	0	119.0	127	59	49	11	5	41-0	101	9	0
2019	Charlotte	8	1	2.31	18	13	0	0	0	78.0	72	22	20	4	3	25-0	53	1	0
	GCL Rays	1	0	0.00	3	1	0	0	0	6.2	1	0	0	0	0	3-0	6	0	0
Minor	League Totals	23	9	3.20	59	50	1	0	0	267.1	255	115	95	17	12	81-0	237	20	1

### NUÑEZ, CRISTHIAN / RIGHT-HANDED PITCHER

BATS Right
THROWS Right
BORN 12/15/00 in Santiago de los Caballeros, DR
RESIDES Santiago de los Caballeros, DR

HEIGHT 6'3" SIGNING SCOUT Daniel Santana

WEIGHT 185 ACQUIRED Signed as a free agent on May 22, 2019

YEAR CLUB G GS CG SHO SV ΙP SO ERA ER HR HB BB-I 2019 DSL Rays 2 2.23 14 5 0 0 0 32.1 20 18-0 23

### NUÑEZ, RAFAEL / LEFT-HANDED PITCHER

BATS Left BORN 7/19/02 in Santiago de los Caballeros, DR

THROWS Left RESIDES Santiago de los Caballeros, DR

HEIGHT 5'7" SIGNING SCOUT Daniel Santana

WEIGHT 165 ACQUIRED Signed as a free agent on March 28, 2019

 YEAR
 CLUB
 W
 L
 ERA
 G
 GS
 CG
 SHO
 SV
 IP
 H
 R
 ER
 HB
 HB
 BB-I
 SO
 WP
 BK

 2019
 DSL Rays 1
 0
 2
 5.74
 10
 3
 0
 0
 0
 15.2
 17
 13
 10
 1
 1
 7-0
 17
 5
 0

### OGANDO, CRISTOFER / RIGHT-HANDED PITCHER

BATS Right BORN 10/23/93 in Santo Domingo, DR
THROWS Right RESIDES Santo Domingo, DR

HEIGHT 6'3" SIGNING SCOUT Luis Báez (Diamondbacks)

WEIGHT 195 ACQUIRED Selected from Arizona in the Triple-A phase of the 2018 Rule 5 Draft

YEAR	CLUB	W	L	ERA	G	GS	CG	SHO	SV	IP	Н	R	ER	HR	НВ	BB-I	SO	WP	BK
2013	DSL Marlins	0	0	8.53	5	0	0	0	0	6.1	9	9	6	0	1	6-0	5	5	0
2014										Did Not I	Pitch								
2015										Did Not I	Pitch								
2016										Did Not I	Pitch								
2017										Did Not I	Pitch								
2018	DSL D-backs 1	3	1	0.00	10	0	0	0	2	23.1	8	2	0	0	1	6-0	26	3	1
	Missoula	0	0	9.00	1	0	0	0	0	1.0	1	1	1	1	0	0-0	2	0	0
	Hillsboro	0	0	3.86	8	0	0	0	0	9.1	9	4	4	2	0	3-0	17	2	1
2019	Bowling Green	3	2	2.61	31	0	0	0	6	51.2	35	19	15	5	4	32-0	65	7	1
	Charlotte	0	0	2.70	7	0	0	0	2	10.0	5	3	3	1	0	2-0	5	0	1
Minor	League Totals	6	3	2.57	62	0	0		10	101.2	67	38	29	9	6	49-0	120	17	4

### **OSTBERG, ERIK** / CATCHER

BATS Left BORN 10/12/95 in Northampton, MA
THROWS Right RESIDES Florence, MA

THROWS Right RESIDES Florence, MA
HEIGHT 5'10" SIGNING SCOUT Tim Alexander

SIGNING SCOUT IIM Alexande

WEIGHT 225 ACQUIRED Selected in the 13th round of the 2017 Amateur Draft

YEAR	CLUB	AVG	G	AB	R	Н	2B	3B	HR	RBI	SH	SF	HB	BB-I	SO	SB	CS	GDP	OBP	SLG
2017	GCL Rays	.188	28	85	12	16	3	0	0	4	1	2	3	15-1	30	1	0	3	.324	.224
2018	Hudson Valley	.287	51	174	25	50	13	2	2	30	0	2	2	22-1	44	1	1	2	.370	.420
2019	GCL Rays	.000	3	5	0	0	0	0	0	0	0	0	0	4-0	2	0	0	0	.444	.000
	<b>Bowling Green</b>	.247	29	97	12	24	3	0	1	7	0	0	2	10-1	30	0	0	3	.330	.309
Minor	League Totals	.249	111	361	49	90	19	2	3	41	1	4	7	51-3	106	2	1	8	.350	.338



Minor League Players

### **OVALLES, ALEXANDER** / OUTFIELDER

BATS Left BORN 10/6/00 in Santo Domingo, DR

THROWS Left RESIDES Santo Domingo, DR

HEIGHT 6'0" SIGNING SCOUT Miguel Diaz/Louie Eljaua/Gian Guzman/Jose Serra (Cubs) **WEIGHT 180** 

ACQUIRED Via trade from Texas on December 10, 2020

YEAR	CLUB	AVG	G	AB	R	Н	2B	3B	HR	RBI	SH	SF	HB	BB-I	SO	SB	CS	GDP	OBP	SLG
2018	DSL Cubs 2	.316	21	76	13	24	4	0	0	8	1	1	0	16-1	14	8	5	0	.430	.368
2019	AZL Rangers	.377	25	114	33	43	8	7	2	18	0	0	2	10-0	18	2	1	1	.437	.623
	Spokane	.187	24	91	13	17	6	0	2	15	0	1	0	8-0	24	3	1	3	.250	.319
Minor	League Totals	.299	70	281	59	84	18	7	4	41	1	2	2	34-1	56	13	7	4	.376	.456

### PALOMAKI, JAKE / INFIELDER

BATS Switch BORN 7/17/95 in Lansing, MI THROWS Right RESIDES Marietta, GA HEIGHT 5'10" SIGNING SCOUT Zach Clark

ACQUIRED Selected in the 18th round of the 2018 Amateur Draft **WEIGHT 175** 

YEAR	CLUB	AVG	G	AB	R	Н	2B	3B	HR	RBI	SH	SF	НВ	BB-I	so	SB	CS	GDP	ОВР	SLG
2018	Princeton	.257	45	167	37	43	4	2	3	15	4	3	4	25-0	26	10	2	1	.362	.359
2019	Charlotte	.253	70	225	35	57	8	0	0	17	0	2	5	24-0	28	11	4	9	.336	.289
	Bowling Green	.250	33	108	17	27	4	2	1	18	1	2	1	16-0	22	4	1	3	.346	.352
Minor	League Totals	.254	148	500	89	127	16	4	4	50	- 5	7	10	65-0	76	25	7	13	.347	.326

### PAULSON, DILLON / INFIELDER

BORN 6/10/97 in Escondido, CA BATS Left

THROWS Left RESIDES San Marcos, CA

SIGNING SCOUT Dennis Moeller (Dodgers) HEIGHT 6'3"

WEIGHT 200 ACQUIRED Via trade from Los Angeles-NL on December 29, 2020

YEAR	CLUB	AVG	G	AB	R	Н	2B	3B	HR	RBI	SH	SF	HB	BB-I	SO	SB	CS	GDP	OBP	SLG
2018	Ogden	.272	58	224	54	61	20	3	10	61	0	6	3	42-0	51	1	0	4	.385	.522
2019	Great Lakes	.223	82	300	52	67	17	1	12	50	0	4	1	56-1	88	0	0	5	.343	.407
	R. Cucamonga	.293	35	116	23	34	10	1	4	14	0	0	0	26-0	45	3	1	2	.423	.500
Minor	League Totals	.253	175	640	129	162	47	5	26	125	0	10	4	124-1	184	4	1	11	.373	.464

### PEGUERO, JOEL / RIGHT-HANDED PITCHER

BATS Right BORN 5/5/97 in Santo Domingo, DR THROWS Right **RESIDES Santo Domingo, DR** HEIGHT 5'11" SIGNING SCOUT Daniel Santana

**WEIGHT 185** ACQUIRED Signed as a free agent on August 21, 2015

YEAR	CLUB	W	L	ERA	G	GS	CG	SHO	SV	IP	Н	R	ER	HR	НВ	BB-I	SO	WP	BK
2016	DSL Rays 2	2	3	3.43	16	2	0	0	3	42.0	39	17	16	1	1	19-0	26	8	0
2017	Princeton	3	5	8.12	13	10	0	0	0	44.1	67	43	40	5	2	11-0	31	10	1
2018	Princeton	1	2	7.44	14	6	0	0	0	32.2	43	32	27	4	3	18-0	38	3	0
2019	Bowling Green	3	4	2.85	31	0	0	0	16	47.1	42	19	15	1	3	11-1	44	6	0
Minor	League Totals	9	14	5.30	74	18	0	0	19	166.1	191	111	98	11	9	59-1	139	27	1

### PEGUERO, MATTHEW / RIGHT-HANDED PITCHER

BATS Right BORN 1/12/00 in Santiago, DR

THROWS Right RESIDES Santiago, DR

HEIGHT 6'2" SIGNING SCOUT Victor Torres/Daniel Santana

WEIGHT 200 ACQUIRED Signed as a free agent on May 26, 2017

YEAR	CLUB	w	L	ERA	G	GS	CG	SHO	SV	IP	Н	R	ER	HR	НВ	BB-I	SO	WP	ВК
2017	DSL Rays 1	0	4	4.22	13	6	0	0	0	32.0	25	17	15	1	2	20-1	21	3	0
	DSL Rays 2	1	0	0.00	1	0	0	0	0	3.0	0	0	0	0	0	1-0	4	0	0
2018	DSL Rays 1	5	1	2.69	13	12	0	0	0	60.1	46	22	18	1	2	21-0	60	6	0
2019	Princeton	3	2	5.35	10	10	0	0	0	37.0	48	24	22	5	1	15-0	23	0	0
Minor	League Totals	9	7	3.74	37	28	0		0	132.1	119	63	55	7	5	57-1	108	9	

#### PEGUERO, ODALYS / INFIELDER

BATS Switch BORN 1/25/03 in San Pedro de Macorís, DR

THROWS Right RESIDES San Pedro de Macorís, DR

HEIGHT 5'9" SIGNING SCOUT Remmy Hernandez/Daniel Santana
WEIGHT 170 ACQUIRED Signed as a free agent on July 2, 2019

#### PELAEZ, IVAN / LEFT-HANDED PITCHER

BATS Left BORN 2/1/94 in Miami, FL

THROWS Left RESIDES Miami, FL
HEIGHT 5'9" RESIDES Miami, FL
SIGNING SCOUT Rickey Drexler

WEIGHT 170 ACQUIRED Selected in the 33rd round of the 2017 Amateur Draft

YEAR	CLUB	w	L	ERA	G	GS	CG	SHO	SV	IP	Н	R	ER	HR	НВ	BB-I	SO	WP	BK
2017	GCL Rays	3	0	1.80	11	1	0	0	2	30.0	26	7	6	0	0	7-2	23	1	0
	Hudson Valley	0	0	0.00	4	0	0	0	0	9.0	5	0	0	0	0	2-0	10	1	0
2018	Charlotte	6	3	2.05	36	0	0	0	7	52.2	51	17	12	4	4	8-3	40	1	1
	Bowling Green	1	1	2.25	6	0	0	0	1	16.0	13	4	4	0	1	2-0	17	1	1
2019	Montgomery	3	3	4.31	36	3	0	0	2	56.1	62	31	27	7	3	10-2	33	2	1
Minor	League Totals	13	7	2.69	93	4	0		12	164.0	157	59	49	11	8	29-7	123		

### PEÑA, JOSÉ / OUTFIELDER

BATS Right BORN 12/24/02 in Santo Domingo, DR

THROWS **Right**HEIGHT **6'0"**RESIDES **Santo Domingo, DR**SIGNING SCOUT **Daniel Santana** 

WEIGHT 185 ACQUIRED Signed as a free agent on July 2, 2019

#### PEOPLES, BEN / RIGHT-HANDED PITCHER

BATS Left BORN 5/1/01 in Columbia, TN RESIDES Goodspring, TN

HEIGHT 6'1" SIGNING SCOUT Steve Ames

WEIGHT 175 ACQUIRED Selected in the 22nd round in the 2019 Amateur Draft

 YEAR
 CLUB
 W
 L
 ERA
 G
 GS
 CG
 SHO
 SV
 IP
 H
 R
 ER
 HR
 HB
 BB-I
 SO
 WP
 BK

 2019
 GCL Rays
 0
 1
 5.91
 5
 2
 0
 0
 10.2
 6
 8
 7
 1
 1
 11-0
 16
 5
 0

#### PEREZ, JORGE / CATCHER

BATS Right
THROWS Right
BORN 10/11/02 in Sabaneta, DR
RESIDES Sabaneta, DR

HEIGHT 5'8" SIGNING SCOUT Daniel Santana

WEIGHT 160 ACQUIRED Signed as a free agent on July 2, 2019



Minor League Players

### PEREZ, JOSÉ / INFIELDER

BORN 3/12/04 in Yaracuy, VEN BATS Right

THROWS Right RESIDES Yaracuy, VEN HEIGHT 5'9'

SIGNING SCOUT Carlos León/William Bergolla **WEIGHT 170** ACQUIRED Signed as a free agent on January 15, 2021

### PETIYAN, ELIAS / INFIELDER

BATS Switch BORN 10/4/02 in La Romana, DR

THROWS Right RESIDES Higüey, DR

HEIGHT 5'10" SIGNING SCOUT Remmy Hernandez/Daniel Santana **WEIGHT 165** ACQUIRED Signed as a free agent on June 15, 2019

YEAR CLUB AVG AB R н 2B 3B HR RBI SH SF HB BB-I SO SB CS GDP OBP SLG 2019 DSL Rays 1 .211 38 4 8-0 .362 .237

### PICHARDO, ALEXIS / RIGHT-HANDED PITCHER

BATS Right BORN 8/20/02 in Santo Domingo, DR

**THROWS Right** RESIDES La Romana, DR

HEIGHT 6'1' SIGNING SCOUT Remmy Hernandez/Daniel Santana **WEIGHT 180** ACQUIRED Signed as a free agent on December 17, 2018

CG SHO 2019 DSL Rays 2 11.57 9.1 12 18-0 13 Λ

#### PIE, ALEJANDRO / INFIELDER

BATS Right BORN 1/31/02 in La Romana, DR THROWS Right RESIDES La Romana, DR

**HEIGHT 6'4"** SIGNING SCOUT Daniel Santana

**WEIGHT 175** ACQUIRED Signed as a free agent on July 2, 2018

YEAR CLUB AVG 2B 3B HR RBI SH SF HB BB-I SO SB CS GDP OBP SLG DSL Ravs 1 342

### PIERRE, YONATHAN / OUTFIELDER

**BATS Right** BORN 6/4/99 in Baní, DR

THROWS Right RESIDES Baní, DR HEIGHT 6'1'

SIGNING SCOUT Carlos Herazo/Daniel Santana **WEIGHT 170** 

ACQUIRED Signed as a free agent on October 22, 2018

BB-I SO YEAR CLUB AVG AB R Н 2B 3B HR RBI SH SF HB SB CS GDP OBP SLG 2019 DSL Rays 2 323 47 158 32 51 13 3 4 30 40 519

### PIRON, JHONNY / OUTFIELDER

BATS Right BORN 6/2/04 in San Cristobal, DR RESIDES San Cristobal, DR **THROWS Right** HEIGHT 6'0" SIGNING SCOUT Daniel Santana

**WEIGHT 180** ACQUIRED Signed as a free agent on January 15, 2021

### PLASSMEYER, MICHAEL / LEFT-HANDED PITCHER

BATS Left BORN 11/5/96 in St. Louis, MO

THROWS Left RESIDES St. Louis, MO

HEIGHT 6'2" SIGNING SCOUT Ben Collman (Mariners)

WEIGHT 195 ACQUIRED Via trade from Seattle on November 7, 2018

YEAR	CLUB	w	L	ERA	G	GS	CG	SHO	SV	IP	Н	R	ER	HR	НВ	BB-I	SO	WP	ВК
2018	Everett	0	1	2.25	13	12	0	0	0	24.0	16	7	6	1	0	4-0	44	0	0
2019	Bowling Green	2	1	1.23	5	5	0	0	0	29.1	21	4	4	3	2	7-0	32	0	1
	Charlotte	7	2	2.12	19	18	1	0	0	101.2	89	34	24	5	2	16-1	76	0	1
	Durham	0	0	0.00	1	0	0	0	0	1.0	0	0	0	0	0	0-0	1	0	0
Mino	r League Totals		Λ.	1 06	38	35	1	_		156.0	126	45	3/1			27.1	153	_	

#### POLONIUS, RAINER / INFIELDER

BATS Left BORN 9/24/01 in Willemstad, Curação

THROWS **Right**HEIGHT **5'11"**RESIDES **Willemstad, Curação**SIGNING SCOUT **Chairon Isenia** 

WEIGHT 145 ACQUIRED Signed as a free agent on July 2, 2018

 YEAR
 CLUB
 AVG
 G
 AB
 R
 H
 2B
 3B
 HR
 RBI
 SF
 HB
 BB-I
 SO
 SB
 CS
 GDP
 OBP
 SLG

 2019
 DSL Ravs 1
 .269
 37
 119
 18
 32
 4
 1
 1
 18
 4
 3
 1
 26-0
 24
 10
 7
 3
 .396
 .345

#### POLONIUS, RYSON / INFIELDER

BATS Left BORN 9/24/01 in Willemstad, Curação

THROWS Right
HEIGHT 5'11"
RESIDES Willemstad, Curaçao
SIGNING SCOUT Chairon Isenia

WEIGHT 145

ACQUIRED Signed as a free agent on July 2, 2018

YEAR CLUB AVG G AB R H 2B 3B HR RBI SH SF HB BB-I SO SB CS GDP OBP SLG

2019 DSL Rays 2 .137 38 124 13 17 2 3 2 14 1 3 0 20-0 40 4 1 2 .252 .250

### PROCTOR, FORD / CATCHER ◆ INFIELDER

BATS Left BORN 12/4/96 in Beaumont, TX

THROWS **Right**HEIGHT **6'1"**RESIDES **Beaumont, TX**SIGNING SCOUT **Pat Murphy** 

WEIGHT 195 ACQUIRED Selected in the third round of the 2018 Amateur Draft

YEAR CLUB AB 2B 3B SB CS GDP OBP SLG .346 .339 2018 Hudson Valley 256 60 227 36 58 12 2 24 2 32-0 50 Λ 2 Λ 290 121 76 69-2 90 **Bowling Green** 458 133 11 402 **Minor League Totals** .279 181 685 112 10 101-2 15 .381

#### **OSAR, JORDAN** / OUTFIELDER

BATS Left BORN 12/2/95 in El Cajon, CA
THROWS Right RESIDES El Cajon, CA

HEIGHT 6'3" SIGNING SCOUT Greg Whitworth

WEIGHT 205 ACQUIRED Selected in the 25th round of the 2018 Amateur Draft

YEAR CLUB ΔVG G ΔR R н 2B 3B HR RRI SH SF HR RR-I SO SB CS GDP ORP SLG .350 40 137 32 48 .672 2018 Princeton 32-6 45 471 .176 74 9 **Hudson Valley** 22 13 4 0 4 11 0 1 0 18-0 35 0 0 .333 .392 2019 Bowling Green 209 196 32 41 8 3 Q 28 0 0 36-0 93 .335 418 **Minor League Totals** .251 121 407 73 102 20 23



Minor League Players

### QUEVEDO, JESÚS / INFIELDER

BATS Right BORN 9/12/03 in Bolivar, VEN

THROWS Right RESIDES Bolivar, VEN HEIGHT 5'11"

SIGNING SCOUT Marlon Roche/William Bergolla **WEIGHT 170** ACQUIRED Signed as a free agent on January 15, 2021

### RAIDEN, CHANDLER / RIGHT-HANDED PITCHER

THRO HEIGH	Right WS Right HT 6'1" HT 180	RES	SIDE	6/7/96 S Fayet G SCOU RED Sig	tevill	e, G/	A odri	guez	d free	agent	on Jı	uly 9,	201	8					
YEAR	CLUB	W	L	ERA	G	GS	CG	SHO	SV	IP	Н	R	ER	HR	НВ	BB-I	SO	WP	BK
2018	GCL Rays	0	0	0.00	4	0	0	0	1	3.0	1	0	0	0	0	1-0	3	0	0
	Charlotte	0	0	3.00	8	0	0	0	0	18.0	17	6	6	0	0	8-0	6	1	0
2019	Charlotte	6	4	2.93	37	1	0	0	9	55.1	47	24	18	3	4	17-0	44	1	0
	Montgomery	1	1	12.79	5	0	0	0	0	6.1	15	10	9	1	0	2-0	5	0	0
Minor	League Totals	7	5	3.59	54	1	0	0	10	82.2	80	40	33	4	4	28-0	58	2	0

### RAMÍREZ, ABIEZEL / INFIELDER

THRO	Switch WS Right HT 5'11" HT 145	RESI SIGN	DES <b>C</b> IING S	onsta COUT Sign	nza, Alfre	DR do C	elest	-												
YEAR	CLUB	AVG	G	AB	R	Н	2B	3B	HR	RBI	SH	SF	НВ	BB-I	SO	SB	CS	GDP	OBP	SLG
2017	DSL Rays 2	.217	54	198	25	43	6	4	1	14	0	0	1	27-0	55	8	7	1	.314	.303
2018	DSL Rays 2	.291	66	237	53	69	9	7	2	50	1	8	7	37-1	33	27	8	3	.391	.414
2019	GCL Rays	.289	37	135	19	39	8	2	2	24	2	0	0	13-0	38	7	0	2	.351	.422
	Princeton	.256	10	39	8	10	0	0	1	4	1	0	3	3-0	14	2	0	1	.356	.333
Minor	League Totals	.264	167	609	105	161	23	13	6	92	4	8	11	80-1	140	44	15	7	.356	.374

### RAMÍREZ, WIKELMAN / RIGHT-HANDED PITCHER

THRO HEIGH	Right WS Right HT 6'0" HT 185	RES	SIDES	S/9/00 S Valen G SCOU ED Sig	cia, \ ⊺Ma	/EN rlon I	Roch	ie/Roi		Blanco ugust 9	, 201	6							
YEAR	CLUB	w	L	ERA	G	GS	CG	SHO	SV	IP	Н	R	ER	HR	НВ	BB-I	SO	WP	BK
2017	DSL Rays 2	1	1	1.02	13	9	0	0	1	35.1	25	6	4	0	0	9-0	29	6	0
2018	GCL Rays	0	1	5.40	2	2	0	0	0	8.1	8	6	5	1	0	4-0	8	0	0
2019	Princeton	2	1	11.22	10	1	0	0	0	21.2	33	27	27	6	1	6-0	19	1	0
	GCL Rays	1	0	0.00	5	0	0	0	2	15.0	2	0	0	0	0	4-0	18	0	0
Minor	League Totals	4	3	4.03	30	12	0		3	80.1	68	39	36		1	23-0	74	7	

### RANGEL, ROYLEMS / CATCHER

BATS Right BORN 10/17/02 in Maracay, VEN THROWS Right RESIDES Maracay, VEN **HEIGHT 5'8"** SIGNING SCOUT Marlon Roche

**WEIGHT 165** ACQUIRED Signed as a free agent on July 2, 2019



### RIVERA, JUAN / RIGHT-HANDED PITCHER

BATS Right BORN 6/4/98 in San Cristobal, DR

THROWS Right RESIDES San Cristobal, DR

HEIGHT 6'3" SIGNING SCOUT Felix Fermin/Daniel Santana
WEIGHT 220 ACQUIRED Signed as a free agent on April 22, 2019

YEAR CLUB GS CG SHO SV ΙP G 2019 DSL Rays 1 6.95 17 0 0 0 0 22.0 10 27 17

#### ROACH, JOEY / CATCHER

BATS Left
THROWS Right
HEIGHT 5'11"
BORN 8/27/93 in Waukesha, WI
RESIDES Holly Springs, NC
SIGNING SCOUT Milt Hill

WEIGHT 200 ACQUIRED Selected in the 31st round of the 2016 Amateur Draft

YEAR	CLUB	AVG	G	AB	R	Н	2B	3B	HR	RBI	SH	SF	НВ	BB-I	SO	SB	CS	GDP	OBP	SLG
2016	GCL Rays	.171	14	41	5	7	1	1	0	7	1	0	1	2-0	4	1	1	0	.227	.244
2017	Princeton	.305	21	82	13	25	5	0	1	11	1	1	1	10-0	11	0	1	1	.383	.402
	Bowling Green	.111	5	18	1	2	1	0	0	0	0	0	0	0-0	1	0	0	0	.111	.167
2018	Charlotte	.274	30	113	14	31	1	1	0	19	1	1	2	6-2	16	1	1	2	.320	.301
2019	Charlotte	.248	43	117	14	29	6	2	1	13	1	0	5	12-1	17	1	1	2	.343	.359
Minor	League Totals	.253	113	371	47	94	14	4		50	4	2	9	30-3	49	3	4		.323	.329

### RODRÍGUEZ, ALDOR / RIGHT-HANDED PITCHER

BATS Right
THROWS Right
HEIGHT 6'0"

BORN 7/4/97 in Santo Domingo, DR
RESIDES Sabana de la Mar, DR
SIGNING SCOUT Daniel Santana

WEIGHT 185 ACQUIRED Signed as a free agent on July 4, 2015

YEAR	CLUB	W	L	ERA	G	GS	CG	SHO	SV	IP	Н	R	ER	HR	НВ	BB-I	SO	WP	ВК
2016	DSL Rays 1	0	2	4.21	15	0	0	0	1	25.2	19	13	12	0	1	10-0	17	4	0
2017	DSL Rays 1	3	6	3.41	14	13	0	0	0	60.2	54	29	23	0	3	24-2	46	7	1
2018	GCL Rays	3	1	4.61	12	0	0	0	1	27.1	24	16	14	3	3	10-0	26	9	0
2019	Princeton	0	4	5.40	15	6	0	0	2	45.0	47	29	27	8	2	11-0	47	8	0
Minor	League Totals	- 6	13	4.31	56	19	0		4	158.2	144	87	76	11	9	55-2	136	28	

### RODRÍGUEZ, NATHANEAL / INFIELDER

BATS Right
THROWS Right
HEIGHT 6'0"

BORN 12/6/03 in Santo Domingo, DR
RESIDES Santo Domingo, DR
SIGNING SCOUT Daniel Santana

WEIGHT 165 ACQUIRED Signed as a free agent on January 15, 2021

### RODRÍGUEZ, RHONIEL / INFIELDER

BATS **Switch**THROWS **Right**BORN **9/16/02 in Maracay, VEN**RESIDES **La Vega, DR** 

HEIGHT 5'9" SIGNING SCOUT Felix Fermin/Daniel Santana
WEIGHT 155 ACQUIRED Signed as a free agent on July 2, 2019



### ROJAS, NOMAR / RIGHT-HANDED PITCHER

BATS Right BORN 3/30/01 in Maracay, VEN THROWS Right RESIDES Valencia, VEN

HEIGHT 6'4"

SIGNING SCOUT William Bergolla

**WEIGHT 170** ACQUIRED Signed as a free agent on November 30, 2018

YEAR CLUB CG SHO SV HR BB-I SO G GS BK 2019 DSL Rays 2 2.88 14 13 56.1 49 23 18 25-0 38 8 0

### ROMERO, TOMMY / RIGHT-HANDED PITCHER

BATS Right BORN 7/8/97 in New Brunswick, NJ

THROWS Right RESIDES Plantation, FL

HEIGHT 6'2" SIGNING SCOUT Dan Rovetto (Mariners)

**WEIGHT 225** ACQUIRED Via trade from Seattle on May 25, 2018

YEAR	CLUB	W	L	ERA	G	GS	CG	SHO	SV	IP	Н	R	ER	HR	НВ	BB-I	SO	WP	ВК
2017	AZL Mariners	5	1	2.08	13	2	0	0	0	43.1	27	12	10	0	2	15-0	51	1	0
2018	Clinton	3	3	2.45	9	9	0	0	0	44.0	41	12	12	1	2	15-0	54	1	0
	Bowling Green	8	1	3.21	16	16	1	1	0	84.0	70	30	30	10	2	36-0	77	1	1
2019	Charlotte	12	4	1.89	23	18	1	1	0	119.1	86	28	25	4	3	36-0	103	5	0
	Montgomery	1	0	7.50	1	1	0	0	0	6.0	7	5	5	1	0	2-0	1	0	0
Minor	League Totals	29	9	2.49	62	46	2	2	0	296.2	231	87	82	16	9	104-0	286	8	

### ROSENBLUM-LARSON, SIMON / RIGHT-HANDED PITCHER

BATS Right BORN 2/11/97 in Madison, WI THROWS Right RESIDES Madison, WI

HEIGHT 6'3" SIGNING SCOUT Zach Clark WEIGHT 200

ACQUIRED Selected in the 19th round of the 2018 Amateur Draft

YEAR	CLUB	W	L	ERA	G	GS	CG	SHO	SV	IP	Н	R	ER	HR	НВ	BB-I	SO	WP	BK
2018	Hudson Valley	1	1	0.00	9	0	0	0	5	21.0	11	3	0	0	2	4-1	33	0	1
	Bowling Green	0	2	2.55	9	0	0	0	3	17.2	8	7	5	1	1	5-0	29	2	0
2019	Charlotte	2	3	3.13	37	2	0	0	8	60.1	44	28	21	4	9	34-0	74	4	1
Minor	League Totals	3	6	2.36	55	2	0		16	99.0	63	38	26		12	43-1	136	6	

### RUIZ, RAYNALF / RIGHT-HANDED PITCHER

BORN 4/27/01 in Moca, DR BATS Right THROWS Right RESIDES Moca, DR

**HEIGHT 6'3"** SIGNING SCOUT Daniel Santana

**WEIGHT 175** ACQUIRED Signed as a free agent on March 28, 2019

YEAR CLUB ERA G GS CG SHO ΙP Н R ER HR HB BB-I SO WP 2019 DSL Rays 2 3.33 46.0 46 25 21-0



### SALGUERA, FELIX / CATCHER

BATS Right BORN 3/1/02 in Valencia, VEN

THROWS Right RESIDES Valencia, VEN

HEIGHT 6'0" SIGNING SCOUT William Bergolla/Marlon Roche
WEIGHT 170 ACQUIRED Signed as a free agent on July 3, 2018

YEAR CLUB 2B 3B HR RBI SH SO R Н BB-I SB CS GDP SLG 2019 DSL Rays 2 .236 35 127 25 30 4 2 0 16 19-0 23 3 .347 .299

#### SAMPEN, CALEB / RIGHT-HANDED PITCHER

BATS **Right**THROWS **Right**HEIGHT **6'3"**BORN **7/23/96 in Brownsburg, IN**RESIDES **Brownsburg, IN**SIGNING SCOUT **Marty Lamb (Dodgers)** 

WEIGHT 185 ACQUIRED Via trade from Los Angeles-NL on January 8, 2019

YEAR CLUB ERA G GS CG SHO SV ΙP н ER HR ΗВ BB-I SO WP вк 2018 5.04 11 31 43 Ogden n 2 13 0 n n 30 1 21 17 2 1 Q.N 6 0 9 91 **Bowling Green** 2.68 22 21 0 0 0 121.0 39 36 3 2 32-0 104 151.1 122 **Minor League Totals** 3.15 35 32 0 0 0 60 53 3 41-0 147 10 1

### SÁNCHEZ, ALDENIS / OUTFIELDER

BATS Right BORN 9/26/98 in Santo Domingo, DR

THROWS Right RESIDES Santo Domingo, DR
HEIGHT 6'1" SIGNING SCOUT Daniel Santana

WEIGHT 165 ACQUIRED Signed as a free agent on August 12, 2016

YEAR CLUB AVG AB R Н 2B 3B HR RBI SH SF HB BB-I SO SB CS GDP OBP SLG 23 .392 2017 DSL Ravs 2 333 189 33 63 8 n 21 14-0 33 385 2018 GCL Rays 281 185 17 27 52 Л 2 Λ 22 2 3/1 Λ 3/10 32/ 1 1 16-1 16 1 2019 255 52 184 39 47 6 4 0 12 2 0 4 28-0 34 21 5 2 366 .332 Minor League Totals .290 149 558 99 162 18 6 58-1 101 60 .364 .349

#### SANTODOMINGO, ROYBELL / RIGHT-HANDED PITCHER

BATS **Right**THROWS **Right**BORN **5/6/01** in **Maracaibo, VEN**RESIDES **Maracaibo, VEN** 

HEIGHT 6'2" SIGNING SCOUT Carlos León/Marlon Roche/Ronnie Blanco

WEIGHT 170 ACQUIRED Signed as a free agent on July 5, 2017

YEAR CLUB w GS SHO SV HR ΗВ RR-I WP ERA G CG ΙP Н R ER SO BK 2018 4.01 5 0 0 24.2 20 13 11 18-0 25 3 DSL Rays 2 11 n DSL Rays 1 3.99 0 29.1 21 23-0 0 2019 2 0 15 0 0 0 19 13 0 2 26 14 **Minor League Totals** 3 4.00 26 0 0 0 54.0 32 24 3 41-0 51 0

### SASAKI, SHANE / OUTFIELDER

BATS Right
THROWS Right
HEIGHT 6'0"
BORN 7/1/00 in Honolulu, HI
RESIDES Honolulu, HI
HEIGHT 6'0"
SIGNING SCOUT Casey Onaga

WEIGHT 165 ACQUIRED Selected in the third round of the 2019 Amateur Draft

YEAR CLUB **2B** 3B HR SO CS GDP 2019 GCL Rays 227 .182 13 44 8 0 n 3-0 18 234



Minor League Players

### SCHNELL, NICK / OUTFIELDER

BATS Left
THROWS Right
HEIGHT 6'3"
BORN 3/27/00 in Indianapolis, IN
RESIDES Indianapolis, IN
SIGNING SCOUT James Bonnici

WEIGHT 180 ACQUIRED Selected in the first round (32nd overall) of the 2018 Amateur Draft

2020 Played in the Instructional League in October...ranked by Baseball America as the No. 23 prospect in the Rays system following the season. 2019 Hit. 265/.325/.448 (59-for-223) with 5 HR and 31 RBI in 55 games across three levels...named to the Appalachian League postseason All-Star Team...tied for 8th among Rays minor leaguers with 6 3B...ranked by Baseball America as the No. 16 prospect in the Rays system following the season. 2018 Homered in his first professional plate appearance. PERSONAL Hit.535 with 15 HR and 37 RBI in 31 games as a senior at Roncalli (Ind.) High School and received Indiana Gatorade Player of the Year honors...committed to the University of Louisville before signing with the Rays.

YEAR	CLUB	AVG	G	AB	R	Н	2B	3B	HR	RBI	SH	SF	НВ	BB-I	SO	SB	CS	GDP	OBP	SLG
2018	GCL Rays	.239	19	67	8	16	4	1	1	4	0	0	1	14-1	23	2	6	1	.378	.373
2019	GCL Rays	.190	4	21	4	4	0	2	0	1	0	0	0	0-0	9	0	0	0	.190	.381
	Princeton	.286	37	147	28	42	11	3	5	27	0	1	0	18-0	51	5	2	2	.361	.503
	Bowling Green	.236	14	55	7	13	3	1	0	3	1	1	1	2-0	24	0	1	0	.271	.327
Minor	League Totals	.259	74	290	47	75	18	7	6	35	1	2		34-1	107	7	9	3	.338	.431

#### SEVERINO, KIKITO / LEFT-HANDED PITCHER

BORN 8/26/01 in San Pedro de Macorís, DR

THROWS Left RESIDES San Pedro de Macorís, DR
HEIGHT 5'9" SIGNING SCOUT Daniel Santana

**BATS Left** 

WEIGHT 140 ACQUIRED Signed as a free agent on January 15, 2021

#### SEYMOUR, IAN / LEFT-HANDED PITCHER

BATS Left BORN 12/13/98 in Hartford, CT
THROWS Left RESIDES Westborough, MA
HEIGHT 6'0" SIGNING SCOUT Landon Lassiter

WEIGHT 210 ACQUIRED Selected in the second round of the 2020 Amateur Draft

2020 Pitched in the Instructional League in October...ranked by Baseball America as the No. 30 prospect in the Rays system following the season. PERSONAL Selected out of Virginia Tech, the alma mater of Rays Senior Vice President, Baseball Operations & General Manager Erik Neander...went 3-0 with a 2.21 ERA (20.1-IP, 5-ER) and 40 SO in 4 apps (all starts) during his abbreviated junior season, earning third team All-American honors from the Collegiate Baseball News...went 10-8 with a 3.83 ERA (159.2-IP, 68-ER) in 31 apps (30 starts) over three seasons at Virginia Tech...finished his collegiate career with 191 SO and was on pace to challenge the school record for strikeouts in a three-year career, set by Joe Saunders (255) from 2000-02, prior to the COVID-19 shutdown...was the highest-drafted player from Virginia Tech since Saunders was selected by the Angels at No. 12 overall in 2002.

### SHAFFER, BRIAN / RIGHT-HANDED PITCHER

BATS **Right**THROWS **Right**BORN **8/12/96** in **Pylesville, MD**RESIDES **Pylesville, MD** 

HEIGHT 6'5" SIGNING SCOUT Rick Matsko (Diamondbacks)
WEIGHT 200 ACQUIRED Via trade from Arizona on July 25, 2018

YEAR	CLUB	W	L	ERA	G	GS	CG	SHO	SV	IP	Н	R	ER	HR	НВ	BB-I	SO	WP	ВК
2017	AZL D-backs	0	0	3.00	2	2	0	0	0	3.0	1	1	1	1	0	0-0	5	0	0
	Hillsboro	0	0	3.43	11	8	0	0	0	21.0	18	8	8	0	0	1-0	21	1	0
2018	Kane County	7	5	2.70	19	19	1	0	0	106.2	94	37	32	11	8	21-0	109	2	0
	Charlotte	2	2	3.03	7	6	0	0	0	38.2	36	15	13	5	2	10-1	16	0	0
2019	Charlotte	0	0	2.40	8	3	0	0	0	30.0	24	12	8	3	3	5-0	24	1	0
	Montgomery	4	3	2.38	25	3	0	0	1	72.0	55	19	19	0	6	21-1	70	1	0
Minor	League Totals	13	10	2.69	72	41	1	0	1	271.1	228	92	81	20	19	58-2	245	5	0



### SMIDDY, SHAY / RIGHT-HANDED PITCHER

BATS Right
THROWS Right
BORN 12/19/97 in Defiance, OH
RESIDES Defiance, OH

THROWS **Right** RESIDES **Defiance, OH**HEIGHT **6'5"** SIGNING SCOUT **Steve Ames** 

WEIGHT 215 ACQUIRED Selected in the 36th round of the 2019 Amateur Draft

YEAR CLUB G GS CG SHO SV ΙP BB-I SO WP 2019 Hudson Valley 1.13 12 0 0 2 24.0 20 4 3 23

### SMITH, MICHAEL / OUTFIELDER

BATS Left
THROWS Left
HEIGHT 5'10"

BORN 5/30/97 in Houston, TX
RESIDES Magnolia, TX
SIGNING SCOUT Pat Murphy

WEIGHT 165 ACQUIRED Selected in the 18th round of the 2017 Amateur Draft

YEAR	CLUB	AVG	G	AB	R	Н	2B	3B	HR	RBI	SH	SF	НВ	BB-I	SO	SB	CS	GDP	OBP	SLG
2017	GCL Rays	.381	6	21	5	8	2	1	0	5	0	0	1	3-1	3	0	1	0	.480	.571
	Princeton	.268	31	123	20	33	2	1	0	10	0	0	4	14-0	24	6	2	0	.362	.301
2018	Hudson Valley	.251	59	223	32	56	13	1	3	17	1	2	0	20-0	42	13	3	4	.310	.359
2019	Bowling Green	.269	48	167	18	45	3	3	0	20	3	1	3	24-0	30	8	4	2	.369	.323
	Charlotte	.263	50	179	26	47	10	1	2	20	4	2	6	15-0	51	11	5	0	.337	.363
Minor	League Totals	.265	194	713	101	189	30	7		72	- 8	5	14	76-1	150	38	15		.345	.348

### SORIA, NATE / CATCHER

BATS **Right**THROWS **Right**BORN **11/24/95** in **Palos Heights, IL**RESIDES **Homer Glen, IL** 

THROWS **Right**HEIGHT **5'10"**RESIDES **Homer Glen, IL**SIGNING SCOUT **James Bonnici** 

WEIGHT 175 ACQUIRED Signed as a non-drafted free agent on June 11, 2018

YEAR	CLUB	AVG	G	AB	R	Н	2B	3B	HR	RBI	SH	SF	HB	BB-I	SO	SB	CS	GDP	OBP	SLG
2018	GCL Rays	.111	7	9	2	1	0	0	0	0	0	0	0	2-0	2	0	1	0	.273	.111
2019	Bowling Green	.111	3	9	2	1	0	1	0	1	0	0	0	2-0	5	0	0	0	.273	.333
	Princeton	.233	13	43	6	10	2	0	1	3	0	0	2	3-0	15	0	0	0	.313	.349
Minor	League Totals	.197	23	61	10	12	2	1	1	4		0	2	7-0	22	0	1		.300	.311

#### **DID YOU KNOW?**

#### SHORTENED SEASONS

In modern baseball history (since 1900), there have been seven seasons shortened for a variety of reasons. Special thanks to the National Baseball Hall of Fame and Museum for the research assistance.

YEAR	SCHEDULE	CAUSE	OPENING DAY
1918	154 to ~127 G	World War I	April 15
1919	154 to 140 G	World War I, Spanish flu	April 19
1972	162 to ~155 G	Players' strike	April 15
1981	162 to ~107 G	Players' strike	April 8
1994	162 to ~114 G	Players' strike	April 3
1995	162 to 144 G	Players' strike	April 25
2020	162 to 60 G	COVID-19 pandemic	July 23
		—— To ———	
		ו עד ו	



### STEVENSON, CAL / OUTFIELDER

BATS Left BORN 9/12/96 in Fremont, CA

THROWS Left **RESIDES Fremont, CA** 

HEIGHT 5'10" SIGNING SCOUT Darold Brown (Blue Jays) **WEIGHT 175** 

ACQUIRED Via trade from Houston on January 9, 2020

YEAR	CLUB	AVG	G	AB	R	Н	2B	3B	HR	RBI	SH	SF	НВ	BB-I	SO	SB	CS	GDP	OBP	SLG
2018	GCL Blue Jays	.474	6	19	12	9	2	0	0	2	0	1	0	11-0	3	1	0	0	.645	.579
	Bluefield	.359	53	195	61	70	13	6	2	29	0	1	0	53-0	21	20	1	2	.494	.518
2019	Dunedin	.298	90	336	59	100	9	4	5	50	3	1	0	50-0	52	11	6	6	.388	.393
	Fayetteville	.247	23	81	18	20	6	1	0	9	0	0	0	19-0	13	2	3	0	.390	.346
Minor	League Totals	.315	172	631	150	199	30	11	7	90	3	3		133-0	89	34	10		.433	.431

#### STINSON, GRAEME / LEFT-HANDED PITCHER

BORN 8/6/97 in Atlanta, GA BATS Left THROWS Left **RESIDES Peachtree Corners, GA** HEIGHT 6'5" SIGNING SCOUT Joe Hastings

**WEIGHT 255** ACQUIRED Selected in the fourth round in the 2019 Amateur Draft

YEAR CLUB **ERA** G GS CG SHO BB-I SO. BK GCL Rays 13.50 0-0

### STRONG, ALAN / RIGHT-HANDED PITCHER

BATS Right BORN 10/22/96 in San Diego, CA THROWS Right RESIDES Santee, CA **HEIGHT 6'3"** SIGNING SCOUT David Hamlett

WEIGHT 200 ACQUIRED Selected in the 10th round of the 2018 Amateur Draft

YEAR	CLUB	W	L	ERA	G	GS	CG	SHO	SV	IP	Н	R	ER	HR	НВ	BB-I	SO	WP	BK
2018	Hudson Valley	1	1	2.68	15	0	0	0	1	37.0	30	12	11	2	0	14-0	44	2	0
2019	Bowling Green	10	4	2.85	22	18	0	0	0	126.1	114	46	40	12	3	24-1	109	6	0
Minor	League Totals	11	- 5	2.81	37	18	0		1	163.1	144	58	51	14	3	38-1	153	- 8	

### TAVAREZ, ANDRI / LEFT-HANDED PITCHER

BATS Left BORN 5/23/03 in Santo Domingo, DR RESIDES Santo Domingo, DR THROWS Left **HEIGHT 6'1"** SIGNING SCOUT Daniel Santana

**WEIGHT 165** ACQUIRED Signed as a free agent on September 6, 2019

### THERIOT, BRAYDEN / RIGHT-HANDED PITCHER

BORN 12/19/96 in Houston, TX BATS Right THROWS Right **RESIDES Sugarland, TX HEIGHT 6'2"** SIGNING SCOUT Pat Murphy

**WEIGHT 210** ACQUIRED Signed as a non-drafted free agent on June 28, 2019

YEAR	CLUB	W	L	ERA	G	GS	CG	SHO	SV	IP	Н	R	ER	HR	НВ	BB-I	SO	WP	BK
2019	Princeton	5	1	2.45	13	0	0	0	1	25.2	29	11	7	1	1	2-0	30	3	0

### TRAGETON, ZACK / RIGHT-HANDED PITCHER

BATS **Right**THROWS **Right**BORN **9/2/98** in **Las Vegas, NV**RESIDES **Las Vegas, NV** 

HEIGHT 6'3" SIGNING SCOUT Ryan Henderson

WEIGHT 210 ACQUIRED Selected in the sixth round of the 2016 Amateur Draft

YEAR	CLUB	W	L	ERA	G	GS	CG	SHO	SV	IP	Н	R	ER	HR	НВ	BB-I	SO	WP	ВК
2016	GCL Rays	3	1	2.36	10	7	0	0	0	42.0	36	15	11	2	1	6-0	29	2	0
2017	Princeton	0	4	8.77	11	3	0	0	0	25.2	40	29	25	3	0	12-0	28	5	0
2018	Princeton	2	1	4.29	9	9	0	0	0	42.0	51	23	20	4	0	8-0	35	3	0
	Hudson Valley	2	0	0.56	3	3	0	0	0	16.0	9	1	1	0	0	0-0	12	0	1
2019	Hudson Valley	5	2	2.11	7	5	0	0	0	38.1	30	9	9	1	2	0-0	39	0	0
	Bowling Green	5	0	2.31	7	6	0	0	0	35.0	35	10	9	2	0	8-0	34	1	0
Minor	League Totals	17	8	3.39	47	33	0		0	199.0	201	87	75	12	3	34-0	177	11	

### TREVINO, LUIS / CATCHER

BATS Right BORN 5/23/96 in McAllen, TX
THROWS Right RESIDES McAllen, TX

HEIGHT 5'11" SIGNING SCOUT Pat Murphy

WEIGHT 210 ACQUIRED Selected in the 40th round of the 2019 Amateur Draft

 YEAR
 CLUB
 AVG
 G
 AB
 R
 H
 2B
 3B
 HR
 RBI
 SF
 HB
 BB-I
 SO
 SB
 CS
 GDP
 OBP
 SLG

 2019
 Hudson Valley
 .272
 34
 114
 10
 31
 7
 0
 1
 19
 0
 1
 6
 7-0
 16
 0
 1
 8
 .344
 .360

### TROIKE, BEN / INFIELDER

BATS Right
THROWS Right
HEIGHT 5'10"

BORN 2/5/98 in Palos, IL
RESIDES Tinley Park, IL
SIGNING SCOUT Tom Couston

WEIGHT 170 ACQUIRED Selected in the 11th round of the 2019 Amateur Draft

YEAR CLUB AVG Н 2B 3B HR RBI SH SO SB CS GDP OBP SLG .250 5 4 2 .313 2019 GCL Rays 16 3 0 0 0 0 0 0 3-0 1 0 .368 95 9 0 10 9-1 Hudson Valley .168 30 16 2 0 3 1 3 23 0 1 .259 .189 .180 20 10 12-1 25 .207 **Minor League Totals** 111 12 3 Λ 3 3 .276

### TURNER, GIONTI / INFIELDER

BATS **Right**THROWS **Right**BORN **8/17/00** in **Pine Bluff, AR**RESIDES **Pine Bluff, AR** 

HEIGHT 6'2" SIGNING SCOUT Steve Abney (Indians)

WEIGHT 175 ACQUIRED Via trade from Cleveland on November 18, 2018

YEAR CLUB AVG G AB R 2B 3B HR RRI SH SF BB-I SO SB CS GDP ORP SLG 2018 AZL Indians 2 .296 46 169 25 50 10 2 3 2 12-0 42 4 .348 .396 6 2019 Princeton .265 60 219 32 58 12 1 3 37 2 Δ 13-0 54 7 6 .316 370 Minor League Totals .278 106 388 108 25-0 .381 16

Minor League Players

### UREÑA, WILFRY / RIGHT-HANDED PITCHER

BATS Right BORN 1/20/99 in Mao, DR

THROWS **Right** RESIDES **Mao, DR** 

HEIGHT 6'1" SIGNING SCOUT Victor Torres/Daniel Santana

WEIGHT 160 ACQUIRED Signed as a free agent on February 13, 2018

YEAR	CLUB	W	L	ERA	G	GS	CG	SHO	SV	IP	Н	R	ER	HR	НВ	BB-I	SO	WP	BK
2018	DSL Rays 1	0	0	3.86	14	2	0	0	1	16.1	18	10	7	0	0	23-0	17	4	0
2019	DSL Rays 2	0	0	6.75	4	0	0	0	1	6.2	3	7	5	0	1	6-0	7	2	0
	GCL Rays	1	2	9.82	11	1	0	0	0	25.2	36	30	28	3	1	16-0	31	3	0
Minor	League Totals	1	2	7.40	29	3	0		2	48.2	57	47	40	3	2	45-0	55		

### **UZCÁTEGUI, RAIMOND** / RIGHT-HANDED PITCHER

BATS Right BORN 11/21/00 in Miranda, VEN

THROWS Right RESIDES Miranda, VEN

HEIGHT 5'11" SIGNING SCOUT Marlon Roche/William Bergolla
WEIGHT 210 ACQUIRED Signed as a free agent on January 24, 2020

### VALERA, VICTOR / INFIELDER

BATS Switch
THROWS Right
BORN 10/15/02 in Santo Domingo, DR
RESIDES El Bonito San Isidro, DR

HEIGHT 5'9" SIGNING SCOUT Daniel Santana

WEIGHT 145 ACQUIRED Signed as a free agent on October 25, 2019

### VALVERDE, ALEX / RIGHT-HANDED PITCHER

BATS Right BORN 9/26/96 in Coral Gables, FL

THROWS Right RESIDES Miami, FL

HEIGHT 6'2" SIGNING SCOUT Victor Rodriguez

WEIGHT 185 ACQUIRED Selected in the 22nd round of the 2017 Amateur Draft

YEAR	CLUB	W	L	ERA	G	GS	CG	SHO	SV	IP	Н	R	ER	HR	HB	BB-I	SO	WP	BK
2017	GCL Rays	0	1	3.18	4	3	0	0	0	11.1	8	5	4	1	4	2-0	11	0	1
	Hudson Valley	2	1	1.93	3	2	0	0	0	14.0	11	4	3	0	1	7-0	13	0	1
2018	Bowling Green	8	7	4.56	24	21	0	0	0	108.2	120	69	55	15	8	57-0	79	14	0
2019	Charlotte	4	6	4.29	34	0	0	0	3	65.0	63	35	31	11	7	22-1	65	2	0
Minor	Leanue Totals	14	15	A 21	65	26		_	- 3	100 N	202	113	03	27	20	88.1	168	16	

### VASQUEZ, WILLY / INFIELDER

BATS Right BORN 9/6/01 in Santo Domingo, DR
THROWS Right RESIDES San Pedro de Macorís, DR

HEIGHT 6'0" SIGNING SCOUT Remmy Hernandez/Daniel Santana WEIGHT 190 ACQUIRED Signed as a free agent on July 2, 2019

 YEAR
 CLUB
 AVG
 G
 AB
 R
 H
 2B
 3B
 HR
 RBI
 SH
 SF
 HB
 BB-I
 SO
 SB
 CS
 GDP
 DBP
 SLG

 2019
 DSL Rays 2
 .364
 11
 44
 6
 16
 2
 1
 0
 5
 0
 1
 0
 1-0
 4
 2
 1
 0
 .370
 .455

### VELASQUEZ, WUILMAN / OUTFIELDER

BATS Left BORN 2/7/03 in San Felipe, VEN
THROWS Right RESIDES San Felipe, VEN

HEIGHT 5'8" SIGNING SCOUT Marlon Roche/William Bergolla
WEIGHT 150 ACQUIRED Signed as a free agent on July 2, 2019



### VILCHEZ, JUAN / RIGHT-HANDED PITCHER

BATS Right BORN 1/9/03 in Maracaibo, VEN

THROWS Right RESIDES Maracaibo, VEN

SIGNING SCOUT Carlos León/William Bergolla **HEIGHT 6'2" WEIGHT 170** ACQUIRED Signed as a free agent on March 2, 2020

### WALTERS, MITCHELL / RIGHT-HANDED PITCHER

BORN 2/19/98 in Houston, TX **BATS Right** 

THROWS Right RESIDES Katy, TX

HEIGHT 6'2" SIGNING SCOUT Matt Alison

ACQUIRED Selected in the 35th round of the 2019 Amateur Draft **WEIGHT 215** 

YEAR CLUB G GS CG SHO ER RR-I SO BK 2019 Princeton 3.68 18 0 0 29 1 25 14 11-1 28 n

### WHALEN, SEAVER / INFIELDER

BATS Right BORN 2/5/95 in Clackamas, OR **THROWS Right RESIDES Ridgefield, WA HEIGHT 6'2"** SIGNING SCOUT Paul Kirsch

WEIGHT 200 ACQUIRED Selected in the 32nd round of the 2017 Amateur Draft

YEAR CLUB 2B 3B HR SB CS GDP SLG 2017 248 121 19 30 Λ 10 7-0 .352 .355 Princeton 37 17 2018 Injured-Did Not Play 2019 .188 7 8 3 0 .281 .294 Charlotte 30 85 4 0 6-0 31 0 n 16 1 70 57 30 3 20-0 10 **Bowling Green** .237 241 27 12 0 6 1 14 43 4 1 .327 361 .230 103 **Minor League Totals** 137 447 33-0

#### WHITE, COLBY / RIGHT-HANDED PITCHER

BATS Right BORN 7/4/98 in Hattiesburg, MS **THROWS Right** RESIDES Foxworth, MS HEIGHT 6'0"

SIGNING SCOUT Rickey Drexler

**WEIGHT 210** ACQUIRED Selected in the sixth round of the 2019 Amateur Draft

ERA G GS CG SHO ΙP ER HR HB BB-I SO WP BK 2.79 2019 Hudson Valley 15 0 0 191 16-0

### WHITTLE, DAIVEYON / RIGHT-HANDED PITCHER

BATS Right BORN 11/11/99 in Fresno, CA THROWS Right RESIDES Fresno, CA HEIGHT 6'1 SIGNING SCOUT Alan Hull

**WEIGHT 235** ACQUIRED Selected in the 23rd round of the 2018 Amateur Draft

YEAR CLUB ERA GS CG SHO SV BB-I HB SO BK 2018 GCL Rays n n 7 71 7 n 0 n n 7.0 8 6 6 1 n 4-0 2 0 6 Hudson Valley 3 0.95 11 8 0 0 0 47.1 38 12 5 0 2 11-0 43 0 Minor League Totals 1.82 18 0 54.1 46 15-0 49 0 11

Minor League Players

### WILCOX, COLE / RIGHT-HANDED PITCHER

BATS Right BORN 7/14/99 in Chattanooga, TN

THROWS Right RESIDES Chickamauga, GA

HEIGHT 6'5" SIGNING SCOUT Tyler Stubblefield (Padres)

WEIGHT 245 ACQUIRED Via trade from San Diego on December 29, 2020

2020 Added to the Padres 60-man player pool on June 30 and trained at the alternate site at the University of San Diego...pitched in the Instructional League in October...was one of four players acquired by the Rays from the Padres on Dec 29 for former Cy Young Award winner Blake Snell...ranked by Baseball America as the No. 9 prospect in the Rays system following the season. PERSONAL Selected by the Padres in the third round of the 2020 Amateur Draft out of the University of Georgia...received a \$3.3 million signing bonus, setting a draft record for a third-round pick... was No. 23 in the MLB.com rankings of 2020 Amateur Draft prospects and No. 24 by Baseball America...went 3-0 with a 1.57 ERA (23-IP, 4-ER) in 4 starts for Georgia during the pandemic-shortened 2020 season and was on the watch list for USA Baseball's Golden Spikes Award, which honors the top amateur baseball player in the country.

#### WILES, NATHAN / RIGHT-HANDED PITCHER

BATS Right
THROWS Right
HEIGHT 6'5"
BORN 7/2/98 in Overland Park, KS
RESIDES Spring Hill, KS
SIGNING SCOUT Jonathan Hall

WEIGHT 225 ACQUIRED Selected in the eighth round of the 2019 Amateur Draft

ERA G GS CG SHO BB-I SO BK 3.06 2019 Hudson Valley 3 35.1 12 0 14 40 13 4 2-0 39

### WILLIAMS, ALIKA / INFIELDER

BATS Right BORN 3/12/99 in San Francisco, CA
THROWS Right RESIDES San Diego, CA

HEIGHT 6'2" RESIDES SAN DIEGO, CA
SIGNING SCOUT David Hamlett

WEIGHT 180 ACQUIRED Selected in Competitive Balance Round A of the 2020 Amateur Draft

2020 Played in the Instructional League in October...ranked by Baseball America as the No. 19 prospect in the Rays system following the season. PERSONAL Selected out of Arizona State University...hit .300/.383/.400 (139-for-463) with 5 HR and 81 RBI in 129 career games for the Sun Devils, with more walks (55) than strikeouts (49)...ranked as the Best Defensive Infielder among college players and the No. 31 overall player in the 2020 Amateur Draft by Baseball America...started 13 of 14 games at shortstop for the 2019 Collegiate National Team...led Team USA with 19 RBI and ranked 2nd with a .545 SLG...previously selected by the Yankees in the 32nd round of the 2017 Amateur Draft out of Rancho Bernardo High School in San Diego.

### WISELY, BRETT / INFIELDER

BATS Left
THROWS Right
HEIGHT 5'10"

BORN 5/8/99 in Jacksonville, FL
RESIDES Jacksonville, FL
SIGNING SCOUT Brett Foley

WEIGHT 180 ACQUIRED Selected in the 15th round of the 2019 Amateur Draft

 YEAR
 CLUB
 AVG
 G
 AB
 R
 H
 28
 3B
 HR
 RBI
 SF
 HB
 BB-I
 SO
 SB
 CS
 GDP
 OBP
 SLG

 2019
 Princeton
 .274
 47
 179
 30
 49
 9
 3
 5
 25
 2
 5
 2
 17-0
 29
 3
 2
 0
 .335
 .441



### WITHERSPOON, GRANT / OUTFIELDER

BATS Left BORN 9/27/96 in Littleton, CO
THROWS Left RESIDES Lakewood, CO

HEIGHT 6'3" SIGNING SCOUT Rickey Drexler

WEIGHT 200 ACQUIRED Selected in the fourth round of the 2018 Amateur Draft

YEAR	CLUB	AVG	G	AB	R	Н	2B	3B	HR	RBI	SH	SF	HB	BB-I	SO	SB	CS	GDP	OBP	SLG
2018	Princeton	.245	56	212	33	52	8	3	5	31	1	1	3	18-0	59	8	1	4	.312	.382
2019	Bowling Green	.248	119	440	71	109	24	5	10	54	0	4	2	44-1	101	22	6	7	.316	.393
Minor	League Totals	.247	175	652	104	161	32	8	15	85	1	5	- 5	62-1	160	30	7	11	.315	.390

### WITT, NATHAN / RIGHT-HANDED PITCHER

BATS Right BORN 4/19/96 in Clarkston, MI

THROWS Right RESIDES Clarkston, MI

HEIGHT 6'4" SIGNING SCOUT Trey Magnuson (Dodgers)

WEIGHT 210 ACQUIRED Via trade from Los Angeles-NL on July 2, 2019

YEAR	CLUB	W	L	ERA	G	GS	CG	SHO	SV	IP	Н	R	ER	HR	HB	BB-I	SO	WP	BK
2017	AZL Dodgers	1	0	1.80	5	0	0	0	0	5.0	5	1	1	0	0	1-0	3	0	0
2018	AZL Dodgers	2	0	3.46	14	0	0	0	1	13.0	12	6	5	2	1	6-0	14	1	1
2019	Great Lakes	1	2	5.32	22	0	0	0	5	23.2	27	16	14	2	2	7-0	31	4	0
	Bowling Green	1	3	2.92	15	2	0	0	1	24.2	23	15	8	0	0	13-0	21	3	1
Minor	League Totals	5	5	3.80	56	2	0	0	7	66.1	67	38	28	4	3	27-0	69	8	2

### YANCEY, STEPHEN / RIGHT-HANDED PITCHER

BATS Left BORN 11/8/95 in Fort Worth, TX
THROWS Right RESIDES Grand Prairie. TX

THROWS Right RESIDES Grand Prairie, TX
HEIGHT 6'1" SIGNING SCOUT Jonathan Hall

WEIGHT 190 ACQUIRED Selected in the 20th round of the 2018 Amateur Draft

YEAR	CLUB	W	L	ERA	G	GS	CG	SHO	SV	IP	Н	R	ER	HR	НВ	BB-I	SO	WP	BK
2018	Princeton	4	1	3.44	13	1	0	0	1	34.0	29	14	13	4	3	10-1	31	7	0
	Hudson Valley	0	0	1.50	3	0	0	0	0	6.0	5	1	1	0	0	2-0	5	0	0
2019									Inju	red–Did I	Not Pite	:h							
Mino	r League Totals	4	1	3.15	16	1	0		1	40.0	34	15	14	4	3	12-1	36		

### YORK, MIKEY / RIGHT-HANDED PITCHER

BATS **Right**THROWS **Right**HEIGHT **6'2"**BORN **2/24/96** in Las Vegas, NV
RESIDES Las Vegas, NV
SIGNING SCOUT **Ryan Henderson** 

WEIGHT 190 ACQUIRED Selected in the fifth round of the 2016 Amateur Draft

WEIGI	HI 170	AC	QUIN	ED 3ei	ectec	ıını	ie iii	un ro	ına c	n the z	0107	Amau	eur D	rait					
YEAR	CLUB	W	L	ERA	G	GS	CG	SHO	SV	IP	Н	R	ER	HR	НВ	BB-I	SO	WP	BK
2016	Princeton	0	0	16.88	2	0	0	0	0	2.2	7	8	5	1	0	1-0	3	1	0
	GCL Rays	0	1	10.80	5	0	0	0	0	6.2	14	8	8	1	0	2-1	5	1	0
2017	Hudson Valley	4	1	0.82	8	8	0	0	0	44.0	28	5	4	2	1	8-0	37	4	0
	Bowling Green	1	1	1.06	3	3	0	0	0	17.0	7	2	2	1	0	3-0	16	0	0
2018	Charlotte	4	2	6.35	9	5	0	0	0	34.0	43	30	24	5	4	18-0	21	2	0
	Bowling Green	2	0	2.77	14	6	0	0	2	39.0	39	18	12	0	0	13-1	39	4	0
2019	Charlotte	1	5	3.56	28	2	0	0	7	43.0	43	20	17	3	2	19-1	46	2	0
Minor	League Totals	12	10	3.48	69	24	0		9	186.1	181	91	72	13	7	64-3	167	14	

BK 0 n 0

> 1 0

1

2

3-0

16

Minor League Players

### ZABALETA, EZEQUIEL / RIGHT-HANDED PITCHER

BORN 8/20/95 in Bolivar, Colombia

HEIGH	WS <b>Right</b> HT <b>6'0"</b> HT <b>190</b>	SIG	NINC		⊺ Hec	tor F	Rinco			Perez	•	•	nase	of the	e 201	8 Rule	5 Dra	aft	
YEAR	CLUB	w	L	ERA	G	GS	CG	SHO	SV	IP	Н	R	ER	HR	НВ	BB-I	SO	WP	ı
2015	DSL Mets 2	0	1	4.50	1	0	0	0	0	2.0	2	1	1	0	0	1-0	3	0	Т
2016	DSL Mets 2	2	0	0.60	3	3	0	0	0	15.0	8	2	1	0	0	3-0	12	0	
	GCL Mets	0	2	3.28	9	3	0	0	1	24.2	23	12	9	2	1	2-0	20	2	
2017	Kingsport	2	3	6.68	12	12	0	0	0	62.0	82	51	46	10	4	26-0	40	6	
2018	St. Lucie	1	0	1.59	3	0	0	0	1	5.2	3	2	1	1	1	1-0	3	1	

18.1 15

n 0 Minor League Totals 11 3.97 186.0 177 19 52-2 154

3 211 18 7 4 3 n 2-0 22 1 n

8 37.0 26 18 17 3 2 14-2 38 4 0

#### ZAMUDIO, EDWIN / RIGHT-HANDED PITCHER

1.47 13

1 1 1 69 17 n n

3 3 4.14 26 0 0

**BATS Left** THROWS Right **HEIGHT 6'2" WEIGHT 195** 

Brooklyn

Columbia

St. Lucie

2019

BATS Right

BORN 9/17/02 in Tijuana, MEX RESIDES Tijuana, MEX SIGNING SCOUT Eddie Diaz ACQUIRED Signed as a free agent on July 5, 2019

**DID YOU KNOW?** 

### REMEMBERING A TRAILBLAZER



Andrés Reiner passed away on Aug 3, 2016, at age 80. Hired by the organization in 2006, Andrés was instrumental in reorganizing how the Rays approached recruiting and signing players in Latin America. He played a major role in the building of the Rays academies in Venezuela and the Dominican Republic.

Andrés transformed how baseball was scouted in Venezuela when he opened the country's first baseball academy for the Astros in 1989. Though many are aware of the 25 young men from that program who reached the big leagues, including Johan Santana, Bobby Abreu and Carlos Guillén, fewer know about the managers and coaches in minor league baseball who were influenced by

Andrés. The Rays have several staff members who were signed by Andrés as players, including field coordinator Alejandro Freire, pitching coordinator Jorge Moncada, Durham coach Reinaldo Ruiz and GCL Rays coach Germán Meléndez.

Andrés pioneered the cultural transition programs in professional baseball. These are programs the Rays have established for young men signed in Latin America. The Rays stand with many others in tribute to a man who dedicated his life to growing our game and mentoring others to do the same.

l TB |



# SCOUTING & INTERNATIONAL OPERATIONS

### **CROSSCHECKERS & REGIONAL SUPERVISORS**



CHUCK RICCI NATIONAL CROSSCHECKER



JEFF CORNELL MIDWEST REGIONAL SUPERVISOR



KEVIN ELFERING SOUTHEAST REGIONAL SUPERVISOR



BRIAN HICKMAN NORTHEAST REGIONAL SUPERVISOR



JAKE WILSON WEST REGIONAL SUPERVISOR



RYAN HENDERSON PITCHING CROSSCHECKER

#### **AREA SUPERVISORS**



MATT ALISON IA, KS, MN, MO, ND, NE, SD



AMES KY, TN



JAMES BONNICI AK, ID, MT, OR, WA, W. CANADA



ZACH CLARK CT, MA, ME, NH, NJ, NY, E. PA, RI



TOM COUSTON IL, WI



RICKEY DREXLER AL, LA, MS



FOLEY N. FL



TIM FORTUGNO N. CA, NV



DAVID HAMLETT AZ, CO, LAS VEGAS, NM, UT, WY



LUKE HARRIGAN IN, MI, OH



HASTINGS NC, SC



MILT HILL GA, N. AL



JAIME JONES S. CA -SAN DIEGO



PAUL KIRSCH AK, ID, MT, OR, WA, W. CANADA



LANDON LASSITER D.C., DE, MD, W. PA, VA, WV



REGGIE LAWSON AR, OK, N. TX



PAT
MURPHY



VICTOR RODRIGUEZ S. FL



GREG WHITWORTH S. CA -LOS ANGELES

PART-TIME AMATEUR SCOUTS: JOSE HERNANDEZ, JOSH JACKSON, GILBERTO MARTINEZ, CASEY ONAGA, JACK SHARP, DAVID JORN, MARCOS TOVAR, LOU WIEBEN



Scouting & International Operations

### PRO PERSONNEL & PRO SCOUTING STAFF









**BROWN** PRO PERSONNEL SPECIALIST

**JASON** COLE PRO PERSONNEL SPECIALIST



**GREY** PRO PERSONNEL SPECIALIST



MIKE LANGILL PRO PERSONNEL SPECIALIST















KEN **CALIFANO** PRO SCOUT



PRO SCOUT

J.D. **ELLIBY** PRO SCOUT

JOSE GOMEZ PRO SCOUT

CARLOS **HERAZO** PRO SCOUT

NATE HOWARD PRO SCOUT

KEN KRAVEC PRO SCOUT













DAVE **MYERS** PRO SCOUT

**JAYLON** PIMENTEL PRO SCOUT

REPKE SPECIAL ASSIGNMENT SCOUT

**EDUARDO** SANCHEZ PRO SCOUT

**JEFF STEWART** PRO SCOUT

PART-TIME PRO SCOUTS: WOOD MYERS TYLER STOHR

### INTERNATIONAL SCOUTS

INTERNATIONAL CROSSCHECKERS

Brad Budzinski, Victor Rodriguez BRAZIL SCOUT Tiago Campos COLOMBIA SCOUTS Angel Contreras, Alexander Zuniga CURAÇÃO SCOUT Chairon Isenia DOMINICAN REPUBLIC SUPERVISOR

**Daniel Santana** 

DOMINICAN REPUBLIC CROSSCHECKER Rigo De Los Santos DOMINICAN REPUBLIC SCOUTS Miguel De La Cruz, Felix Fermin Jr., Remmy Hernandez, Jorge Perez KOREA SCOUT Joe Park JAPAN SCOUT Tateki Uchibori MEXICO SCOUTS Karla Espinoza, Jesus Valdez

PANAMA SCOUT **Gustavo Zapata** TAIWAN SCOUT Keith Hsu VENEZUELA CROSSCHECKER William Bergolla VENEZUELA SCOUTS Juan Castillo, Carlos León, Marlon Roche, Frank Tineo



# EXPANDING INTERNATIONAL OPERATIONS



Rays infielder Wander Franco playing vitilla, a variation of stickball popular in the Dominican Republic, on a dirt field in his hometown of Baní in October 2018.

GEORGE PAPPAS / TAMPA BAY RAYS



#### ASEBALL HAS TRULY BECOME A GLOBAL GAME. TODAY, MORE THAN ONE-FOURTH OF ALL MAJOR LEAGUERS WERE BORN OUTSIDE OF THE UNITED STATES.

As a result, the Rays have expanded the reach of their international operations. With the signing of Japanese third baseman/outfielder Yoshi Tsutsugo in December 2019, the Rays now have players from 14 countries—Aruba, Australia, Brazil, Canada, Colombia, Cuba, Curaçao, Dominican Republic, Germany, Japan, South Korea, Mexico, Nicaragua and Venezuela—in addition to those from the United States.

While the organization spans the globe in search of talent, the main focus is in the Dominican Republic and Venezuela, where Tampa Bay operates baseball academies.

In 2006, shortly after the ownership group led by Stuart Sternberg took control of the club, the Rays agreed to a partnership with the Los Angeles Dodgers in which the two organizations would share Campo Las Palmas in the Dominican Republic, long considered the gold standard for Dominican facilities. Campo Las Palmas was home to the Rays baseball academy and a summer league team until early 2009 when the organization inaugurated a new academy located on the property adjacent to the Dodgers. The complex has two full diamonds and a half field, clubhouse, gym, covered batting cages, classrooms, a dining area and living facilities which can accommodate up to 92 players. In 2018, the program claimed its first Dominican Summer League (DSL) title.

In 2007, the Rays opened their Venezuelan

baseball academy in Guacara, 100 miles west of Caracas. In addition to baseball fields, the Venezuelan academy includes a dining area and dormitory which can accommodate 56 players. The Rays played in the Venezuelan Summer League (VSL) in 2007 as part of a co-op team with the Cincinnati Reds before forming a team of their own in 2008. The program won VSL championships in 2009 and 2011. The VSL closed its operations after the 2015 season, prompting the Rays to add a second team in the DSL in 2016.

In 2019, Carlos Rodriguez was promoted to vice president, player development and international operations. He enters his second season overseeing both areas. Likewise, Steve Miller enters his second season as director, international scouting, running the department and overseeing all scouts. Patrick Walters enters his second season as director, international operations, overseeing all operations at the Latin American academies. Brad Budzinski was added to the staff in 2018 as an international crosschecker, and area scout Victor Rodriguez, responsible for South Florida, also adds international crosschecking to his duties in 2021.

Ronnie Blanco, former general manager of the Magallanes baseball club in the Venezuelan professional league and the Rays long-time director of Venezuelan operations, is assistant director, international operations.

The Rays maintain scouting programs in







GEORGE PAPPAS / TAMPA BAY RAYS

TOP: Lefthander Shane McClanahan (right) and infielder Wander Franco distribute Rays shirts and caps to youth players at Franco's childhood field in Baní in October 2018.

LEFT: Shortstop Willy Adames and former outfielder Carlos Gómez welcome 2019 Amateur Draft selections Shane Sasaki, JJ Goss, Seth Johnson, Greg Jones, John Doxakis and Charleston coach Sean Smedley to Santiago de los Caballeros during their November 2019 study abroad visit to the Dominican Republic.

the Dominican Republic, supervised by Daniel Santana, crosschecked by Rigo De Los Santos and staffed by scouts Miguel De La Cruz, Felix Fermin Jr., Remmy Hernandez and Jorge Pérez; Venezuela, crosschecked by William Bergolla and scouts Juan Castillo, Carlos León, Marlon Roche and Frank Tineo; Colombia, coordinated by Angel Contreras and scout Alexander Zuniga; Curaçao, led by Chairon Isenia; Panama, with Gustavo Zapata; and Mexico, with Jesus Valdez and Karla Espinoza, Mexico's first female scout.

The Rays have also expanded scouting efforts in the Pacific Rim, Europe and Australia. Tateki "Bori" Uchibori, who served as an interpreter for former Tampa Bay infielder Akinori Iwamura, scouts for the Rays in Japan and Korea. In 2016, Joe Park was added to the Korean scouting staff. Keith Hsu covers Taiwan and John Gilmore enters his 12th year as an international consultant assisting in coverage all over the world.

With rising numbers of international players,

the Rays have also developed programs in the U.S. and in their Latin American academies to educate players and create cultural awareness. Today. these programs cater to international and domestic players alike and have grown to include language training, life skills, professional development and education on social issues. These programs are overseen by George Pappas, assistant director, minor league operations. Jairo De La Rosa, a former player in the Rays organization who has served as Latin American cultural coordinator since 2013, is responsible for player programming in the Latin American academies. Lenore Sutton, who has taught Rays players since 2009 and today serves as education coordinator, is responsible for programming player education at the Rays domestic affiliates. The education program is also supported by Isha Rahman, assistant, minor league operations, and Milton Jamail, who begins his 15th year in the organization and second as advisor, player education.



### AMATEUR DRAFT HISTORY

#### **2020 DRAFT**

RD	OVR	NAME	POS	CLASS	SCHOOL	BIRTHDATE	SIGNING SCOUT
1	24	Nick Bitsko	RHP	HS	Central Bucks East (Penn.) HS	6/16/02	Zach Clark
Α	37	Alika Williams	SS	JR	Arizona St. Univ.	3/12/99	David Hamlett
2	57	lan Seymour	LHP	JR	Virginia Tech	12/13/98	Landon Lassiter
3	96	Hunter Barnhart	RHP	HS	St. Joseph (Calif.) HS	2/14/02	Greg Whitworth
4	125	Tanner Murray	SS	JR	Univ. of California, Davis	9/3/99	Tim Fortugno
5	155	Jeff Hakanson	RHP	JR	Univ. of Central Florida	8/4/98	Brett Foley

THE 2020 DRAFT WAS SHORTENED TO FIVE ROUNDS DUE TO THE COVID-19 PANDEMIC

### **2019 TOP 10 DRAFT PICKS**

RD	NAME	POS	SCHOOL
1	Greg Jones	SS	UNC Wilmington
Α	JJ Goss	RHP	Cypress Ranch (Texas) HS
Α	Seth Johnson	RHP	Campbell Univ.
2	John Doxakis	LHP	Texas A&M Univ.
3	Shane Sasaki	CF	Iolani (Hawaii) HS
4	<b>Graeme Stinson</b>	LHP	Duke Univ.
5	Ben Brecht	LHP	UC Santa Barbara
6	Colby White	RHP	Mississippi St. Univ.
7	Jake Guenther	1B	Texas Christian Univ.
8	Nathan Wiles	RHP	Univ. of Oklahoma
9	Evan McKendry	RHP	Univ. of Miami (FL)
10	Jonathan Embry	С	Liberty Univ.

### 2018 TOP 10 DRAFT PICKS

RD	NAME	POS	SCHOOL
1	<b>Matthew Liberatore</b>	LHP	Mountain Ridge (Ariz.) HS
1	Shane McClanahan	LHP	Univ. of South Florida
1	Nick Schnell	CF	Roncalli (Ind.) HS
2	Tyler Frank	SS	Florida Atlantic Univ.
В	Tanner Dodson	CF/RHP	Univ. of California
3	Ford Proctor	INF	Rice Univ.
4	<b>Grant Witherspoon</b>	OF	Tulane Univ.
5	Taj Bradley	RHP	Redan (Ga.) HS
6	Miller Hogan	RHP	St. Louis Univ.
7	Joe Ryan	RHP	Cal St. Stanislaus
8	Michael Berglund	С	Cisco Coll. (Texas)
9	Nick Lee	RHP	Univ. of Louisiana-Lafayette
10	Alan Strong	RHP	Univ. of Nevada, Las Vegas

### **2017 TOP 10 DRAFT PICKS**

RD	NAME	POS	SCHOOL
1	Brendan McKay	LHP/1B	Univ. of Louisville
Α	Drew Rasmussen	RHP	Oregon State Univ.
2	Michael Mercado	RHP	Westview (CA) HS
3	Taylor Walls	SS	Florida State Univ.
4	Drew Strotman	RHP	Saint Mary's Coll. (Calif.)
5	Josh Fleming	LHP	Webster Univ.
6	Zach Rutherford	SS	Old Dominion Univ.
7	Hunter Schryver	LHP	Villanova Univ.
8	Riley O'Brien	RHP	Coll. of Idaho
9	Andrew Gist	LHP	Univ. of Georgia
10	Phoenix Sanders	RHP	Univ. of South Florida

### **2016 TOP 10 DRAFT PICKS**

RD	NAME	POS	SCHOOL
1	Joshua Lowe	3B	Pope (GA) HS
2	Ryan Boldt	CF	Univ. of Nebraska
В	Jake Fraley	CF	Louisiana State Univ.
3	Austin Franklin	RHP	Paxton (FL) HS
4	Easton McGee	RHP	Hopkinsville (KY) HS
5	Mikey York	RHP	Coll. of Southern Nevada
6	Zack Trageton	RHP	Faith Lutheran (NV) HS
7	J.D. Busfield	RHP	Loyola Marymount Univ.
8	Kenny Rosenberg	LHP	Cal State Northridge
9	Peter Bayer	RHP	Cal Poly Pomona
10	Spencer Jones	RHP	Univ. of Washington



### **2015 TOP 10 DRAFT PICKS**

RD	NAME	POS	SCHOOL
1	Garrett Whitley	OF	Niskayuna (NY) HS
2	Chris Betts	С	Woodrow Wilson (CA) HS
3	Brandon Lowe	2B	Univ. of Maryland
4	Brandon Koch	RHP	Dallas Baptist Univ.
5	Joe McCarthy	OF	Univ. of Virginia
6	Benton Moss	RHP	Univ. of North Carolina
7	Jake Cronenworth	INF	Univ. of Michigan
8	Reece Karalus	RHP	Santa Clara Univ.
9	Danny De La Calle	С	Florida State Univ.
10	Sam Triece	RHP	Washington State Univ.

### **2014 TOP 10 DRAFT PICKS**

RD	NAME	POS	SCHOOL
1	Casey Gillaspie	1B	Wichita State Univ.
2	Cameron Varga	RHP	Cincinnati Hills Chr. Acad.
В	Brent Honeywell Jr.	RHP	Walters State CC (TN)
3	Brock Burke	LHP	Evergreen (CO) HS
4	Blake Bivens	RHP	George Washington (VA) HS
5	Michael Russell	INF	Univ. of North Carolina
6	Mac James	С	Univ. of Oklahoma
7	Mike Franco	RHP	Florida International Univ.
8	Daniel Miles	3B	Tennessee Tech Univ.
9	Chris Pike	RHP	Oklahoma City Univ.
10	Bradley Wallace	RHP	Arkansas State Univ.

### **2013 TOP 10 DRAFT PICKS**

RD	NAME	POS	SCHOOL
1	Nick Ciuffo	С	Lexington (SC) HS
1	Ryne Stanek	RHP	Univ. of Arkansas
2	Riley Unroe	SS	Desert Ridge (AZ) HS
3	Thomas Milone	CF	Masuk (CT) HS
4	Kean Wong	2B	Waiakea (HI) HS
5	Johnny Field	2B	Univ. of Arizona
6	Stephen Woods Jr.	RHP	Half Hollow Hills East (NY) HS
7	Tyler Young	2B	Univ. of Louisville
8	Roel Ramirez	RHP	United South (TX) HS
9	Austin Pruitt	RHP	Univ. of Houston
10	Aaron Griffin	RHP	Loyola Marymount Univ.

### **2012 TOP 10 DRAFT PICKS**

RD	NAME	POS	SCHOOL
1	Richie Shaffer	3B	Clemson Univ.
2	Spencer Edwards	SS	Rockwall (TX) HS
3	Andrew Toles	OF	Chipola Coll.
4	Nolan Gannon	RHP	Santa Fe Christian (CA) HS
5	Bralin Jackson	OF	Raytown South (MO) HS
6	Damion Carroll	RHP	King George (VA) HS
7	Marty Gantt	OF	Coll. of Charleston
8	Luke Maile	С	Univ. of Kentucky
9	Joey Rickard	OF	Univ. of Arizona
10	Sean Bierman	LHP	Univ. of Tampa

### **2011 TOP 10 DRAFT PICKS**

NAME	POS	SCHOOL
Taylor Guerrieri	RHP	Spring Valley (SC) HS
Mikie Mahtook	OF	Louisiana State Univ.
Jake Hager	SS	Sierra Vista (NV) HS
<b>Brandon Martin</b>	SS	Santiago (CA) HS
Tyler Goeddel	3B	St. Francis (CA) HS
Jeff Ames	RHP	Lower Columbia JC (WA)
Blake Snell	LHP	Shorewood (WA) HS
Kes Carter	OF	Western Kentucky Univ.
Grayson Garvin	LHP	Vanderbilt Univ.
James Harris Jr.	OF	Oakland Tech (CA) HS
Granden Goetzman	0F	Palmetto (FL) HS
Lenny Linsky	RHP	Univ. of Hawaii
Johnny Eierman	SS	Warsaw (MO) HS
Riccio Torrez	3B	Arizona State Univ.
Jonathan Davis	3B	Elk Grove (CA) HS
Jake Floethe	RHP	Cal State Fullerton
Ryan Carpenter	LHP	Gonzaga Univ.
John Alexander	1B	Glendora (CA) HS
Matt Rice	С	Western Kentucky Univ.
Jake Faria	RHP	Gahr (CA) HS
	Mikie Mahtook Jake Hager Brandon Martin Tyler Goeddel Jeff Ames Blake Snell Kes Carter Grayson Garvin James Harris Jr. Granden Goetzman Lenny Linsky Johnny Elerman Riccio Torrez Jonathan Davis Jake Floethe Ryan Carpenter John Alexander Matt Rice	Taylor Guerrieri RHP Mikie Mahtook OF Jake Hager SS Brandon Martin SS Tyler Goeddel 3B Jeff Ames RHP Blake Snell LHP Kes Carter OF Grayson Garvin LHP James Harris Jr. OF Granden Goetzman OF Lenny Linsky RHP Johnny Elerman SS Riccio Torrez 3B Jake Floethe RHP Ryan Carpenter LHP John Alexander 1B Matt Rice C

### 2010 TOP 10 DRAFT PICKS

RD	NAME	POS	SCHOOL
1	Josh Sale	OF	Bishop Blanchet (WA) HS
1	Justin O'Conner	С	Cowan (IN) HS
1A	Drew Vettleson	OF	Central Kitsap (WA) HS
2	Jake Thompson	RHP	Long Beach State Univ.
2	Derek Dietrich	SS	Georgia Tech Univ.
3	Ryan Brett	SS	Highline (WA) HS
4	Austin Wood	RHP	St. Petersburg (FL) Coll.
5	Ian Kendall	RHP	Ashland (OR) HS
6	Jesse Hahn	RHP	Virginia Tech Univ.
7	Michael Lorenzen	CF	Fullerton (CA) HS
8	Merrill Kelly	RHP	Arizona State Univ.
9	Jake DePew	С	Granite City (IL) HS
10	Deshun Dixon	CF	Terry (MS) HS



#### **2009 TOP 10 DRAFT PICKS**

RD	NAME	POS	SCHOOL
1	LeVon Washington	CF	Buchholz (FL) HS
2	Kenneth Diekroeger	SS	Menlo (CA) HS
3	Todd Glaesmann	CF	Midway (TX) HS
4	Lucas Bailey	С	Troup County (GA) HS
5	Jeffrey Malm	1B	Bishop Gorman (NV) HS
6	Devin Fuller	RHP	Chandler Gilbert (AZ) CC
7	Cody Rogers	CF	Panola (AZ) JC
8	Brett Nommensen	CF	Eastern Illinois Univ.
9	Kevin James	LHP	Whitefish Bay (WI) HS
10	Derek Dennis	SS	Forest Hills Central (MI) HS

#### 2008 TOP 10 DRAFT PICKS

RD	NAME	POS	SCHOOL
1	Tim Beckham	SS	Griffin (GA) HS
2	Kyle Lobstein	LHP	Coconino (AZ) HS
3	Jacob Jefferies	С	UC Davis
4	Ty Morrison	OF	Tigard (OR) HS
5	Michael Sheridan	1B	William & Mary Coll.
6	Shane Dyer	RHP	South Mountain CC
7	Jason Corder	OF	Cal State-Long Beach
8	Anthony Scelfo	2B	Tulane Univ.
9	Shawn Smith	LHP	Saugus (CA) HS
10	Matthew Hall	SS	Auburn Univ.

### **2007 TOP 10 DRAFT PICKS**

RD	NAME	POS	SCHOOL
1	David Price	LHP	Vanderbilt Univ.
2	William Kline	RHP	Univ. of Mississippi
3	Nicholas Barnese	RHP	Simi Valley (CA) HS
4	David Newman	LHP	Texas A&M Univ.
5	Dustin Biell	CF	Inglemoor (WA) HS
6	Emeel Salem	CF	Univ. of Alabama
7	Reid Fronk	LF	Univ. of North Carolina
8	Matt Moore	LHP	Moriarty (NM) HS
9	William Cipriano	2B	Univ. of California-Irvine
10	Greg Sexton	3B	William & Mary Coll.

### **2006 TOP 10 DRAFT PICKS**

RD	NAME	POS	SCHOOL
1	Evan Longoria	3B	Long Beach State Univ.
2	Josh Butler	RHP	Univ. of San Diego
3	Nick Fuller	RHP	Kell (GA) HS
4	Alex Cobb	RHP	Vero Beach (FL) HS
5	Shawn O'Malley	SS	Southridge (WA) HS
6	Nevin Ashley	С	Indiana State Univ.
7	Ryan Reid	RHP	James Madison Univ.
8	Tyree Hayes	RHP	Tomball (TX) HS
9	Eligio Sonoqui	1B	Cesar Chavez (AZ) HS
10	<b>Desmond Jennings</b>	CF	Itawamba (AL) JC

#### 2005 TOP 10 DRAFT PICKS

RD	NAME	POS	SCHOOL
1	Wade Townsend	RHP	Rice Univ.
2	Chris Mason	RHP	UNC Greensboro
3	Bryan Morris	RHP	Tullahoma (TN) HS
4	Jeremy Hellickson	RHP	Hoover (IA) HS
5	Michael McCormick	3B	Marist (OR) HS
6	Gregory Reinhard	RHP	Univ. of WiscWhitewater
7	Michael Wlodarczyk	LHP	Boston Coll.
8	Andrew Lopez	OF	Elk Grove (CA) HS
9	Derek Feldkamp	RHP	Univ. of Michigan
10	John Matulia	OF	Eustis (FL) HS

### 2004 TOP 10 DRAFT PICKS

RD	NAME	POS	SCHOOL
1	Jeff Niemann	RHP	Rice Univ.
2	Reid Brignac	SS	St. Amant (LA) HS
3	Wade Davis	LHP	Lake Wales (FL) HS
4	Matthew Spring	С	Dixie State (UT) JC
5	Jake McGee	LHP	Edward Reed (NV) HS
6	Ryan Royster	LF	Churchill (OR) HS
7	Fernando Perez	CF	Columbia Univ.
8	John Rhyne Hughes	1B	Pearl River (MS) CC
9	Joseph Muro	RHP	Mt. San Antonio (CA) Coll.
10	Matt Walker	RHP	Central (LA) HS

### **2003 TOP 10 DRAFT PICKS**

RD	NAME	POS	SCHOOL
1	Delmon Young	RF	Camarillo (CA) HS
2	James Houser	LHP	Sarasota (FL) HS
3	Andrew Miller	LHP	Buchholz (FL) HS
4	Travis Schlichting	3B	Round Rock (TX) HS
5	Jonathan Barratt	LHP	Hillcrest (MO) HS
6	Christian Lopez	С	Hialeah (FL) HS
7	Brian Henderson	LHP	Univ. of Houston
8	Matthew Maniscalco	SS	Mississippi State Univ.
9	William Buckner	RHP	Young Harris (GA) JC
10	Shawn Cumherland	CF	Pace (FL) HS

### 2002 TOP 10 DRAFT PICKS

RD	NAME	POS	SCHOOL
1	B.J. Upton	SS	Greenbrier Chr. Acad. (VA)
2	Jason Pridie	CF	Prescott (AZ) HS
3	Elijah Dukes	CF	Hillsborough (FL) HS
4	Wesley Bankston	OF	Plano East (TX) HS
5	Mark Romanczuk	LHP	St. Marks (DE) HS
6	Cesar Ramos	LHP	El Rancho (CA) HS
7	Jeffrey Autrey	RHP	Univ. of North Carolina
8	Joseph Gomes	LF	Santa Clara Univ.
9	Christopher Leroux	CF	St. Joseph (Ontario) SS
10	Jason Hammel	RHP	Treasure Valley (OR) CC



Amateur Draft History

### **2001 TOP 10 DRAFT PICKS**

RD	NAME	POS	SCHOOL
1	Dewon Brazelton	RHP	Middle Tennessee St. Univ.
2	Jon Switzer	LHP	Arizona State Univ.
3	Christopher Flinn	RHP	Stony Brook Univ.
4	David Bush	RHP	Wake Forest Univ.
5	Christopher Seddon	LHP	Canyon (CA) HS
6	Matt Rico	RF	Fresno CC
7	Timothy King	LHP	Deer Park (TX) HS
8	Aaron Clark	RF	Univ. of Alabama
9	Fernando Cortez	3B	Grossmont (CA) JC
10	Jason St. Clair	SS	Desert Vista (AZ) HS

### **2000 TOP 10 DRAFT PICKS**

RD	NAME	POS	SCHOOL
1	Rocco Baldelli	OF	Bishop Hendricken (RI) HS
5	Jace Brewer	SS	Baylor Univ.
6	Daniel Massiatte	С	Univ. of Louisiana-Lafayette
7	Mike Krga	SS	St. Ignatius (IL) HS
8	Dennis Malaska	LHP	Akron Univ.
9	John Dischiavo	RHP	Las Vegas (NV) HS
10	John Benedetti	RHP	Augustana (IL) Coll.
11	Hans Smith	LHP	Fresno State Univ.
12	Kelly Eddlemon	3B	Sam Houston State Univ.
13	Richard Dorman	RHP	Western Baptist Univ.

### 1999 TOP 10 DRAFT PICKS

RD	NAME	POS	SCHOOL
1	Josh Hamilton	CF	Athens Drive (NC) HS
2	Carl Crawford	CF	Jeff Davis (TX) HS
3	Doug Waechter	RHP	Northeast (FL) HS
4	Alex Santos	RHP	Univ. of Miami
5	Seth McClung	RHP	Greenbrier East (WV) HS
6	Eric Henderson	LHP	Santa Fe (FL) CC
7	Andrew Beinbrink	3B	Arizona State Univ.
8	Ryan Gloger	LHP	Jesuit (FL) HS
9	Dan Ortiz	1B	Hemet (CA) HS
10	Nathan Cromer	LHP	Lincoln (IA) HS

### 1998 TOP 10 DRAFT PICKS


RD	NAME	POS	SCHOOL
4	Joshua Presley	1B	Westminster Acad. (FL)
5	Aubrey Huff	3B	Univ. of Miami
6	Ryan Rupe	RHP	Texas A&M Univ.
7	John Jacobs	3B	Marin Catholic (CA) HS
8	Joe Kennedy	LHP	Grossmont (CA) JC
9	Brian Martin	1B	Central Union (CA) HS
10	Ben Keiter	RHP	Arvada West (CO) HS
11	Steve Goodson	1B	Cowley (KS) CC
12	Adam Flohr	LHP	Portland State Univ.
13	Vaughn Dickson	LHP	Dalton (GA) HS

### 1997 TOP 10 DRAFT PICKS

RD	NAME	POS	SCHOOL
1	Jason Standridge	RHP	Hewitt Trussville (AL) HS
2	Kenny Kelly	OF	Tampa Catholic HS
3	Barrett Wright	RHP	Myers Park (NC) HS
4	Todd Belitz	LHP	Washington State Univ.
5	Marquis Roberts	LHP	McLane (CA) HS
6	<b>Matthew Mansfield</b>	RHP	Jacksonville (AR) HS
7	Eddy Reyes	RHP	Univ. of Miami
8	Jack Joffrion	SS	Lamar Univ.
9	Toby Hall	С	Univ. Nevada Las Vegas
10	Dane Hutchens	RHP	Anderson (TX) HS

### 1996 TOP 10 DRAFT PICKS

RD	NAME	POS	SCHOOL
1	Paul Wilder	OF	Cary (NC) HS
2	Douglas Johnson	3B	Buchholz (FL) HS
3	Edward Kofler	RHP	Tarpon Springs (FL) HS
4	Cedrick Bowers	LHP	Chiefland (FL) HS
5	Álex Sánchez	CF	Miami Dade Wolfson (FL) HS
6	Elliott Brown	RHP	Auburn Univ.
7	Mickey Calloway	RHP	Univ. of Mississippi
8	Matt Quatraro	С	Old Dominion Univ.
9	Dennis Pujals	RHP	Univ. of Miami
10	Chie Gunner	OF	Grandview (MO) HS



## BROADCAST INFORMATION



Rays fans have enjoyed remarkable stability in the TV and radio booths. Dewayne Staats and Brian Anderson enter their 13th season together in the TV booth, and Staats has handled play-by-play since the inaugural 1998 season. They are joined by in-game reporter Tricia Whitaker, who begins her third season on the telecast. On the radio side, Dave Wills and Andy Freed begin their 17th season together. And Neil Solondz begins his 10th season as host of the radio pre- and postgame shows.

WILL VRAGOVIC / TAMPA BAY RAYS

Rays on Television

### RAYS ON TELEVISION



#### **DEWAYNE STAATS**

Dewayne anchors the Emmy Award-winning Bally Sports Sun telecast this year, his 46th season broadcasting major league baseball and 24th with the Rays. Dewayne has also handled play-by-play for FOX Sports national baseball coverage. He has broadcast more than 6,000 MLB games in his career, including nine no-hitters. Before joining the Rays, he spent three years calling play-by-play for a variety of ESPN sports broadcasts. He began his major league play-by-play career as the radio and TV voice of the Astros from 1977-84, then for the Cubs from 1985-89. He was the lead play-by-play announcer for

the Yankees from 1990-94, and spent the 1994-95 seasons calling the action for The Baseball Network (ABC/NBC). Dewayne began his baseball career as the radio voice of the Oklahoma City 89ers (1973-74). In 1975-76 he was sports director at KPLR TV in St. Louis and received an Emmy nomination. A 1975 graduate of SIU-Edwardsville, where he began his sports career with WSIE Radio, Dewayne earned Distinguished Alumnus of the Year honors in 1987 and was inducted into its Alumni Hall of Fame in 2010. Dewayne was named a finalist for the Ford C. Frick Award, presented annually by the National Baseball Hall of Fame, in 2012, 2013, 2016 and 2019. He was named the 2013 Florida Sportscaster of the Year by the National Sportscasters and Sportswriters Association. In 2015, Dewayne authored Position to Win: A Look at Baseball and Life From the Best Seat in the House, which chronicles his life and career in sports broadcasting. Dewayne was inducted into the Tampa Bay Sports Club Hall of Fame in 2018. He and his wife, Carla, support a number of causes, including military combat veterans via their 501(c)(3) charity W.A.R. (Warriors at Rest). He has two daughters, Stephanie Wheeler and Alexandra, and three grandchildren: Gabriel, 16; Zachary, 13; and Evie, 10.



### **BRIAN ANDERSON**

Brian enters his 11th season as full-time television color analyst on Bally Sports Sun and his 13th season as part of the Rays broadcast. Brian previously served on the major league staff as assistant to the pitching coach, working under Jim Hickey from March 2008 through the 2009 season. He also filled in as broadcaster for the Indians on Sports Time Ohio and hosted a weekly highlights show while recovering from injury in 2007. Brian spent 13 seasons pitching in the majors with the Angels, Indians, Royals and Diamondbacks, and was a member of the latter's 2001 World Champion team. He was

selected third overall by the Angels in the 1993 Amateur Draft and the following season was named the Sporting News AL Rookie of the Year. He was also selected by the Diamondbacks as their first pick in the 1997 Expansion Draft. Brian was inducted to the Greater Cleveland Sports Hall of Fame on Sep 30, 2015 and made his acceptance speech by phone during the Rays broadcast. He and his wife, Jessica Marie, reside in Tampa. Brian has four children: Rylyn Mae, 16; Jackson James, 14; Harper Marie, 5; and Baker James, 2.



### TRICIA WHITAKER

Tricia begins her third season on the Bally Sports Sun telecast as the in-game reporter and host of select feature episodes. She is a two-time Emmy Award recipient, receiving accolades for hosting 2020's "Salute to the Troops" pregame special, as well as for a 2018 production on the legacy of Peyton Manning. Prior to joining the Rays broadcast, the Stuart, Fla. native spent four years covering local sports with the CBS affiliate in Indianapolis, including the Indiana Pacers, IndyCar racing, college basketball and the Indianapolis Colts. Her career experience also includes a two-year stint covering

professional and collegiate teams, including the Brewers, for the ABC affiliate in Green Bay. Her professional career began as a web reporter with the Indiana Pacers and Indiana Fever. Tricia graduated from Indiana University with a degree in communications. She has returned to teach sports broadcasting at IU's media school as an adjunct professor for the past four years.





#### RICH HOLLENBERG

Rich enters his eighth season covering the Rays on television with the Bally Sports Sun broadcast team. In 2020, he won a Suncoast Sports Emmy Award for hosting the "Salute to the Troops" pregame special. He began his broadcast career as a sports anchor with the ABC affiliate in Great Falls, Mont. in 1995, then served as the sports director with Time Warner Cable (now Spectrum Sports) in Clearwater from 1995-97, where he received a CableACE award for the best local sports program. Rich was also host of "H.S. Sports Extra" for WTVT FOX-13 from 1996-98, the in-arena voice for the Tampa

Bay Lightning and Tampa Bay Storm from 1999–2002 and a host for a variety of other regional programs. He spent a number of years as a national reporter for NFL Network as well. During the baseball offseason, Rich handles college basketball play-by-play duties on ESPN Networks. Rich earned a bachelor's degree in broadcast journalism from the Newhouse School at Syracuse University in 1993. A New Jersey native, Rich has called the Tampa Bay area home for 26 years. He and his wife, Jill, reside in St. Petersburg with their three children: Jason, 17; Lindsey, 15; and Bryan, 11.



### **ORESTES DESTRADE**

Orestes begins his 10th season as a pre- and postgame host for Bally Sports Sun and an in-game sideline analyst for select Rays home games. In 2017, Orestes and his Bally Sports Sun crew won a Suncoast Sports Emmy Award for "Demo Day," a one-time special program that aired during a Rays home game. Prior to joining the Rays broadcast, Orestes worked for ESPN as a host on Baseball Tonight and an analyst for the Little League World Series for five years. He also hosted live weekday radio sports talk shows on XM Radio and ESPN Radio. in addition to making several appearances on ESPN Deportes' TV and

radio programs. Orestes covered the 2014 and 2015 World Series for Univision Deportes as their lead studio analyst. Orestes spent 15 seasons in pro baseball with the Yankees, Pirates, Seibu Lions of the Japanese Pacific League and the Marlins as a designated hitter, first baseman and outfielder. He led NPB in home runs for three consecutive seasons (1990-92) and was named Most Valuable Player of the 1990 Japan Series. He was a member of the Marlins inaugural 1993 season, leading the team with 20 HR and 87 RBI. Born in Santiago de Cuba, Cuba, Orestes and his family immigrated to Miami in 1968 when he was six years old. He and his wife, Drisana, reside in Tampa. Orestes has four children: Danielle, 33; Devin, 29; Armando, 16; and Bella, 13.



### **DOUG WAECHTER**

Doug begins his seventh season providing in-depth pitching analysis as a member of Bally Sports Sun's pre- and postgame shows. In 2017, Doug and his Bally Sports Sun crew won a Suncoast Sports Emmy Award for "Demo Day," a one-time special program that aired during a Rays home game. Doug is a St. Petersburg native and graduate of Northeast High School. Prior to being selected out of high school by the Devil Rays in the third round of the 1999 Amateur Draft, he had signed a letter of intent to play football at the University of South Florida. With his 2003 debut, he became the first St. Petersburg

native to play for the Rays. He remains one of three Rays players born in St. Petersburg, along with Casey Kotchman and Ryan Weber. In his first major league start, on Sep 3, 2003 at Tropicana Field, he pitched a 2-hit shutout against the Mariners. He spent six years in the majors with the Devil Rays, Marlins and Royals and 11 seasons overall in professional baseball. Doug coaches his two children, Kaden (13) and Karsyn (11), in baseball and softball, and is a realtor in the Tampa Bay area. In 2004, he was presented a key to the city of St. Petersburg by Mayor Rick Baker. Doug and his wife, Kristin, reside in St. Petersburg with their children.



Rays on Radic

### RAYS ON RADIO



#### **ANDY FREED**

Andy returns to the booth for his 17th season with the Rays broadcast team, which was voted tops in the American League by subscribers of *The Athletic* in 2020. He joined the Rays after serving as the voice of the Triple-A Pawtucket Red Sox for four seasons. Andy was also the voice of the Double-A Trenton Thunder (Red Sox) for five seasons (1996-2000) and was inducted into the Trenton Baseball Hall of Fame in 2018. He began his play-by-play career with the St. Lucie Mets of the Class-A Florida State League in 1994-95. Andy's baseball radio career began as a broadcast assistant with the Orioles

flagship station WBAL conducting postgame interviews for all home games during the 1990-93 seasons. His other play-by-play experience includes college basketball for ESPN Regional (2004-present), Providence College (2003-05) and Rider University (1996-2001). He also broadcast for The College of New Jersey football and Baltimore Spirit soccer. Freed is a graduate of Towson State (Md.) University, where he called basketball, football and lacrosse during his time at school. Andy was named 2015 Florida Sportscaster of the Year by the National Sportscasters and Sportswriters Association. He enthusiastically works with the ALS Association. In addition to reciting Lou Gehrig's famous speech at Tropicana Field every year on "ALS Night," he emcees various local events, including their annual "Ride to Defeat ALS." He and his wife, Amy, reside in Bradenton, Fla. with their daughter Sarah, 18, twins Casey and Maddie, 11, and rescue dog, Charlie.



### **DAVE WILLS**

Dave enters his 17th season in the Rays radio booth, voted best in the American League by *The Athletic* subscribers last season. He came to the Rays after 11 seasons as part of the White Sox radio broadcast team primarily hosting the pre- and postgame shows. His first play-by-play action came with the Class-A Kane County Cougars of the Midwest League from 1991-95, where he was the franchise's first radio voice. Dave was the radio voice of University of Illinois-Chicago men's basketball from 1997-2005 and has also done some television play-by-play for the Flames. He also anchored the pre- and post-

game shows for Notre Dame football and basketball, and served as co-host of the Kevin White Show while with ESPN Radio 1000 (Chicago). From 2000-05, Dave did television work with Comcast's Sports Weekly high school highlight show. Dave served as the pitching coach/recruiting coordinator with Elmhurst (Ill.) College in 1989, and as interim head coach at the University of Chicago in 1990. He owns bachelor's degrees in speech communication and urban studies from Elmhurst, where he played baseball for three years. In 2016, Dave was inducted into the Irish-American Baseball Hall of Fame at the former Foley's Pub and Restaurant in New York City. He participates in the Hillsborough County Great American Teach-In and assists with Rays community efforts, among them Tampa Bay's Buddy Baseball League. He and his wife, Elizabeth, have a son, Alex, and a daughter, Michelle. They reside in Lutz.



### **NEIL SOLONDZ**

Neil begins his 10th season on the Rays Baseball Network as host of the pre- and postgame shows, *This Week in Rays Baseball*, fill-in play-by-play voice and studio analyst. Before joining the Rays full time, Neil was the radio voice of the Triple-A Durham Bulls from 2004-11, and filled in on the Rays pre- and postgame show from 2010-11. While with Durham, he broadcast the Triple-A All-Star Game and the Triple-A National Championship Game to a nationwide audience. Before the Bulls, Neil broadcast minor league games for the Class-A Lakewood BlueClaws (Phillies) and Quad City River

Bandits (Twins). He was part of the TV broadcast for the Olympic baseball qualifier Premier12 in South Korea in 2019, and he has done other freelance work for regional and college TV and radio networks. Neil attended Rutgers University, where he received a bachelor's degree in English. He and his wife, Sari, reside in Palm Harbor with their daughters, Emily, 14, and Abby, 13.



### RAYS ON SPANISH RADIO



### **ENRIQUE OLIU**

Enrique returns for his 23rd season as color analyst on the Rays Spanish broadcast. He received the Alexis Arguello Award, given to the top sports figures in Nicaragua, and the Nicaraguan Sportswriters Association Award for his accomplishments in the world of sports during the 2016 season. In February 2009, Enrique was inducted into the Florida College Sports Hall of Fame for his impact on the college and in life. He is the subject of the award-winning 2009 documentary *Henry O!*, filmed by Boston-based Rosemont Productions during the 2007 season. Born in Nicaragua, Enrique came to the United

States at age 10 and attended the St. Augustine School for the Blind. He called his first professional action in 1989 for the Jacksonville Expos, and then served as color commentator for the St. Petersburg Pelicans of the Senior Professional Baseball League. Prior to that, he was the public address announcer for seven years for Florida College baseball in Tampa. He also appeared as a regular contributor on Solamente Pelota ("Only Baseball") on SiriusXM, hosted his own show on WQBN 1300 AM and has been a guest analyst on USF Spanish broadcasts and on baseball broadcasts and talk shows in Managua, Nicaragua. He has also called action for the Tampa Bay Storm of the Arena Football League (2003-05) and served as the Spanish voice for the Tampa Bay Buccaneers in 2002-03. Enrique owns a communications degree from the University of South Florida. He delivered the keynote address at the Florida School for the Deaf and Blind's 100th commencement in May 2014. His wife, Debbie, closely assists him on the broadcasts. The two reside in St. Petersburg.



#### RICARDO TAVERAS

Ricardo begins his 19th season calling play-by-play on the Rays Spanish broadcast. Taveras has more than three decades of radio experience. He has also worked locally as a sportscaster for Mira TV Tampa. Ricardo began as a sports commentator in his native Dominican Republic and was program director for HIVG 870 AM and HIVP 970 AM from 1990-92. He also served as assistant program director for WRIV in Providence, R.I., for three years, and as a sales executive for Telemundo Tampa from 2011-13.


#### RADIO AFFILIATES

- WDAE 95.3 FM/620 AM Tampa/St. Petersburg (Flagship)
- WCXS 1480 AM/104.5 FM Arcadia
- WWPR 1490 AM
   Bradenton
- WWJB 1450 AM/101.1 & 103.9 FM Brooksville
- WDCF 1350 AM/102.3 FM Dade City
- WENG 1530 AM/107.5 FM Englewood
- WJBX 770 AM/101.5 & 104.3 FM
   Fort Myers

- WRUF 850 AM/98.1 FM Gainesville
- WWJB 99.9 FM Homosassa
- WORL 950 AM/94.9 FM Orlando
- WPMO 1580 AM Pascagoula, Miss.
- WJNZ 1000 AM
   Pensacola, Fla. Mobile, Ala.
- WENG 98.1 FM Port Charlotte
- WZHR 1400 AM/104.3 FM Zephyrhills

For the full network listing, please visit raysbaseball.com/radio.





## TROPICANA FIELD & MISC.



Since 2008, Tropicana Field has hosted 19 postseason games over six visits to the playoffs. The Rays have won four straight postseason games at Tropicana Field dating back to the 2019 season. Because the 2020 season was played without fans, the Rays installed 18"x30" cardboard cutouts made of Coroplast. Over the past four years, Rays ownership has invested more than \$20 million in capital improvements to the facility. This includes new LED lights and an overhauled food, beverage and retail space.

WILL VRAGOVIC / TAMPA BAY RAYS; DOUGLAS P. DEFELICE / GETTY IMAGES

### TROPICANA FIELD



MIKE CARLSON / MLB PHOTOS VIA GETTY IMAGES

- Although unable to host fans in 2020, Tropicana Field was put to much use leading up to the 2021 season. The site hosted entertainment events such as semi-weekly World Wrestling Entertainment, Inc. (WWE) productions and the Jurassic Quest dinosaur experience.
   Community-focused efforts included serving as an official ballot-drop location and facilitating 7,100 weekly COVID-19 tests administered by Pinellas County Emergency Management.
- Prior to the 2020 season, Tropicana Field transitioned to exclusive use of mobile tickets in order to improve ballpark security, limit fraudulent entry and reduce paper waste. Tropicana Field was also announced as the first cash-free sports venue in North America in 2019.
- Knotless safety nets were installed from the inside of the dugouts to the far ends of the dugouts in 2017 and then extended out to the ends of Sections 125 and 126 two years later.
- Originally named the Florida Suncoast Dome, Tropicana Field's 1.1 million square feet include unique design features and fan amenities found nowhere else in the major leagues.
- The venue opened to the public on March 3, 1990, at a cost of \$138 million. It became the ThunderDome in 1993 with the arrival of the National Hockey League expansion franchise, the Tampa Bay Lightning. It was renamed

- Tropicana Field on Oct 4, 1996, in accordance with a naming rights agreement between the Rays and Bradenton's Tropicana Dole Beverages.
- Since 2005, the Rays have invested an estimated \$50 million into capital improvements at Tropicana Field.
- In 2019, the existing field lights were replaced with energy-efficient LED lights, enhancing on-field playability and in-game entertainment.
- In 2018, the Rays partnered with Levy to overhaul the food, beverage and retail experience, including "food halls" and a renovated team store.
- Between 2013-14, the Rays added 360-degree pedestrian circulation around the lower seating bowl. The improved circulation provides easier access to and from ballpark gates, concessions and activity areas throughout the facility.
- Over 2006-07, the Rays invested more than \$18 million toward ballpark improvements, including the creation of the Rays Club and the installation of new video boards and a sound system.
- Tropicana Field is also the world's only professional sports facility that features live rays. The
  10,000-gallon Rays Touch Tank opened in 2006,
  and is located just behind the right-center field
  wall. There are over 20 cownose rays that fans
  can touch during the game through a unique
  partnership with the Florida Aquarium.



- Tropicana Field and Toronto's Rogers Centre both feature an artificial surface and all-dirt base paths. Only four other artificial turf ballparks have ever featured all-dirt base paths: Houston's Astrodome (1966-71), San Francisco's Candlestick Park (1971), Pittsburgh's Three Rivers Stadium (1970-72) and St. Louis' Busch Stadium (1970-76).
- The Rays installed new Shaw Sports Turf ahead of the 2019 season, the seventh surface in 22 seasons. They began play in 1998 on AstroTurf, went to a FieldTurf surface in 2000 and FieldTurf's improved product in 2007. In 2011. AstroTurf installed Game Day Grass 3D-60 H. The first of three Shaw Sports Turf surfaces was installed in advance of the 2017 season.
- Tropicana Field features the world's largest cable-supported domed roof following the demolition of the Georgia Dome in 2017. It's made of six acres of translucent, Teflon-coated fiberglass and supports itself with 180 miles of cables connected by struts. Opposing forces of tension and compression keep the roof in an arc. Tropicana Field's roof is slanted at a 6.5-degree angle, drop-

- ping from 225 feet above second base to 85 feet at the center field wall. The slanted roof reduced the overall construction costs and decreased the volume of air under the dome by 16.8 million cubic feet, decreasing the amount of air requiring climate control. It is built to withstand winds of up to 115 miles per hour.
- Though originally built for baseball, there have been 15 other varieties of sporting events held there. These include hockey, basketball, football, sprint car racing, gymnastics, soccer, tennis, weight lifting, wrestling, table tennis, karate, motorcycle racing, equestrian events, track and figure skating.
- In addition to the 2008 World Series, the facility was also home to the 1999 NCAA Basketball Final Four featuring Duke, Ohio State, Michigan State and eventual-champion Connecticut. The largest crowd to date-47,150-appeared at the Aug 11, 1990 concert featuring New Kids on the Block. It is currently home to college football's East-West Shrine Game.

# TROPICANA FIELD AT A GLANCE

#### **FENCE DIMENSIONS**

Left Field Line	315 ft.
Left Field Alley	370 ft.
Left-Center	410 ft.
Center Field	404 ft.
Right-Center	404 ft.
Right Field Alley	370 ft.
Right Field Line	322 ft.

#### **FENCE HEIGHTS**

Left Field Corner	4 ft., 11 in.
Left Field	11 ft., 5 in.
Center Field	9 ft., 4 in.
Right Field	11 ft., 5 in.
Right Field Corner	9 ft., 1 in.

#### PLAYING SURFACE

Shaw Sports Turf

#### **ROOF HEIGHTS**

**Highest Point** 225 ft. at 2B 85 ft. at CF wall Lowest Point

#### **PARKING**

Approximately 5,000 on-site spaces

# TROPICANA FIELD TICKET PURCHASING INFO

Tickets for Rays home games are available for purchase exclusively online through raysbaseball.com and the MLB Ballpark app.

#### MOBILE TICKETING

Tickets for Rays home games will be accessed through the MLB Ballpark app on a mobile device. Paper tickets, including print-at-home and PDF versions, are not available or accepted. Fans are encouraged to have tickets loaded and ready on a mobile device prior to walking up to the gate. For helpful tips and instructional videos, visit raysbaseball.com/ballparkapp.

#### TROPICANA FIELD BOX OFFICE

One Tropicana Drive, Gate 1 (next to Rotunda, east side of ballpark)

For the most up-to-date box office hours, please visit raysbaseball.com/guide.

#### TICKETING CUSTOMER SERVICE

1-888-FAN-RAYS



# CHARLOTTE SPORTS PARK



SKIP MILOS / TAMPA BAY RAYS

n Sep 20, 2006, the Rays and the Charlotte County Board of Commissioners signed a 20-year agreement for the team to conduct spring training at Charlotte Sports Park, the spring training home of the Texas Rangers from 1987–2002. Following an 18-month renovation, the park became the Rays official spring home on Feb 25, 2009, when Tampa Bay hosted the Cincinnati Reds. The Rays went on to set the club spring training attendance record and sold out eight home games in their first season in Charlotte County. In 2014, readers of *USA Today* voted Charlotte Sports Park their favorite spring training destination.

#### IMPROVEMENTS

Prior to the 2020 spring season, the Rays funded \$2.5 million in facility improvements, resulting in 27,000 square feet of new or renovated spaces primarily aimed at increasing and modernizing the amount of indoor player training space on site. Changes included a state-of-the-art training facility and climate-controlled batting cages.

#### SIZE

82 acres, including the ballpark and 5½ practice fields. The practice fields are home to minor league spring training games and the GCL Rays.

#### ARCHITECT

Populous, formerly known as HOK Sport Facilities Group, Inc. (Kansas City, Mo.)

#### FINANCING

The \$27.2 million renovation and expansion project was funded by the Charlotte County Board of Commissioners' unanimous approval (4-0) of a fifth-cent tourism

tax, a contribution from the Rays and a \$15 million grant from the Florida Sports Foundation and the State's Office of Tourism.

#### SEATING CAPACITY

The ballpark features a diversity of seating areas, including over 5,000 fixed seats and two berm areas and other general admission areas that can accommodate over 1,000 additional fans, all within an intimate ballpark setting. The stadium capacity is 6,823.

#### PLAYER FACILITIES

A 44,000-square-foot, two-story clubhouse building beyond right field features locker rooms for Rays major and minor league players and houses the Rays Player Development center. The nearby Athletic Performance Center opened ahead of the 2020 spring season and features 10,500 square feet of continuous training space.

#### TEAM STORE

Located just inside the entry gate behind home plate, a

2,800-square-foot team store is open daily during spring training.

#### PLAYING FIELD DIMENSIONS

- I LATING TILLED D	
Left Field Line	343 ft.
Left Field Alley	384 ft.
Center Field	414 ft.
Right Field Alley	384 ft.
Right Field Line	343 ft.

#### **■ VIDEO BOARD**

A new 15'6" by 36' HD video board from Daktronics was installed in 2017.

#### ■ BASEBALL BOARDWALK

A 19,000-square-foot wooden concourse stretches around the outfield to provide 360-degree pedestrian circulation. It also features a full-liquor tiki bar with seating for up to 69 fans at a time.

#### ■ GROUP SEATING

Three party areas located on the boardwalk are available to groups and can seat a total of 276 fans. Suites are also available for group purchase on a per-season or per-game basis.



12

R. Hernandez

Jim Mecir Ramón Tatís

# **SPRING TRAINING 2021**

#### SPRING TRAINING INFO

FEB 17 - MARCH 30

#### **HOME STADIUM**

Charlotte Sports Park Tampa Bay Rays 2300 El Jobean Road Port Charlotte, FL 33948

#### COMMUNICATIONS

#### Phone

(941) 235-5044

#### Fax

(941) 235-5095

#### **Email**

media@raysbaseball.com

#### REPORT DATES

#### **Pitchers & Catchers**

Wednesday, Feb 17

#### **Position Players**

Monday, Feb 22

#### **FIRST WORKOUT DATES**

Pitchers & Catchers

Thursday, Feb 18

**Position Players** 

Tuesday, Feb 23

## 2021 SCHEDULE

	LOLI CONLEDGEL								
DAY	DATE	OPPONENT	SITE	TV/RADIO	TIME				
Sun	Feb 28	Atlanta	Charlotte County	W	1:05 p.m.				
Mon	March 1	Minnesota	Charlotte County	M	1:05 p.m.				
Tues	March 2	@Boston	Fort Myers	E	1:05 p.m.				
Wed	March 3	Pittsburgh	Charlotte County	B/M	1:05 p.m.				
Thurs	March 4	@Minnesota	Lee County	В	1:05 p.m.				
Fri	March 5	@Boston	Fort Myers		1:05 p.m.				
Sat	March 6	Atlanta	Port Charlotte	W	1:05 p.m.				
Sun	March 7	@Minnesota	Lee County	B/W	1:05 p.m.				
Tues	March 9	Boston	Charlotte County	B/M	1:05 p.m.				
Wed	March 10	Minnesota	Charlotte County	B/M	1:05 p.m.				
Thurs	March 11	@Atlanta	North Port		1:05 p.m.				
Fri	March 12	@Boston	Fort Myers		1:05 p.m.				
Sat	March 13	Minnesota	Charlotte County	B/W	1:05 p.m.				
Sun	March 14	@Atlanta	North Port	W	1:05 p.m.				
Mon	March 15	Boston	Charlotte County	B/M	1:05 p.m.				
Tues	March 16	Baltimore	Charlotte County	B/M	1:05 p.m.				
Wed	March 17	@Pittsburgh	Bradenton		1:05 p.m.				
Fri	March 19	@Boston	Fort Myers		1:05 p.m.				
Sat	March 20	@Minnesota	Lee County	W	6:05 p.m.				
Sun	March 21	Atlanta	Charlotte County	W	1:05 p.m.				
Mon	March 22	Boston	Charlotte County	B/M	1:05 p.m.				
Tues	March 23	@Baltimore	Sarasota		1:05 p.m.				
Wed	March 24	Minnesota	Charlotte County	B/M	1:05 p.m.				
Thurs	March 25	@Atlanta	North Port		1:05 p.m.				
Fri	March 26	Boston	Charlotte County	B/M	1:05 p.m.				
Sat	March 27	@Minnesota	Lee County	B/W	1:05 p.m.				
Sun	March 28	Atlanta	Charlotte County	B/W	1:05 p.m.				
Mon	March 29	@Baltimore	Sarasota		1:05 p.m.				
Tues	March 30	@Detroit	Lakeland		1:05 p.m.				

HOME GAMES SHADED • TELEVISION: BALLY SPORTS SUN (B), ESPN (E)

**RADIO:** WDAE 95.3 FM/620 AM (W), MLB.COM (M)

#### ALL-TIME RESULTS

YEAR	W	L	Т	ATTENDANCE
2020	9	8	4	44,511
2019	13	17	2	74,023
2018	14	16	2	69,731
2017	12	16	5	81,752
2016	12	13	2	68,566
2015	15	13	2	80,406
2014	16	7	4	78,624
2013	15	17	2	90,935
2012	10	16	6	87,916
2011	15	14	2	95,859
2010	20	8	2	97,971
2009	15	16	1	103,255
2008	18	8	2	54,960
2007	10	19	2	79,044
2006	13	16	1	70,756
2005	13	16	0	61,261
2004	11	8	0	43,916
2003	8	19	3	51,324
2002	10	16	1	49,043
2001	12	15	1	57,081
2000	14	17	0	67,089
1999	14	14	1	59,230
1998	12	18	0	66,781
All-Time	301	326	45	1,633,674

### ALL-TIME RECORDS

PITCHING Games

2000

1998

**Games Started** 

BATTING	
Games	29
2009	Ray Sadler
Avg. (min. 4	10 AB) .460
2010	Sean Rodríguez
At-Bats	85
2003	Aubrey Huff
Runs	20
2010	Sean Rodríguez
Hits	29
2010	Sean Rodríguez
Doubles	10
2003	Travis Lee
Triples	3
2018	Joey Wendle
2010	Justin Ruggiano
2009	Ben Zobrist
2007	Carl Crawford
2005	Julio Lugo
2002	Randy Winn
Home Runs	8
2000	Herbert Perry
RBI	19
	José Guillén
2001	Juse Guillell
2001 Stolen Base	

nes Shields
steban Yan
3
w Kittredge
Drew Smyly
no Ramirez
Matt Moore
nes Shields
ob Delaney
ff Niemann
ike Ekstrom
Wade Davis
nes Shields
Bryan Rekar
Bobby Witt
5
er Glasnow
4
4 on Childers
on Childers
on Childers Jim Mecir
on Childers Jim Mecir <b>0.60</b>
on Childers Jim Mecir 0.60 Paul Wilson
on Childers Jim Mecir 0.60 Paul Wilson 29.1
on Childers Jim Mecir 0.60 Paul Wilson 29.1 nes Shields
on Childers Jim Mecir 0.60 Paul Wilson 29.1 nes Shields

# NATIONAL BASEBALL HALL OF FAME



ADDRESS 25 Main Street, Cooperstown, NY 13326 PHONE (607) 547-7200 FAX (607) 547-0398

PUBLIC RELATIONS
(607) 547-0215
E-MAIL ADDRESS
info@baseballhall.org
WEBSITE

baseballhall.org

SUMMER HOURS
Memorial Day Weekend Labor Day Weekend:
9 a.m. to 5 p.m.

REGULAR HOURS 9 a.m. to 5 p.m. HOLIDAY CLOSINGS Thanksgiving Day, Christmas Day and New Year's Day

DIRECTORY Jane Forbes Clark Chairman

Tim Mead President

Jeff Jones
Sr. V.P. of Finance
& Administration

Sean J. Gahagan V.P., Retail Merchandising & Licensing

Kenneth Meifert V.P., Sponsorship & Development

Erik Strohl V.P., Exhibitions & Collections

RESEARCH AND LIBRARY CONTACT **Jim Gates** Library Director

PR CONTACTS

Jon Shestakofsky

V.P., Communications
& Education

Craig Muder Communications Director HALL OF FAME WEEKEND 2021 | JULY 23-26

Class of 2020: Derek Jeter, Marvin Miller, Ted Simmons, Larry Walker
Class of 2021: No Electees from Baseball Writers' Association of America balloting
Awards: Sat., July 24, 4:30 p.m. ET, Doubleday Field

Induction: Sun., July 25, 1:30 p.m. ET, Clark Sports Center

HALL OF FAME CLASSIC 2021 | MAY 28-29 (Canceled)
For more information, visit baseballhall.org

#### RAYS IN THE HALL OF FAME

Wade Boggs was the first player in team history to be inducted into the Baseball Hall of Fame. He was elected in 2005 by the Baseball Writers' Association of America. Boggs spent his final two seasons (1998-99) in his hometown of Tampa Bay. For more information, visit the "Hall of Famers" team pages at baseballhall.org.

#### NOTABLE RAYS ARTIFACTS IN COOPERSTOWN

- Spikes worn by Brett Phillips during his legendary game-winning hit in Game
   4 of the 2020 World Series.
- Bat used by Randy Arozarena in Game 4 of the 2020 World Series, when he established a record for most home runs in a single postseason.
- Jersey worn by Ji-Man Choi in Game 2 of the 2020 World Series, when he became the first Korean-born position player to start a World Series game.
- Bat used by Mike Brosseau in Game 5 of the 2020 ALDS, when he hit a game-winning home run off Aroldis Chapman in the 8th inning.
- Scorecard from Sergio Romo's first career start on May 19, 2018 in the club's debut of the opener.
- Helmet worn by Evan Longoria on Aug 1, 2017 when he hit for the cycle.

- Bat used by Evan Longoria on Sep 28, 2011 to hit a Wild Card-clinching 12th-inning home run.
- Cap worn by Matt Garza and a ball from his no-hitter on July 26, 2010, the only no-hitter in Rays history.
- Spikes worn by Carl Crawford to steal a single-game record of six bases on May 3, 2009.
- Spikes worn by B.J. Upton in the 2008
  World Series and the bat he used to hit
  4 HR in the ALCS against the Red Sox.
- Ball hit by Rocco Baldelli to establish a rookie record for hits (39) in a month, April 2003.
- Jersey, cap, spikes and batting gloves worn by Wade Boggs on Aug 7, 1999 to record his 3,000th career hit, as well as game tickets and lineup cards.

#### A LOOK AHEAD TO 2022

Ballots for the 2022 Hall of Fame/BBWAA election will be distributed following the 2021 season with results from the voting scheduled to be announced in January 2022. A partial list of first-year candidates for election includes: Carl Crawford, David Ortiz, Alex Rodriguez, Jimmy Rollins and Mark Teixeira. Historical information on past BBWAA elections and the election process can be accessed at **baseballhall.org** or by contacting the Hall of Fame Communications department.

#### **CONNECT TO COOPERSTOWN**

For up-to-the-minute news from Cooperstown, visit at **baseballhall.org**. Stay up-to-date on all the activity at the Hall of Fame's official site and through social networking on Facebook, Instagram, Twitter and YouTube.

If you would like to receive interesting stories and timely news items direct from the Hall of Fame and get the inside track on the latest happenings in Cooperstown, sign up for *Inside Pitch*. There's no cost to receive the weekly electronic newsletter in your email box at home or work and it's easy to enroll: Just log on to baseballhall.org/support.

If you have an interest in receiving *Around The Horn*, the Hall's monthly media newsletter, please send an e-mail to **info@baseballhall.org**. Be sure to include your name, name of organization and email address. Or visit **baseballhall.org/media-info**.

#### RESEARCH ASSISTANCE

The Hall of Fame is pleased to provide assistance in baseball research and members of the media are encouraged to utilize this valuable baseball resource whenever necessary by calling the Public Relations department at (607) 547-0215, or the Library Reference desk at (607) 547-0330.



# **RAYS NOTES**



# **RAYS NOTES**



# **RAYS NOTES**







# OFFICIAL APP OF THE TAMPA BAY RAYS

Get access to everything Rays everywhere you go. MLB is the #1 app for live Rays baseball. Delivering live audio broadcasts with your favorite announcers, customizable favorite team features, breaking news, video highlights and much more.







© 2021 MLB Advanced Media L.P. Major League Baseball trademarks and copyrights are used with permission of Major League Baseball. Visit MLB.com. Any other marks used herein are trademarks of their respective owners. Photos: Getty Images.

TAMPA BAY RAYS × 2020 AMERICAN LEAGUE CHAMPIONS × TAMPA BAY RAYS

# ESCHEDULE SCHEDULE



I	SUN	MON	TUE	WED	THU	FRI	SAT
					1 MIA 4:10	MIA 7:10	3 MIA 6:10
	4	5 BOS 7:10	6 BOS 7:10	7 BOS 1:10	8	9 NYY 3:10	10 NYY 1:10
	11 NYY 1:10	12 TEX 7:10	13 TEX 7:10	14 TEX 7:10	15 TEX 7:10	16 NYY 7:05	17 NYY 1:05
	18 NYY 1:05	19 KC 8:10	20 KC 8:10	21 KC 8:10	22	23 TOR 7:10	24 TOR 6:10
	25 TOR 1:10	26 OAK 7:10	27 OAK 7:10	28 OAK 7:10	29 OAK 1:10	30 HOU 7:10	

# JULY

OOLI						///
SUN	MON	TUE	WED	THU	FRI	SAT
				1	TOR 7:07	3 TOR 3:07
4 TOR 1:07	5 CLE 7:10	6 CLE 7:10	7 CLE 12:10	8	9 TOR 7:10	10 TOR 1:10
11 TOR 1:10	12 AL	12 13 14 15 ALL-STAR BREAK ATLANTA, GA			16 ATL 7:20	17 ATL 7:20
18 ATL 1:20	19 BAL 7:10	20 BAL 7:10	21 BAL 12:10	22 CLE 7:10	23 CLE 7:10	24 CLE 7:10
25 CLE 1:10	26	27 NYY 7:10	28 NYY 7:10	29 NYY 1:10	BOS 7:10	31 BOS 6:10

# MAY

SUN	MON	TUE	WED	THU	FRI	SAT
						1 HOU 4:10
2 HOU 1:10	3 LAA 9:38	4 LAA 9:38	5 LAA 9:38	6 LAA 9:38	7 OAK 9:40	8 OAK 4:07
9 OAK 4:07	10	11 NYY 7:10	12 NYY 7:10	13 NYY 7:10	14 NYM 7:10	15 NYM 1:10
16 NYM 1:10	17	18 BAL 6:35	19 BAL 6:35	BAL 12:35	TOR 6:37	TOR 3:07
23 TOR 1:07 30 PHI 1:10	24 TOR 3:07 31 NYY 1:05	25 KC 7:10	26 KC 7:10	27 KC 3:10	28	29 PHI 1:10

# AUGUST

SUN	MON	TUE	WED	THU	FRI	SAT
BOS 1:10	2 SEA 7:10	3 SEA 7:10	4 SEA 1:10	5	6 BAL 7:05	7 BAL 7:05
8 BAL 1:05	9	BOS 7:10	BOS 7:10	BOS 4:10	13 MIN 8:10	14 MIN 7:10
15 MIN 2:10	16 BAL 7:10	17 BAL 7:10	18 BAL 7:10	19 BAL 1:10	20 CWS 7:10	21 CWS 1:10
CWS 1:10	23	PHI 7:05	25 PHI 7:05	26	BAL 7:05	28 BAL 7:05
BAL 1:05	BOS 7:10	31 BOS 7:10				

## JUNE

SUN	MON	TUE	WED	THU	FRI	SAT
		1 NYY 7:05	2 NYY 7:05	3 NYY 1:05	4 TEX 8:05	5 TEX 4:05
6 TEX 2:35	7	8 WSH 7:10	9 WSH 7:10	10	11 BAL 7:10	12 BAL 4:10
13 BAL 1:10	14 CWS 8:10	15 CWS 8:10	16 CWS 2:10	17 SEA 10:10	18 SEA 10:10	19 SEA 10:10
20 SEA 4:10	21	BOS 7:10	BOS 7:10	24 BOS 7:10	25 LAA 7:10	26 LAA 4:10
27 LAA 1:10	28	29 WSH 7:05	30 WSH 4:05			

## HOME GAME

8	Δ	W	AY	/ G	A	ME
	100.00	м	-		~	

## SEPTEMBER . OCTOBER

SUN	MON	TUE	WED	THU	FRI	SAT
			1 BOS 7:10	BOS 7:10	3 MIN 7:10	4 MIN 4:05
5 MIN 1:10	6 BOS 1:10	7 BOS 7:10	8 BOS 7:10	9	10 DET 7:10	11 DET 6:10
12 DET 1:10	13 TOR 7:07	14 TOR 7:07	15 TOR 3:07	16 DET 7:10	17 DET 7:10	18 DET 4:10
19 DET 1:10	TOR 7:10	TOR 7:10	TOR 3:10	23	24 MIA 7:10	25 MIA 6:10
26 MIA 1:10 3 NYY 3:05	27	28 HOU 8:10	29 HOU 8:10	30 HOU 7:10	1 NYY 7:05	2 NYY 1:05

Listen to the Rays on WDAE 95.3 FM/620 AM (SCHEDULE SUBJECT TO CHANGE)

